Bridging Explicit and Implicit Deep Generative Models via Neural Stein Estimators

Qitian Wu^{1*} Rui Gao^{2*} Hongyuan Zha^{1,3}

¹Department of Computer Science and Engineering, MoE Key Lab of Artificial Intelligence, AI Institute, Shanghai Jiao Tong University ²University of Texas at Austin ³School of Data Science, Shenzhen Institute of Artificial Intelligence and Robotics for Society, The Chinese University of Hong Kong, Shenzhen

echo@sjtu.edu.cn, rui.gao@mccombs.utexas.edu, zhahy@cuhk.edu.cn

Abstract

There are two types of deep generative models: explicit and implicit. The former defines an explicit density form that allows likelihood inference; while the latter targets a flexible transformation from random noise to generated samples. While the two classes of generative models have shown great power in many applications, both of them, when used alone, suffer from respective limitations and drawbacks. To take full advantages of both models and enable mutual compensation, we propose a novel joint training framework that bridges an explicit (unnormalized) density estimator and an implicit sample generator via Stein discrepancy. We show that our method 1) induces novel mutual regularization via kernel Sobolev norm penalization and Moreau-Yosida regularization, and 2) stabilizes the training dynamics. Empirically, we demonstrate that proposed method can facilitate the density estimator to more accurately identify data modes and guide the generator to output higher-quality samples, comparing with training a single counterpart. The new approach also shows promising results when the training samples are contaminated or limited.

1 Introduction

Deep generative model, as a powerful unsupervised framework for learning the distribution of highdimensional multi-modal data, has been extensively studied in recent literature. Typically, there are two types of generative models: explicit and implicit. Explicit models define a density function of the distribution [32, 48, 39], while implicit models learn a mapping that generates samples by transforming an easy-to-sample random variable [14, 36, 2, 3].

Both models have their own power and limitations. The density form in explicit models endows them with convenience to characterize data distribution and infer the sample likelihood. However, the unknown normalizing constant often causes computational intractability. On the other hand, implicit models including generative adversarial networks (GANs) can directly generate vivid samples in various application domains including images, natural languages, graphs, etc. Nevertheless, one important challenge is to design a training algorithm that do not suffer from instability and mode collapse. In view of this, it is natural to build a unified framework that takes full advantages of the two models and encourages them to compensate for each other.

Intuitively, an explicit density estimator and a flexible implicit sampler could help each other's training given effective information sharing. On the one hand, the density estimation given by explicit

35th Conference on Neural Information Processing Systems (NeurIPS 2021).

^{*}Part of the work was done when the two authors were visiting The Chinese University of Hong Kong, Shenzhen.

models can be a good metric that measures quality of samples [5], and thus can be used for scoring generated samples given by implicit model or detecting outliers as well as noises in input true samples [50]. On the other hand, the generated samples from implicit models could augment the dataset and help to alleviate mode collapse especially when true samples are insufficient that would possibly make explicit model fail to capture an accurate distribution. We refer to Appendix A for a more comprehensive literature review.

Motivated by the discussions above, in this paper, we propose a joint learning framework that enables mutual calibration between explicit and implicit generative models. In our framework, an explicit model is used to estimate the unnormalized density; in the meantime, an implicit generator model is exploited to minimize certain statistical distance (such as the Wasserstein metric or Jensen-Shannon divergence) between the distributions of the true and the generated samples. On top of these two models, a Stein discrepancy, acting as a *bridge* between generated samples and estimated densities, is introduced to push the two models to achieve a consensus. Unlike flow-based models [33, 23], our formulation does not impose invertibility constraints on the generative models and thus is flexible in utilizing general neural network architectures. Our main contributions are as follows:

i) Theoretically, we prove that our method allows the two generative models to impose novel mutual regularization on each other. Specifically, our formulation penalizes large kernel Sobolev norm of the critic in the implicit (WGAN) model, which ensures the critic not to change suddenly on the high-density regions and thus preventing the critic of the implicit model being too strong during training. In the mean time, our formulation also smooths the function given by the Stein discrepancy through Moreau-Yosida regularization, which encourages the explicit model to seek more modes in the data distribution and thus alleviates mode collapse.

ii) In addition, we show that our joint training helps to stabilize the training dynamics. Compared with other common regularization approaches for GAN models that may shift original optimum, our method can facilitate convergence to unbiased model distribution.

iii) We conduct comprehensive experiments to justify our theoretical findings and demonstrate that joint training can help two models achieve better performance. On the one hand, the energy model can detect complicated modes in data more accurately and distinguish out-of-distribution samples. On the other hand, the implicit model can generate higher-quality samples.

2 Background

Energy Model. The energy model assigns each data $\mathbf{x} \in \mathbb{R}^d$ with a scalar energy value $E_{\phi}(\mathbf{x})$, where $E_{\phi}(\cdot)$ is called energy function and parameterized by ϕ . The model is expected to assign low energy to true samples according to a Gibbs distribution $p_{\phi}(\mathbf{x}) = \exp\{-E_{\phi}(\mathbf{x})\}/Z_{\phi}$, where Z_{ϕ} is a normalizing constant dependent of ϕ . The term Z_{ϕ} is often hard to compute, making optimization intractable, and various methods are proposed to detour such term (see Appendix A).

Stein Discrepancy. Stein discrepancy [27, 4, 35] is a measure of closeness between two probability distributions and does not require knowledge for the normalizing constant of one of the compared distributions. Let \mathbb{P} and \mathbb{Q} be two probability distributions on $\mathcal{X} \subset \mathbb{R}^d$, and assume \mathbb{Q} has a (unnormalized) density q. The Stein discrepancy $\mathcal{S}(\mathbb{P}, \mathbb{Q})$ is defined as

$$\mathcal{S}(\mathbb{P}, \mathbb{Q}) := \sup_{\mathbf{f} \in \mathcal{F}} \mathbb{E}_{\mathbf{x} \sim \mathbb{P}}[\mathcal{A}_{\mathbb{Q}} \mathbf{f}(\mathbf{x})] = \sup_{\mathbf{f} \in \mathcal{F}} \Gamma(\mathbb{E}_{\mathbf{x} \sim \mathbb{P}}[\nabla_{\mathbf{x}} \log q(\mathbf{x}) \mathbf{f}(\mathbf{x})^{\top} + \nabla_{\mathbf{x}} \mathbf{f}(\mathbf{x})]),$$
(1)

where \mathcal{F} is often chosen to be a Stein class (see, e.g., Definition 2.1 in [27]), $\mathbf{f} : \mathbb{R}^d \to \mathbb{R}^{d'}$ is a vector-valued function called *Stein critic* and Γ is an operator that transforms a $d \times d'$ matrix into a scalar value. One common choice of Γ is trace operator when d' = d. One can also use other forms for Γ , like matrix norm when $d' \neq d$ [27]. If \mathcal{F} is a unit ball in some reproducing kernel Hilbert space (RKHS) with a positive definite kernel k, it induces Kernel Stein Discrepancy (KSD). More details are in Appendix B.

Wasserstein Metric. Wasserstein metric is suitable for measuring distances between two distributions with non-overlapping supports [2]. The Wasserstein-1 metric between \mathbb{P} and \mathbb{Q} is

$$\mathcal{W}(\mathbb{P},\mathbb{Q}) := \min_{\boldsymbol{\alpha}} \mathbb{E}_{(\mathbf{x},\mathbf{y})\sim\gamma}[\|\mathbf{x}-\mathbf{y}\|],$$

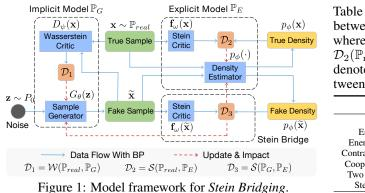


Table 1: Comparison of objectives between different generative models, where $\mathcal{D}_1 := \mathcal{D}_1(\mathbb{P}_{real}, \mathbb{P}_G), \mathcal{D}_2 :=$ $\mathcal{D}_2(\mathbb{P}_{real}, \mathbb{P}_E)$ and $\mathcal{D}_3 := \mathcal{D}_3(\mathbb{P}_G, \mathbb{P}_E)$ denote general statistical distances between two distributions.

Model	Objective
GAN [14]	\mathcal{D}_1
Energy Model [32]	\mathcal{D}_2
Energy-based GAN [52]	${\mathcal D}_1$
Contrastive Divergence [22]	\mathcal{D}_2
Cooperative Learning [47]	${\cal D}_2+{\cal D}_3$
Two Generator Game [6]	${\cal D}_2+{\cal D}_3$
Stein Bridging (ours)	${\mathcal D}_1+{\mathcal D}_2+{\mathcal D}_3$

where the minimization with respect to γ is over all joint distributions with marginals \mathbb{P} and \mathbb{Q} . By Kantorovich-Rubinstein duality, $\mathcal{W}(\mathbb{P}, \mathbb{Q})$ has a dual representation

 $\mathcal{W}(\mathbb{P},\mathbb{Q}) := \max_{D} \left\{ \mathbb{E}_{\mathbf{x} \sim \mathbb{P}}[D(\mathbf{x})] - \mathbb{E}_{\mathbf{y} \sim \mathbb{Q}}[D(\mathbf{y})] \right\},\tag{2}$

where the maximization is over all 1-Lipschitz continuous functions.

Sobolev space and Sobolev dual norm. Let $L^2(\mathbb{P})$ be the Hilbert space on \mathbb{R}^d equipped with an inner product $\langle u, v \rangle_{L^2(\mathbb{P})} := \int_{\mathbb{R}^d} uvd\mathbb{P}(\mathbf{x})$. The (weighted) Sobolev space H^1 is defined as the closure of C_0^∞ , a set of smooth functions on \mathbb{R}^d with compact support, with respect to norm $||u||_{H^1} := \left(\int_{\mathbb{R}^d} (u^2 + ||\nabla u||_2^2) d\mathbb{P}(\mathbf{x})\right)^{1/2}$, where \mathbb{P} has a density. For $v \in L^2$, its Sobolev dual norm $||v||_{H^{-1}}$ is defined by [9]

$$\|v\|_{H^{-1}} := \sup_{u \in H^1} \bigg\{ \langle v, u \rangle_{L^2} : \int_{\mathbb{R}^d} \|\nabla u\|_2^2 \, d\mathbb{P}(\mathbf{x}) \le 1, \, \int_{\mathbb{R}^d} u(\mathbf{x}) d\mathbb{P}(\mathbf{x}) = 0 \bigg\}.$$

The constraint $\int_{\mathbb{R}^d} u(\mathbf{x}) d\mathbf{x} = 0$ is necessary to guarantee the finiteness of the supremum, and the supermum can be equivalently taken over C_0^{∞} .

3 Proposed Model: Stein Bridging

In this section, we formulate our model Stein Bridging. A scheme of our framework is illustrated in Figure 1. Denote by \mathbb{P}_{real} the underlying real distribution from which the data $\{\mathbf{x}\}$ are sampled. The formulation simultaneously learns two generative models - one explicit and one implicit that represent estimates of \mathbb{P}_{real} . The explicit generative model has a distribution \mathbb{P}_E on \mathcal{X} with explicit probability density proportional to $\exp(-E(\mathbf{x}))$, $\mathbf{x} \in \mathcal{X}$, where E is referred to as an energy function. We focus on energy-based explicit model in model formulation as it does not enforce any constraints or assume specific density forms. For specifications, one can also consider other explicit models, like autoregressive models or directly using some density forms such as Gaussian distribution with given domain knowledge. The implicit model transforms an easy-to-sample random noise z with distribution P_0 via a generator G to a sample $\tilde{x} = G(z)$ with distribution \mathbb{P}_G . Note that for distribution \mathbb{P}_E , we have its explicit density without normalizing term, while for \mathbb{P}_G and \mathbb{P}_{real} , we have samples from two distributions. Hence, we can use the Stein discrepancy (that does not require the normalizing constant) as a measure of closeness between the explicit distribution \mathbb{P}_E and the real distribution $\mathbb{P}_{\rm real},$ and use the Wasserstein metric (that only requires only samples from two distributions) as a measure of closeness between the implicit distribution \mathbb{P}_G and the real data distribution \mathbb{P}_{real} .

To jointly learn the two generative models \mathbb{P}_G and \mathbb{P}_E , arguably a straightforward way is to minimize the sum of the Stein discrepancy and the Wasserstein metric:

$$\min_{E,G} \mathcal{W}(\mathbb{P}_{\text{real}}, \mathbb{P}_G) + \lambda \mathcal{S}(\mathbb{P}_{\text{real}}, \mathbb{P}_E),$$

where $\lambda \ge 0$. However, this approach appears no different than learning the two generative models separately. To achieve information sharing between two models, we incorporate another term

 $S(\mathbb{P}_G, \mathbb{P}_E)$ – called the *Stein bridge* – that measures the closeness between the explicit distribution \mathbb{P}_E and the implicit distribution \mathbb{P}_G :

$$\min_{E,G} \mathcal{W}(\mathbb{P}_{\text{real}}, \mathbb{P}_G) + \lambda_1 \mathcal{S}(\mathbb{P}_{\text{real}}, \mathbb{P}_E) + \lambda_2 \mathcal{S}(\mathbb{P}_G, \mathbb{P}_E),$$
(3)

where $\lambda_1, \lambda_2 \ge 0$. The Stein bridge term in (3) pushes the two models to achieve a consensus.

Remark 1. Our formulation is flexible in choosing both the implicit and explicit models. In (3), we can choose statistical distances other than the Wasserstein metric $\mathcal{W}(\mathbb{P}_{real}, \mathbb{P}_G)$ to measure closeness between \mathbb{P}_{real} and \mathbb{P}_G , such as Jensen-Shannon divergence, as long as its computation requires only samples from the involved two distributions. Hence, one can use GAN architectures other than WGAN to parametrize the implicit model. In addition, one can replace the first Stein discrepancy term $\mathcal{S}(\mathbb{P}_{real}, \mathbb{P}_E)$ in (3) by other statistical distances as long as its computation is efficient and hence other explicit models can be used. For instance, if the normalizing constant of \mathbb{P}_E is known or easy to calculate, one can use Kullback-Leibler (KL) divergence.

Remark 2. The choice of the Stein discrepancy for the bridging term $\mathcal{S}(\mathbb{P}_G, \mathbb{P}_E)$ is crucial and cannot be replaced by other statistical distances such as KL divergence, since the data-generating distribution does not have an explicit density form (not even up to a normalizing constant). This is exactly one important reason why Stein bridging was proposed, which requires only samples from the data distribution and only the log-density of the explicit model without the knowledge of normalizing constant as estimated in MCMC or other methods.

In our implementation, we parametrize the generator in implicit model and the density estimator in explicit model as $G_{\theta}(\mathbf{z})$ and $p_{\phi}(\mathbf{x})$, respectively. The Wasserstein term in (3) is implemented using its equivalent dual representation in (2) with a parametrized critic $D_{\psi}(\mathbf{x})$. The two Stein terms in (3) can be implemented using (1) with either a Stein critic (parametrized as a neural network, i.e., $\mathbf{f}_{w}(\mathbf{x})$), or the non-parametric Kernel Stein Discrepancy. Our implementation iteratively updates the explicit and implicit models. Details for model specifications and optimization are in Appendix E.2.

Comparison with Existing Works. There are several studies that attempt to combine explicit and implicit generative models from different ways, e.g. by energy-based GAN [52], contrastive divergence [22, 5], cooperative learning [47] or two generator game [6]. Here we provide a high-level comparison in Table 1 where we note that the formulations of existing works only consider one-side discrepancy or at most two discrepancy terms. Such formulations cannot address the respective issues for both models and, even worse, the training for two models would constrain rather than exactly compensate each other (more discussions are in Appendix A.3). Differently, our model considers three discrepancies simultaneously as a triangle to jointly optimize two generative models. In the following, we will show that such new simple formulation enables two models to compensate each other via mutual regularization effects and stabilize the training dynamics.

4 Theoretical Analysis

In this section, we provide theoretical insights on proposed scheme, which illuminate its mutual regularization effects as a justification of our joint training and further show its merit for stabilizing the training dynamics. The proofs for all the results in this section are in Appendix D.

4.1 Mutual Regularization Effects.

We first show the regularization effect of the Stein bridge on the Wasserstein critic. Define the *kernel* Sobolev dual norm as

$$\|D\|_{H^{-1}(\mathbb{P};k)} \coloneqq \sup_{u \in C_0^{\infty}} \{ \langle D, u \rangle_{L^2(\mathbb{P})} : \mathbb{E}_{\mathbf{x}, \mathbf{x}' \sim \mathbb{P}} [\nabla u(\mathbf{x})^\top k(\mathbf{x}, \mathbf{x}') \nabla u(\mathbf{x}')] \le 1, \ \mathbb{E}_{\mathbb{P}}[u] = 0 \}.$$

It can be viewed as a kernel generalization of the Sobolev dual norm defined in Section 2, which reduces to the Sobolev dual norm when $k(\mathbf{x}, \mathbf{x}') = \mathbb{I}(\mathbf{x} = \mathbf{x}')$ and \mathbb{P} is the Lebesgue measure.

Theorem 1. Assume that $\{\mathbb{P}_G\}_G$ exhausts all continuous probability distributions and S is chosen as kernel Stein discrepancy. Then problem (3) is equivalent to

$$\min_{E} \max_{D} \left\{ \mathbb{E}_{\mathbf{y} \sim \mathbb{P}_{E}}[D(\mathbf{y})] - \mathbb{E}_{\mathbf{x} \sim \mathbb{P}_{real}}[D(\mathbf{x})] - \frac{1}{4\lambda_{2}} \left\| D \right\|_{H^{-1}(\mathbb{P}_{E};k)}^{2} + \lambda_{1} \mathcal{S}(\mathbb{P}_{real},\mathbb{P}_{E}) \right\}.$$

The kernel Sobolev norm regularization penalizes large variation of the Wasserstein critic D. Particularly, observe that [42] if $k(\mathbf{x}, \mathbf{x}') = \mathbb{I}(\mathbf{x} = \mathbf{x}')$ and $\mathbb{E}_{\mathbb{P}_E}[D] = 0$, and then

$$\|D\|_{H^{-1}(\mathbb{P}_E;k)} = \lim_{\epsilon \to 0} \frac{\mathcal{W}_2((1+\epsilon D)\mathbb{P}_E,\mathbb{P}_E)}{\epsilon},$$

where W_2 denotes the 2-Wasserstein metric. Hence, the Sobolev dual norm regularization ensures D not to change suddenly on high-density region of \mathbb{P}_E , and thus reinforces the learning of the Wasserstein critic. Stein bridge penalizes large variation of the Wasserstein critic, in the same spirit but of different form comparing to gradient-based penalty (e.g., [16, 37]). It prevents Wasserstein critic from being too strong during training and thus encourages mode exploration of sample generator. To illustrate this, we conduct a case study where we train a generator over the data sampled from a mixture of Gaussian ($\mu_1 = [-1, -1], \mu_2 = [1, 1]$ and $\Sigma = 0.2$ I). In Fig. 3(a) we compare gradient norms of the Wasserstein critic when training the generator with and without the Stein bridge. As we can see, Stein bridge can help to reduce gradient norms, with a similar effect as WGAN-GP.

Moreover, the Stein bridge also plays a part in smoothing the output from Stein discrepancy and we show the result in the following theorem.

Theorem 2. Assume $\{\mathbb{P}_G\}_G$ exhausts all continuous probability distributions, and the Stein class defining the Stein discrepancy is compact (in some linear topological space). Then problem (3) is equivalent to

$$\min_{E} \left\{ \lambda_1 \mathcal{S}(\mathbb{P}_{\text{real}}, \mathbb{P}_E) + \lambda_2 \max_{\mathbf{f}} \mathbb{E}_{\mathbf{x} \sim \mathbb{P}_{\text{real}}}[(\mathcal{A}_{\mathbb{P}_E} \mathbf{f})_{\lambda_2}(\mathbf{x})] \right\},$$

where $(\mathcal{A}_{\mathbb{P}_E}\mathbf{f})_{\lambda_2}(\cdot)$ denotes the (generalized) Moreau-Yosida regularization of function $\mathcal{A}_{\mathbb{P}_E}\mathbf{f}$ with parameter λ_2 , i.e., $(\mathcal{A}_{\mathbb{P}_E}\mathbf{f})_{\lambda_2}(\mathbf{x}) = \min_{\mathbf{y}\in\mathcal{X}} \{\mathcal{A}_{\mathbb{P}_E}\mathbf{f}(\mathbf{y}) + \frac{1}{\lambda_2} ||\mathbf{x} - \mathbf{y}|| \}$.

Note that $(\mathcal{A}_{\mathbb{P}_E} \mathbf{f})_{\lambda_2}$ is Lipschitz continuous with constant $1/\lambda_2$. Hence, the Stein bridge, together with the Wasserstein metric $\mathcal{W}(\mathbb{P}_{real}, \mathbb{P}_G)$, plays as a Lipschitz regularization on the output of the Stein operator $\mathcal{A}_{\mathbb{P}_E} \mathbf{f}$ via Moreau-Yosida regularization. This suggests a novel regularization scheme for Stein-based GAN. By smoothing the Stein critic, the Stein bridge encourages the energy model to seek more modes in data instead of focusing on some dominated modes, thus alleviating mode-collapse issue.

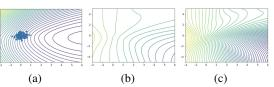


Figure 2: (a) Contour of an energy model with one mode and empirical data from a distribution with a different mode (blue dots); (b) & (c) Contours of the Stein critics between the two distributions learned w/ and w/o the Stein bridge, respectively.

To illustrate this, we consider a case where we have an energy model initialized with one mode center and data sampled from distribution of another mode, as depicted in Fig. 2(a). Fig. 2(b) and 2(c) compare the Stein critics when using Stein bridge and not, respectively. The Stein bridge helps to smooth the Stein critic, as indicated by a less rapidly changing contour in Fig. 2(b) compared to Fig. 2(c), learned from the data and model distributions plotted in Fig. 2(b).

4.2 Stability of training dynamics.

We further show that Stein Bridging could stabilize adversarial training between generator and Wasserstein critic with a local convergence guarantee. As is known, the training for minimax game in GAN is difficult. When using traditional gradient methods, the training would suffer from some oscillatory behaviors [13, 26, 51]. In order to better understand the optimization behaviors, we first compare the behaviors of WGAN, likelihood- and entropy-regularized WGAN, and our Stein Bridging under SGD via an easy to comprehend toy example in one-dimensional case. Such a toy example (or a similar one) is also utilized by [12, 30] to shed lights on the instability of WGAN training². Consider a linear critic $D_{\psi}(x) = \psi x$ and generator $G_{\theta}(z) = \theta x$. Then the Wasserstein GAN objective can be written as a constrained bilinear problem: $\min_{\theta} \max_{|\psi| \le 1} \psi \mathbb{E}[x] - \psi \theta \mathbb{E}[z]$, which could be further simplified as an unconstrained version (the behaviors can be generalized to multi-dimensional cases [12]):

$$\min_{\theta} \max_{\psi} \psi - \psi \cdot \theta. \tag{4}$$

²Our theoretical discussions focus on WGAN, and we also compare with original GAN in the experiments.




Figure 3: (a) The gradient norm of Wasserstein critic with (blue) and without (red) the Stein bridge when data are sampled from a mixture of Gaussian. (b) Numerical SGD updates of Stein Bridging, WGAN and its variants with different regularizations.

Unfortunately, such simple objective cannot guarantee convergence by traditional gradient methods like SGD with alternate updating³: $\theta_{k+1} = \theta_k + \eta \psi_k$, $\psi_{k+1} = \psi_k + \eta (1 - \theta_{k+1})$. Such optimization would suffer from an oscillatory behavior, i.e., the updated parameters go around the optimum point $([\psi^*, \theta^*] = [0, 1])$ forming a circle without converging to the centrality, which is shown in Fig. 3(b). A recent study in [26] theoretically show that such oscillation is due to the interaction term in (4).

One solution to the instability of GAN training is to add (likelihood) regularization, which has been widely studied by recent literatures [43, 25]. With regularization term, the objective changes into $\min_{\theta} \max_{|\psi| \le 1} \psi \mathbb{E}[x] - \psi \theta \mathbb{E}[z] - \lambda \mathbb{E}[\log \mu(\theta z)]$, where $\mu(\cdot)$ denotes the likelihood function and λ is a hyperparameter. A recent study [41] proves that when $\lambda < 0$ (likelihood-regularization), the extra term is equivalent to maximizing sample evidence, helping to stabilize GAN training; when $\lambda > 0$ (entropy-regularization), the extra term maximizes sample entropy, which encourages diversity of generator. Here we consider a Gaussian likelihood function for generated sample x', $\mu(x') = \exp(-\frac{1}{2}(x'-b)^2)$ which is up to a constant, and the objective becomes (see Appendix D.1 for details):

$$\min_{\theta} \max_{\psi} \psi - \psi \cdot \theta - \lambda(\theta^2 - \theta).$$
(5)

The above system would converge with $\lambda < 0$ and diverge with $\lambda > 0$ in gradient-based optimization, shown in Fig. 3(b). Another issue of likelihood-regularization is that the extra term changes the optimum point and makes the model converge to a biased distribution, as proved by [41]. In this case, one can verify that the optimum point becomes $[\psi^*, \theta^*] = [-\lambda, 1]$, resulting in a bias. To avoid this issue, [41] proposes to temporally decrease $|\lambda|$ through training. However, such method would also be stuck in oscillation when $|\lambda|$ gets close to zero as is shown in Fig. 3(b).

Finally, consider our proposed model. We also simplify the density estimator as a basic energy model $p_{\phi}(x) = \exp(-\frac{1}{2}x^2 - \phi x)$ whose score function $\nabla_x \log p_{\phi}(x) = -x - \phi$. Then if we specify the two Stein discrepancies in (3) as KSD, the objective is (see Appendix D.1 for details),

$$\min_{\theta} \max_{\psi} \min_{\phi} \psi - \psi \cdot \theta + \frac{\lambda_1}{2} (1+\phi)^2 + \frac{\lambda_2}{2} (\theta+\phi)^2.$$
(6)

Interestingly, for $\forall \lambda_1, \lambda_2$, the optimum remains the same $[\psi^*, \theta^*, \phi^*] = [0, 1, -1]$. Then we show that the optimization guarantees convergence to $[\psi^*, \theta^*, \phi^*]$.

Proposition 1. Using alternate SGD for (6) geometrically decreases the square norm $N_t = |\psi^t|^2 + |\theta - 1|^2 + |\phi + 1|^2$, for any $0 < \eta < 1$ with $\lambda_1 = \lambda_2 = 1$,

$$N_{t+1} = (1 - \eta^2 (1 - \eta)^2) N_t.$$
(7)

As shown in Fig. 3(b), Stein Bridging achieves a good convergence to the right optimum. Compared with (4), the objective (6) adds a new bilinear term $\phi \cdot \theta$, which acts like a connection between the generator and estimator, and two other quadratic terms, which help to penalize the increasing of values through training. The added terms and original terms in (6) cooperate to guarantee convergence to a unique optimum. (More discussions in Appendix D.1). Moreover, Fig. 3(c) presents the training dynamics w.r.t. different λ_1 's and λ_2 's. As we can see, the convergence can be achieved with different trading-off parameters which in essence have impact on the convergence speed.

³Here, we adopt the most widely used alternate updating strategy. The simultaneous updating, i.e., $\theta_{k+1} = \theta_k + \eta \psi_k$ and $\psi_{k+1} = \psi_k + \eta (1 - \theta_k)$, would diverge in this case.

We further generalize the analysis to multi-dimensional bilinear system $F(\psi, \theta) = \theta^{\top} \mathbf{A} \psi - \mathbf{b}^{\top} \theta - \mathbf{c}^{\top} \psi$ which is extensively used by researches for analysis of GAN stability [13, 11, 26, 12]. For any bilinear system, with added term $H(\phi, \theta) = \frac{1}{2}(\theta + \phi)^{\top} \mathbf{B}(\theta + \phi)$ where $\mathbf{B} = (\mathbf{A}\mathbf{A}^{\top})^{\frac{1}{2}}$ to the objective, we can prove that i) the optimum point remains the same as the original system (Proposition 3) and ii) using alternate SGD algorithm for the new objective can guarantee convergence (Theorem 3). More discussions are given in Appendix D.2.

5 Experiments

In this section, we conduct experiments to verify the effectiveness of proposed method from multifaceted views. The implementation codes are available at https://github.com/qitianwu/ SteinBridging.

5.1 Setup

We mainly consider evaluation with two tasks: density estimation and sample generation. For density estimation, we expect the model to output estimated density values for input samples and the estimation is supposed to match the ground-truth one. For sample generation, the model aims at generating samples that are akin to the real observed ones.


We consider two synthetic datasets with mixtures of Gaussian distributions: Two-Circle and Two-Spiral. The first one is composed of 24 Gaussian mixtures that lie in two circles. The second dataset consists of 100 Gaussian mixtures densely arranged on two centrally symmetrical spiral-shaped curves. The ground-truth distributions are shown in Fig. 4(a). Details for synthetic datasets are in Appendix E.1. Furthermore, we apply the method to MNIST and CIFAR datasets which require the model to deal with high-dimensional image data.

In each dataset, we use true observed samples as input of the model and leverage them to train our model. In synthetic datasets, we sample $N_1 = 2000$ and $N_2 = 5000$ points from the ground-truth distributions as true samples for Two-Circle and Two-Spiral datasets, respectively. The true samples are shown in Fig. 4 (a). In MNIST and CIFAR, we directly use pictures in the training sets as true samples. The details for each dataset are reported in Appendix E.1.


We term our model Joint-W if using Wasserstein metric in (3) and Joint-JS if using JS divergence in this section. As we mentioned, our model is capable for 1) yielding estimated (unnormalized) density values (by the explicit energy model) for input samples and 2) generating samples (by the implicit generative model) from a noise distribution. We consider several competitors for performance comparison. For sample generation, we mainly compare our model with implicit generative models. Specifically, we basically consider the counterparts without joint training with energy model, which are equivalently valina GAN and WGAN with gradient penalty [16], for ablation study. Also, as comparison to the new regularization effects by Stein Bridging, we consider a recently proposed variational annealing regularization [41] for GANs (short as GAN+VA/WGAN+VA) with denoising auto-encoder [1] to estimate the gradient for regularization penalty. For density estimation, we mainly compare with explicit models. Specifically, we also consider the counterparts without joint training with generator model, i.e., Deep Energy Model (DEM) using Stein discrepancy [15]. Besides we compare with energy calibrated GAN (EGAN) [5] and Deep Directed Generative (DGM) Model [22] which adopt contrastive divergence to train a sample generator with an energy estimator. The hyperparameters are tuned according to quantitative metrics (will be discussed later) used for different tasks. See Appendix E.3 for implementation details.

5.2 Density Estimation of Explicit Model

As shown in Two-Circle case in Fig 5, both Joint-JS and Joint-W manage to capture all Gaussian components while other methods miss some of modes. In Two-Spiral case in Fig 4, Joint-JS and Joint-W exactly fit the ground-truth distribution. Nevertheless, DEM misses one spiral while EGAN degrades to a uniform-like distribution. DGM manages to fit two spirals but allocate high densities to regions that have low densities in the groung-truth distribution. As quantitative comparison, we study three evaluation metrics: KL & JS divergence and Area Under the Curve (AUC). Detailed information and results are in Appendix E.4 and Table 6 respectively. The values show that Joint-W and Joint-JS provide better density estimation than all the competitors over a large margin.



(a) True (b) DEM (c) EGAN (d) DGM (e) Joint-JS (f) Joint-W Figure 4: Results for density estimation. (a) Densities of real distribution. (b) \sim (f) Estimated densities given by the estimators of different methods on Two-Circle (upper) and Two-Spiral (bottom) datasets.



(a) True (b) GAN (c) WGAN (d) DGM (e) Joint-JS (f) Joint-W Figure 5: Comparison for sample quality. (a) Samples from real distribution. (b) \sim (f) Generated samples produced by the generators of different methods on Two-Circle (upper) and Two-Spiral (bottom) datasets.

We rank generated digits (and true digits) on MNIST w.r.t densities given by the energy model in Fig. 13, Fig. 14 and Fig. 15. As depicted in the figures, the digits with high densities (or low densities) given by Joint-JS possess enough diversity (the thickness, the inclination angles as well as the shapes of digits diverses). By constrast, all the digits with high densities given by DGM tend to be thin and digits with low densities are very thick. Also, as for EGAN, digits with high (or low) densities appear to have the same inclination angle (for high densities, '1' keeps straight and '9' 'leans' to the left while for low densities, just the opposite), which indicates that DGM and EGAN tend to allocate high (or low) densities to data with certain modes and miss some modes that possess high densities in ground-truth distributions. By contrast, our method manages to capture these complicated features in data distributions.

We further study model performance on detection for out-of-distribution (OOD) samples. We consider CIFAR-10 images as positive samples and construct negative samples by (I) flip images, (II) add random noise, (III) overlay two images and (IV) use images from LSUN dataset, respectively. A good density models trained on CIFAR-10 are expected to give high densities to positive samples and low densities to negative samples, with exception for case (I) (flipping images are not exactly negative samples and the model should give high densities). We use the density values rank samples and calculate AUC of false positive rate v.s. true positive rate, reported in Table 3. Our model Joint-W manages to distinguish samples for (II), (III), (IV) and is not fooled by flipping images, while DEM and EGAN fail to detect out-of-distribution samples and DGM gives wrong results, recognizing flipping images as negative samples.

5.3 Sample Quality of Implicit Model

In Fig. 5 we show the results of different generators in synthetic datasets. For Two-Circle, there are a large number of generated samples given by GAN, WGAN-GP and DGM locating between two Gaussian components, and the boundary for each component is not distinguishable. Since the ground-truth densities of regions between two components are very low, such generated samples possess low-quality, which depicts that these models capture the combinations of two dominated features (i.e., modes) in data but such combination makes no sense in practice. By contrast, Joint-JS and Joint-W could alleviate such issue, reduce the low-quality samples and produce more distinguishable

Table 2: Inception Scores (IS) and Table 3: Area Under the CurveFréchet Inception Distance (FID) on(AUC) for OOD detection inCIFAR-10 datasets.CIFAR-10 datasets.

							0.075
Method	IS	FID	Method	I	II III	IV	0.030
WGAN-GP	6.74±0.041	42.2±0.572	DEM 0	0.50 0.	.52 0.51	0.56	0.000
Energy GAN	6.89±0.081	45.6±0.375	DGM 1	1.00 1.	.00 1.00	0.82	
WGAN+VA DGM	6.90 ± 0.058 6.51 ± 0.041	45.3 ± 0.307 48.8 ± 0.492	EGAN	0.50 0.	.42 0.30	0.52	Figure
Joint-W(ours)	7.12 ±0.101	41.0 ±0.546			.92 0.95		curves
- 、 ,	1	I	0				Curves




Figure 6: Learning curves in Two-Spiral.



Figure 7: Generated digits given by the same noise z in Figure 8: Impact of (a) noise in data and (b) adjacent training epochs on MNIST.

boundaries. In Two-Spiral, similarly, the generated samples given by GAN and WGAN-GP form a circle instead of two spirals while the samples of DGM 'link' two spirals. Joint-JS manages to focus more on true high densities compared to GAN and Joint-W provides the best results. To quantitatively measure sample quality, we adopt Maximum Mean Discrepancy (MMD) and High-quality Sample Rate (HSR). Details are in Appendix E.4 and results are in Table 6 where our models can outperform the competitors over a large margin.

We report the Inception Score (IS) and Fréchet Inception Distance (FID) to measure the sample quality on CIFAR-10. As shown in Table 2, Joint-W outperforms other competitors by 0.2 and achieves 5.6% improvement over WGAN-GP w.r.t IS. As for FID, Joint-W slightly outperforms WGAN-GP and beats energy-based GAN and variational annealing regularized WGAN over a large margin. One possible reason is that these methods both consider entropy regularization which encourages diversity of generated samples but will have a negative effect on sample quality. Stein Bridging can overcome this issue via joint training with explicit model. In practice, DGM is hard for convergence during training and gives much worse performance than others.

5.4 Further Discussions

Enhancing the Stability of GAN. In Fig. 6 we present the learning curve of Joint-W compared with WGAN and likelihood- and entropy-regularized WGAN. The curves depict that joint training could reduce the variance of metric values especially during the second half of training. Furthermore, we visualize generated digits given by the same noise *z* in adjacent epochs in Fig. 7. The results show that Joint-W gives more stable generation in adjacent epochs while generated samples given by WGAN-GP and WGAN+VA exhibit an obvious variation. Especially, some digits generated by WGAN-GP and WGAN+VA change from one class to another, which is quite similar to the oscillation without convergence discussed in Section 3.2. To quantify the evaluation of bias in model distributions, we calculate distances between the means of 50000 generated digits (resp. images) and 50000 true digits (resp. images) in MNIST (reps. CIFAR-10). The results are reported in Table 5. We can see that the model distributions of other methods are more seriously biased from true distribution, compared with Joint-W.

Contaminated or Limited Data. In Fig. 8(a) we compare Joint-W with WGAN-GP for sample generation on noisy input in Two-Circle dataset. Details are in Appendix E.1. We can see that the noise ratio in data impacts the performance of WGAN-GP and Joint-W, but comparatively, the performance decline of Joint-W is less significant, which indicates better robustness of joint training w.r.t. noised data. Moreover, in Fig. 8(b), we compare Joint-W with DEM for density estimation with insufficient true data in Two-Spiral dataset. When sample size decreases from 2000 to 100, the AUC value of DEM declines dramatically. By contrast, the AUC of Joint-W exhibits a small decline when the sample size is more than 500. The results demonstrate that Stein Bridging has promising power in some extreme cases where the training sample are contaminated or limited.

6 Conclusions and Discussions

This paper aims at jointly training implicit generative model and explicit generative model via an bridging term of Stein discrepancy. Theoretically, we show that joint training could i) enforce dual regularization effects on both models and thus encourage mode exploration, and ii) help to facilitate the convergence of minimax training dynamics. Extensive experiments on various tasks show that our method can achieve better performance on both sample generation and density estimation.

Limitations. We mainly focus on GAN/WGAN as instantiations of implicit generative models and energy-based models as instantiations of explicit models for theoretical analysis and empirical evaluation. In fact, our formulation can also be extended to other models like VAE, flow model, etc. to combine the best of two worlds. Furthermore, since we propose a new learning paradigm as a piorneering endeavor on unifying the training of two generative models via concurrently optimizing three loss terms, our experiments mainly focus on synthetic datasets, MNIST and CIFAR-10. We believe our method can be applied to more complicated high-dimensional datasets given the promising results in this paper.

Potential Societal Impacts. One merit of our method is that the joint training model makes it easier to add inductive bias to the generative models, as discussed in Section 1 and 4.4. Such inductive bias enforced manually can be used to control the distribution of output samples with some desirable properties that accord with ethical considerations, e.g., fairness. Admittedly, such inductive bias would also possibly be used by some speculators for generating false works for commercial purposes. More studies are needed in the future to detect such works generated by machines in a more intelligent way and further protect intellectual property of individuals.

References

- [1] Guillaume Alain and Yoshua Bengio. What regularized auto-encoders learn from the datagenerating distribution. J. Mach. Learn. Res., 15(1):3563–3593, 2014.
- [2] Martín Arjovsky, Soumith Chintala, and Léon Bottou. Wasserstein generative adversarial networks. In *ICML*, pages 214–223, 2017.
- [3] Andrew Brock, Jeff Donahue, and Karen Simonyan. Large scale GAN training for high fidelity natural image synthesis. In *ICLR*, 2019.
- [4] Kacper Chwialkowski, Heiko Strathmann, and Arthur Gretton. A kernel test of goodness of fit. In *ICML*, pages 2606–2615, 2016.
- [5] Zihang Dai, Amjad Almahairi, Philip Bachman, Eduard H. Hovy, and Aaron C. Courville. Calibrating energy-based generative adversarial networks. In *ICLR*, 2017.
- [6] Lizhong Ding, Mengyang Yu, Li Liu, Fan Zhu, Yong Liu, Yu Li, and Ling Shao. Two generator game: Learning to sample via linear goodness-of-fit test. In *NeurIPS*, pages 11257–11268, 2019.
- [7] Chao Du, Kun Xu, Chongxuan Li, Jun Zhu, and Bo Zhang. Learning implicit generative models by teaching explicit ones. *CoRR*, abs/1807.03870, 2018.
- [8] Yilun Du and Igor Mordatch. Implicit generation and generalization in energy-based models. *CoRR*, abs/1903.08689, 2019.
- [9] L.C. Evans. *Partial Differential Equations*. Graduate studies in mathematics. American Mathematical Society, 2010.
- [10] Stuart Geman and Donald Geman. Stochastic relaxation, gibbs distributions, and the bayesian restoration of images. *IEEE Trans. Pattern Anal. Mach. Intell.*, 6(6):721–741, 1984.
- [11] Ian Gemp and Sridhar Mahadevan. Global convergence to the equilibrium of gans using variational inequalities. *CoRR*, abs/1808.01531, 2018.
- [12] Gauthier Gidel, Hugo Berard, Gaëtan Vignoud, Pascal Vincent, and Simon Lacoste-Julien. A variational inequality perspective on generative adversarial networks. In *ICLR*, 2019.
- [13] Ian J. Goodfellow. NIPS 2016 tutorial: Generative adversarial networks. *CoRR*, abs/1701.00160, 2017.

- [14] Ian J. Goodfellow, Jean Pouget-Abadie, Mehdi Mirza, Bing Xu, David Warde-Farley, Sherjil Ozair, Aaron C. Courville, and Yoshua Bengio. Generative adversarial nets. In *NIPS*, pages 2672–2680, 2014.
- [15] Will Grathwohl, Kuan-Chieh Wang, Jörn-Henrik Jacobsen, David Duvenaud, and Richard S. Zemel. Cutting out the middle-man: Training and evaluating energy-based models without sampling. *CoRR*, abs/2002.05616, 2020.
- [16] Ishaan Gulrajani, Faruk Ahmed, Martín Arjovsky, Vincent Dumoulin, and Aaron C. Courville. Improved training of wasserstein gans. In *NIPS*, pages 5767–5777, 2017.
- [17] Tuomas Haarnoja, Haoran Tang, Pieter Abbeel, and Sergey Levine. Reinforcement learning with deep energy-based policies. In *ICML*, pages 1352–1361, 2017.
- [18] Geoffrey E. Hinton. Product of experts. In ICANN'99 Artificial Neural Networks, 1999.
- [19] Geoffrey E. Hinton, Simon Osindero, and Yee Whye Teh. A fast learning algorithm for deep belief nets. *Neural Computation*, 18(7):1527–1554, 2006.
- [20] Tianyang Hu, Zixiang Chen, Hanxi Sun, Jincheng Bai, Mao Ye, and Guang Cheng. Stein neural sampler. CoRR, abs/1810.03545, 2018.
- [21] Aapo Hyvärinen. Estimation of non-normalized statistical models by score matching. J. Mach. Learn. Res., 6:695–709, 2005.
- [22] Taesup Kim and Yoshua Bengio. Deep directed generative models with energy-based probability estimation. In *ICLR*, 2017.
- [23] Durk P Kingma and Prafulla Dhariwal. Glow: Generative flow with invertible 1x1 convolutions. In *Advances in neural information processing systems*, pages 10215–10224, 2018.
- [24] Yann LeCun, Sumit Chopra, Raia Hadsell, Marc'Aurelio Ranzato, and Fu Jie Huang. A tutorial on energy-based learning. *Predicting Structured Data*, *MIT Press*, 2006.
- [25] Yingzhen Li and Richard E. Turner. Gradient estimators for implicit models. In 6th International Conference on Learning Representations, ICLR 2018, Vancouver, BC, Canada, April 30 - May 3, 2018, Conference Track Proceedings, 2018.
- [26] Tengyuan Liang and James Stokes. Interaction matters: A note on non-asymptotic local convergence of generative adversarial networks. In *AISTATS*, pages 907–915, 2019.
- [27] Qiang Liu, Jason D. Lee, and Michael I. Jordan. A kernelized stein discrepancy for goodnessof-fit tests. In *ICML*, pages 276–284, 2016.
- [28] Qiang Liu and Dilin Wang. Stein variational gradient descent: A general purpose bayesian inference algorithm. In *NIPS*, pages 2370–2378, 2016.
- [29] Qiang Liu and Dilin Wang. Learning deep energy models: Contrastive divergence vs. amortized MLE. CoRR, abs/1707.00797, 2017.
- [30] Vaishnavh Nagarajan and J. Zico Kolter. Gradient descent GAN optimization is locally stable. In NIPS, pages 5585–5595, 2017.
- [31] Radford M. Neal. Stochastic relaxation, gibbs distributions, and the bayesian restoration of images. *Handbook of Markov Chain Monte Carlo*, 2, 2011.
- [32] Jiquan Ngiam, Zhenghao Chen, Pang Wei Koh, and Andrew Y. Ng. Learning deep energy models. In *ICML*, pages 1105–1112, 2011.
- [33] Anh Nguyen, Jeff Clune, Yoshua Bengio, Alexey Dosovitskiy, and Jason Yosinski. Plug & play generative networks: Conditional iterative generation of images in latent space. In CVPR, pages 3510–3520, 2017.
- [34] Erik Nijkamp, Mitch Hill, Song-Chun Zhu, and Yingnian Wu. On learning non-convergent non-persistent short-run mcmc toward energy-based model. *CoRR*, abs/1904.09770, 2019.
- [35] Chris J Oates, Mark Girolami, and Nicolas Chopin. Control functionals for monte carlo integration. *Journal of the Royal Statistical Society, Series B*, 2017.
- [36] Alec Radford, Luke Metz, and Soumith Chintala. Unsupervised representation learning with deep convolutional generative adversarial networks. In *ICLR*, 2016.
- [37] Kevin Roth, Aurelien Lucchi, Sebastian Nowozin, and Thomas Hofmann. Stabilizing training of generative adversarial networks through regularization. In *Advances in neural information processing systems*, pages 2018–2028, 2017.

- [38] Ruslan Salakhutdinov and Geoffrey E. Hinton. Deep boltzmann machines. In *AISTATS*, pages 448–455, 2009.
- [39] Saeed Saremi, Arash Mehrjou, Bernhard Schölkopf, and Aapo Hyvärinen. Deep energy estimator networks. *CoRR*, abs/1805.08306, 2018.
- [40] Alexander Shapiro, Darinka Dentcheva, and Andrzej Ruszczyński. Lectures on stochastic programming: modeling and theory. SIAM, 2009.
- [41] Chenyang Tao, Shuyang Dai, Liqun Chen, Ke Bai, Junya Chen, Chang Liu, Ruiyi Zhang, Georgiy V. Bobashev, and Lawrence Carin. Variational annealing of gans: A langevin perspective. In *ICML*, pages 6176–6185, 2019.
- [42] Cédric Villani. Optimal transport: old and new, volume 338. Springer Science & Business Media, 2008.
- [43] David Warde-Farley and Yoshua Bengio. Improving generative adversarial networks with denoising feature matching. In 5th International Conference on Learning Representations, ICLR 2017, Toulon, France, April 24-26, 2017, Conference Track Proceedings, 2017.
- [44] Nik Weaver. Lipschitz algebras. World Scientific, 1999.
- [45] Ying Nian Wu, Song Chun Zhu, and Xiuwen Liu. Equivalence of julesz ensembles and FRAME models. *International Journal of Computer Vision*, 38(3):247–265, 2000.
- [46] Jianwen Xie, Yang Lu, Ruiqi Gao, and Ying Nian Wu. Cooperative learning of energy-based model and latent variable model via MCMC teaching. In AAAI, pages 4292–4301, 2018.
- [47] Jianwen Xie, Yang Lu, Song-Chun Zhu, and Ying Nian Wu. Cooperative training of descriptor and generator networks. *CoRR*, abs/1609.09408, 2016.
- [48] Jianwen Xie, Yang Lu, Song-Chun Zhu, and Ying Nian Wu. A theory of generative convnet. In *ICML*, pages 2635–2644, 2016.
- [49] Jianwen Xie, Yang Lu, Song-Chun Zhu, and Ying Nian Wu. A theory of generative convnet. In *ICML*, pages 2635–2644, 2016.
- [50] Shuangfei Zhai, Yu Cheng, Weining Lu, and Zhongfei Zhang. Deep structured energy based models for anomaly detection. In *ICML*, pages 1100–1109, 2016.
- [51] Guojun Zhang and Yaoliang Yu. Convergence of gradient methods on bilinear zero-sum games. In *ICLR*, 2020.
- [52] Junbo Jake Zhao, Michaël Mathieu, and Yann LeCun. Energy-based generative adversarial networks. In *ICLR*, 2017.
- [53] Song Chun Zhu, Ying Nian Wu, and David Mumford. Minimax entropy principle and its application to texture modeling. *Neural Computation*, 9(8):1627–1660, 1997.

Checklist

- 1. For all authors...
 - (a) Do the main claims made in the abstract and introduction accurately reflect the paper's contributions and scope? [Yes]
 - (b) Did you describe the limitations of your work? [Yes]
 - (c) Did you discuss any potential negative societal impacts of your work? [Yes]
 - (d) Have you read the ethics review guidelines and ensured that your paper conforms to them? [Yes]
- 2. If you are including theoretical results...
 - (a) Did you state the full set of assumptions of all theoretical results? [Yes] See Section 4
 - (b) Did you include complete proofs of all theoretical results? [Yes] See Appendix D
- 3. If you ran experiments...
 - (a) Did you include the code, data, and instructions needed to reproduce the main experimental results (either in the supplemental material or as a URL)? [Yes] See Appendix E.1
 - (b) Did you specify all the training details (e.g., data splits, hyperparameters, how they were chosen)? [Yes] See Appendix E.3
 - (c) Did you report error bars (e.g., with respect to the random seed after running experiments multiple times)? [Yes]
 - (d) Did you include the total amount of compute and the type of resources used (e.g., type of GPUs, internal cluster, or cloud provider)? [Yes] See Appendix E.3
- 4. If you are using existing assets (e.g., code, data, models) or curating/releasing new assets...
 - (a) If your work uses existing assets, did you cite the creators? [Yes]
 - (b) Did you mention the license of the assets? [N/A]
 - (c) Did you include any new assets either in the supplemental material or as a URL? [N/A]
 - (d) Did you discuss whether and how consent was obtained from people whose data you're using/curating? [N/A]
 - (e) Did you discuss whether the data you are using/curating contains personally identifiable information or offensive content? [N/A]
- 5. If you used crowdsourcing or conducted research with human subjects...
 - (a) Did you include the full text of instructions given to participants and screenshots, if applicable? [N/A]
 - (b) Did you describe any potential participant risks, with links to Institutional Review Board (IRB) approvals, if applicable? [N/A]
 - (c) Did you include the estimated hourly wage paid to participants and the total amount spent on participant compensation? [N/A]

A Literature Reviews

We discuss some of related literature and shed lights on the relationship between our work with others.

A.1 Explicit Generative Models

Explicit generative models are interested in fitting each instance with a scalar (unnormalized) density expected to explicitly capture the distribution behind data. Such densities are often up to a constant and called as energy functions which are common in undirected graphical models [24]. Hence, explicit generative models are also termed as energy-based models. An early version of energy-based models is the FRAME (Filters, Random field, And Maximum Entropy) model [53, 45]. Later on, some works leverage deep neural networks to model the energy function [32, 49] and pave the way for researches on deep energy model (DEM) (e.g., [29, 22, 50, 17, 8, 34]). Apart from DEM, there are also some other forms of deep explicit models based on deep belief networks [19] and deep Boltzmann machines [38].

The normalized constant under the energy function requires an intractable integral over all possible instances, which makes the model hard to learn via Maximum Likelihood Estimation (MLE). To solve this issue, some works propose to approximate the constant by MCMC methods [10, 31]. However, MCMC requires an inner-loop samples in each training, which induces high computational costs. Another solution is to optimize an alternate surrogate loss function. For example, contrastive divergence (CD) [29] is proposed to measure how much KL divergence can be improved by running a small numbers of Markov chain steps towards the intractable likelihood, while score matching (SM) [21] detours the constant by minimizing the distance for gradients of log-likelihoods. A recent study [15] uses Stein discrepancy to train unnormalized model. The Stein discrepancy does not require the normalizing constant and makes the training tractable. Moreover, the intractable normalized constant makes it hard to sample from. To obtain an accurate samples from unnormalized densities, many studies propose to approximate the generation by diffusion-based processes, like generative flow [33] and variational gradient descent ([28]). Also, a recent work [20] leverages Stein discrepancy to design a neural sampler from unnormalized densities. The fundamental disadvantage of explicit model is that the energy-based learning is difficult to accurately capture the distribution of true samples due to the low manifold of real-world instances [29].

A.2 Implicit Generative Models

Implicit generative models focus on a generation mapping from random noises to generated samples. Such mapping function is often called as generator and possesses better flexibility compared with explicit models. One typical implicit model is Generative Adversarial Networks (GAN) [14]. GAN targets an adversarial game between the generator and a discriminator (or critic in WGAN) that aims at discriminating the generated and true samples. In this paper, we focus on GAN and its variants (e.g., WGAN [2], WGAN-GP [16], DCGAN [36], etc.) as the implicit generative model and we leave the discussions on other implicit models as future work.

Two important issues concerning GAN and its variants are instability of training and local optima. The typical local optima for GAN can be divided into two categories: mode-collapse (the model fails to capture all the modes in data) and mode-redundance (the model generates modes that do not exist in data). Recently there are many attempts to solve these issues from various perspectives. One perspective is from regularization. Two typical regularization methods are likelihood-based and entropy-based regularization with the prominent examples [43] and [25] that respectively leverage denoising feature matching and implicit gradient approximation to enforce the regularization constraints. The likelihood and entropy regularizations could respectively help the generator to focus on data distribution and encourage more diverse samples, and a recent work [41] uses Langevin dynamics to indicate that i) the entropy and likelihood regularizations would make the model converge to a surrogate point with a bias from original data distribution. Then [41] proposes a variational annealing strategy to empirically unite two regularizations and tackle the biased distributions.

To deal with the instability issue, there are also some recent literatures from optimization perspectives and proposes different algorithms to address the non-convergence of minimax game optimization (for instance, [11, 26, 12]). Moreover, the disadvantage of implicit models is the lack of explicit densities over instances, which disables the black-box generator to characterize the distributions behind data.

A.3 Attempts to Combine Both of the Worlds

Recently, there are several studies that attempt to combine explicit and implicit generative models from different ways. For instance, [52] proposes energy-based GAN that leverages energy model as discriminator to distinguish the generated and true samples. The similar idea is also used by [22] and [5] which let the discriminator estimate a scaler energy value for each sample. Such discriminator is optimized to give high energy to generated samples and low energy to true samples while the generator aims at generating samples with low energy. The fundamental difference is that [52] and [5] both aim at minimizing the discrepancy between distributions of generated and true samples while the motivation of [22] is to minimize the KL divergence between estimated densities and true samples. [22] adopts contrastive divergence (CD) to link MLE for energy model over true data with the adversarial training of energy-based GAN. However, both CD-based method and energy-based GAN have limited power for both generator and discriminator. Firstly, if the generated samples resemble true samples, then the gradients for discriminator given by true and generated samples are just the opposite and will counteract each other, and the training will stop before the discriminitor captures accurate data distribution. Second, since the objective boils down to minimizing the KL divergence (for [22]) or Wasserstein distance (for [5]) between model and true distributions, the issues concerning GAN (or WGAN) like training instability and mode-collapse would also bother these methods.

Another way for combination is by cooperative training. [47] (and its improved version [46]) leverages the samples of generator as the MCMC initialization for energy-based model. The synthesized samples produced from finite-step MCMC are closer to the energy model and the generator is optimized to make the finite-step MCMC revise its initial samples. Also, a recent work [7] proposes to regard the explicit model as a teacher net who guides the training of implicit generator as a student net to produce samples that could overcome the mode-collapse issue. The main drawback of cooperative training is that they indirectly optimize the discrepancy between the generator and data distribution via the energy model as a 'mediator', which leads to a fact that once the energy model gets stuck in a local optimum (e.g., mode-collapse or mode-redundance) the training for the generator would be affected. In other words, the training for two models would constrain rather than exactly compensate each other. Different from existing methods, our model considers three discrepancies simultaneously as a triangle to jointly train the generator and the estimator, enabling them to compensate and reinforce each other.

B Background for Stein Discrepancy

Assume $q(\mathbf{x})$ to be a continuously differentiable density supported on $\mathcal{X} \subset \mathbb{R}^d$ and $\mathbf{f} : \mathbb{R}^d \to \mathbb{R}^{d'}$ a smooth vector function. Define $\mathcal{A}_q[\mathbf{f}(\mathbf{x})] = \nabla_{\mathbf{x}} \log q(\mathbf{x})\mathbf{f}(\mathbf{x})^\top + \nabla_{\mathbf{x}}\mathbf{f}(\mathbf{x})$ as a Stein operator. If \mathbf{f} is a Stein class (satisfying some mild boundary conditions) then we have the following Stein identity property:

$$\mathbb{E}_{\mathbf{x} \sim q}[\mathcal{A}_q[\mathbf{f}(\mathbf{x})]] = \mathbb{E}_{\mathbf{x} \sim q}[\nabla_{\mathbf{x}} \log q(\mathbf{x})\mathbf{f}(\mathbf{x})^\top + \nabla_{\mathbf{x}}\mathbf{f}(\mathbf{x})] = 0.$$

Such property induces Stein discrepancy between distributions $\mathbb{P}: p(\mathbf{x})$ and $\mathbb{Q}: q(\mathbf{x}), \mathbf{x} \in \mathcal{X}$:

$$\mathcal{S}(\mathbb{Q},\mathbb{P}) = \sup_{\mathbf{f}\in\mathcal{F}} \Gamma(\mathbb{E}_{\mathbf{x}\sim q}[\mathcal{A}_p[\mathbf{f}(\mathbf{x})]]) = \sup_{\mathbf{f}\in\mathcal{F}} \{\Gamma(\mathbb{E}_{\mathbf{x}\sim q}[\nabla_{\mathbf{x}}\log p(\mathbf{x})\mathbf{f}(\mathbf{x})^\top + \nabla_{\mathbf{x}}\mathbf{f}(\mathbf{x})])\}, \quad (8)$$

where **f** is what we call *Stein critic* that exploits over function space \mathcal{F} and if \mathcal{F} is large enough then $\mathcal{S}(\mathbb{Q}, \mathbb{P}) = 0$ if and only if $\mathbb{Q} = \mathbb{P}$. Note that in (1), we do not need the normalized constant for $p(\mathbf{x})$ which enables Stein discrepancy to deal with unnormalized density.

If \mathcal{F} is a unit ball in a Reproducing Kernel Hilbert Space (RKHS) with a positive definite kernel function $k(\cdot, \cdot)$, then the supremum in (1) would have a close form (see [27, 4, 35] for more details):

$$S_K(\mathbb{Q},\mathbb{P}) = \mathbb{E}_{\mathbf{x},\mathbf{x}'\sim q}[u_p(\mathbf{x},\mathbf{x}')],\tag{9}$$

where $u_p(\mathbf{x}, \mathbf{x}') = \nabla_{\mathbf{x}} \log p(\mathbf{x})^\top k(\mathbf{x}, \mathbf{x}') \nabla_{\mathbf{x}} \log p(\mathbf{x}') + \nabla_{\mathbf{x}} \log p(\mathbf{x})^\top \nabla_{\mathbf{x}} k(x, \mathbf{x}') + \nabla_{\mathbf{x}} k(\mathbf{x}, \mathbf{x}')^\top \nabla_{\mathbf{x}} \log p(\mathbf{x}') + tr(\nabla_{\mathbf{x}, \mathbf{x}'} k(\mathbf{x}, \mathbf{x}'))$. This (9) gives the Kernel Stein Discrepancy (KSD). An equivalent definition is

$$\mathcal{S}_{K}(\mathbb{Q},\mathbb{P}) = \mathbb{E}_{\mathbf{x},\mathbf{x}'\sim\mathbb{P}}[(\nabla_{x}\log d\mathbb{P}/d\mathbb{Q}(\mathbf{x}))^{\top}k(\mathbf{x},\mathbf{x}')\nabla_{x}\log d\mathbb{P}/d\mathbb{Q}(\mathbf{x}')],$$

C Proofs of Results in Section 4.1

C.1 Proof of Theorem 1

Proof. Applying Kantorovich's duality on $\mathcal{W}(\mathbb{P}_G, \mathbb{P}_{real})$ and using the exhaustiveness assumption on the generator, we rewrite the problem as

$$\min_{E,\mathbb{P}} \max_{D} \{ \mathbb{E}_{\mathbb{P}}[D] - \mathbb{E}_{\mathbb{P}_{real}}[D] + \lambda_1 \mathcal{S}(\mathbb{P}_{real}, \mathbb{P}_E) + \lambda_2 \mathcal{S}(\mathbb{P}, \mathbb{P}_E) \},$$
(10)

where the minimization with respect to E is over all energy functions, the minimization with respect to \mathbb{P} is over all probability distributions with continuous density, and the maximization with respect to D is over all 1-Lipschitz continuous functions. Recall the definition of kernel Stein discrepancy

$$\mathcal{S}(\mathbb{P}, \mathbb{P}_E) = \mathbb{E}_{\mathbf{x}, \mathbf{x}' \sim \mathbb{P}}[(\nabla_x \log d\mathbb{P}/d\mathbb{P}_E(\mathbf{x}))^\top k(\mathbf{x}, \mathbf{x}') \nabla_x \log d\mathbb{P}/d\mathbb{P}_E(\mathbf{x}')],$$

where $d\mathbb{P}/d\mathbb{P}_E$ is the Radon-Nikodym derivative. Observe that $\mathcal{S}(\mathbb{P}, \mathbb{P}_E)$ is infinite if \mathbb{P} is not absolutely continuous with respect to \mathbb{P}_E . Hence, to minimize the objective of (10), it suffices to consider those \mathbb{P} 's that are absolutely continuous with respect to \mathbb{P}_E .

Fixing E, we claim that we can swap \min_h and \max_D in (10). Indeed, introducing a change of variable $H(\mathbf{x}) = \log d\mathbb{P}/d\mathbb{P}_E$, then problem (10) becomes

$$\min_{E,h} \max_{D} \left\{ \mathbb{E}_{\mathbb{P}_{E}}[e^{H}D] - \mathbb{E}_{\mathbb{P}_{real}}[D] + \lambda_{1} \mathcal{S}(\mathbb{P}_{real},\mathbb{P}_{E}) + \lambda_{2} \mathbb{E}_{\mathbf{x},\mathbf{x}'\sim\mathbb{P}}[\nabla_{x}H(\mathbf{x})^{\top}k(\mathbf{x},\mathbf{x}')\nabla_{x}H(\mathbf{x}')] \right\}.$$

The objective function is linear in D and convex in H due to the convexity of the exponential function, the linearity of expectation operator and differential operator, and the positive definiteness of k. Without loss of generality, we can restrict D to be such that $D(\mathbf{x}_0) = 0$ for some element \mathbf{x}_0 , as a constant shift does not change the value of $\mathbb{E}_{\mathbb{P}_E}[(1+h)D] - \mathbb{E}_{\mathbb{P}_{real}}[D]$. The set of Lipschitz functions that vanish at \mathbf{x}_0 is a Banach space, and the set of 1-Lipschitz functions is compact [44]. Moreover, $L^1(\mathbb{P}_E)$ is also a Banach space and the objective function is linear in both h and D. The above verifies the condition of Sion's minimax theorem, and thus the claim is proved.

Swapping min_h and max_D in (11). Introducing a variable replacement $h := e^H - 1 = d\mathbb{P}/d\mathbb{P}_E - 1$, then problem (10) becomes

$$\min_{E} \max_{D} \min_{h} \left\{ \mathbb{E}_{\mathbb{P}_{E}}[(1+h)D] - \mathbb{E}_{\mathbb{P}_{real}}[D] + \lambda_{1} \mathcal{S}(\mathbb{P}_{real}, \mathbb{P}_{E}) + \lambda_{2} \cdot \mathbb{E}_{\mathbf{x}, \mathbf{x}' \sim \mathbb{P}}[\nabla_{x} \log(1+h(\mathbf{x}))^{\top} k(\mathbf{x}, \mathbf{x}') \nabla_{x} \log(1+h(\mathbf{x}'))] \right\},$$
(11)

where the minimization with respect to h is over all $L^1(\mathbb{P}_E)$ functions with \mathbb{P}_E -expectation zero. Fixing E and D, we consider

$$\min_{h:\mathbb{E}_{\mathbb{P}_{E}}[h]=0} \left\{ \mathbb{E}_{\mathbb{P}_{E}}[hD] + \lambda_{2} \cdot \mathbb{E}_{\mathbf{x},\mathbf{x}'\sim\mathbb{P}}[\nabla_{x}\log(1+h(\mathbf{x}))^{\top}k(\mathbf{x},\mathbf{x}')\nabla_{x}\log(1+h(\mathbf{x}'))] \right\}$$

$$= \min_{h:\mathbb{E}_{\mathbb{P}_{E}}[h]=0} \left\{ \mathbb{E}_{\mathbb{P}_{E}}[hD] + \lambda_{2} \cdot \mathbb{E}_{\mathbf{x},\mathbf{x}'\sim\mathbb{P}}\left[\frac{\nabla_{x}h(\mathbf{x})^{\top}}{1+h(\mathbf{x})}k(\mathbf{x},\mathbf{x}')\frac{\nabla_{x}h(\mathbf{x}')}{1+h(\mathbf{x}')}\right] \right\}$$

$$= \min_{h:\mathbb{E}_{\mathbb{P}_{E}}[h]=0} \left\{ \mathbb{E}_{\mathbb{P}_{E}}[hD] + \lambda_{2} \cdot \mathbb{E}_{\mathbf{x},\mathbf{x}'\sim\mathbb{P}_{E}}\left[\nabla_{x}h(\mathbf{x})^{\top}k(\mathbf{x},\mathbf{x}')\nabla_{x}h(\mathbf{x}')\right] \right\},$$

where the first equality follows from the chain rule of the derivative, and the second equality follows from a change of measure $d\mathbb{P} = (1+h)d\mathbb{P}_E$. Introducing an auxiliary variable r so that r^2 is an upper bound of $\mathbb{E}_{\mathbf{x},\mathbf{x}'\sim\mathbb{P}_E}\left[\nabla_x h(\mathbf{x})^\top k(\mathbf{x},\mathbf{x}')\nabla_x h(\mathbf{x}')\right]$, we have that

$$\min_{h:\mathbb{E}_{\mathbb{P}_{E}}[h]=0} \left\{ \mathbb{E}_{\mathbb{P}_{E}}[hD] + \lambda_{2} \cdot \mathbb{E}_{\mathbf{x},\mathbf{x}'\sim\mathbb{P}_{E}} \left[\nabla_{x}h(\mathbf{x})^{\top}k(\mathbf{x},\mathbf{x}')\nabla_{x}h(\mathbf{x}') \right] \right\}$$

$$= \min_{r\geq0} \min_{h:\mathbb{E}_{\mathbb{P}_{E}}[h]=0} \left\{ \mathbb{E}_{\mathbb{P}_{E}}[hD] + \lambda_{2}r^{2} : \mathbb{E}_{\mathbf{x},\mathbf{x}'\sim\mathbb{P}_{E}} \left[\nabla_{x}h(\mathbf{x})^{\top}k(\mathbf{x},\mathbf{x}')\nabla_{x}h(\mathbf{x}') \right] \le r^{2} \right\}$$

$$= \min_{r\geq0} \min_{h:\mathbb{E}_{\mathbb{P}_{E}}[h]=0} \left\{ r\mathbb{E}_{\mathbb{P}_{E}}[hD] + \lambda_{2}r^{2} : \mathbb{E}_{\mathbf{x},\mathbf{x}'\sim\mathbb{P}_{E}} \left[\nabla_{x}h(\mathbf{x})^{\top}k(\mathbf{x},\mathbf{x}')\nabla_{x}h(\mathbf{x}') \right] \le 1 \right\}$$

$$= \min_{r\geq0} \left\{ \lambda_{2}r^{2} - r \|D\|_{H^{-1}(\mathbb{P}_{E};k)} \right\}$$

$$= -\frac{1}{4\lambda_{2}} \|D\|_{H^{-1}(\mathbb{P}_{E};k)}^{2},$$

where the first equality holds because the minimization over r forces $r^2 = \mathbb{E}_{\mathbf{x},\mathbf{x}'\sim\mathbb{P}_E}[\nabla_x h(\mathbf{x})^\top k(\mathbf{x},\mathbf{x}')\nabla_x h(\mathbf{x}')]$ at optimality; the second equality follows from a change of variable from h to rh; and the third equality follows from the definition of the kernel Sobolev dual norm. Plugging back in (11) yields the ideal result.

C.2 Proof for Theorem 2

Proof. Applying the definition of Stein discrepancy on $\mathcal{S}(\mathbb{P}_E, \mathbb{P}_G)$ and under the exhaustiveness assumption of G, we rewrite the problem as

$$\min_{E \mathbb{P}} \max_{\mathbf{f}} \{\lambda_1 \mathcal{S}(\mathbb{P}_{\text{real}}, \mathbb{P}_E) + \lambda_2 \mathbb{E}_{\mathbf{y} \sim \mathbb{P}}[\mathcal{A}_{\mathbb{P}_E} \mathbf{f}(\mathbf{y})] + \mathcal{W}(\mathbb{P}_{\text{real}}, \mathbb{P})\},\$$

where the minimization with respect to E is over the set of all engergy functions; the minimization with respect to \mathbb{P} is over all distributions; and the maximization with respect to \mathbf{f} is over the Stein class for \mathbb{P}_E . Observe that by definition, $\mathbb{E}_{\mathbb{P}}[\mathcal{A}_{\mathbb{P}_E}\mathbf{f}(\mathbf{y})]$ equals $\mathbb{E}_{\mathbb{P}}[\nabla_y \log d\mathbb{P}_E/d\mathbb{P}(\mathbf{y})\mathbf{f}(\mathbf{y})^\top + \nabla_y \mathbf{f}(\mathbf{y})]$, which is infinite if \mathbb{P} is not absolutely continuous in \mathbb{P}_E , hence those \mathbb{P} 's that are not absolutely continuous in \mathbb{P}_E are automatically ruled out.

Let us fix E. Using a similar argument as in the proof of Theorem 1, it suffices to restrict \mathbb{P} on the set of distributions that are absolutely continuous with respect to \mathbb{P}_E , which can be identified as the set of $L^1(\mathbb{P}_E)$ functions with \mathbb{P}_E -mean zero and is thus Banach. Together with the compactness assumption of the Stein class, using Sion's minimax theorem, we can swap the minimization over \mathbb{P} and the maximization over f. Now, fixing further f, consider

$$\min_{\mathbb{P}} \left\{ \lambda_2 \mathbb{E}_{\mathbf{y} \sim \mathbb{P}} [\mathcal{A}_{\mathbb{P}_E} \mathbf{f}(\mathbf{y})] + \mathcal{W}(\mathbb{P}_{\text{real}}, \mathbb{P}) \right\}.$$
(12)

Recall the definition of Wasserstein metric

$$\mathcal{W}(\mathbb{P}_{\text{real}}, \mathbb{P}) = \min_{\gamma} \mathbb{E}_{(\mathbf{x}, \mathbf{y}) \sim \gamma}[\|\mathbf{x} - \mathbf{y}\|],$$

where the minimization is over all joint distributions of (\mathbf{x}, \mathbf{y}) with x-marginal \mathbb{P}_{real} and y-marginal \mathbb{P} . We rewrite problem (12) as

$$\min_{\mathbb{P},\gamma} \{ \mathbb{E}_{(\mathbf{x},\mathbf{y})\sim\gamma} \left[\lambda_2 \ \mathcal{A}_{\mathbb{P}_E} \mathbf{f}(\mathbf{y}) + ||\mathbf{x}-\mathbf{y}|| \right] \},\$$

where γ has marginals \mathbb{P}_{real} and \mathbb{P} . Since \mathbb{P} is unconstrained, the above problem is further equivalent to

$$\min_{\gamma} \{ \mathbb{E}_{(\mathbf{x}, \mathbf{y}) \sim \gamma} \left[\lambda_2 \mathcal{A}_{\mathbb{P}_E} \mathbf{f}(\mathbf{y}) \right] + ||\mathbf{x} - \mathbf{y}||] \},\$$

where the minimization is over all joint distributions of (x, y) with x-marginal being \mathbb{P}_{real} . Using the law of total expectation, the problem above is equivalent to

$$\min_{\{\gamma_{\mathbf{x}}\}_{\mathbf{x}\in \text{supp}\mathbb{P}_{\text{real}}}} \mathbb{E}_{\mathbf{x}\sim\mathbb{P}_{\text{real}}} \left[\mathbb{E}_{\mathbf{y}\sim\gamma_{\mathbf{x}}} \left[\lambda_{2}\mathcal{A}_{\mathbb{P}_{E}}\mathbf{f}(\mathbf{y}) + ||\mathbf{x}-\mathbf{y}|| \mid \mathbf{x} \right] \right]$$

$$= \mathbb{E}_{\mathbf{x}\sim\mathbb{P}_{\text{real}}} \left[\min_{\gamma_{\mathbf{x}}} \left\{ \mathbb{E}_{\mathbf{y}\sim\gamma_{\mathbf{x}}} \left[\lambda_{2}\mathcal{A}_{\mathbb{P}_{E}}\mathbf{f}(\mathbf{y}) + ||\mathbf{x}-\mathbf{y}|| \mid \mathbf{x} \right] \right\} \right]$$

$$= \mathbb{E}_{\mathbf{x}\sim\mathbb{P}_{\text{real}}} \left[\min_{\mathbf{y}\in\mathcal{X}} \{\lambda_{2}\mathcal{A}_{\mathbb{P}_{E}}\mathbf{f}(\mathbf{y}) + ||\mathbf{x}-\mathbf{y}|| \} \right]$$

where the minimization in the first line of the equation is over $\gamma_{\mathbf{x}}$, the set of all conditional distributions of \mathbf{y} given \mathbf{x} where \mathbf{x} is over the support supp \mathbb{P}_{real} of \mathbb{P}_{real} ; the exchanging of min and \mathbb{E} in the first equality follows from the interchangebability principle [40]; the second equality holds because the infimum can be restricted to the set of point masses. This is because the inner minimization over $\gamma_{\mathbf{x}}$ in the second line above can be attained at a Dirac mass concentrated on the minimizer $\arg \min_{\mathbf{y}} \{\lambda_2 \mathcal{A}_{\mathbb{P}_E} \mathbf{f}(\mathbf{y}) + ||\mathbf{x} - \mathbf{y}||\}$, provided that the minimizer exists; otherwise we can use an approximation argument to show it suffices to only consider point masses. Finally, the original problem is equivalent to

$$\min_{E} \max_{\mathbf{f}} \left\{ \lambda_1 \mathcal{S}(\mathbb{P}_{\text{real}}, \mathbb{P}_E) + \mathbb{E}_{\mathbf{x} \sim \mathbb{P}_{\text{real}}} \left[\min_{\mathbf{y} \in \mathcal{X}} \{\lambda_2 \mathcal{A}_{\mathbb{P}_E} \mathbf{f}(\mathbf{y}) + ||\mathbf{x} - \mathbf{y}|| \} \right] \right\}$$

Therefore, the proof is completed using the definition of Moreau-Yosida regularization.

D Details and Proofs in Section 4.2

D.1 One-Dimensional Case

Proposition 2. Using alternate SGD for (6) geometrically decreases the square norm $N_t = |\psi^t|^2 + |\theta - 1|^2 + |\phi + 1|^2$, for any $0 < \eta < 1$ with $\lambda_1 = \lambda_2 = 1$,

$$N_{t+1} = (1 - \eta^2 (1 - \eta)^2) N_t.$$
(13)

Proof. Instead of directly studying the optimization for (6), we first prove the following problem will converge to the unique optimum,

$$\min_{\theta} \max_{\psi} \min_{\phi} \theta \psi + \theta \phi + \frac{1}{2} \theta^2 + \phi^2.$$
(14)

Applying alternate SGD we have the following iterations:

$$\psi_{t+1} = \psi_t + \eta * \theta_t,$$

$$\phi_{t+1} = \phi_t - \eta * (\theta_t + 2\phi_t) = (1 - 2\eta)\phi_t - \eta\theta_t,$$

$$\theta_{t+1} = \theta_t - \eta(\psi_{t+1} + \phi_{t+1} + \theta_t) = -\eta(1 - 2\eta)\phi_t + (1 - \eta)\theta_t - \eta\psi_t.$$

Then we obtain the relationship between adjacent iterations:

$$\begin{bmatrix} \psi_{t+1} \\ \phi_{t+1} \\ \theta_{t+1} \end{bmatrix} = \begin{bmatrix} 1 & 0 & \eta \\ 0 & 1-2\eta & -\eta \\ -\eta & -\eta(1-2\eta) & 1-\eta \end{bmatrix} \cdot \begin{bmatrix} \psi_t \\ \phi_t \\ \theta_t \end{bmatrix} = M \cdot \begin{bmatrix} \psi_t \\ \phi_t \\ \theta_t \end{bmatrix}$$

We further calculate the eigenvalues for matrix M and have the following equations (assume the eigenvalue as λ):

$$(\lambda - 1)^3 + 3\eta(\lambda - 1)^2 + 2\eta^2(1 + \eta)(\lambda - 1) + 2\eta^3 = 0.$$

One can verify that the solutions to the above equation satisfy $|\lambda| < \sqrt{(1 - \eta + \eta^2)(1 + \eta - \eta^2)}$. Then we have the following relationship

$$\left\| \begin{bmatrix} \psi_{t+1} \\ \phi_{t+1} \\ \theta_{t+1} \end{bmatrix} \right\|_2^2 = \left\| \begin{bmatrix} \psi_t & \phi_t & \theta_t \end{bmatrix} \cdot M^\top M \cdot \begin{bmatrix} \psi_t \\ \phi_t \\ \theta_t \end{bmatrix} \right\|_2^2 \le \lambda_m^2 \cdot \left\| \begin{bmatrix} \psi_t \\ \phi_t \\ \theta_t \end{bmatrix} \right\|_2^2$$

where λ_m denotes the eigenvalue with the maximum absolute value of matrix M. Hence, we have

$$\psi_{t+1}^2 + \phi_{t+1}^2 + \theta_{t+1}^2 \le (1 - \eta + \eta^2)(1 + \eta - \eta^2)[\psi_t^2 + \phi_t^2 + \theta_t^2]$$

We proceed to replace ψ , ϕ and θ in (14) by ψ' , ϕ' and θ' respectively and conduct a change of variable: let $\theta' = 1 - \theta$ and $\phi' = -1 - \phi$. Then we get the conclusion in the proposition.

As shown in Fig. 3(b), Stein Bridging achieves a good convergence to the right optimum. Compared with (4), the objective (6) adds a new bilinear term $\phi \cdot \theta$, which acts like a connection between the generator and estimator, and two other quadratic terms, which help to penalize the increasing of values through training. The added terms and original terms in (6) cooperate to guarantee convergence to a unique optimum. In fact, the added terms $\frac{\lambda_1}{2}(1+\phi)^2 + \frac{\lambda_2}{2}(\theta+\phi)^2$ in (6) and the original terms $\psi - \psi \cdot \theta$ in WGAN play both necessary roles to guarantee the convergence to the unique optimum points $[\psi^*, \theta^*, \phi^*] = [0, 1, -1]$. If we remove the critic and optimize θ and ϕ with the remaining loss terms, we would find that the training would converge but not necessarily to $[\psi^*, \theta^*] = [0, 1]$ (since the optimum points are not unique in this case). On the other hand, if we remove the estimator, the system degrades to (4) and would not converge to the unique optimum point $[\psi^*, \theta^*] = [0, 1]$. If we consider both of the world and optimize three terms together, the training would converge to a unique global optimum $[\psi^*, \theta^*, \phi^*] = [0, 1, -1]$.

D.2 Generalization to Bilinear Systems

Our analysis in the one-dimension case inspires us that we can add affiliated variable to modify the objective and stabilize the training for general bilinear system. The bilinear system is of wide interest for researchers focusing on stability of GAN training ([13, 26, 12, 11, 51]). The general bilinear function can be written as

$$F(\boldsymbol{\psi}, \boldsymbol{\theta}) = \boldsymbol{\theta}^{\top} \mathbf{A} \boldsymbol{\psi} - \mathbf{b}^{\top} \boldsymbol{\theta} - \mathbf{c}^{\top} \boldsymbol{\psi}, \qquad (15)$$

where ψ, θ are both *r*-dimensional vectors and the objective is $\min_{\theta} \max_{r, t} F(\psi, \theta)$ which can be seen

as a basic form of various GAN objectives. Unfortunately, if we directly use simultaneous (resp. alternate) SGD to optimize such objectives, one can obtain divergence (resp. fluctuation). To solve the issue, some recent papers propose several optimization algorithms, like extrapolation from the past ([12]), crossing the curl ([11]) and consensus optimization ([26]). Also, [26] shows that it is the interaction term which generates non-zero values for $\nabla_{\theta\psi}F$ and $\nabla_{\psi\theta}F$ that leads to such instability of training. Different from previous works that focused on algorithmic perspective, we propose to add new affiliated variables which modify the objective function and allow the SGD algorithm to achieve convergence without changing the optimum points.

Based on the minimax objective of (15) we add affiliated r-dimensional variable ϕ (corresponding to the estimator in our model) the original system and tackle the following problem:

$$\min_{\boldsymbol{\theta}} \max_{\boldsymbol{\psi}} \min_{\boldsymbol{\phi}} F(\boldsymbol{\psi}, \boldsymbol{\theta}) + \alpha H(\boldsymbol{\phi}, \boldsymbol{\theta}),$$
(16)

where $H(\phi, \theta) = \frac{1}{2}(\theta + \phi)^{\top} \mathbf{B}(\theta + \phi)$, $\mathbf{B} = (\mathbf{A}\mathbf{A}^{\top})^{\frac{1}{2}}$ and α is a non-negative constant. Theoretically, the new problem keeps the optimum points of (15) unchanged. Let $L(\psi, \phi, \theta) = F(\psi, \theta) + \alpha G(\phi, \theta)$.

Proposition 3. Assume the optimum point of $\min_{\theta} \max_{\psi} F(\psi, \theta)$ are $[\psi^*, \theta^*]$, then the optimum points of (16) would be $[\psi^*, \theta^*, \phi^*]$ where $\phi^* = -\theta^*$.

Proof. The condition tells us that $\nabla_{\theta} F(\psi^*, \theta) = 0$ and $\nabla_{\psi} F(\psi, \theta^*) = 0$. Then we derive the gradients for $L(\psi, \phi, \theta)$,

$$\nabla_{\boldsymbol{\psi}} L(\boldsymbol{\psi}^*, \boldsymbol{\phi}, \boldsymbol{\theta}) = \nabla_{\boldsymbol{\theta}} F(\boldsymbol{\psi}^*, \boldsymbol{\theta}) = 0, \tag{17}$$

$$\nabla_{\boldsymbol{\theta}} L(\boldsymbol{\psi}, \boldsymbol{\phi}, \boldsymbol{\theta}^*) = \nabla_{\boldsymbol{\theta}} F(\boldsymbol{\psi}, \boldsymbol{\theta}^*) + \nabla_{\boldsymbol{\theta}} H(\boldsymbol{\phi}, \boldsymbol{\theta}^*) = \frac{1}{2} (\mathbf{B} + \mathbf{B}^{\top}) (\boldsymbol{\theta}^* + \boldsymbol{\phi}),$$
(18)

$$\nabla_{\boldsymbol{\phi}} L(\boldsymbol{\psi}, \boldsymbol{\phi}, \boldsymbol{\theta}) = \nabla_{\boldsymbol{\phi}} H(\boldsymbol{\phi}, \boldsymbol{\theta}) = \frac{1}{2} (\mathbf{B} + \mathbf{B}^{\top}) (\boldsymbol{\phi} + \boldsymbol{\theta}), \tag{19}$$

Combining (18) and (19) we get $\phi^* = -\theta^*$. Hence, the optimum point of (16) is $[\psi^*, \theta^*, \phi^*]$ where $\phi^* = -\theta^*$.

The advantage of the new problem is that it can be solved by SGD algorithm and guarantees convergence theoretically. We formulate the results in the following theorem.

Theorem 3. For problem $\min_{\theta} \max_{\psi} \min_{\phi} L(\psi, \phi, \theta)$ using alternate SGD algorithm, i.e.,

$$\begin{aligned} \boldsymbol{\psi}_{t+1} &= \boldsymbol{\psi}_t + \eta \nabla_{\boldsymbol{\psi}} L(\boldsymbol{\theta}_t, \boldsymbol{\psi}_t, \boldsymbol{\phi}_t), \\ \boldsymbol{\phi}_{t+1} &= \boldsymbol{\phi}_t - \eta \nabla_{\boldsymbol{\phi}} L(\boldsymbol{\theta}_t, \boldsymbol{\psi}_{t+1}, \boldsymbol{\phi}_t), \\ \boldsymbol{\theta}_{t+1} &= \boldsymbol{\theta}_t - \eta \nabla_{\boldsymbol{\theta}} L(\boldsymbol{\theta}_t, \boldsymbol{\psi}_{t+1}, \boldsymbol{\phi}_{t+1}), \end{aligned}$$
(20)

we can achieve convergence to $[\psi^*, \theta^*, \phi^*]$ where $\phi^* = -\theta^*$ with at least linear rate of $(1 - \eta_1 + \eta_2^2)(1 + \eta_2 - \eta_1^2)$ where $\eta_1 = \eta \sigma_{min}$, $\eta_2 = \eta \sigma_{max}$ and σ_{min} (resp. σ_{max}) denotes the maximum (resp. minimum) singular value of matrix **A**.

To prove Theorem 3, we can prove a more general argument.

Proposition 1. If we consider any first-order optimization method on (16), i.e.,

$$\psi_{t+1} \in \psi_0 + span(L(\psi_0, \phi, \theta), \cdots, F(\psi_t, \phi, \theta)), \forall t \in \mathbb{N}$$

$$\phi_{t+1} \in \psi_0 + span(L(\psi, \phi_0, \theta), \cdots, L(\psi, \phi_t, \theta)), \forall t \in \mathbb{N}.$$

$$\boldsymbol{\theta}_{t+1} \in \boldsymbol{\psi}_0 + span(L(\boldsymbol{\psi}, \boldsymbol{\phi}, \boldsymbol{\theta}_0), \cdots, L(\boldsymbol{\psi}, \boldsymbol{\phi}, \boldsymbol{\theta}_t)), \forall t \in \mathbb{N},$$

Then we have

$$\widetilde{\psi}_t = \mathbf{V}^ op(\psi_t - \psi^*), \quad \widetilde{\phi}_t = \mathbf{U}^ op(\phi_t - \phi^*), \quad \widetilde{oldsymbol{ heta}}_t = \mathbf{U}^ op(oldsymbol{ heta}_t - oldsymbol{ heta}^*),$$

where **U** and **V** are the singular vectors decomposed by matrix **A** using SVD decomposition, i.e., $\mathbf{A} = \mathbf{U}\mathbf{D}\mathbf{V}^{\top}$ and the triple $([\tilde{\psi}_t]_i, [\tilde{\phi}_t]_i)_{1 \leq i \leq r}$ follows the update rule with step size $\sigma_i \eta$ as the same optimization method on a unidimensional problem

$$\min_{\theta} \max_{\psi} \min_{\phi} \theta \psi + \theta \phi + \frac{1}{2} \theta^2 + \frac{1}{2} \phi^2, \tag{21}$$

with step size η , where σ_i denotes the *i*-th singular value on the diagonal of **D**.

Proof. The proof is extended from the proof of Lemma 3 in [12]. The general class of first-order optimization methods derive the following updations:

$$\psi_{t+1} = \psi_0 + \sum_{s=0}^{t+1} \rho_{st} (\mathbf{A}^\top \boldsymbol{\theta}_s - \mathbf{c}) = \psi_0 + \sum_{s=0}^{t+1} \rho_{st} \mathbf{A}^\top (\boldsymbol{\theta}_s - \boldsymbol{\theta}^*),$$
$$\phi_{t+1} = \phi_0 + \frac{1}{2} \sum_{s=0}^{t+1} \delta_{st} (\mathbf{B} + \mathbf{B}^\top) (\boldsymbol{\theta}_s + \boldsymbol{\phi}_s),$$
$$\boldsymbol{\theta}_{t+1} = \boldsymbol{\theta}_0 + \sum_{s=0}^{t+1} \mu_{st} [\mathbf{A} (\psi_s - \psi^*) + \frac{1}{2} (\mathbf{B} + \mathbf{B}^\top) (\boldsymbol{\theta}_s + \boldsymbol{\phi}_s)],$$

where $\rho_{st}, \delta_{st}, \mu_{st} \in \mathbb{R}$ depend on specific optimization method (for example, in SGD, $\rho_{tt} = \delta_{tt} = \mu_{tt}$ remain as a non-zero constant for $\forall t$ and other coefficients are zero).

Using SVD $\mathbf{A} = \mathbf{U}\mathbf{D}\mathbf{V}^{\top}$ and the fact $\theta^* = -\phi^*$, $\mathbf{B} = (\mathbf{U}\mathbf{D}\mathbf{D}^{\top}\mathbf{U}^{\top}) = \mathbf{D}$, we have

$$\mathbf{V}^{\top}(\boldsymbol{\psi}_{t+1} - \boldsymbol{\psi}^*) = \mathbf{V}^{\top}(\boldsymbol{\psi}_0 - \boldsymbol{\psi}^*) + \sum_{s=0}^{t+1} \rho_{st} \mathbf{D}^{\top} \mathbf{U}^{\top}(\boldsymbol{\theta}_s - \boldsymbol{\theta}^*)$$
$$\mathbf{U}^{\top}(\boldsymbol{\phi}_{t+1} - \boldsymbol{\phi}^*) = \mathbf{U}^{\top}(\boldsymbol{\phi}_0 - \boldsymbol{\phi}^*) + \sum_{s=0}^{t+1} \delta_{st} \mathbf{U}^{\top} \mathbf{D}(\boldsymbol{\theta}_s - \boldsymbol{\theta}^*) + \mathbf{U}^{\top} \mathbf{D}(\boldsymbol{\phi}_s - \boldsymbol{\phi}^*),$$
$$\mathbf{U}^{\top}(\boldsymbol{\theta}_{t+1} - \boldsymbol{\theta}^*) = \mathbf{U}^{\top}(\boldsymbol{\theta}_0 - \boldsymbol{\theta}^*) + \sum_{s=0}^{t+1} \rho_{st} [\mathbf{D} \mathbf{V}^{\top}(\boldsymbol{\psi}_s - \boldsymbol{\psi}^*) + \mathbf{U}^{\top} \mathbf{D}(\boldsymbol{\theta}_s - \boldsymbol{\theta}^*) + \mathbf{U}^{\top} \mathbf{D}(\boldsymbol{\phi}_s - \boldsymbol{\phi}^*)],$$

and equivalently,

$$\begin{split} \widetilde{\psi}_{t+1} &= \widetilde{\psi}_0 + \sum_{s=0}^{t+1} \rho_{st} \mathbf{D}^\top \widetilde{\theta}_t, \quad \widetilde{\phi}_t = \widetilde{\phi}_0 + \sum_{s=0}^{t+1} \delta_{st} \mathbf{D}(\widetilde{\theta}_t + \widetilde{\phi}_t), \\ \\ &\widetilde{\theta}_{t+1} = \widetilde{\theta}_0 + \sum_{s=0}^{t+1} \rho_{st} \mathbf{D}(\widetilde{\psi}_t + \widetilde{\theta}_t + \widetilde{\phi}_t). \end{split}$$

Note that D is a rectangular matrix with non-zero elements on a diagonal block of size r. Hence, the above r-dimensional problem can be reduced to r unidimensional problems:

$$\begin{split} [\widetilde{\psi}_{t+1}]_i &= [\widetilde{\psi}_0]_i + \sum_{s=0}^{t+1} \rho_{st} \sigma_i [\widetilde{\theta}_t]_i, \quad [\widetilde{\phi}_t]_i = [\widetilde{\phi}_0]_i + \sum_{s=0}^{t+1} \delta_{st} \sigma_i ([\widetilde{\theta}_t]_i + [\widetilde{\phi}_t]_i), \\ [\widetilde{\theta}_{t+1}]_i &= [\widetilde{\theta}_0]_i + \sum_{s=0}^{t+1} \rho_{st} \sigma_i ([\widetilde{\psi}_t]_i + [\widetilde{\theta}_t]_i + [\widetilde{\phi}_t]_i). \end{split}$$

The above iterations can be conducted independently in each dimension where the optimization in *i*-th dimension follows the same updating rule with step size $\sigma_i \eta$ as problem in (21).

Furthermore, since problem (21) can achieve convergence with a linear rate of $(1-\eta+\eta^2)(1+\eta-\eta^2)$ using alternate SGD (the proof is similar to that of (14)), the multi-dimensional problem in (16) can achieve convergence by SGD with at least a rate of $(1-\eta_1+\eta_2^2)(1+\eta_2-\eta_1^2)$ where $\eta_1 = \eta\sigma_{max}$, $\eta_2 = \eta\sigma_{min}$ and σ_{max} (resp. σ_{min}) denotes the maximum (resp. minimum) singular value of matrix **A**. We conclude the proof for Theorem 4.

Theorem 3 suggests that the added term $H(\phi, \theta)$ with affiliated variables ϕ could help the SGD algorithm achieve convergence to the the same optimum points as directly optimizing $F(\psi, \theta)$. Our method is related to consensus optimization algorithm ([26]) which adds a regularization term $\|\nabla_{\theta}F(\psi,\theta)\| + \|\nabla_{\psi}F(\psi,\theta)\|$ to (15) resulting extra quadratic terms for θ and ψ . The disadvantage of such method is the requirement of Hessian matrix of $F(\psi, \theta)$ which is computational expensive for high-dimensional data. By contrast, our solution only requires the first-order derivatives.

E Details for Implementations

E.1 Synthetic Datasets

We provide the details for two synthetic datasets. The Two-Circle dataset consists of 24 Gaussian mixtures where 8 of them are located in an inner circle with radius $r_1 = 4$ and 16 of them lie in an outer circle with radius $r_2 = 8$. For each Gaussian component, the covariance matrix is $\begin{pmatrix} 0.2 & 0 \\ 0 & 0.2 \end{pmatrix} = \sigma_1 \mathbf{I}$ and the mean value is $[r_1 \cos t, r_1 \sin t]$, where $t = \frac{2\pi \cdot k}{8}$, $k = 1, \dots, 8$, for the inner circle, and $[r_2 \cos t, r_2 \sin t]$, where $t = \frac{2\pi \cdot k}{16}$, $k = 1, \dots, 16$ for the outer circle. We sample $N_1 = 2000$ points as true observed samples for model training.

The Two-Spiral dataset contains 100 Gaussian mixtures whose centers locate on two spiral-shaped curves. For each Gaussian component, the covariance matrix is $\begin{pmatrix} 0.5 & 0 \\ 0 & 0.5 \end{pmatrix} = \sigma_2 \mathbf{I}$ and the mean value is $[-c_1 \cos c_1, c_1 \sin c_1]$, where $c_1 = \frac{2\pi}{3} + linspace(0, 0.5, 50) \cdot 2\pi$, for one spiral, and $[c_2 \cos c_2, -c_2 \sin c_2]$, where $c_2 = \frac{2\pi}{3} + linspace(0, 0.5, 50) \cdot 2\pi$ for another spiral. We sample $N_2 = 5000$ points as true observed samples.

E.2 Model Specifications and Training Algorithm

In different tasks, we consider different model specifications in order to meet the demand of capacify as well as test the effectiveness under various settings. Our proposed framework (3) adopts Wasserstein distance for the first term and two Stein discrepancies for the second and the third terms. We can write (3) as a more general form

$$\min_{\theta,\phi} \mathcal{D}_1(\mathbb{P}_{\text{real}}, \mathbb{P}_G) + \lambda_1 \mathcal{D}_2(\mathbb{P}_{\text{real}}, \mathbb{P}_E) + \lambda_2 \mathcal{D}_3(\mathbb{P}_G, \mathbb{P}_E),$$
(22)

where \mathcal{D}_1 , \mathcal{D}_2 , \mathcal{D}_3 denote three general discrepancy measures for distributions. As stated in our remark, \mathcal{D}_1 can be specified as arbitrary discrepancy measures for implicit generative models. Here we also use JS divergence, the objective for valina GAN. To well distinguish them, we call the model using Wasserstein distance (resp. JS divergence) as Joint-W (resp. Joint-JS) in our experiments. On the other hand, the two Stein discrepancies in (3) can be specified by KSD (as defined by \mathcal{S}_k in (9)) or general Stein discrepancy with an extra critic (as defined by \mathcal{S} in (1)). Hence, the two specifications for \mathcal{D}_1 and the two for \mathcal{D}_2 (\mathcal{D}_3) compose four different combinations in total, and we organize the objectives in each case in Table 4.

In our experiments, we use KSD with RBF kernels for D_2 and D_3 in Joint-W and Joint-JS on two synthetic datasets. For MNIST with conditional training (given the digit class as model input), we also use KSD with RBF kernels. For MNIST and CIFAR with unconditional training (the class is not given as known information), we find that KSD cannot provide desirable results so we adopt general Stein discrepancy for higher model capacity.

The objectives in Table 4 appear to be comutationally expensive. In the worst case (using general Stein discrepancy), there are two minimax operations where one is from GAN or WGAN and one is from Stein discrepancy estimation. To guarantee training efficiency, we alternatively update the generator, estimator, Wasserstein critic and Stein critic over the parameters θ , ϕ , ψ and π respectively.

Table 4: Objectives for different specifications of $\mathcal{D}_1(\mathbb{P}_{real}, \mathbb{P}_G)$, $\mathcal{D}_2(\mathbb{P}_{real}, \mathbb{P}_E)$ and $\mathcal{D}_3(\mathbb{P}_G, \mathbb{P}_E)$. We specify \mathcal{D}_1 as Wasserstein distance or JS divergence in our paper and for \mathcal{D}_2 and \mathcal{D}_3 we consider the general Stein discrepancy or kernel Stein discrepancy. Here we use \mathcal{W} , \mathcal{JS} to denote Wasserstein distance and JS divergence respectively, and \mathcal{S} , \mathcal{S}_k to represent general Stein discrepancy and kernel Stein discrepancy respectively. We omit the gradient penalty term for Wasserstein distance here but use it in experiments.

\mathcal{D}_1	\mathcal{D}_2	\mathcal{D}_3	Objective
W	S	S	$\frac{\min_{\theta} \min_{\phi} \max_{\psi} \max_{\pi} \mathbb{E}_{\mathbf{x} \sim \mathbb{P}_{data}}[d_{\psi}(\mathbf{x})] - \mathbb{E}_{\mathbf{z} \sim p_0}[d_{\psi}(G_{\theta}(\mathbf{z}))]}{+\lambda_1 \mathbb{E}_{\mathbf{x} \sim \mathbb{P}_{data}}[\mathcal{A}_{p_{\phi}}[\mathbf{f}_{\pi}(\mathbf{x})]] + \lambda_2 \mathbb{E}_{\mathbf{z} \sim p_0}[\mathcal{A}_{p_{\phi}}[\mathbf{f}_{\pi}(G_{\theta}(\mathbf{z}))]]}$
W	\mathcal{S}_k	\mathcal{S}_k	$ \min_{\theta} \min_{\phi} \max_{\psi} \mathbb{E}_{\mathbf{x} \sim \mathbb{P}_{data}}[d_{\psi}(\mathbf{x})] - \mathbb{E}_{\mathbf{z} \sim p_0}[d_{\psi}(G_{\theta}(\mathbf{z}))] \\ + \lambda_1 \mathbb{E}_{\mathbf{x}, \mathbf{x}' \sim \mathbb{P}_{data}}[u_{p_{\phi}}(x, x')] + \lambda_2 \mathbb{E}_{\mathbf{z}, \mathbf{z}' \sim p_0}[u_{p_{\phi}}(G_{\theta}(\mathbf{z}), G_{\theta}(\mathbf{z}'))] $
JS	S	S	$\frac{\min_{\theta} \min_{\phi} \max_{\psi} \max_{\psi} \mathbb{E}_{\mathbf{x} \sim \mathbb{P}_{r}}[\log(d_{\psi}(\mathbf{x}))] + \mathbb{E}_{\mathbf{z} \sim p_{0}}[\log(1 - d_{\psi}(G_{\theta}(\mathbf{z})))]}{+\lambda_{1} \mathbb{E}_{\mathbf{x} \sim \mathbb{P}_{data}}[\mathcal{A}_{p_{\phi}}[\mathbf{f}_{\pi}(\mathbf{x})]] + \lambda_{2} \mathbb{E}_{\mathbf{z} \sim i_{0}}[\mathcal{A}_{p_{\phi}}[\mathbf{f}_{\pi}(G_{\theta}(\mathbf{z}))]]}$
JS	\mathcal{S}_k	\mathcal{S}_k	$ \min_{\theta} \min_{\phi} \max_{\psi} \mathbb{E}_{\mathbf{x} \sim \mathbb{P}_{r}} [\log(d_{\psi}(\mathbf{x}))] + \mathbb{E}_{\mathbf{z} \sim p_{0}} [\log(1 - d_{\psi}(G_{\theta}(\mathbf{z})))] \\ + \lambda_{1} \mathbb{E}_{\mathbf{x}, \mathbf{x}' \sim \mathbb{P}_{data}} [u_{p_{\phi}}(x, x')] + \lambda_{2} \mathbb{E}_{\mathbf{z}, \mathbf{z}' \sim p_{0}} [u_{p_{\phi}}(G_{\theta}(\mathbf{z}), G_{\theta}(\mathbf{z}'))] $

Specifically, in one iteration, we optimize the generator over θ and the estimator over ϕ with one step respectively, and then optimize the Wasserstein critic over ψ with n_d steps and the Stein critic over π with n_c steps. Such training approach guarantees the same time complexity order of proposed method as that of GAN or WGAN, and the training time for our model can be bounded within constant times the time for training GAN model. In our experiment, we set $n_d = n_c = 5$ and empirically find that our model Stein Bridging would be two times slower than WGAN on average. We present the training algorithm for Stein Bridging in Algorithm 1.

E.3 Implementation Details

We give the information of network architectures and hyper-parameter settings for our model as well as each competitor in our experiments. The hyper-parameters are searched with grid search.

The energy function is often parametrized as a sum of multiple experts ([18]) and each expert can have various function forms depending on the distributions. If using sigmoid distribution, the energy function becomes (see section 2.1 in [22] for details)

$$E_{\phi}(\mathbf{x}) = \sum_{i} \log(1 + e^{-(\mathbf{W}_{i}n(\mathbf{x}) + b_{i})}), \qquad (23)$$

where $n(\mathbf{x})$ maps input \mathbf{x} to a feature vector and could be specified as a deep neural network, which corresponds to deep energy model ([32])

When not using KSD, the implementation for Stein critic **f** and operation function ϕ in (1) has still remained an open problem. Some existing studies like [20] set d' = 1 in which situation **f** reduces to a scalar-function from d-dimension input to one-dimension scalar value. Such setting can reduce computational cost since large d' could lead to heavy computation for training. Empirically, in our experiments on image dataset, we find that setting d' = 1 can provide similar performance to d' = 10or d' = 100. Hence, we set d' = 1 in our experiment in order for efficiency. Besides, to further reduce computational cost, we let the two Stein critics share the parameters, which empirically provide better performance than two different Stein critics.

Another tricky point is how to design a proper Γ given $d' \neq d$ where the trace operation is not applicable. One simple way is to set Γ as some matrix norms. However, the issue is that using matrix norm would make it hard for SGD learning. The reason is that the Γ and the expectation in (1) cannot exchange the order, in which case there is no unbiased estimation by mini-batch samples for the gradient. Here, we specify Γ as max-pooling over different dimensions of $\mathcal{A}_{p_{\phi}}[\mathbf{f}_{\pi}(\mathbf{x})]$, i.e. the gradient would back-propagate through the dimension with largest absolute value at one time. Theoretically, such setting can guarantee the value in each dimension reduces to zero through training and we find it works well in practice.

For synthetic datasets, we set the noise dimension as 4. All the generators are specified as a three-layer fully-connected (FC) neural network with neuron size 4 - 128 - 128 - 2, and all the Wasserstein

Algorithm 1: Training Algorithm for Stein Bridging

1 **REQUIRE:** observed training samples $\{\mathbf{x}\} \sim \mathbb{P}_{real}$. 2 **REQUIRE:** $\theta_0, \phi_0, \psi_0, \pi_0$, initial parameters for generator, estimator, Wasserstein critic and Stein critic models respectively. $\alpha^E = 0.0002$, $\beta_1^E = 0.9$, $\beta_2^E = 0.999$, Adam hyper-parameters for explicit models. $\alpha^I = 0.0002$, $\beta_1^I = 0.5$, $\beta_2^I = 0.999$, Adam hyper-parameters for implicit models. $\lambda_1 = 1, \lambda_2$, weights for \mathcal{D}_2 and \mathcal{D}_3 (we suggest increasing λ_2 from 0 to 1 through training). $n_d = 5$, $n_c = 5$ number of iterations for Wasserstein critic and Stein critic, respectively, before one iteration for generator and estimator. B = 100, batch size. while not converged do 3 for $n = 1, \cdots, n_d$ do 4 Sample *B* true samples $\{\mathbf{x}_i\}_{i=1}^B$ from $\{\mathbf{x}\}$; Sample *B* random noise $\{\mathbf{z}_i\}_{i=1}^B \sim P_0$ and obtain generated samples $\widetilde{\mathbf{x}}_i = G_{\theta}(\mathbf{z}_i)$; 5 6 $\mathcal{L}_{dis} = \frac{1}{B} \sum_{i=1}^{B} d_{\psi}(\mathbf{x}_{i}) - d_{\psi}(\mathbf{\tilde{x}}_{i}) - \lambda (\|\nabla_{\mathbf{\hat{x}}_{i}} d_{\psi}(\mathbf{\hat{x}}_{i})\| - 1)^{2} // \text{ the last term is for gradient penalty in WGAN-GP where } \mathbf{\hat{x}}_{i} = \epsilon_{i} \mathbf{x}_{i} + (1 - \epsilon_{i}) \mathbf{\tilde{x}}_{i}, \epsilon_{i} \sim U(0, 1);$ 7 $\psi_{k+1} \leftarrow Adam(-\mathcal{L}_{dis},\psi_k,\alpha^I,\beta_1^I,\beta_2^I)//$ update the Wasserstein critic; 8 for $n = 1, \cdots, n_c$ do 9 Sample *B* true samples $\{\mathbf{x}_i\}_{i=1}^B$ from $\{\mathbf{x}\}$; Sample *B* random noise $\{\mathbf{z}_i\}_{i=1}^B \sim P_0$ and obtain generated samples $\widetilde{\mathbf{x}}_i = G_{\theta}(\mathbf{z}_i)$; 10 11 $\begin{array}{c} \mathcal{L}_{critic} = \frac{1}{B} \sum_{i=1}^{B} \lambda_1 \mathcal{A}_{p_{\phi}}[\mathbf{f}_{\pi}(\mathbf{x})] + \lambda_2 \mathcal{A}_{p_{\phi}}[\mathbf{f}_{\pi}(\widetilde{\mathbf{x}})]; \\ \pi_{k+1} \leftarrow Adam(-\mathcal{L}_{critic}, \pi_k, \alpha^E, \beta_1^E, \beta_2^E) // \text{ update the Stein critic;} \end{array}$ 12 13 Sample B random noise $\{\mathbf{z}_i\}_{i=1}^B \sim P_0$ and obtain generated samples $\widetilde{\mathbf{x}}_i = G_{\theta}(\mathbf{z}_i)$; 14 $\mathcal{L}_{est} = \frac{1}{B} \sum_{i=1}^{B} \lambda_1 \mathcal{A}_{p_{\phi}}[\mathbf{f}_{\pi}(\mathbf{x})] + \lambda_2 \mathcal{A}_{p_{\phi}}[\mathbf{f}_{\pi}(\mathbf{\tilde{x}})];$ $\phi_{k+1} \leftarrow Adam(\mathcal{L}_{est}, \phi_k, \alpha^E, \beta_1^E, \beta_2^E) // \text{ update the density estimator;}$ 15 16 $\mathcal{L}_{gen} = \frac{1}{B} \sum_{i=1}^{B} -d_{\psi}(\widetilde{\mathbf{x}}_{i}) + \lambda_{2} \mathcal{A}_{p\phi}[\mathbf{f}_{\pi}(\widetilde{\mathbf{x}}_{i})];$ $\theta_{k+1} \leftarrow Adam(\mathcal{L}_{gen}, \theta_{k}, \alpha^{I}, \beta_{1}^{I}, \beta_{2}^{I}) / / \text{ update the sample generator;}$ 17 18 19 **OUTPUT:** trained sample generator $G_{\theta}(\mathbf{z})$ and density estimator $p_{\phi}(\mathbf{x})$.

critics (or the discriminators in JS-divergence-based GAN) are also a three-layer FC network with neuron size 2 - 128 - 128 - 1. For the estimators, we set the expert number as 4 and the feature function $n(\mathbf{x})$ is a FC network with neuron size 2 - 128 - 128 - 4. Then in the last layer we sum the outputs from each expert as the energy value $E(\mathbf{x})$. The activation units are searched within [LeakyReLU, tanh, sigmoid, softplus]. The learning rate [1e - 6, 1e - 5, 1e - 4, 1e - 3, 1e - 2] and the batch size [50, 100, 150, 200]. The gradient penalty weight for WGAN is searched in [0, 0.1, 1, 10, 100].

For MNIST dataset, we set the noise dimension as 100. All the critics/discriminators are implemented as a four-layer network where the first two layers adopt convolution operations with filter size 5 and stride [2, 2] and the last two layers are FC layers. The size for each layer is 1 - 64 - 128 - 256 - 1. All the generators are implemented as a four-layer networks where the first two layers are FC and the last two adopt deconvolution operations with filter size 5 and stride [2, 2]. The size for each layer is 100 - 256 - 128 - 64 - 1. For the estimators, we consider the expert number as 128 and the feature function is the same as the Wasserstein critic except that the size of last layer is 128. Then we sum the outputs from each expert as the energy value. The activation units are searched within [*ReLU*, *LeakyReLU*, *tanh*]. The learning rate [2e - 5, 2e - 4, 2e - 3, 2e - 2] and the batch size [32, 64, 100, 128]. The gradient penalty weight for WGAN is searched in [1, 10, 100, 1000].

For CIFAR dataset, we adopt the same architecture as DCGAN for critics and generators. As for the estimator, the architecture of feature function is the same as the critics except the last year where we set the expert number as 128 and sum each output as the output energy value. The architectures for Stein critic are the same as Wasserstein critic for both MNIST and CIFAR datasets. In other words, we consider d' = 1 in (1) and further simply ϕ as an average of each dimension of $\mathbb{E}_{\mathbf{x} \sim \mathbb{P}}[\mathcal{A}_{\mathbb{Q}}\mathbf{f}(\mathbf{x})]$. Empirically we found this setting can provide efficient computation and decent performance.

E.4 Evaluation Metrics

We adopt some quantitative metrics to evaluate the performance of each method on different tasks. In section 4.1, we use two metrics to test the sample quality: Maximum Mean Discrepancy (MMD) and High-quality Sample Rate (HSR). MMD measures the discrepancy between two distributions X and Y, $MMD(X, Y) = \|\frac{1}{n} \sum_{i=1}^{n} \Phi(x_i) - \frac{1}{m} \sum_{j=1}^{m} \Phi(y_i)\|$ where x_i and y_j denote samples from X and Y respectively and Φ maps each sample to a RKHS. Here we use RBF kernel and calculate MMD between generated samples and true samples. HSR statistics the rate of high-quality samples over all generated samples. For Two-Cirlce dataset, we define the generated points whose distance from the nearest Gaussian component is less than σ_1 as high-quality samples. We generate 2000 points in total and statistic HSR. For Two-Spiral dataset, we set the distance threshold as $5\sigma_2$ and generate 5000 points to calculate HSR. For CIFAR, we use the Inception V3 Network in Tensorflow as pre-trained classifier to calculate inception score.

In section 4.2, we use three metrics to characterize the performance for density estimation: KL divergence, JS divergence and AUC. We divide the map into a 300 meshgrid, calculate the unnormalized density values of each point given by the estimators and compute the KL and JS divergences between estimated density and ground-truth density. Besides, we select the centers of each Gaussian components as positive examples (expected to have high densities) and randomly sample 10 points within a circle around each center as negative examples (expected to have relatively low densities) and rank them according to the densities given by the model. Then we obtain the area under the curve (AUC) for false-positive rate v.s. true-positive rate.

	MN	IST	CIFAR		
Method	l_1 Dis	l_2 Dis	$ l_1$ Dis	l_2 Dis	
WGAN-GP	13.80	0.93	80.98	1.72	
WGAN+LR	12.91	0.86	82.96	1.81	
WGAN+ER	12.26	0.77	72.28	1.59	
WGAN+VA	12.38	0.78	69.01	1.53	
DGM	12.12	0.79	179.30	3.95	
Joint-W	11.82	0.73	64.23	1.41	

 Table 5: Distances between means of generated digits (resp. images) and true digits (resp. images) on MNIST (resp. CIFAR-10).

 Image: Image of the means of generated digits (resp. images) and true digits (resp. images)

 Image: Image of the means of generated digits (resp. images)

 Image of the means of generated digits (resp. images)

 Image of the means of generated digits (resp. images)

 Image of the means of generated digits (resp. images)

 Image of the means of generated digits (resp. images)

 Image of the means of generated digits (resp. images)

 Image of the means of generated digits (resp. images)

 Image of the means of generated digits (resp. images)

 Image of the means of generated digits (resp. images)

 Image of the means of generated digits (resp. images)

 Image of the means of generated digits (resp. images)

 Image of the means of generated digits (resp. images)

 Image of the means of generated digits (resp. images)

 Image of the means of generated digits (resp. images)

 Image of the means of generated digits (resp. images)

 Image of the means of generated digits (resp. images)

 Image of the means of generated digits (resp. images)

 Image of the means of the means

Table 6: Quantitative results including MMD (lower is better), HSR (higher is better) as the metrics for quality of generated samples and KLD (lower is better), JSD (lower is better), AUC (higher is better) as the metrics for accuracy of estimated densities on Two-Circle and Two-Spiral datasets.

	Two-Cirlce				Two-Spiral					
Method	MMD	HSR	KLD	JSD	AUC	MMD	HSR	KLD	JSD	AUC
GAN	0.0033	0.772	-	-	-	0.0082	0.583	-	-	-
GAN+VA	0.0118	0.295	-	-	-	0.0085	0.761	-	-	-
WGAN-GP	0.0010	0.841	-	-	-	0.0090	0.697	-	-	-
WGAN+VA	0.0016	0.835	-	-	-	0.0159	0.618	-	-	-
DEM	-	-	2.036	0.431	0.683	-	-	1.206	0.315	0.640
EGAN	-	-	3.350	0.474	0.616	-	-	1.916	0.445	0.499
DGM	0.0040	0.774	2.272	0.445	0.600	0.0019	0.833	1.725	0.414	0.589
Joint-JS	0.0037	0.883	1.104	0.297	0.962	0.0031	0.717	0.655	0.193	0.808
Joint-W	0.0007	0.844	1.030	0.281	0.961	0.0003	0.909	0.364	0.110	0.810

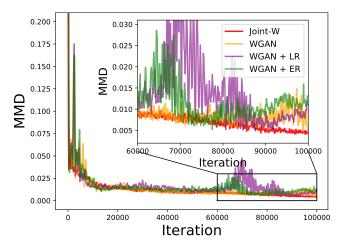


Figure 9: Learning curves in Two-Spiral dataset.

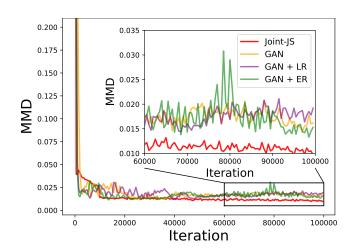



Figure 10: Learning curves in Two-Circle dataset.



(a) Randomly sampled over all digits

(b) Randomly sampled over digits with top 50% densities


Figure 11: Generated digits given by Joint-W on MNIST.



(a) Randomly sampled over all images

(b) Randomly sampled over images with top 50% densities

Figure 12: Generated images given by Joint-W on CIFAR.



(c) Real digits with highest densities

(d) Real digits with lowest densities

Figure 13: The generated digits (and real digits) with the highest densities and the lowest densities given by Joint-W.




Figure 14: The generated digits (and real digits) with the highest densities and the lowest densities given by DGM.

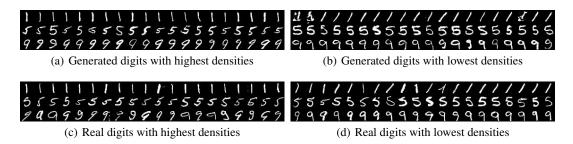


Figure 15: The generated digits (and real digits) with the highest densities and the lowest densities given by EGAN.