Learning Category Correlations for Multi-label Image Recognition with Graph Networks

Qing Li^{1,2}, Xiaojiang Peng^{2,*}, Yu Qiao², Qiang Peng¹

¹ Department of School of Information Science and Technology, Southwest Jiaotong University, Chengdu, China ² Shenzhen Institutes of Advanced Technology, Chinese Academy of Sciences, Shenzhen, China

 $liqing 1988@my.swjtu.edu.cn, \{xj.peng,yu.qiao\}@siat.ac.cn$

Abstract

Multi-label image recognition is a task that predicts a set of object labels in an image. As the objects cooccur in the physical world, it is desirable to model label dependencies. Previous existing methods resort to either recurrent networks or pre-defined label correlation graphs for this purpose. In this paper, instead of using a pre-defined graph which is inflexible and may be suboptimal for multi-label classification, we propose the A-GCN, which leverages the popular Graph Convolutional Networks with an Adaptive label correlation graph to model label dependencies. Specifically, we introduce a plug-and-play Label Graph (LG) module to learn label correlations with word embeddings, and then utilize traditional GCN to map this graph into label-dependent object classifiers which are further applied to image features. The basic LG module incorporates two 1×1 convolutional layers and uses the dot product to generate label graphs. In addition, we propose a sparse correlation constraint to enhance the LG module, and also explore different LG architectures. We validate our method on two diverse multi-label datasets: MS-COCO and Fashion550K. Experimental results show that our A-GCN significantly improves baseline methods and achieves performance superior or comparable to the state of the art.

Introduction

As an important problem in computer vision community, multi-label image recognition has attracted considerable attention due to its wide applications such as music emotion categorization (Trohidis et al. 2008), fashion attribute recognition (Inoue et al. 2017), human attribute recognition (Li et al. 2016), etc. Unlike conventional multi-class classification problems, which only predict one class label for each image, multi-label image recognition needs to assign multiple labels to a single image. Its challenges come from the rich and diverse semantic information in images.

Early existing methods (Clare and King 2001; Tsoumakas and Katakis 2007; Cheng and Hüllermeier 2009; Zhou et al. 2012; Zhang and Zhou 2013) address the multi-label classification problem by either transform it into i) multiple binary classification tasks or ii) multivariate regression problem or iii) adapting single-label classification algorithms. With the great success of deep Convolutional Neural Networks (CNNs) on single-label multi-class image classification (Krizhevsky, Sutskever, and Hinton 2012), recent multilabel image classification methods are mainly based CNNs with certain adaptions (Wei et al. 2014; Wei et al. 2015; Wang et al. 2016; Wang et al. 2017; Zhu et al. 2017; Ge, Yang, and Yu 2018; Chen et al. 2018a; Yu et al. 2019; Chen et al. 2019).

A popular way of modern CNN-based multi-label classification is to model label dependencies as the objects usually co-occur in the physical world. For instance, 'baseball', 'bat' and 'person' always appear in the same image, but 'baseball' and 'ocean' rarely appear together. Wang et al. (Wang et al. 2016) propose a CNN-RNN framework, which learns a joint image-label embedding to characterize the semantic label dependency. It shows that the recurrent neural networks (RNNs) can capture the higher-order label dependencies in a sequential fashion. However, this method ignores the explicit associations between semantic labels and image regions. Consequently, some works combine the attention mechanism (Xu et al. 2015) with CNN-RNN framework to explore the associations between labels and image regions (Wang et al. 2017; Zhu et al. 2017; Ge, Yang, and Yu 2018; Chen et al. 2018a). For example, Zhu et al. (Zhu et al. 2017) propose a Spatial Regularization Network which generates class-related attention maps and captures both spatial and semantic label dependencies via learnable convolutions. These methods essentially learn local correlations by attention regions of an image which introduce limited complementary information. Chen et al. (Chen et al. 2019) propose a multilabel-GCN (ML-GCN) framework, which leverages Graph Convolutional Networks to capture global correlations between labels with extra knowledge from label statistical information. One drawback of ML-GCN is that the label correlation graph is manually designed and needs carefully adaptions. This hand-crafted correlation graph makes the ML-GCN inflexible and may be sub-optimal for multi-label classification.

In this paper, we propose a unified multi-label GCN framework, termed as A-GCN to address the inflexible correlation graph problem in ML-GCN. The key of A-GCN is that it learns an Adaptive label correlation graph to model label dependencies in an end-to-end manner. Specifically, we

Copyright © 2019, Association for the Advancement of Artificial Intelligence (www.aaai.org). All rights reserved.

introduce a plug-and-play adaptive Label Graph (LG) module to learn label correlations with word embeddings, and then utilize traditional GCN to map this graph into labeldependent object classifiers, and further applied these classifiers to image features. By default, we implement LG module by two 1×1 convolutional layers and uses dot product to generate label graphs. As label co-occurance is sparse in current popular multi-label datasets, we also introduce a sparse correlation constraint to enhance the LG module by using a L1-norm loss between the learned correlation graph and an identity matrix. Furthermore, we explore three alternative architectures to evaluate the LG module. We validate our method on two diverse multi-label datasets: MS-COCO and Fashion550K. Experimental results show that our A-GCN significantly improves baseline methods and achieves performance superior or comparable to the state of the art.

Relate Work

Our work is mainly related to multi-label image recognition and graph neural network. In this section, we first present related works on multi-label image recognition methods, and then graph neural network methods.

Multi-label Image Recognition

Remarkable developments in image recognition have been observed over the past few years due to the availability of large-scale hand-labeled datasets like ImageNet (Deng et al. 2009) and MS-COCO (Lin et al. 2014). Recent progress on single-label image classification is made based on the deep convolutional neural networks (CNNs) (Krizhevsky, Sutskever, and Hinton 2012; Simonyan and Zisserman 2014; He et al. 2016) that learn powerful visual representation via stacking multiple nonlinear transformations. A simple way is to adapt these single-label classification networks to the multi-label image recognition with the deep CNNs, which has been witnessed good results (Sharif Razavian et al. 2014; Wang et al. 2016; Wang et al. 2017; Chen et al. 2018b).

Early works on multi-label image recognition utilize hand-crafted image features and linear models to solve this problem (Tsoumakas, Katakis, and Vlahavas 2009; Tai and Lin 2012; Cabral et al. 2014; Chen et al. 2012). Intuitively, as a well-known example is to decompose the multi-label image recognition problems into multiple binary classification tasks (Tsoumakas and Katakis 2007). As in paper (Tsoumakas, Katakis, and Vlahavas 2009), to train a set of independent linear classifiers for each label. Zhang et al. (Zhang and Zhou 2007) propose a multi-label lazy learning approach named ML-KNN, using k-nearest neighbor to predict labels for unseen data from training data. Tai et al. (Tai and Lin 2012) design a novel Principle Label Space Transformation (PLST) algorithm, which seeks important correlations between labels before learning. Chen et al. (Chen et al. 2012) introduce a hierarchical matching framework with socalled side information for image classification based on the bag-of-words model. Although these methods may perform well on the simple benchmarks, they can't generalize as well as deep learning-based methods on input images with complex scenes and multiple objects.

Several studies based on CNNs still attract the attention of researchers in Multi-label image recognition tasks (Chen et al. 2012; Wang et al. 2016; Wang et al. 2017). The earliest applications of deep learning to multi-label classification is done by Gong et al. (Gong et al. 2013), who propose to combine convolutional architectures with an approximate top-k ranking objective function for annotating multilabel images. Instead of extracting off-the-shelf deep features, Chatfield et al. (Chatfield et al. 2014) fine-tune the network using the target multi-label dataset, which is used to learn more domain-specific features to boost the classification performance. Wu et al. (Wu et al. 2015) propose an approach named weakly semi-supervised deep learning for multi-label image annotation, which uses a triplet loss function to draw images with similar label sets. To better consider the correlations between labels instead of treat each label independently, various approaches have been considered in recent works. One of the popular trends utilizes the graph models to build the label co-occurrence dependency (Tehrani and Ahrens 2017), such as Conditional Random Field (Ghamrawi and McCallum 2005), Dependency Network (Guo and Gu 2011), and Co-occurrence Matrix (Xue et al. 2011). In order to explore the label co-occurrence dependency combined with CNNs model, another group of researchers applies the low-dimensional recurrent neurons in RNN model to efficiently abstract high-order label correlation. For example, Wang et al. (Wang et al. 2016) utilize the RNNs combined with CNN to learn a joint image-label embedding to characterize the semantic label dependency as well as the image-label relevance. Wang et al. (Wang et al. 2017) introduce a spatial transformer layer and long shortterm memory (LSTM) units to capture the label correlation. Lee et al. (Lee et al. 2018) propose a framework that incorporates knowledge graphs for describing the relationships between multiple labels and learned representations of this graph to enhance image feature representation to promote multi-label recognition.

Graph Convolutional Neural Networks

Generalization of GCNNs has drawn great attention in recent years. There are two typical types of GCNNs: spatial manner and spectral manner. The first type adopts feedforward neural networks to every node (Scarselli et al. 2008). For example, Marino et al. (Marino, Salakhutdinov, and Gupta 2016) successfully apply GCNNs for multilabel image classification to exploit explicit semantic relations in the form of structured knowledge graphs. Wang et al. (Wang and Gupta 2018) propose to represent videos as space-time region graphs which capture similarity relationships and spatial-temporal relationships. Wang et al. (Wang et al. 2019) propose a spatial-based GCN to solve the link prediction problem. The second type provides welldefined localization operators on graphs via convolutions in the Fourier domain (Kipf and Welling 2016). In recent years, an important branch of the spectral GCNNs has been proposed to tackle graph-structured data. The outputs of spectral GCNNs are updated features for each object node, leading to an advanced performance on any tasks related to graph based information processing. More specifically, Kipf

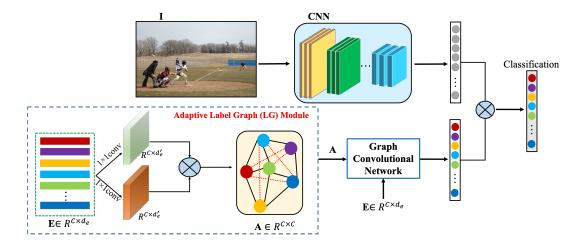


Figure 1: The pipeline of our A-GCN for multi-label image recognition. It consists of two branches, namely an image-level branch to extract image features and a label GCN branch to learn label-dependent classifiers. An adaptive *label graph* (LG) module is introduced to construct the label correlation matrix from label embeddings for the label GCN branch.

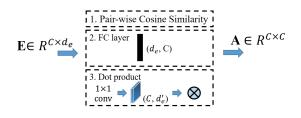


Figure 2: Three kinds of alternative label graph architectures.

et al. (Kipf and Welling 2016) apply the GCNNs to semisupervised classification. Hamilton et al. (Hamilton, Ying, and Leskovec 2017) leverage GCNs to learn feature representations. (Chen et al. 2019) propose a novel GCN based model (aka ML-GCN) to learn the label correlations for multi-label image recognition tasks. It utilizes the GCN to learn an object classifier via mining their co-occurrence patterns within the dataset. Motivated by ML-GCN (Chen et al. 2019), our work leverages the graph structure to capture and explore an adaptive label correlation graph. With the proposed A-GCN, we can overcome the limitation caused by the manually designed graph and automatically learn the label correlation by an LG module. We also demonstrate that our A-GCN is also an effective model for label dependency and can be trained in an end-to-end manner.

Approach

To efficiently exploit the label dependencies and make GCN flexible, we propose the A-GCN to learn label correlations for GCN based multi-label image classification. In this section, we first present some notations to define the problem, and then introduce the basic GCN based multi-label classification, finally we present our A-GCN and several alternative label graph architectures.

Preliminaries

Notations. Let $D = \{(\mathbf{I}_i, \mathbf{y}_i) \mid i = 1 \dots N\}$ be the training data, where \mathbf{I}_i is the *i*-th image and $\mathbf{y}_i \in \{0, 1\}^C$ is the corresponding multi-hot label vector. Zeros or ones in the label vector \mathbf{y} denote the absence or presence of the corresponding category in the image. Let $\mathbf{x}_i \in R^D = f(\mathbf{I}_i; \theta)$ denote the CNN feature of \mathbf{I}_i , and $f(\cdot; \theta)$ as a CNN model with parameters θ . Assume we have object classifiers $\mathbf{\bar{W}} \in R^{C \times D} = \{\mathbf{\bar{w}}_i\}_{i=1}^C$, then the predicted logit scores of feature \mathbf{x}_i can be defined as,

$$\mathbf{p}_i = \mathbf{W} \mathbf{x}_i. \tag{1}$$

The CNN model and classifiers can be optimized by the following multi-label classification loss,

$$L_{classifier} = -\frac{1}{C} \sum_{j=1}^{C} \mathbf{y}_{i}^{j} \log\left(\sigma(\mathbf{p}_{i}^{j})\right) + (1 - \mathbf{y}_{i}^{j}) * \log\left(1 - \sigma(\mathbf{p}_{i}^{j})\right)$$
(2)

where $\sigma(\cdot)$ the sigmoid function.

Multi-label classification with GCN. We revisit the ML-GCN (Chen et al. 2019) pipeline for multi-label classification in the following. It performs GCN on the word embeddings $\mathbf{E} \in R^{C \times d_e}$ of labels, and learns inter-dependent object classifiers to improve performance. The purpose of GCN is to learn a function on a graph $\mathcal{G} = (\mathcal{V}, \mathcal{E})$, which takes previous feature descriptions $\mathbf{H}^l \in R^{C \times d}$ and the correlation matrix $\mathbf{A} \in R^{C \times C}$, and outputs learned node features as $\mathbf{H}^{l+1} \in R^{C \times d'}$. One GCN layer can be formulated as,

$$\mathbf{H}^{(l+1)} = \delta(\widehat{\mathbf{A}}\mathbf{H}^{(l)}\mathbf{W}^{(l)}),\tag{3}$$

where

$$\widehat{\mathbf{A}} = \widetilde{D}^{-\frac{1}{2}} (\mathbf{A} + \mathbf{I}_C) \widetilde{D}^{-\frac{1}{2}}, \qquad (4)$$

Input:

image data and ground-truth label data (\mathbf{I}, \mathbf{Y}); labels' word embedding E; **Output:**

Output:

image-level feature X; adaptive Correlation Matrix A; label-dependent classifiers \overline{W} ; the final predicted score vector P;

Repeat:

Branch 1: Feedforward of image CNN

Extract image feature X :

 $X = f_{CNN}(I; \theta_{CNN});$

Branch 2: Feedforward of label-dependent classifiers

Learn/initialize the correlation matrix A with labels' word embedding: $A \leftarrow Eq.(5)$; Compute the L_A : $L_A \leftarrow Eq.(6)$; Learn the label-dependent classifier $\bar{\mathbf{W}}$ by GCN: $\bar{W} = f_{GCN}(E, \hat{A}; \theta_{GCN}) \leftarrow Eq.(3;$ Get predictions by applying classifier $\bar{\mathbf{W}}$ to image feature X: $P \leftarrow Eq.(1)$; Compute the $L_{classifier}$: $L_{classifier}(P; Y) \leftarrow Eq.(2)$; Compute the L_{total} : $L_{total} = L_{classifier} + \alpha * L_A$; Backpropagation until L_{total} converges;

and $\mathbf{W}^{(l)} \in \mathbb{R}^{d \times d'}$ is a transformation matrix to be learned, $\widehat{\mathbf{A}}$ is the normalized version of \mathbf{A} with $\widetilde{D}_{ii} = \sum_{j} \widetilde{\mathbf{A}}_{ij}$ and $\widetilde{\mathbf{A}} = \mathbf{A} + \mathbf{I}_C$, \mathbf{I}_C is an identity matrix, and $\delta(\cdot)$ is an activation function which is set as LeakyReLU following (Chen et al. 2019). The input of the first layer is \mathbf{E} and the output of the last layer is $\overline{\mathbf{W}} \in \mathbb{R}^{C \times D}$, i.e. the inter-dependent classifiers.

The crucial problem of ML-GCN is how to build correlation matrix \mathbf{A} . (Chen et al. 2019) constructs it via mining label co-occurance within the target datasets. To overcome the over-smoothing problem of \mathbf{A} , it either binarizes or reweights the original co-occurance matrix with thresholding.

A-GCN

Following the pipeline of ML-GCN, we propose the A-GCN to address the generation of label correlation matrix **A**. Figure 1 depicts the framework of A-GCN. It mainly consists of two branches. The upper branch is a traditional CNN for image feature learning, and the bottom branch is a GCN model to generate inter-dependent classifiers.

The key difference between our A-GCN and ML-GCN is the construction method of \mathbf{A} . We argue that building correlation matrix \mathbf{A} by counting the occurrence of label pairs and thresholding is inflexible and may be sub-optimal for multi-label classification. To address this problem, we propose an adaptive label graph (i.e correlation matrix) module to learn label correlations in an end-to-end manner.

Adaptive label graph (LG) module. As shown in Figure 1, the adaptive LG module is comprised of two 1×1 convolutional layers and a dot product operation. The LG module takes as input the word embeddings of labels and output a learned label correlation matrix **A**. Formally, the learned **A** can be written as,

$$\mathbf{A} = \frac{1}{C} (\mathbf{W}_{\phi} * \mathbf{E})^T (\mathbf{W}_{\theta} * \mathbf{E})$$
(5)

where W_{ϕ} and W_{θ} are the convolutional kernels to be learned, and * denotes the convolutional operation.

Following the normalization trick in (Kipf and Welling 2016), we normalize A to \widehat{A} by Equation (4).

Sparse correlation constraint. For each node of a certain graph, GCN gradually aggregates information from its own feature and the adjacent nodes' features. We can imagine that the features can be indistinguishable by over-smoothing if the learned A becomes uniform. A uniform A denotes dense correlations among different labels. To avoid this issue, we enforce a sparse correlation constraint on \widehat{A} by a L1-norm loss as follows,

$$L_A = |\mathbf{\hat{A}} - \mathbf{I}_C|. \tag{6}$$

This constraint encourages high self-correlation weights to avoid over-smoothed features in GCN. Our total loss is $L_{total} = L_{classifier} + \alpha * L_A$, where α is a trade-off weight and is default as 1.0 in our experiments.

Alternative LG architectures. As illustrated in Figure 2, we propose three alternative LG architectures, namely i) pair-wise cosine similarity (abbreviated as Cos-A), ii) linear transformation of E by a full-connected layer (FC-A), and iii) linear transformation of E with a dot product (Dot-A).

Cos-A simply computes the cosine similarities between label embeddings which generates a symmetrical correlation matrix. Each element in **A** is defined by,

$$\mathbf{A}(i,j) = \cos(\mathbf{E}_i, \mathbf{E}_j). \tag{7}$$

FC-A directly utilizes a linear layer $\mathbf{W}_l \in R^{d_e \times C}$ to generate the correlation matrix as,

$$\mathbf{A} = \mathbf{W}_l^\top \mathbf{E}.$$
 (8)

Dot-A first uses a 1×1 convolutional layer for **E** and a dot product operation, and then compute the self-correlation matrix as **A**,

$$\mathbf{A} = \frac{1}{C} (\mathbf{W}_{\phi} * \mathbf{E})^T (\mathbf{W}_{\phi} * \mathbf{E})$$
(9)

Training. We illustrate the training process of A-GCN in Algorithm 1. We train A-GCN in an end-to-end manner with two branches. **Branch 1** extracts image features and updates image-level CNN parameters. **Branch 2** learns adaptive label correlation graph and the GCN model to generate label-dependent classifiers. The total loss is the combination of sparse correlation constraint L_A and multi-label classification loss $L_{classifier}$.

	All						Top-3						
Model							1						
	mAP	CP	CR	CF1	OP	OR	OF1	CP	CR	CF1	OP	OR	OF1
CNN-RNN	61.2	-	-	-	-	-	-	66.0	55.6	60.4	69.2	66.4	67.8
RNN-Attention	-	-	-	-	-	-	-	79.1	58.7	67.4	84.0	63.0	72.08
Order-Free RNN	-	-	-	-	-	-	-	71.6	54.8	62.1	74.2	62.2	67.7
ML-ZSL	-	-	-	-	-	-	-	74.1	64.5	69.0	-	-	-
SRN	77.1	81.6	65.4	71.2	82.7	69.9	75.8	85.2	58.8	67.4	87.4	62.5	72.9
Multi-Evidence	-	80.4	70.2	74.9	85.2	72.5	78.4	84.5	62.2	70.6	89.1	64.3	74.7
ML-GCN (Binary)	80.3	81.1	70.1	75.2	83.8	74.2	78.7	84.9	61.3	71.2	88.8	65.2	75.2
ML-GCN (Re-weighted)	83.0	85.1	72.0	78.0	85.8	75.4	80.3	89.2	64.1	74.6	90.5	66.5	76.7
ML-GCN (Re-weighted)*	82.5	83.7	72.0	77.4	84.7	75.5	79.8	88.4	63.8	74.1	89.9	66.2	76.3
Our baseline (ResNet101)	80.3	77.8	72.8	75.2	81.5	75.1	78.2	82.5	64.6	72.4	87.3	65.7	75.0
A-GCN	83.1	84.7	72.3	78.0	85.6	75.5	80.3	89.0	64.2	74.6	90.5	66.3	76.6
A-GCN (w/o L_A)	82.78	83.04	72.87	77.63	84.45	75.75	79.87	87.48	64.73	74.4	89.55	66.54	76.35
$\operatorname{Cos-A}(\operatorname{w} L_A)$	82.77	84.89	71.67	77.72	85.77	74.83	79.93	88.92	64.03	74.45	90.24	66.2	76.37
FC-A (w L_A)	82.85	83.65	72.45	77.65	84.99	75.56	80.0	88.29	64.23	74.37	89.95	66.3	76.34
Dot-A (w L_A)	82.22	84.64	70.93	77.18	85.86	74.65	79.87	88.74	63.19	73.82	90.37	65.93	76.24

Table 1: Performance comparison of our framework and state-of-the-art methods on MS-COCO. *It denotes our reimplementation results.

Experiment

In this section, we evaluate the proposed A-GCN and compare it to the state-of-the-art methods on two public multilabel benchmark datasets: MS-COCO (Lin et al. 2014) and Fashion550K (Inoue et al. 2017). We first present the implementation details and metrics, and then extensively explore our A-GCN on MS-COCO, and finally apply A-GCN on Fashion550K.

Implementations and evaluation metrics

We implement our method with Pytorch. For data augmentation, we resize images to scale 512×512 on MS-COCO (256×256 on Fashion550K), and randomly crop regions of 448×448 (224×224 on Fashion550K) with random flipping. For test, we resize images to scale 448×448 (224×224). For fair comparison, we use ResNet-101 on MS-COCO (Chen et al. 2019), and ResNet-50 on Fashion550K (Inoue et al. 2017), which are pre-trained on ImageNet. We use the SGD method for optimization with a momentum of 0.9 and a weight decay of 10^{-4} . We set the minibatch size as 32, the initial learning rate (lr) as 10^{-2} . We divide lr by 10 after every 30 epochs, and stop training after 65 epochs. For word embedding method and other hyper-parameters of GCN are kept consistent with (Chen et al. 2019).

Evaluation metrics. For MS-COCO dataset, we use the same evaluation metrics as (Chen et al. 2019), i.e. the mean of class-average precision (**mAP**), overall precision (OP), recall (OR), F1 (OF1), and average per-class precision (CP), recall (CR), F1 (CF1). For each image, the labels are predicted as positive if the confidences of them are greater than 0.5. Among all these metrics, mAP is known as the most important one. For fair comparisons, we also report the results of top-3 labels.On Fashion550K, we also use **mAP** and the class agnostic average precision (AP_{all}) to evaluate the performance for consistency with (Inoue et al. 2017).

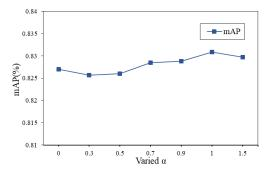


Figure 3: Accuracy comparisons with different values of α .

Exploration on MS-COCO

MS-COCO is the most popular multi-label image dataset which consists of 80 categories with 82,081 training images and 40,137 test images. We compare our A-GCN to several state-of-the-art methods including CNN-RNN (Wang et al. 2016), RNN-Attention (Wang et al. 2017), Order-Free RNN (Chen et al. 2018a), ML-ZSL (Lee et al. 2018), SRN (Zhu et al. 2017), Multi-Evidence (Ge, Yang, and Yu 2018), ML-GCN (Chen et al. 2019). The results are presented in Table 1. Our A-GCN significantly improves the baseline (ResNet101) in most of the metrics. Specifically, the A-GCN improves the mAP of baseline from 80.3% to 83.1%. In addition, our A-GCN slightly outperforms the most related method ML-GCN in mAP. Compared to ML-GCN, our A-GCN, with a small extra LG module, is more flexible which does not need to elaborately design correlation matrix.

Evaluation of L_A and LG architectures. We evaluate the effect of sparse correlation constraint L_A and different label graph architectures in the last four rows of Table 1. Several observations can be concluded as following. First, without L_A we obtain slightly worse results than the default A-GCN, which indicates the effectiveness of sparse

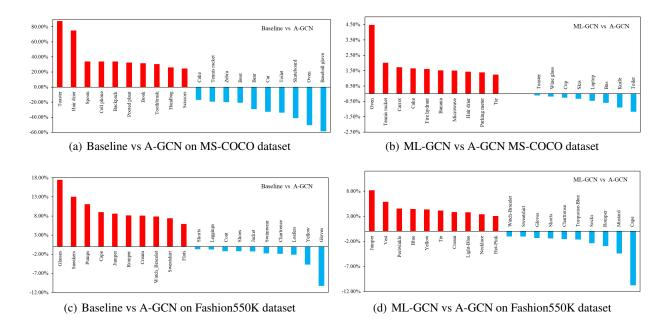


Figure 4: Per-class improvement or degradation of AP between A-GCN and (or ML-GCN) on MS-COCO (or Fashion550k). The top-10 improved classes from our A-GCN are indicated as red, and the top-10 degraded classes blue.

constraint. Second, all alternative LG architectures improve the baseline obviously which suggests that all of them learn label correlation information effectively. Third, the **FC-A**, which only differs from the default A-GCN by replacing 1×1 convolutional with one FC layer, shows the best results in all the alternative ones. Compared to the default A-GCN, the **Dot-A** has an obviously degradation.

Evaluation of α . The trade-off weight α indicates the contribution of L_A in the whole loss value. Intuitively, this regularization should not have large weight. Figure 3 shows the evaluation of α on MS-COCO. Increasing α from 0 to 1 slightly boosts performance, while larger α leads to degradation and even divergence ($\alpha = 2.0$ in our test).

Visualization. To further investigate the effect of our A-GCN, we show the per-class improvement (degradation) from A-GCN on MS-COCO and Fashion550K in Figure 4. It shows that those objects (mainly daily needs) whose presences usually depend on their co-occurrence containers are likely to have large gains, e.g. spoon, backpack, book, toothbrush in image (a), (or glasses, sneakers, sweatshirts in image (c)), etc. It suggests that our A-GCN leverages the graph module to automatically learn the objects co-occurrence relation, which can effectively improve the multi-label recognition performance.

Performance on Fashion550K

Fashion550K (Inoue et al. 2017) is a multi-label fashion dataset which contains 66 unique weakly-annotated tags with 407,772 images in total. Among all the images, 3,000 images are manually verified for training (i.e. **clean** set), 300 images for validation, and 2,000 images for test. The rest images are used as noisy-labeled data, i.e. **noisy** set. We report performance on the test set following common setting.

Table 2: Comparison of AP_{all} and mAP on Fashion550K.

	~	4.5	
Model	Data	AP_{all}	mAP
Baseline	noisy	69.18 %	58.68~%
StyleNet	noisy	69.53 %	53.24 %
ML-GCN	noisy	68.46~%	60.85~%
Our baseline	noisy	68.26~%	58.59~%
A-GCN	noisy	70.28 $\%$	61.35 %
Baseline	noisy+clean	79.39 %	64.04 %
Viet et al.	noisy+clean	78.92~%	63.08~%
Inoue et al.	noisy+clean	79.87~%	64.62~%
ML-GCN	noisy+clean	80.52~%	65.74~%
Our baseline	noisy+clean	77.84~%	62.92~%
A-GCN	noisy+clean	80.95 %	66.32 %

We compare our default A-GCN to several wellknown state-of-the-art methods on Fashion550K, including StyleNet (Simo-Serra and Ishikawa 2016), Baseline and Inoue et al. proposed method (Inoue et al. 2017), Viet et al. proposed method (Veit et al. 2017), and our reimplementation ML-GCN (Re-weighted). For fair comparison, we also use two training configurations, namely i) training on noisy set and ii) further fine-tuning on clean set (i.e. noisy+clean). The comparison is presented in Table 2. Our A-GCN improves our baseline by 2.76% and 3.4% in mAP with both training settings, respectively. It also demonstrates the label correlation information is helpful for multi-label fashion image classification.

Conclusion

In this paper, we proposed a simple and flexible A-GCN framework for multi-label image recognition. The A-GCN leverages a plug-and-play label graph module to automatically construct the label correlation matrix for GCN on the label embeddings. We designed a sparse correlation constraint on the learned correlation matrix to avoid oversmoothing on the features. We also explored several alternative label graph modules to demonstrate the effectiveness of our A-GCN. Extensive experiments on MS-COCO and Fashion550K show that our A-GCN achieves superior performance to several state-of-the-art methods.

References

- [Cabral et al. 2014] Cabral, R.; De la Torre, F.; Costeira, J. P.; and Bernardino, A. 2014. Matrix completion for weakly-supervised multi-label image classification. *IEEE transactions on pattern analysis and machine intelligence* 37(1):121–135.
- [Chatfield et al. 2014] Chatfield, K.; Simonyan, K.; Vedaldi, A.; and Zisserman, A. 2014. Return of the devil in the details: Delving deep into convolutional nets. *arXiv preprint arXiv:1405.3531*.
- [Chen et al. 2012] Chen, Q.; Song, Z.; Hua, Y.; Huang, Z.; and Yan, S. 2012. Hierarchical matching with side information for image classification. In *CVPR*, 3426–3433. IEEE.
- [Chen et al. 2018a] Chen, S.-F.; Chen, Y.-C.; Yeh, C.-K.; and Wang, Y.-C. F. 2018a. Order-free rnn with visual attention for multi-label classification. In *Thirty-Second AAAI Conference on Artificial Intelligence*.
- [Chen et al. 2018b] Chen, T.; Wang, Z.; Li, G.; and Lin, L. 2018b. Recurrent attentional reinforcement learning for multi-label image recognition. In *Thirty-Second AAAI Conference on Artificial Intelligence*.
- [Chen et al. 2019] Chen, Z.-M.; Wei, X.-S.; Wang, P.; and Guo, Y. 2019. Multi-label image recognition with graph convolutional networks. In *CVPR*, 5177–5186.
- [Cheng and Hüllermeier 2009] Cheng, W., and Hüllermeier, E. 2009. Combining instance-based learning and logistic regression for multilabel classification. *Machine Learning* 76(2-3):211–225.
- [Clare and King 2001] Clare, A., and King, R. D. 2001. Knowledge discovery in multi-label phenotype data. In *European Conference on Principles of Data Mining and Knowledge Discovery*, 42–53. Springer.
- [Deng et al. 2009] Deng, J.; Dong, W.; Socher, R.; Li, L.-J.; Li, K.; and Fei-Fei, L. 2009. Imagenet: A large-scale hierarchical image database. In *CVPR*, 248–255. Ieee.
- [Ge, Yang, and Yu 2018] Ge, W.; Yang, S.; and Yu, Y. 2018. Multi-evidence filtering and fusion for multi-label classification, object detection and semantic segmentation based on weakly supervised learning. In *CVPR*, 1277–1286.
- [Ghamrawi and McCallum 2005] Ghamrawi, N., and Mc-Callum, A. 2005. Collective multi-label classification. In *Proceedings of the 14th ACM international conference on Information and knowledge management*, 195–200. ACM.

- [Gong et al. 2013] Gong, Y.; Jia, Y.; Leung, T.; Toshev, A.; and Ioffe, S. 2013. Deep convolutional ranking for multilabel image annotation. *arXiv preprint arXiv:1312.4894*.
- [Guo and Gu 2011] Guo, Y., and Gu, S. 2011. Multi-label classification using conditional dependency networks. In *Twenty-Second International Joint Conference on Artificial Intelligence.*
- [Hamilton, Ying, and Leskovec 2017] Hamilton, W.; Ying, Z.; and Leskovec, J. 2017. Inductive representation learning on large graphs. In *Advances in Neural Information Processing Systems*, 1024–1034.
- [He et al. 2016] He, K.; Zhang, X.; Ren, S.; and Sun, J. 2016. Deep residual learning for image recognition. In *CVPR*, 770–778.
- [Inoue et al. 2017] Inoue, N.; Simo-Serra, E.; Yamasaki, T.; and Ishikawa, H. 2017. Multi-Label Fashion Image Classification with Minimal Human Supervision. In *CVPR Workshops*.
- [Kipf and Welling 2016] Kipf, T. N., and Welling, M. 2016. Semi-supervised classification with graph convolutional networks. *arXiv preprint arXiv:1609.02907*.
- [Krizhevsky, Sutskever, and Hinton 2012] Krizhevsky, A.; Sutskever, I.; and Hinton, G. E. 2012. Imagenet classification with deep convolutional neural networks. In *Advances in neural information processing systems*, 1097–1105.
- [Lee et al. 2018] Lee, C.-W.; Fang, W.; Yeh, C.-K.; and Frank Wang, Y.-C. 2018. Multi-label zero-shot learning with structured knowledge graphs. In *CVPR*, 1576–1585.
- [Li et al. 2016] Li, Y.; Huang, C.; Loy, C. C.; and Tang, X. 2016. Human attribute recognition by deep hierarchical contexts. In *ECCV*, 684–700. Springer.
- [Lin et al. 2014] Lin, T.-Y.; Maire, M.; Belongie, S.; Hays, J.; Perona, P.; Ramanan, D.; Dollár, P.; and Zitnick, C. L. 2014. Microsoft coco: Common objects in context. In *ECCV*, 740– 755. Springer.
- [Marino, Salakhutdinov, and Gupta 2016] Marino, K.; Salakhutdinov, R.; and Gupta, A. 2016. The more you know: Using knowledge graphs for image classification. *arXiv preprint arXiv:1612.04844*.
- [Scarselli et al. 2008] Scarselli, F.; Gori, M.; Tsoi, A. C.; Hagenbuchner, M.; and Monfardini, G. 2008. The graph neural network model. *IEEE Transactions on Neural Networks* 20(1):61–80.
- [Sharif Razavian et al. 2014] Sharif Razavian, A.; Azizpour, H.; Sullivan, J.; and Carlsson, S. 2014. Cnn features off-the-shelf: an astounding baseline for recognition. In *CVPR workshops*, 806–813.
- [Simo-Serra and Ishikawa 2016] Simo-Serra, E., and Ishikawa, H. 2016. Fashion style in 128 floats: Joint ranking and classification using weak data for feature extraction. In *CVPR*, 298–307.
- [Simonyan and Zisserman 2014] Simonyan, K., and Zisserman, A. 2014. Very deep convolutional networks for large-scale image recognition. *arXiv preprint arXiv:1409.1556*.

- [Tai and Lin 2012] Tai, F., and Lin, H.-T. 2012. Multilabel classification with principal label space transformation. *Neural Computation* 24(9):2508–2542.
- [Tehrani and Ahrens 2017] Tehrani, A. F., and Ahrens, D. 2017. Modeling label dependence for multi-label classification using the choquistic regression. *Pattern Recognition Letters* 92:75–80.
- [Trohidis et al. 2008] Trohidis, K.; Tsoumakas, G.; Kalliris, G.; and Vlahavas, I. P. 2008. Multi-label classification of music into emotions. In *ISMIR*, volume 8, 325–330.
- [Tsoumakas and Katakis 2007] Tsoumakas, G., and Katakis, I. 2007. Multi-label classification: An overview. *IJDWM* 3(3):1–13.
- [Tsoumakas, Katakis, and Vlahavas 2009] Tsoumakas, G.; Katakis, I.; and Vlahavas, I. 2009. Mining multi-label data. In *Data mining and knowledge discovery handbook*. Springer. 667–685.
- [Veit et al. 2017] Veit, A.; Alldrin, N.; Chechik, G.; Krasin, I.; Gupta, A.; and Belongie, S. 2017. Learning from noisy large-scale datasets with minimal supervision. In *CVPR*, 839–847.
- [Wang and Gupta 2018] Wang, X., and Gupta, A. 2018. Videos as space-time region graphs. In *ECCV*, 399–417.
- [Wang et al. 2016] Wang, J.; Yang, Y.; Mao, J.; Huang, Z.; Huang, C.; and Xu, W. 2016. Cnn-rnn: A unified framework for multi-label image classification. In *CVPR*, 2285–2294.
- [Wang et al. 2017] Wang, Z.; Chen, T.; Li, G.; Xu, R.; and Lin, L. 2017. Multi-label image recognition by recurrently discovering attentional regions. In *CVPR*, 464–472.
- [Wang et al. 2019] Wang, Z.; Zheng, L.; Li, Y.; and Wang, S. 2019. Linkage based face clustering via graph convolution network. In *CVPR*, 1117–1125.
- [Wei et al. 2014] Wei, Y.; Xia, W.; Huang, J.; Ni, B.; Dong, J.; Zhao, Y.; and Yan, S. 2014. Cnn: Single-label to multilabel. *arXiv preprint arXiv:1406.5726*.
- [Wei et al. 2015] Wei, Y.; Xia, W.; Lin, M.; Huang, J.; Ni, B.; Dong, J.; Zhao, Y.; and Yan, S. 2015. Hcp: A flexible cnn framework for multi-label image classification. *IEEE transactions on pattern analysis and machine intelligence* 38(9):1901–1907.
- [Wu et al. 2015] Wu, F.; Wang, Z.; Zhang, Z.; Yang, Y.; Luo, J.; Zhu, W.; and Zhuang, Y. 2015. Weakly semi-supervised deep learning for multi-label image annotation. *IEEE Transactions on Big Data* 1(3):109–122.
- [Xu et al. 2015] Xu, K.; Ba, J.; Kiros, R.; Cho, K.; Courville, A.; Salakhudinov, R.; Zemel, R.; and Bengio, Y. 2015. Show, attend and tell: Neural image caption generation with visual attention. In *International conference on machine learning*, 2048–2057.
- [Xue et al. 2011] Xue, X.; Zhang, W.; Zhang, J.; Wu, B.; Fan, J.; and Lu, Y. 2011. Correlative multi-label multiinstance image annotation. In *ICCV*, 651–658. IEEE.
- [Yu et al. 2019] Yu, W.-J.; Chen, Z.-D.; Luo, X.; Liu, W.; and Xu, X.-S. 2019. Delta: A deep dual-stream network for multi-label image classification. *Pattern Recognition* 91:322–331.

- [Zhang and Zhou 2007] Zhang, M.-L., and Zhou, Z.-H. 2007. Ml-knn: A lazy learning approach to multi-label learning. *Pattern recognition* 40(7):2038–2048.
- [Zhang and Zhou 2013] Zhang, M.-L., and Zhou, Z.-H. 2013. A review on multi-label learning algorithms. *IEEE transactions on knowledge and data engineering* 26(8):1819–1837.
- [Zhou et al. 2012] Zhou, Z.-H.; Zhang, M.-L.; Huang, S.-J.; and Li, Y.-F. 2012. Multi-instance multi-label learning. *Artificial Intelligence* 176(1):2291–2320.
- [Zhu et al. 2017] Zhu, F.; Li, H.; Ouyang, W.; Yu, N.; and Wang, X. 2017. Learning spatial regularization with imagelevel supervisions for multi-label image classification. In *CVPR*, 5513–5522.