# Learnable Tree Filter for Structure-preserving Feature Transform

 $\begin{array}{cccc} {\rm Lin\ Song^{1*}\ Yanwei\ Li^{2,3*}\ Zeming\ Li^4\ Gang\ Yu^4\ Hongbin\ Sun^{1\dagger}}\\ {\rm Jian\ Sun^4\ Nanning\ Zheng^1} \end{array}$ 

<sup>1</sup> Institute of Artificial Intelligence and Robotics, Xi'an Jiaotong University.
 <sup>2</sup> Institute of Automation, Chinese Academy of Sciences.
 <sup>3</sup> University of Chinese Academy of Sciences.
 <sup>4</sup> Megvii Inc. (Face++).

stevengrove@stu.xjtu.edu.cn, liyanwei2017@ia.ac.cn, {hsun, nnzheng}@mail.xjtu.edu.cn, {lizeming, yugang, sunjian}@megvii.com

### Abstract

Learning discriminative global features plays a vital role in semantic segmentation. And most of the existing methods adopt stacks of local convolutions or non-local blocks to capture long-range context. However, due to the absence of spatial structure preservation, these operators ignore the object details when enlarging receptive fields. In this paper, we propose the learnable tree filter to form a generic tree filtering module that leverages the structural property of minimal spanning tree to model long-range dependencies while preserving the details. Furthermore, we propose a highly efficient linear-time algorithm to reduce resource consumption. Thus, the designed modules can be plugged into existing deep neural networks conveniently. To this end, tree filtering modules are embedded to formulate a unified framework for semantic segmentation. We conduct extensive ablation studies to elaborate on the effectiveness and efficiency of the proposed method. Specifically, it attains better performance with much less overhead compared with the classic PSP block and Non-local operation under the same backbone. Our approach is proved to achieve consistent improvements on several benchmarks without bells-and-whistles. Code and models are available at https://github.com/StevenGrove/TreeFilter-Torch.

### 1 Introduction

Scene perception, based on semantic segmentation, is a fundamental yet challenging topic in the vision field. The goal is to assign each pixel in the image with one of several predefined categories. With the developments of convolutional neural networks (CNN), it has achieved promising results using improved feature representations. Recently, numerous approaches have been proposed to capture larger receptive fields for global context aggregation [1-5], which can be divided into *local* and *non-local* solutions according to their pipelines.

Traditional *local* approaches enlarge receptive fields by stacking conventional convolutions [6–8] or their variants (*e.g.*, atrous convolutions [9, 2]). Moreover, the distribution of impact within a receptive field in deep stacks of convolutions converges to Gaussian [10], without detailed structure preservation (the pertinent details, which are proved to be effective in feature representation [11, 12]). Considering the limitation of local operations, several *non-local* solutions have been proposed to model *long-range* feature dependencies directly, such as convolutional methods (*e.g.*, non-local operations [13], PSP [3] and ASPP modules [2, 14, 15]) and graph-based neural networks [16–18]. However, due to the absence of structure-preserving property, which considers both spatial

<sup>\*</sup>Equal contribution. This work was done in Megvii Research.

<sup>&</sup>lt;sup>†</sup>Corresponding author.

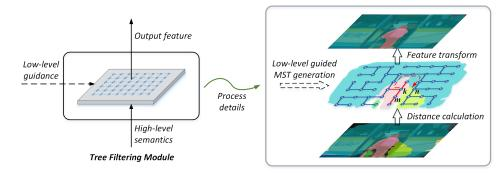


Figure 1: Toy illustration of the tree filtering module. Given a detail-rich feature map from low-level stage, we first measure the dissimilarity between each pixel and its' *quad* neighbours. Then, the MST is built upon the *4-connected* planar graph to formulate a *learnable tree filter*. The edge between two vertices denotes the distance calculated from high-level semantics. Red edges indicate the close relation with vertex k. The intra-class inconsistency could be alleviated after feature transform.

distance and feature dissimilarity, the object details are still neglected. Going one step further, the abovementioned operations can be viewed as *coarse* feature aggregation methods, which means they fail to explicitly preserve the original structures when capturing long-range context cues.

In this work, we aim to fix this issue by introducing a novel network component that enables efficient structure-preserving feature transform, called *learnable tree filter*. Motivated by traditional tree filter [19], a widely used image denoising operator, we utilize *tree-structured graphs* to model longrange dependencies while preserving the object structure. To this end, we first build the *low-level guided* minimum spanning trees (MST), as illustrated in Fig. 1. Then the distance between vertices in MST are calculated based on the high-level semantics, which can be optimized in backpropagation. For example, the dissimilarity  $w_{k,m}$  between vertex k and m in Fig. 1 is calculated from semanticrich feature embeddings. Thus, combined with the structural property of MST, the spatial distance and feature dissimilarity have been modeled into tree-structured graph simultaneously (*e.g.*, the distance between vertex k and its spatially adjacent one n has been enlarged in Fig. 1, for that more edges with dissimilarities are calculated when approaching n). To enable the potential for practical application, we further propose an efficient algorithm which reduces the  $O(N^2)$  complexity of brute force implementation to linear-time consumption. Consequently, different from conditional random fields (CRF) [20–22], the formulated modules can be embedded into several neural network layers for differentiable optimization.

In principle, the proposed *tree filtering module* is fundamentally different from most CNN based methods. The approach exploits a new dimension: *tree-structure graph is utilized for structure preserving feature transform, bring detailed object structure as well as long-range dependencies.* With the designed efficient implementation, the proposed approach can be applied for multi-scale feature aggregation with much less resource consumption. Moreover, extensive ablation studies have been conducted to elaborate on its superiority in both performance and efficiency even comparing with PSP block [3] and Non-local block [13]. Experiments on two well-known datasets (PASCAL VOC 2012 [23] and Cityscapes [24]) also prove the effectiveness of the proposed method.

# 2 Learnable Tree Filter

To preserve object structures when capturing long-range dependencies, we formulate the proposed *learnable tree filter* into a generic feature extractor, called *tree filtering module*. Thus, it can be easily embedded in deep neural networks for end-to-end optimization. In this section, we firstly introduce the learnable tree filtering operator. And then the efficient implementation is presented for practical applications. The constructed framework for semantic segmentation is elaborated at last.

### 2.1 Formulation

First, we represent the *low-level* feature as a undirected graph G = (V, E), with the dissimilarity weight  $\omega$  for edges. The vertices V are the semantic features, and the interconnections of them can

be denoted as E. Low-level stage feature map, which contains abundant object details, is adopted as the guidance for 4-connected planar graph construction, as illustrated in Fig.1. Thus, a spanning tree can be generated from the graph by performing a pruning algorithm to remove the edges with the substantial dissimilarity. From this perspective, the graph G turns out to be the minimum spanning tree (MST) whose sum of dissimilarity weights is minimum out of all spanning trees. The property of MST ensures preferential interaction among similar vertices. Motivated by traditional tree filter [19], a generic tree filtering module in the deep neural network can be formulated as:

$$\boldsymbol{y}_{i} = \frac{1}{z_{i}} \sum_{\forall j \in \Omega} S\left(\boldsymbol{E}_{i,j}\right) f\left(\boldsymbol{x}_{j}\right).$$
(1)

Where *i* and *j* indicate the index of vertices,  $\Omega$  denotes the set of all vertices in the tree *G*, *x* represents the input encoded features and *y* means the output signal sharing the same shape with *x*. *E*<sub>*i*,*j*</sub> is a hyperedge which contains a set of vertices traced from vertex *i* to *j* in *G*. The similarity function *S* projects the features of the hyperedge into a positive scalar value, as described in Eq. 2. The unary function  $f(\cdot)$  represents the feature embedding transformation.  $z_i$  is the summation of similarity  $S(E_{i,j})$  alone with *j* to normalize the response.

$$S(\boldsymbol{E}_{i,j}) = \exp\left(-D\left(i,j\right)\right), \quad \text{where } D\left(i,j\right) = D\left(j,i\right) = \sum_{(k,m)\in\boldsymbol{E}_{i,j}} \boldsymbol{\omega}_{k,m}.$$
(2)

According to the formula in Eq. 1, the tree filtering operation can be considered as one kind of weighted-average filter. The variable  $\omega_{k,m}$  indicates the dissimilarity between adjacent vertices (k and m) that can be computed by a pairwise function (here we adopt *Euclidean distance*). The distance D between two vertices (i and j) is defined as summation of dissimilarity  $\omega_{k,m}$  along the path in hyperedge  $E_{i,j}$ . Note that D degenerates into spatial distance when  $\omega$  is set to a constant matrix. Since  $\omega$  actually measures pairwise distance in the embedded space, the aggregation along the pre-generated tree considers spatial distance and feature difference simultaneously.

$$\boldsymbol{y}_{i} = \frac{1}{z_{i}} \sum_{\forall j \in \Omega} f\left(\boldsymbol{x}_{j}\right) \prod_{(k,m) \in \boldsymbol{E}_{i,j}} \exp\left(-\boldsymbol{\omega}_{k,m}\right), \quad \text{where } z_{i} = \sum_{\forall j \in \Omega} \prod_{(k,m) \in \boldsymbol{E}_{i,j}} \exp\left(-\boldsymbol{\omega}_{k,m}\right). \quad (3)$$

The tree filtering module can be reformulated to Eq. 3. Obviously, the input feature  $x_j$  and dissimilarity  $\omega_{k,m}$  take responsibility for the output response  $y_i$ . Therefore, the derivative of output with respect to input variables can be derived as Eq. 4 and Eq. 5.  $V_m^i$  in Eq. 5 is defined with the children of vertex m in the tree whose root node is the vertex i.

$$\frac{\partial \boldsymbol{y}_i}{\partial \boldsymbol{x}_j} = \frac{S\left(\boldsymbol{E}_{i,j}\right)}{z_i} \frac{\partial f\left(\boldsymbol{x}_j\right)}{\partial \boldsymbol{x}_j},\tag{4}$$

$$\frac{\partial \boldsymbol{y}_{i}}{\partial \boldsymbol{\omega}_{k,m}} = \frac{S\left(\boldsymbol{E}_{i,k}\right)}{z_{i}} \frac{\partial S\left(\boldsymbol{E}_{k,m}\right)}{\partial \boldsymbol{\omega}_{k,m}} \left(\sum_{j \in \boldsymbol{V}_{m}^{i}} S\left(\boldsymbol{E}_{m,j}\right) f\left(\boldsymbol{x}_{j}\right) - \boldsymbol{y}_{i} z_{m}\right).$$
(5)

In this way, the proposed tree filtering operator can be formulated as a *differentiable* module, which can be optimized by the backpropagation algorithm in an end-to-end manner.

### 2.2 Efficient Implementation

Let N denotes the number of vertices in the tree G. The tree filtering module needs to be accumulated N times for each output vertex. For each channel, the computational complexity of brute force implementation is  $\mathcal{O}(N^2)$  that is prohibitive for practical applications. Definition of the tree determines the absence of loop among the connections of vertices. According to this property, a well-designed dynamic programming algorithm can be used to speed up the optimization and inference process.

We introduce two sequential passes, namely *aggregation* and *propagation*, which are performed by traversing the tree structure. Let one vertex to be the root node. In the aggregation pass, the process is traced from the leaf nodes to the root node in the tree. For a vertex, its features do not update until all the children have been visited. In the propagation pass, the features will propagate from the updated

vertex to their children recursively.

$$\operatorname{Aggr}(\boldsymbol{\xi})_{i} = \boldsymbol{\xi}_{i} + \sum_{\operatorname{par}(j)=i} S\left(\boldsymbol{E}_{i,j}\right) \operatorname{Aggr}(\boldsymbol{\xi})_{j}.$$
(6)

$$\operatorname{Prop}(\boldsymbol{\xi})_{i} = \begin{cases} \operatorname{Aggr}(\boldsymbol{\xi})_{r} & i = r \\ S\left(\boldsymbol{E}_{\operatorname{par}(i),i}\right) \operatorname{Prop}(\boldsymbol{\xi})_{\operatorname{par}(i)} + \left(1 - S^{2}\left(\boldsymbol{E}_{i,\operatorname{par}(i)}\right)\right) \operatorname{Aggr}(\boldsymbol{\xi})_{i}) & i \neq r \end{cases}$$
(7)

The sequential passes can be formulated into the recursive operators for the input  $\boldsymbol{\xi}$ : the aggregation pass and the propagation pass are respectively illustrated in Eq. 6 and Eq. 7, where par(i) indicates the parent of vertex i in the tree whose root is vertex r.  $Prop(\boldsymbol{\xi})_r$  is initialized from the updated value  $\operatorname{Aggr}(\boldsymbol{\xi})_r$  of root vertex r.

# Algorithm 1 Linear time algorithm for Learnable Tree Filter

**Input:** Tree  $G \in \mathbb{N}^{(N-1)\times 2}$ ; Input feature  $\boldsymbol{x} \in \mathbb{R}^{C\times N}$ ; Pairwise distance  $\boldsymbol{\omega} \in \mathbb{R}^N$ ; Gradient of loss w.r.t. output feature  $\boldsymbol{\phi} \in \mathbb{R}^{C\times N}$ ; channel C, vertex N; Set of vertices  $\Omega$ . **Output:** Output feature y; Gradient of loss w.r.t. input feature  $\frac{\partial loss}{\partial x}$ , w.r.t. pairwise distance  $\frac{\partial loss}{\partial \omega}$ . Preparation:

$m = \text{Uniform}(\Omega)$	• Poot warter sampled with uniform distribution
$r = \text{Uniform}(\Omega)$ T = BFS(G, r)	<ul> <li>Root vertex sampled with uniform distribution</li> <li>Breadth-first topological order for Aggr and Prop</li> </ul>
$J = 1 \in \mathbb{R}^{1  imes N}$	▷ All-ones matrix for normalization coefficient
Forward:	
1. $\{\hat{\rho}, \hat{z}\} = \text{Aggr}(\{f(x), J\})$	$\triangleright$ Aggregation from leaves to root
2. $\{ \rho, z \} = Prop(\{ \hat{\rho}, \hat{z} \})$	> Propagation from root to leaves
3. $\boldsymbol{y} = \boldsymbol{\rho}/z$	▷ Normalized output feature
Backward:	
1. $\{\hat{\psi}, \hat{\boldsymbol{\nu}}\} = \operatorname{Aggr}(\{\phi/z, \phi \cdot \boldsymbol{y}/z\})$	$\triangleright$ Aggregation from leaves to root
2. $\{\psi, \nu\} = \operatorname{Prop}(\{\hat{\psi}, \hat{\nu}\})$	> Propagation from root to leaves
3. $\frac{\partial loss}{\partial \boldsymbol{x}} = \frac{\partial f(\boldsymbol{x})}{\boldsymbol{x}} \cdot \boldsymbol{\psi}$	▷ Gradient of loss w.r.t. input feature
4. for $i \in T \setminus r$ do	
$j = \operatorname{par}(i)$	$\triangleright$ Parent of vertex i
$oldsymbol{\gamma}_i^s = \hat{oldsymbol{\psi}}_i \cdot oldsymbol{ ho}_i + oldsymbol{\psi}_i \cdot \hat{oldsymbol{ ho}}_i - 2S(oldsymbol{E}_{i,j})$	$\hat{\psi_i}\cdot\hat{ ho}_i$ $ ho$ Gradient of unnormalized output feature
$oldsymbol{\gamma}_i^z = \hat{oldsymbol{ u}}_i z_i + oldsymbol{ u}_i \hat{z}_i - 2S(oldsymbol{E}_{i,j}) \hat{oldsymbol{ u}}_i \hat{z}_i$	▷ Gradient of normalization coefficient
$rac{\partial loss}{\partial oldsymbol{\omega}_{i,j}} = rac{\partial S(oldsymbol{E}_{i,j})}{\partial oldsymbol{\omega}_{i,j}} \sum \left(oldsymbol{\gamma}_i^s - oldsymbol{\gamma}_i^z ight)$	▷ Gradient of loss w.r.t. pairwise distance
end	

As shown in the algorithm 1, we propose a *linear-time* algorithm for the tree filtering module, whose proofs are provided in the appendix. In the preparation stage, we uniformly sample a vertex as the root and perform breadth-first sorting (BFS) algorithm to obtain the topological order of tree G. The BFS algorithm can be accelerated by the parallel version on GPUs and ensure the efficiency of the following operations.

To compute the normalization coefficient, we construct an all-ones matrix as J. Since the embedded feature f(x) is independent of the matrix J, the forward computation can be factorized into two dynamic programming processes. Furthermore, we propose an efficient implementation for the backward process. To reduce the unnecessary intermediate process, we combine the gradient of module and loss function. Note that the output  $\boldsymbol{y}$  and normalization coefficient z have been already computed in the inference phase. Thus the key of the backward process is to compute the intermediate variables  $\psi$  and  $\nu$ . The computation of these variables can be accelerated by the proposed linear time algorithm. And we adopt another iteration process for the gradient of pairwise distance.

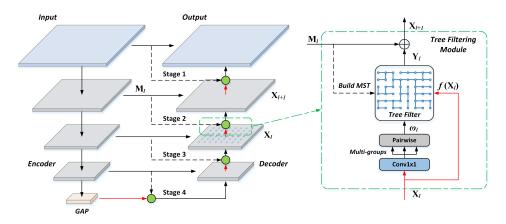


Figure 2: Overview of the proposed framework for semantic segmentation. The network is composed of a backbone encoder and a naive decoder. **GAP** denotes the extra global average pooling block. **Multi-groups** means using different feature splits to generate multiple groups of tree weights. The right diagram elaborates on the process details of *a single stage tree filtering module*, denoted as the green node in the decoder. Red arrows represent upsample operations. Best viewed in color.

**Computational complexity.** Since the number of batch and channel is much smaller than the vertices in the input feature, we only consider the influence of the vertices. For each channel, the computational complexity of all the processes in algorithm 1, including the construction process of MST and the computation of pairwise distance, is O(N), which is linearly dependent on the number of vertices. It is necessary to point out that MST can be built in *linear* time using *Contractive Borůvka algorithm* if given a *planar* graph, as is designed in this paper. Note that the batches and channels are independent of each other. For the practical implementation on GPUs, we can naturally perform the algorithm for batches and channels in parallel. Also, we adopt an effective scheduling scheme to compute vertices of the same depth on the tree parallelly. Consequently, the proposed algorithm reduces the computational complexity and time consumption dramatically.

### 2.3 Network Architecture for Segmentation

Based on the efficient implementation algorithm, the proposed tree filtering module can be easily embedded into deep neural networks for resource-friendly feature aggregation. To illustrate the effectiveness of the proposed module, here we employ ResNet [8] as our encoder to build up a unified network. The encoded features from ResNet are usually computed with output stride 32. To remedy for the resolution damage, we design a naive decoder module following previous works [14, 15]. In details, the features in the decoder are gradually upsampled by a factor of 2 and summed with corresponding low-level features in the encoder, similar to that in FPN [25]. After that, the bottom-up embedding functions in the decoder are replaced by tree filter modules for multi-scale feature transform, as intuitively illustrated in Fig. 2.

To be more specific, given a low-level feature map  $M_l$  in top-down pathway, which riches in instance details, a 4-connected planar graph can be constructed easily with the guidance of  $M_l$ . Then, the edges with substantial dissimilarity are removed to formulate MST using the *Borůvka* [26] algorithm. High level semantic cues contained in  $X_l$  are extracted using a simplified embedding function (Conv  $1 \times 1$ ). To measure the *pairwise dissimilarity*  $\omega$  in Eq. 2 ( $\omega_l$  in Fig. 2), the widely used Euclidean distance [27] is adopted. Furthermore, different groups of tree weights  $\omega_l$  are generated to capture component dependent features, which will be analyzed in Sec 3.2. To highlight the effectiveness of the proposed method, the feature transformation  $f(\cdot)$  is simplified to identity mapping, where  $f(X_l) = X_l$ . Thus, the learnable tree filter can be formulated by the algorithm elaborated on Sec. 2.1. Finally, the low-level feature map  $M_l$  is fused with the operation output  $y_l$  using pixel-wise summation. For multi-stage feature aggregation, the building blocks (green nodes in Fig. 1) are applied to different resolutions (Stage 1 to 3 in Fig. 1). An extra global average pooling operation is added to capture global context and construct another tree filtering module (Stage 4). The promotion brought by the extra components will be detailed discussed in ablation studies.

#### 3 **Experiments**

In this section, we firstly describe the implementation details. Then the proposed approach will be decomposed step-by-step to reveal the effect of each component. Comparisons with several state-of-the-art benchmarks on PASCAL VOC 2012 [23] and Cityscapes [24] are presented at last.

#### **Implementation Details** 3.1

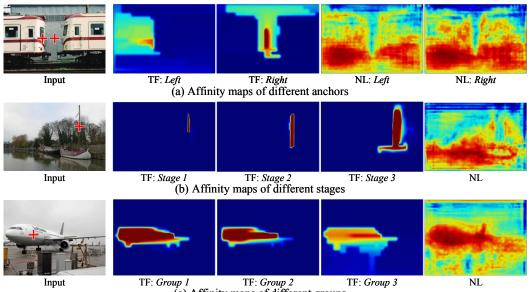
Following traditional protocols [3, 15, 28], ResNet [8] is adopted as our backbone for the following experiments. Specifically, we employ the "poly" schedule with an initial learning rate 0.004 and power 0.9. The networks are optimized for 40K iterations using mini-batch stochastic gradient descent (SGD) with a weight decay of 1e-4 and a momentum of 0.9. We construct each mini-batch for training from 32 random crops ( $512 \times 512$  for PASCAL VOC 2012 [23] and  $800 \times 800$  for Cityscapes [24]) after randomly flipping and scaling each image by 0.5 to  $2.0 \times$ .

## 3.2 Ablation Studies

To elaborate on the effectiveness of the proposed approach, we conduct extensive ablation studies. First, we give detailed structure-preserving relation analysis as well as the visualization, as presented in Fig. 3. Next, the equipped stage and group number of the tree filtering module is explored. Different building blocks are compared to illustrate the effectiveness and efficiency of the tree filtering module.

Structure-preserving relations. As intuitively presented in the first row of Fig. 3, given different positions, the corresponding instance details are fully activated with the high response, which means that the proposed module has learned object structures and the long-range intra-class dependencies. Specifically, the object details (e.g., boundaries of the *train* rather than the coarse regions in Nonlocal [13] blocks) have been highlighted in the affinity maps. Qualitative results are also given to illustrate the preserved structural details, as presented in Fig. 4.

Which stage to equip the module? Tab. 1 presents the results when applying the tree filtering module to different stages (group number is fixed to 1). The convolutional operations are replaced by the building block (green nodes in Fig. 2) to form the *equipped stage*. As can be seen from Tab. 1, the



(c) Affinity maps of different groups

Figure 3: Visualization of affinity maps in the specific position (marked by the red cross in each input image). **TF** and **NL** denotes using the proposed *Tree Filtering module* and *Non-local block* [13], respectively. Different positions, resolution stages, and selected groups are explored in (a), (b), and (c), respectively. Our approach preserves more detailed structures than Non-local block. All of the input images are sampled from PASCAL VOC 2012 val set.



Figure 4: Qualitative results on PASCAL VOC 2012 *val* set. Given an input image from the top row, the structural cues are preserved in the corresponding prediction (the middle row). The generated results contains rich details even compared with its ground truth in the bottom row.

network performance consistently improves with more tree filtering modules equipped. This can also be concluded from the qualitative results (the second row in Fig. 3), where the higher stage (Stage 3) contains more semantic cues and lower stages (Stage 1 and 2) focus more on complementary details. The maximum gap between the multi-stage equipped network and the raw one even up to 4.5% based on ResNet-50 backbone. Even with the powerful ResNet-101, the proposed approach still attains a 2.1% absolute gain, reaching 77.1% mIoU on PASCAL VOC 2012 *val* set.

**Different group numbers.** Different group settings are used to generate weights for the single-stage tree filtering module when fixing the channel number to 256. As shown in Tab. 2, the network reaches top performance (Group Num=16) when the group number approaching the category number (21 in PASCAL VOC 2012), and additional groups afford no more contribution. We guess the reason is that different kinds of tree weights are needed to deal with similar but different components, as shown in the third row of Fig. 3.

**Different building blocks.** We further compare the proposed tree filtering module with classic context modeling blocks (*e.g.*, PSP block [3] and Non-local block [13]) and prove the superiority both in *accuracy* and *efficiency*. As illustrated in Tab. 3, the proposed module (TF) achieves better performance than others (PSP and NL) with much less resource consumption. What's more, the tree filtering module brings consistent improvements in different backbones (**5.2**% for ResNet-50 with stride 32 and 2.6% for ResNet-101) with additional **0.7M** parameters and **1.3G** FLOPs overheads. Due to the structural-preserving property, the proposed module achieves additional 1.1% improvement over the PSP block with neglectable consumption, as presented in Tab. 3. And the extra Non-local block contributes no more gain over the tree filtering module, which could be attributed to the already modeled feature dependencies in the tree filter.

**Extra components.** Same with other works [15, 28], we adopt some simple components for further improvements, including an extra *global average pooling* operation and additional *ResBlocks* in the decoder. In details, the global average pooling block combined with the Stage 4 module (see Fig. 2) is added after the backbone to capture global context, and the "Conv1×1" operations in the decoder (refer to the detailed diagram in Fig. 2) are replaced by ResBlocks (with "Conv3x3"). As presented in Tab. 4, the proposed method achieves consistent improvements and attains **79.4%** on PASCAL VOC 2012 *val* set without applying data augmentation strategies.

### 3.3 Experiments on Cityscapes

To further illustrate the effectiveness of the proposed method, we evaluate the Cityscapes [24] dataset. Our experiments involve the 2975, 500, 1525 images in *train*, *val*, and *test* set, respectively. With multi-scale and flipping strategy, the proposed method achieves **80.8%** mIoU on Cityscapes *test* set

Table 1: Comparisons among different stages to equip tree filtering module on PASCAL VOC 2012 *val* set when using the proposed decoder architecture. Multi-scale and flipping strategy are adopted for testing.

Backbone	Stage	mIoU (%)
	None	70.2
ResNet-50	+ Stage 1	72.1
Resinet-50	+ Stage 1-2	73.1
	+ Stage 1-3	74.7
ResNet-101	None	75.0
	+ Stage 1-3	77.1

Table 2: Comparisons among different group settings of tree filtering module on PASCAL VOC 2012 *val* set when using the proposed decoder structure. Multi-scale and flipping strategy are adopted for testing.

Backbone	Group Num	mIoU (%)
	0	70.2
	1	72.1
ResNet-50	4	73.2
	8	74.0
	16	74.4
	32	74.4

Table 3: Comparisons among different building blocks on PASCAL VOC 2012 *val* set when using ResNet-50 as feature extractor *without* decoder. **TF**, **PSP**, and **NL** denotes using the proposed *Tree Filtering module*, *PSP block* [3], and *Non-local block* [13] as the building block, respectively. **OS** represents the output stride used in the backbone. We calculate FLOPs when given a single scale  $512 \times 512$  input. All of the data augmentation strategies are dropped.

Backbone	Block	Decoder	OS	Params (M)	FLOPs (G)	$\Delta$ FLOPs (G)	mIoU (%)
ResNet-50 NL NL PSP TF NL+TF PSP+TF	None	X	8	129.3	162.1	0.0	69.2
	NL	×	8	158.3	199.1	+37.0	74.2
	PSP	×	8	178.3	171.1	+9.0	74.3
	TF	×	8	133.3	163.1	+1.0	74.9
	NL+TF	×	8	162.3	200.1	+38.0	74.9
	PSP+TF	×	8	182.3	172.1	+10.0	75.4
ResNet-50	None	1	32	102.0	39.2	0.0	67.3
	TF	$\checkmark$	32	102.7	40.5	+1.3	72.5
ResNet-101	None	1	32	175.0	65.0	0.0	72.8
	TF	✓	32	175.7	66.3	+1.3	75.4

Table 4: Comparisons among different components on PASCAL VOC 2012 val set. **TF(multi)** denotes *multi-stage Tree Filtering modules* with decoder. **Extra** represents extra components. All of the data augmentation strategies are dropped.

Table 5: Comparisons with state-of-the-arts results on Cityscapes *test* set trained on *fine* annotation. We adopt *vanilla* ResNet-101 as our backbone.

of the data aug	1		1	Method	Backbone	mIoU (%)
Backbone	TF(multi)	Extra	mIoU (%)	RefineNet [29] DSSPN [30]	ResNet-101 ResNet-101	73.6 77.8
ResNet-50	×	X	67.3	PSPNet [3]	ResNet-101	78.4
	×	1	72.5	BiSeNet [31]	ResNet-101	78.9
	1	X	72.5	DFN [28]	ResNet-101	79.3
	1	1	75.6	PSANet [32]	ResNet-101	80.1
ResNet-101	X	1	78.3	DenseASPP [33]	DenseNet-161	80.6
	1	1	79.4	Ours	ResNet-101	80.8

when trained on *fine* annotation data only. Compared with previous leading algorithms, our method achieves superior performance using ResNet-101 without bells-and-whistles.

### 3.4 Experiments on PASCAL VOC

We carry out experiments on PASCAL VOC 2012 [23] that contains 20 object categories and one background class. Following the procedure of [28], we use the augmented data [38] with 10,582 images for training and raw *train-val* set for further fine-tuning. In inference stage, multi-scale and horizontally flipping strategy are adopted for data augmentation. As shown in Tab. 6, the proposed method achieves the state-of-the-art performance on PASCAL VOC 2012 [23] *test* set. In details, our

without MS-COCO pretrain			with MS-COCO pretrain		
Method	Backbone	mIoU (%)	Method	Backbone	mIoU (%)
FCN [1]	VGG 16	62.2	GCN [36]	ResNet-152	82.2
Deeplab v2 [2]	VGG 16	71.6	RefineNet [29]	ResNet-101	84.2
DPN [34]	VGG 16	74.1	PSPNet [3]	ResNet-101	85.4
Piecewise [35]	VGG 16	75.3	Deeplab v3 [14]	ResNet-101	85.7
PSPNet [3]	ResNet-101	82.6	EncNet [4]	ResNet-101	85.9
DFN [28]	ResNet-101	82.7	DFN [28]	ResNet-101	86.2
EncNet [4]	ResNet-101	82.9	ExFuse [37]	ResNet-101	86.2
Ours	ResNet-101	84.2	Ours	ResNet-101	86.3

Table 6: Comparisons with state-of-the-arts results on PASCAL VOC 2012 *test* set. We adopt *vanilla* ResNet-101 without atrous convolutions as our backbone.

approach reaches **84.2%** mIoU without MS-COCO [39] pre-train when adopting *vanilla* ResNet-101 as our backbone. If MS-COCO [39] is added for pre-training, our approach achieves the leading performance with **86.3%** mIoU.

# 4 Conclusion

In this work, we propose the learnable tree filter for structure-preserving feature transform. Different from most existing methods, the proposed approach leverages *tree-structured* graph for long-range dependencies modeling while preserving detailed object structures. We formulate the tree filtering module and give an efficient implementation with linear-time source consumption. Extensive ablation studies have been conducted to elaborate on the effectiveness and efficiency of the proposed method, which is proved to bring consistent improvements on different backbones with little computational overhead. Experiments on PASCAL VOC 2012 and Cityscapes prove the superiority of the proposed approach on semantic segmentation. More potential domains with structure relations (*e.g.*, detection and instance segmentation) remain to be explored in the future.

# 5 Acknowledgment

We would like to thank Lingxi Xie for his valuable suggestions. This research was supported by the National Key R&D Program of China (No. 2017YFA0700800).

## References

- [1] Jonathan Long, Evan Shelhamer, and Trevor Darrell. Fully convolutional networks for semantic segmentation. In *IEEE Conference on Computer Vision and Pattern Recognition*, 2015.
- [2] Liang-Chieh Chen, George Papandreou, Iasonas Kokkinos, Kevin Murphy, and Alan L Yuille. Deeplab: Semantic image segmentation with deep convolutional nets, atrous convolution, and fully connected crfs. *IEEE Transactions on Pattern Analysis and Machine Intelligence*, 2018.
- [3] Hengshuang Zhao, Jianping Shi, Xiaojuan Qi, Xiaogang Wang, and Jiaya Jia. Pyramid scene parsing network. In *IEEE Conference on Computer Vision and Pattern Recognition*, 2017.
- [4] Hang Zhang, Kristin Dana, Jianping Shi, Zhongyue Zhang, Xiaogang Wang, Ambrish Tyagi, and Amit Agrawal. Context encoding for semantic segmentation. In *IEEE Conference on Computer Vision and Pattern Recognition*, 2018.
- [5] Yanwei Li, Xinze Chen, Zheng Zhu, Lingxi Xie, Guan Huang, Dalong Du, and Xingang Wang. Attentionguided unified network for panoptic segmentation. In *IEEE Conference on Computer Vision and Pattern Recognition*, 2019.
- [6] Karen Simonyan and Andrew Zisserman. Very deep convolutional networks for large-scale image recognition. In *International Conference on Learning Representations*, 2014.
- [7] Christian Szegedy, Wei Liu, Yangqing Jia, Pierre Sermanet, Scott Reed, Dragomir Anguelov, Dumitru Erhan, Vincent Vanhoucke, and Andrew Rabinovich. Going deeper with convolutions. In *IEEE Conference* on Computer Vision and Pattern Recognition, 2015.
- [8] Kaiming He, Xiangyu Zhang, Shaoqing Ren, and Jian Sun. Deep residual learning for image recognition. In IEEE Conference on Computer Vision and Pattern Recognition, 2016.
- [9] Liang-Chieh Chen, George Papandreou, Iasonas Kokkinos, Kevin Murphy, and Alan L Yuille. Semantic image segmentation with deep convolutional nets and fully connected crfs. In *International Conference on Learning Representations*, 2015.
- [10] Wenjie Luo, Yujia Li, Raquel Urtasun, and Richard Zemel. Understanding the effective receptive field in deep convolutional neural networks. In *Advances in Neural Information Processing Systems*, 2016.
- [11] Jifeng Dai, Haozhi Qi, Yuwen Xiong, Yi Li, Guodong Zhang, Han Hu, and Yichen Wei. Deformable convolutional networks. In *IEEE International Conference on Computer Vision*, 2017.
- [12] Xizhou Zhu, Han Hu, Stephen Lin, and Jifeng Dai. Deformable convnets v2: More deformable, better results. In *IEEE Conference on Computer Vision and Pattern Recognition*, 2019.
- [13] Xiaolong Wang, Ross Girshick, Abhinav Gupta, and Kaiming He. Non-local neural networks. In *IEEE Conference on Computer Vision and Pattern Recognition*, 2018.
- [14] Liang-Chieh Chen, George Papandreou, Florian Schroff, and Hartwig Adam. Rethinking atrous convolution for semantic image segmentation. arXiv preprint arXiv:1706.05587, 2017.
- [15] Liang-Chieh Chen, Yukun Zhu, George Papandreou, Florian Schroff, and Hartwig Adam. Encoder-decoder with atrous separable convolution for semantic image segmentation. In *European Conference on Computer Vision*, 2018.
- [16] Xiaodan Liang, Liang Lin, Xiaohui Shen, Jiashi Feng, Shuicheng Yan, and Eric P Xing. Interpretable structure-evolving lstm. In *IEEE Conference on Computer Vision and Pattern Recognition*, 2017.
- [17] Yin Li and Abhinav Gupta. Beyond grids: Learning graph representations for visual recognition. In *Advances in Neural Information Processing Systems*, 2018.
- [18] Loic Landrieu and Martin Simonovsky. Large-scale point cloud semantic segmentation with superpoint graphs. In *IEEE Conference on Computer Vision and Pattern Recognition*, 2018.
- [19] Qingxiong Yang. Stereo matching using tree filtering. *IEEE Transactions on Pattern Analysis and Machine Intelligence*, 2015.
- [20] Siddhartha Chandra, Nicolas Usunier, and Iasonas Kokkinos. Dense and low-rank gaussian crfs using deep embeddings. In *IEEE International Conference on Computer Vision*, 2017.
- [21] Adam W Harley, Konstantinos G Derpanis, and Iasonas Kokkinos. Segmentation-aware convolutional networks using local attention masks. In *IEEE International Conference on Computer Vision*, 2017.

- [22] Sifei Liu, Shalini De Mello, Jinwei Gu, Guangyu Zhong, Ming-Hsuan Yang, and Jan Kautz. Learning affinity via spatial propagation networks. In Advances in Neural Information Processing Systems, 2017.
- [23] Mark Everingham, Luc Van Gool, Christopher KI Williams, John Winn, and Andrew Zisserman. The pascal visual object classes (voc) challenge. *International Journal of Computer Vision*, 2010.
- [24] Marius Cordts, Mohamed Omran, Sebastian Ramos, Timo Rehfeld, Markus Enzweiler, Rodrigo Benenson, Uwe Franke, Stefan Roth, and Bernt Schiele. The cityscapes dataset for semantic urban scene understanding. In *IEEE Conference on Computer Vision and Pattern Recognition*, 2016.
- [25] Tsung-Yi Lin, Piotr Dollár, Ross Girshick, Kaiming He, Bharath Hariharan, and Serge Belongie. Feature pyramid networks for object detection. In *IEEE Conference on Computer Vision and Pattern Recognition*, 2017.
- [26] Robert G Gallager, Pierre A Humblet, and Philip M Spira. A distributed algorithm for minimum-weight spanning trees. ACM Transactions on Programming Languages and systems, 1983.
- [27] Feng Wang, Xiang Xiang, Jian Cheng, and Alan Loddon Yuille. Normface: 1 2 hypersphere embedding for face verification. In *ACM International Conference on Multimedia*, 2017.
- [28] Changqian Yu, Jingbo Wang, Chao Peng, Changxin Gao, Gang Yu, and Nong Sang. Learning a discriminative feature network for semantic segmentation. In *IEEE Conference on Computer Vision and Pattern Recognition*, 2018.
- [29] Guosheng Lin, Anton Milan, Chunhua Shen, and Ian Reid. Refinenet: Multi-path refinement networks for high-resolution semantic segmentation. In *IEEE Conference on Computer Vision and Pattern Recognition*, 2017.
- [30] Xiaodan Liang, Hongfei Zhou, and Eric Xing. Dynamic-structured semantic propagation network. In *IEEE Conference on Computer Vision and Pattern Recognition*, 2018.
- [31] Changqian Yu, Jingbo Wang, Chao Peng, Changxin Gao, Gang Yu, and Nong Sang. Bisenet: Bilateral segmentation network for real-time segmentation. In *European Conference on Computer Vision*, 2018.
- [32] Hengshuang Zhao, Yi Zhang, Shu Liu, Jianping Shi, Chen Change Loy, Dahua Lin, and Jiaya Jia. Psanet: Point-wise spatial attention network for scene parsing. In *European Conference on Computer Vision*, 2018.
- [33] Maoke Yang, Kun Yu, Chi Zhang, Zhiwei Li, and Kuiyuan Yang. Denseaspp for semantic segmentation in street scenes. In *IEEE Conference on Computer Vision and Pattern Recognition*, 2018.
- [34] Ziwei Liu, Xiaoxiao Li, Ping Luo, Chen-Change Loy, and Xiaoou Tang. Semantic image segmentation via deep parsing network. In *IEEE International Conference on Computer Vision*, 2015.
- [35] Guosheng Lin, Chunhua Shen, Anton Van Den Hengel, and Ian Reid. Efficient piecewise training of deep structured models for semantic segmentation. In *IEEE Conference on Computer Vision and Pattern Recognition*, 2016.
- [36] Chao Peng, Xiangyu Zhang, Gang Yu, Guiming Luo, and Jian Sun. Large kernel matters–improve semantic segmentation by global convolutional network. In *IEEE Conference on Computer Vision and Pattern Recognition*, 2017.
- [37] Zhenli Zhang, Xiangyu Zhang, Chao Peng, Xiangyang Xue, and Jian Sun. Exfuse: Enhancing feature fusion for semantic segmentation. In *European Conference on Computer Vision*, 2018.
- [38] Bharath Hariharan, Pablo Arbeláez, Lubomir Bourdev, Subhransu Maji, and Jitendra Malik. Semantic contours from inverse detectors. In *IEEE International Conference on Computer Vision*, 2011.
- [39] Tsung-Yi Lin, Michael Maire, Serge Belongie, James Hays, Pietro Perona, Deva Ramanan, Piotr Dollár, and C Lawrence Zitnick. Microsoft coco: Common objects in context. In *European Conference on Computer Vision*, 2014.

# Appendix A Algorithm Proof

In this section, we present the detailed proofs for the formula in Algorithm 1. Note that the symbols follow the definition in the main paper.

**Proof 1** Given one vertex as *i*, the Eq. 8 proves the backward process of  $\frac{\partial loss}{\partial x}$  in Algorithm 1.

$$\frac{\partial loss}{\partial \boldsymbol{x}_{i}} = \frac{\partial f(\boldsymbol{x}_{i})}{\partial \boldsymbol{x}_{i}} \sum_{j \in \Omega} \frac{\partial loss}{\partial \boldsymbol{y}_{j}} \frac{\partial \boldsymbol{y}_{j}}{\partial \boldsymbol{x}_{i}} 
= \frac{\partial f(\boldsymbol{x}_{i})}{\partial \boldsymbol{x}_{i}} \sum_{j \in \Omega} S(\boldsymbol{E}_{i,j}) (\frac{\partial loss}{\partial \boldsymbol{y}_{j}} \frac{1}{z_{j}}) 
= \frac{\partial f(\boldsymbol{x}_{i})}{\partial \boldsymbol{x}_{i}} \boldsymbol{\psi}_{i}$$
(8)

**Proof 2** Given one edge with a pair of connected vertices i and j, the Eq. 9-11 proves the backward process of  $\frac{\partial loss}{\partial \omega}$  in Algorithm 1, where  $\Omega_i$  indicates the set of children of vertex i in the tree whose root is j and  $\Omega_j$  indicates the set of children of vertex j in the tree whose root is i.

$$\frac{\partial loss}{\partial \boldsymbol{\omega}_{i,j}} = \frac{\partial S(\boldsymbol{E}_{i,j})}{\partial \boldsymbol{\omega}_{i,j}} \sum_{m \in \Omega} \frac{\partial loss}{\partial \boldsymbol{y}_m} \frac{\partial \boldsymbol{y}_m}{\partial S(\boldsymbol{E}_{i,j})} \\
= \frac{\partial S(\boldsymbol{E}_{i,j})}{\partial \boldsymbol{\omega}_{i,j}} \sum_{m \in \Omega} (\sum_{m \in \Omega} \frac{1}{z_m} \frac{\partial loss}{\partial \boldsymbol{y}_m} \frac{\partial z_m \boldsymbol{y}_m}{\partial S(\boldsymbol{E}_{i,j})} - \sum_{m \in \Omega} \frac{\partial loss}{\partial \boldsymbol{y}_m} \frac{\boldsymbol{y}_m}{z_m} \frac{\partial z_m}{\partial S(\boldsymbol{E}_{i,j})}) \\
= \frac{\partial S(\boldsymbol{E}_{i,j})}{\partial \boldsymbol{\omega}_{i,j}} \sum_{m \in \Omega} (\boldsymbol{\gamma}_i^s - \boldsymbol{\gamma}_i^z)$$
(9)

The computational complexity of the component  $\gamma_i^s$  can be reduce to linear by the dynamic programming procedure below.

$$\begin{split} \boldsymbol{\gamma}_{i}^{s} &= \sum_{m \in \Omega} \frac{\partial loss}{\partial \boldsymbol{y}_{m}} \frac{1}{z_{m}} \frac{\partial z_{m} \boldsymbol{y}_{m}}{\partial S(\boldsymbol{E}_{i,j})} \\ &= \sum_{m \in \Omega} \left(\frac{\boldsymbol{\phi}}{z}\right)_{m} \sum_{k \in \Omega} \frac{\partial S(\boldsymbol{E}_{m,k}) f(\boldsymbol{x}_{k})}{\partial S(\boldsymbol{E}_{i,j})} \\ &= \sum_{m \in \Omega_{i}} \left(\frac{\boldsymbol{\phi}}{z}\right)_{m} \sum_{k \in \Omega_{j}} S(\boldsymbol{E}_{m,i}) S(\boldsymbol{E}_{i,k}) f(\boldsymbol{x}_{k}) + \sum_{m \in \Omega_{j}} \left(\frac{\boldsymbol{\phi}}{z}\right)_{m} \sum_{k \in \Omega_{i}} S(\boldsymbol{E}_{m,j}) S(\boldsymbol{E}_{j,k}) f(\boldsymbol{x}_{k}) \\ &= \sum_{m \in \Omega_{i}} S(\boldsymbol{E}_{m,i}) \left(\frac{\boldsymbol{\phi}}{z}\right)_{m} \sum_{k \in \Omega_{j}} S(\boldsymbol{E}_{i,k}) f(\boldsymbol{x}_{k}) + \sum_{m \in \Omega_{j}} S(\boldsymbol{E}_{m,j}) \left(\frac{\boldsymbol{\phi}}{z}\right)_{m} \sum_{k \in \Omega_{i}} S(\boldsymbol{E}_{j,k}) f(\boldsymbol{x}_{k}) \\ &= \hat{\psi}_{i} \cdot \hat{\rho}_{j} + \hat{\psi}_{j} \cdot \hat{\rho}_{i} \\ &= \hat{\psi}_{i} \cdot (\boldsymbol{\rho}_{i} - S(\boldsymbol{E}_{i,j}) \hat{\rho}_{i})) + \hat{\rho}_{i} \cdot (\psi_{i} - S(\boldsymbol{E}_{j,i}) \hat{\psi}_{i})) \\ &= \hat{\psi}_{i} \cdot \boldsymbol{\rho}_{i} + \psi_{i} \cdot \hat{\rho}_{i} - 2S(\boldsymbol{E}_{i,j}) \hat{\psi}_{i} \cdot \hat{\rho}_{i} \end{split}$$

*The same procedure can be easily adapted to obtain the component*  $\gamma_i^z$ *.* 

$$\gamma_i^z = \sum_{m \in \Omega} \frac{\partial loss}{\partial \boldsymbol{y}_m} \frac{\boldsymbol{y}_m}{z_m} \frac{\partial z_m}{\partial S(\boldsymbol{E}_{i,j})} = \hat{\boldsymbol{\nu}}_i z_i + \boldsymbol{\nu}_i \hat{z}_i - 2S(\boldsymbol{E}_{i,j}) \hat{\boldsymbol{\nu}}_i \hat{z}_i$$
(11)