Twisted Circle Compactifications of 6d **SCFTs**

Lakshya Bhardwaj^{*a*}, Patrick Jefferson^{*b*}, Hee-Cheol Kim^{*c*}, Houri-Christina Tarazi^{*a*}, Cumrun Vafa^{*a*}

^a Department of Physics, Harvard University, Cambridge, MA 02138, USA

^b Center for Theoretical Physics, Department of Physics, Massachusetts Institute of Tech-

nology, 77 Massachusetts Avenue, Cambridge, MA 02139, USA

^c Department of Physics, POSTECH, Pohang 790-784, Korea

ABSTRACT: We study 6d superconformal field theories (SCFTs) compactified on a circle with arbitrary twists. The theories obtained after compactification, often referred to as 5d Kaluza-Klein (KK) theories, can be viewed as starting points for RG flows to 5d SCFTs. According to a conjecture, all 5d SCFTs can be obtained in this fashion. We compute the Coulomb branch prepotential for all 5d KK theories obtainable in this manner and associate to these theories a smooth local genus one fibered Calabi-Yau threefold in which is encoded information about all possible RG flows to 5d SCFTs. These Calabi-Yau threefolds provide hitherto unknown M-theory duals of F-theory configurations compactified on a circle with twists. For certain exceptional KK theories that do not admit a standard geometric description we propose an algebraic description that appears to retain the properties of the local Calabi-Yau threefolds necessary to determine RG flows to 5d SCFTs, along with other relevant physical data.

Contents

1	Introduction			
2	Stru	icture	of $6d$ SCFTs	7
3	Stru	icture	of $5d$ KK theories	14
	3.1	Twists	3	14
	3.2	Discre	te symmetries from outer automorphisms	14
	3.3	Discre	te symmetries from permutation of tensor multiplets	16
	3.4	Gener	al discrete symmetries	19
4	Pre	potent	ial for $5d$ KK theories	3 0
	4.1	Prepo	tential	30
	4.2	Shiftir	ng the prepotential	35
5	Geo	ometrie	es associated to $5d$ KK theories	38
	5.1	Gener	al features	38
		5.1.1	Triple intersection numbers and the prepotential	39
		5.1.2	Consistency of gluings: volume matching, the Calabi-Yau condi-	
			tion, and irreducibility	40
		5.1.3	Weights, phase transitions and flops	43
		5.1.4	Affine Cartan matrices and intersections of fibers	44
		5.1.5	The genus one fibration	46
	5.2	Geome	etry for each node	50
		5.2.1	Graphical notation	50
		5.2.2	Untwisted	53
		5.2.3	Twisted	73
	5.3		g rules between two gauge theoretic nodes	83
		5.3.1	Undirected edges between untwisted algebras	83
		5.3.2	Undirected edges between a twisted algebra and an untwisted	
			algebra	91
		5.3.3	Directed edges	92
	5.4		g rules involving non-gauge-theoretic nodes	101
		5.4.1	$\mathfrak{sp}(0)^{(1)}$ gluings: untwisted, without non-simply-laced	103
		5.4.2	$\mathfrak{sp}(0)^{(1)}$ gluings: untwisted, with non-simply-laced	118
		5.4.3	$\mathfrak{sp}(0)^{(1)}$ gluings: twisted algebras, undirected edges	129

	5.4.4 $\mathfrak{sp}(0)^{(1)}$ gluings: Directed edges	147
6	Conclusions and future directions	150
\mathbf{A}	Geometric background	151
	A.1 Hirzebruch surfaces	152
	A.2 del Pezzo surfaces	155
	A.3 Arithmetic genus for curves in a self-glued surface	156
в	Exceptional cases	157
	B.1 Geometries for non-gauge theoretic nodes	157
	B.2 Gluing rules between non-gauge theoretic nodes	161
	B.3 Theta angle for $\mathfrak{sp}(n)$	168
С	A concrete non-trivial check of our proposal	169
D	Comparisons with known cases in the literature	176
	D.1 Untwisted	176
	D.2 Twisted	177
\mathbf{E}	Instructions for using the attached Mathematica notebook	178

1 Introduction

Recently, there has been a resurgence of interest in the problem of classifying 5d superconformal field theories (SCFTs), with a particular emphasis on exploring the relationship between 5d UV fixed points and 6d UV fixed points [1–11]. The motivation for studying this relationship is the observation that all known 5d SCFTs can be organized into families of theories (connected to one another by RG flows) whose "progenitors" are 6d SCFTs compactified on a circle [1, 2], and hence every 6d SCFT compactified on a circle provides a natural starting point for the systematic identification of a large family of 5d SCFTs.

While it has been appreciated in the literature for some time that circle compactifications of 6d SCFTs can flow to 5d SCFTs, only recently has the existence of a 6d UV fixed point been understood in an intrinsically 5d setting. To understand this point, let us recall that the most widely used method for identifying 5d SCFTs is to construct a candidate effective field theory assumed to be a relevant deformation of a 5d UV fixed point, and to verify the effective theory passes a number of consistency checks which are believed to be sufficient to guarantee the existence of a such a non-trivial UV fixed point. This method, which has been used to construct numerous examples of UV complete minimally supersymmetric 5d QFTs—both by means of standard gauge theoretic methods [1, 12, 13], as well as string theory constructions such as (p,q) 5-brane configurations in type IIB string theory [14–20] and M-theory compactifications on local Calabi-Yau threefolds [2, 21–23]—has also led to the identification of numerous examples of theories that despite not satisfying the criteria necessary for the existence of a non-trivial 5d UV completion, nonetheless exhibit certain features that suggest they can be UV completed in 6d. All known examples of such theories are characterized by the emergence of an intrinsic length scale that is interpreted as the size of a compactification circle, and it has been argued that each of these theories is a circle compactification of a 6d SCFT possibly twisted by the action of a discrete global symmetry¹; see for example [2-4, 18, 24-28]. These observations have led to the identification of a set of criteria believed sufficient to imply the existence of a 6d UV completion for certain 5d theories, and this introduces the possibility of also classifying circle compactifications of 6d SCFTs using 5d physics.

It was recently conjectured [2] that all 5d SCFTs can be obtained via RG flows starting from 5d Kaluza-Klein (KK) theories. The latter are defined as 6d SCFTs compactified on a circle (of finite radius) possibly with discrete twists around the circle. Given a 5d KK theory, the RG flows of interest correspond to integrating out BPS particles from the 5d KK theory—thus, if the full BPS spectrum is known then according to the conjecture of [2] it is possible to classify all 5d SCFTs by systematically studying all possible RG flows from the 5d KK theory.

In this paper, we focus on the geometric approach in which one realizes a 5d KK theory via a compactification of M-theory on a genus one fibered Calabi-Yau threefold. The set of holomorphic curves in the threefold completely encode the information about the spectrum of BPS particles required to track all RG flows down to 5d SCFTs. Therefore, a precursor to classifying RG flows from 5d KK theories to 5d SCFTs is to geometrically classify all 5d KK theories themselves in terms of Calabi-Yau threefolds. See [10] (also [2]) for explicit application of this geometric procedure to the classification of 5d SCFTs up to rank three.

It is believed that all 6d SCFTs can be constructed by compactifying F-theory on singular elliptically fibered Calabi-Yau threefolds admitting certain singular limits characterized by the contraction of holomorphic curves in the base of the fibration.

¹Twisting the theory around the circle means that we introduce a holonomy for the background gauge fields associated to discrete global symmetries of the theory.

Here we should distinguish between two different kinds of compactifications of F-theory depending on whether or not they contain $O7^+$ plane from the point of view of type IIB string theory. If there is no $O7^+$, then the compactification is said to lie in the *unfrozen* phase of F-theory; otherwise it is said to lie in the *frozen* phase [29–31] of F-theory. These two phases are qualitatively different in the following sense: The rules for converting geometry in the unfrozen phase to the corresponding 6d physics are far more straightforward than the rules for converting geometry in the frozen phase to the classification of 6d SCFTs arising from the unfrozen phase of F-theory, and [36] for the classification of 6d SCFTs arising from the frozen phase of F-theory.

A 5*d* KK theory corresponding to the untwisted compactification of a 6*d* SCFT arising in the unfrozen phase can be constructed by compactifying M-theory on a Calabi-Yau threefold which is a resolution of the Calabi-Yau threefold arising in the F-theory construction. This fact is a special case of the duality between M-theory and (unfrozen phase of) F-theory compactified on a circle (without any twist). Explicit resolution of all Calabi-Yau threefolds associated to 6*d* SCFTs was performed by [3, 4], and hence the Calabi-Yau threefolds are elliptically fibered since the threefolds associated to 6*d* SCFTs are elliptically fibered to begin with.

In this paper, we extend the work of [3, 4] and determine a resolved local Calabi-Yau threefold describing every 5d KK theory, with the exception of certain examples which do not appear to admit a conventional geometric description². Not only do we include twisted compactifications of 6d SCFTs arising in the unfrozen phase, but also the untwisted and twisted compactifications of 6d SCFTs arising in the frozen phase. We find that these Calabi-Yau threefolds are in general only genus one fibered and may not be elliptically fibered, which means that the fibration may not admit a zero section.

Our analysis can be divided into two parts. In the first part of the analysis, which is purely field theoretic, we determine the prepotential for each 5d KK theory by using the following observations: Each 6d SCFT admits a 6d gauge theory description which can be reduced on a circle with an appropriate twist to obtain a canonical 5d gauge theory description of the associated 5d KK theory. The Green-Schwarz term in 6d reduces to a Chern-Simons term in the 5d gauge theory, which induces a tree-level contribution to

²For these examples, we propose an algebraic description which mimics certain properties of the Calabi-Yau threefolds associated to other KK theories. This algebraic description can be used to compute RG flows starting from these KK theories to 5d SCFTs. In the paper we sometimes abuse terminology and use the word 'geometry' to refer to both theories that admit a conventional geometric description along with those (i.e. "non-geometric" theories) for which only an algebraic description is available.

the prepotential. Combining this contribution with the one-loop contribution coming from the 5d gauge theory produces the full prepotential for the 5d KK theory. In the second part of the analysis, we interpret the prepotential as describing the triple intersection numbers of 4-cycles inside a yet to be determined Calabi-Yau threefold. Using the data of these triple intersection numbers, along with some other consistency conditions, we are able to determine a description of the Calabi-Yau threefold as a neighborhood of intersecting Kähler surfaces along the lines of the discussion in [2–4], and we verify that each threefold admits the structure of genus one fibration³. By construction, compactifying M-theory on this Calabi-Yau threefold leads to the 5d KK theory whose prepotential we computed in the first part of the analysis.

One can view these Calabi-Yau threefolds as providing hitherto unknown M-theory duals of general unfrozen and frozen F-theory configurations compactified on a circle possibly with a discrete twist. Even though we have provided explicit results only for F-theory configurations realizing 6d SCFTs, our methods should in principle apply to any general F-theory configuration.

Notice that at no step in our analysis do we distinguish between 6d SCFTs arising from the unfrozen phase and 6d SCFTs arising from the frozen phase. Thus, according to our analysis, the rules for converting geometry into the corresponding 5d physics are uniform irrespective of whether the 5d KK theory arises from the compactification of a 6d SCFT lying in the frozen or the unfrozen phase. In other words, the frozen and unfrozen six-dimensional compactifications of F-theory are given a unified geometric description⁴ in M-theory.

We close the introduction with a brief overview of the structure of Calabi-Yau threefolds that we associate to 5d KK theories. By construction, the structure of these threefolds descends from the structure of 6d SCFTs. Recall that an important object characterizing a 6d SCFT is the matrix of Dirac pairings of "fundamental" BPS strings visible on the tensor branch of the 6d SCFT. The matrix of Dirac pairings is a symmetric, positive definite, integer matrix with positive entries on the diagonal and non-positive off-diagonal entries. Thus, the Dirac pairing matrix is analogous to the Cartan matrix of a simply laced Lie algebra, and we can associate to this matrix a graph analogous to a Dynkin graph for a simply laced Lie algebra.

As discussed in more detail later in the paper, the matrix of Dirac pairings descends to a matrix of Chern-Simons terms in the canonical gauge theory associated to the 5dKK theory, where the precise map between the two matrices depends on the choice

³See for example [37] for a discussion of F-theory compactifications on genus one fibered, in contrast to elliptically fibered, Calabi-Yau varieties.

⁴Some of the frozen theories belong to the class of exceptional KK theories which do not admit a conventional geometric description, and thus to which we only associate an algebraic description.

of twist. We find that 5d KK theories end up organizing themselves according to this matrix of Chern-Simons terms. Like the matrix of Dirac pairings, the matrix of Chern-Simons terms is in general a positive definite, integer matrix with positive entries on the diagonal and non-positive off-diagonal entries, where off-diagonal entries can only be zero if their transposes are also zero. But, unlike the matrix of Dirac pairings, the matrix of Chern-Simons terms is not necessarily a symmetric matrix. Thus, the matrix of Chern-Simons couplings is analogous to the Cartan matrix of a general (simply or non-simply laced) Lie algebra, and we associate to it a graph analogous to a Dynkin graph for a general Lie algebra.

In this way, 5d KK theories are characterized by graphs that generalize Dynkin graphs. The associated Calabi-Yau geometry is assembled according to the structure of this graph:

- To each node in the graph, we associate a collection of Hirzebruch surfaces intersecting with each other. In fact, we associate a family of such collections parametrized by an integer ν , where the collections labeled by different values of ν are related to one another by flop transitions. A key point is that a certain linear combination of the \mathbb{P}^1 fibers of these Hirzebruch surfaces has genus one, and an appropriate multiple of the genus one fiber is identified physically with the KK mode of momentum one around the circle.
- To a pair of nodes connected to each other by some edges, we associate certain gluing⁵ rules. These gluing rules describe how to glue the collection of surfaces associated to a node to the collection of surfaces associated to another node. These gluing rules capture the data of intersections between the two collections of surfaces. In general, the gluing rules provided in this paper work only for a subset of the values of ν parametrizing the two collections of surfaces being glued together. Our claim is that given a 5d KK theory, we can always find at least one value of ν for each node in the associated graph such that the gluing rules for each edge work.

By applying these gluing rules, it can be checked that a multiple of the genus one fiber in one collection of surfaces is glued to a multiple of the genus fiber in the other collection of surfaces. These multiples are such that the KK mode associated to one collection is identified with the KK mode associated to the other

⁵When two Kähler surfaces intersect transversely along a common holomorphic curve inside of a Calabi-Yau threefold, the intersection implies that a holomorphic curve inside one of the two surfaces is identified with a holomorphic curve inside of the other surface. We refer to this identification as a *gluing* together of the two surfaces.

collection. This must be so since there is only a single KK mode associated to the full KK theory and the genus one fibers inside each collection are merely different geometric manifestations of the same mode.

• Once we are done gluing all the collections of surfaces according to the gluing rules associated to each edge, we obtain a larger collection of surfaces intersecting with each other. The Calabi-Yau threefold associated to the KK theory is by definition a local neighborhood of this larger collection of surfaces. As we have described above, this Calabi-Yau threefold is canonically genus one fibered.

The rest of the paper is organized as follows. In Section 2, we review how all 6d SCFTs can be neatly encapsulated in terms of graphs that capture the data of the tensor branch of the corresponding 6d SCFTs. We list all the possible vertices and edges appearing in such graphs. Our presentation treats unfrozen and frozen cases on an equal footing. Another distinguishing feature of our presentation is that we carefully distinguish different theories having the same gauge algebra content and same Dirac pairing. This includes the theta angle for $\mathfrak{sp}(n)$, different distributions of hypers between the spinor and cospinor representations of $\mathfrak{so}(12)$, as well as some frozen cases.

In Section 3, we study all the possible twists of 6d SCFTs once they are compactified on a circle. Each twist leads to a different 5d KK theory. The different twists of a 6d SCFT \mathfrak{T} are characterized by equivalence classes in the group of discrete global symmetries of \mathfrak{T} . We show that these equivalence classes can be described by foldings of the graphs $\Sigma_{\mathfrak{T}}$ associated to \mathfrak{T} along with choice of an outer automorphism for each gauge algebra appearing in the low energy theory on the tensor branch of \mathfrak{T} . Thus, different 5d KK theories are also classified by graphs that generalize the graphs classifying 6d SCFTs. We provide a list of all the possible vertices and edges that can appear in the graphs associated to 5d KK theories.

In Section 4, we provide a prescription to obtain the prepotential of any 5d KK theory. This is done by compactifying the low energy gauge theory appearing on the tensor branch of the corresponding 6d SCFT on a circle with the corresponding twist. This leads to a 5d gauge theory whose prepotential, along with a shift, is identified as the prepotential for the 5d KK theory.

In Section 5, we associate a genus-one fibered Calabi-Yau threefold to each 5d KK theory, except for a few exceptional cases, for which we provide an algebraic description mimicking the essential properties of genus one fibered Calabi-Yau threefolds. The chief ingredient in the determination of the threefold is the prepotential determined in Section 4. The prepotential captures the data of the triple intersection numbers of surfaces inside the threefold. Once a description of the threefold as a local neighborhood of a collection of surfaces glued to each other is presented, these triple intersections

can be computed in a multitude of different ways. Demanding all of these different computations to give the same result leads to strong consistency constraints on such a description and often uniquely fixes the description (up to isomorphisms). Other consistency conditions playing a crucial role are also discussed in Section 5.1.

The description of the geometry is provided in two different steps according to the structure of the graph associated to the 5d KK theory under study. First, a part of the geometry is assigned to each vertex in the graph according to results presented in Section 5.2. Then, depending on the configuration of edges in the graph, different parts of the geometry corresponding to different vertices in the graph are glued to each other via the gluing rules presented in Sections 5.3 and 5.4.

In Section 6, we present our conclusions. In Appendix A, we review some geometric background relevant for this paper. In Appendix B, we address certain exceptional examples of geometries and gluing rules that do not admit a straightforward analysis following the main methods described in this paper. In Appendix C, we provide a concrete and non-trivial check of our proposal for computing the prepotential and geometries associated to 5d KK theories. We demonstrate that a 5d KK theory arising from a non-trivial twist (involving a permutation of tensor multiplets) of a 6d SCFT has a 5d gauge theory description found in earlier studies by using brane constructions. In Appendix D, we provide some more checks of our proposal. Finally, in Appendix E we provide instructions for using the Mathematica notebook submitted as an ancillary file along with this paper. The Mathematica notebook allows one to compute the prepotential for 5d KK theories involving one or two nodes. Combining these results, one can obtain the prepotential for any 5d KK theory. The notebook also converts the prepotential into triple intersection numbers for the associated geometry and displays these intersection numbers in a graphical form.

2 Structure of 6d SCFTs

In this section, we review the fact that 6d SCFTs are characterized by graphs that are analogous to Dynkin graphs associated to simply laced Lie algebras. In the next section, we will show that 5d KK theories are also characterized by similar graphs that are instead analogous to Dynkin graphs associated to general (i.e. both simply laced and non-simply laced) Lie algebras.

The low-energy theory on the tensor branch of a 6*d* SCFT \mathfrak{T} can be organized in terms of tensor multiplets B_i . There is a gauge algebra \mathfrak{g}_i associated to each *i* where \mathfrak{g}_i can either be a simple or a trivial algebra. Each tensor multiplet B_i is also associated to a "fundamental" BPS string excitation S^i such that the charge of S^i under B_j is the

$ \begin{array}{c} \mathfrak{g}_i \\ \Omega^{ii} \end{array} $	Comments	Hypermultiplet content
$ \mathfrak{sp}(n)_{\theta} $ 1	$\theta = 0, \pi$	(2n+8)F
$\mathfrak{su}(n) \\ 1$	$n \ge 3$	$(n+8)F + A^2$
$\mathfrak{su}(\widehat{n}) \\ 1$	$n \ge 8$; frozen; non-geometric	$(n-8)F+S^2$
$\mathfrak{su}(\tilde{6})$ 1		$15F + \frac{1}{2}A^3$
$\mathfrak{su}(n)$		2 <i>n</i> F
$\mathfrak{su}(3)$		
$\begin{array}{c}\mathfrak{so}(n)\\4\end{array}$	$n \ge 8$	(n-8)F
$\mathfrak{so}(8)$ k	$1 \le k \le 3$	(4-k)F + (4-k)S + (4-k)C
$\mathfrak{so}(n) \ k$	$1 \le k \le 3; \ 7 \le n \le 12, n \ne 8$	$(n-4-k)F + 2^{\lceil\frac{9-n}{2}\rceil}(4-k)S$
$\mathfrak{so}(\widehat{12})$ k	k = 1, 2	$(8-k)F + \frac{1}{2}(3-k)S + \frac{1}{2}C$
so (13) 2		$7F + \frac{1}{2}S$
$egin{array}{c} \mathfrak{g}_2 \ k \end{array}$	$1 \le k \le 3$	(10-3k)F
${f \mathfrak{f}}_4 \ k$	$1 \le k \le 5$	(5-k)F
$egin{array}{c} {\mathfrak e}_6 \ k \end{array}$	$1 \le k \le 6$	(6-k)F
e ₇ k	$1 \le k \le 8$	$\frac{1}{2}(8-k)F$
€ ₈ 12		

Table 1. List of all the possible nodes with non-trivial \mathfrak{g}_i appearing in graphs associated to 6d SCFTs. A hat or a tilde distinguishes different nodes having same values of Ω^{ii} and \mathfrak{g}_i .

$ \begin{array}{c} \mathfrak{g}_i \\ \Omega^{ii} \end{array} $	Comments	Flavor symmetry algebra, $\mathfrak f$
$ \mathfrak{sp}(0)_{\theta} $ 1	$\theta = 0, \pi$	¢ ₈
$\mathfrak{su}(1)$		$\mathfrak{su}(2)$

Table 2. List of all the possible nodes with trivial \mathfrak{g}_i that can appear in graphs associated to 6d SCFTs. If $\Omega^{ii} = 2$, we refer to the trivial gauge algebra as $\mathfrak{su}(1)$ and if $\Omega^{ii} = 1$, we refer to the trivial gauge algebra as $\mathfrak{sp}(0)$. In the latter case, sometimes a \mathbb{Z}_2 valued theta angle is physically relevant. We also list the flavor symmetry algebra \mathfrak{f} for each case. The sum of gauge algebras neighboring each such node must be contained inside the corresponding \mathfrak{f} .

Kronecker delta δ_j^i . The Dirac pairing Ω^{ij} between S^i and S^j appears in the Green-Schwarz term in the Lagrangian

$$\Omega^{ij}B_i \wedge \operatorname{tr}(F_i^2) \tag{2.1}$$

where F_j is the field strength for \mathfrak{g}_j if \mathfrak{g}_j is simple and $F_j = 0$ if \mathfrak{g}_j is trivial.

 $[\Omega^{ij}]$ is a symmetric, positive definite matrix with all of its entries valued in integers. Thus, it is analogous to the Cartan matrix for a simply laced Lie algebra. The only possible values for off-diagonal entries are $\Omega^{ij} = 0, -1, -2$. We note that $\Omega^{ij} = -2$ is only possible for 6d SCFTs arising from the frozen phase of F-theory [32, 36].

We can thus display the data of a 6*d* SCFT in terms of an associated graph $\Sigma_{\mathfrak{T}}$ that is constructed as follows:

 \mathfrak{g}_i • <u>Nodes</u>: For each tensor multiplet B_i , we place a node *i* with value Ω^{ii} . All such possibilities are listed in Table 1 when \mathfrak{g}_i is non-trivial, and in Table 2 when \mathfrak{g}_i is trivial. In the former case, each node contributes hypers charged under a representation \mathcal{R}_i of \mathfrak{g}_i where \mathcal{R}_i is shown in Table 1. In the latter case, for the node with $\mathfrak{g}_i = \mathfrak{sp}(0)$, an important role is played by the adjoint representation of \mathfrak{e}_8 , which is formed by the BPS string excitations associated to this node.

$$\mathfrak{su}(\widehat{n})$$

We note that the node 1 only arises in the frozen phase of F-theory.

In the case of $\Omega^{ii} = 1$ and $\mathfrak{g}_i = \mathfrak{sp}(n)$, there is a possibility of a \mathbb{Z}_2 valued 6*d* theta angle which is physically relevant (in the context of 6*d* SCFTs) only when the 2n + 8 hypers in fundamental are gauged by a neighboring $\mathfrak{su}(2n + 8)$ gauge algebra. For $\mathfrak{g}_i = \mathfrak{sp}(0)$, the theta angle is physically relevant (in the context of

$ \begin{bmatrix} \mathfrak{g}_i & \mathfrak{g}_j \\ \Omega^{ii} & & \Omega^{jj} \end{bmatrix} $	Comments	Mixed hyper content
$ \begin{array}{c cc} \mathfrak{sp}(n_i) & \mathfrak{su}(n_j) \\ 1 &2 \end{array} $	$n_i \le n_j; n_j \le 2n_i + 7$	$F\otimesF$
$ \begin{array}{c c} \mathfrak{sp}(n_i)_\theta & \mathfrak{su}(n_j) \\ 1 & 2 \end{array} $	$n_j = 2n_i + 8; \ \theta = 0, \pi$	$F\otimesF$
$ \begin{array}{c c} \mathfrak{sp}(n_i) & \mathfrak{so}(n_j) \\ 1 & - k \end{array} $	$n_i \le n_j - 4 - k; \ n_j \le 4n_i + 16; \ 2 \le k \le 4$	$rac{1}{2}(F\otimesF)$
$ \begin{array}{c c} \mathfrak{sp}(n_i) & \mathfrak{so}(\widehat{12}) \\ 1 & 2 \end{array} $	$n_i \le 6$	$rac{1}{2}(F\otimesF)$
$ \begin{array}{c c} \mathfrak{sp}(n_i) & \mathfrak{so}(8) \\ 1 & \cdots & k \end{array} $	$n_i \le 4-k; \ k \le 3$	$\tfrac{1}{2}(F\otimesS)$
$ \begin{array}{c c} \mathfrak{sp}(n_i) & \mathfrak{so}(7) \\ 1 & \cdots & k \end{array} $	$n_i \le 8 - 2k; \ k = 2, 3$	$\tfrac{1}{2}(F\otimesS)$
$ \begin{array}{c c} \mathfrak{sp}(n_i) & \mathfrak{g}_2 \\ 1 & - $	$n_i \le 10 - 3k; \ k = 2, 3$	$rac{1}{2}(F\otimesF)$
$ \begin{array}{c c} \mathfrak{su}(n_i) & \mathfrak{su}(n_j) \\ 1 & 2 \end{array} $	$n_i \le 2n_j; n_j \le n_i + 8$	$F\otimesF$
$ \begin{array}{c c} \mathfrak{su}(\widehat{n}_i) & \mathfrak{su}(n_j) \\ 1 & 2 \end{array} $	$n_i \le 2n_j; n_j \le n_i - 8$	$F\otimesF$
$ \begin{array}{c c} \mathfrak{su}(\tilde{6}) & \mathfrak{su}(n_j) \\ 1 & 2 \end{array} $	$3 \le n_j \le 15$	$F\otimesF$
$\begin{array}{c c} \mathfrak{su}(n_i) & \mathfrak{su}(n_j) \\ 2 & & 2 \end{array}$	$n_i \le 2n_j; n_j \le 2n_i$	$F\otimesF$
$\begin{array}{c c} \mathfrak{su}(n_i) & \mathfrak{so}(n_j) \\ & 2 - 2 - 4 \end{array}$	$n_i \le n_j - 8; n_j \le 2n_i;$ frozen	$F\otimesF$
$ \begin{array}{c c} \mathfrak{su}(2) & \mathfrak{so}(7) \\ 2 & \cdots & k \end{array} $	$1 \le k \le 3$	$rac{1}{2}(F\otimesS)$
$ \begin{array}{c c} \mathfrak{su}(2) & \mathfrak{g}_2 \\ 2 & - & k \end{array} $	$1 \le k \le 3$	$rac{1}{2}(F\otimesF)$

Table 3. List of all the possible edges between two gauge-theoretic nodes that can appear in graphs characterizing 6*d* SCFTs. An edge with 2 in the middle of it denotes the fact that there are two edges between the two asocciated nodes. Solid edges denote matter in bifundamental and dashed edges denote matter in $F \otimes S$. The theta angle of $\mathfrak{sp}(n)$ is only displayed when it is physically relevant.

6d SCFTs) only if there is a neighboring $\mathfrak{su}(8)$ gauge algebra [38]. This can be

$ \begin{bmatrix} \mathfrak{g}_i & \mathfrak{g}_j \\ \Omega^{ii} & \cdots & \Omega^{jj} \end{bmatrix} $	Comments	Mixed hyper content
$ \begin{array}{c c} \mathfrak{sp}(0) & \mathfrak{su}(n) \\ 1 &2 \end{array} $	$n \leq 9, n \neq 8$	
$ \begin{array}{c c} \mathfrak{sp}(0)_{\theta} & \mathfrak{su}(n) \\ 1 & 2 \end{array} $	$n=8;\theta=0,\pi$	
$ \begin{array}{c c} \mathfrak{sp}(0) & \mathfrak{su}(3) \\ 1 & & 3 \end{array} $		
$ \begin{array}{c c} \mathfrak{sp}(0) & \mathfrak{so}(n) \\ 1 & k \end{array} $	$n \le 16; \ 2 \le k \le 4$	
$ \mathfrak{sp}(0) \mathfrak{so}(\widehat{12}) \\ 1 - 2 $		
$ \begin{array}{c c} \mathfrak{sp}(0) & \mathfrak{g}_2 \\ 1 & k \end{array} $	k = 2, 3	
$ \begin{array}{c c} \mathfrak{sp}(0) & \mathfrak{f}_4 \\ 1 & k \end{array} $	$2 \le k \le 5$	
$ \begin{array}{c c} \mathfrak{sp}(0) & \mathfrak{e}_6 \\ 1 & k \end{array} $	$2 \le k \le 6$	
$ \begin{array}{c c} \mathfrak{sp}(0) & \mathfrak{e}_7 \\ 1 & k \end{array} $	$2 \le k \le 8$	
$ \begin{array}{c c} \mathfrak{sp}(0) & \mathfrak{e}_8 \\ 1 & & 12 \end{array} $		
$ \begin{array}{c c} \mathfrak{su}(1) & \mathfrak{sp}(1) \\ 2 & - 1 \end{array} $		$\frac{1}{2}F \text{ in } \mathfrak{g}_j = \mathfrak{sp}(1)$
$\begin{array}{cc} \mathfrak{su}(1) & \mathfrak{su}(2) \\ 2 & & 2 \end{array}$		$\frac{1}{2}F \text{ in } \mathfrak{g}_j = \mathfrak{su}(2)$

Table 4. List of all the possible edges between a gauge-theoretic and a non-gauge-theoretic node that can appear in graphs characterizing 6d SCFTs. The theta angle of $\mathfrak{sp}(0)$ is only displayed when it is physically relevant.

understood in terms of two different embeddings of $\mathfrak{su}(8)$ into \mathfrak{e}_8 (both having embedding index one), so that the adjoint of \mathfrak{e}_8 decomposes differently in the two cases, leading to different spectrum of string excitations.

In the case of $\Omega^{ii} = 1$ and $\mathfrak{g}_i = \mathfrak{su}(6)$, there are two possible choices of matter content. We distinguish the non-standard choice of matter content by denoting the corresponding \mathfrak{g}_i as $\mathfrak{su}(\tilde{6})$.

$egin{array}{c} \mathfrak{g}_i \ \Omega^{ii} \end{array} -$	$= rac{{{{f g}}_j}}{{\Omega ^{jj}}}$
$ \begin{array}{c} \mathfrak{sp}(0) \\ 1 \end{array} $	su (1) − 2
$ \begin{array}{c} \mathfrak{su}(1) \\ 2 \end{array} $	su (1) − 2

Table 5. List of all the possible edges between two non-gauge-theoretic nodes that can appear in graphs characterizing 6d SCFTs. The theta angle of $\mathfrak{sp}(0)$ is not displayed since it is not physically relevant.

$ \begin{array}{c c} \mathfrak{g}_i & \mathfrak{sp}(0) & \mathfrak{g}_k \\ \Omega^{ii} & - 1 & - \Omega^{kk} \end{array} $	Comments
$\fbox{\begin{tabular}{ccc} \mathfrak{su}(2) & \mathfrak{sp}(0) & \mathfrak{g} \\ 2 & & 1 & & k \end{tabular}$	$k \geq 3; \ \mathfrak{g} = \mathfrak{e}_7, \mathfrak{e}_6, \mathfrak{f}_4, \mathfrak{g}_2, \mathfrak{so}(n \leq 12)$
$ \begin{array}{ccc} \mathfrak{su}(3) & \mathfrak{sp}(0) & \mathfrak{g} \\ k & l \end{array} $	$k, l \geq 2; \ k+l \geq 5; \ \mathfrak{g} = \mathfrak{e}_6, \mathfrak{f}_4, \mathfrak{g}_2, \mathfrak{so}(n \leq 10), \mathfrak{su}(n \leq 6)$
$\begin{array}{c c} \mathfrak{su}(4) & \mathfrak{sp}(0) & \mathfrak{g} \\ 2 & \hline & 1 & \hline & k \end{array}$	$k = 3, 4; \ \mathfrak{g} = \mathfrak{g}_2, \mathfrak{so}(n \le 10)$
$ \begin{array}{c c} \mathfrak{so}(7) & \mathfrak{sp}(0) & \mathfrak{g} \\ k & l \end{array} $	$k, l \ge 2; k+l \ge 5; \mathfrak{g} = \mathfrak{g}_2, \mathfrak{so}(n \le 9)$
$ \begin{array}{c c} \mathfrak{so}(8) & \mathfrak{sp}(0) & \mathfrak{g} \\ k & l \end{array} $	$k, l \geq 2; k+l \geq 5; \mathfrak{g} = \mathfrak{g}_2, \mathfrak{so}(8)$
$ \begin{array}{c c} \mathfrak{so}(9) & \mathfrak{sp}(0) & \mathfrak{g} \\ k & l \end{array} $	$k, l \ge 2; k+l \ge 5; \mathfrak{g} = \mathfrak{g}_2$
$ \begin{array}{c c} \mathfrak{g}_2 & \mathfrak{sp}(0) & \mathfrak{g} \\ k & l \end{array} $	$k, l \ge 2; k+l \ge 5; \mathfrak{g} = \mathfrak{f}_4, \mathfrak{g}_2$

Table 6. List of all the possibilities for multiple neighbors of $\mathfrak{sp}(0)$.

In the case of $\mathfrak{g}_i = \mathfrak{so}(12)$, the two spinor representations S and C are not conjugate to each other but have same contributions to the anomaly polynomial. The total number of hypers in the two spinor representations is fixed by the value of Ω^{ii} . But since the two spinor representations are not conjugate, the relative distribution of hypers between the two makes a difference. For $\Omega^{ii} = 1, 2$, we can obtain two inequivalent theories in this way (note that the existence of two inequivalent theories with $\mathfrak{so}(12)$ gauge symmetry was pointed out in [11].) The version containing both S and C is distinguished from the one contataining only **S** by denoting its \mathfrak{g}_i as $\mathfrak{so}(\hat{1}\hat{2})$.

• Edges: Consider two nodes *i* and *j* whose values are Ω^{ii} and Ω^{jj} respectively. We place $-\Omega^{ij}$ number of edges between *i* and *j*. For instance, if $\Omega^{ij} = -1$, then we display this as

$$\mathfrak{g}_i \qquad \mathfrak{g}_j \\ \Omega^{ii} - - \Omega^{jj} \qquad (2.2)$$

and, if $\Omega^{ij} = -2$, then we display this as

$$\mathfrak{g}_{i} \qquad \mathfrak{g}_{j} \\ \Omega^{ii} - 2 - \Omega^{jj}$$
(2.3)

There are no edges between nodes i and j if $\Omega^{ij} = 0$. All the possible edges are listed in Table 3 when both \mathfrak{g}_i and \mathfrak{g}_j are non-trivial, in Table 4 when only one of \mathfrak{g}_i and \mathfrak{g}_j is non-trivial, and in Table 5 when both \mathfrak{g}_i and \mathfrak{g}_j are trivial.

Each edge corresponds to a hyper transforming in a mixed representation $\mathcal{R}_{ij} = \mathcal{R}_{ij,i} \otimes \mathcal{R}_{ij,j}$ of $\mathfrak{g}_i \oplus \mathfrak{g}_j$ where $\mathcal{R}_{ij,i}$ is a representation of \mathfrak{g}_i and $\mathcal{R}_{ij,j}$ is a representation of \mathfrak{g}_j . The possible \mathcal{R}_{ij} are shown in the third column of Table 3. Note that we must have $\oplus_j \mathcal{R}_{ij,i}^{\oplus \dim(\mathcal{R}_{ij,j})} \subseteq \mathcal{R}_i$ as representations of \mathfrak{g}_i for each node i.

In the case of $\Omega^{ii} = 1$, $\mathfrak{g}_i = \mathfrak{sp}(n_i)$, $\Omega^{jj} = k$, $\mathfrak{g}_j = \mathfrak{so}(7,8)$ and $\Omega^{ij} = -1$, there are two possible mixed representations $\frac{1}{2}(\mathsf{F} \otimes \mathsf{F})$ or $\frac{1}{2}(\mathsf{F} \otimes \mathsf{S})$. We distinguish the case $\frac{1}{2}(\mathsf{F} \otimes \mathsf{S})$ by denoting the corresponding edge as a dashed line. Notice that when $\mathfrak{g}_j = \mathfrak{so}(8)$, the dashed edge is only physically relevant when it is a part of a configuration of form

$$\mathfrak{sp}(n_i) \quad \mathfrak{so}(8) \quad \mathfrak{sp}(n_k) \\ 1 \quad \cdots \quad k \quad \cdots \quad 1$$
(2.4)

Otherwise, the dashed edge can be converted to the non-dashed edge by applying an outer-automorphism of $\mathfrak{so}(8)$.

• Multiple neighbors of $\mathfrak{sp}(0)$: Consider a node *i* with value 1 . Related to the fact that the flavor symmetry algebra associated to this node is \mathfrak{e}_8 , it can be shown that its neighbors must satisfy $\bigoplus_j \mathfrak{g}_j \subseteq \mathfrak{e}_8$ where only those *j* are included in the sum for which $\Omega^{ij} = -1$. In fact all such subalgebras are realized except⁶ for $\mathfrak{so}(13) \oplus \mathfrak{su}(2)$.

⁶It can be shown that the embedding index of each neighboring \mathfrak{g}_j inside \mathfrak{e}_8 must be one. The only possible embedding of $\mathfrak{so}(13) \oplus \mathfrak{su}(2)$ into \mathfrak{e}_8 follows from first embedding $\mathfrak{so}(13) \oplus \mathfrak{su}(2)$ into $\mathfrak{so}(16)$ as a

In the context of 6d SCFTs, it is not possible for $\mathfrak{sp}(0)$ to have more than two neighbors. We collect all the possibilities for multiple neighbors of $\mathfrak{sp}(0)$ in Table 6.

Notice that the relationship between $\Sigma_{\mathfrak{T}}$ and $[\Omega^{ij}]$ is analogous to the relationship between Dynkin graph and Cartan matrix of a simply laced Lie algebra.

3 Structure of 5d KK theories

3.1 Twists

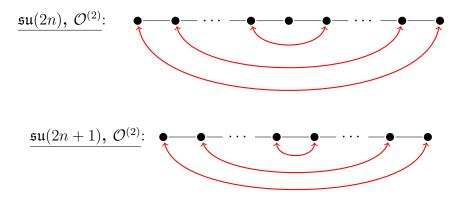
Consider a QFT \mathfrak{T} that admits a discrete global symmetry group Γ . When we compactify \mathfrak{T} on a circle, we have the option of "twisting" \mathfrak{T} around the circle. This means that we introduce a holonomy $\gamma \in \Gamma$ for the background gauge field corresponding to Γ . Note that the number of distinct twists is not given by the number of elements in Γ , but rather by the number of conjugacy classes in Γ . This is because two holonomies that are conjugate in Γ are physically equivalent and thus lead to the same twist.

In this section, we will explore all the possible twists for 6d SCFTs. Each twist leads to a different 5d KK theory.

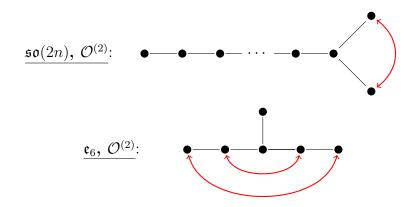
3.2 Discrete symmetries from outer automorphisms

A general discrete symmetry of a 6*d* SCFT \mathfrak{T} is generated by combining two kinds of basic discrete symmetries. We start by discussing the first kind of basic discrete symmetries. These arise from outer automorphisms of gauge algebras \mathfrak{g}_i .

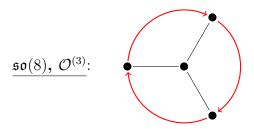
 $\mathfrak{su}(n)$ for $n \geq 3$, $\mathfrak{so}(2m)$ for $m \geq 4$ and \mathfrak{e}_6 admit an order two outer automorphism that we call $\mathcal{O}^{(2)}$. It exchanges the roots in the following fashion



special maximal subalgebra and then embedding $\mathfrak{so}(16)$ into \mathfrak{e}_8 as a regular maximal subalgebra. The embedding index of the $\mathfrak{su}(2)$ factor under this embedding is two rather than one, thus $\mathfrak{so}(13) \oplus \mathfrak{su}(2)$ cannot be realized as a neighbor of $\mathfrak{sp}(0)$. The absence of $\mathfrak{so}(13) \oplus \mathfrak{su}(2)$ neighbor was first noticed in [39].



 $\mathfrak{so}(8)$ also admits an order three outer automorphism which we call $\mathcal{O}^{(3)}$. It cyclically permutes the roots as shown below



The full group of outer automorphisms of $\mathfrak{so}(8)$ is the symmetric group S_3 which can be generated by combining $\mathcal{O}^{(2)}$ and $\mathcal{O}^{(3)}$. Note that $\mathcal{O}^{(2)}$ and $\mathcal{O}^{(3)}$ are not conjugate to each other (since they have different orders) and hence we need to consider both of them.

The above action of an outer automorphism $\mathcal{O}^{(q)}$ (for q = 2, 3) on the roots of \mathfrak{g} translates to an action on the Dynkin coefficients of the weights for representations of \mathfrak{g} . In other words, the action of $\mathcal{O}^{(q)}$ can be viewed as an action on representations of \mathfrak{g} —see Table 7.

An outer automorphism $\mathcal{O}^{(q_i)}$ of a gauge algebra $\mathfrak{g}_i \in \mathfrak{T}$ is a symmetry of \mathfrak{T} if

$$\mathcal{O}^{(q_i)} \cdot \mathcal{R}_i = \mathcal{R}_i \tag{3.1}$$

$$\mathcal{O}^{(q_i)} \cdot \mathcal{R}_{ij,i} = \mathcal{R}_{ij,i} \quad \forall j \tag{3.2}$$

where $\mathcal{O}^{(q_i)} \cdot \mathcal{R}$ denotes the action of $\mathcal{O}^{(q_i)}$ on \mathcal{R} . We should keep in mind that a hyper in a representation \mathcal{R} is the same as a hyper in representation $\overline{\mathcal{R}}$. So, \mathcal{R}_i and $\mathcal{R}_{ij,i}$ are only defined up to complex conjugation on constituent irreps. Thus, whenever $\mathcal{R} \leftrightarrow \overline{\mathcal{R}}$ in Table 7, it means that two distinct hypers in \mathcal{R} are interchanged with each other under the action of the outer automorphism.

g	$\mathcal{O}^{(q)}$	$\mathcal{O}^{(q)}\cdot\mathcal{R}_{\mathfrak{g}}$
$\mathfrak{su}(m)$	$\mathcal{O}^{(2)}$	$F\longleftrightarrow \bar{F}, \Lambda^n \longleftrightarrow \bar{\Lambda}^n, S^2 \longleftrightarrow \bar{S}^2$
$\mathfrak{so}(2m)$	$\mathcal{O}^{(2)}$	$F \longrightarrow F, S \longleftrightarrow C$
\mathfrak{e}_6	$\mathcal{O}^{(2)}$	$F\longleftrightarrow\bar{F}$
$\mathfrak{so}(8)$	$\mathcal{O}^{(3)}$	$F \longrightarrow S, S \longrightarrow C, C \longrightarrow F$

Table 7. List of non-trivial outer automorphisms $\mathcal{O}^{(q)}$ of \mathfrak{g} and their actions $\mathcal{O}^{(q)} \cdot \mathcal{R}_{\mathfrak{g}}$ on various irreducible representations $\mathcal{R}_{\mathfrak{g}}$ of \mathfrak{g} . F denotes fundamental representation, Λ^n denotes the irreducible *n*-index antisymmetric representation, S^2 denotes the irreducible 2-index symmetric representation, and S and C denote irreducible spinor and cospinor representations. Bar on top of a representation denotes the complex conjugate of that representation. F of $\mathfrak{so}(2m)$ is left invariant by the action of $\mathcal{O}^{(2)}$.

As an example consider the 6d theory given by

$$\frac{\mathfrak{su}(n)}{2} \tag{3.3}$$

The theory includes 2n hypers in F. The outer automorphism $\mathcal{O}^{(2)}$ of $\mathfrak{su}(n)$ descends to a discrete symmetry of the theory whose action on the hypermultiplets can be manifested as follows. We divide the 2n hypers into two ordered sets such that each set contains n hypers. Then we exchange these two sets with each other.

3.3 Discrete symmetries from permutation of tensor multiplets

Now we turn to a discussion of the second kind of basic discrete symmetries. These arise from permutation of tensor multiplets $i \to S(i)$ such that

$$\mathfrak{g}_{S(i)} = \mathfrak{g}_i \tag{3.4}$$

$$\Omega^{S(i)S(j)} = \Omega^{ij} \tag{3.5}$$

for all i, j. This is a symmetry of \mathfrak{T} if

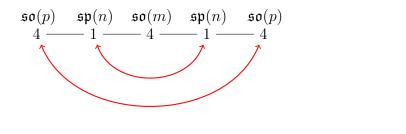
$$\mathcal{R}_{S(i)} \simeq \mathcal{R}_i \tag{3.6}$$

$$\mathcal{R}_{S(i)S(j)} \simeq \mathcal{R}_{ij} \tag{3.7}$$

for all i, j.

As an example, consider the 6d theory given by

The permutation



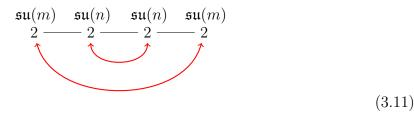
is a symmetry of the theory.

As another example, consider the 6d theory given by

$$\mathfrak{su}(m) \quad \mathfrak{su}(n) \quad \mathfrak{su}(n) \quad \mathfrak{su}(m) \\ 2 \underbrace{\qquad}{2 \qquad 2 \qquad 2 \qquad 2 \qquad 2} \qquad (3.10)$$

(3.9)

The permutation



is a symmetry of the theory.

Now, consider a permutation S that is a symmetry of \mathfrak{T} . We can use the data of S to convert $[\Omega^{ij}]$ into another matrix $[\Omega_S^{\alpha\beta}]$. Here α , β etc. parametrize orbits of nodes i under the iterative action of S. To define a particular entry $\Omega_S^{\alpha\beta}$, we pick a node i lying in the orbit α and let

$$\Omega_S^{\alpha\beta} = \sum_{j\in\beta} \Omega^{ij} \tag{3.12}$$

where the sum is over all nodes j lying in the orbit β . Notice that the resulting matrix $[\Omega_S^{\alpha\beta}]$ need not be symmetric but must be positive definite. It turns out for S associated to 6d SCFTs that whenever $\Omega_S^{\alpha\beta} \neq \Omega_S^{\beta\alpha}$, then the smaller of the two entries is -1. Thus, $[\Omega_S^{\alpha\beta}]$ is analogous to the Cartan matrix for a general (i.e. either simply laced or non-simply laced) Lie algebra.

Let us compute the matrix $[\Omega_S^{\alpha\beta}]$ for the above example (3.8). To start with, $[\Omega^{ij}]$ is

$\left(4 \right)$	-1	0	0	$0 \rangle$
-1	1	-1	0	0
0	-1	4	-1	0
0	0	-1	1	-1
$\left(\begin{array}{c} 0 \end{array} \right)$	0	0	-1	4

There are three orbits. The third node lies in the first orbit, the second and fourth nodes lie in the second orbit, and the first and fifth nodes lie in the third orbit. Applying our prescription (3.12), we find that $[\Omega_S^{\alpha\beta}]$ is

$$\begin{pmatrix} 4 & -2 & 0 \\ -1 & 1 & -1 \\ 0 & -1 & 4 \end{pmatrix}$$

Similarly, we can compute the matrix $[\Omega_S^{\alpha\beta}]$ for the above example (3.10). $[\Omega^{ij}]$ is

$$\begin{pmatrix} 2 & -1 & 0 & 0 \\ -1 & 2 & -1 & 0 \\ 0 & -1 & 2 & -1 \\ 0 & 0 & -1 & 2 \end{pmatrix}$$

and $[\Omega_S^{\alpha\beta}]$ is

$$\begin{pmatrix} 1 & -1 \\ -1 & 2 \end{pmatrix}$$

Now, we define a graph $\Sigma_{\mathfrak{T}}^S$ associated to $[\Omega_S^{\alpha\beta}]$:

- **Edges**: Let $\alpha \neq \beta$ and let $\Omega_S^{\alpha\beta} \geq \Omega_S^{\beta\alpha}$. Then we place $-\Omega_S^{\alpha\beta}$ number of edges between nodes α and β . If $\Omega_S^{\alpha\beta} = \Omega_S^{\beta\alpha}$, then the edges are undirected. If $\Omega_S^{\alpha\beta} > \Omega_S^{\beta\alpha}$, then all the edges are directed from α to β .
- Self-edges: Let $l_{\alpha} = \Omega^{ii} \Omega_S^{\alpha\alpha}$ where *i* is a node of $\Sigma_{\mathfrak{T}}$ lying in the orbit α . Then, we introduce l_{α} edges such that the source and target of each edge is the same node α .

 $\Sigma_{\mathfrak{T}}^{S}$ can be understood as a folding⁷ of $\Sigma_{\mathfrak{T}}$ by the action of S. Observe that the relationship between $\Sigma_{\mathfrak{T}}^{S}$ and $[\Omega_{S}^{\alpha\beta}]$ is analogous to the relationship between the Dynkin graph and Cartan matrix for a general (i.e. either simply laced or non-simply laced) Lie algebra.

⁷Notice that, unlike the foldings of Dynkin diagrams, the foldings of graphs $\Sigma_{\mathfrak{T}}$ can lead to selfedges.

For our example (3.8), the folded graph $\Sigma_{\mathfrak{T}}^S$ is

and for (3.10), the folded graph $\Sigma^S_{\mathfrak{T}}$ is

We note that, starting from the data of $\Sigma_{\mathfrak{T}}^S$, we can only reconstruct S up to conjugation. But this is enough to keep track of the twist associated to S. Thus, throughout this paper, we will specify twists via folded graphs $\Sigma_{\mathfrak{T}}^S$ and will not refer to an explicit S inducing the folding.

3.4 General discrete symmetries

We now discuss twists associated to general discrete symmetries that combine the basic discrete symmetries discussed in Sections 3.2 and 3.3. That is, we consider actions of the form

$$\left(\prod_{i} \mathcal{O}^{(q_i)}\right) S \tag{3.15}$$

where S is a permutation of the tensor multiplets and $\mathcal{O}^{(q_i)}$ is an outer automorphism of order q_i of gauge algebra \mathfrak{g}_i , where each $q_i \in \{1, 2, 3\}$ and $q_i = 1$ denotes the identity automorphism. (3.15) is a symmetry of the 6*d* theory \mathfrak{T} only if

$$\mathfrak{g}_{S(i)} \simeq \mathfrak{g}_i \tag{3.16}$$

$$\Omega^{S(i)S(j)} = \Omega^{ij} \tag{3.17}$$

and

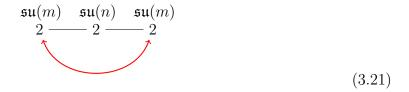
$$\mathcal{O}^{(q_{S(i)})} \cdot \mathcal{R}_i = \mathcal{R}_{S(i)} \tag{3.18}$$

$$\mathcal{O}^{(q_{S(i)})} \cdot \mathcal{R}_{S(i)S(j),S(i)} = \mathcal{R}_{ij,i} \tag{3.19}$$

As in Section 3.3, we associate the matrix $[\Omega_S^{\alpha\beta}]$ to the twist generated by the action of (3.15).

As an example, consider the 6d SCFT

Suppose we want to perform the outer-automorphism $\mathcal{O}^{(2)}$ for the middle $\mathfrak{su}(n)$ node. Recall from the discussion around (3.3) that the outer automorphism of $\mathfrak{su}(n)$ exchanges the fundamental hypers in pairs. However, the graph in (3.20) indicates that the fundamental hypers of the middle $\mathfrak{su}(n)$ algebra are part of bifundamental representations formed by taking the tensor product with the fundamental representations of the neighboring $\mathfrak{su}(m)$ algebras. Therefore, if we want $\mathcal{O}^{(2)}$ to be a symmetry of the theory, we must permute the two neighboring $\mathfrak{su}(m)$ as well. Thus, $\mathcal{O}^{(2)}$ by itself is not a symmetry of the theory, but its combination with the permutation

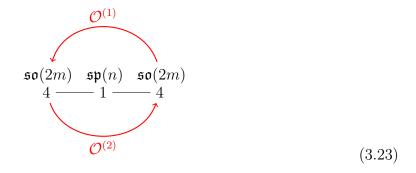


is a symmetry of the theory. Thus, we see that in general it is not possible to decompose a general symmetry of the form (3.15) into more basic symmetries discussed earlier.

As another illustrative example, consider

$$\mathfrak{so}(2m) \quad \mathfrak{sp}(n) \quad \mathfrak{so}(2m) \\ 4 - - 1 - - 4$$
(3.22)

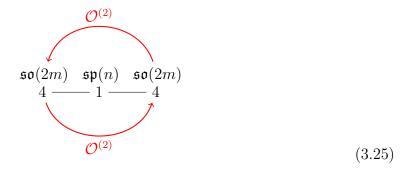
Consider sending the left $\mathfrak{so}(2m)$ to the right $\mathfrak{so}(2m)$ with an outer automorphism $\mathcal{O}^{(2)}$, and sending the right $\mathfrak{so}(2m)$ to the left $\mathfrak{so}(2m)$ without any outer automorphism. We can represent this action as



This action is a symmetry of the theory and is represented as

$$\mathcal{O}_1^{(1)} \mathcal{O}_3^{(2)} S$$
 (3.24)

in the notation of (3.15). Here we have labeled the nodes as 1, 2, 3 from left to right and the subscript of \mathcal{O} denotes the node it is acting at. We can also consider the action



which is also a symmetry of the theory and is represented as

$$\mathcal{O}_1^{(2)} \mathcal{O}_3^{(2)} S$$
 (3.26)

in the notation of (3.15).

Now, let $\mathfrak{g}_{\alpha} = \mathfrak{g}_i$ and $\Omega^{\alpha\alpha} = \Omega^{ii}$ where *i* is a node of $\Sigma_{\mathfrak{T}}$ lying in the orbit α of S. Then $\mathcal{O}^{(q_i)}$ can be viewed as an outer automorphism of \mathfrak{g}_{α} . Let us define an outer automorphism $\mathcal{O}^{(q_{\alpha})}$ of \mathfrak{g}_{α} by

$$\mathcal{O}^{(q_{\alpha})} = \prod_{i \in \alpha} \mathcal{O}^{(q_i)} \tag{3.27}$$

where each $\mathcal{O}^{(q_i)}$ on the right hand side is viewed as an outer automorphism of \mathfrak{g}_{α} and the $\mathcal{O}^{(q_i)}$ for all *i* lying in the orbit α are then multiplied with each other to produce the outer automorphism $\mathcal{O}^{(q_{\alpha})}$ of \mathfrak{g}_{α} . Notice that we have chosen some ordering of various *i* while evaluating the product $\prod_{i \in \alpha} \mathcal{O}^{(q_i)}$. Different orderings produce different but conjugate $\mathcal{O}^{(q_{\alpha})}$. Thus, we leave the ordering unspecified since we are only interested in the conjugacy class of $\mathcal{O}^{(q_{\alpha})}$.

We can now associate a graph $\Sigma_{\mathfrak{T}}^{S,\{q_{\alpha}\}}$ to the action of (3.15). We start from the $\mathfrak{g}_{\alpha}^{(q_{\alpha})}$

graph $\Sigma_{\mathfrak{T}}^{S}$ defined in Section 3.3 and modify the values of the node α to $\Omega_{S}^{\alpha\alpha}$ where *i* is a node of $\Sigma_{\mathfrak{T}}$ lying in the orbit α . The graph obtained after this simple modification is what we refer to as $\Sigma_{\mathfrak{T}}^{S,\{q_{\alpha}\}}$. Note that the data of $\Sigma_{\mathfrak{T}}^{S,\{q_{\alpha}\}}$ is enough to reconstruct the action (3.15) up to

Note that the data of $\Sigma_{\mathfrak{T}}^{S,\{q_{\alpha}\}}$ is enough to reconstruct the action (3.15) up to conjugation. Thus, we will capture the twist associated to the action (3.15) by the graph $\Sigma_{\mathfrak{T}}^{S,\{q_{\alpha}\}}$ and call the resulting 5*d* KK theory as $\mathfrak{T}_{S,\{q_{\alpha}\}}^{KK}$.

For the example discussed around (3.20), $\Sigma_{\mathfrak{T}}^{S,\{q_{\alpha}\}}$ is

$$\mathfrak{su}(n)^{(2)} \qquad \mathfrak{su}(m)^{(1)} \\
2 \xrightarrow{} 2 \xrightarrow{} 2 \qquad (3.28)$$

$\mathfrak{g}_{lpha} \ \Omega^{lpha lpha}$	Comments
$ \begin{array}{c c} \mathfrak{su}(n)^{(2)} \\ 1 \end{array} $	n = 3, 4
$ \begin{array}{c c} \mathfrak{su}(n)^{(2)}\\ 2 \end{array} $	$n \ge 3$
$ \begin{array}{c}\mathfrak{su}(3)^{(2)}\\3\end{array} $	
$\begin{array}{c c} \mathfrak{so}(2n)^{(2)} \\ 4 \end{array}$	$n \ge 5$
$ \begin{array}{c} \mathfrak{so}(8)^{(q)} \\ k \end{array} $	$1 \le k \le 4; q = 2, 3$
$\begin{array}{c c} \mathfrak{so}(\widehat{12})^{(2)}\\ 2\end{array}$	
$\mathfrak{e}_6^{(2)}$ k	k = 2, 4, 6
$ \begin{array}{c} \mathfrak{su}(n)^{(1)} \\ 2 \\ \bigcirc \end{array} $	$n \ge 1$; non-geometric

Table 8. List of all the new nodes that can appear in graphs associated to 5d KK theories. We also list all the possibilities where an edge starts and ends on the same node. The comment "non-geometric" for the last entry refers to the fact that there is no completely geometric description of this node. See also a node appearing in Table 1. If a KK theory involves either of these two kinds of nodes, then it does not admit a conventional geometric description.

Similarly, for (3.23), $\Sigma_{\mathfrak{T}}^{S,\{q_{\alpha}\}}$ is

$$\mathfrak{sp}(n)^{(1)} \quad \mathfrak{so}(2m)^{(2)} \\ 1 \xrightarrow{} {}^2 \longrightarrow 4$$
(3.29)

However, for (3.25), $\Sigma_{\mathfrak{T}}^{S,\{q_{\alpha}\}}$ is

$$\mathfrak{sp}(n)^{(1)} \qquad \mathfrak{so}(2m)^{(1)} 1 \xrightarrow{2} \longrightarrow 4$$
(3.30)

$ \begin{array}{ c c c c } \mathfrak{g}_{\alpha}^{(q_{\alpha})} & \mathfrak{g}_{\beta}^{(q_{\beta})} \\ \Omega^{\alpha\alpha} & & \Omega^{\beta\beta} \end{array} $	Comments
$ \begin{array}{ c c c c } \mathfrak{sp}(n_{\alpha})^{(1)} & \mathfrak{so}(n_{\beta})^{(2)} \\ 1 & \hline & k \end{array} $	$n_{\alpha} \le n_{\beta} - 4 - k; \ n_{\beta} \le 4n_{\alpha} + 14; \ 2 \le k \le 4$
$\begin{array}{c c} \mathfrak{sp}(n_{\alpha})^{(1)} & \mathfrak{so}(\widehat{12})^{(2)} \\ 1 & \hline & 2 \end{array}$	$n_{\alpha} \leq 6$
$\begin{array}{c c} \mathfrak{su}(n_{\alpha})^{(1)} & \mathfrak{so}(n_{\beta})^{(2)} \\ 2 & \underline{} & \underline{} & \underline{} & \underline{} & \underline{} \end{array}$	$n_{\alpha} \le n_{\beta} - 8; n_{\beta} \le 2n_{\alpha}$
$ \begin{array}{c ccccccccccccccccccccccccccccccccccc$	$n_{\alpha} \le 2n_{\beta}; n_{\beta} \le n_{\alpha}$
$ \begin{array}{c ccccccccccccccccccccccccccccccccccc$	$3 \le n \le 9, n \ne 8$
$\mathfrak{sp}(0)^{(1)}_{\theta} \mathfrak{su}(8)^{(2)}$ $1 - 2$	$\theta = 0, \pi$
$ \begin{array}{ccc} \mathfrak{sp}(0)^{(1)} & \mathfrak{su}(3)^{(2)} \\ 1 & 3 \end{array} $	
$ \begin{array}{c c} \mathfrak{sp}(0)^{(1)} & \mathfrak{so}(8)^{(q)} \\ 1 & k \end{array} $	$2 \le k \le 4; q = 2, 3$
$ \begin{array}{ccc} \mathfrak{sp}(0)^{(1)} & \mathfrak{so}(10)^{(2)} \\ 1 & k \end{array} $	k = 2, 4
$ \begin{array}{c c} \mathfrak{sp}(0)^{(1)} & \mathfrak{so}(2n)^{(2)} \\ 1 & 4 \end{array} $	n = 6, 7
$ \begin{array}{c c} \mathfrak{sp}(0)^{(1)} & \mathfrak{so}(\widehat{12})^{(2)} \\ 1 & 2 \end{array} $	
$\begin{array}{c c} \mathfrak{sp}(0)^{(1)} & \mathfrak{e}_6^{(2)} \\ 1 & \hline & k \end{array}$	k = 2, 4, 6
$ \begin{array}{c ccccccccccccccccccccccccccccccccccc$	n = 1, 2

Table 9. List of all the new undirected edges that can appear in graphs characterizing 5d KK theories.

which is the same as $\Sigma_{\mathfrak{T}}^{S,\{q_{\alpha}\}}$ for the symmetry

$$\mathfrak{so}(2m)$$
 $\mathfrak{sp}(n)$ $\mathfrak{so}(2m)$
 $4 - 1 - 4$
 $-23 -$
(3.31)

$ \begin{bmatrix} \mathfrak{g}_{\alpha}^{(q_{\alpha})} & \mathfrak{g}_{\beta}^{(q_{\beta})} \\ \Omega^{\alpha\alpha} - e \to \Omega^{\beta\beta} \end{bmatrix} $	Comments
$ \begin{array}{ c c c c c } \mathfrak{sp}(n_{\alpha})^{(1)} & \mathfrak{so}(n_{\beta})^{(q_{\beta})} \\ 1 & \underline{} & k \end{array} $	$n_{\alpha} \le n_{\beta} - 4 - k; \ n_{\beta} \le 2n_{\alpha} + 10 - 2q_{\beta}; \ k = 3, 4; \ q_{\beta} = 1, 2$
$ \mathfrak{sp}(n_{\alpha})^{(1)} \mathfrak{so}(7)^{(1)} \\ 1 \xrightarrow{2} \longrightarrow 3 $	$n_{\alpha} = 1, 2$
$ \begin{array}{c c} \mathfrak{sp}(1)^{(1)} & \mathfrak{g}_2^{(1)} \\ 1 & \longrightarrow & 3 \end{array} $	
$ \begin{array}{c} \mathfrak{sp}(n_{\alpha})^{(1)} \mathfrak{so}(n_{\beta})^{(q_{\beta})} \\ 1 \longrightarrow {}^{3} \longrightarrow 4 \end{array} $	$n_{\alpha} \le n_{\beta} - 8; \ 3n_{\beta} \le 4n_{\alpha} + 17 - q_{\beta}; \ q_{\beta} = 1, 2$
$\begin{array}{c c} \mathfrak{su}(n_{\alpha})^{(1)} & \mathfrak{su}(n_{\beta})^{(1)} \\ 2 & - e & - 2 \end{array}$	$n_{\alpha} \leq 2n_{\beta}; en_{\beta} \leq 2n_{\alpha}; e = 2, 3$
$\begin{array}{c c} \mathfrak{su}(n_{\alpha})^{(2)} & \mathfrak{su}(n_{\beta})^{(1)} \\ 2 & - & 2 \end{array}$	$n_{\alpha} \le 2n_{\beta}; n_{\beta} \le n_{\alpha}$
$\begin{array}{c c} \mathfrak{g}_2^{(1)} & \mathfrak{su}(2)^{(1)} \\ 2 & - e & - 2 \end{array}$	e = 2, 3
$ \mathfrak{so}(7)^{(1)} \mathfrak{su}(2)^{(1)} \\ 2 \xrightarrow{e} \longrightarrow 2 $	e = 2, 3
$\mathfrak{so}(7)^{(1)} \mathfrak{su}(2)^{(1)} \\ 3 \xrightarrow{2} \longrightarrow 2$	
$\mathfrak{so}(7)^{(1)} \mathfrak{sp}(1)^{(1)} \\ 3 \xrightarrow{2} \longrightarrow 1$	
$ \mathfrak{so}(8)^{(2)} \mathfrak{sp}(1)^{(1)} \\ 3 \cdots {}_2 \longrightarrow 1 $	
$\begin{array}{c c} \mathfrak{so}(n_{\alpha})^{(q_{\alpha})} & \mathfrak{sp}(n_{\beta})^{(1)} \\ k & - 2 & - 1 \end{array}$	$n_{\alpha} \le 4n_{\beta} + 16; \ 2n_{\beta} \le n_{\alpha} - 4 - k; \ k = 3, 4; \ q_{\alpha} = 1, 2$
$\begin{array}{c} \mathfrak{so}(n_{\alpha})^{(q_{\alpha})} \ \mathfrak{sp}(n_{\beta})^{(1)} \\ 4 & \longrightarrow 1 \end{array}$	$n_{\alpha} \le 4n_{\beta} + 16; \ 3n_{\beta} \le n_{\alpha} - 8; \ q_{\alpha} = 1, 2$

Table 10. List of all the possible directed edges between two gauge-theoretic nodes that can appear in graphs characterizing 5d KK theories. An arrow with e in the middle of it denotes e edges directed in the direction of arrow. Solid edges arise from foldings of solid edges and dashed edges arise from foldings of dashed edges. A partially dashed and partially solid edge with 2 in the middle of it arises from a folding together of a dashed edge and a solid edge.

$ \begin{array}{c c} \mathfrak{g}_{\alpha}^{(q_{\alpha})} & \mathfrak{g}_{\beta}^{(q_{\beta})} \\ \Omega^{\alpha\alpha} - e \to \Omega^{\beta\beta} \end{array} $	Comments
$ \begin{array}{c ccccccccccccccccccccccccccccccccccc$	q = 1, 2
$\mathfrak{sp}(0)^{(1)} \mathfrak{so}(7)^{(1)}$ $1 \xrightarrow{2} \longrightarrow 3$	
$ \mathfrak{sp}(0)^{(1)} \qquad \mathfrak{so}(8)^{(1)} \\ 1 \xrightarrow{2} \longrightarrow k $	k = 3, 4
$ \begin{array}{c c} \mathfrak{sp}(0)^{(1)} & \mathfrak{g}_2^{(1)} \\ 1 & \longrightarrow & 3 \end{array} $	
$\begin{array}{c c} \mathfrak{su}(3)^{(q)} & \mathfrak{sp}(0)^{(1)} \\ 3 & \underline{} & \underline{} & \underline{} & \underline{} & \underline{} \end{array}$	q = 1, 2
$\begin{array}{c c} \mathfrak{so}(n)^{(q)} & \mathfrak{sp}(0)^{(1)} \\ k & - e & - 1 \end{array}$	$n \le 16; 2 \le e \le k - 1; k = 3, 4; q = 1, 2$
$\begin{array}{c c} \mathfrak{g}_2^{(1)} & \mathfrak{sp}(0)^{(1)} \\ 3 & - 2 & - 1 \end{array}$	
	$2 \le e \le k-1; \ 3 \le k \le 5$
$\begin{array}{ccc} \mathfrak{e}_6^{(q)} & \mathfrak{sp}(0)^{(1)} \\ k & - e & - 1 \end{array}$	$2 \le e \le k - 1; \ 3 \le k \le 6; \ q = 1, 2$
$\mathfrak{e}_7^{(1)}$ $\mathfrak{sp}(0)^{(1)}$ $k \longrightarrow 1$	$2 \le e \le k-1; \ 3 \le k \le 8$
$\mathfrak{e}_8^{(1)}$ $\mathfrak{sp}(0)^{(1)}$ $12 \longrightarrow e \longrightarrow 1$	$2 \le e \le 11$
$ \begin{array}{ccc} \mathfrak{su}(n)^{(1)} & \mathfrak{su}(1)^{(1)} \\ 2 & \longrightarrow & 2 \end{array} $	n = 1, 2; e = 2, 3

Table 11. List of all the possible directed edges involving at least one non-gauge-theoretic node that can appear in graphs characterizing 5d KK theories.

which does not involve any outer automorphisms. Thus, according to our claim, (3.25) and 3.31) must be in the same conjugacy class. Let us demonstrate it explicitly. Con-

$ \begin{array}{ c c c c c c c c c c c c c c c c c c c$	Comments
$\begin{tabular}{ c c c c c c c c c c c c c c c c c c c$	$k \ge 3; \mathfrak{g}^{(q)} = \mathfrak{e}_6^{(2)}, \mathfrak{so}(8, 10)^{(2)}, \mathfrak{so}(8)^{(3)}$
$ \begin{vmatrix} \mathfrak{su}(3)^{(1)} & \mathfrak{sp}(0)^{(1)} & \mathfrak{g}^{(q)} \\ k & l \end{vmatrix} $	$k, l \ge 3; k+l \ge 5; \mathfrak{g}^{(q)} = \mathfrak{so}(8)^{(2)}, \mathfrak{so}(8)^{(3)}, \mathfrak{su}(n \le 4)^{(2)}$
$ \begin{array}{c ccccccccccccccccccccccccccccccccccc$	$k, l \ge 2; k+l \ge 5; \mathfrak{g} = \mathfrak{f}_4, \mathfrak{g}_2, \mathfrak{so}(n \le 9), \mathfrak{su}(4)$
$ \begin{bmatrix} \mathfrak{su}(3)^{(2)} & \mathfrak{sp}(0)^{(1)} & \mathfrak{g}^{(2)} \\ k & l \end{bmatrix} $	$k, l \geq 2; k+l \geq 5; $ $\mathfrak{g} = \mathfrak{e}_6, \mathfrak{so}(8, 10), \mathfrak{su}(n \leq 6)$
$\begin{array}{c ccccccccccccccccccccccccccccccccccc$	$k = 3, 4; \ \mathfrak{g}^{(q)} = \mathfrak{g}_2^{(1)}, \mathfrak{so}(n \le 9)^{(1)}, \mathfrak{so}(8, 10)^{(2)}$
$ \begin{array}{c ccccccccccccccccccccccccccccccccccc$	$k, l \ge 2; k+l \ge 5; \mathfrak{g}^{(q)} = \mathfrak{g}_2^{(1)}, \mathfrak{su}(4)^{(1)}, \mathfrak{so}(7)^{(1)}, \mathfrak{so}(8)^{(2)}$
$ \begin{array}{c ccccccccccccccccccccccccccccccccccc$	$k, l \ge 2; k+l \ge 5; \mathfrak{g}^{(q)} = \mathfrak{su}(3)^{(2)}, \mathfrak{so}(8)^{(3)}$

Table 12. List of all the new possibilities for multiple neighbors of $\mathfrak{sp}(0)^{(1)}$ connected to it by undirected edges.

jugating (3.26) by $\mathcal{O}_1^{(2)}$, we get

$$\mathcal{O}_1^{(2)}(\mathcal{O}_1^{(2)}\mathcal{O}_3^{(2)}S)\mathcal{O}_1^{(2)}$$
 (3.32)

$$=\mathcal{O}_{3}^{(2)}S\mathcal{O}_{1}^{(2)} \tag{3.33}$$

$$=\mathcal{O}_{3}^{(2)}\mathcal{O}_{3}^{(2)}S \tag{3.34}$$

$$=S \tag{3.35}$$

Thus, the KK theories corresponding to (3.25) and (3.31) must be the same, and we denote it by the folded graph (3.30).

In a similar fashion, by studying various 6d SCFTs and their symmetries, we can isolate all the possible ingredients that can appear in graphs of the form $\Sigma_{\mathfrak{T}}^{S,\{q_{\alpha}\}}$ associated to 5d KK theories:

- First of all, the nodes listed in Tables 1 and 2 are all allowed. We simply write each gauge algebra \mathfrak{g} appearing in Table 1 as $\mathfrak{g}^{(1)}$.
- Similarly, the edges appearing in Tables 3, 4 and 5 are all allowed with each gauge algebra being written as $g^{(1)}$.

- The new nodes that can appear in graphs associated to 5d KK theories but do not appear in graphs associated to 6d SCFTs are listed in Table 8.
- The new undirected edges appearing for graphs associated to 5d KK theories are listed in Table 9.

The configuration

$$\mathfrak{sp}(n_{\alpha})^{(1)} \quad \mathfrak{so}(n_{\beta})^{(2)} \\ 1 - - - k$$
(3.36)

for $n_{\beta} = 4n_{\alpha} + 16$ and $n_{\alpha} \geq 0$ is not allowed since the choice of theta angle for $\mathfrak{sp}(n_{\alpha})$ in the associated 6*d* theory is correlated to the choice of a spinor representation of the neighboring $\mathfrak{so}(4n_{\alpha} + 16)$. Thus, the outer automorphism $\mathcal{O}^{(2)}$ of $\mathfrak{so}(4n_{\alpha} + 16)$ is not a symmetry of the theory⁸.

• The directed edges between two nodes both carrying a non-trivial gauge algebra are listed in Table 10.

The configuration

$$\mathfrak{sp}(n_{\alpha})^{(1)} \quad \mathfrak{so}(n_{\beta})^{(2)} \\ 1 \xrightarrow{2} \longrightarrow k$$
(3.37)

with $n_{\beta} = 2n_{\alpha} + 8$ is not allowed. This configuration descends from (3.23) with $n = n_{\alpha}$ and $m = n_{\alpha} + 4$. Recall that the choice of theta angle of the gauge algebra $\mathfrak{sp}(n_{\alpha})$ is equivalent to the choice of a spinor representation of its flavor symmetry algebra $\mathfrak{so}(4n_{\alpha} + 16)$. But $\mathfrak{so}(2n_{\alpha} + 8) \oplus \mathfrak{so}(2n_{\alpha} + 8)$ subalgebra of $\mathfrak{so}(4n_{\alpha} + 16)$ is gauged. The S of $\mathfrak{so}(4n_{\alpha} + 16)$ decomposes as $(S \otimes C) \oplus (C \otimes S)$ of $\mathfrak{so}(2n_{\alpha} + 8) \oplus \mathfrak{so}(2n_{\alpha} + 8) \oplus \mathfrak{so}(2n_{\alpha} + 8) \oplus \mathfrak{so}(2n_{\alpha} + 8)$ by the action depicted in (3.23). Thus, (3.23) is not a symmetry when $n = n_{\alpha}$ and $m = n_{\alpha} + 4$.

For similar reasons, the configuration

$$\mathfrak{sp}(n_{\alpha})^{(1)} \quad \mathfrak{so}(n_{\beta})^{(2)} \\ 1 \xrightarrow{3} \longrightarrow k$$
(3.38)

with $3n_{\beta} = 4n_{\alpha} + 16$ is not allowed.

The KK theory

$$\mathfrak{so}(8)^{(2)} \qquad \mathfrak{sp}(1)^{(1)} \\
3 \xrightarrow{} 1 \qquad (3.39)$$

⁸The authors thank Gabi Zafrir for a discussion on this point

arises from the 6d SCFT

$$\mathfrak{sp}(1) \qquad \mathfrak{so}(8) \qquad \mathfrak{sp}(1) \\ 1 - \cdots - 3 - 1 \qquad (3.40)$$

by performing the outer automorphism $\mathcal{O}^{(2)}$ of $\mathfrak{so}(8)$ which permutes F and S , and hence induces the exchange of the two $\mathfrak{sp}(1)$.

• Other kinds of directed edges are listed in Table 11.

Due to similar reasons as explained above, the configuration

$$\mathfrak{sp}(0)^{(1)} \qquad \mathfrak{so}(8)^{(2)} \\ 1 \xrightarrow{} {}^2 \longrightarrow k$$
(3.41)

is not allowed.

• There are various kinds of possibilities for multiple neighbors of $\mathfrak{sp}(0)^{(1)}$. All of the possibilities listed in Table 6 are allowed with the substitution of $\mathfrak{g}^{(1)}$ in place of every trivial or non-trivial algebra \mathfrak{g} appearing in that table. New possibilities involving undirected edges are listed in Table 12. These are obtained by performing outer automorphisms on the possibilities listed in Table 6. However, some of the outer automorphisms do not yield a symmetry of the the theory.

For example, consider the decomposition of the adjoint **248** of \mathfrak{e}_8 under $\mathfrak{su}(3) \oplus \mathfrak{e}_6$

$$248 \to (8,1) \oplus (1,78) \oplus (3,27) \oplus (3',27')$$
(3.42)

It can be seen from the above decomposition that neither the outer automorphism of $\mathfrak{su}(3)$ nor the outer automorphism of \mathfrak{e}_6 is a symmetry of the decomposition, implying that neither the configuration

nor the configuration

$$\begin{array}{cccc} \mathfrak{su}(3)^{(1)} & \mathfrak{sp}(0)^{(1)} & \mathfrak{e}_6^{(2)} \\ k & & 1 & l \end{array} \tag{3.44}$$

is an allowed KK theory. However, the configuration

is an allowed KK theory since the combined outer automorphism of $\mathfrak{su}(3)$ and \mathfrak{e}_6 is indeed a symmetry of the decomposition (3.42). Correspondingly, neither (3.43) nor (3.44) appears in the Table 12, while (3.45) does appear in Table 12.

Similarly, the reader can check that the following configurations do not give rise to allowed KK theories:

$$\mathfrak{so}(8)^{(2)} \qquad \mathfrak{sp}(0)^{(1)} \qquad \mathfrak{so}(8)^{(q)} \\ k - l - l \qquad (3.46)$$

for q = 1, 3. However, q = 2 is allowed.

$$\mathfrak{su}(4)^{(p)} \quad \mathfrak{sp}(0)^{(1)} \quad \mathfrak{so}(10)^{(q)} \\ k \underbrace{\qquad} 1 \underbrace{\qquad} l \tag{3.47}$$

for (p,q) equal to (1,2) and (2,1). However, (1,1) and (2,2) are allowed.

$$\mathfrak{su}(3)^{(p)} \quad \mathfrak{sp}(0)^{(1)} \quad \mathfrak{so}(10)^{(q)} \\ k \underbrace{\qquad \qquad } 1 \underbrace{\qquad \qquad } l \tag{3.48}$$

for (p,q) equal to (1,2) and (2,1).

$$\mathfrak{su}(3)^{(p)} \quad \mathfrak{sp}(0)^{(1)} \quad \mathfrak{su}(5,6)^{(q)}$$

$$k - l - l \qquad (3.49)$$

for (p,q) equal to (1,2) and (2,1).

$$\mathfrak{su}(2)^{(1)} \quad \mathfrak{sp}(0)^{(1)} \quad \mathfrak{so}(12)^{(2)} \\ k \underbrace{\qquad \qquad } 1 \underbrace{\qquad \qquad } l \tag{3.50}$$

$$\mathfrak{su}(4)^{(p)} \quad \mathfrak{sp}(0)^{(1)} \quad \mathfrak{so}(8)^{(3)} \\ k \underbrace{\qquad} 1 \underbrace{\qquad} l \tag{3.51}$$

for p = 1, 2.

$$\begin{array}{cccc} \mathfrak{so}(7)^{(1)} & \mathfrak{sp}(0)^{(1)} & \mathfrak{so}(8)^{(3)} \\ k & & 1 & l \end{array}$$

$$(3.52)$$

• It is not possible for $\mathfrak{sp}(0)^{(1)}$ to have multiple neighbors when one of the neighbors is connected to it by a directed edge going outwards from $\mathfrak{sp}(0)^{(1)}$. This is simply a consequence of the fact that $\mathfrak{sp}(0)$ cannot have three neighbors in the context of 6d SCFTs. However, it is possible for $\mathfrak{sp}(0)^{(1)}$ to have multiple neighbors with some neighbors having directed edges pointing inwards towards $\mathfrak{sp}(0)^{(1)}$. These possibilities can be simply obtained by replacing one or more undirected edges appearing in Tables 6 and 12 by suitable directed edges (pointing inwards) taken from Table 11. One has to ensure that the matrix associated to the resulting configuration is positive definite, which disallows some substitutions. We do not pursue a full classification of such cases since they won't be useful in this paper. Later on, in Section 5.4.4, we will provide a general prescription to obtain the gluing rules associated to such directed edges from the gluing rules associated to their "parent" undirected edges.

4 Prepotential for 5d KK theories

The goal of this section is to propose a formula for the prepotential of a 5*d* KK theory $\mathfrak{T}_{S,\{q_{\alpha}\}}^{KK}$ starting from the tensor branch description of the corresponding 6*d* SCFT \mathfrak{T} .

g	$\mathcal{O}^{(q)}$	h	$\mathcal{R}_\mathfrak{g} o \mathcal{R}_\mathfrak{h}$
$\mathfrak{su}(2m)$	$\mathcal{O}^{(2)}$	$\mathfrak{sp}(m)$	$F \rightarrow F, \bar{F} \rightarrow F, \Lambda^2 \rightarrow \Lambda^2 \oplus 1$
$\mathfrak{su}(2m+1)$	$\mathcal{O}^{(2)}$	$\mathfrak{sp}(m)$	$F \to F \oplus 1, \bar{F} \to F \oplus 1$
$\mathfrak{so}(2m)$	$\mathcal{O}^{(2)}$	$\mathfrak{so}(2m-1)$	$F \to F \oplus 1, S \to S, C \to S$
\mathfrak{e}_6	$\mathcal{O}^{(2)}$	\mathfrak{f}_4	$F\toF\oplus1,\bar{F}\toF\oplus1$
$\mathfrak{so}(8)$	$\mathcal{O}^{(3)}$	\mathfrak{g}_2	$F \to F \oplus 1, S \to F \oplus 1, C \to F \oplus 1$

4.1 Prepotential

Table 13. The table displays the invariant algebra \mathfrak{h} when \mathfrak{g} is quotiented by $\mathcal{O}^{(q)}$. An irrep $\mathcal{R}_{\mathfrak{g}}$ of \mathfrak{g} decomposes to an irrep $\mathcal{R}_{\mathfrak{h}}$ of \mathfrak{h} and this decomposition is displayed (for representations relevant in this paper) in the column labeled $\mathcal{R}_{\mathfrak{g}} \to \mathcal{R}_{\mathfrak{h}}$. 1 denotes the singlet representation.

Compactify a 6d SCFT \mathfrak{T} on a circle with a twist $S, \{q_{\alpha}\}$ around the circle. Let us analyze the low energy theory. Every node α in $\Sigma_{\mathfrak{T}}^{S,\{q_{\alpha}\}}$ gives rise to a low energy 5d gauge algebra $\mathfrak{h}_{\alpha} = \mathfrak{g}_{\alpha}/\mathcal{O}^{(q_{\alpha})}$ which is the subalgebra of \mathfrak{g}_{α} left invariant by the action of outer automorphism $\mathcal{O}^{(q_{\alpha})}$. In this paper, our choice of outer automorphisms is such that the invariant subalgebras are those listed in Table 13. For each node α , we obtain an additional $\mathfrak{u}(1)_{\alpha}$ gauge algebra in the low energy 5d theory coming from the reduction of a tensor multiplet B_i on the circle where *i* lies in the orbit α .

Now we determine the spectrum of hypermultiplets charged under $\bigoplus_{\alpha} \mathfrak{h}_{\alpha}$ under the low energy 5*d* theory. First of all, for every node *i* in 6*d* theory, we define $\mathcal{T}_i =$ $\oplus_j \mathcal{R}_{ij,i}^{\oplus \dim(\mathcal{R}_{ij,j})}$. Recall that $\mathcal{T}_i \subseteq \mathcal{R}_i$ and hence the 6*d* theory contains hypermultiplets charged under representation \mathcal{S}_i of \mathfrak{g}_i where \mathcal{S}_i is defined such that $\mathcal{S}_i \oplus \mathcal{T}_i = \mathcal{R}_i$. \mathcal{S}_i is the representation formed by those hypers that are only charged \mathfrak{g}_i and not under any other gauge algebra \mathfrak{g}_i with $j \neq i$.

As detailed in Table 13, irreducible representations $\mathcal{R}_{\mathfrak{g}_{\alpha}}$ of \mathfrak{g}_{α} can be viewed as irreducible representations of $\mathcal{R}_{\mathfrak{h}_{\alpha}}$. We can thus view hypers transforming in representation \mathcal{S}_i of \mathfrak{g}_i as transforming in a representation of \mathfrak{h}_{α} . Let us denote this representation of \mathfrak{h}_{α} by $\tilde{\mathcal{S}}_{\alpha}$. The outer automorphism $\mathcal{O}^{(q_{\alpha})}$ then permutes constituent irreps inside $\tilde{\mathcal{S}}_{\alpha}$ and thus acts on $\tilde{\mathcal{S}}_{\alpha}$ as an automorphism. The low energy 5d theory then contains hypers transforming in the representation

$$\mathcal{S}_{\alpha} := \tilde{\mathcal{S}}_{\alpha} / \mathcal{O}^{(q_{\alpha})} \tag{4.1}$$

These hypers are only charged under \mathfrak{h}_{α} and not under any other gauge algebra \mathfrak{h}_{β} with $\beta \neq \alpha$.

Now consider other hypermultiplets that are charged under multiple gauge algebras in the 6*d* theory. These descend to hypermultiplets charged under multiple gauge algebras in the low energy 5*d* theory plus some hypers only charged under the individual algebras. Consider the mixed representation $\mathcal{R}_{ij} = \mathcal{R}_{ij,i} \otimes \mathcal{R}_{ij,j}$ of $\mathfrak{g}_i \oplus \mathfrak{g}_j$ in the 6*d* theory. Let *i* and *j* lie in orbits α and β respectively. Let $\mathcal{R}_{ij,i}$ decompose as $\mathcal{R}_{\alpha\beta,\alpha} \oplus n_{\alpha\beta,\alpha}\mathbf{1}$ when viewed as a representation of \mathfrak{h}_{α} , where $\mathcal{R}_{\alpha\beta,\alpha}$ is the full subrepresentation that is charged non-trivially under \mathfrak{h}_{α} . Similarly, let $\mathcal{R}_{ij,j}$ decompose as $\mathcal{R}_{\alpha\beta,\beta} \oplus n_{\alpha\beta,\beta}\mathbf{1}$ when viewed as a representation of \mathfrak{h}_{β} , where $\mathcal{R}_{\alpha\beta,\beta}$ is the full subrepresentation that is charged non-trivially under \mathfrak{h}_{β} . Then, under the twist, \mathcal{R}_{ij} descends to a mixed representation $\mathcal{R}_{\alpha\beta}$ of $\mathfrak{h}_{\alpha} \oplus \mathfrak{h}_{\beta}$ plus representations $\mathcal{S}_{\alpha\beta,\alpha}$ and $\mathcal{S}_{\alpha\beta,\beta}$ of \mathfrak{h}_{α} and \mathfrak{h}_{β} respectively. Here $\mathcal{R}_{\alpha\beta} = \mathcal{R}_{\alpha\beta,\alpha} \otimes \mathcal{R}_{\alpha\beta,\beta}$, $\mathfrak{S}_{\alpha\beta,\alpha} = n_{\alpha\beta,\beta}\mathcal{R}_{\alpha\beta,\alpha}$, and $\mathfrak{S}_{\alpha\beta,\beta} = n_{\alpha\beta,\alpha}\mathcal{R}_{\alpha\beta,\beta}$.

In addition to the above, we also obtain hypers in the symmetric product $\operatorname{Sym}^2(\mathcal{R}_{ij,i})$ for all $j \neq i$ such that both j and i are in the same orbit α . Thus, the full representation \mathcal{R}_{α} formed by hypers under \mathfrak{h}_{α} is

$$\mathcal{R}_{\alpha} = \bigoplus_{j \in \alpha} \operatorname{Sym}^{2}(\mathcal{R}_{ij,i})|_{\mathfrak{h}_{\alpha}} \oplus \mathcal{S}_{\alpha} \oplus_{\beta} \left(\mathcal{R}_{\alpha\beta,\alpha}^{\oplus \dim(\mathcal{R}_{\alpha\beta,\beta})} \oplus \mathcal{S}_{\alpha\beta,\alpha} \right)$$
(4.2)

where $\operatorname{Sym}^2(\mathcal{R}_{ij,i})|_{\mathfrak{h}_{\alpha}}$ means that we view $\operatorname{Sym}^2(\mathcal{R}_{ij,i})$ as a representation of \mathfrak{h}_{α} . Note that in the above expression, *i* is a fixed node in the orbit α , *j* cannot equal *i*, and β cannot equal α . There are no hypers charged under $\mathfrak{u}(1)_{\alpha}$. Just as the representations \mathcal{R}_i and \mathcal{R}_{ij} for all *i* and *j* determine the full matter content for 6*d* SCFTs, the representations \mathcal{R}_{α} and $\mathcal{R}_{\alpha\beta}$ for all α and β determine the full matter content for 5*d* KK theories.

As an example, let us determine the low energy 5d theory for (3.23). The 5d gauge algebra is $\mathfrak{h} = \mathfrak{sp}(n) \oplus \mathfrak{so}(2m-1)$. A half-bifundamental of $\mathfrak{sp}(n) \oplus \mathfrak{so}(2m)$ decomposes

as a half-bifundamental of $\mathfrak{sp}(n) \oplus \mathfrak{so}(2m-1)$ plus a half-fundamental of $\mathfrak{sp}(n)$. Thus, the two half-bifundamentals between the $\mathfrak{sp}(n)$ and the two $\mathfrak{so}(2m)$ in (3.23) descend to a half-bifundamental of \mathfrak{h} plus a half-fundamental of $\mathfrak{sp}(n)$ in the 5d theory. There are 2m - 8 - n extra fundamentals of the left $\mathfrak{so}(2m)$ in (3.23) not charged under any other gauge algebra. Similarly, there are 2m - 8 - n extra fundamentals of the right $\mathfrak{so}(2m)$ in (3.23) not charged under any other gauge algebra. These two sets of fundamentals descend to 2m - 8 - n fundamentals of $\mathfrak{so}(2m - 1)$ in the 5d theory. We also obtain 2m - 8 - n singlets that decouple and so we ignore them. Finally, there are 2n + 8 - 2m extra fundamentals of $\mathfrak{sp}(n)$ in (3.23) not charged under any other gauge algebra. These hypers descend to 2n + 8 - 2m extra fundamentals of $\mathfrak{sp}(n)$ in the low energy 5d theory that are not charged under $\mathfrak{so}(2m - 1)$. To recap, the low energy 5d theory is an $\mathfrak{sp}(n) \oplus \mathfrak{so}(2m - 1)$ gauge theory with a half-bifundamental plus 4n + 17 - 4m half-fundamentals of $\mathfrak{sp}(n)$ plus 2m - 8 - n fundamentals of $\mathfrak{so}(2m - 1)$.

As another example, let us determine the low energy 5d theory for (3.14). The two $\mathfrak{su}(m)$ get identified to a single $\mathfrak{su}(m)$ algebra. Similarly, the two $\mathfrak{su}(n)$ get identified to a single $\mathfrak{su}(n)$ algebra. Thus the 5d gauge algebra is $\mathfrak{h} = \mathfrak{su}(n) \oplus \mathfrak{su}(m)$. The bifundamentals of $\mathfrak{su}(n) \oplus \mathfrak{su}(n)$ descend to a single bifundamental of \mathfrak{h} . The bifundamental of $\mathfrak{su}(n) \oplus \mathfrak{su}(n)$ descends to S^2 of $\mathfrak{su}(n)$. Furthermore, we obtain n - m extra fundamentals of $\mathfrak{su}(n)$ and 2m - n extra fundamentals of $\mathfrak{su}(m)$. Thus, the low energy 5d theory is an $\mathfrak{su}(n) \oplus \mathfrak{su}(m)$ gauge theory with a bifundamental plus $(2m - n)\mathsf{F}$ of $\mathfrak{su}(m)$ plus $(n - m)\mathsf{F} \oplus \mathsf{S}^2$ of $\mathfrak{su}(n)$.

The low energy 5d gauge theory also contains tree-level Chern-Simons terms that arise from the reduction of (2.1) on the circle. These can be written as

$$\Omega_S^{\alpha\beta} A_{0,\alpha} \wedge \operatorname{tr}(F_\beta^2) \tag{4.3}$$

where $A_{0,\alpha}$ is the gauge field corresponding to the $\mathfrak{u}(1)_{\alpha}$ obtained by reducing B_{α} on the circle and F_{β} is the gauge field strength for \mathfrak{h}_{β} . In writing (4.3), we have used the fact that the index of \mathfrak{h}_{β} in \mathfrak{g}_{β} is one which is true for our choice of \mathfrak{h} listed in Table 7. (4.3) contributes the following tree-level term to the prepotential

$$6\mathcal{F}_{S,\{q_{\alpha}\}}^{\text{tree}} = 6\sum_{\alpha,\beta} \frac{1}{2} \Omega_{S}^{\alpha\beta} \phi_{0,\alpha} \left(K_{\beta}^{ab} \phi_{a,\beta} \phi_{b,\beta} \right)$$
(4.4)

where $\phi_{0,\alpha}$ is the scalar living in the vector multiplet corresponding to $\mathfrak{u}(1)_{\alpha}$ and $\phi_{a,\beta}$ are scalars living in the vector multiplets corresponding to $\mathfrak{u}(1)_{a,\beta}$ which parametrize the Cartan of \mathfrak{h}_{β} . Here K_{β}^{ab} is the Killing form on \mathfrak{h}_{β} normalized such that its diagonal entries are minimum positive integers while keeping all the other entries integer valued.

Let $\mathfrak{h} = \bigoplus_{\alpha} \mathfrak{h}_{\alpha}$ be the total gauge algebra visible at low energies. The low energy hypermultiplets form some representation \mathcal{R} of \mathfrak{h} which decomposes into irreducible

representations of \mathfrak{h} as $\mathcal{R} = \bigoplus_f \mathcal{R}_f$. Note that it is possible to have $f \neq f'$ such that $\mathcal{R}_f = \mathcal{R}_{f'}$. In other words, the index f distinguishes multiple copies of representation \mathcal{R}_f . Now we can add the one-loop contribution to the prepotential (4.4) to obtain

$$6\mathcal{F}_{S,\{q_{\alpha}\}} = \sum_{\alpha,\beta} 3\Omega_{S}^{\alpha\beta} \phi_{0,\alpha} \left(K_{\beta}^{ab} \phi_{a,\beta} \phi_{b,\beta} \right) + \frac{1}{2} \left(\sum_{r} |r \cdot \phi|^{3} - \sum_{f} \sum_{w(\mathcal{R}_{f})} |w(\mathcal{R}_{f}) \cdot \phi + m_{f}|^{3} \right)$$

$$(4.5)$$

where r are the roots of $\mathfrak{h} = \bigoplus_{\alpha} \mathfrak{h}_{\alpha}$, $w(\mathcal{R}_f)$ parametrize weights of \mathcal{R}_f and $m_f \in \mathbb{R}$ is a mass term for each full⁹ hypermultiplet f. The notation $w \cdot \phi$ denotes the scalar product of the Dynkin coefficients of the weight w with Coulomb branch parameters. Note that similar approaches for computing prepotentials of 5d theories have appeared in the literature—see for example [40–42].

In (4.5) we must impose that mass terms for hypers belonging to $S_{\alpha\beta,\alpha}$ and $S_{\alpha\beta,\beta}$ equal the mass term for hypers belonging to $\mathcal{R}_{\alpha\beta}$. This is because $\mathcal{R}_{\alpha\beta}$, $\mathcal{S}_{\alpha\beta,\alpha}$ and $\mathcal{S}_{\alpha\beta,\beta}$ all descend from the same 6*d* representation \mathcal{R}_{ij} which has only a single $\mathfrak{u}(1)$ symmetry rotating it. The Wilson lines for this $\mathfrak{u}(1)$ around the compactification circle gives rise to the mass terms for $\mathcal{R}_{\alpha\beta}$, $\mathcal{S}_{\alpha\beta,\alpha}$ and $\mathcal{S}_{\alpha\beta,\beta}$, and hence all these mass terms must be equal.

We propose that (4.5) is the full exact prepotential for $\mathfrak{T}_{S,\{q_{\alpha}\}}^{KK}$ where we have ignored the terms involving the mass parameter $\frac{1}{R}$ where R is the radius of compactification. We are justified in doing so since these terms do not play any role in this paper. Moreover, only the part of $6\mathcal{F}_{S,\{q_{\alpha}\}}$ that is cubic in Coulomb branch parameters $\phi_{a,\alpha}$ is relevant to the discussion in this paper; so, for convenience, we denote the part of the prepotential cubic in Coulomb branch parameters by $6\mathcal{F}_{S,\{q_{\alpha}\}}^{\phi}$.

Notice that fixing the relative values of $\phi_{a,\alpha}$ and m_f fixes the signs of the terms inside absolute values in (4.5). As the relative values of $\phi_{a,\alpha}$ and m_f are changed, the sign of some of the terms in (4.5) changes. This leads to jumps in the coefficients of various terms in the resulting $6\mathcal{F}_{S,\{q_\alpha\}}^{\phi}$. This means that different relative values of $\phi_{a,\alpha}$ and m_f lead to different phases inside the Coulomb branch of the 5d KK theory.

Let us illustrate through a simple example of the KK theory specified by the graph

$$\begin{array}{c}\mathfrak{su}(3)^{(1)}\\2\end{array}\tag{4.6}$$

This theory has six hypers in fundamental of $\mathfrak{su}(3)$. The Dynkin coefficients of the positive roots of $\mathfrak{su}(3)$ are (2, -1), (1, 1) and (-1, 2). The Dynkin coefficients for the

⁹Half-hypermultiplets do not admit mass parameters unless completed into a full hypermultiplet.

weights of fundamental are (1,0), (-1,1) and (0,-1). The Killing form is

$$\begin{pmatrix} 2 & -1 \\ -1 & 2 \end{pmatrix}$$

and $\Omega_S^{\alpha\beta}$ is a 1 × 1 matrix which equals 2. Without loss of generality, we can take $r \cdot \phi$ for positive roots to be positive. This implies that $r \cdot \phi$ for negative roots is negative.

Let us first fix all the mass terms to be zero. Then the first weight (1,0) contributes with a positive sign since the positivity of $r \cdot \phi$ for positive roots implies that ϕ_1 is positive. Similarly, the third weight (0, -1) contributes with a negative sign to the prepotential. However, the sign of second weight (-1, 1) cannot be determined uniquely, and hence the theory has two phases when all mass parameters vanish. These two phases are distinguished by the sign s of the contribution due to the weight (-1, 1). The prepotential can be written as

$$6\mathcal{F}^{\phi} = 6\mathcal{F} = 12\phi_0 \left(\phi_1^2 + \phi_2^2 - \phi_1\phi_2\right) + \left((2\phi_1 - \phi_2)^3 + (\phi_1 + \phi_2)^3 + (2\phi_2 - \phi_1)^3\right) - 3\left(s\left(\phi_2 - \phi_1\right)^3 + \phi_1^3 + \phi_2^3\right)$$
(4.7)

Here $12\phi_0 (\phi_1^2 + \phi_2^2 - \phi_1\phi_2)$ is the contribution coming from the Green-Schwarz term in 6d, $(2\phi_1 - \phi_2)^3 + (\phi_1 + \phi_2)^3 + (2\phi_2 - \phi_1)^3$ is the contribution coming from the positive and negative roots, and $-3(s(\phi_2 - \phi_1)^3 + \phi_1^3 + \phi_2^3)$ is the contribution coming from the weights of six hypers in fundamental.

When we turn on mass parameters, the sign of the weights corresponding to different hypers can be changed. For example, consider turning on a mass parameter for one of the fundamentals m_1 while keeping the mass parameters for the other five fundamentals zero. Now we obtain contributions from terms of the form $|m_1 + \phi_1|$, $|m_1 - \phi_1 + \phi_2|$ and $|m_1 - \phi_2|$. Depending on the value of m_1 , we go through various new phases of the theory which are parametrized by choices of signs of these three terms. For example, suppose that m_1 is positive and very large, so that all the three terms are positive. Moreover, assume that $\phi_2 - \phi_1$ is positive, so that s = +1. Then the resulting phase is governed by the following prepotential

$$6\mathcal{F} = 12\phi_0 \left(\phi_1^2 + \phi_2^2 - \phi_1\phi_2\right) + \left((2\phi_1 - \phi_2)^3 + (\phi_1 + \phi_2)^3 + (2\phi_2 - \phi_1)^3\right) \\ - \frac{5}{2}\left((\phi_2 - \phi_1)^3 + \phi_1^3 + \phi_2^3\right) - \frac{1}{2}\left((\phi_2 - \phi_1 + m_1)^3 + (\phi_1 + m_1)^3 + (-\phi_2 + m_1)^3\right)$$

$$(4.8)$$

which implies that the truncated prepotential is

$$6\mathcal{F}^{\phi} = 12\phi_0 \left(\phi_1^2 + \phi_2^2 - \phi_1 \phi_2\right) + \left(\left(2\phi_1 - \phi_2\right)^3 + \left(\phi_1 + \phi_2\right)^3 + \left(2\phi_2 - \phi_1\right)^3\right) \\ - 3\left(\left(\phi_2 - \phi_1\right)^3 + \phi_1^3\right) - 2\phi_2^3 \tag{4.9}$$

We caution the reader that there can be phases of the KK theory which cannot be traversed by changing the signs of various contributions to the prepotential. In other words, they are not visible to the canonical low energy gauge theory that we associated to the KK theory in the beginning of this subsection. We will refer to such phases as non-gauge theoretic. This terminology does not mean that the low energy theory governing such phases cannot be understood as Coulomb branch of a gauge theory. Rather it simply means that low energy theory governing such phases cannot be understood as part of Coulomb branch of the canonical gauge theory associated to the corresponding KK theory.

4.2 Shifting the prepotential

Consider a 6*d* theory \mathfrak{T} with gauge algebras \mathfrak{g}_i on its tensor branch. Consider further compactifying \mathfrak{T} on a circle of finite size without a twist. On a generic point of the resulting 5*d* Coulomb branch, the massive BPS spectrum includes W-bosons for the corresponding untwisted affine gauge algebras $\mathfrak{g}_i^{(1)}$. In other words, the abelian gauge algebra visible at low energies on the Coulomb branch is $\oplus_a \mathfrak{u}(1)_{a,i}$ parametrizing the Cartan of \mathfrak{g}_i plus a $\mathfrak{u}(1)_{0,i}$ responsible for affinization. The $\mathfrak{u}(1)_i$ arising from the reduction of tensor multiplet B_i is central to $\oplus_a \mathfrak{u}(1)_{a,i} \oplus \mathfrak{u}(1)_{0,i}$. The untwisted Lie algebras are listed in Table 14 along with their Coxeter and dual Coxeter labels.

We now generalize the above statements to the twisted case. Consider compactifying \mathfrak{T} on a circle of finite size with a twist S, $\{q_{\alpha}\}$. On a generic point of the resulting 5dCoulomb branch, the massive BPS spectrum includes W-bosons for the corresponding twisted/untwisted affine gauge algebras $\mathfrak{g}_{\alpha}^{(q_{\alpha})}$. In other words, the abelian gauge algebra visible at low energies on the Coulomb branch is $\oplus_a \mathfrak{u}(1)_{a,\alpha}$ parametrizing the Cartan of \mathfrak{h}_{α} plus a $\mathfrak{u}(1)_{0,\alpha}$ responsible for affinization. The $\mathfrak{u}(1)_{\alpha}$ arising from the reduction of tensor multiplet B_i (with *i* in orbit of α) is central to $\oplus_a \mathfrak{u}(1)_{a,\alpha} \oplus \mathfrak{u}(1)_{0,\alpha}$. The twisted Lie algebras are listed in Table 15 along with their Coxeter and dual Coxeter labels.

The charge under $\mathfrak{u}(1)_{b,\alpha}$ (corresponding to a simple co-root e_b^{\vee}) of a W-boson W_a (corresponding to simple root e_a of $\mathfrak{g}_{\alpha}^{(q_{\alpha})}$) is given by the element A_{ab} of the Cartan matrix. Now consider the $\mathfrak{u}(1)$ embedding into $\bigoplus_{b=0}^{r_{\alpha}}\mathfrak{u}(1)_{b,\alpha}$ by the map $e^{i\theta} \to \bigoplus_{b=0}^{r_{\alpha}} \left(e^{id_b^{\vee}\theta}\right)_b$ where $\left(e^{id_b^{\vee}\theta}\right)_b$ is the element $e^{id_b^{\vee}\theta}$ of $\mathfrak{u}(1)_{b,\alpha}$ and d_b^{\vee} are dual Coxeter labels of $\mathfrak{g}_{\alpha}^{(q_{\alpha})}$ listed in Tables 14 and 15. Since all the W-bosons W_a are uncharged under this $\mathfrak{u}(1)$, it follows that this $\mathfrak{u}(1)$ can be identified with the central $\mathfrak{u}(1)_{\alpha}$. The charge of a particle n_{α} under $\mathfrak{u}(1)_{\alpha}$ can be written as $\sum_{b=0}^{r_{\alpha}} d_b^{\vee} n_{b,\alpha}$ where $n_{b,\alpha}$ is the charge of the particle under $\mathfrak{u}(1)_{b,\alpha}$.

The truncated prepotential $6\mathcal{F}^{\phi}_{S,\{q_{\alpha}\}}$ is written in terms of Coulomb branch parameters $\phi_{b,\alpha}$ (with $1 \leq b \leq r_{\alpha}$) corresponding to $\mathfrak{u}(1)_{b,\alpha}$ and $\phi_{0,\alpha}$ corresponding to $\mathfrak{u}(1)_{\alpha}$.

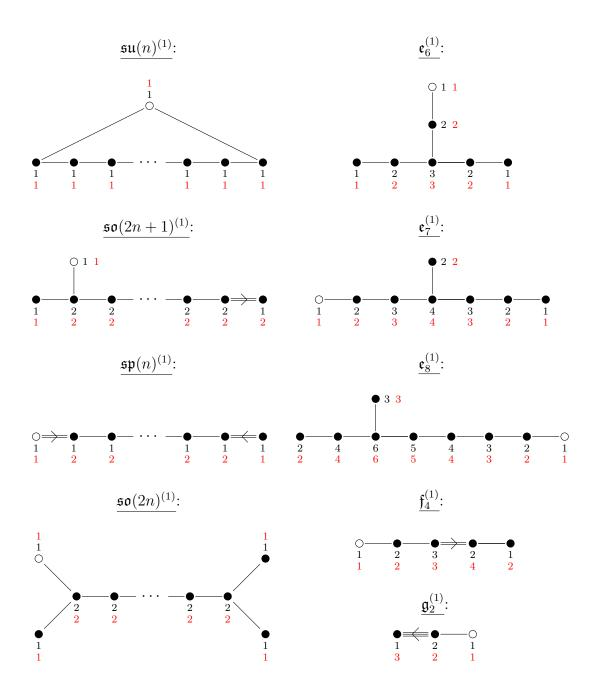


Table 14. Untwisted affine Lie algebras. The affine node is shown as a hollow circle. The numbers in black d_a^{\vee} denote the column null vector for the Cartan matrix, popularly known as dual Coxeter labels. The numbers in red d_a denote the row null vector for the Cartan matrix, popularly known as Coxeter labels.

To facilitate comparison with geometry, we wish to write the prepotential in terms of

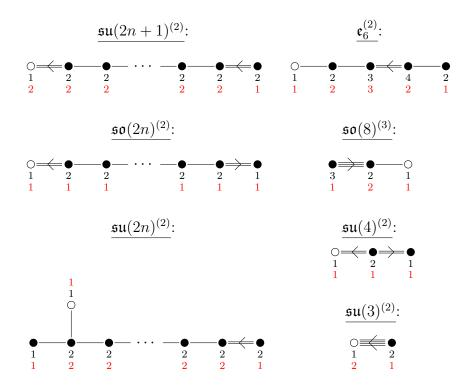


Table 15. Twisted affine Lie algebras. The affine node is shown as a hollow circle. The numbers in black d_a^{\vee} denote the column null vector for the Cartan matrix, popularly known as dual Coxeter labels. The numbers in red d_a denote the row null vector for the Cartan matrix, popularly known as Coxeter labels. The total number of nodes for $\mathfrak{su}(2n+1)^{(2)}$ is n+1, for $\mathfrak{so}(2n)^{(2)}$ is n, and for $\mathfrak{su}(2n)^{(2)}$ is n+1.

Coulomb branch parameters corresponding to $\mathfrak{u}(1)_{b,\alpha}$ for $0 \leq b \leq r_{\alpha}$. This is achieved by performing the following replacement in $6\mathcal{F}_{S,\{q_{\alpha}\}}^{\phi}$

$$\phi_{b,\alpha} \to \phi_{b,\alpha} - d_b^{\vee} \phi_{0,\alpha} \tag{4.10}$$

for all $1 \leq b \leq r_{\alpha}$ and for all α .¹⁰ We will call the prepotential obtained after this shift as $\tilde{\mathcal{F}}_{S,\{q_{\alpha}\}}$. The Coulomb branch parameter $\phi_{0,\alpha}$ in $\tilde{\mathcal{F}}_{S,\{q_{\alpha}\}}$ corresponds to $\mathfrak{u}(1)_{0,\alpha}$ rather than $\mathfrak{u}(1)_{\alpha}$.

For illustrative purposes, we note that the shift for our example (4.6) is

$$\phi_1 o \phi_1 - \phi_0$$

 $\phi_2 o \phi_2 - \phi_0$

¹⁰Note that the shift (4.10) has been studied before the in the literature in relation to resolutions of elliptically fibered Calabi-Yau threefolds; in these examples, the effect of the shift is to expand the Kähler form J in basis of primitive divisors—see for example [43].

which means that the shifted prepotential corresponding (4.7) is

$$6\tilde{\mathcal{F}} = 8\phi_0^3 + 8\phi_1^3 + 2\phi_2^3 - 6\phi_1\phi_0^2 + 6\phi_1\phi_2^2 - 6\phi_2\phi_0^2 - 12\phi_2\phi_1^2 \tag{4.11}$$

where we have chosen the phase s = +1.

The shifted prepotential for (4.9) is

$$6\tilde{\mathcal{F}} = 7\phi_0^3 + 8\phi_1^3 + 3\phi_2^3 - 6\phi_1\phi_0^2 + 6\phi_1\phi_2^2 - 3\phi_2\phi_0^2 - 3\phi_0\phi_2^2 - 12\phi_2\phi_1^2$$
(4.12)

A Mathematica notebook accompanying the submission of this paper can be used to compute the contribution to $6\tilde{\mathcal{F}}$ (in any gauge-theoretic phase) from a single node or two nodes connected by an edge. Using these two results, one can write the contribution to $6\tilde{\mathcal{F}}$ from two nodes connected by an edge as contributions from the two nodes alone and a contribution from the edge. Thus, we can figure out what is the contribution to $6\tilde{\mathcal{F}}$ by each possible edge. Combining the contributions from the nodes and the edges, one can obtain $6\tilde{\mathcal{F}}_{S,\{q_{\alpha}\}}$ for any arbitrary graph $\Sigma_{\mathfrak{T}}^{S,\{q_{\alpha}\}}$. More details and the instructions for using the notebook can be found in Appendix E.

5 Geometries associated to 5d KK theories

In this section, we will show that we can associate (at least one) genus-one fibered Calabi-Yau threefold $X_{S,\{q_\alpha\}}$ to every 5d KK theory¹¹ $\mathfrak{T}_{S,\{q_\alpha\}}^{KK}$. Compactifying M-theory on $X_{S,\{q_\alpha\}}$ produces the Coulomb branch of $\mathfrak{T}_{S,\{q_\alpha\}}^{KK}$. Some of the results appearing below also appeared in [3–5, 44–51]

5.1 General features

In this subsection, we start with a description of general features of the geometric structure of $X_{S,\{q_{\alpha}\}}$ and the relationship between this geometry and the low energy effective theory governing the Coulomb branch of the KK theory $\mathfrak{T}_{S,\{q_{\alpha}\}}^{KK}$.

We will show that $X_{S,\{q_\alpha\}}$ can be realized as a local neighborhood of a collection of irreducible compact holomorphic surfaces intersecting with each other pairwise transversely. As we will see, the surfaces fall into families indexed by α . We denote the irreducible surfaces in each family α as $S_{a,\alpha}$ where $0 \leq a \leq r_\alpha$ (where r_α is the rank of \mathfrak{h}_α). The Kahler parameters associated to $S_{a,\alpha}$ are identified as the Coulomb branch parameters $\phi_{a,\alpha}$ of the corresponding 5*d* KK theory discussed in the previous section. Whenever \mathfrak{h}_α is trivial, the rank of \mathfrak{h}_α is zero and hence there is only a single surface $S_{0,\alpha}$ associated to the node α in that case.

¹¹We remind the reader that this statement is not completely true for KK theories involving the last node in Table 8. For such KK theories, we only propose an algebraic description whose structure closely mimics the structure of genus-one fibered Calabi-Yau threefolds to be discussed in the next subsection 5.1.

5.1.1 Triple intersection numbers and the prepotential

A key role in the relationship between $X_{S,\{q_{\alpha}\}}$ and $\mathfrak{T}_{S,\{q_{\alpha}\}}^{KK}$ is played by the shifted prepotential $6\tilde{\mathcal{F}}_{S,\{q_{\alpha}\}}$. The coefficients $c_{a\alpha,b\beta,c\gamma}$ of $\phi_{a,\alpha}\phi_{b,\beta}\phi_{c,\gamma}$ in $6\tilde{\mathcal{F}}_{S,\{q_{\alpha}\}}$ capture the triple intersection numbers of surfaces in $X_{S,\{q_{\alpha}\}}$ as follows:

$$c_{a\alpha,a\alpha,a\alpha} = S_{a,\alpha} \cdot S_{a,\alpha} \cdot S_{a,\alpha} \tag{5.1}$$

$$c_{a\alpha,a\alpha,b\beta} = 3S_{a,\alpha} \cdot S_{a,\alpha} \cdot S_{b,\beta} \tag{5.2}$$

$$c_{a\alpha,b\beta,c\gamma} = 6S_{a,\alpha} \cdot S_{b,\beta} \cdot S_{c,\gamma} \tag{5.3}$$

where $(a, \alpha), (b, \beta), (c, \gamma)$ denote distinct non-equal indices.

A triple intersection product of three surfaces can be computed via intersection numbers inside any one of the three surfaces. To explain it, let us first first define the notion of "gluing curves". Consider the intersection locus $\mathcal{L}_{a\alpha,b\beta}$ between two distinct surfaces $S_{a,\alpha}$ and $S_{b,\beta}$ in $X_{S,\{q_\alpha\}}$. $\mathcal{L}_{a\alpha,b\beta}$ splits into geometrically irreducible components as $\sum_i \mathcal{L}^i_{a\alpha,b\beta}$. Each $\mathcal{L}^i_{a\alpha,b\beta}$ appears as an irreducible curve $C^i_{a,\alpha;b,\beta}$ in $S_{a,\alpha}$ and an irreducible curve $C^i_{b,\beta;a,\alpha}$ in $S_{b,\beta}$. In other words, we can manufacture the intersection of $S_{a,\alpha}$ and $S_{b,\beta}$ by identifying the curves

$$C^{i}_{a,\alpha;b,\beta} \sim C^{i}_{b,\beta;a,\alpha} \tag{5.4}$$

with each other for all *i*. Identifying pairs of curves in the above fashion can be thought of as "gluing together" two surfaces along those curves¹². The reducible curve $C_{a,\alpha;b,\beta} := \sum_i C^i_{a,\alpha;b,\beta}$ is called the "total gluing curve" in $S_{a,\alpha}$ for the intersection of $S_{a,\alpha}$ and $S_{b,\beta}$. Similarly, $C_{b,\beta;a,\alpha} := \sum_i C^i_{b,\beta;a,\alpha}$ is called the total gluing curve in $S_{b,\beta}$ for the intersection of $S_{a,\alpha}$ and $S_{b,\beta}$.

As two distinct surfaces $S_{a,\alpha}$ and $S_{b,\beta}$ can intersect each other, so can a single surface $S_{a,\alpha}$ intersect itself. Much as above for the intersection of two distinct surfaces, the self-intersection of $S_{a,\alpha}$ can be captured in terms of gluings

$$C^i_{a,\alpha} \sim D^i_{a,\alpha} \tag{5.5}$$

where $C_{a,\alpha}^i$ and $D_{a,\alpha}^i$ are irreducible curves in $S_{a,\alpha}$.

Then the triple intersection numbers can be expressed as:

$$S_{a,\alpha} \cdot S_{a,\alpha} \cdot S_{a,\alpha} = K'_{a,\alpha} \cdot K'_{a,\alpha}$$
(5.6)

$$S_{a,\alpha} \cdot S_{a,\alpha} \cdot S_{b,\beta} = K'_{a,\alpha} \cdot C_{a,\alpha;b,\beta} = C^2_{b,\beta;a,\alpha}$$
(5.7)

$$S_{a,\alpha} \cdot S_{b,\beta} \cdot S_{c,\gamma} = C_{a,\alpha;b,\beta} \cdot C_{a,\alpha;c,\gamma} = C_{b,\beta;c,\gamma} \cdot C_{b,\beta;a,\alpha} = C_{c,\gamma;a,\alpha} \cdot C_{c,\gamma;b,\beta}$$
(5.8)

 $^{^{12}}$ On multiple occasions throughout this paper, we abuse the language and denote the identification of two curves as "gluing" of the two curves.

where

$$K'_{a,\alpha} := K_{a,\alpha} + \sum_{i} \left(C^i_{a,\alpha} + D^i_{a,\alpha} \right)$$
(5.9)

and $K_{a,\alpha}$ denotes the canonical class of $S_{a,\alpha}$.

As an illustrative example consider the KK theory (4.6) for which the shifted prepotential in a particular phase is displayed in (4.11). We propose that the associated geometry is as follows. Since there is a single node, we drop the index α and only display the index a. The surfaces are $S_0 = \mathbb{F}_0$, $S_1 = \mathbb{F}_2$, $S_2 = \mathbb{F}_4^6$. The gluing curves between S_0 and S_1 are $C_{0;1} = e, C_{1;0} = e$. The gluing curves between S_1 and S_2 are $C_{1;2} = h, C_{2;1} = e$. The gluing curves between S_2 and S_0 are $C_{2;0} = h - \sum x_i, C_{0;2} = e$.

Now we can check that the intersections of these curves indeed give rise to the various coefficients in (4.11):

- First of all, recall from (A.18) that $K^2 = 8 b$ for \mathbb{F}_n^b . Indeed, the coefficients of ϕ_a^3 in (4.11) equal K_a^2 .
- One third the coefficient of $\phi_0\phi_1^2$ is zero which matches $C_{0;1}^2 = (e^2)_{S_0}$ where $(e^2)_{S_0}$ denotes that the intersection number e^2 is computed inside S_0 and that in particular the curve e is inside S_0 . The coefficient also matches $K_1 \cdot C_{1;0} = (K \cdot e)_{S_1} = 0$. One third of the coefficient of $\phi_2\phi_0^2$ is -2 which indeed matches $C_{2;0}^2 = ((h \sum x_i)^2)_{S_2} = (h^2 \sum x_i^2)_{S_2} = 4 6 = -2$ and $K_0 \cdot C_{0;2} = (K \cdot e)_{S_0} = -2$. Similarly, we can check the matching of such intersection numbers with one third the coefficients of other terms of the form $\phi_a\phi_b^2$.
- One sixth the coefficient of $\phi_0 \phi_1 \phi_2$ is zero which matches $C_{0;1} \cdot C_{0;2} = (e^2)_{S_0} = 0$, $C_{1;2} \cdot C_{1;0} = (h \cdot e)_{S_1} = 0$, and $C_{2,0} \cdot C_{2;1} = ((h - \sum x_i) \cdot e)_{S_2} = 0$.

On the other hand, the geometry associated to (4.12) has $S_0 = \mathbb{F}_0^1$, $S_1 = \mathbb{F}_2$ and $S_2 = \mathbb{F}_4^5$. The gluing curves between S_0 and S_1 are $C_{0;1} = e, C_{1;0} = e$. The gluing curves between S_1 and S_2 are $C_{1;2} = h, C_{2;1} = e$. The gluing curves between S_2 and S_0 are $C_{2;0} = h - \sum x_i, C_{0;2} = e - x$. Here x denotes the exceptional curve of the blowup of S_0 and x_i denote the exceptional curves of the blowups of S_2 . One can check that the intersections of these curves indeed give rise to the various coefficients in (4.12).

5.1.2 Consistency of gluings: volume matching, the Calabi-Yau condition, and irreducibility

Not every pair of curves can be identified with one another to form a consistent gluing. First of all, the topology of the two curves must be identical. This implies that a geometrically irreducible curve in one surface can only be identified with a geometrically irreducible curve in another surface, and furthermore that the genera (as defined in Appendix A.3) of the two curves must be identical and non-negative. If $C \subset S$ is an irreducible curve, then a necessary condition that must be satisfied by C is that for any other irreducible curve $C' \subset S$ such that $C \neq C$, the intersection product must be non-negative:

$$C \cdot C' \ge 0. \tag{5.10}$$

In this paper, some of the algebraic examples are non-geometric (i.e. do not admit a conventional geometric description satisfying these consistency conditions) because they involve gluings which identify a geometrically *reducible* curve in one surface with a geometrically irreducible curve in another surface. Despite this apparent pathology, these examples nevertheless satisfy the remaining conditions described below.

In addition to the above topological constraints, the volumes of a pair of gluing curves must be the same. The volume of a curve C is computed by intersecting the curve with the Kahler class J via

$$\operatorname{vol}(C) = -J \cdot C \tag{5.11}$$

where

$$J = \sum_{a,\alpha} \phi_{a,\alpha} S_{a,\alpha} + \sum_{f} m_f N_f \tag{5.12}$$

where m_f are mass parameters and N_f are non-compact surfaces corresponding to those mass parameters. The contribution of mass parameters to the volume will not play a prominent role in this paper, so we define a truncated Kahler class J^{ϕ} which only keep track of the contribution of Coulomb branch parameters to the volume

$$J^{\phi} = \sum_{a,\alpha} \phi_{a,\alpha} S_{a,\alpha} \tag{5.13}$$

The volume of C equals the mass of the BPS state obtained by wrapping an M2 brane on C because the intersection number

$$-S_{a,\alpha} \cdot C \tag{5.14}$$

captures the charge under $\mathfrak{u}(1)_{a,\alpha}$ of the BPS state arising from M2 brane wrapping C. If C lies in $S_{a,\alpha}$, then the intersection (5.14) is computed via

$$S_{a,\alpha} \cdot C = K'_{a,\alpha} \cdot C \tag{5.15}$$

If C lies in some other surface $S_{b,\beta}$, then (5.14) is computed via

$$S_{a,\alpha} \cdot C = C_{b,\beta;a,\alpha} \cdot C \tag{5.16}$$

Now, for (5.4) to be consistent we must have

$$J^{\phi} \cdot C^{i}_{a,\alpha;b,\beta} = J^{\phi} \cdot C^{i}_{b,\beta;a,\alpha} \tag{5.17}$$

which is an important consistency condition for constructing $X_{S,\{q_{\alpha}\}}$. We have checked that (5.17) is satisfied for all the geometries presented in this paper.

Finally, the gluing curves also have to satisfy the *Calabi-Yau condition* which states that

$$\left(C_{a,\alpha;b,\beta}^{i}\right)^{2} + \left(C_{b,\beta;a,\alpha}^{i}\right)^{2} = 2g - 2 \tag{5.18}$$

where g is the genus of $C^i_{a,\alpha;b,\beta}$. See [2, 4] for more details.

Notice that in special situations the Calabi-Yau condition (5.18) is automatically satisfied as long as we satisfy (5.17). This is the situation when there is a single gluing curve $C_{a,\alpha;b,\beta} \sim C_{b,\beta;a,\alpha}$ between two surfaces $S_{a,\alpha}$ and $S_{b,\beta}$ such that neither of them is a self-glued surface. Then, (5.17) implies

$$K \cdot C_{a,\alpha;b,\beta} = C_{b,\beta;a,\alpha}^2 \tag{5.19}$$

Adding $C^2_{a,\alpha;b,\beta}$ to both sides of the above equation we get

$$C_{a,\alpha;b,\beta}^2 + C_{b,\beta;a,\alpha}^2 = 2g - 2$$
(5.20)

As an example, in what preceded above we discussed the geometry associated to (4.11). We can check that (5.17) is satisfied for all the gluing curves in the geometry. For instance,

$$J^{\phi} \cdot C_{0;1} = \phi_0 \left(K_0 \cdot C_{0;1} \right) + \phi_1 C_{0;1}^2 + \phi_2 \left(C_{0;2} \cdot C_{0;1} \right)$$
(5.21)

$$= \phi_0 \left(K \cdot e \right)_{S_0} + \phi_1 \left(e^2 \right)_{S_0} + \phi_2 \left(e^2 \right)_{S_0}$$
(5.22)

$$= -2\phi_0 \tag{5.23}$$

and comparing it with

$$J^{\phi} \cdot C_{1;0} = \phi_0 C_{1;0}^2 + \phi_1 \left(K_1 \cdot C_{1;0} \right) + \phi_2 \left(C_{1;2} \cdot C_{1;0} \right)$$
(5.24)

$$=\phi_0 \left(e^2\right)_{S_1} + \phi_1 \left(K \cdot e\right)_{S_1} + \phi_2 \left(e \cdot h\right)_{S_1}$$
(5.25)

$$= -2\phi_0 \tag{5.26}$$

we find that indeed the gluing $C_{0;1} \sim C_{1;0}$ is consistent. Similarly, it can be checked that all the other gluings are consistent as well. In a similar fashion, one can also check that all of the gluings in the geometry associated to (4.12) discussed above satisfy (5.17).

5.1.3 Weights, phase transitions and flops

A hypermultiplet transforming in a representation \mathcal{R}_f of the 5*d* gauge algebra $\mathfrak{h} = \bigoplus_{\alpha} \mathfrak{h}_{\alpha}$ appears as a collection of curves inside $X_{S,\{q_{\alpha}\}}$. These curves are characterized as follows. Let m_f be the mass parameter corresponding to \mathcal{R}_f . For each weight $w(\mathcal{R}_f)$ of \mathcal{R}_f , define a quantity vol $(w(\mathcal{R}_f))$, which we call the *virtual volume*, by shifting the quantity

$$w(\mathcal{R}_f) \cdot \phi + m_f \tag{5.27}$$

by the shift (4.10) for all α . Then, one can find a holomorphic curve $C_{w(\mathcal{R}_f)}$ in $X_{S,\{q_\alpha\}}$ such that

$$\operatorname{vol}\left(C_{w(\mathcal{R}_f)}\right) = |\operatorname{vol}\left(w(\mathcal{R}_f)\right)| \tag{5.28}$$

In general, the curve $C_{w(\mathcal{R}_f)}$ can be a positive linear combination of curves living inside various irreducible surfaces. However, some of the curves $C_{w(\mathcal{R}_f)}$ turn out to be living purely inside a single irreducible surface $S_{a,\alpha}$. If such a curve C_w has genus zero and self-intersection -1 inside $S_{a,\alpha}$, then one can perform a flop transition¹³ on $X_{S,\{q_\alpha\}}$ by flopping C, which corresponds to a phase transition in the Coulomb branch of the 5d gauge theory described in previous section. We refer to such a flop transition as a "gauge-theoretic flop transition" to distinguish it from the flop transitions associated to more general -1 curves not associated to any hypermultiplet.

Let the geometry obtained after the flop transition associated to C_w be $X'_{S,\{q_\alpha\}}$. As for $X_{S,\{q_\alpha\}}$, there exist curves $C'_{w(\mathcal{R}_f)}$ in $X'_{S,\{q_\alpha\}}$ associated to weights $w(\mathcal{R}_f)$ such that

$$\operatorname{vol}\left(C'_{w(\mathcal{R}_f)}\right) = |\operatorname{vol}'\left(w(\mathcal{R}_f)\right)| \tag{5.29}$$

where vol' $(w(\mathcal{R}_f))$ is the shift of the quantity (5.27) computed in the new phase. The relationship between the two virtual volumes vol' $(w(\mathcal{R}_f))$ and vol $(w(\mathcal{R}_f))$ is

$$\operatorname{vol}'(w(\mathcal{R}_f)) = \operatorname{vol}(w(\mathcal{R}_f))$$
(5.30)

for all $w(\mathcal{R}_f) \neq w$, and

$$\operatorname{vol}'(w) = -\operatorname{vol}(w) \tag{5.31}$$

with a minus sign.

We know from the analysis presented in the last section that the canonical 5d gauge theory associated to (4.6) is an $\mathfrak{su}(3)$ gauge theory with six fundamental hypers. The

¹³This transition corresponds to blowing down C inside $S_{a,\alpha}$ and performing a blow-up in the neighboring surfaces intersecting C transversally. We will explain such transitions via various illustrations throughout this paper. More detailed background can be found in Section 2 of [4].

Dynkin coefficients of the weights of fundamental are (1,0), (-1,1) and (0,-1). We call these weights w_1 , w_2 and w_3 respectively. We can compute

$$\operatorname{vol}(w_1) = -\phi_0 + \phi_1$$
 (5.32)

$$\operatorname{vol}(w_2) = -\phi_1 + \phi_2$$
 (5.33)

$$vol(w_3) = \phi_0 - \phi_2$$
 (5.34)

Recall that the phase (4.11) corresponds to $vol(w_1)$ and $vol(w_2)$ being positive and $vol(w_3)$ being negative for all the six fundamentals. Now compute the volume of one of the blowups x_i living in the surface S_2 in the geometry corresponding to (4.11):

$$\operatorname{vol}(x_i) = -\phi_0 + \phi_2 \tag{5.35}$$

Thus we see that C_{w_3} for each fundamental is x_i . The reader can check that $C_{w_2} = f_2 + x_i$ and $C_{w_1} = f_1 + f_2 + x_i$ where f_a denotes the fiber of the Hirzebruch surface S_a .

In fact, the geometries corresponding to (4.11) and (4.12) are related by a flop transition. We first blow down one of the blowups, say x_6 , inside S_2 . Under this blowdown the identity of S_2 changes from \mathbb{F}_4^6 to \mathbb{F}_4^5 . Since x_6 intersects the gluing curve $h - \sum_{i=1}^6 x_i$ at one point, the gluing curve after the blowdown becomes $h - \sum_{i=1}^6 x_i + x_6 =$ $h - \sum_{i=1}^5 x_i$. The other gluing curve inside S_2 is unaffected since x_6 does not intersect with it. Correspondingly, since the gluing curve for S_1 in S_2 does not intersect x_6 , the surface S_1 is unaffected by the flop transition. However, since the gluing curve for S_0 in S_2 intersects x_6 , we have to blowup S_0 at a point lying on the gluing curve for S_2 inside S_0 . Under the blowup the identity of S_0 changes from \mathbb{F}_0 to \mathbb{F}_0^1 . The gluing curve for S_2 inside S_1 is changed to e - x.

Recall that the phase (4.12) corresponds to turning on a large mass m for one of the fundamentals such that

$$vol(w_3) = \phi_0 - \phi_2 + m \tag{5.36}$$

for this fundamental is positive. Correspondingly, we can compute that

$$\operatorname{vol}(x) = \phi_0 - \phi_2 \tag{5.37}$$

which indeed matches (5.36) up to the contribution from mass parameter, thus verifying (5.31). We are not keeping track of non-compact surfaces in this paper, so we are only able to verify (5.31) up to the contribution from m.

5.1.4 Affine Cartan matrices and intersections of fibers

For each surface $S_{a,\alpha}$ in $X_{S,\{q_\alpha\}}$, we define a canonical fiber $f_{a,\alpha}$ inside it:

- If \mathfrak{g}_{α} is non-trivial, then $S_{a,\alpha}$ will always be a Hirzebruch surface¹⁴ whose fiber class is the canonical fiber $f_{a,\alpha}$. An M2 brane wrapping this curve gives rise to the W-boson $W_{a,\alpha}$ discussed in last section.
- If the node α is

$$\mathfrak{su}(1)^{(1)}_{2}$$
(5.38)

then it turns out that there is a single corresponding surface $S_{0,\alpha} = F_0^2$ which is self-glued since e - x and e - y are identified with each other where x and y are the exceptional curves corresponding to the two blowups. Due to the self-gluing, the fiber class of $S_{0,\alpha}$ intersects itself inside the threefold $X_{S,\{q_\alpha\}}$ and appears as an elliptic curve with a nodal singularity. It is this fiber class that we refer to as the canonical fiber $f_{0,\alpha}$ in this case.

• If the node α is

$$\mathfrak{sp}(0)_{\theta}^{(1)} \tag{5.39}$$

then it turns out that there is a single corresponding surface $S_{0,\alpha} = dP_9$. The del Pezzo surface¹⁵ dP_9 admits a unique elliptic fiber class $3l - \sum x_i$ which we refer to as the canonical fiber $f_{0,\alpha}$ in this case.

• If the node α is

$$\overset{\mathfrak{su}(1)^{(1)}}{\overset{2}{\smile}} \tag{5.40}$$

then it turns out that there is no completely geometric description. We provide an algebraic description in terms of algebraic properties of the curves inside the surface $S_{0,\alpha} = F_1^2$ which is self-glued since x and y are identified with each other. The canonical fiber in this case is $f_{0,\alpha} = 2h + f - 2x - 2y$ which is a genus one curve of self-intersection zero.

For each α we find that

$$f_{a,\alpha} \cdot S_{b,\alpha} = -A_{ab} \tag{5.41}$$

¹⁴In this paper, by a "Hirzebruch surface", we refer to a Hirzebruch surface possibly with blowups at generic or non-generic locations. Some background on Hirzebruch surfaces can be found in Appendix A.

¹⁵In this paper, by a "del Pezzo surface dP_n ", we refer to a surface which is an n point blowup of \mathbb{P}^2 but the blowups can be at non-generic locations. Some background on del Pezzo surfaces can be found in Appendix A.

where A_{ab} is the Cartan matrix of $\mathfrak{g}_{\alpha}^{(q_{\alpha})}$ and $A_{ab} \equiv A_{00} = 0$ whenever \mathfrak{g}_{α} is trivial. This means that the fibers of Hirzebruch surfaces $S_{a,\alpha}$ for a fixed α intersect in the fashion of Dynkin diagram associated to affine Lie algebra $\mathfrak{g}_{\alpha}^{(q_{\alpha})}$.

Intersection (5.41) is of the form $C \cdot S_{a,\alpha}$ where C is some curve in the threefold $X_{S,\{q_\alpha\}}$ and $S_{a,\alpha}$ is a surface inside the threefold. Like the triple intersection numbers of surfaces inside a threefold, such intersections can also be computed in terms of intersection numbers inside a surface. If C is a curve inside $S_{a,\alpha}$, then

$$C \cdot S_{a,\alpha} = C \cdot K'_{a,\alpha} \tag{5.42}$$

and if C is a curve inside a surface $S_{b,\beta}$ that is distinct from $S_{a,\alpha}$, then

$$C \cdot S_{a,\alpha} = C \cdot C_{b,\beta;a,\alpha} \tag{5.43}$$

Consider the example of (4.11) whose associated geometry was described towards the end of Section 5.1.1. We can compute that

$$f_0 \cdot S_0 = (K \cdot f)_{S_0} = -2 \tag{5.44}$$

$$f_1 \cdot S_1 = (K \cdot f)_{S_1} = -2 \tag{5.45}$$

$$f_2 \cdot S_2 = (K \cdot f)_{S_2} = -2 \tag{5.46}$$

$$f_0 \cdot S_1 = C_{0;1} \cdot f_0 = (e \cdot f)_{S_0} = 1 \tag{5.47}$$

$$f_1 \cdot S_2 = C_{1;2} \cdot f_1 = (h \cdot f)_{S_0} = 1 \tag{5.48}$$

$$f_2 \cdot S_0 = C_{2;0} \cdot f_2 = \left((h - \sum x_i) \cdot f \right)_{S_0} = 1$$
(5.49)

$$f_1 \cdot S_0 = C_{1,0} \cdot f_1 = (e \cdot f)_{S_1} = 1 \tag{5.50}$$

$$f_2 \cdot S_1 = C_{2,1} \cdot f_2 = (e \cdot f)_{S_2} = 1 \tag{5.51}$$

$$f_0 \cdot S_2 = C_{0,2} \cdot f_0 = (e \cdot f)_{S_0} = 1 \tag{5.52}$$

Thus we see that $f_a \cdot S_b$ indeed reproduces the negative of Cartan matrix of affine Lie algebra $\mathfrak{su}(3)^{(1)}$. We can similarly check that the geometry associated to (4.12) also leads to the Cartan matrix of $\mathfrak{su}(3)^{(1)}$.

5.1.5 The genus one fibration

For each α , combining the fibers $f_{a,\alpha}$, let us define a fiber f_{α} via

$$f_{\alpha} = d_a f_{a,\alpha} \tag{5.53}$$

where d_a are Coxeter labels for $\mathfrak{g}_{\alpha}^{(q_{\alpha})}$ listed (in red color) in Tables 14 and 15. If \mathfrak{g}_{α} is trivial, then $d_0 := 1$.

We claim that f_{α} is a genus one fiber. This means that f_{α} can be obtained by a degeneration of a torus. It is well-known that torus fibers can degenerate into Kodaira fibers, which are collections of rational curves¹⁶ intersecting in the pattern of untwisted affine Dynkin diagrams of type $\mathfrak{su}(n)^{(1)}$, $\mathfrak{so}(2n)^{(1)}$ and $\mathfrak{e}_n^{(1)}$. The multiplicity of each rational component curve is given by the Coxeter label for the corresponding node in the affine Dynkin diagram. The fiber f_{α} , on the other hand, is composed of rational curves $f_{a,\alpha}$ with their multiplicity given by the Coxeter labels for affine Dynkin diagram $\mathfrak{g}_{\alpha}^{(q_{\alpha})}$. Now, one can notice that every affine Dynkin diagram can be obtained by folding affine Dynkin diagrams of type $\mathfrak{su}(n)^{(1)}$, $\mathfrak{so}(2n)^{(1)}$ and $\mathfrak{e}_n^{(1)}$ as follows:

$$\mathfrak{so}(2n)^{(1)} \to \mathfrak{so}(2n-1)^{(1)} \to \mathfrak{so}(2n-2)^{(2)}$$
 (5.54)

$$\mathfrak{e}_6^{(1)} \to \mathfrak{f}_4^{(1)} \to \mathfrak{so}(8)^{(3)} \tag{5.55}$$

$$\mathfrak{so}(8)^{(1)} \to \mathfrak{so}(7)^{(1)} \to \mathfrak{g}_2^{(1)} \tag{5.56}$$

$$\mathfrak{so}(4n)^{(1)} \to \mathfrak{su}(2n)^{(2)} \to \mathfrak{su}(2n-1)^{(2)}$$
(5.57)

$$\mathfrak{so}(8)^{(1)} \to \mathfrak{so}(7)^{(1)} \to \mathfrak{su}(4)^{(2)} \to \mathfrak{su}(3)^{(2)}$$
(5.58)

$$\mathfrak{e}_7^{(1)} \to \mathfrak{e}_6^{(2)} \tag{5.59}$$

Moreover, observe that the Coxeter numbers of two nodes are added if they are identified under gluing. This means that f_{α} can be obtained by identifying the rational components of the Kodaira fibers according to the above folding rules. This explicitly shows that f_{α} is a genus one fiber.

Moreover, we find that due to the virtue of gluing rules, f_{α} is glued to f_{β} as

$$q_{\alpha}(-\Omega_{\beta\alpha})f_{\alpha} \sim q_{\beta}(-\Omega_{\alpha\beta})f_{\beta} \tag{5.60}$$

This generalizes the condition in the untwisted unfrozen case [4] where $f_i \sim f_j$ whenever there is an edge between *i* and *j* in $\Sigma_{\mathfrak{T}}$. This shows that certain multiples of genus one fibers are identified with each other as one passes over from one collection of surfaces to another, allowing us to extend the fibration structure consistently throughout the threefold.

More formally, according to a theorem due to Oguiso and Wilson [52, 53], a threefold X admits an genus one fibration structure if and only if there exists an effective divisor S_{T^2} satisfying

$$S_{T^2} \cdot S_{T^2} \cdot S_{T^2} = 0, \quad S_{T^2} \cdot S_{T^2} \neq 0 \tag{5.61}$$

¹⁶This means they have genus zero.

where S_{T^2} lives in the extended Kähler cone, possibly on the boundary. The extended Kähler cone is parameterized by all the Coulomb branch and mass parameters satisfying

$$J \cdot C \ge 0 \tag{5.62}$$

for all holomorphic curves C in X. Physically, the extended Kähler cone corresponds to the Coulomb branch of the (possibly mass deformed) 5d theory corresponding to X.

In all of geometries associated to 5d KK theories, we can find an S_{T^2} which lies in the extended Kähler cone satisfies (5.61). Pick any node α and define

$$S_{T^2} := \sum_{a=0}^{r_{\alpha}} d_a^{\vee} S_{a,\alpha}$$
 (5.63)

where d_a^{\vee} are dual Coxeter labels for the associated affine algebra $\mathfrak{g}_{\alpha}^{(q_{\alpha})}$ (see Tables 14 and 15) and r_{α} is the rank of invariant subalgebra \mathfrak{h}_{α} . If the node α carries a trivial gauge algebra, then we define $d_0^{\vee} = 1$ and take (5.63) to be the definition of S_{T^2} .

In the gauge theoretic case, the direction parametrized by (5.63) is special since all the fibers $f_{a,\alpha}$ have zero volume along this direction¹⁷

$$-S_{T^2} \cdot f_{a,\alpha} = \sum_b A_{ab} d_b^{\vee} = 0$$
 (5.64)

Similarly, in the non-gauge theoretic case

$$-S_{T^2} \cdot f_{0,\alpha} = -K'_{0,\alpha} \cdot f_{0,\alpha} = 0$$
(5.65)

where the last equality can be checked to be true for every non-gauge theoretic case. Moreover, the reader can check using the explicit description of geometries presented in this paper that

$$S_{T^2} \cdot C \ge 0 \tag{5.66}$$

for all other holomorphic C in the threefold $X_{S,\{q_{\alpha}\}}$. So, S_{T^2} as defined in (5.63) lies in the extended Kähler cone of $X_{S,\{q_{\alpha}\}}$.

Now it can be easily checked for all the geometries presented in this paper that

$$S_{T^2} \cdot S_{T^2} = -q_\alpha \Omega^{\alpha \alpha} \sum_{a=0}^{r_\alpha} (d_a f_{a,\alpha}) \neq 0$$
(5.67)

where d_a are the Coxeter labels for $\mathfrak{g}_{\alpha}^{(q_{\alpha})}$ with $d_0 := 1$ if α is a non-gauge theoretic node. We can now compute

$$S_{T^2} \cdot S_{T^2} \cdot S_{T^2} \propto \sum_{a=0}^{r_\alpha} (d_a f_{a,\alpha}) \cdot (\sum_{b=0}^{r_\alpha} d_b^{\vee} S_{b,\alpha}) = -\sum_{a,b=0}^{r_\alpha} d_a A_{ab} d_b^{\vee} = 0$$
(5.68)

¹⁷In fact, non-negativity of the volumes of fibers implies that the only directions in the Coulomb branch when mass parameters are turned off are given by $\sum_a d_a^{\vee} S_{a,\alpha}$ for various α .

thus verifying both the conditions in (5.61) and establishing the presence of a genus one fibration in $X_{S,\{q_{\alpha}\}}$.

Let us now discuss the relationship between fibers f_{α} and the radius of compactification circle R. In general, we can find at least one node μ such that

$$n_{\mu}f_{\mu} \sim n_{\mu,\alpha}f_{\alpha} \tag{5.69}$$

with $n_{\mu,\alpha} \ge n_{\mu} \ge 1$ for all α . Then the curve

$$f := l_{\mu} n_{\mu} f_{\mu} \tag{5.70}$$

with l_{μ} defined in Section 3.3 can be identified with the KK mode of unit momentum in $\mathfrak{T}_{S,\{q_{\alpha}\}}^{KK}$ and has mass $\frac{1}{R}$ where R is the radius of the circle on which the 6*d* theory \mathfrak{T} has been compactified. Thus, all the f_{α} can be identified as fractional KK modes with mass $\frac{1}{n_{\alpha}R}$ where $n_{\alpha} = l_{\mu}n_{\mu,\alpha}$. This generalizes the condition in the untwisted unfrozen case where the KK mode is identified with

$$f := f_i \tag{5.71}$$

for any *i*, which is consistent since $f_i \sim f_j$ for all *i*, *j*.

Let us now discuss some examples. For the KK theory

$$\mathfrak{sp}(n)^{(1)} \quad \mathfrak{so}(2m)^{(2)} \\ 1 \underbrace{\qquad} 4 \tag{5.72}$$

we find that

$$f_{\mathfrak{sp}(n)^{(1)}} \sim 2f_{\mathfrak{so}(2m)^{(2)}}$$
 (5.73)

and the KK mode is

$$f = f_{\mathfrak{sp}(n)^{(1)}} \tag{5.74}$$

For the KK theory (3.30), we find that

$$f_{\mathfrak{sp}(n)^{(1)}} \sim 2f_{\mathfrak{so}(2m)^{(1)}}$$
 (5.75)

and the KK mode is

$$f = f_{\mathfrak{sp}(n)^{(1)}} \tag{5.76}$$

For the KK theory (3.28), our gluing rules say that

$$2f_{\mathfrak{su}(n)^{(2)}} \sim 2f_{\mathfrak{su}(m)^{(1)}}$$
 (5.77)

and the KK mode is

$$f = 2f_{\mathfrak{su}(n)^{(2)}} \tag{5.78}$$

For the KK theory (3.14), our gluing rules say that

$$f_{\mathfrak{su}(n)^{(1)}} \sim f_{\mathfrak{su}(m)^{(1)}} \tag{5.79}$$

and the KK mode is

$$f = 2f_{\mathfrak{su}(n)^{(1)}} \tag{5.80}$$

An interesting example to consider is the KK theory defined by the untwisted compactification of the 6d SCFT

$$\mathfrak{su}(p) \quad \mathfrak{so}(m) \quad \mathfrak{sp}(n) \\
2 - 2 - 4 - 1$$
(5.81)

which arises only in the frozen phase. We find that

$$2f_{\mathfrak{su}(p)^{(1)}} \sim 2f_{\mathfrak{so}(m)^{(1)}}$$
 (5.82)

$$f_{\mathfrak{so}(m)^{(1)}} \sim f_{\mathfrak{sp}(n)^{(1)}} \tag{5.83}$$

and the KK mode is

$$f = 2f_{\mathfrak{su}(p)^{(1)}} \sim 2f_{\mathfrak{so}(m)^{(1)}} \sim 2f_{\mathfrak{sp}(n)^{(1)}}$$
(5.84)

If (5.81) arose in the unfrozen phase of F-theory, then we would have obtained

$$f = f_{\mathfrak{su}(p)^{(1)}} \sim f_{\mathfrak{so}(m)^{(1)}} \sim f_{\mathfrak{sp}(n)^{(1)}}$$
(5.85)

Thus equation (5.84) is a way to see that (5.81) cannot arise in the unfrozen phase of F-theory.

5.2 Geometry for each node

In this section we will describe the surfaces $S_{a,\alpha}$ along with their intersections associated to a single node α .

5.2.1 Graphical notation

We will capture the data of the surfaces and their intersections by using a graphical notation that would be a simpler version of the graphical notation used in [3, 4]. This subsection is devoted to the explanation of this notation. We find it best to explain the notation with the following example:

$$\begin{array}{c}
\mathbf{0_8^{2+2}} \xrightarrow{f - x_i, \\ e - \sum y_i \\ x_i \\ 2 \end{array}} 3 \xrightarrow{h + \sum (f - y_i) \\ y_i \\ x_i \\ 2 \end{array}} \mathbf{1_6^{2+2}} \xrightarrow{e - \sum x_i - \sum y_i \\ x_i \\ 2 \end{array}} \mathbf{2_0} \tag{5.86}$$

which is a particular phase of the KK theory

$$\frac{\mathfrak{so}(8)^{(3)}}{2}$$
(5.87)

Since the rank of invariant subalgebra $\mathfrak{h} = \mathfrak{g}_2$ is two, we should have three surfaces in this case labeled by S_a where $0 \leq a \leq 2$. The middle number in the label for each node denotes the index a. Thus the node labeled $\mathbf{0_8^{2+2}}$ denotes the surface S_0 , the node labeled $\mathbf{1_6^{2+2}}$ denotes the surface S_1 , and the node labeled $\mathbf{2_0}$ denotes the surface S_2 .

Every surface S_a is a Hirzebruch surface. The subscript in the label for each node denotes the degree of the corresponding Hirzebruch surface. Thus, S_0 has degree 8, S_1 has degree 6, and S_2 has degree 0. The superscript in the label for each node denotes the number of blowups on the corresponding Hirzebruch surface. Thus, S_0 carries 2+2=4 blowups and hence $S_0 = \mathbb{F}_8^4$, S_1 carries 2+2=4 blowups and hence $S_1 = \mathbb{F}_6^4$, and S_2 carries no blowups and hence $S_2 = \mathbb{F}_0$.

The fact that the four blowups on S_0 are displayed as 2 + 2 denotes that the four blowups are divided into two sets, with each set containing two blowups. We denote the blowups in the first set as x_i and the blowups in the second set as y_i . The same is true for S_1 . In a general graph, the blowups on a surface can be divided into more than two sets, and the number of blowups inside each set can be different. Whatever may be the case, we adopt the notation of denoting the blowups inside the first set as x_i , the blowups inside the second set as y_i , the blowups inside the third set as z_i etc.

The label in the middle of an edge between two nodes denotes the number of irreducible components of the intersection locus between the two surfaces corresponding to the two nodes. As already discussed above, each component of the intersection locus can be viewed as an irreducible gluing curve inside each of the surfaces participating in the intersection. Thus, there is a single gluing curve between S_1 and S_2 in the graph (5.86), but there are three gluing curves between S_0 and S_1 . The graph also tells us that the surface S_0 is a self-glued Hirzebruch surface since there are edges which start and end at S_0 . Similarly, S_1 is also a self-glued surface. We can see that the number of self-gluings in S_0 are two, and the number of self-gluings in S_1 are also two.

The curves displayed at the ends of edges tell us the identities of various gluing curves. The left end of the edge between $\mathbf{1}_{6}^{2+2}$ and $\mathbf{2}_{0}$ reads $e - \sum x_{i} - \sum y_{i}$, which means that the corresponding gluing curve inside S_{1} is $e - \sum x_{i} - \sum y_{i}$. The right end of the edge between $\mathbf{1}_{6}^{2+2}$ and $\mathbf{2}_{0}$ reads 3e + 2f, which means that the corresponding gluing curve inside S_{2} is 3e + 2f. We note that whenever we write $\sum x_{i}$ or $\sum y_{i}$, we mean a sum of all the blowups in the set of blowups denoted by x_{i} or y_{i} respectively.

In the above graph, the two self-gluings of S_0 are displayed by writing x_i at one end and y_i at the other end. This tells us that x_i in S_0 is glued to y_i in S_0 . Since there is no sum over *i*, this gluing is supposed to be true for each valued of *i*. Hence, the two self-gluings are $x_1 \sim y_1$ and $x_2 \sim y_2$. The same is true for self-gluings of S_1 .

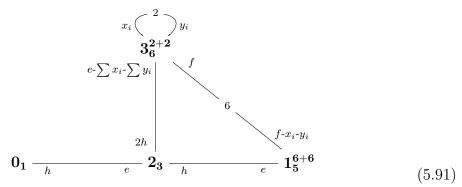
The gluing curves for the three gluings between S_0 and S_1 are displayed as $f - x_i, e - \sum y_i$ inside S_0 and as $f - x_i, h + \sum (f - y_i)$ inside S_1 . These are supposed to be read in the order they are written. Thus, unpacking the notation we learn that the three gluings are

$$(f - x_1)_{S_0} \sim (f - x_1)_{S_1} \tag{5.88}$$

$$(f - x_2)_{S_0} \sim (f - x_2)_{S_1} \tag{5.89}$$

$$(e - y_1 - y_2)_{S_0} \sim (h + 2f - y_1 - y_2)_{S_1}$$
(5.90)

We also sometimes suppress multiplicity of a gluing curve. For example, in the geometry



the gluing curve for S_2 in S_3 is displayed simply as f. But the edge between S_2 and S_3 shows that there are six gluing curves involved. This means that the true gluing curve for S_2 in S_3 is actually six copies of the fiber f of S_3 .

Now, let us extract the prepotential $6\tilde{\mathcal{F}}$ from the graph (5.86). The coefficient of ϕ_0^3 is

$$(K'^{2})_{S_{0}} = \left((K + \sum x_{i} + \sum y_{i})^{2} \right)_{S_{0}} = (K^{2} + \sum x_{i}^{2} + \sum y_{i}^{2} + 2\sum K \cdot x_{i} + 2\sum K \cdot y_{i})_{S_{0}}$$
(5.92)

We have $K^2 = 8 - 4 = 4$ and $K \cdot x_i = K \cdot y_i = -1$, using which (5.92) reduces to

$$(K^{\prime 2})_{S_0} = 4 - 2 - 2 - 4 - 4 = -8 \tag{5.93}$$

Similarly the coefficient of ϕ_1^3 is -8. The coefficient of ϕ_2^3 is 8. The coefficient of $\phi_2\phi_1^2$ can be computed as

$$\left((3e+2f)^2 \right)_{S_2} = 12 \tag{5.94}$$

which coincides with

$$\left(K' \cdot (e - \sum x_i - \sum y_i)\right)_{S_1} = \left((K + \sum x_i + \sum y_i) \cdot (e - \sum x_i - \sum y_i)\right)_{S_1} = 12$$
(5.95)

as it should for consistency. We can compute the coefficient of $\phi_0 \phi_1^2$ to be

$$\left(\left((e - \sum y_i) + (f - x_1) + (f - x_2)\right)^2\right)_{S_0} = -8$$
(5.96)

which indeed coincides with

$$\left(K' \cdot \left((h+2f-y_1-y_2) + (f-x_1) + (f-x_2)\right)\right)_{S_1} = -8 \tag{5.97}$$

Similarly, we can compute coefficients for other terms of the form $\phi_a \phi_b^2$. Finally, the coefficient of $\phi_0 \phi_1 \phi_2$ must be 0 since there is no edge between S_0 and S_2 . But this coefficient can also be computed as an intersection number of gluing curves inside S_1 . Thus, the corresponding intersection number better be zero for consistency. Indeed we find that

$$\left(\left(e - \sum x_i - \sum y_i\right) \cdot \left(\left(h + 2f - y_1 - y_2\right) + \left(f - x_1\right) + \left(f - x_2\right)\right)\right)_{S_1} = 0 \quad (5.98)$$

5.2.2 Untwisted

In this subsection, we collect our results for nodes of the form

$$\mathfrak{g}_{k}^{(1)} \tag{5.99}$$

That is, we restrict ourselves to the case where the associated affine Lie algebra is untwisted. All such nodes are displayed in Table 1 and Table 2. Most such cases were first studied in [3, 4]. We will be able to recover their results. We will associate a collection of geometries parametrized by ν to each node of the form (5.99). Geometries for different values of ν are flop equivalent as long as there are no neighboring nodes, but might cease to be flop equivalent in the presence of neighboring nodes. The geometries associated to (5.99) in [4] are obtained as $\nu = 0, 1$ versions of the geometries associated in this paper.

The geometries associated to nodes of the form (5.99) are presented below. We will display the corresponding node inside a circle placed at top of the geometry:



$$\mathbf{0_{1}^{2n+8-\nu}} \xrightarrow{2h-\sum x_{i}} h \mathbf{1_{2n+2-\nu}} \xrightarrow{e} \cdots \xrightarrow{h} (n-2)_{8-\nu} \xrightarrow{e} h (n-1)_{6-\nu} \xrightarrow{e} 2e+f-\sum x_{i}} \mathbf{n_{0}^{\nu}}$$
(5.100)

where $0 \leq \nu \leq 2n + 8$, $n \geq 1$ and the theta angle should be viewed modulo 2π . We can see that $f_a \cdot S_b$ reproduces the negative of Cartan matrix for untwisted affine Lie algebra $\mathfrak{sp}(n)^{(1)}$, where f_a is the canonical fiber of Hirzebruch surface S_a . The same hold true for all the examples discussed below in this subsection. One can check in each example below that $f_a \cdot S_b$ reproduces the negative of Cartan matrix for the associated untwisted affine Lie algebra $\mathfrak{g}^{(1)}$.



$$0_{1}^{2n+8-\nu} \xrightarrow{2h-\sum x_{i}} h 1_{2n+2-\nu} \xrightarrow{e} \cdots \xrightarrow{h} (n-2)_{8-\nu} \xrightarrow{e} h (n-1)_{6-\nu} \xrightarrow{e} 2h-\sum x_{i} n_{1}^{\nu}$$
(5.101)

where $0 \leq \nu \leq 2n + 8$, $n \geq 1$ and the theta angle should be viewed modulo 2π . See Appendix (B.3) for more discussion on the relationship between theta angle and geometry.

Notice that the two geometries (5.100) and (5.101) are isomorphic by virtue of the isomorphism between \mathbb{F}_0^1 and \mathbb{F}_1^1 discussed in Appendix A.1. Suppose first that $\nu > 0$. Then, the isomorphism applied to S_n sends $2h - x_1$ in \mathbb{F}_1^{ν} to $2e + f - x_1$ in \mathbb{F}_0^{ν} , thus mapping the gluing curve for S_{n-1} in S_n in (5.101) to the gluing curve for S_{n-1} in S_n in (5.100). Thus the whole geometry (5.101) is mapped to the geometry (5.100) by this isomorphism. For $\nu = 0$, the two geometries (5.101) and (5.100) are flop equivalent due to this isomorphism. This is because they are flop equivalent to $\nu > 0$ versions of the geometries (5.101) and (5.100), and we have already established an isomorphism between the latter geometries.

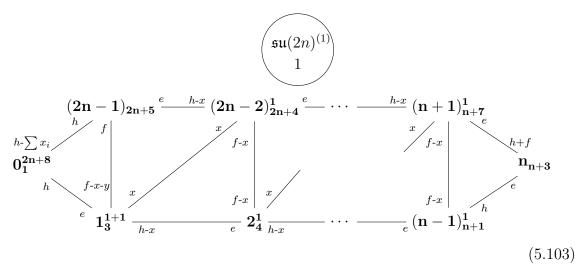
However, it is possible for this isomorphism to not extend to the full Calabi-Yau threefold when $\mathfrak{sp}(n)$ has other neighbors. The gluing curves inside S_0 and S_n for the surfaces corresponding to these neighbors might not map to each other under the above isomorphism plus flops. Whenever the isomorphism extends to the full threefold, the $\mathfrak{sp}(n)$ theta angle is physically irrelevant. Whenever the isomorphism does not extend to the full threefold, the $\mathfrak{sp}(n)$ theta angle is physically irrelevant. We not support the sum of the sum of the sum of the super the super the isomorphism does not extend to the full threefold, the $\mathfrak{sp}(n)$ theta angle is physically relevant. We will see examples of both situations later when we discuss gluing rules for $\mathfrak{sp}(n)$.

For n = 0, we claim that the associated geometry is



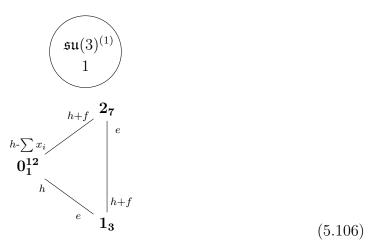
One way to see this is to notice that both the geometries (5.100) and (5.101) reduce to (5.102) in the limit n = 0. For a more precise way to see that (5.102) is the correct geometry, see the discussion around (B.9).

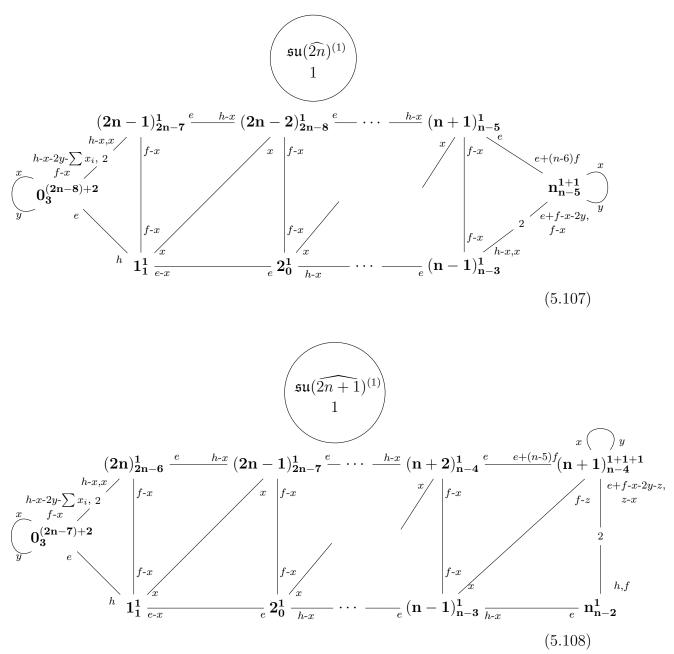
When $\mathfrak{sp}(0)^{(1)}_{\theta}$ has no other neighbors, then all the blowups are generic and we can write $S_0 = dP_9$. When $\mathfrak{sp}(0)^{(1)}_{\theta}$ has neighbors, it turns out that $S_0 = dP_9$ with 9 non-generic blowups is the correct answer, instead of $S_0 = \mathbb{F}_1^8$ with eight non-generic blowups. This is because when the 9 blowups are non-generic, it is not always possible to represent dP_9 as \mathbb{F}_1^8 with 8 non-generic blowups. So, $S_0 = \mathbb{F}_1^8$ is not quite the correct answer. See [4] for more discussion on this point. Thus, in this paper, from this point on, we will represent the geometry associated to $\mathfrak{sp}(0)^{(1)}_{\theta}$ by dP_9 .



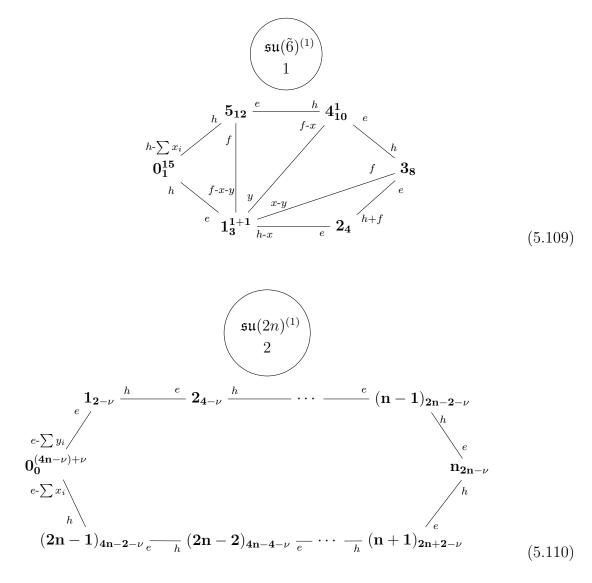
For this geometry, we do not define multiple versions distinguished by the parameter ν . Nevertheless, for uniformity of notation, we denote this geometry with $\nu = 0$. Similarly, we will denote all the following geometries having a single unique version with $\nu = 0$.

For n = 2, we have $\mathfrak{su}(4)^{(1)}$ 1 $\mathbf{3_9}$ h $h-\sum x_i \\ 0_1^{12}$ h+f 2_5 f-x-yee $\mathbf{1_3^{h+1}}^h$ (5.104) $\mathfrak{su}(2n+1)^{(1)}$ 1 $h+f-x (n+1)_{n+5}^1$ $\frac{h-x}{2}$ $(\mathbf{n+2})_{\mathbf{n+8}}^{\mathbf{1}}$ $\frac{e}{2}$ $\frac{h-x}{2} \left(2 n-1\right)_{2 n+5}^{1}$ $(\mathbf{2n})_{\mathbf{2n+6}}$ e-x*f*-*x* $h-\sum x_i$ 012n+9 f-xf-x-yhf-xf-xh+f $-\frac{1}{e} \left(\mathbf{n-1}
ight)_{\mathbf{n+1}}^{\mathbf{1}} \frac{1}{h-x}$ $\frac{1}{e} \mathbf{n_{n+2}}$ e 1_3^{1+1} $-e^{-}2^1_4 \ _{h-x}$ h-x(5.105)For n = 1, we have



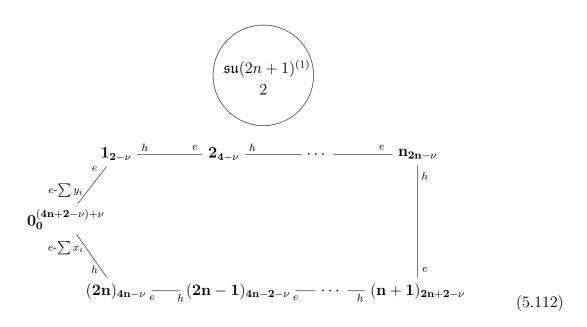


The above two examples are not completely geometric. See the discussion after equation (5.160).



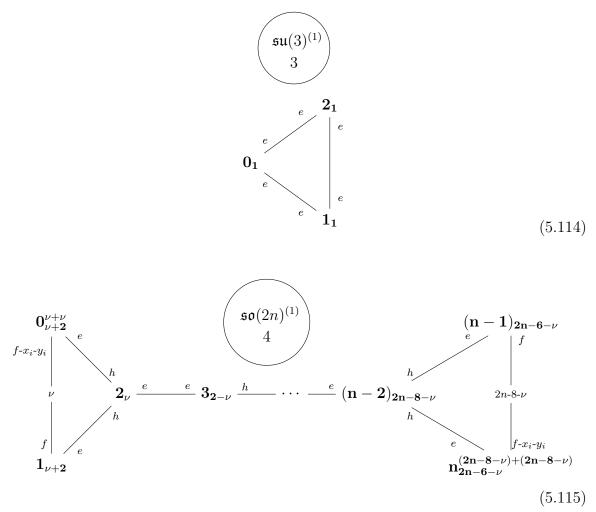
where $0 \le \nu \le 4n$ and $n \ge 2$. For n = 1, we have

where $0 \le \nu \le 4$.

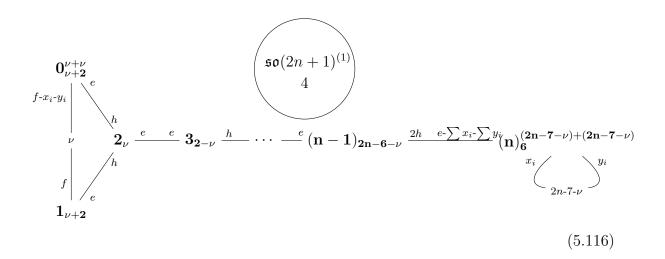


where $0 \le \nu \le 4n + 2$ and $n \ge 1$. For n = 0, we claim that the geometry is

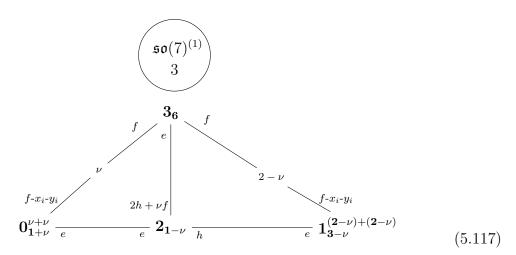
which can be recognized as a limit of $\nu = 1$ phase of (5.112). See Appendix B.1 for a derivation that this is the correct answer.



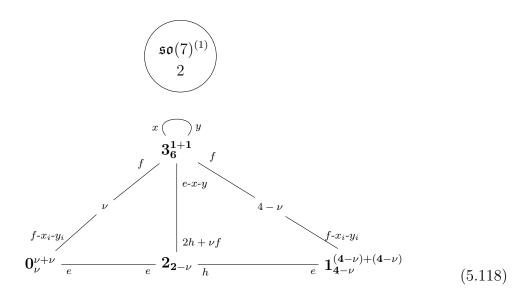
where $0 \le \nu \le 2n - 8$.



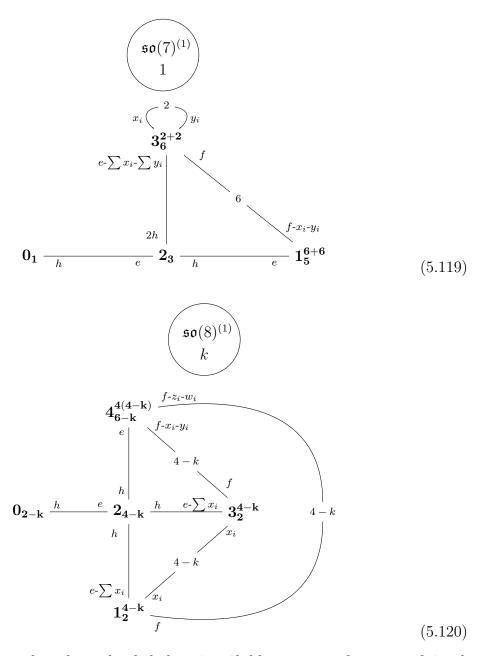
where $0 \le \nu \le 2n - 7$.



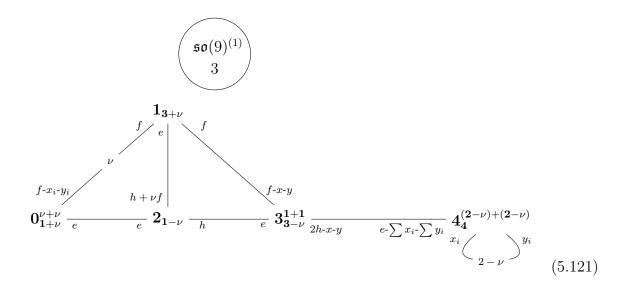
where $0 \le \nu \le 1$.



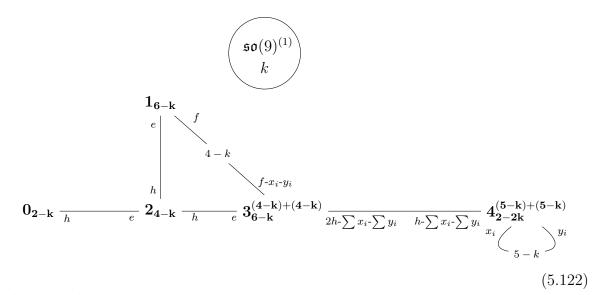
where $0 \le \nu \le 2$.



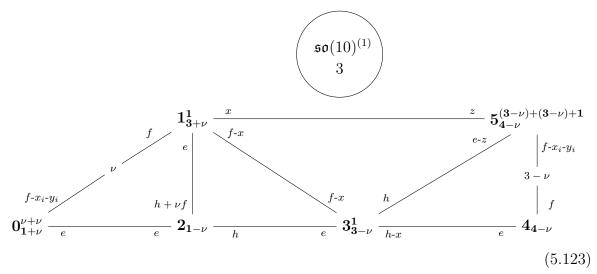
where $1 \le k \le 3$ and we have divided the 16 - 4k blowups into four sets of 4 - k blowups each. We label blowups in the four sets by x_i , y_i , z_i and w_i respectively.



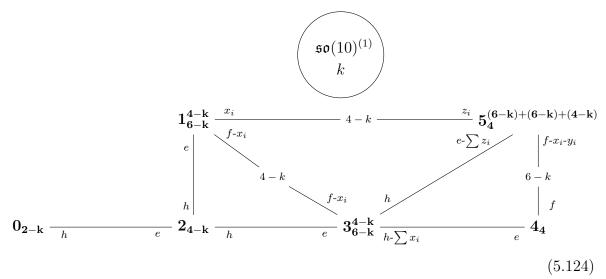
where $0 \le \nu \le 1$.



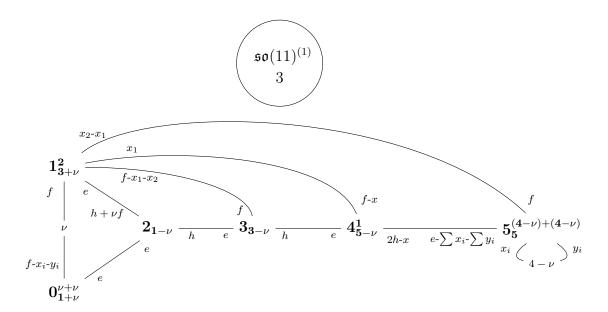
where $1 \leq k \leq 2$.



where $0 \le \nu \le 1$.

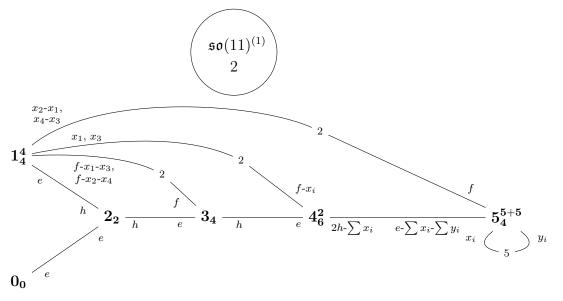


for $1 \leq k \leq 2$.

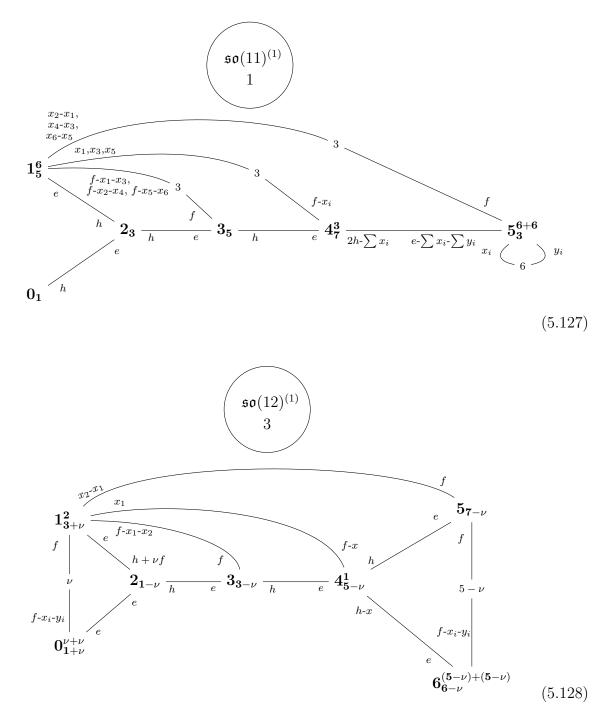


(5.125)

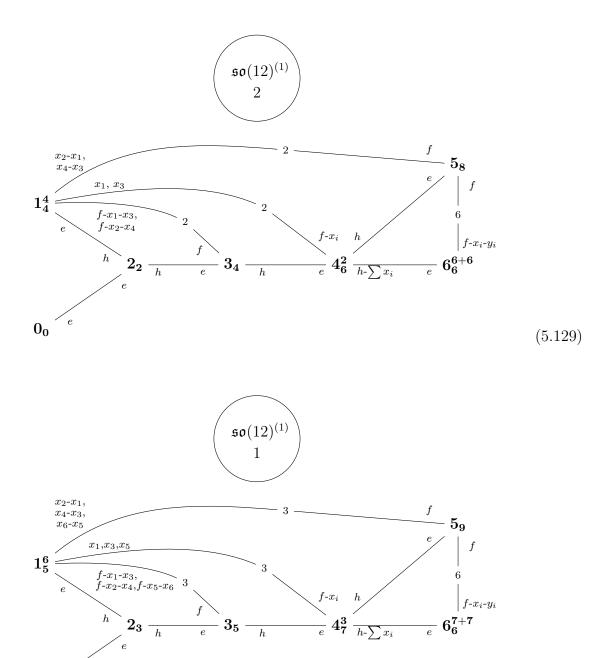
where $0 \le \nu \le 2$.



(5.126)

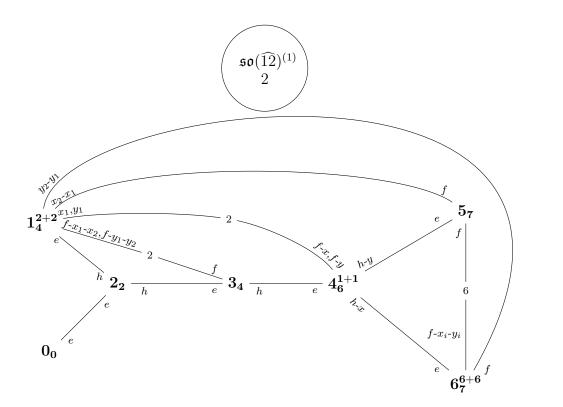


where $0 \le \nu \le 2$.

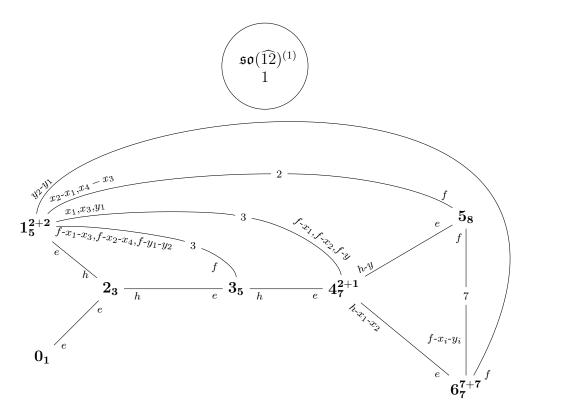


(5.130)

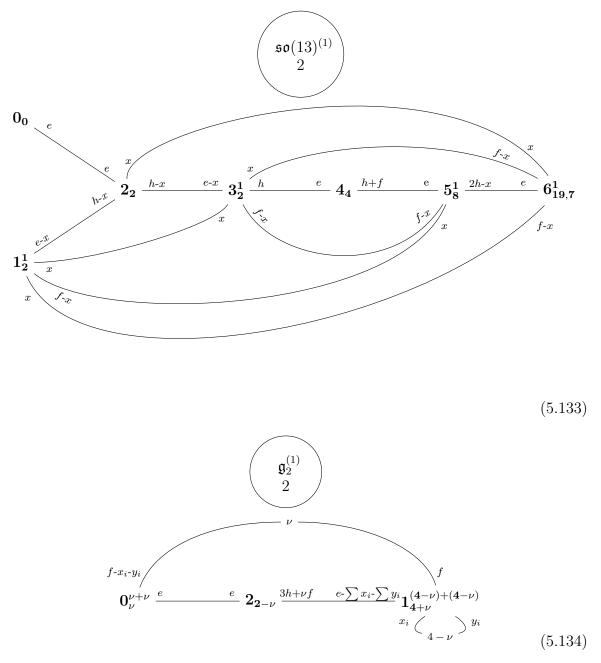
0₁ ^e

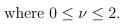


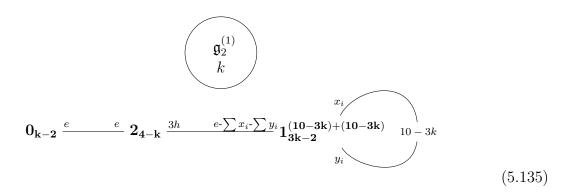
(5.131)



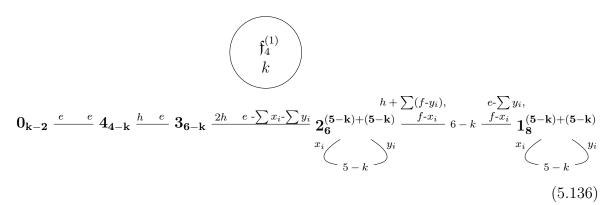
(5.132)



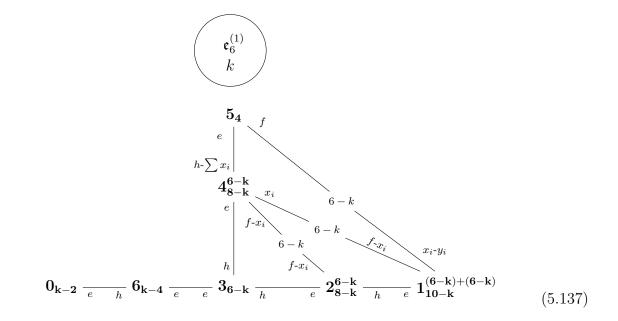




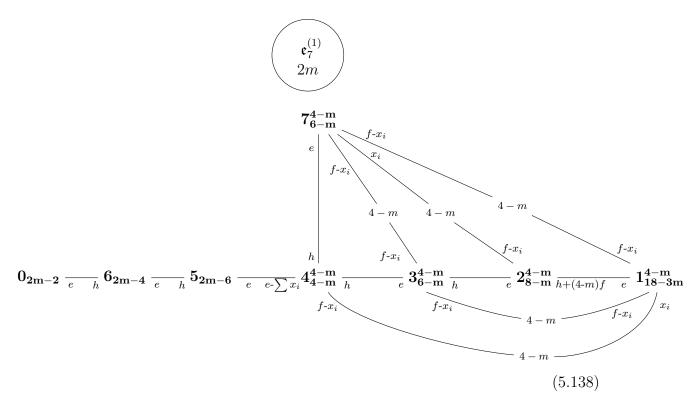
where k = 1, 3.



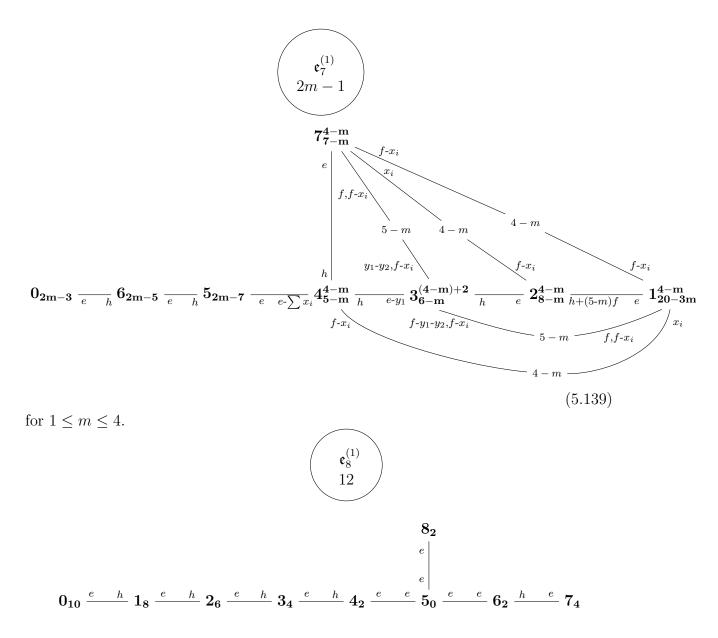
for $1 \le k \le 5$.



for $1 \le k \le 6$.



for $1 \le m \le 4$.



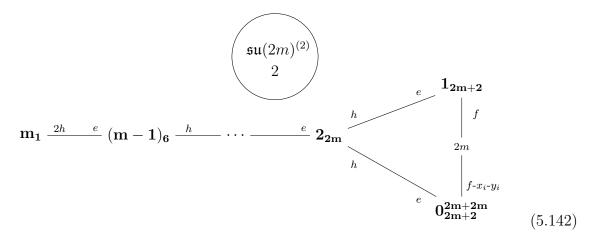
5.2.3 Twisted

In this subsection, we will generalize our results to nodes of the form

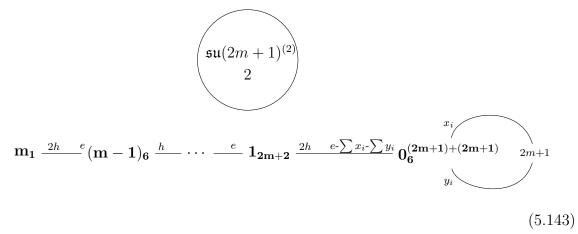
$$\mathfrak{g}_{k}^{(q)}$$
(5.140)

for q > 1 and

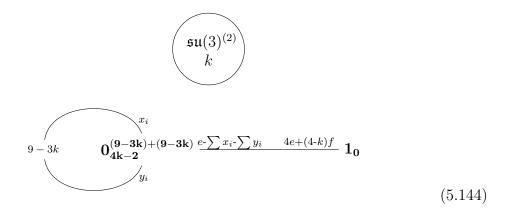
All such nodes are listed in Table 8.



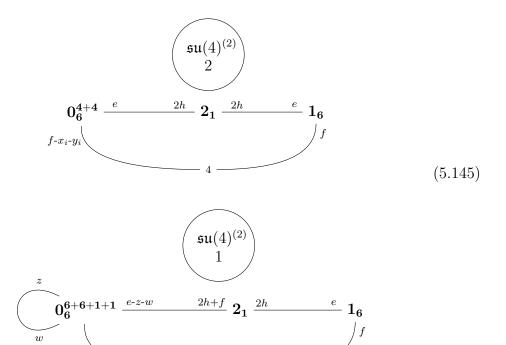
where $m \geq 3$. Notice that the Cartan matrix associated to this geometry is precisely that of $\mathfrak{su}(2m)^{(2)}$. Similar comments hold for all the geometries discussed below in this subsection. For each example below, one can check that $f_a \cdot S_b$ reproduces negative of Cartan matrix of the associated twisted affine algebra $\mathfrak{g}^{(q)}$.



where $m \geq 2$.

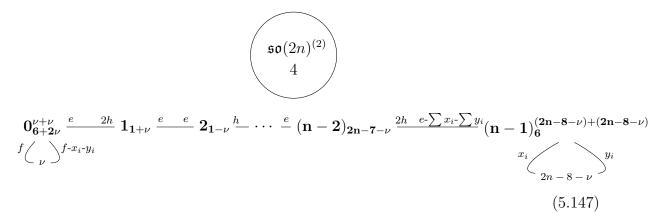


where
$$1 \le k \le 3$$

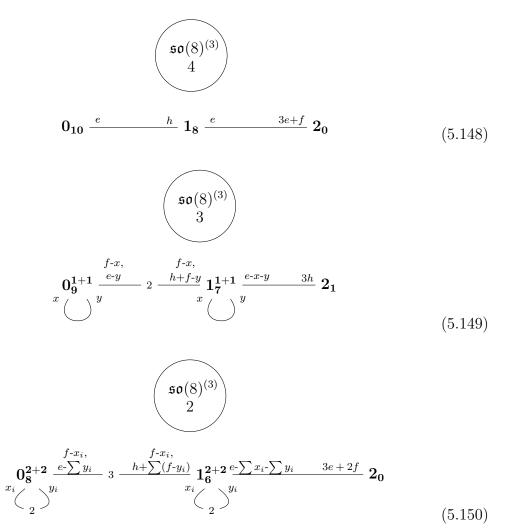


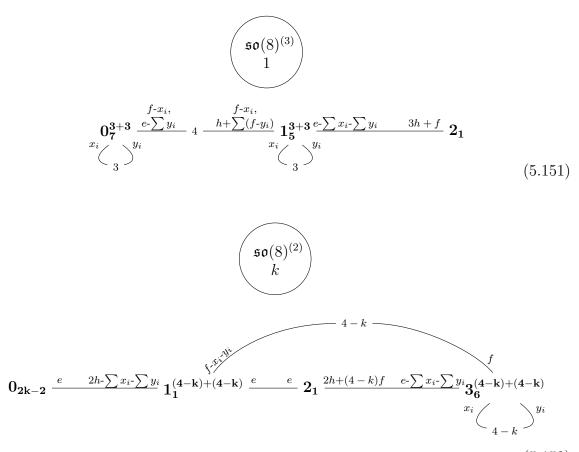


 $f - x_i - y_i$



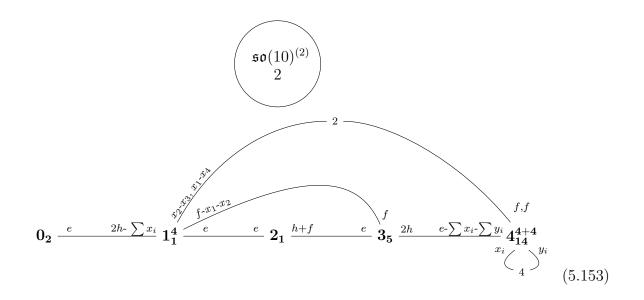
where $0 \le \nu \le 2n - 8$.

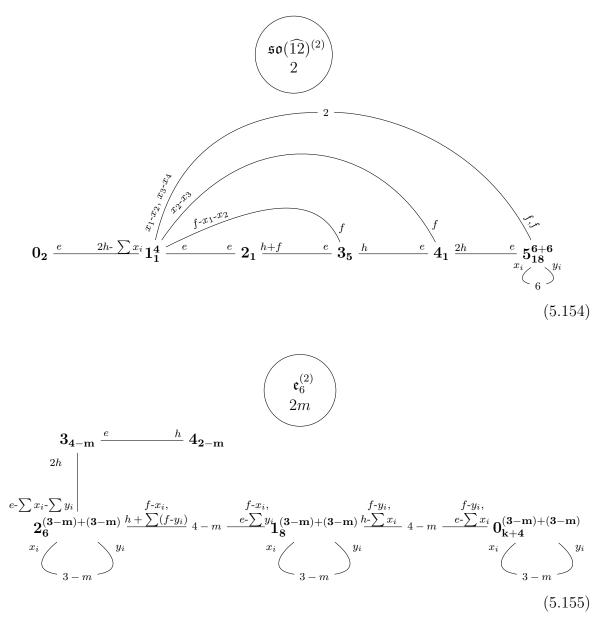




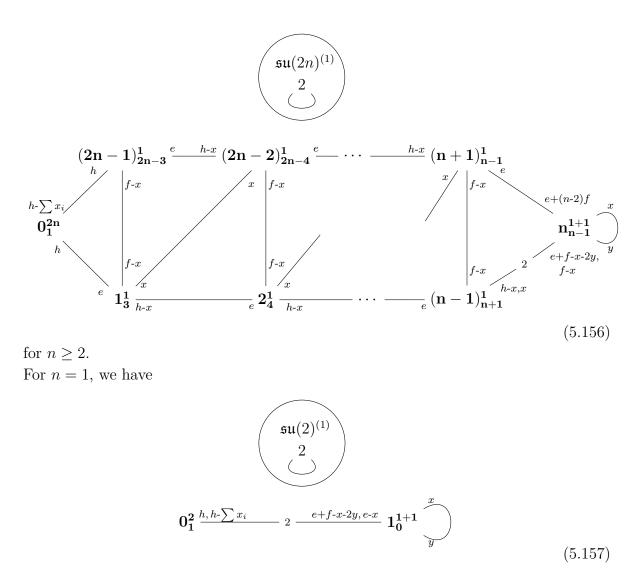
(5.152)

where $1 \leq k \leq 4$.

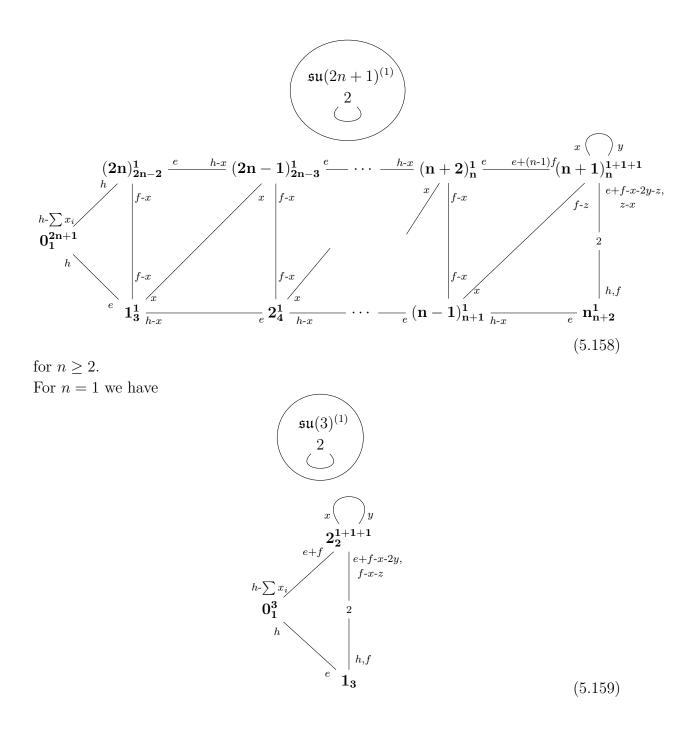




for $1 \leq m \leq 3$.



Now we discuss some examples which are not completely geometric:



For n = 0 we have

Let us now discuss the reasons why the above five examples are not completely geometric. Let us start with (5.160). The geometry for this example contains the -1curve h - x - y and hence an M2 brane wrapping this curve should give rise to a BPS particle. However, this BPS particle cannot appear in the associated 5d KK theory for the following reason. The existence of a particle associated to h - x - y implies that the KK mode, which is associated to the elliptic curve 2h + f - 2x - 2y, decomposes as a bound state of h - x - y and h + f - x - y but this is a contradiction since these two curves do not meet each other and hence there cannot be such a bound state.

Another reasoning is as follows. The volume of f is 2ϕ where ϕ is the Coulomb branch parameter associated to the above surface. On the other hand, the volume of h - x - y is $-\phi$. Requiring non-negative volumes for both curves implies that ϕ must be zero. In other words, there is no direction in the Coulomb branch where all BPS particles have non-negative mass. Thus, this geometry is not *marginal*, in the sense defined by [2], which is a condition that must be satisfied by geometries associated to KK theories.

The precise sense in which the above self-glued \mathbb{F}_1 surface is associated to the KK theory

$$\begin{array}{c}
\mathfrak{su}(1)^{(1)} \\
\overset{2}{\smile} \\
(5.161)
\end{array}$$

is as follows. The Mori cone of the surface is generated by h-x-y, f-x, x, e. However, since the curve h - x - y does not correspond to a BPS particle, the generators of the Mori cone thus do not correspond to the fundamental BPS particles¹⁸ in the associated KK theory (5.161). We propose that the fundamental BPS particles instead correspond to the curves 2h - x - 2y, f - x, x, e. This set of curves satisfies all the properties that

¹⁸We define a fundamental BPS particle to be a BPS particle that cannot arise as a bound state of other BPS particles.

must be satisfied by the generators of the Mori cone of a surface. Thus, it is a complete set which can be consistently associated to fundamental BPS particles. The KK mode can be found as a bound state of 2h - x - 2y and f - x. One can check that this set of proposed BPS particles is marginal in the sense that it allows a direction in Coulomb branch with all BPS particles having non-negative volumes. See also Appendix B.1 where we verify that this description of the KK theory allows the existence of an RG flow to an $\mathcal{N} = 2.5d$ SCFT, which is a fact well-known in the literature.

There are two viewpoints one can take on the relationship between self-glued \mathbb{F}_1 and the KK theory (5.161). The first is that indeed compactifying M-theory on this surface leads to the KK theory (5.161), but the compactification has some extra ingredients which account for the mismatch between the set of Mori cone generators and the set of fundamental BPS particles¹⁹. The other viewpoint is that the relationship with selfglued \mathbb{F}_1 has no deep meaning and is probably a red herring. At the time of writing of this paper, we do not know which of these two viewpoints, or if either of these two viewpoints, is the correct one. We leave this issue for future exploration, and only use the relationship between the two as an algebraic tool to build a formalism for KK theories from which one can explicitly perform RG flows to 5d SCFTs.

Now let us discuss the non-geometric nature of the KK theories

$$\overset{\mathfrak{su}(m)^{(1)}}{\bigcirc} \tag{5.162}$$

with m > 1. Consider as an example the case of m = 3. The surface S_2 contains a gluing curve e + f - x - 2y and hence there must be a BPS particle associated to it. However, notice that it decomposes as e + f - x - 2y = (e - x - y) + (f - y)such that the components e - x - y and f - y do not intersect each other. This leads to the same problem as discussed above, and we are forced to hypothesize that the fundamental BPS particles are distinct from the generators of Mori cone due to some non-geometric feature in the M-theory compactification. It is also evident that some of the components of the gluing curves in certain surfaces (which are identified with irreducible curves in adjacent surfaces as part of the gluing construction) fail to satisfy the necessary properties of irreducible curves that are described at the beginning of Section 5.1.2.²⁰ Similar comments apply to each of the m > 1 models presented above

¹⁹A similar situation occurs in the frozen phase of F-theory [32], where the set of generators of the Mori cone of the base of a threefold used for compactifying F-theory does not match the set of fundamental BPS strings arising in the associated 6d theory.

²⁰For example, in the case m = 3, one can see that the surface 2_0^{1+1+1} contains a curve class

should be regarded as an algebraic proposal which retains many of the features of the local threefolds that seem to be necessary to compute RG flows to 5d SCFTs.

Similar comments apply to (5.107) and (5.108), and they are also not conventionally geometric.

5.3 Gluing rules between two gauge theoretic nodes

In this section we will describe how to glue the surfaces $S_{a,\alpha}$ corresponding to a node α to the surfaces $S_{b,\beta}$ corresponding to another node β if there is an edge between α and β . The gluing rules are different for different kinds of edges between the two nodes. It turns out that the gluing rules between α and β are insensitive to the values of $\Omega^{\alpha\alpha}$ and $\Omega^{\beta\beta}$. This was also true for all of the cases studied in [4]. For this reason, we will often suppress the data of $\Omega^{\alpha\alpha}$ and $\Omega^{\beta\beta}$ in this subsection.

As a preface to the following subsections, we re-emphasize that the gluing rules must be compatible with the general consistency conditions described in Section 5.1.2, and those that do not must again be regarded, most conservatively, as an algebraic proposal that retains certain salient features of conventional smooth threefold geometries. The basic, underlying hypothesis of the gluing rules is that, given a pair of geometries corresponding to circle compactifications of 6d SCFTs, if there exists a consistent gluing of these two nodes along their respective genus one fibers, then there must also exist a mutual gauging of the respective global symmetries of the parent 6d SCFTs that allows the two theories to be coupled together in the sense described in Section 2.

5.3.1 Undirected edges between untwisted algebras

Such edges are displayed in Table 3. The gluing rules for all of these cases except for $\mathfrak{su}(n_{\alpha})^{(1)} - \mathfrak{so}(n_{\beta})^{(1)}$ were first studied in [4]. We are able to reproduce their results using our methods.

Gluing rules for $\mathfrak{sp}(n_{\alpha})_{\theta}^{(1)} - \mathfrak{su}(n_{\beta})^{(1)}$: We can take any geometry with $0 \leq \nu \leq 2n_{\alpha} + 8 - n_{\beta}$ for $\mathfrak{sp}(n_{\alpha})_{\theta}^{(1)}$, and any geometry with $0 \leq \nu \leq 2n_{\beta} - 2n_{\alpha}$ for $\mathfrak{su}(n_{\beta})^{(1)}$. The gluing rules below work irrespective of the value of θ . The gluing rules are:

- $f x_1, x_{n_\beta}$ in $S_{0,\alpha}$ are glued to $f x_1, x_{2n_\alpha}$ in $S_{0,\beta}$.
- $x_i x_{i+1}$ in $S_{0,\alpha}$ is glued to f in $S_{i,\beta}$ for $i = 1, \cdots, n_\beta 1$.
- $x_i x_{i+1}, x_{2n_{\alpha}-i} x_{2n_{\alpha}-i+1}$ in $S_{0,\beta}$ are glued to f, f in $S_{i,\alpha}$ for $i = 1, \dots, n_{\alpha} 1$.

e + f - x - 2y, which is identified with the curve class h in the surface $\mathbf{1}_3$. Since h is irreducible, this implies that e + f - x - 2y must also be irreducible, but this leads to a contradiction (with smoothness) if the usual class f - y remains among the generators of the Mori cone of $\mathbf{2}_0^{\mathbf{1}+\mathbf{1}+\mathbf{1}}$.

• $x_{n_{\alpha}} - x_{n_{\alpha}+1}$ in $S_{0,\beta}$ is glued to f in $S_{n_{\alpha},\alpha}$.

By convention, the first item in the above list of gluing rules displays the gluings in an order. That is, $f - x_1$ in $S_{0,\alpha}$ is glued to $f - x_1$ in $S_{0,\beta}$ and x_{n_β} in $S_{0,\alpha}$ is glued to x_{2n_α} in $S_{0,\beta}$. We will adopt this convention in what follows. All the gluings should be read in the order in which they are written.

Let us label the fiber of the Hirzebruch surface $S_{a,\alpha}$ as $f_{a,\alpha}$ and the fiber of the Hirzebruch surface $S_{b,\beta}$ as $f_{b,\beta}$. According the above gluing rules, $f_{0,\alpha}$ is glued to $f_{0,\beta}-x_1+x_{2n_{\alpha}}+\sum_{i=1}^{n_{\beta}-1}f_{i,\beta}$ where x_1 and $x_{2n_{\alpha}}$ are blowups in $S_{0,\beta}$, and $2\sum_{i=1}^{n_{\alpha}-1}f_{i,\alpha}+f_{n_{\alpha},\alpha}$ is glued to $x_1 - x_{2n_{\alpha}}$ in $S_{0,\beta}$. Combining these two we see that

$$f_{0,\alpha} + 2\sum_{i=1}^{n_{\alpha}-1} f_{i,\alpha} + f_{n_{\alpha},\alpha} \sim \sum_{i=0}^{n_{\beta}-1} f_{i,\beta}$$
(5.163)

thus confirming the gluing rule (5.60) for the torus fibers. In a similar fashion, the reader can verify that (5.60) is satisfied for all the gluing rules that follow.

The theta angle of $\mathfrak{sp}(n_{\alpha})$ is physically irrelevant if $n_{\beta} < 2n_{\alpha} + 8$ and physically relevant if $n_{\beta} = 2n_{\alpha} + 8$. Thus the above gluing rules should allow the isomorphism between (5.100) and (5.101) to extend to the combined geometry for

$$\mathfrak{sp}(n_{\alpha})_{\theta}^{(1)} - \mathfrak{su}(n_{\beta})^{(1)}$$
(5.164)

in the case $n_{\beta} < 2n_{\alpha} + 8$, but not in the case of $n_{\beta} = 2n_{\alpha} + 8$.

To see this for $n_{\beta} < 2n_{\alpha} + 8$, we can go to the flop frame $\nu = 1$ for $\mathfrak{sp}(n_{\alpha})_{\theta}^{(1)}$ without changing the above gluing rules. Then we can implement the map that formed the isomorphism between (5.100) and (5.101). Since the above gluing rules do not interact with blowups living on $S_{n_{\alpha},\alpha}$, the map trivially extends to an isomorphism of the combined geometry associated to (5.164). For $n_{\beta} = 2n_{\alpha} + 8$, we cannot reach $\nu > 0$ frame without changing the above gluing rules. Thus the map implementing isomorphism between (5.100) and (5.101) does not extend to an isomorphism of the combined geometry associated to (5.164).

Gluing rules for $\mathfrak{sp}(n_{\alpha})_{\theta}^{(1)} \longrightarrow \mathfrak{so}(2n_{\beta})^{(1)}$: Here we allow $2n_{\beta} = \widehat{12}$. We can take any geometry with $0 \le \nu \le 2n_{\alpha} + 8 - n_{\beta}$ for $\mathfrak{sp}(n_{\alpha})_{\theta}^{(1)}$, and any geometry with $0 \le \nu \le 2n_{\beta} - 4 - \Omega^{\beta\beta} - n_{\alpha}$ for $\mathfrak{so}(2n_{\beta})^{(1)}$. The gluing rules below work for both values of θ . In the future, if the value of θ is unspecified, then the gluing rules work for both the values. In our present case, the gluing rules are:

• $f - x_1 - x_2$ in $S_{0,\alpha}$ is glued to f in $S_{0,\beta}$.

- $x_i x_{i+1}$ in $S_{0,\alpha}$ is glued to f in $S_{i,\beta}$ for $i = 1, \cdots, n_\beta 1$.
- $x_{n_{\beta-1}}, x_{n_{\beta}}$ in $S_{0,\alpha}$ are glued to $f x_1, y_1$ in $S_{n_{\beta},\beta}$.
- $x_i x_{i+1}, y_{i+1} y_i$ in $S_{n_{\beta},\beta}$ are glued to f, f in $S_{i,\alpha}$ for $i = 1, \dots, n_{\alpha} 1$.
- $x_{n_{\alpha}} y_{n_{\alpha}}$ in $S_{n_{\beta},\beta}$ is glued to f in $S_{n_{\alpha},\alpha}$.

To show that the theta angle is irrelevant for $n_{\beta} < 2n_{\alpha} + 8$, we first notice that we can go to the flop frame $\nu = 1$ for $\mathfrak{sp}(n_{\alpha})^{(1)}_{\theta}$ without changing the above gluing rules. Then the isomorphism between (5.100) and (5.101) extends to an isomorphism of the combined geometry for

$$\mathfrak{sp}(n_{\alpha})_{\theta}^{(1)} - \mathfrak{so}(2n_{\beta})^{(1)}$$

$$(5.165)$$

For $n_{\beta} = 2n_{\alpha} + 8$, the above argument does not work since going to $\nu = 1$ frame changes the gluing rules. However, it turns out that the combined geometries for different θ are flop equivalent up to an outer automorphism of $\mathfrak{so}(2n_{\beta})$. To see this, notice that the combined geometry for (5.165) is flop equivalent to the following geometry. We pick the frame $\nu = 2n_{\alpha} + 8$ for $\mathfrak{sp}(n_{\alpha})^{(1)}_{\theta}$ and $\nu = 2n_{\beta} - 8$ for $\mathfrak{so}(2n_{\beta})^{(1)}$ with the gluing rules being:

- $f x_1 x_2$ in $S_{n_{\alpha},\alpha}$ is glued to f in $S_{n_{\beta},\beta}$.
- $x_i x_{i+1}$ in $S_{n_{\alpha},\alpha}$ is glued to f in $S_{n_{\beta}-i,\beta}$ for $i = 1, \dots, n_{\beta} 1$.
- $x_{n_{\beta-1}}, x_{n_{\beta}}$ in $S_{n_{\alpha},\alpha}$ are glued to $f x_1, y_1$ in $S_{0,\beta}$.
- $x_i x_{i+1}, y_{i+1} y_i$ in $S_{0,\beta}$ are glued to f, f in $S_{n_\alpha i,\alpha}$ for $i = 1, \cdots, n_\alpha 1$.
- $x_{n_{\alpha}} y_{n_{\alpha}}$ in $S_{0,\beta}$ is glued to f in $S_{0,\alpha}$.

Now it is clear that exchanging $f - x_1$ and x_1 interchanges $S_{n_\beta,\beta}$ and $S_{n_\beta-1,\beta}$. Thus the choice of theta angle for $\mathfrak{sp}(n_\alpha)^{(1)}$ is correlated to the choice of an outer automorphism frame of $\mathfrak{so}(2n_\beta)^{(1)}$ for $n_\beta = 2n_\alpha + 8$.

The gluing rules for a configuration having multiple edges are simply obtained by combining the gluing rules mentioned above. We have to just make sure that we never use the same blowup twice. For example, consider the configuration

$$\mathfrak{su}(n_{\gamma})^{(1)} - \mathfrak{sp}(n_{\alpha})^{(1)}_{\theta} - \mathfrak{so}(2n_{\beta})^{(1)}$$
(5.166)

Then we can use any geometry with $0 \leq \nu \leq 2n_{\alpha} + 8 - n_{\beta} - n_{\gamma}$ for $\mathfrak{sp}(n_{\alpha})^{(1)}_{\theta}$, any geometry with $0 \leq \nu \leq 2n_{\beta} - 4 - \Omega^{\beta\beta} - n_{\alpha}$ for $\mathfrak{so}(2n_{\beta})^{(1)}$, and any geometry with $0 \leq \nu \leq 2n_{\gamma} - 2n_{\alpha}$ for $\mathfrak{su}(n_{\gamma})^{(1)}$. The gluing rules for the sub-configuration

$$\mathfrak{sp}(n_{\alpha})_{\theta}^{(1)} - \mathfrak{so}(2n_{\beta})^{(1)}$$
(5.167)

are the same as the ones listed above, while the gluing rules for the sub-configuration

$$\mathfrak{sp}(n_{\alpha})_{\theta}^{(1)} - \mathfrak{su}(n_{\gamma})^{(1)}$$
(5.168)

are as follows:

- $f x_{n_{\beta}+1}, x_{n_{\beta}+n_{\gamma}}$ in $S_{0,\alpha}$ are glued to $f x_1, x_{2n_{\alpha}}$ in $S_{0,\gamma}$.
- $x_{n_{\beta}+i} x_{n_{\beta}+i+1}$ in $S_{0,\alpha}$ is glued to f in $S_{i,\gamma}$ for $i = 1, \dots, n_{\gamma} 1$.
- $x_i x_{i+1}, x_{2n_{\alpha}-i} x_{2n_{\alpha}-i+1}$ in $S_{0,\gamma}$ are glued to f, f in $S_{i,\alpha}$ for $i = 1, \dots, n_{\alpha} 1$.
- $x_{n_{\alpha}} x_{n_{\alpha}+1}$ in $S_{0,\gamma}$ is glued to f in $S_{n_{\alpha},\alpha}$.

In a similar way, by choosing mutually exclusive sets of blowups, we can combine the gluing rules to obtain geometries for graphs with multiple algebras and edges between them. Sometimes some of the blowups are allowed to appear in more than one gluing rules. In such cases, we will explicitly mention such blowups and the configurations in which they can appear in multiple gluing rules.

Gluing rules for $\mathfrak{sp}(n_{\alpha})_{\theta}^{(1)} - \mathfrak{so}(2n_{\beta}+1)^{(1)}$: We can take any geometry with $1 \leq \nu \leq 2n_{\alpha}+8-n_{\beta}$ for $\mathfrak{sp}(n_{\alpha})_{\theta}^{(1)}$, and any geometry with $0 \leq \nu \leq 2n_{\beta}-3-\Omega^{\beta\beta}-n_{\alpha}$ for $\mathfrak{so}(2n_{\beta}+1)^{(1)}$. The gluing rules are:

- $f x_1 x_2$ in $S_{0,\alpha}$ is glued to f in $S_{0,\beta}$.
- $x_i x_{i+1}$ in $S_{0,\alpha}$ is glued to f in $S_{i,\beta}$ for $i = 1, \dots, n_{\beta} 1$.
- $x_{n_{\beta}}, x_{n_{\beta}}$ in $S_{0,\alpha}$ are glued to x_1, y_1 in $S_{n_{\beta},\beta}$.
- $x_{i+1} x_i, y_{i+1} y_i$ in $S_{n_{\beta},\beta}$ are glued to f, f in $S_{i,\alpha}$ for $i = 1, \cdots, n_{\alpha} 1$.
- $f x_{n_{\alpha}}, f y_{n_{\alpha}}$ in $S_{n_{\beta},\beta}$ are glued to $f x_1, x_1$ in $S_{n_{\alpha},\alpha}$.

To show that the theta angle is irrelevant, use the map that exchanges x_1 and $f - x_1$ in $S_{n_{\alpha},\alpha}$. If this is accompanied by $x_i \leftrightarrow y_i$ in $S_{n_{\beta},\beta}$, then the gluing rules remain unchanged.

Consider a configuration of the form

$$\mathfrak{so}(2n_{\gamma}+1)^{(1)} - \mathfrak{sp}(n_{\alpha})_{\theta}^{(1)} - \mathfrak{so}(2n_{\beta}+1)^{(1)}$$
(5.169)

We wish to emphasize that we use the same blowup x_1 on $S_{n_{\alpha},\alpha}$ in the gluing rules associated to both

$$\mathfrak{sp}(n_{\alpha})_{\theta}^{(1)} - \mathfrak{so}(2n_{\beta}+1)^{(1)}$$
(5.170)

and

$$\mathfrak{sp}(n_{\alpha})_{\theta}^{(1)} - \mathfrak{so}(2n_{\gamma}+1)^{(1)}$$
(5.171)

More explicitly, to obtain gluing rules for (5.169), we can take any geometry with $1 \le \nu \le 2n_{\alpha} + 8 - n_{\beta} - n_{\gamma}$ for $\mathfrak{sp}(n_{\alpha})_{\theta}^{(1)}$, any geometry with $0 \le \nu \le 2n_{\beta} - 3 - \Omega^{\beta\beta} - n_{\alpha}$ for $\mathfrak{so}(2n_{\beta}+1)^{(1)}$, and any geometry with $0 \le \nu \le 2n_{\gamma} - 3 - \Omega^{\gamma\gamma} - n_{\alpha}$ for $\mathfrak{so}(2n_{\gamma}+1)^{(1)}$. The gluing rules for (5.170) are those listed above, and the gluing rules for (5.171) are:

- $f x_{n_{\beta}+1} x_{n_{\beta}+2}$ in $S_{0,\alpha}$ is glued to f in $S_{0,\gamma}$.
- $x_{n_{\beta}+i} x_{n_{\beta}+i+1}$ in $S_{0,\alpha}$ is glued to f in $S_{i,\gamma}$ for $i = 1, \cdots, n_{\gamma} 1$.
- $x_{n_{\beta+\gamma}}, x_{n_{\beta+\gamma}}$ in $S_{0,\alpha}$ are glued to x_1, y_1 in $S_{n_{\gamma},\gamma}$.
- $x_{i+1} x_i, y_{i+1} y_i$ in $S_{n_{\gamma},\gamma}$ are glued to f, f in $S_{i,\alpha}$ for $i = 1, \dots, n_{\alpha} 1$.
- $f x_{n_{\alpha}}, f y_{n_{\alpha}}$ in $S_{n_{\gamma},\gamma}$ are glued to $f x_1, x_1$ in $S_{n_{\alpha},\alpha}$.

with the x_1 in $S_{n_{\alpha},\alpha}$ being the same blowup as used in the gluing rules above for (5.170).

However, if we have a third neighbor $\mathfrak{so}(2n_{\delta}+1)^{(1)}$ of $\mathfrak{sp}(n_{\alpha})^{(1)}_{\theta}$, then we must use a second blowup x_2 on $S_{n_{\alpha},\alpha}$. As a consequence, we must choose a geometry with $2 \leq \nu \leq 2n_{\alpha} + 8 - n_{\beta} + n_{\gamma} + n_{\delta}$ for $\mathfrak{sp}(n_{\alpha})^{(1)}_{\theta}$ to obtain the combined geometry for the configuration

Gluing rules for $\mathfrak{sp}(n_{\alpha})_{\theta}^{(1)} \cdots \mathfrak{so}(8)^{(1)}$: We can take any geometry with $0 \leq \nu \leq 2n_{\alpha} + 4$ for $\mathfrak{sp}(n_{\alpha})_{\theta}^{(1)}$, and any geometry with $0 \leq \nu \leq 4 - \Omega^{\beta\beta} - n_{\alpha}$ for $\mathfrak{so}(8)^{(1)}$. The gluing rules are:

- $f x_1 x_2$ in $S_{0,\alpha}$ is glued to f in $S_{0,\beta}$.
- $x_1 x_2$ in $S_{0,\alpha}$ is glued to f in $S_{3,\beta}$.
- $x_2 x_3$ in $S_{0,\alpha}$ is glued to f in $S_{2,\beta}$.
- $x_3 x_4$ in $S_{0,\alpha}$ is glued to f in $S_{1,\beta}$.
- x_3, x_4 in $S_{0,\alpha}$ are glued to $f z_1, w_1$ in $S_{4,\beta}$.
- $z_i z_{i+1}, w_{i+1} w_i$ in $S_{4,\beta}$ are glued to f, f in $S_{i,\alpha}$ for $i = 1, \cdots, n_{\alpha} 1$.
- $z_{n_{\alpha}} w_{n_{\alpha}}$ in $S_{4,\beta}$ is glued to f in $S_{n_{\alpha},\alpha}$.

The theta angle is irrelevant as can be seen in the $\nu = 1$ frame of $\mathfrak{sp}(n_{\alpha})^{(1)}_{\theta}$.

Gluing rules for $\mathfrak{sp}(n_{\alpha})_{\theta}^{(1)} \cdots \mathfrak{so}(7)^{(1)}$: We can take any geometry with $0 \leq \nu \leq 2n_{\alpha} + 4$ for $\mathfrak{sp}(n_{\alpha})_{\theta}^{(1)}$, and any geometry with $0 \leq \nu \leq 8 - 2\Omega^{\beta\beta} - n_{\alpha}$ for $\mathfrak{so}(7)^{(1)}$. The gluing rules are:

- $f x_1 x_2$ in $S_{0,\alpha}$ is glued to f in $S_{0,\beta}$.
- $x_2 x_3$ in $S_{0,\alpha}$ is glued to f in $S_{2,\beta}$.
- $x_1 x_2, x_3 x_4$ in $S_{0,\alpha}$ is glued to f in $S_{3,\beta}$.
- x_3, x_4 in $S_{0,\alpha}$ are glued to $f x_1, y_1$ in $S_{1,\beta}$.
- $x_i x_{i+1}, y_{i+1} y_i$ in $S_{1,\beta}$ are glued to f, f in $S_{i,\alpha}$ for $i = 1, \dots, n_{\alpha} 1$.
- $x_{n_{\alpha}} y_{n_{\alpha}}$ in $S_{1,\beta}$ is glued to f in $S_{n_{\alpha},\alpha}$.

The theta angle is irrelevant as in the last case.

Gluing rules for $\mathfrak{sp}(n_{\alpha})_{\theta}^{(1)} - \mathfrak{g}_{2}^{(1)}$: We can take any geometry with $1 \leq \nu \leq 2n_{\alpha} + 5$ for $\mathfrak{sp}(n_{\alpha})_{\theta}^{(1)}$, and any geometry with $0 \leq \nu \leq 10 - 3\Omega^{\beta\beta} - n_{\alpha}$ for $\mathfrak{g}_{2}^{(1)}$. The gluing rules are:

- $f x_1 x_2$ in $S_{0,\alpha}$ is glued to f in $S_{0,\beta}$.
- $x_2 x_3$ in $S_{0,\alpha}$ is glued to f in $S_{2,\beta}$.
- $x_1 x_2, x_3, x_3$ in $S_{0,\alpha}$ are glued to f, x_1, y_1 in $S_{1,\beta}$.
- $x_{i+1} x_i, y_{i+1} y_i$ in $S_{1,\beta}$ are glued to f, f in $S_{i,\alpha}$ for $i = 1, \dots, n_{\alpha} 1$.

• $f - x_{n_{\alpha}}, f - y_{n_{\alpha}}$ in $S_{1,\beta}$ are glued to $f - x_1, x_1$ in $S_{n_{\alpha},\alpha}$.

The theta angle is irrelevant.

The blowup x_1 in $S_{n_{\alpha},\alpha}$ can be repeated once more if there is another $\mathfrak{g}_2^{(1)}$ neighbor or an $\mathfrak{so}(2n_{\gamma}+1)^{(1)}$ neighbor of $\mathfrak{sp}(n_{\alpha})_{\theta}^{(1)}$. That is, when we consider configurations of the form

$$\mathfrak{g}_2^{(1)} - \mathfrak{sp}(n_\alpha)_\theta^{(1)} - \mathfrak{g}_2^{(1)}$$
(5.173)

or of the form

$$\mathfrak{so}(2n_{\gamma}+1)^{(1)} - \mathfrak{sp}(n_{\alpha})^{(1)}_{\theta} - \mathfrak{g}^{(1)}_{2}$$
(5.174)

As before, if there is a third \mathfrak{g}_2 or $\mathfrak{so}(2n_{\delta}+1)^{(1)}$ neighbor of $\mathfrak{sp}(n_{\alpha})^{(1)}_{\theta}$, then we must use another blowup x_2 on $S_{n_{\alpha},\alpha}$ for the gluing rules corresponding to this neighbor. **Gluing rules for** $\mathfrak{su}(n_{\alpha})^{(1)} - \mathfrak{su}(n_{\beta})^{(1)}$: Here we allow $n_{\alpha} = \hat{n}_{\alpha}$ and $n_{\alpha} = \tilde{6}$. We can take any geometry with $0 \leq \nu \leq 2n_{\alpha} - n_{\beta}$ for $\mathfrak{su}(n_{\alpha})^{(1)}$, and any geometry with $0 \leq \nu \leq 2n_{\beta} - n_{\alpha}$ for $\mathfrak{su}(n_{\beta})^{(1)}$. The gluing rules are:

- $f x_1, x_{n_\beta}$ in $S_{0,\alpha}$ are glued to $f x_1, x_{n_\alpha}$ in $S_{0,\beta}$.
- $x_i x_{i+1}$ in $S_{0,\alpha}$ is glued to f in $S_{i,\beta}$ for $i = 1, \dots, n_{\beta} 1$.
- $x_i x_{i+1}$ in $S_{0,\beta}$ is glued to f in $S_{i,\alpha}$ for $i = 1, \dots, n_{\alpha} 1$.

Gluing rules for $\mathfrak{su}(n_{\alpha})^{(1)} - 2 - \mathfrak{so}(2n_{\beta})^{(1)}$: We can take any geometry with $n_{\beta} \leq \nu \leq 2n_{\alpha} - n_{\beta}$ for $\mathfrak{su}(n_{\alpha})^{(1)}$, and any geometry with $0 \leq \nu \leq 2n_{\beta} - 8 - n_{\alpha}$ for $\mathfrak{so}(2n_{\beta})^{(1)}$. The gluing rules are:

- $f x_1 x_2$, $f y_1 y_2$ in $S_{0,\alpha}$ are glued to f, f in $S_{0,\beta}$.
- $x_i x_{i+1}, y_i y_{i+1}$ in $S_{0,\alpha}$ are glued to f, f in $S_{i,\beta}$ for $i = 1, \dots, n_\beta 1$.
- $x_{n_{\beta}-1}, x_{n_{\beta}}, y_{n_{\beta}-1}, y_{n_{\beta}}$ in $S_{0,\alpha}$ are glued to $f x_1, y_1, f y_{n_{\alpha}}, x_{n_{\alpha}}$ in $S_{n_{\beta},\beta}$.
- $x_i x_{i+1}, y_{i+1} y_i$ in $S_{n_{\beta},\beta}$ are glued to f, f in $S_{i,\alpha}$ for $i = 1, \cdots, n_{\alpha} 1$.

Gluing rules for $\mathfrak{su}(n_{\alpha})^{(1)} - 2 - \mathfrak{so}(2n_{\beta} + 1)^{(1)}$: We can take any geometry with $n_{\beta} \leq \nu \leq 2n_{\alpha} - n_{\beta} - 1$ for $\mathfrak{su}(n_{\alpha})^{(1)}$, and any geometry with $0 \leq \nu \leq 2n_{\beta} - 7 - n_{\alpha}$ for $\mathfrak{so}(2n_{\beta})^{(1)}$. The (non-geometric) gluing rules are:

• $f - x_1 - x_2$, $f - y_1 - y_2$ in $S_{0,\alpha}$ are glued to f, f in $S_{0,\beta}$.

- $x_i x_{i+1}, y_i y_{i+1}$ in $S_{0,\alpha}$ are glued to f, f in $S_{i,\beta}$ for $i = 1, \dots, n_\beta 1$.
- $x_{n_{\beta}} x_{n_{\beta}+1}, x_{n_{\beta}} x_{n_{\beta}+1}, y_{n_{\beta}}, y_{n_{\beta}}, x_{n_{\beta}+1}, x_{n_{\beta}+1}$ in $S_{0,\alpha}$ are glued to $f, f, x_1, y_1, f x_{n_{\alpha}}, f y_{n_{\alpha}}$ in $S_{n_{\beta},\beta}$.
- $x_{i+1} x_i, y_{i+1} y_i$ in $S_{n_{\beta},\beta}$ are glued to f, f in $S_{i,\alpha}$ for $i = 1, \cdots, n_{\alpha} 1$.

Gluing rules for $\mathfrak{su}(2)^{(1)} \cdots \mathfrak{so}(7)^{(1)}$: We must take the geometry with $\nu = 0$ for $\mathfrak{su}(2)^{(1)}$, and we can take any geometry with $0 \le \nu \le 7 - 2\Omega^{\beta\beta}$ for $\mathfrak{so}(7)^{(1)}$. The gluing rules are:

- $f x_1 x_2$ in $S_{0,\alpha}$ is glued to f in $S_{0,\beta}$.
- $x_2 x_3$ in $S_{0,\alpha}$ is glued to f in $S_{2,\beta}$.
- $x_1 x_2, x_3 x_4$ in $S_{0,\alpha}$ is glued to f in $S_{3,\beta}$.
- x_3, x_4 in $S_{0,\alpha}$ are glued to $f x_1, y_1$ in $S_{1,\beta}$.
- $x_1 y_1$ in $S_{1,\beta}$ is glued to f in $S_{1,\alpha}$.

Gluing rules for $\mathfrak{su}(2)^{(1)} - \mathfrak{g}_2^{(1)}$: We must take the geometry with $\nu = 1$ for $\mathfrak{su}(2)^{(1)}$, and any geometry with $0 \le \nu \le 9 - 3\Omega^{\beta\beta}$ for $\mathfrak{g}_2^{(1)}$. The gluing rules are:

- $f x_1 x_2$ in $S_{0,\alpha}$ is glued to f in $S_{0,\beta}$.
- $x_2 x_3$ in $S_{0,\alpha}$ is glued to f in $S_{2,\beta}$.
- $x_1 x_2, x_3, x_3$ in $S_{0,\alpha}$ are glued to f, x_1, y_1 in $S_{1,\beta}$.
- $f x_1, f y_1$ in $S_{1,\beta}$ are glued to $f x_1, x_1$ in $S_{1,\alpha}$.

There is another possibility appearing in the twisted case that involves an undirected edge between two untwisted algebras. This possibility is

$$\begin{array}{cccc}
\mathfrak{su}(n_{\alpha})^{(1)} & \mathfrak{su}(n_{\beta})^{(1)} \\
& 2 & & \\
& & \\
& & \\
& & \\
\end{array} \tag{5.175}$$

and it is displayed in Table 9. The gluing rules for this case are the same as the gluing rules for

$$\mathfrak{su}(n_{\alpha})^{(1)} - \mathfrak{su}(n_{\beta})^{(1)}$$
(5.176)

presented above.

5.3.2 Undirected edges between a twisted algebra and an untwisted algebra

Now let us provide gluing rules for those cases in Table 9 in which both the nodes have non-trivial gauge algebras associated to them, such that at least one of the gauge algebras is twisted.

Gluing rules for $\mathfrak{sp}(n_{\alpha})_{\theta}^{(1)} - \mathfrak{so}(2n_{\beta})^{(2)}$: Here we allow $2n_{\beta} = \widehat{12}$. We can take any geometry with $1 \leq \nu \leq 2n_{\alpha} + 8 - n_{\beta}$ for $\mathfrak{sp}(n_{\alpha})_{\theta}^{(1)}$, and any geometry with $0 \leq \nu \leq 2n_{\beta} - 4 - \Omega^{\beta\beta} - n_{\alpha}$ for $\mathfrak{so}(2n_{\beta})^{(2)}$. The gluing rules are:

- $f x_1 x_2, x_1 x_2$ in $S_{0,\alpha}$ are glued to f, f in $S_{0,\beta}$.
- $x_i x_{i+1}$ in $S_{0,\alpha}$ is glued to f in $S_{i-1,\beta}$ for $i = 2, \cdots, n_{\beta} 1$.
- $x_{n_{\beta}}, x_{n_{\beta}}$ in $S_{0,\alpha}$ are glued to x_1, y_1 in $S_{n_{\beta}-1,\beta}$.
- $x_{i+1} x_i, y_{i+1} y_i$ in $S_{n_\beta 1,\beta}$ are glued to f, f in $S_{i,\alpha}$ for $i = 1, \cdots, n_\alpha 1$.
- $f x_{n_{\alpha}}, f y_{n_{\alpha}}$ in $S_{n_{\beta}-1,\beta}$ are glued to $f x_1, x_1$ in $S_{n_{\alpha},\alpha}$.

The theta angle can be seen to be irrelevant by using the blowup x_1 on $S_{n_{\alpha},\alpha}$. The blowup x_1 in $S_{n_{\alpha},\alpha}$ can be used in gluing rules corresponding to one more neighbor of the form $\mathfrak{so}(2n_{\gamma}+1)^{(1)}$, $\mathfrak{g}_2^{(1)}$ or $\mathfrak{so}(2n_{\gamma})^{(2)}$ of $\mathfrak{sp}(n_{\alpha})_{\theta}^{(1)}$.

The fact that $n_{\beta} = 2n_{\alpha} + 8$ is not allowed manifests in the above gluing rules. The total number of blowups carried by $S_{0,\alpha}$ is at max $2n_{\alpha} + 7$ but the gluing rules require the presence of $2n_{\alpha} + 8$ blowups on $S_{0,\alpha}$. See the discussion around (3.36) for an explanation of this restriction.

Gluing rules for $\mathfrak{su}(n_{\alpha})^{(1)} - 2 - \mathfrak{so}(2n_{\beta})^{(2)}$: We can take any geometry with $n_{\beta} - 1 \leq \nu \leq 2n_{\alpha} - n_{\beta} - 1$ for $\mathfrak{su}(n_{\alpha})^{(1)}$, and any geometry with $0 \leq \nu \leq 2n_{\beta} - 8 - n_{\alpha}$ for $\mathfrak{so}(2n_{\beta})^{(1)}$. The (non-geometric) gluing rules are:

- $f x_1 x_2, x_1 x_2, f x_1 y_1, x_1 y_1$ in $S_{0,\alpha}$ are glued to f, f, f, f in $S_{0,\beta}$.
- $x_{i+1} x_{i+2}, y_i y_{i+1}$ in $S_{0,\alpha}$ are glued to f, f in $S_{i,\beta}$ for $i = 1, \dots, n_{\beta} 2$.
- $x_{n_{\beta}} x_{n_{\beta}+1}, x_{n_{\beta}} x_{n_{\beta}+1}, y_{n_{\beta}}, y_{n_{\beta}}, x_{n_{\beta}+1}, x_{n_{\beta}+1}$ in $S_{0,\alpha}$ are glued to $f, f, x_1, y_1, f x_{n_{\alpha}}, f y_{n_{\alpha}}$ in $S_{n_{\beta},\beta}$.
- $x_i x_{i+1}, y_{i+1} y_i$ in $S_{n_\beta,\beta}$ are glued to f, f in $S_{i,\alpha}$ for $i = 1, \cdots, n_\alpha 1$.

5.3.3 Directed edges

Now we move onto gluing rules for edges listed in Table 10.

Gluing rules for $\mathfrak{sp}(n_{\alpha})^{(1)} - 2 \to \mathfrak{so}(2n_{\beta})^{(1)}$: We can take any geometry with $0 \leq \nu \leq 2n_{\alpha} + 8 - 2n_{\beta}$ for $\mathfrak{sp}(n_{\alpha})^{(1)}$, and any geometry with $0 \leq \nu \leq 2n_{\beta} - 4 - \Omega^{\beta\beta} - n_{\alpha}$ for $\mathfrak{so}(2n_{\beta})^{(1)}$. The gluing rules are:

- $x_{n_{\beta}-1} x_{n_{\beta}+1}, x_{n_{\beta}} x_{n_{\beta}+2}$ in $S_{0,\alpha}$ are glued to f, f in $S_{0,\beta}$.
- $x_{n_{\beta}-i}-x_{n_{\beta}-i+1}, x_{n_{\beta}+i}-x_{n_{\beta}+i+1}$ in $S_{0,\alpha}$ are glued to f, f in $S_{i,\beta}$ for $i=1,\cdots,n_{\beta}-1$.
- $f x_1 x_2$ in $S_{0,\alpha}$ is glued to f in $S_{n_\beta,\beta}$. $x_{2n_\beta-1}$ in $S_{0,\alpha}$ is glued to $f x_1$ in $S_{n_\beta,\beta}$. x_{2n_β} in $S_{0,\alpha}$ is glued to y_1 in $S_{n_\beta,\beta}$.
- $x_i x_{i+1}, y_{i+1} y_i$ in $S_{n_\beta,\beta}$ are glued to f, f in $S_{i,\alpha}$ for $i = 1, \cdots, n_\alpha 1$.
- $x_{n_{\alpha}} y_{n_{\alpha}}$ in $S_{n_{\beta},\beta}$ is glued to f in $S_{n_{\alpha},\alpha}$.

From this case onward, we are dropping the subscript θ on $\mathfrak{sp}(n)^{(1)}$ whenever theta angle is not physically relevant. In such cases, the gluing rules will work uniformly for both values of θ and using arguments used earlier in the paper, the reader can easily check that the combined geometries descending from different values of theta angle are indeed isomorphic.

Gluing rules for $\mathfrak{sp}(n_{\alpha})^{(1)} - 2 \to \mathfrak{so}(2n_{\beta}+1)^{(1)}$: We can take any geometry with $1 \leq \nu \leq 2n_{\alpha}+7-2n_{\beta}$ for $\mathfrak{sp}(n_{\alpha})^{(1)}$, and any geometry with $0 \leq \nu \leq 2n_{\beta}-3-\Omega^{\beta\beta}-n_{\alpha}$ for $\mathfrak{so}(2n_{\beta}+1)^{(1)}$. The (non-geometric) gluing rules are:

- $x_{n_{\beta}} x_{n_{\beta}+2}, x_{n_{\beta}+1} x_{n_{\beta}+3}$ in $S_{0,\alpha}$ are glued to f, f in $S_{0,\beta}$.
- $x_{n_{\beta}-i+1} x_{n_{\beta}-i+2}, x_{n_{\beta}+i+1} x_{n_{\beta}+i+2}$ in $S_{0,\alpha}$ are glued to f, f in $S_{i,\beta}$ for $i = 1, \dots, n_{\beta} 1$.
- $f x_1 x_2, x_1 x_2$ in $S_{0,\alpha}$ are glued to f, f in $S_{n_\beta,\beta}$. $x_{2n_\beta+1}$ in $S_{0,\alpha}$ is glued to x_1 in $S_{n_\beta,\beta}$. $x_{2n_\beta+1}$ in $S_{0,\alpha}$ is glued to y_1 in $S_{n_\beta,\beta}$.
- $x_{i+1} x_i, y_{i+1} y_i$ in $S_{n_\beta,\beta}$ are glued to f, f in $S_{i,\alpha}$ for $i = 1, \cdots, n_\alpha 1$.
- $f x_{n_{\alpha}}$ in $S_{n_{\beta},\beta}$ is glued to x_1 in $S_{n_{\alpha},\alpha}$. $f y_{n_{\alpha}}$ in $S_{n_{\beta},\beta}$ is glued to $f x_1$ in $S_{n_{\alpha},\alpha}$.

Notice that the blowup x_1 in $S_{n_{\alpha},\alpha}$ can be used for gluing $\mathfrak{sp}(n_{\alpha})^{(1)}$ to one more neighbor, that is in configurations of the following form

$$\mathfrak{so}(2n_{\gamma}+1)^{(1)} - \mathfrak{sp}(n_{\alpha})^{(1)} - 2 \to \mathfrak{so}(2n_{\beta}+1)^{(1)}$$
 (5.177)

$$\mathfrak{g}_2^{(1)} \longrightarrow \mathfrak{sp}(n_\alpha)^{(1)} - 2 \to \mathfrak{so}(2n_\beta + 1)^{(1)}$$
(5.178)

$$\mathfrak{so}(2n_{\gamma})^{(2)} - \mathfrak{sp}(n_{\alpha})^{(1)} - 2 \to \mathfrak{so}(2n_{\beta} + 1)^{(1)}$$

$$(5.179)$$

but cannot be used for gluing $\mathfrak{sp}(n_{\alpha})^{(1)}$ to two more neighbors.

Gluing rules for $\mathfrak{sp}(n_{\alpha})^{(1)} - 2 \to \mathfrak{so}(2n_{\beta})^{(2)}$: We can take any geometry with $1 \leq \nu \leq 2n_{\alpha} + 7 - 2n_{\beta}$ for $\mathfrak{sp}(n_{\alpha})^{(1)}$, and any geometry with $0 \leq \nu \leq 2n_{\beta} - 8 - n_{\alpha}$ for $\mathfrak{so}(2n_{\beta})^{(2)}$. The (non-geometric) gluing rules are:

- $x_{n_{\beta}} x_{n_{\beta}+2}, x_{n_{\beta}+1} x_{n_{\beta}+3}, x_{n_{\beta}} x_{n_{\beta}+1}, x_{n_{\beta}+2} x_{n_{\beta}+3}$ in $S_{0,\alpha}$ are glued to f, f, f, f in $S_{0,\beta}$.
- $x_{n_{\beta}-i}-x_{n_{\beta}-i+1}, x_{n_{\beta}+i+2}-x_{n_{\beta}+i+3}$ in $S_{0,\alpha}$ are glued to f, f in $S_{i,\beta}$ for $i = 1, \cdots, n_{\beta}-2$.
- $f x_1 x_2, x_1 x_2$ in $S_{0,\alpha}$ are glued to f, f in $S_{n_\beta 1,\beta}$. $x_{2n_\beta + 1}$ in $S_{0,\alpha}$ is glued to x_1 in $S_{n_\beta 1,\beta}$. $x_{2n_\beta + 1}$ in $S_{0,\alpha}$ is glued to y_1 in $S_{n_\beta 1,\beta}$.
- $x_{i+1} x_i, y_{i+1} y_i$ in $S_{n_\beta 1,\beta}$ are glued to f, f in $S_{i,\alpha}$ for $i = 1, \dots, n_\alpha 1$.
- $f x_{n_{\alpha}}$ in $S_{n_{\beta}-1,\beta}$ is glued to x_1 in $S_{n_{\alpha},\alpha}$. $f y_{n_{\alpha}}$ in $S_{n_{\beta},\beta}$ is glued to $f x_1$ in $S_{n_{\alpha},\alpha}$.

The blowup x_1 in $S_{n_{\alpha},\alpha}$ can be used to glue $\mathfrak{sp}(n_{\alpha})^{(1)}$ to exactly one more neighboring node connected to it by an undirected edge. The neighboring node can carry $\mathfrak{so}(2n_{\gamma}+1)^{(1)}$, $\mathfrak{g}_2^{(1)}$ or $\mathfrak{so}(2n_{\gamma})^{(2)}$.

The fact that $n_{\beta} = n_{\alpha} + 4$ is not allowed manifests in the above gluing rules. The total number of blowups carried by $S_{0,\alpha}$ is at max $2n_{\alpha} + 7$ but the gluing rules require the presence of $2n_{\alpha} + 9$ blowups on $S_{0,\alpha}$. See the discussion around (3.37) for an explanation of this restriction.

Gluing rules for $\mathfrak{sp}(n_{\alpha})^{(1)} \to \mathfrak{so}(7)^{(1)}$: We can take any geometry with $0 \leq \nu \leq 2n_{\alpha}$ for $\mathfrak{sp}(n_{\alpha})^{(1)}$, and any geometry with $0 \leq \nu \leq 2-n_{\alpha}$ for $\mathfrak{so}(7)^{(1)}$. The gluing rules are:

• $x_3 - x_5, x_4 - x_6$ in $S_{0,\alpha}$ are glued to f, f in $S_{0,\beta}$.

- $f x_1 x_2, x_7, x_8$ in $S_{0,\alpha}$ are glued to $f, f x_1, y_1$ in $S_{1,\beta}$.
- $x_2 x_3, x_6 x_7$ in $S_{0,\alpha}$ are glued to f, f in $S_{2,\beta}$.
- $x_1 x_2, x_3 x_4, x_5 x_6, x_7 x_8$ in $S_{0,\alpha}$ are glued to f, f, f, f in $S_{3,\beta}$.
- $x_i x_{i+1}, y_{i+1} y_i$ in $S_{1,\beta}$ are glued to f, f in $S_{i,\alpha}$ for $i = 1, \cdots, n_{\alpha} 1$.
- $x_{n_{\alpha}} y_{n_{\alpha}}$ in $S_{1,\beta}$ is glued to f in $S_{n_{\alpha},\alpha}$.

Gluing rules for $\mathfrak{sp}(1)^{(1)} - 2 \longrightarrow \mathfrak{g}_2^{(1)}$: We can take any geometry with $1 \le \nu \le 3$ for $\mathfrak{sp}(1)^{(1)}$. The (non-geometric) gluing rules are:

- $x_3 x_5, x_4 x_6$ in $S_{0,\alpha}$ are glued to f, f in $S_{0,\beta}$.
- $x_2 x_3, x_6 x_7$ in $S_{0,\alpha}$ are glued to f, f in $S_{2,\beta}$.
- $f x_1 x_2, x_1 x_2, x_3 x_4, x_5 x_6, x_7, x_7$ in $S_{0,\alpha}$ are glued to f, f, f, f, x_1, y_1 in $S_{1,\beta}$.
- $f x_1, x_1$ in $S_{1,\alpha}$ are glued to $f x_1, f y_1$ in $S_{1,\beta}$.

Notice that the blowup x_1 in $S_{1,\alpha}$ can be used in gluing rules corresponding to exactly one more neighbor of $\mathfrak{sp}(1)^{(1)}$ carrying algebra $\mathfrak{so}(2n_{\gamma}+1)^{(1)}$ or $\mathfrak{so}(2n_{\gamma})^{(2)}$.

Gluing rules for $\mathfrak{sp}(n_{\alpha})^{(1)} - \mathfrak{s} \to \mathfrak{so}(2n_{\beta})^{(1)}$: We can take any geometry with $0 \leq \nu \leq 2n_{\alpha} + 8 - 3n_{\beta}$ for $\mathfrak{sp}(n_{\alpha})^{(1)}$, and any geometry with $0 \leq \nu \leq 2n_{\beta} - 8 - n_{\alpha}$ for $\mathfrak{so}(2n_{\beta})^{(1)}$. The gluing rules are:

- $f x_1 x_2, x_{2n_{\beta}-1} x_{2n_{\beta}+1}, x_{2n_{\beta}} x_{2n_{\beta}+2}$ in $S_{0,\alpha}$ are glued to f, f, f in $S_{0,\beta}$.
- $x_i x_{i+1}, x_{2n_\beta i} x_{2n_\beta i+1}, x_{2n_\beta + i} x_{2n_\beta + i+1}$ in $S_{0,\alpha}$ are glued to f, f, f in $S_{i,\beta}$ for $i = 1, \cdots, n_\beta 1$.
- $x_{n_{\beta}-1} x_{n_{\beta}+1}, x_{n_{\beta}} x_{n_{\beta}+2}, x_{3n_{\beta}-1}, x_{3n_{\beta}}$ in $S_{0,\alpha}$ are glued to $f, f, f x_1, y_1$ in $S_{n_{\beta},\beta}$.
- $x_i x_{i+1}, y_{i+1} y_i$ in $S_{n_\beta,\beta}$ are glued to f, f in $S_{i,\alpha}$ for $i = 1, \cdots, n_\alpha 1$.
- $x_{n_{\alpha}} y_{n_{\alpha}}$ in $S_{n_{\beta},\beta}$ is glued to f in $S_{n_{\alpha},\alpha}$.

Gluing rules for $\mathfrak{sp}(n_{\alpha})^{(1)} - \mathfrak{s} \to \mathfrak{so}(2n_{\beta}+1)^{(1)}$: We can take any geometry with $1 \leq \nu \leq 2n_{\alpha}+7-3n_{\beta}$ for $\mathfrak{sp}(n_{\alpha})^{(1)}$, and any geometry with $0 \leq \nu \leq 2n_{\beta}-7-n_{\alpha}$ for $\mathfrak{so}(2n_{\beta}+1)^{(1)}$. The (non-geometric) gluing rules are:

- $f x_1 x_2, x_{2n_\beta} x_{2n_\beta+2}, x_{2n_\beta+1} x_{2n_\beta+3}$ in $S_{0,\alpha}$ are glued to f, f, f in $S_{0,\beta}$.
- $x_i x_{i+1}, x_{2n_\beta i+1} x_{2n_\beta i+2}, x_{2n_\beta + i+1} x_{2n_\beta + i+2}$ in $S_{0,\alpha}$ are glued to f, f, f in $S_{i,\beta}$ for $i = 1, \dots, n_\beta 1$.
- $x_{n_{\beta}} x_{n_{\beta}+1}, x_{n_{\beta}} x_{n_{\beta}+1}, x_{n_{\beta}+1} x_{n_{\beta}+2}, x_{n_{\beta}+1} x_{n_{\beta}+2}, x_{3n_{\beta}+1}, x_{3n_{\beta}+1}$ in $S_{0,\alpha}$ are glued to f, f, f, f, x_1, y_1 in $S_{n_{\beta},\beta}$.
- $x_{i+1} x_i, y_{i+1} y_i$ in $S_{n_\beta,\beta}$ are glued to f, f in $S_{i,\alpha}$ for $i = 1, \cdots, n_\alpha 1$.
- $f x_{n_{\alpha}}, f y_{n_{\alpha}}$ in $S_{n_{\beta},\beta}$ are glued to $f x_1, x_1$ in $S_{n_{\alpha},\alpha}$.

Gluing rules for $\mathfrak{sp}(n_{\alpha})^{(1)} - \mathfrak{s} \to \mathfrak{so}(2n_{\beta})^{(2)}$: We can take any geometry with $1 \leq \nu \leq 2n_{\alpha} + 7 - 3n_{\beta}$ for $\mathfrak{sp}(n_{\alpha})^{(1)}$, and any geometry with $0 \leq \nu \leq 2n_{\beta} - 8 - n_{\alpha}$ for $\mathfrak{so}(2n_{\beta})^{(2)}$. The (non-geometric) gluing rules are:

- $f x_1 x_2, x_1 x_2, x_{2n_{\beta}} x_{2n_{\beta}+2}, x_{2n_{\beta}} x_{2n_{\beta}+1}, x_{2n_{\beta}+1} x_{2n_{\beta}+3}, x_{2n_{\beta}+2} x_{2n_{\beta}+3}$ in $S_{0,\alpha}$ are glued to f, f, f, f, f in $S_{0,\beta}$.
- $x_{i+1} x_{i+2}, x_{2n_{\beta}-i} x_{2n_{\beta}-i+1}, x_{2n_{\beta}+i+2} x_{2n_{\beta}+i+3}$ in $S_{0,\alpha}$ are glued to f, f, f in $S_{i,\beta}$ for $i = 1, \dots, n_{\beta} 2$.
- $x_{n_{\beta}} x_{n_{\beta}+1}, x_{n_{\beta}} x_{n_{\beta}+1}, x_{n_{\beta}+1} x_{n_{\beta}+2}, x_{n_{\beta}+1} x_{n_{\beta}+2}, x_{3n_{\beta}+1}, x_{3n_{\beta}+1}$ in $S_{0,\alpha}$ are glued to f, f, f, f, x_1, y_1 in $S_{n_{\beta}-1,\beta}$.
- $x_{i+1} x_i, y_{i+1} y_i$ in $S_{n_\beta 1,\beta}$ are glued to f, f in $S_{i,\alpha}$ for $i = 1, \dots, n_\alpha 1$.
- $f x_{n_{\alpha}}, f y_{n_{\alpha}}$ in $S_{n_{\beta}-1,\beta}$ are glued to $f x_1, x_1$ in $S_{n_{\alpha},\alpha}$.

Again, the fact that $3n_{\beta} = 2n_{\alpha} + 8$ is not allowed manifests in the above gluing rules. The total number of blowups carried by $S_{0,\alpha}$ is at max $2n_{\alpha} + 7$ but the gluing rules require the presence of $2n_{\alpha} + 9$ blowups on $S_{0,\alpha}$. See the discussion around (3.38) for an explanation of this restriction.

Gluing rules for $\mathfrak{su}(n_{\alpha})^{(1)} - 2 \to \mathfrak{su}(n_{\beta})^{(1)}$: We can take any geometry with $0 \leq \nu \leq 2n_{\alpha} - 2n_{\beta}$ for $\mathfrak{su}(n_{\alpha})^{(1)}$, and any geometry with $0 \leq \nu \leq 2n_{\beta} - n_{\alpha}$ for $\mathfrak{su}(n_{\beta})^{(1)}$. The gluing rules are:

- $f x_1, x_{n_\beta} x_{n_\beta+1}, x_{2n_\beta}$ in $S_{0,\alpha}$ are glued to $f x_1, f, x_{n_\alpha}$ in $S_{0,\beta}$.
- $x_i x_{i+1}, x_{n_\beta+i} x_{n_\beta+i+1}$ in $S_{0,\alpha}$ are glued to f, f in $S_{i,\beta}$ for $i = 1, \cdots, n_\beta 1$.
- $x_i x_{i+1}$ in $S_{0,\beta}$ is glued to f in $S_{i,\alpha}$ for $i = 1, \cdots, n_{\alpha} 1$.

Gluing rules for $\mathfrak{su}(n_{\alpha})^{(1)} - \mathfrak{s} \to \mathfrak{su}(n_{\beta})^{(1)}$: We can take any geometry with $0 \leq \nu \leq 2n_{\alpha} - 3n_{\beta}$ for $\mathfrak{su}(n_{\alpha})^{(1)}$, and any geometry with $0 \leq \nu \leq 2n_{\beta} - n_{\alpha}$ for $\mathfrak{su}(n_{\beta})^{(1)}$. The gluing rules are:

- $f x_1, x_{n_\beta} x_{n_\beta+1}, x_{2n_\beta} x_{2n_\beta+1}, x_{3n_\beta}$ in $S_{0,\alpha}$ are glued to $f x_1, f, f, x_{n_\alpha}$ in $S_{0,\beta}$.
- $x_i x_{i+1}, x_{n_{\beta}+i} x_{n_{\beta}+i+1}, x_{2n_{\beta}+i} x_{2n_{\beta}+i+1}$ in $S_{0,\alpha}$ are glued to f, f, f in $S_{i,\beta}$ for $i = 1, \dots, n_{\beta} 1$.
- $x_i x_{i+1}$ in $S_{0,\beta}$ is glued to f in $S_{i,\alpha}$ for $i = 1, \dots, n_{\alpha} 1$.

Gluing rules for $\mathfrak{su}(2n_{\alpha})^{(2)} - \mathfrak{su}(n_{\beta})^{(1)}$: We can take any geometry with $0 \leq \nu \leq 2n_{\beta} - 2n_{\alpha}$ for $\mathfrak{su}(n_{\beta})^{(1)}$. The gluing rules are:

- $f y_{n_{\beta}}, x_{n_{\beta}}, f x_1, y_1$ in $S_{0,\alpha}$ are glued to $x_{2n_{\alpha}-1}, x_{2n_{\alpha}}, f x_2, f x_1$ in $S_{0,\beta}$.
- $x_i x_{i+1}, y_{i+1} y_i$ in $S_{0,\alpha}$ are glued to f, f in $S_{i,\beta}$ for $i = 1, \dots, n_\beta 1$.
- $x_i x_{i+1}, x_{2n_{\alpha}-i} x_{2n_{\alpha}-i+1}$ in $S_{0,\beta}$ are glued to f, f in $S_{i,\alpha}$ for $i = 1, \dots, n_{\alpha} 1$.
- $x_{n_{\alpha}} x_{n_{\alpha}+1}$ in $S_{0,\beta}$ is glued to f in $S_{n_{\alpha},\alpha}$.

Gluing rules for $\mathfrak{su}(2n_{\alpha}-1)^{(2)} - \mathbf{2} \to \mathfrak{su}(n_{\beta})^{(1)}$: We can take any geometry with $1 \leq \nu \leq 2n_{\beta} - 2n_{\alpha} + 1$ for $\mathfrak{su}(n_{\beta})^{(1)}$. The (non-geometric) gluing rules are:

- $y_{n_{\beta}}, x_{n_{\beta}}, f x_1, f y_1, f, f$ in $S_{0,\alpha}$ are glued to $x_{2n_{\alpha}-1}, x_{2n_{\alpha}-1}, y_1, f x_1, x_1 x_2, f x_2 y_1$ in $S_{0,\beta}$.
- $x_i x_{i+1}, y_i y_{i+1}$ in $S_{0,\alpha}$ are glued to f, f in $S_{i,\beta}$ for $i = 1, \dots, n_\beta 1$.
- $x_{i+1} x_{i+2}, x_{2n_{\alpha}-i-1} x_{2n_{\alpha}-i}$ in $S_{0,\beta}$ are glued to f, f in $S_{i,\alpha}$ for $i = 1, \dots, n_{\alpha} 2$.
- $x_{n_{\alpha}} x_{n_{\alpha}+1}$ in $S_{0,\beta}$ is glued to f in $S_{n_{\alpha}-1,\alpha}$.

Gluing rules for $\mathfrak{g}_2^{(1)} \longrightarrow \mathfrak{su}(2)^{(1)}$: We can take any geometry with $1 \le \nu \le 3$ for $\mathfrak{g}_2^{(1)}$, and we must use the geometry with $\nu = 1$ for $\mathfrak{su}(2)^{(1)}$. The (non-geometric) gluing rules are:

- $f x_1, y_1$ in $S_{0,\alpha}$ are glued to $f x_2, f x_1$ in $S_{0,\beta}$.
- $x_1 y_1$ in $S_{0,\alpha}$ is glued to f in $S_{1,\beta}$.

- $x_2 x_3$ in $S_{0,\beta}$ is glued to f in $S_{2,\alpha}$.
- $x_1 x_2, x_3, x_3$ in $S_{0,\beta}$ are glued to f, x_1, y_1 in $S_{1,\alpha}$.
- $f x_1, f y_1$ in $S_{1,\alpha}$ are glued to $f x_1, x_1$ in $S_{1,\beta}$.

Gluing rules for $\mathfrak{g}_2^{(1)} \longrightarrow \mathfrak{su}(2)^{(1)}$: We can take any geometry with $2 \le \nu \le 3$ for $\mathfrak{g}_2^{(1)}$, and we must use the geometry with $\nu = 1$ for $\mathfrak{su}(2)^{(1)}$. The (non-geometric) gluing rules are:

- $f x_1, y_1, x_2 y_2$ in $S_{0,\alpha}$ are glued to $f x_2, f x_1, f$ in $S_{0,\beta}$.
- $x_1 x_2, y_2 y_1$ in $S_{0,\alpha}$ are glued to f, f in $S_{1,\beta}$.
- $x_2 x_3$ in $S_{0,\beta}$ is glued to f in $S_{2,\alpha}$.
- $x_1 x_2, x_3, x_3$ in $S_{0,\beta}$ are glued to f, x_1, y_1 in $S_{1,\alpha}$.
- $f x_1, f y_1$ in $S_{1,\alpha}$ are glued to $f x_1, x_1$ in $S_{1,\beta}$.

Gluing rules for $\mathfrak{so}(7)^{(1)} - \mathfrak{sp}(1)^{(1)}$ and $\mathfrak{so}(7)^{(1)} - \mathfrak{su}(2)^{(1)}$: We can take any geometry with $1 \leq \nu \leq 7 - 2\Omega^{\alpha\alpha}$ for $\mathfrak{so}(7)^{(1)}$, any geometry with $0 \leq \nu \leq 6$ for $\mathfrak{sp}(1)^{(1)}$, and we must use the geometry with $\nu = 0$ for $\mathfrak{su}(2)^{(1)}$. The gluing rules are:

- $f x_1, y_1$ in $S_{0,\alpha}$ are glued to $f x_2, f x_1$ in $S_{0,\beta}$.
- $x_1 y_1$ in $S_{0,\alpha}$ is glued to f in $S_{1,\beta}$.
- x_3, x_4 in $S_{0,\beta}$ are glued to $f x_1, y_1$ in $S_{1,\alpha}$.
- $x_2 x_3$ in $S_{0,\beta}$ is glued to f in $S_{2,\alpha}$.
- $x_1 x_2, x_3 x_4$ in $S_{0,\beta}$ are glued to f, f in $S_{3,\alpha}$.
- $x_1 y_1$ in $S_{1,\alpha}$ is glued to f in $S_{1,\beta}$.

Gluing rules for $\mathfrak{so}(7)^{(1)} - \mathfrak{so}(2)^{(1)}$: We can take any geometry with $2 \leq \nu \leq 3$ for $\mathfrak{so}(7)^{(1)}$, and we must use the geometry with $\nu = 0$ for $\mathfrak{su}(2)^{(1)}$. The gluing rules are:

• $f - x_1, y_1, x_2 - y_2$ in $S_{0,\alpha}$ are glued to $f - x_2, f - x_1, f$ in $S_{0,\beta}$.

- $x_1 x_2, y_2 y_1$ in $S_{0,\alpha}$ are glued to f, f in $S_{1,\beta}$.
- x_3, x_4 in $S_{0,\beta}$ are glued to $f x_1, y_1$ in $S_{1,\alpha}$.
- $x_2 x_3$ in $S_{0,\beta}$ is glued to f in $S_{2,\alpha}$.
- $x_1 x_2, x_3 x_4$ in $S_{0,\beta}$ are glued to f, f in $S_{3,\alpha}$.
- $x_1 y_1$ in $S_{1,\alpha}$ is glued to f in $S_{1,\beta}$.

Gluing rules for $\mathfrak{so}(8)^{(2)} - \mathfrak{sp}(1)^{(1)}$: We can take any geometry with $0 \le \nu \le 6$ for $\mathfrak{sp}(1)^{(1)}$. The gluing rules are:

- $f x_1, y_1$ in $S_{1,\alpha}$ are glued to x_3, x_4 in $S_{0,\beta}$.
- $x_1 y_1$ in $S_{1,\alpha}$ is glued to f in $S_{1,\beta}$.
- $f x_1 x_4$, $f x_2 x_3$ in $S_{0,\beta}$ are glued to f, f in $S_{0,\alpha}$.
- $x_2 x_3$ in $S_{0,\beta}$ is glued to f in $S_{2,\alpha}$.
- $x_1 x_2, x_3 x_4$ in $S_{0,\beta}$ are glued to f, f in $S_{3,\alpha}$.

Gluing rules for $\mathfrak{so}(2n_{\alpha})^{(1)} - 2 \to \mathfrak{sp}(n_{\beta})^{(1)}$: We can take any geometry with $n_{\beta} \leq \nu \leq 2n_{\alpha} - 4 - \Omega^{\alpha\alpha} - n_{\beta}$ for $\mathfrak{so}(2n_{\alpha})^{(1)}$, and any geometry with $0 \leq \nu \leq 2n_{\beta} + 8 - n_{\alpha}$ for $\mathfrak{sp}(n_{\beta})^{(1)}$. The gluing rules are:

- $f x_1, y_1$ in $S_{0,\alpha}$ are glued to $f x_2, f x_1$ in $S_{0,\beta}$.
- $x_i x_{i+1}, y_{i+1} y_i$ in $S_{0,\alpha}$ are glued to f, f in $S_{i,\beta}$ for $i = 1, \cdots, n_\beta 1$.
- $x_{n_{\beta}} y_{n_{\beta}}$ in $S_{0,\alpha}$ is glued to f in $S_{n_{\beta},\beta}$.
- $x_i x_{i+1}$ in $S_{0,\beta}$ is glued to f in $S_{i,\alpha}$ for $i = 1, \dots, n_{\alpha} 1$.
- $x_{n_{\alpha}-1}, x_{n_{\alpha}}$ in $S_{0,\beta}$ are glued to $f x_1, y_1$ in $S_{n_{\alpha},\alpha}$.
- $x_i x_{i+1}, y_{i+1} y_i$ in $S_{n_\alpha,\alpha}$ are glued to f, f in $S_{i,\beta}$ for $i = 1, \dots, n_\beta 1$.
- $x_{n_{\beta}} y_{n_{\beta}}$ in $S_{n_{\alpha},\alpha}$ is glued to f in $S_{n_{\beta},\beta}$.

Gluing rules for $\mathfrak{so}(2n_{\alpha}+1)^{(1)}-2 \to \mathfrak{sp}(n_{\beta})^{(1)}$: We can take any geometry with $n_{\beta} \leq \nu \leq 2n_{\alpha}-3-\Omega^{\alpha\alpha}-n_{\beta}$ for $\mathfrak{so}(2n_{\alpha}+1)^{(1)}$, and any geometry with $1 \leq \nu \leq 2n_{\beta}+8-n_{\alpha}$ for $\mathfrak{sp}(n_{\beta})^{(1)}$. The gluing rules are:

- $f x_1, y_1$ in $S_{0,\alpha}$ are glued to $f x_2, f x_1$ in $S_{0,\beta}$.
- $x_i x_{i+1}, y_{i+1} y_i$ in $S_{0,\alpha}$ are glued to f, f in $S_{i,\beta}$ for $i = 1, \cdots, n_\beta 1$.
- $x_{n_{\beta}} y_{n_{\beta}}$ in $S_{0,\alpha}$ is glued to f in $S_{n_{\beta},\beta}$.
- $x_i x_{i+1}$ in $S_{0,\beta}$ is glued to f in $S_{i,\alpha}$ for $i = 1, \cdots, n_{\alpha} 1$.
- $x_{n_{\alpha}}, x_{n_{\alpha}}$ in $S_{0,\beta}$ are glued to x_1, y_1 in $S_{n_{\alpha},\alpha}$.
- $x_{i+1} x_i, y_{i+1} y_i$ in $S_{n_{\alpha},\alpha}$ are glued to f, f in $S_{i,\beta}$ for $i = 1, \dots, n_{\beta} 1$.
- $f x_{n_{\beta}}, f y_{n_{\beta}}$ in $S_{n_{\alpha},\alpha}$ are glued to $f x_1, x_1$ in $S_{n_{\beta},\beta}$.

The blowup x_1 in $S_{n_{\beta},\beta}$ can be used to glue $\mathfrak{sp}(n_{\beta})^{(1)}$ to exactly one more neighboring node connected to it by an undirected edge. The neighboring node can carry $\mathfrak{so}(2n_{\gamma} + 1)^{(1)}$, $\mathfrak{g}_2^{(1)}$ or $\mathfrak{so}(2n_{\gamma})^{(2)}$.

Gluing rules for $\mathfrak{so}(2n_{\alpha})^{(2)} - \mathfrak{sp}(n_{\beta})^{(1)}$: We can take any geometry with $n_{\beta} \leq \nu \leq 2n_{\alpha} - 8 - n_{\beta}$ for $\mathfrak{so}(2n_{\alpha})^{(2)}$, and any geometry with $1 \leq \nu \leq 2n_{\beta} + 8 - n_{\alpha}$ for $\mathfrak{sp}(n_{\beta})^{(1)}$. The gluing rules are:

- $f x_1, y_1, f$ in $S_{0,\alpha}$ are glued to $f x_2, f x_1, x_1 x_2$ in $S_{0,\beta}$.
- $x_i x_{i+1}, y_{i+1} y_i$ in $S_{0,\alpha}$ are glued to f, f in $S_{i,\beta}$ for $i = 1, \dots, n_\beta 1$.
- $x_{n_{\beta}} y_{n_{\beta}}$ in $S_{0,\alpha}$ is glued to f in $S_{n_{\beta},\beta}$.
- $x_{i+1} x_{i+2}$ in $S_{0,\beta}$ is glued to f in $S_{i,\alpha}$ for $i = 1, \cdots, n_{\alpha} 2$.
- $x_{n_{\alpha}}, x_{n_{\alpha}}$ in $S_{0,\beta}$ are glued to x_1, y_1 in $S_{n_{\alpha}-1,\alpha}$.
- $x_{i+1} x_i, y_{i+1} y_i$ in $S_{n_\alpha 1, \alpha}$ are glued to f, f in $S_{i,\beta}$ for $i = 1, \cdots, n_\beta 1$.
- $f x_{n_{\beta}}, f y_{n_{\beta}}$ in $S_{n_{\alpha}-1,\alpha}$ are glued to $f x_1, x_1$ in $S_{n_{\beta},\beta}$.

Again, the blowup x_1 in $S_{n_{\beta},\beta}$ can be used to glue $\mathfrak{sp}(n_{\beta})^{(1)}$ to exactly one more neighboring node carrying $\mathfrak{so}(2n_{\gamma}+1)^{(1)}$, $\mathfrak{g}_2^{(1)}$ or $\mathfrak{so}(2n_{\gamma})^{(2)}$.

Gluing rules for $\mathfrak{so}(2n_{\alpha})^{(1)} - \mathfrak{s} \to \mathfrak{sp}(n_{\beta})^{(1)}$: We can take any geometry with $2n_{\beta} \leq \nu \leq 2n_{\alpha} - 8 - n_{\beta}$ for $\mathfrak{so}(2n_{\alpha})^{(1)}$, and any geometry with $0 \leq \nu \leq 2n_{\beta} + 8 - n_{\alpha}$ for $\mathfrak{sp}(n_{\beta})^{(1)}$. The gluing rules are:

• $f - x_1, x_{2n_\beta} - y_{2n_\beta}, y_1$ in $S_{0,\alpha}$ are glued to $f - x_2, f, f - x_1$ in $S_{0,\beta}$.

- $x_i x_{i+1}, y_{i+1} y_i, x_{2n_\beta i} x_{2n_\beta i+1}, y_{2n_\beta i+1} y_{2n_\beta i}$ in $S_{0,\alpha}$ are glued to f, f, f, f in $S_{i,\beta}$ for $i = 1, \dots, n_\beta 1$.
- $x_{n_{\beta}} x_{n_{\beta}+1}, y_{n_{\beta}+1} y_{n_{\beta}}$ in $S_{0,\alpha}$ are glued to f, f in $S_{n_{\beta},\beta}$.
- $x_i x_{i+1}$ in $S_{0,\beta}$ is glued to f in $S_{i,\alpha}$ for $i = 1, \dots, n_{\alpha} 1$.
- $x_{n_{\alpha}-1}, x_{n_{\alpha}}$ in $S_{0,\beta}$ are glued to $f x_1, y_1$ in $S_{n_{\alpha},\alpha}$.
- $x_i x_{i+1}, y_{i+1} y_i$ in $S_{n_{\alpha},\alpha}$ are glued to f, f in $S_{i,\beta}$ for $i = 1, \dots, n_{\beta} 1$.
- $x_{n_{\beta}} y_{n_{\beta}}$ in $S_{n_{\alpha},\alpha}$ is glued to f in $S_{n_{\beta},\beta}$.

Gluing rules for $\mathfrak{so}(2n_{\alpha}+1)^{(1)} - \mathfrak{s} \to \mathfrak{sp}(n_{\beta})^{(1)}$: We can take any geometry with $2n_{\beta} \leq \nu \leq 2n_{\alpha} - 7 - n_{\beta}$ for $\mathfrak{so}(2n_{\alpha}+1)^{(1)}$, and any geometry with $1 \leq \nu \leq 2n_{\beta} + 8 - n_{\alpha}$ for $\mathfrak{sp}(n_{\beta})^{(1)}$. The (non-geometric) gluing rules are:

- $f x_1, x_{2n_\beta} y_{2n_\beta}, y_1$ in $S_{0,\alpha}$ are glued to $f x_2, f, f x_1$ in $S_{0,\beta}$.
- $x_i x_{i+1}, y_{i+1} y_i, x_{2n_\beta i} x_{2n_\beta i+1}, y_{2n_\beta i+1} y_{2n_\beta i}$ in $S_{0,\alpha}$ are glued to f, f, f, f in $S_{i,\beta}$ for $i = 1, \dots, n_\beta 1$.
- $x_{n_{\beta}} x_{n_{\beta}+1}, y_{n_{\beta}+1} y_{n_{\beta}}$ in $S_{0,\alpha}$ are glued to f, f in $S_{n_{\beta},\beta}$.
- $x_i x_{i+1}$ in $S_{0,\beta}$ is glued to f in $S_{i,\alpha}$ for $i = 1, \dots, n_{\alpha} 1$.
- $x_{n_{\alpha}}, x_{n_{\alpha}}$ in $S_{0,\beta}$ are glued to x_1, y_1 in $S_{n_{\alpha},\alpha}$.
- $x_{i+1} x_i, y_{i+1} y_i$ in $S_{n_{\alpha},\alpha}$ are glued to f, f in $S_{i,\beta}$ for $i = 1, \dots, n_{\beta} 1$.
- $f x_{n_{\beta}}, f y_{n_{\beta}}$ in $S_{n_{\alpha},\alpha}$ are glued to $f x_1, x_1$ in $S_{n_{\beta},\beta}$.

Gluing rules for $\mathfrak{so}(2n_{\alpha})^{(2)} - \mathfrak{s} \to \mathfrak{sp}(n_{\beta})^{(1)}$: We can take any geometry with $2n_{\beta} \leq \nu \leq 2n_{\alpha} - 8 - n_{\beta}$ for $\mathfrak{so}(2n_{\alpha})^{(2)}$, and any geometry with $1 \leq \nu \leq 2n_{\beta} + 8 - n_{\alpha}$ for $\mathfrak{sp}(n_{\beta})^{(1)}$. The (non-geometric) gluing rules are:

- $f x_1, x_{2n_\beta} y_{2n_\beta}, y_1, f$ in $S_{0,\alpha}$ are glued to $f x_2, f, f x_1, x_1 x_2$ in $S_{0,\beta}$.
- $x_i x_{i+1}, y_{i+1} y_i, x_{2n_\beta i} x_{2n_\beta i+1}, y_{2n_\beta i+1} y_{2n_\beta i}$ in $S_{0,\alpha}$ are glued to f, f, f, f in $S_{i,\beta}$ for $i = 1, \dots, n_\beta 1$.
- $x_{n_{\beta}} x_{n_{\beta}+1}, y_{n_{\beta}+1} y_{n_{\beta}}$ in $S_{0,\alpha}$ are glued to f, f in $S_{n_{\beta},\beta}$.
- $x_{i+1} x_{i+2}$ in $S_{0,\beta}$ is glued to f in $S_{i,\alpha}$ for $i = 1, \dots, n_{\alpha} 2$.

- $x_{n_{\alpha}}, x_{n_{\alpha}}$ in $S_{0,\beta}$ are glued to x_1, y_1 in $S_{n_{\alpha}-1,\alpha}$.
- $x_{i+1} x_i, y_{i+1} y_i$ in $S_{n_\alpha 1, \alpha}$ are glued to f, f in $S_{i,\beta}$ for $i = 1, \cdots, n_\beta 1$.
- $f x_{n_{\beta}}, f y_{n_{\beta}}$ in $S_{n_{\alpha}-1,\alpha}$ are glued to $f x_1, x_1$ in $S_{n_{\beta},\beta}$.

5.4 Gluing rules involving non-gauge-theoretic nodes

There are only three such nodes which are listed below

$$\mathfrak{sp}(0)_{\theta}^{(1)} \qquad (5.180)$$

$$\mathfrak{su}(1)^{(1)} \qquad (5.181)$$

$$\mathfrak{su}(1)^{(1)} \qquad (5.182)$$

The theta angle for $\mathfrak{sp}(0)^{(1)}$ is physically irrelevant as long as there is no neighboring $\mathfrak{su}(8)$.

First consider the edges shown as last two entries of Table 4. The gluing rules for these cases are as follows.

- f x y in $S_{0,\alpha}$ is glued to f in $S_{0,\beta}$.
- x, y in $S_{0,\alpha}$ are glued to $f x_1, x_1$ in $S_{1,\beta}$.

As in cases discussed in last subsection, the blowup x_1 in $S_{1,\beta}$ can be used for gluing $\mathfrak{sp}(1)^{(1)}$ or $\mathfrak{su}(2)^{(1)}$ with another neighbor such that the gluing rules for $\mathfrak{sp}(1)^{(1)}$ or $\mathfrak{su}(2)^{(1)}$ with that neighbor allow a blowup on $S_{1,\beta}$ to be used for more than once.

The gluing rules for the edges shown in Table 5 are as follows.

Gluing rules for $1 \xrightarrow{\mathfrak{sp}(0)^{(1)}} \mathfrak{su}(1)^{(1)}$:

• $3l - \sum x_i$ in $S_{0,\alpha}$ is glued to f in $S_{0,\beta}$.

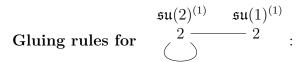
See Appendix (B.2) for a derivation of the above gluing rules.

 $\mathfrak{su}(1)^{(1)} \quad \mathfrak{su}(1)^{(1)} \\ 2 - 2 :$ Gluing rules for

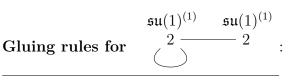
• f - x, x in $S_{0,\alpha}$ are glued to f - x, x in $S_{0,\beta}$.

The blowups x in $S_{0,\alpha}$ and x in $S_{0,\beta}$ can be used for gluing to other $\mathfrak{su}(1)^{(1)}$ neighbors. See Appendix (B.2) for a derivation of the above gluing rules.

Now consider the edges shown in the last entry of Table 9:



- $f x_1, x_1$ in $S_{0,\alpha}$ are glued to x, y in $S_{0,\beta}$.
- f in $S_{1,\alpha}$ is glued to f x y in $S_{0,\beta}$.



• 2h - x - 2y, f - x in $S_{0,\alpha}$ are glued to f - x, x in $S_{0,\beta}$.

The blowup x in $S_{0,\beta}$ can be used for gluing to other $\mathfrak{su}(1)^{(1)}$ neighbors. See Appendix (B.2) for a derivation of the above gluing rules. We remind the reader that this gluing rule involves the non-geometric node (5.161) and hence the above gluing rules should be viewed only as an algebraic description and not as a geometric description. See the discussion after equation (5.160) for more details.

Now consider the last entry of Table 11:

 $\mathfrak{su}(2)^{(1)}$. The gluing rules are:

- $f x_1, x_1$ in $S_{0,\alpha}$ are glued to x, y in $S_{0,\beta}$.
- $f x_1, x_1$ in $S_{1,\alpha}$ are glued to f x, f y in $S_{0,\beta}$.

The blowups x_1 in $S_{0,\alpha}$ and x_1 in $S_{1,\alpha}$ can also be used for gluing to other neighboring nodes of $\mathfrak{su}(2)^{(1)}$ that carry some $\mathfrak{su}(n)^{(1)}$.

 $\frac{\text{Gluing rules for }}{\mathfrak{su}(2)^{(1)}} \underbrace{ \mathfrak{su}(1)^{(1)}}_{2 - 3 \rightarrow 2} : \text{We can use any geometry with } 1 \le \nu \le 3 \text{ for } \mathfrak{su}(2)^{(1)}. \text{ The gluing rules are:}}$

- $f x_1, x_1$ in $S_{0,\alpha}$ are glued to x, y in $S_{0,\beta}$.
- $f x_1, x_1$ in $S_{1,\alpha}$ are glued to 2f x, f y in $S_{0,\beta}$.

The blowups x_1 in $S_{0,\alpha}$ and x_1 in $S_{1,\alpha}$ can also be used for gluing to other neighboring nodes of $\mathfrak{su}(2)^{(1)}$ that carry some $\mathfrak{su}(n)^{(1)}$.

Gluing rules for $\mathfrak{su}(1)^{(1)} = \mathfrak{su}(1)^{(1)}$:

• f - x, x in $S_{0,\alpha}$ are glued to 2f - x, x in $S_{0,\beta}$.

(Note that the gluing rules proposed above are non-geometric.) The blowups x in $S_{0,\alpha}$ and x in $S_{0,\beta}$ can be used to further glue to other neighboring $\mathfrak{su}(1)^{(1)}$. See Appendix (B.2) for a derivation of the above gluing rules.

Gluing rules for
$$\mathfrak{su}(1)^{(1)} \mathfrak{su}(1)^{(1)}$$

 $2 \longrightarrow 3 \longrightarrow 2$:

• f - x, x in $S_{0,\alpha}$ are glued to 3f - x, x in $S_{0,\beta}$.

(Note that the gluing rules proposed above are non-geometric.) The blowups x in $S_{0,\alpha}$ and x in $S_{0,\beta}$ can be used to further glue to other neighboring $\mathfrak{su}(1)^{(1)}$.

5.4.1 $\mathfrak{sp}(0)^{(1)}$ gluings: untwisted, without non-simply-laced

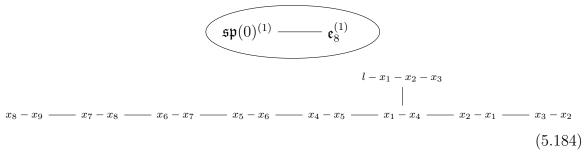
At this point, we are only left with gluings of $\mathfrak{sp}(0)^{(1)}$ to other nodes carrying non-trivial gauge algebras. In this case, we also have to provide gluing rules for two neighbors at a time. This is because the torus fiber for dP_9 is $3l - \sum x_i$ which involves all of the blowups. So all of the blowups must appear in the gluing rules associated to each edge. This is in stark contrast to the gluing rules for non-trivial algebras $\mathfrak{g}^{(q)}$ where (typically) the blowups used for gluing rules associated to different edges are different. Thus in the case of $\mathfrak{g}^{(q)}$, the gluing rules for different edges naturally decouple. However, in the case of $\mathfrak{sp}(0)^{(1)}$, we have to provide gluing rules for multiple neighbors at a time and show explicitly that the curves inside dP_9 involved in gluing rules for different edges are not intersect. It turns out that in the context of 6d SCFTs, $\mathfrak{sp}(0)^{(1)}$ can only have a maximum of two neighbors carrying non-trivial algebras.

In the case when all the neighbors are untwisted, $\mathfrak{sp}(0)^{(1)}$ gluings were first studied in [4]. For the completeness of our presentation, we reproduce their results in this subsection (providing enhanced explanations while we do so) before moving onto $\mathfrak{sp}(0)^{(1)}$ gluings arising in the twisted case. Following [4], we will represent these $\mathfrak{sp}(0)^{(1)}$ gluing rules in a graphical notation that we review as we review the results of [4].

To start with, let us consider the gluing rules for

$$\mathfrak{sp}(0)^{(1)} - \mathfrak{e}_8^{(1)} \tag{5.183}$$

which are displayed below



where each node denotes a curve in dP_9 whose genus is zero and self-intersection is -2. If there are *n* edges between two nodes, it denotes that the two corresponding curves intersect in *n* number of points. Each curve C_a shown above is glued to the fiber *f* of a Hirzebruch surface S_a in the geometry associated to $\mathfrak{e}_8^{(1)}$. Which curve glues to the fiber of which S_a can be figured out from the position of the curve in the graph above, because the graph takes the form of the corresponding Dynkin diagram, which in this case is $\mathfrak{e}_8^{(1)}$. Notice that

$$\sum_{a} d_{a}C_{a} = (x_{8} - x_{9}) + 2(x_{7} - x_{8}) + 3(x_{6} - x_{7}) + 4(x_{5} - x_{6}) + 5(x_{4} - x_{5}) + 6(x_{1} - x_{4}) + 4(x_{2} - x_{1}) + 2(x_{3} - x_{2}) + 3(l - x_{1} - x_{2} - x_{3}) = 3l - \sum x_{i}$$
(5.185)

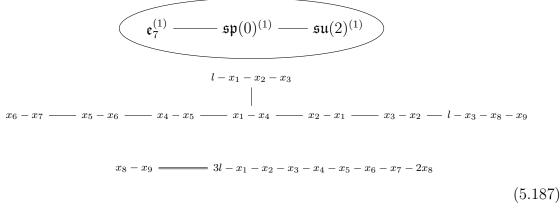
and thus the torus fibers on both nodes are glued to each other, satisfying (5.60) for the untwisted case.

Now, we can use the above gluing rules to obtain gluing rules for regular maximal subalgebras of \mathfrak{e}_8 as follows. For example, to obtain the gluing rules for

 $\mathfrak{su}(2)^{(1)} - \mathfrak{sp}(0)^{(1)} - \mathfrak{e}_7^{(1)}$ (5.186)

we first delete the second curve from the left $x_7 - x_8$ in (5.184). After this deletion, the graph takes the form of Dynkin diagram for finite algebra $\mathfrak{su}(2) \oplus \mathfrak{e}_7$. To obtain the

gluing rules for (5.186), we simply need to add two extra -2 curves to the graph such that the finite Dynkin diagram of $\mathfrak{su}(2)$ is converted to the affine Dynkin diagram of $\mathfrak{su}(2)^{(1)}$ and similarly the finite Dynkin diagram of \mathfrak{e}_7 is converted to the affine Dynkin diagram of $\mathfrak{e}_7^{(1)}$. This is easy to do since we know that a weighted sum of the -2curves participating in gluing to each affine Dynkin diagram must be $3l - \sum x_i$. This requirement uniquely fixes the extra -2 curves that need to be added. We thus obtain



as the gluing rules for (5.186). $l - x_3 - x_8 - x_9$ glues to the fiber of affine surface for $\mathfrak{e}_7^{(1)}$ and $x_8 - x_9$ glues to the fiber of affine surface for $\mathfrak{su}(2)^{(1)}$. Notice that the curves in each sub-Dynkin diagram sum up to $3l - \sum x_i$ if the sum is weighted by the Coxeter labels of the corresponding affine Dynkin diagram. Also notice that the curves forming the Dynkin diagram for $\mathfrak{e}_7^{(1)}$ do not intersect the curves forming the Dynkin diagram for $\mathfrak{su}(2)^{(1)}$, which explicitly shows that the gluing rules for the two neighbors of $\mathfrak{sp}(0)^{(1)}$ decouple from each other as required.

Incidentally, (5.187) allows us to determined gluing rules for

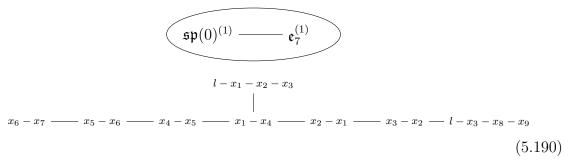
$$\mathfrak{sp}(0)^{(1)} - \mathfrak{e}_7^{(1)} \tag{5.188}$$

and

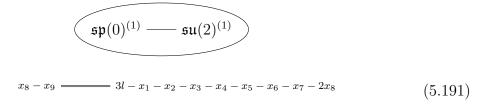
$$\mathfrak{sp}(0)^{(1)} - \mathfrak{su}(2)^{(1)}$$
 (5.189)

without any other second neighbor for $\mathfrak{sp}(0)^{(1)}$. This is done by only keeping the curves spanning the Dynkin diagram of $\mathfrak{e}_7^{(1)}$ or the Dynkin diagram of $\mathfrak{su}(2)^{(1)}$, while omitting

the rest of the curves from (5.187). Thus, we obtain

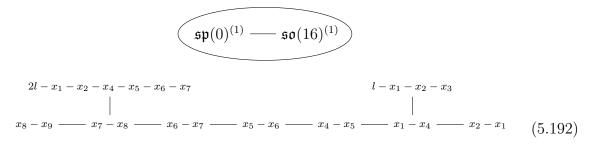


with the fiber in affine surface glued to $l - x_3 - x_8 - x_9$ and

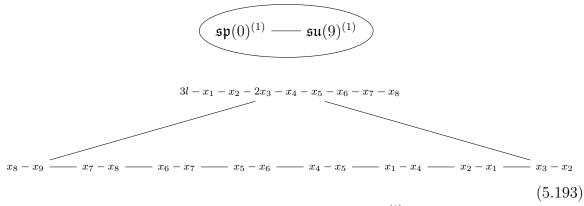


with the fiber in affine surface glued to $x_8 - x_9$.

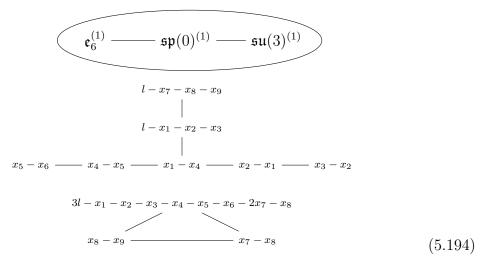
Deleting other nodes from (5.184), we can obtain the following gluing rules



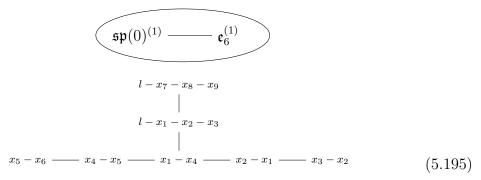
where $x_8 - x_9$ glues to the fiber of affine surface for $\mathfrak{so}(16)^{(1)}$.



where $x_8 - x_9$ glues to the fiber of affine surface for $\mathfrak{su}(9)^{(1)}$.



where $l - x_7 - x_8 - x_9$ glues to the fiber of affine surface for $\mathfrak{e}_6^{(1)}$ and $x_8 - x_9$ glues to the fiber of affine surface for $\mathfrak{su}(3)^{(1)}$. Incidentally, this also allows us to obtain the following individual gluing rules



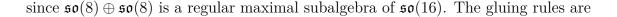
with the fiber in affine surface glued to $l - x_7 - x_8 - x_9$, and

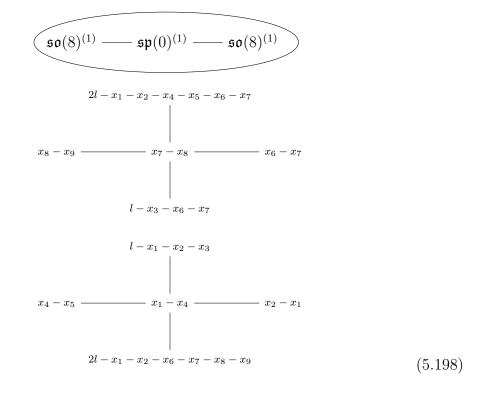
$$\begin{array}{c}
\mathfrak{sp}(0)^{(1)} - \mathfrak{su}(3)^{(1)} \\
3l - x_1 - x_2 - x_3 - x_4 - x_5 - x_6 - 2x_7 - x_8 \\
x_8 - x_9 - x_7 - x_8 \\
\end{array} \tag{5.196}$$

with the fiber in affine surface glued to $x_8 - x_9$.

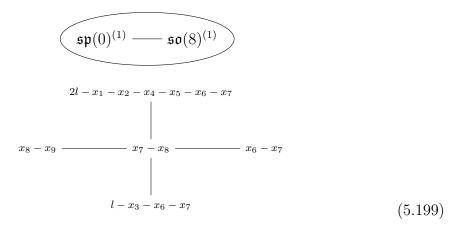
Now we can delete some nodes from the above set of gluing rules to obtain gluing rules for other algebras that arise as regular maximal subalgebras of the above algebras. For example, by deleting nodes from (5.192), we can obtain the gluing rules for

$$\mathfrak{so}(8)^{(1)} - \mathfrak{sp}(0)^{(1)} - \mathfrak{so}(8)^{(1)}$$
 (5.197)



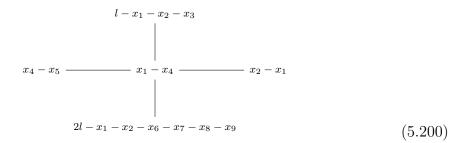


where the fibers in affine surfaces glue to $x_8 - x_9$ and $2l - x_1 - x_2 - x_6 - x_7 - x_8 - x_9$. The bove gluing rules imply that the gluing rules for a single $\mathfrak{so}(8)^{(1)}$ are obtained by amputating one of the $\mathfrak{so}(8)^{(1)}$ sub-graph from (5.198).



with the fiber in affine surface glued to $x_8 - x_9$. The reader might wonder what happens

if amputate the other $\mathfrak{so}(8)^{(1)}$ sub-graph from (5.198) to obtain the gluing rules as



It turns out that (5.199) and (5.200) are related by an automorphism of dP_9 . To see this, let's first relabel the blowups as

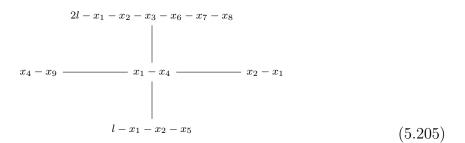
$$x_1 \leftrightarrow x_7 \tag{5.201}$$

$$x_2 \leftrightarrow x_6 \tag{5.202}$$

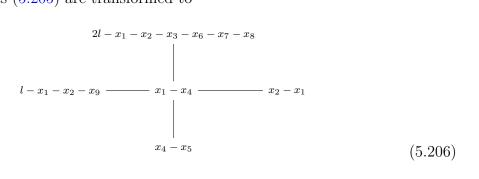
$$x_3 \leftrightarrow x_5 \tag{5.203}$$

$$x_4 \leftrightarrow x_8$$
 (5.204)

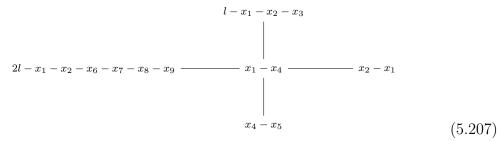
so that (5.199) is converted to



Now we perform two basic automorphisms of dP_9 . The basic automorphisms are described in Appendix A.2 and involve a choice of three blowups. For the first basic automorphism we choose the blowups x_1 , x_2 and x_4 , and after performing this operation the gluing rules (5.205) are transformed to



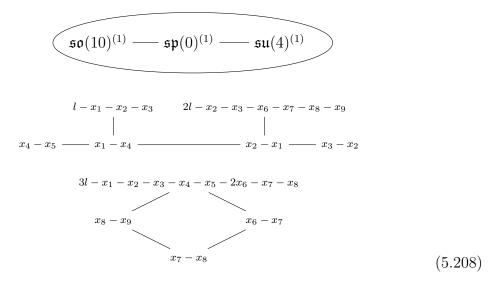
For the second basic automorphism we choose x_6 , x_7 and x_8 thus transforming (5.206) to



which precisely matches (5.200), thus demonstrating that (5.199) and (5.200) are isomorphic gluing rules.

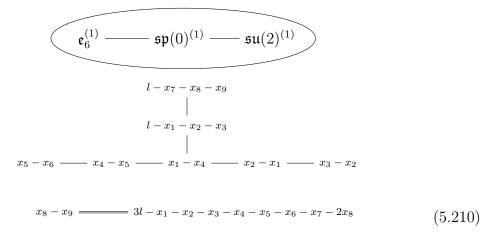
This will hold true in general in what follows. Whenever we will find two seemingly different gluing rules, they will always turn out to be related by an automorphism, except for two cases. These two cases are the gluing rules for $\mathfrak{su}(8)^{(1)}$ and $\mathfrak{su}(8)^{(2)}$, where we find two possible gluing rules in each case. The two possibilities correspond to different choices of theta angle for $\mathfrak{sp}(0)$ in the 6*d* theory.

Let us collect all of the remaining gluing rules below

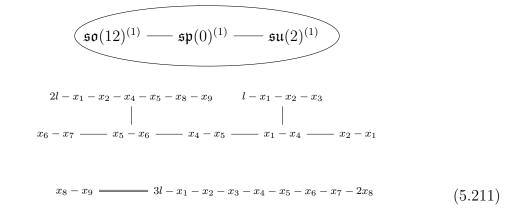


where the fibers in affine surfaces glue to $x_8 - x_9$ and $2l - x_2 - x_3 - x_6 - x_7 - x_8 - x_9$.

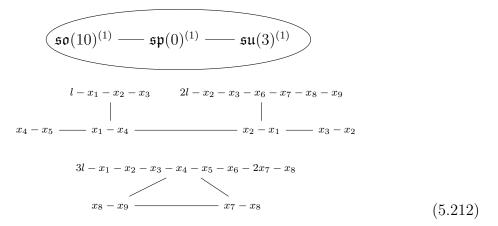
where the fiber in affine surface glues to $x_8 - x_9$.



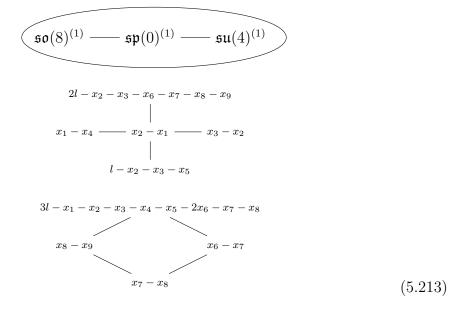
where the fibers in affine surfaces glue to $x_8 - x_9$ and $l - x_7 - x_8 - x_9$.



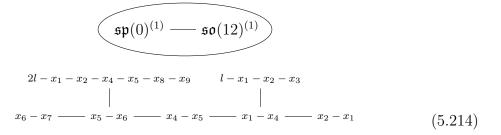
where the fibers in affine surfaces glue to $x_8 - x_9$ and $2l - x_1 - x_2 - x_4 - x_5 - x_8 - x_9$.



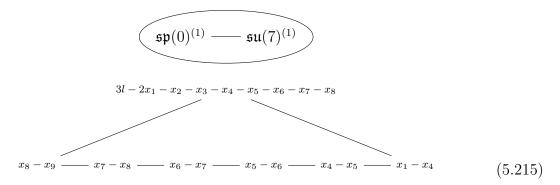
where the fibers in affine surfaces glue to $x_8 - x_9$ and $2l - x_2 - x_3 - x_6 - x_7 - x_8 - x_9$.



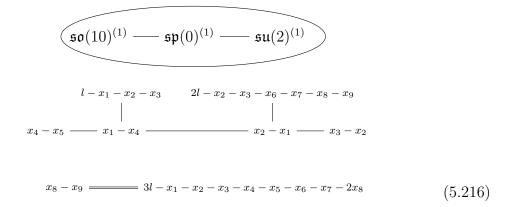
where the fibers in affine surfaces glue to $x_8 - x_9$ and $2l - x_2 - x_3 - x_6 - x_7 - x_8 - x_9$.



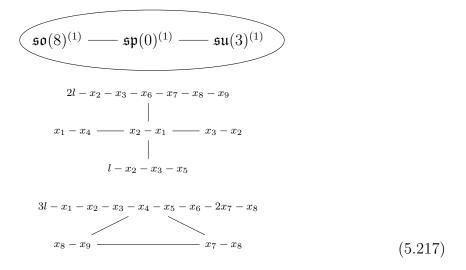
where the fiber in affine surface glues to $2l - x_1 - x_2 - x_4 - x_5 - x_8 - x_9$.



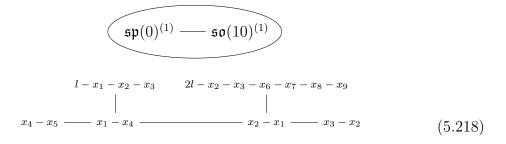
where the fiber in affine surface glues to $x_8 - x_9$.



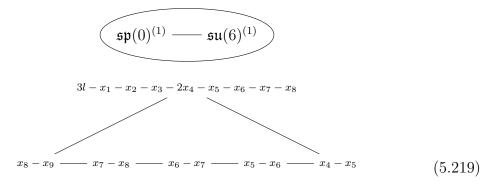
where the fibers in affine surfaces glue to $x_8 - x_9$ and $2l - x_2 - x_3 - x_6 - x_7 - x_8 - x_9$.



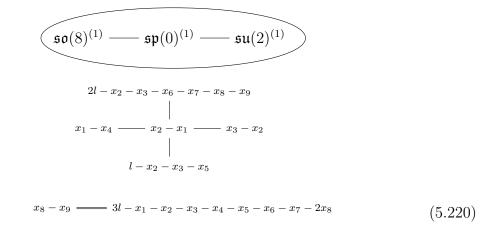
where the fibers in affine surfaces glue to $x_8 - x_9$ and $2l - x_2 - x_3 - x_6 - x_7 - x_8 - x_9$.



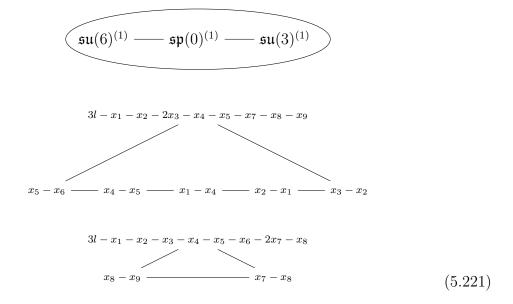
where the fiber in affine surface glues to $2l - x_2 - x_3 - x_6 - x_7 - x_8 - x_9$.



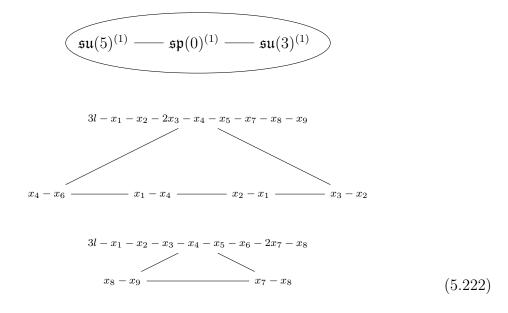
where the fiber in affine surface glues to $x_8 - x_9$.



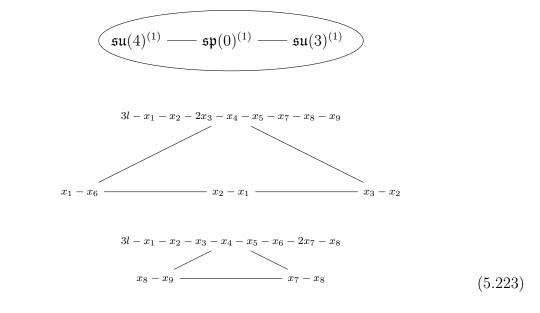
where the fibers in affine surfaces glue to $x_8 - x_9$ and $2l - x_2 - x_3 - x_6 - x_7 - x_8 - x_9$.



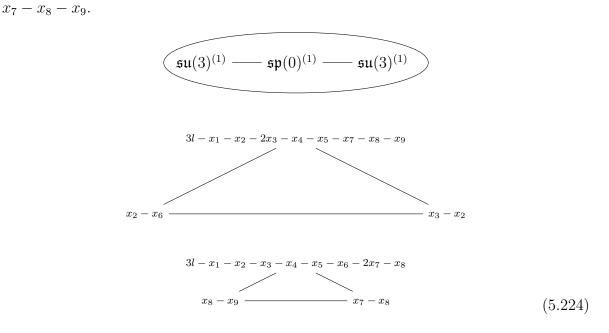
where the fibers in affine surfaces glue to $x_8 - x_9$ and $3l - x_1 - x_2 - 2x_3 - x_4 - x_5 - x_7 - x_8 - x_9$.



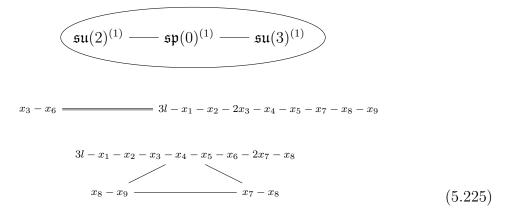
where the fibers in affine surfaces glue to $x_8 - x_9$ and $3l - x_1 - x_2 - 2x_3 - x_4 - x_5 - x_7 - x_8 - x_9$.



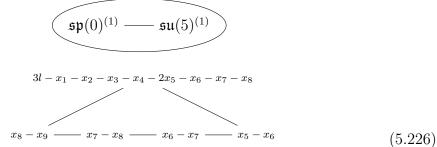
where the fibers in affine surfaces glue to $x_8 - x_9$ and $3l - x_1 - x_2 - 2x_3 - x_4 - x_5 - x_5$



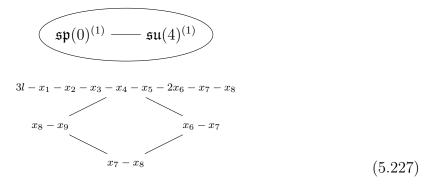
where the fibers in affine surfaces glue to $x_8 - x_9$ and $3l - x_1 - x_2 - 2x_3 - x_4 - x_5 - x_7 - x_8 - x_9$.



where the fibers in affine surfaces glue to $x_8 - x_9$ and $3l - x_1 - x_2 - 2x_3 - x_4 - x_5 - x_7 - x_8 - x_9$.



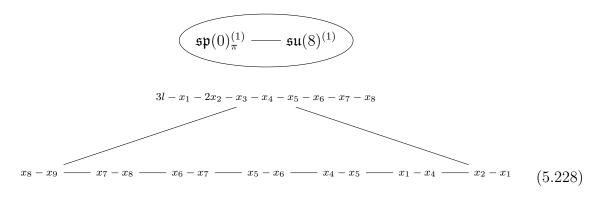
where the fiber in affine surface glues to $x_8 - x_9$.

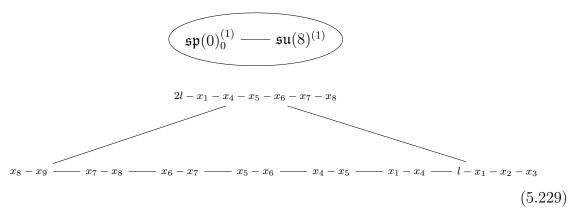


where the fiber in affine surface glues to $x_8 - x_9$.

Finally, we come to the gluing rules for $\mathfrak{su}(8)^{(1)}$ for which we have two versions depending on the choice of theta angle for $\mathfrak{sp}(0)$. The adjoint of \mathfrak{e}_8 decomposes into the adjoint plus an irreducible spinor of $\mathfrak{so}(16)$. In our study, this spinor corresponds to the node of $\mathfrak{so}(16)$ Dynkin diagram whose corresponding fiber is glued to $x_2 - x_1$ in (5.192). This is visible from the gluing rules (5.184) for $\mathfrak{e}_8^{(1)}$ since the extra particles in adjoint of \mathfrak{e}_8 come from the curve $x_3 - x_2$ which indeed transform in the spinor of $\mathfrak{so}(16)$ associated to $x_2 - x_1$ since $x_3 - x_2$ intersects $x_2 - x_1$.

Now, to obtain the gluing rules for $\mathfrak{su}(8)^{(1)}$, we delete $2l - x_1 - x_2 - x_4 - x_5 - x_6 - x_7$ from (5.192), and we have the choice to either delete $l - x_1 - x_2 - x_3$ or $x_2 - x_1$. This latter choice leads to another choice of spinor of $\mathfrak{so}(16)$. If we delete $x_2 - x_1$, then this matches the previous choice of spinor we had, and leads to the gluing rules for $\theta = 0$. If we delete $l - x_1 - x_2 - x_3$, then this does not match the previous choice of spinor we had, and leads to the gluing rules for $\theta = \pi$. In the latter case, $\mathfrak{su}(8)$ gauges the spinor of $\mathfrak{so}(16)$ in the adjoint of \mathfrak{e}_8 , and in the former case it does not. Thus the latter case has less global symmetry compared to former. We refer the reader to [38] for more details. The two gluing rules are thus as follows:





In both the cases, the fiber in affine surface glues to $x_8 - x_9$.

5.4.2 $\mathfrak{sp}(0)^{(1)}$ gluings: untwisted, with non-simply-laced

Until now, we have only considered simply laced subalgebras of \mathfrak{e}_8 . To generalize our gluing rules to non-simply laced subalgebras of \mathfrak{e}_8 , we use the folding of Dynkin diagrams. The Dynkin diagrams for untwisted affine non-simply laced algebras can be produced by folding the Dynkin diagrams for untwisted affine simply laced algebras. The foldings relevant in our analysis are:

$$\mathfrak{so}(2n)^{(1)} \to \mathfrak{so}(2n-1)^{(1)}$$
 (5.230)

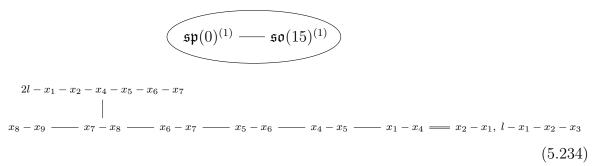
$$\mathfrak{e}_6^{(1)} \to \mathfrak{f}_4^{(1)}$$
 (5.231)

$$\mathfrak{so}(8)^{(1)} \to \mathfrak{so}(7)^{(1)} \to \mathfrak{g}_2^{(1)} \tag{5.232}$$

For example, to obtain the gluing rules for

$$\mathfrak{sp}(0)^{(1)} - \mathfrak{so}(15)^{(1)}$$
 (5.233)

we simply fold the graph (5.192) to obtain



where the fiber in affine surface glues to $x_8 - x_9$ and the rightmost node denotes two -2 curves $x_2 - x_1$ and $l - x_1 - x_2 - x_3$. Both of these curves glue to a copy of the

fiber of the corresponding surface in the geometry for $\mathfrak{so}(15)^{(1)}$. We can check that the weighted sum of fibers equals $3l - \sum x_i$.

Since we can now have multiple gluing curves associated to the gluing of dP_9 to some other surface, we have to make sure that all of the gluing curves are on an equal footing. More precisely, we have to make sure that the condition (5.17) is satisfied, which translates to the following condition. Let S_a be the different surfaces dP_9 is glued to, and let C_a^i be the different gluing curves in dP_9 for the gluing to S_a . The total gluing curve for the gluing to S_a is

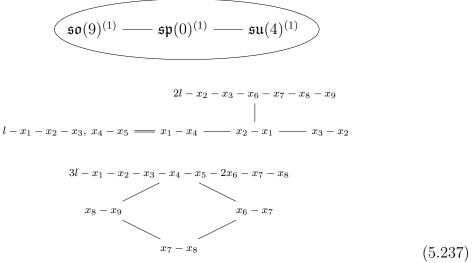
$$C_a := \sum_i C_a^i \tag{5.235}$$

Then (5.17) translates to the condition that

$$C_a^i \cdot C_b = C_a^j \cdot C_b \tag{5.236}$$

for all i, j, a, b. It can be easily verified that (5.234) satisfies this condition. This condition (5.236) will be an important consistency condition in what follows and the reader can verify that all of the geometries that follow satisfy (5.236).

By folding other gluing rules presented above, we can obtain the following gluing rules

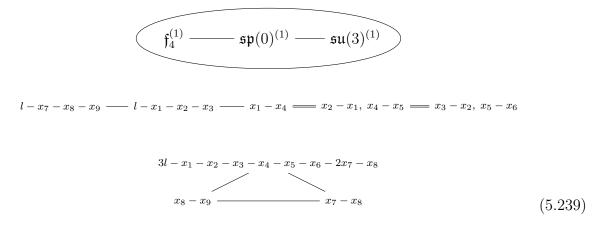


where the fibers in affine surfaces glue to $x_8 - x_9$ and $2l - x_2 - x_3 - x_6 - x_7 - x_8 - x_9$.

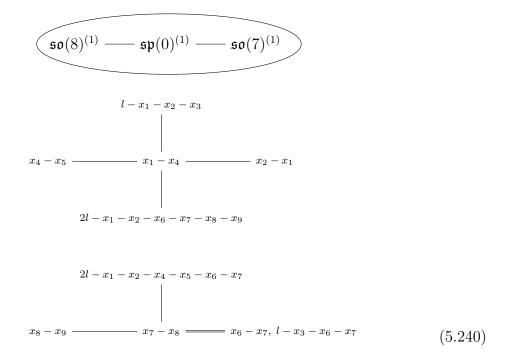
$$(\mathfrak{sp}(0)^{(1)} - \mathfrak{so}(13)^{(1)})$$

 $2l - x_1 - x_2 - x_4 - x_5 - x_6 - x_7$ | $x_8 - x_9 - x_7 - x_8 - x_6 - x_7 - x_5 - x_6 - x_7 - x_5 - x_6 - x_4 - x_5 - x_6 - x_1 - x_4, \ l - x_1 - x_3 - x_4 - x_5 - x_6 - x_7 - x_$

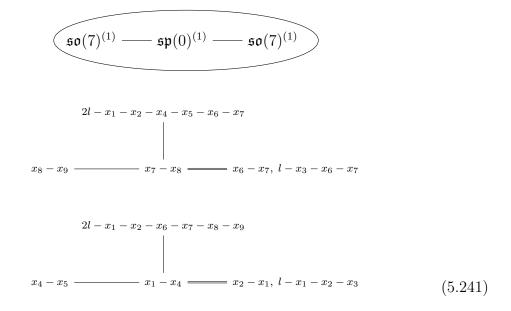
where the fiber in affine surface glues to $x_8 - x_9$.



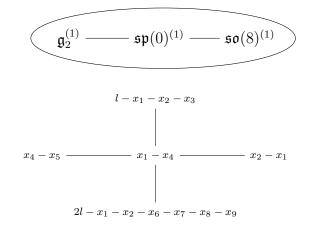
where the fibers in affine surfaces glue to $x_8 - x_9$ and $l - x_7 - x_8 - x_9$.



where the fibers in affine surfaces glue to $x_8 - x_9$ and $2l - x_1 - x_2 - x_6 - x_7 - x_8 - x_9$.

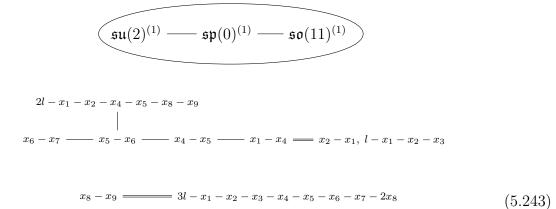


where the fibers in affine surfaces glue to $x_8 - x_9$ and $2l - x_1 - x_2 - x_6 - x_7 - x_8 - x_9$.

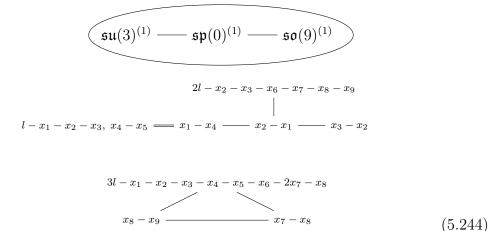


$$x_8 - x_9 - x_7 - x_8 = x_6 - x_7, \ l - x_3 - x_6 - x_7, \ 2l - x_1 - x_2 - x_4 - x_5 - x_6 - x_7 \tag{5.242}$$

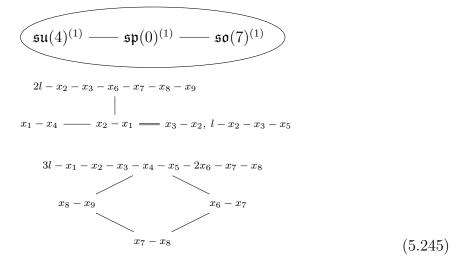
where the fibers in affine surfaces glue to $x_8 - x_9$ and $2l - x_1 - x_2 - x_6 - x_7 - x_8 - x_9$.



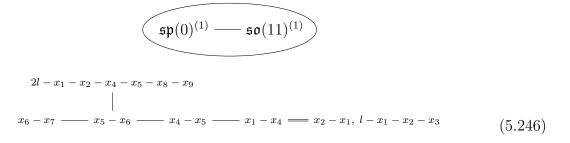
where the fibers in affine surfaces glue to $x_8 - x_9$ and $2l - x_1 - x_2 - x_4 - x_5 - x_8 - x_9$.



where the fibers in affine surfaces glue to $x_8 - x_9$ and $2l - x_2 - x_3 - x_6 - x_7 - x_8 - x_9$.



where the fibers in affine surfaces glue to $x_8 - x_9$ and $2l - x_2 - x_3 - x_6 - x_7 - x_8 - x_9$.



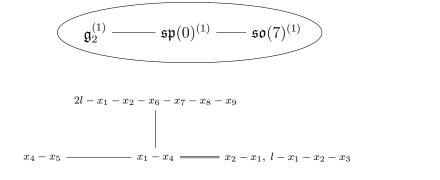
where the fiber in affine surface glues to $2l - x_1 - x_2 - x_4 - x_5 - x_8 - x_9$.



 $l - x_7 - x_8 - x_9 - l - x_1 - x_2 - x_3 - x_1 - x_4 = x_2 - x_1, \ x_4 - x_5 = x_3 - x_2, \ x_5 - x_6$

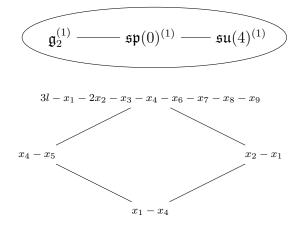
$$x_8 - x_9 = 3l - x_1 - x_2 - x_3 - x_4 - x_5 - x_6 - x_7 - 2x_8$$
(5.247)

where the fibers in affine surfaces glue to $x_8 - x_9$ and $l - x_7 - x_8 - x_9$.



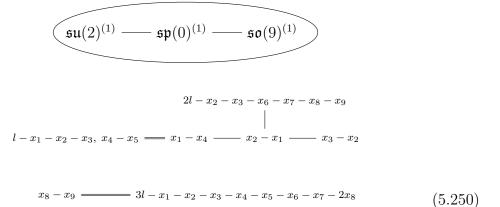
$$x_8 - x_9 - x_7 - x_8 = x_6 - x_7, \ l - x_3 - x_6 - x_7, \ 2l - x_1 - x_2 - x_4 - x_5 - x_6 - x_7 \tag{5.248}$$

where the fibers in affine surfaces glue to $x_8 - x_9$ and $2l - x_1 - x_2 - x_6 - x_7 - x_8 - x_9$.

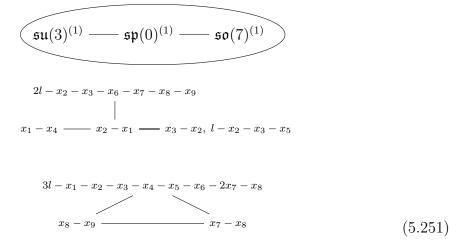


$$x_8 - x_9 - x_7 - x_8 = x_6 - x_7, \ l - x_3 - x_6 - x_7, \ 2l - x_1 - x_2 - x_4 - x_5 - x_6 - x_7 \tag{5.249}$$

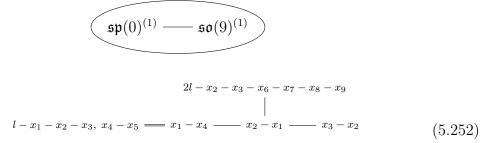
where the fibers in affine surfaces glue to $x_8 - x_9$ and $3l - x_1 - 2x_2 - x_3 - x_4 - x_6 - x_7 - x_8 - x_9$.



where the fibers in affine surfaces glue to $x_8 - x_9$ and $2l - x_2 - x_3 - x_6 - x_7 - x_8 - x_9$.



where the fibers in affine surfaces glue to $x_8 - x_9$ and $2l - x_2 - x_3 - x_6 - x_7 - x_8 - x_9$.

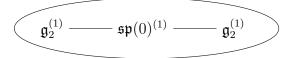


where the fiber in affine surface glues to $2l - x_2 - x_3 - x_6 - x_7 - x_8 - x_9$.



$$l - x_7 - x_8 - x_9 - l - x_1 - x_2 - x_3 - x_1 - x_4 = x_2 - x_1, x_4 - x_5 = x_3 - x_2, x_5 - x_6$$
(5.253)

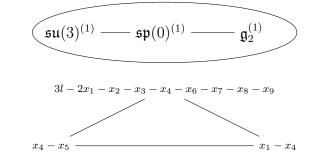
where the fiber in affine surface glues to $l - x_7 - x_8 - x_9$.



 $2l - x_1 - x_2 - x_6 - x_7 - x_8 - x_9 - x_1 - x_4 = x_2 - x_1, x_4 - x_5, l - x_1 - x_2 - x_3$

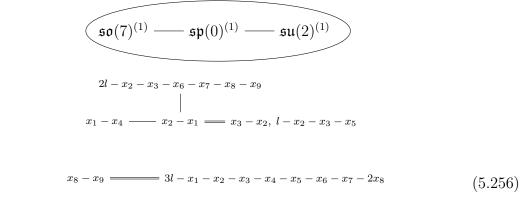
$$x_8 - x_9 - x_7 - x_8 = x_6 - x_7, \ l - x_3 - x_6 - x_7, \ 2l - x_1 - x_2 - x_4 - x_5 - x_6 - x_7 \tag{5.254}$$

where the fibers in affine surfaces glue to $x_8 - x_9$ and $2l - x_1 - x_2 - x_6 - x_7 - x_8 - x_9$.

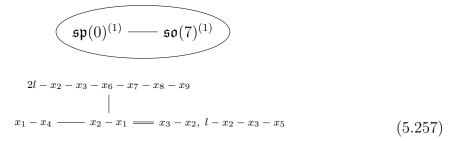


$$x_8 - x_9 - x_7 - x_8 = x_6 - x_7, \ l - x_3 - x_6 - x_7, \ 2l - x_1 - x_2 - x_4 - x_5 - x_6 - x_7 \tag{5.255}$$

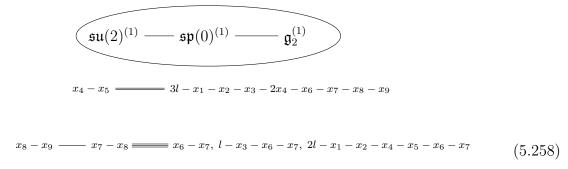
where the fibers in affine surfaces glue to $x_8 - x_9$ and $3l - 2x_1 - x_2 - x_3 - x_4 - x_6 - x_7 - x_8 - x_9$.



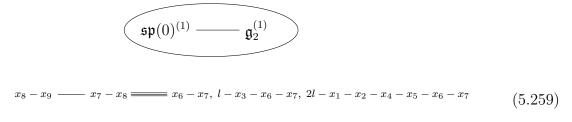
where the fibers in affine surfaces glue to $x_8 - x_9$ and $2l - x_2 - x_3 - x_6 - x_7 - x_8 - x_9$.



where the fiber in affine surface glues to $2l - x_2 - x_3 - x_6 - x_7 - x_8 - x_9$.

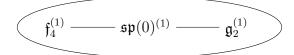


where the fibers in affine surfaces glue to $x_8 - x_9$ and $3l - x_1 - x_2 - x_3 - 2x_4 - x_6 - x_7 - x_8 - x_9$.



where the fiber in affine surface glues to $x_8 - x_9$.

The above cases do not completely exhaust all the possible non-simply laced subalgebras of \mathfrak{e}_8 . Some of these subalgebras cannot be thought of as foldings of simply laced subalgebras of \mathfrak{e}_8 . One such example is $\mathfrak{f}_4 \oplus \mathfrak{g}_2$. Notice that unfolding $\mathfrak{f}_4^{(1)} \oplus \mathfrak{g}_2^{(1)}$ leads to $\mathfrak{e}_6^{(1)} \oplus \mathfrak{so}(8)^{(1)}$, but $\mathfrak{e}_6 \oplus \mathfrak{so}(8)$ is not a subalgebra of \mathfrak{e}_8 . To obtain the gluing rules for this example, we find a collection of curves giving rise to $\mathfrak{g}_2^{(1)}$ not intersecting (5.253) and satisfying (5.236):

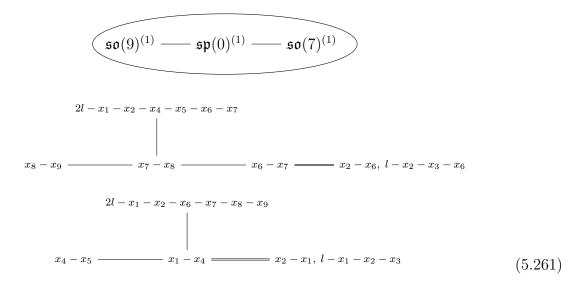


 $l - x_7 - x_8 - x_9 - l - x_1 - x_2 - x_3 - x_1 - x_4 = x_2 - x_1, \ x_4 - x_5 = x_3 - x_2, \ x_5 - x_6$

$$x_8 - x_9 - x_7 - x_8 = l - x_1 - x_4 - x_7, \ l - x_2 - x_5 - x_7, \ l - x_3 - x_6 - x_7 \tag{5.260}$$

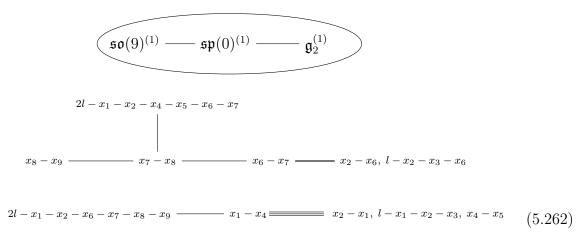
where the fibers in affine surfaces glue to $x_8 - x_9$ and $l - x_7 - x_8 - x_9$. Notice that even though, by the virtue of (5.236), the total gluing curves see different component gluing curves equally, the different components do not. For example, even though the gluing curve $x_3 - x_2$ has different intersections with the gluing curves $l - x_2 - x_5 - x_7$ and $l - x_1 - x_4 - x_7$, the total gluing curve $(x_3 - x_2) + (x_5 - x_6)$ equal intersections with the two gluing curves $l - x_2 - x_5 - x_7$ and $l - x_1 - x_4 - x_7$, as required by (5.236). Similar remarks apply to many of the gluing rules that follow.

To obtain the gluing rules for $\mathfrak{so}(9) \oplus \mathfrak{so}(7)$, we start from (5.241) and extend the chains for one of the $\mathfrak{so}(7)$:



where the fibers in affine surfaces glue to $x_8 - x_9$ and $2l - x_1 - x_2 - x_6 - x_7 - x_8 - x_9$.

By folding $\mathfrak{so}(7)^{(1)}$ we can obtain $\mathfrak{g}_2^{(1)}$, so folding the above gluing rules we obtain the following gluing rules



where the fibers in affine surfaces glue to $x_8 - x_9$ and $2l - x_1 - x_2 - x_6 - x_7 - x_8 - x_9$.

5.4.3 $\mathfrak{sp}(0)^{(1)}$ gluings: twisted algebras, undirected edges

Now we provide gluing rules for the cases involving twisted gauge algebras and undirected edges, that is gluing rules of the form

$$\mathfrak{g}_{\alpha}^{(q_{\alpha})} \longrightarrow \mathfrak{sp}(0)^{(1)} \longrightarrow \mathfrak{g}_{\gamma}^{(q_{\gamma})}$$
(5.263)

Most of these gluing rules can be understood as foldings of gluing rules of the form

$$\mathfrak{g}_{\alpha}^{(1)} \longrightarrow \mathfrak{sp}(0)^{(1)} \longrightarrow \mathfrak{g}_{\gamma}^{(1)}$$
(5.264)

provided above. The relevant foldings are

$$\mathfrak{so}(4n)^{(1)} \to \mathfrak{su}(2n)^{(2)} \to \mathfrak{su}(2n-1)^{(2)} \tag{5.265}$$

$$\mathfrak{so}(7)^{(1)} \to \mathfrak{su}(4)^{(2)} \to \mathfrak{su}(3)^{(2)} \tag{5.266}$$

$$\mathfrak{so}(2n+1)^{(1)} \to \mathfrak{so}(2n)^{(2)} \tag{5.267}$$

$$\mathfrak{g}_2^{(1)} \to \mathfrak{su}(3)^{(2)} \tag{5.268}$$

$$\mathbf{e}_7^{(1)} \to \mathbf{e}_6^{(2)} \tag{5.269}$$

$$f_4^{(1)} \to \mathfrak{so}(8)^{(3)}$$
 (5.270)

For example, for $\mathfrak{so}(14)^{(2)}$, we fold (5.234) to obtain

$$\mathfrak{sp}(0)^{(1)} - \mathfrak{so}(14)^{(2)}$$

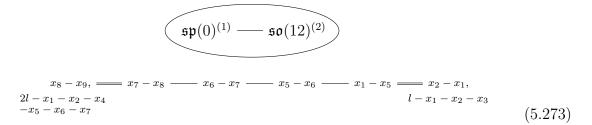
(5.271)

where two copies of fibers in affine surface glue to $x_8 - x_9$, $2l - x_1 - x_2 - x_4 - x_5 - x_6 - x_7$. Let d_a be the dual Coxeter labels for $\mathfrak{so}(14)^{(2)}$ and f_a be the fibers in the Hirzebruch surfaces corresponding to $\mathfrak{so}(14)^{(2)}$. Then,

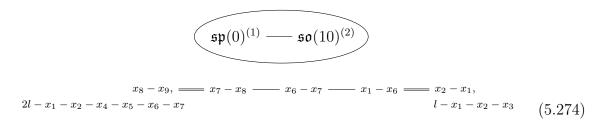
$$2d_a f_a = (x_8 - x_9) + (2l - x_1 - x_2 - x_4 - x_5 - x_6 - x_7) + 2(x_7 - x_8) + 2(x_6 - x_7) + 2(x_5 - x_6) + 2(x_4 - x_5) + 2(x_1 - x_4) + (x_2 - x_1) + (l - x_1 - x_2 - x_3) = 3l - \sum x_i$$
(5.272)

Thus, (5.60) holds true in this case. Same holds true for all the following examples in this subsection, as the reader can verify.

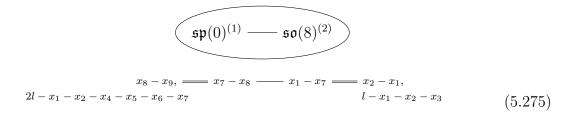
To obtain other $\mathfrak{so}(2n)^{(2)}$ of lower rank, we add the curves lying in the middle of the chain in (5.271). Adding $x_4 - x_5$ to $x_1^{\prime} - x_4$, we obtain the gluing rules for $\mathfrak{so}(12)^{(2)}$:



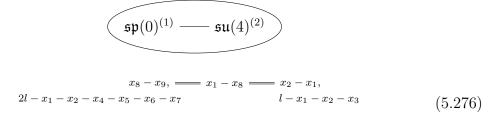
where $x_8 - x_9$, $2l - x_1 - x_2 - x_4 - x_5 - x_6 - x_7$ glue to fibers in affine surface. Continuing in this fashion, we obtain



where $x_8 - x_9$, $2l - x_1 - x_2 - x_4 - x_5 - x_6 - x_7$ glue to fibers in affine surface.



where $x_8 - x_9$, $2l - x_1 - x_2 - x_4 - x_5 - x_6 - x_7$ glue to fibers in affine surface.



where $x_8 - x_9$, $2l - x_1 - x_2 - x_4 - x_5 - x_6 - x_7$ glue to fibers in affine surface.

By folding (5.192), we obtain the following two gluing rules

where $x_8 - x_9$, $x_2 - x_1$ glue to fibers in the affine surface.

where $x_8 - x_9$, $l - x_1 - x_2 - x_3$ glue to fibers in the affine surface.

Combining $x_6 - x_7$, $x_5 - x_6$ and $x_4 - x_5$ in (5.277), we obtain the gluing rules for $\mathfrak{su}(6)^{(2)}$:

$$\mathfrak{sp}(0)^{(1)} - \mathfrak{su}(6)^{(2)}$$

$$2l - x_1 - x_2 - x_4 - x_5 - x_6 - x_7, \ l - x_1 - x_2 - x_3$$

$$\|$$

$$x_8 - x_9, - x_7 - x_8, - x_4 - x_7$$

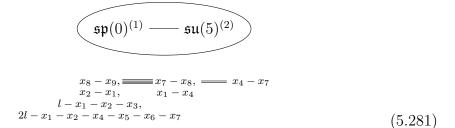
$$x_2 - x_1 - x_4 - x_7$$
(5.279)

where $x_8 - x_9$, $x_2 - x_1$ glue to fibers in the affine surface.

Folding (5.277), we obtain

where $x_8 - x_9$, $x_2 - x_1$, $l - x_1 - x_2 - x_3$ and $2l - x_1 - x_2 - x_4 - x_5 - x_6 - x_7$ glue to four copies of fiber in the affine surface.

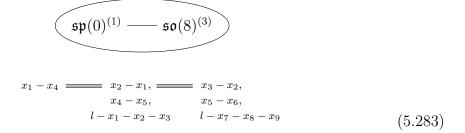
By adding the curves in the previous configuration, we obtain the following two:



where $x_8 - x_9$, $x_2 - x_1$, $l - x_1 - x_2 - x_3$ and $2l - x_1 - x_2 - x_4 - x_5 - x_6 - x_7$ glue to four copies of fiber in the affine surface.

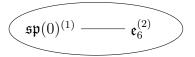
where $x_8 - x_9$, $x_2 - x_1$, $l - x_1 - x_2 - x_3$ and $2l - x_1 - x_2 - x_4 - x_5 - x_6 - x_7$ glue to four copies of fiber in the affine surface.

Folding (5.253), we obtain

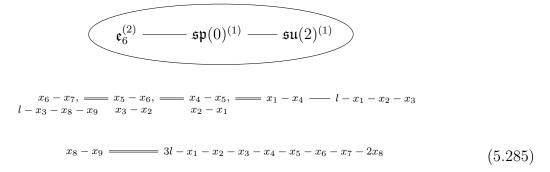


where $x_3 - x_2$, $x_5 - x_6$ and $l - x_7 - x_8 - x_9$ glue to three copies of fiber in the affine surface.

By folding (5.190) and (5.187) we obtain:

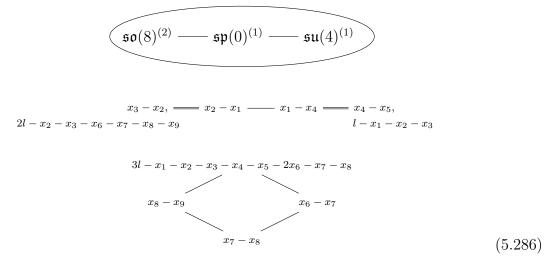


where $l - x_3 - x_8 - x_9$ and $x_6 - x_7$ glue to two copies of fiber in the affine surface.

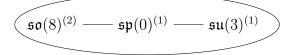


where $x_8 - x_9$, $l - x_3 - x_8 - x_9$ and $x_6 - x_7$ glue to fibers inside corresponding affine surfaces.

In a similar fashion, by folding other configurations and sometimes adding some of the curves in them, we can obtain the following configurations:



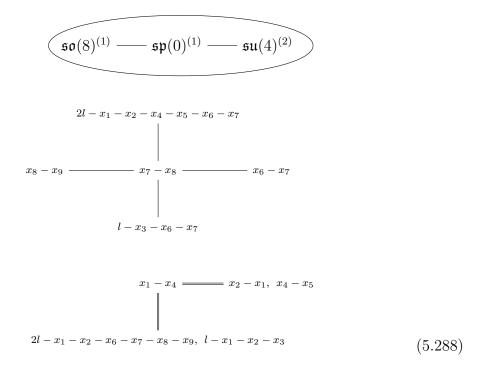
where $x_8 - x_9$, $2l - x_2 - x_3 - x_6 - x_7 - x_8 - x_9$ and $x_3 - x_2$ glue to fibers inside corresponding affine surfaces.



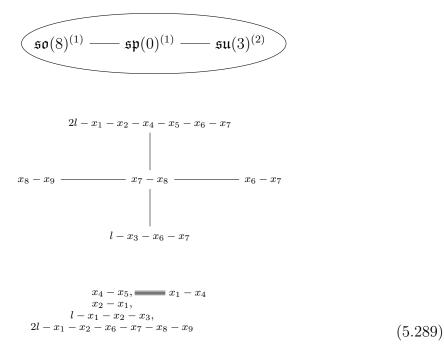
$$3l - x_1 - x_2 - x_3 - x_4 - x_5 - 2x_6 - x_7 - x_8$$

$$x_8 - x_9 - x_6 - x_8$$
(5.287)

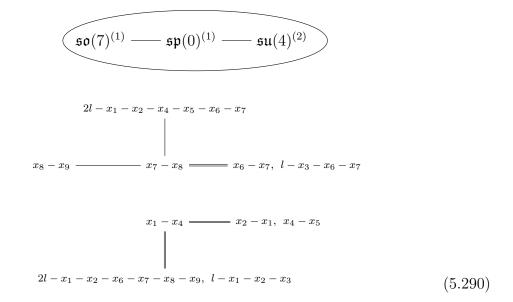
where $x_8 - x_9$, $2l - x_2 - x_3 - x_6 - x_7 - x_8 - x_9$ and $x_3 - x_2$ glue to fibers inside corresponding affine surfaces.



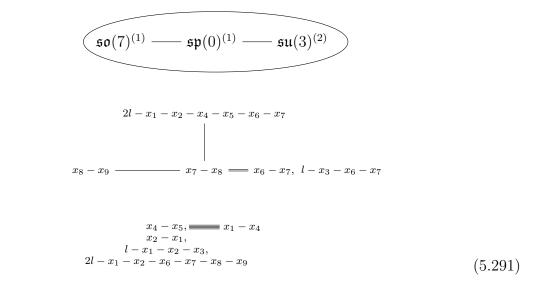
where $x_8 - x_9$, $2l - x_1 - x_2 - x_6 - x_7 - x_8 - x_9$ and $l - x_1 - x_2 - x_3$ glue to fibers inside corresponding affine surfaces.



where $x_8 - x_9$, $2l - x_1 - x_2 - x_6 - x_7 - x_8 - x_9$, $x_2 - x_1$, $x_4 - x_5$ and $l - x_1 - x_2 - x_3$ glue to fibers inside corresponding affine surfaces.

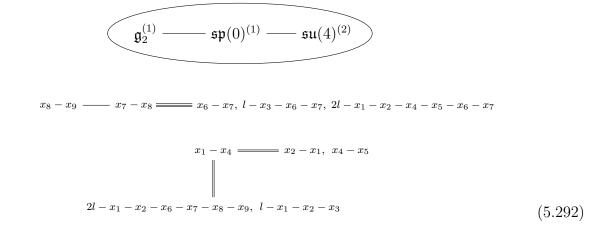


where $x_8 - x_9$, $2l - x_1 - x_2 - x_6 - x_7 - x_8 - x_9$ and $l - x_1 - x_2 - x_3$ glue to fibers inside corresponding affine surfaces.

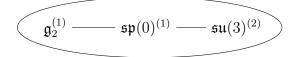


where $x_8 - x_9$, $2l - x_1 - x_2 - x_6 - x_7 - x_8 - x_9$, $x_2 - x_1$, $x_4 - x_5$ and $l - x_1 - x_2 - x_3$

glue to fibers inside corresponding affine surfaces.



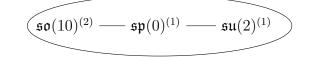
where $x_8 - x_9$, $2l - x_1 - x_2 - x_6 - x_7 - x_8 - x_9$ and $l - x_1 - x_2 - x_3$ glue to fibers inside corresponding affine surfaces.



 $x_8 - x_9 - x_7 - x_8 = x_6 - x_7, \ l - x_3 - x_6 - x_7, \ 2l - x_1 - x_2 - x_4 - x_5 - x_6 - x_7$

$$\begin{array}{c}
x_4 - x_5, \underbrace{\qquad} x_1 - x_4 \\
x_2 - x_1, \\
l - x_1 - x_2 - x_3, \\
2l - x_1 - x_2 - x_6 - x_7 - x_8 - x_9
\end{array} \tag{5.293}$$

where $x_8 - x_9$, $2l - x_1 - x_2 - x_6 - x_7 - x_8 - x_9$, $x_2 - x_1$, $x_4 - x_5$ and $l - x_1 - x_2 - x_3$ glue to fibers inside corresponding affine surfaces.

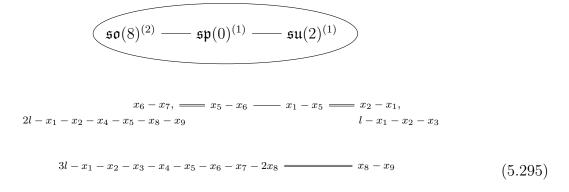


$$x_{6} - x_{7}, = x_{5} - x_{6} - x_{4} - x_{5} - x_{1} - x_{4} = x_{2} - x_{1},$$

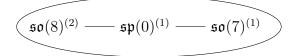
$$2l - x_{1} - x_{2} - x_{4} - x_{5} - x_{8} - x_{9} \qquad l - x_{1} - x_{2} - x_{3}$$

$$3l - x_{1} - x_{2} - x_{3} - x_{4} - x_{5} - x_{6} - x_{7} - 2x_{8} = x_{8} - x_{9} \qquad (5.294)$$

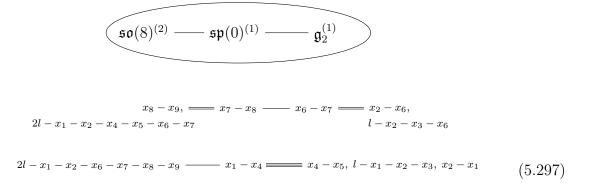
where $x_8 - x_9$ and $2l - x_1 - x_2 - x_4 - x_5 - x_8 - x_9$, $x_6 - x_7$ glue to fibers inside corresponding affine surfaces.



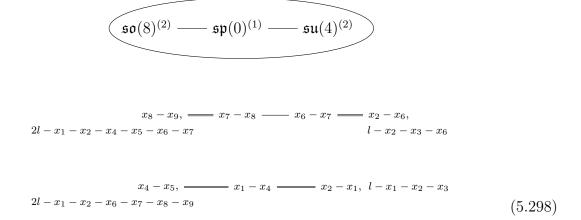
where $x_8 - x_9$, $2l - x_1 - x_2 - x_4 - x_5 - x_6 - x_7$ and $x_5 - x_9$ glue to fibers inside corresponding affine surfaces.



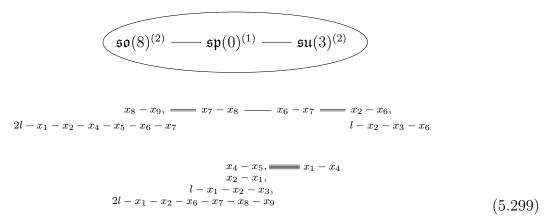
where $x_8 - x_9$, $2l - x_1 - x_2 - x_4 - x_5 - x_6 - x_7$ and $2l - x_1 - x_2 - x_6 - x_7 - x_8 - x_9$ glue to fibers inside corresponding affine surfaces.



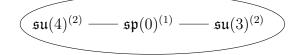
where $x_8 - x_9$, $2l - x_1 - x_2 - x_4 - x_5 - x_6 - x_7$ and $2l - x_1 - x_2 - x_6 - x_7 - x_8 - x_9$ glue to fibers inside corresponding affine surfaces.



where $x_8 - x_9$, $2l - x_1 - x_2 - x_4 - x_5 - x_6 - x_7$, $x_4 - x_5$ and $2l - x_1 - x_2 - x_6 - x_7 - x_8 - x_9$ glue to fibers inside corresponding affine surfaces.



where $2l - x_1 - x_2 - x_4 - x_5 - x_6 - x_7$, $x_8 - x_9$, $x_4 - x_5$, $x_2 - x_1$, $l - x_1 - x_2 - x_3$ and $2l - x_1 - x_2 - x_6 - x_7 - x_8 - x_9$ glue to fibers inside corresponding affine surfaces.



$$\begin{array}{c}
x_4 - x_5, = x_1 - x_4 \\
x_2 - x_1, \\
l - x_1 - x_2 - x_3, \\
2l - x_1 - x_2 - x_6 - x_7 - x_8 - x_9
\end{array}$$
(5.300)

where $2l - x_1 - x_2 - x_4 - x_5 - x_6 - x_7$, $x_8 - x_9$, $x_4 - x_5$, $x_2 - x_1$, $l - x_1 - x_2 - x_3$ and $2l - x_1 - x_2 - x_6 - x_7 - x_8 - x_9$ glue to fibers inside corresponding affine surfaces.

$$(\mathfrak{su}(3)^{(2)} - \mathfrak{sp}(0)^{(1)} - \mathfrak{su}(3)^{(2)})$$

$$\begin{array}{c}
x_8 - x_9, & x_6 - x_8 \\
x_2 - x_6, \\
l - x_2 - x_3 - x_6, \\
2l - x_1 - x_2 - x_4 - x_5 - x_6 - x_7 \\
\end{array}$$

$$\begin{array}{c}
x_4 - x_5, & x_1 - x_4 \\
x_2 - x_1, \\
l - x_1 - x_2 - x_3, \\
2l - x_1 - x_2 - x_6 - x_7 - x_8 - x_9 \\
\end{array}$$
(5.301)

where $2l - x_1 - x_2 - x_4 - x_5 - x_6 - x_7$, $x_8 - x_9$, $x_2 - x_6$, $l - x_2 - x_3 - x_6$, $x_4 - x_5$, $x_2 - x_1$, $l - x_1 - x_2 - x_3$ and $2l - x_1 - x_2 - x_6 - x_7 - x_8 - x_9$ glue to fibers inside corresponding affine surfaces.

$$\underbrace{\mathfrak{f}_4^{(1)} - \mathfrak{sp}(0)^{(1)} - \mathfrak{su}(3)^{(2)}}_{}$$

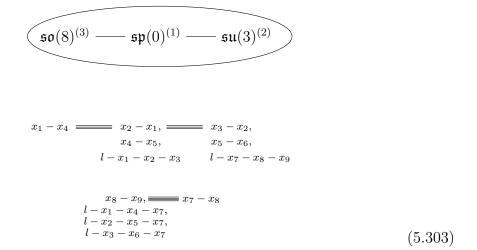
 $l - x_7 - x_8 - x_9 - l - x_1 - x_2 - x_3 - x_1 - x_4 - x_2 - x_1, x_4 - x_5 - x_3 - x_2, x_5 - x_6$

$$\begin{array}{c} x_8 - x_9, & \hline \\ x_7 - x_8 \\ l - x_1 - x_4 - x_7, \\ l - x_2 - x_5 - x_7, \\ l - x_3 - x_6 - x_7 \end{array}$$

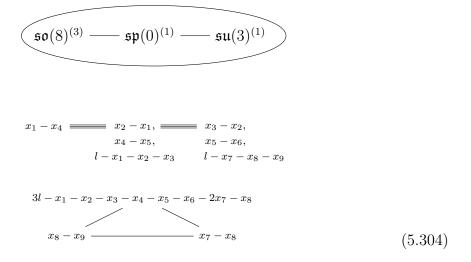
$$(5.302)$$

where $x_8 - x_9$, $l - x_1 - x_4 - x_7$, $l - x_2 - x_5 - x_7$, $l - x_3 - x_6 - x_7$ and $l - x_7 - x_8 - x_9$

glue to fibers inside corresponding affine surfaces.



where $x_8 - x_9$, $l - x_1 - x_4 - x_7$, $l - x_2 - x_5 - x_7$, $l - x_3 - x_6 - x_7$, $x_3 - x_2$, $x_5 - x_6$, and $l - x_7 - x_8 - x_9$ glue to fibers inside corresponding affine surfaces.



where $x_8 - x_9$, $x_3 - x_2$, $x_5 - x_6$, and $l - x_7 - x_8 - x_9$ glue to fibers inside corresponding

affine surfaces.

$$\mathfrak{so}(8)^{(3)} - \mathfrak{sp}(0)^{(1)} - \mathfrak{su}(2)^{(1)}$$

$$x_{1} - x_{4} = x_{2} - x_{1}, = x_{3} - x_{2},$$

$$x_{4} - x_{5}, \qquad x_{5} - x_{6},$$

$$l - x_{1} - x_{2} - x_{3} \qquad l - x_{7} - x_{8} - x_{9}$$

$$x_{8} - x_{9} = 3l - x_{1} - x_{2} - x_{3} - x_{4} - x_{5} - x_{6} - x_{7} - 2x_{8} \qquad (5.305)$$

where $x_8 - x_9$, $x_3 - x_2$, $x_5 - x_6$, and $l - x_7 - x_8 - x_9$ glue to fibers inside corresponding affine surfaces.

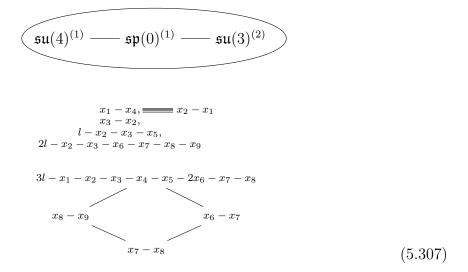
$$(\mathfrak{su}(3)^{(1)} - \mathfrak{sp}(0)^{(1)} - \mathfrak{su}(4)^{(2)})$$

$$3l - x_1 - x_2 - x_3 - x_4 - x_5 - x_6 - 2x_7 - x_8$$

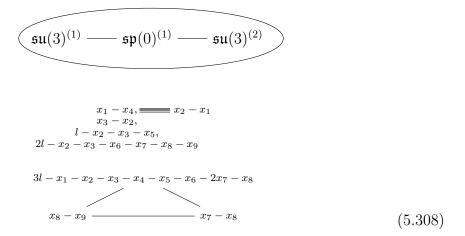
$$x_8 - x_9 - x_7 - x_8$$
(5.306)

where $x_8 - x_9$, $x_3 - x_2$ and $2l - x_2 - x_3 - x_6 - x_7 - x_8 - x_9$ glue to fibers inside

corresponding affine surfaces.

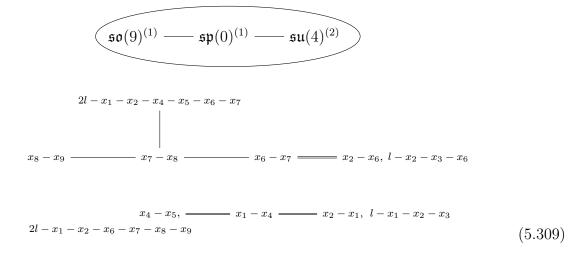


where $x_8 - x_9$, $x_3 - x_2$, $x_1 - x_4$, $l - x_2 - x_3 - x_5$ and $2l - x_2 - x_3 - x_6 - x_7 - x_8 - x_9$ glue to fibers inside corresponding affine surfaces.

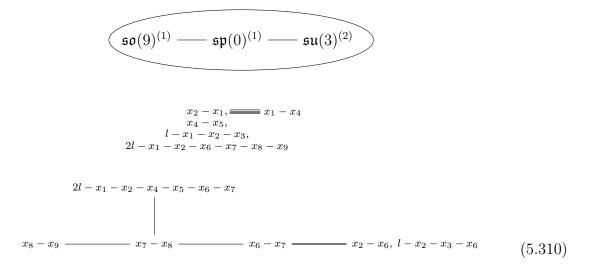


where $x_8 - x_9$, $x_3 - x_2$, $x_1 - x_4$, $l - x_2 - x_3 - x_5$ and $2l - x_2 - x_3 - x_6 - x_7 - x_8 - x_9$

glue to fibers inside corresponding affine surfaces.



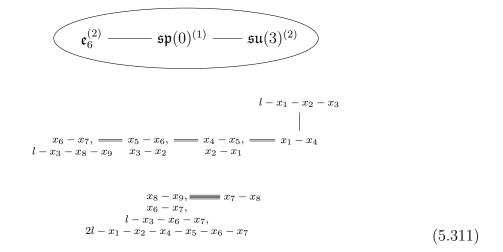
where $x_8 - x_9$, $x_4 - x_5$ and $2l - x_1 - x_2 - x_6 - x_7 - x_8 - x_9$ glue to fibers inside corresponding affine surfaces.



where $x_8 - x_9$, $x_2 - x_1$, $x_4 - x_5$, $l - x_1 - x_2 - x_3$ and $2l - x_1 - x_2 - x_6 - x_7 - x_8 - x_9$ glue to fibers inside corresponding affine surfaces.

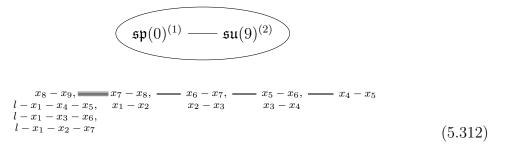
Now, we are left with some possibilities that do not arise as foldings. For example, the unfolding of $\mathfrak{e}_6^{(2)} \oplus \mathfrak{su}(3)^{(1)}$ is $\mathfrak{e}_7^{(1)} \oplus \mathfrak{su}(3)^{(1)}$ which cannot be embedded into $\mathfrak{e}_8^{(1)}$. To obtain the gluing rules for this case, we notice that folding of (5.190) has zero mutual

intersection with (5.196).

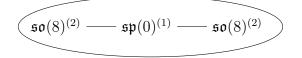


where $x_8 - x_9$, $x_6 - x_7$, $l - x_3 - x_6 - x_7$, $2l - x_1 - x_2 - x_4 - x_5 - x_6 - x_7$, $x_6 - x_7$ and $l - x_7 - x_8 - x_9$ glue to fibers inside corresponding affine surfaces.

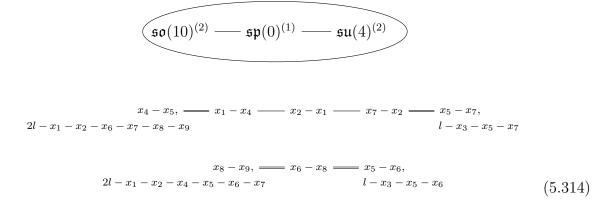
In a similar fashion, by folding, adding curves or by guessing a correct configuration of curves, we can obtain all the other following gluing rules:



where $x_8 - x_9$, $l - x_1 - x_4 - x_5$, $l - x_1 - x_3 - x_6$ and $l - x_1 - x_2 - x_7$ glue to four copies of fiber in the affine surface.



where $x_8 - x_9$, $2l - x_1 - x_2 - x_4 - x_5 - x_6 - x_7$, $x_4 - x_5$ and $2l - x_1 - x_2 - x_6 - x_7 - x_8 - x_9$ glue to fibers inside corresponding affine surfaces.



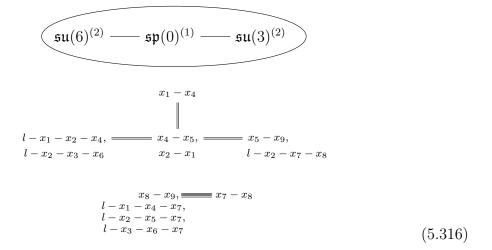
where $x_8 - x_9$, $2l - x_1 - x_2 - x_4 - x_5 - x_6 - x_7$, $x_4 - x_5$ and $2l - x_1 - x_2 - x_6 - x_7 - x_8 - x_9$ glue to fibers inside corresponding affine surfaces.

$$(\mathfrak{so}(10)^{(2)} - \mathfrak{sp}(0)^{(1)} - \mathfrak{su}(3)^{(2)})$$

$$\begin{array}{c}
x_8 - x_9, & \hline x_6 - x_8 \\
x_5 - x_6, \\
l - x_3 - x_5 - x_6, \\
2l - x_1 - x_2 - x_4 - x_5 - x_6 - x_7
\end{array}$$
(5.315)

where $x_8 - x_9$, $x_5 - x_6$, $l - x_3 - x_5 - x_6$, $2l - x_1 - x_2 - x_4 - x_5 - x_6 - x_7$, $x_4 - x_5$ and

 $2l - x_1 - x_2 - x_6 - x_7 - x_8 - x_9$ glue to fibers inside corresponding affine surfaces.



where $x_8 - x_9$, $l - x_1 - x_4 - x_7$, $l - x_2 - x_5 - x_7$, $l - x_3 - x_6 - x_7$, $x_5 - x_9$ and $l - x_2 - x_7 - x_8$ glue to fibers inside corresponding affine surfaces.

$$(\mathfrak{su}(5)^{(2)} - \mathfrak{sp}(0)^{(1)} - \mathfrak{su}(3)^{(2)})$$

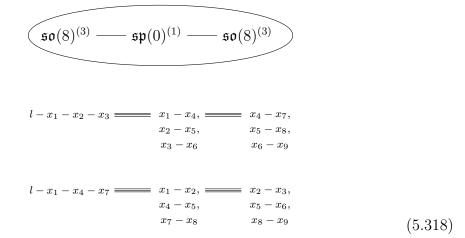
$$\begin{array}{c} l - x_1 - x_2 - x_4, & \underbrace{\qquad} x_4 - x_5, & \underbrace{\qquad} x_1 - x_4 \\ l - x_2 - x_3 - x_6, & x_2 - x_1 \\ l - x_2 - x_7 - x_8, & \\ x_5 - x_9 \end{array}$$

$$\begin{array}{c} x_8 - x_9, & \underbrace{\qquad} x_7 - x_8 \\ l - x_1 - x_4 - x_7, & \\ l - x_2 - x_5 - x_7, & \\ l - x_3 - x_6 - x_7 \end{array}$$

$$(5.317)$$

where $x_8 - x_9$, $l - x_1 - x_4 - x_7$, $l - x_2 - x_5 - x_7$, $l - x_3 - x_6 - x_7$, $x_5 - x_9$, $l - x_2 - x_3 - x_6$,

 $l - x_1 - x_2 - x_4$ and $l - x_2 - x_7 - x_8$ glue to fibers inside corresponding affine surfaces.



where $x_8 - x_9$, $x_5 - x_6$, $x_2 - x_3$, $x_6 - x_9$, $x_5 - x^8$ and $x_4 - x_7$ glue to fibers inside corresponding affine surfaces.

5.4.4 $\mathfrak{sp}(0)^{(1)}$ gluings: Directed edges

Finally we consider cases in which one or both the neighbors of $\mathfrak{sp}(0)^{(1)}$ are connected to it via directed edges. Our main constraint comes from (5.60) which states that the torus fibers must be glued appropriately. Let us define $C_{0,\alpha}$ be a -2 curve in dP_9 which glues to the affine surface for $\mathfrak{g}_{\alpha}^{(q_{\alpha})}$ in the gluing rule associated to an undirected edge, that is gluing rule for

$$\mathfrak{sp}(0)^{(1)} - \mathfrak{g}_{\alpha}^{(q_{\alpha})}$$
(5.319)

If $q_{\alpha} = 1$, then there is a unique $C_{0,\alpha}$. If $q_{\alpha} > 1$, then there can be multiple such -2 curves. In this case, we pick the curve containing the blowup x_9 as $C_{0,\alpha}$. This uniquely fixes the -2 curve $C_{0,\alpha}$. The reason for the prominence of the blowup x_9 in this definition is that the KK mass $\frac{1}{R}$ enters into the volume of x_9 , and the volume of any other curve in dP_9 that does not involve x_9 is independent of $\frac{1}{R}$. We refer the reader to [4] for more details.

To obtain the gluing rules for

$$\mathfrak{g}_{\alpha}^{(q_{\alpha})} - \mathfrak{sp}(0)^{(1)} \leftarrow e_{\gamma} - \mathfrak{g}_{\gamma}^{(q_{\gamma})}$$
(5.320)

we start from the gluing rules for

$$\mathfrak{g}_{\alpha}^{(q_{\alpha})} - \mathfrak{sp}(0)^{(1)} - \mathfrak{g}_{\gamma}^{(q_{\gamma})}$$
(5.321)

and simply replace the curve $C_{0,\gamma}$ in dP_9 by the curve $C_{0,\gamma} + e_{\gamma} (3l - \sum x_i)$. Similarly, to obtain the gluing rules for

$$\mathfrak{g}_{\alpha}^{(q_{\alpha})} \longrightarrow \mathfrak{sp}(0)^{(1)} \longleftarrow e_{\gamma} \longrightarrow \mathfrak{g}_{\gamma}^{(q_{\gamma})}$$
(5.322)

we start from the gluing rules for

$$\mathfrak{g}_{\alpha}^{(q_{\alpha})} - \mathfrak{sp}(0)^{(1)} - \mathfrak{g}_{\gamma}^{(q_{\gamma})}$$
(5.323)

and simply replace the curves $C_{0,\gamma}$ and $C_{0,\alpha}$ in dP_9 by the curves $C_{0,\gamma} + e_{\gamma} (3l - \sum x_i)$ and $C_{0,\alpha} + e_{\alpha} (3l - \sum x_i)$ respectively. It is trivial to see that this replacement satisfies (5.60).

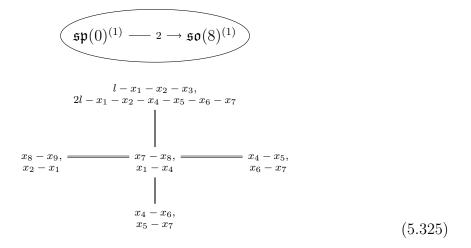
Now we only need to consider gluing rules of the form

$$\mathfrak{sp}(0)^{(1)} \longrightarrow \mathfrak{g}_{\gamma}^{(q_{\gamma})}$$

$$(5.324)$$

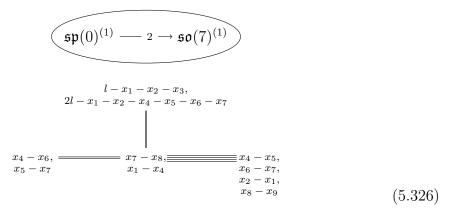
since in the context of 6d SCFTs, it is not possible for any other node to attach to $\mathfrak{sp}(0)^{(1)}$ in (5.324).

We first work out the following gluing rules by hand:



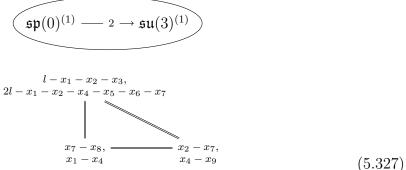
where $x_8 - x_9$, $x_2 - x_1$ glue to two copies of fiber in the affine surface. Indeed we can check that twice the torus fiber for $\mathfrak{so}(8)^{(1)}$ is glued to $3l - \sum x_i$.

By folding the above gluing rules, we obtain:



where $x_8 - x_9$, $x_2 - x_1$, $x_6 - x_7$, $x_4 - x_5$ glue to four copies of fiber in the affine surface.

Treating $\mathfrak{su}(3)^{(1)}$ as a subalgebra of $\mathfrak{so}(7)^{(1)}$, we can obtain the following gluing rules



where $x_4 - x_9$, $x_2 - x_7$ glue to two copies of fiber in the affine surface.

Finally, folding (5.326), we obtain

$$\mathfrak{sp}(0)^{(1)} - 2 \rightarrow \mathfrak{su}(3)^{(2)}$$

$$x_{7} - x_{8}, \qquad x_{4} - x_{5}, \\x_{1} - x_{4} \qquad x_{6} - x_{7}, \\x_{2} - x_{1}, \\x_{8} - x_{9}, \\x_{4} - x_{6}, \\x_{5} - x_{7} \\l - x_{1} - x_{2} - x_{3}, \\2l - x_{1} - x_{2} - x_{4} - x_{5} - x_{6} - x_{7}$$
(5.328)

where $x_8 - x_9$, $x_2 - x_1$, $x_6 - x_7$, $x_4 - x_5$, $x_4 - x_6$, $x_5 - x_7$, $l - x_1 - x_2 - x_3$, $2l - x_1 - x_2 - x_4 - x_5 - x_6 - x_7$ glue to eight copies of fiber in the affine surface.

6 Conclusions and future directions

In this paper, we have associated a genus-one fibered Calabi-Yau threefold to every 5d KK theory, except a few cases for which we provide an algebraic description mimicking the properties of genus-one fibered Calabi-Yau threefolds. Compactifying M-theory on the threefold constructs the KK theory on its Coulomb branch. The threefold is presented as a local neighborhood of a collection of surfaces intersecting with each other. We explicitly identify all the surfaces and their intersections for every KK theory. Such a description of the threefold allows an easy determination of the set of all compact holomorphic curves (known as the Mori cone) inside the threefold along with their intersection numbers with other cycles in the threefold. The Mori cone encodes crucial non-perturbative data needed to perform RG flows on the KK theory which lead to 5d SCFTs. For the cases without a completely geometric description we propose an analog of Mori cone using which one can perform RG flows on these outlying KK theories as well.

According to a conjecture (see [2-4]) for which substantial evidence was provided in [2], all the 5d SCFTs sit at the end points of such RG flows emanating from 5d KK theories. Thus, this work can be viewed as providing a preliminary step towards an explicit classification of 5d SCFTs. In principle, the Coulomb branch data of all 5d SCFTs is encoded in the properties of Calabi-Yau threefolds presented in this paper (see Section 5). Explicitly, such RG flows are performed by performing sequences of flops and blowdowns on the Calabi-Yau threefolds associated to 5d KK theories. See [2–4] for a general discussion and [10] for the explicit classification of 5d SCFTs up to rank three using the results of this paper. Extending the classification to higher ranks, perhaps using a computer program, would be of significant interest.

The Calabi-Yau threefold associated to a 5d KK theory is determined by combining the data of the prepotential of the KK theory with certain geometric consistency conditions. We provide a concrete proposal for the computation of this prepotential based on the definition of the 5d KK theory in terms of a 6d SCFT on a circle and twisted by a discrete global symmetry around the circle. See Section 4 for more details.

Along the way, we provide a graphical classification scheme for 5d KK theories which mimics the graphical classification scheme used to classify 6d SCFTs. In fact the graphs associated to 5d KK theories generalize the graphs associated to 6d SCFTs just as Dynkin graphs associated to general Lie algebras generalize the Dynkin graphs associated to simply laced Lie algebras. We provide a full list of all the possible vertices and edges that can appear in graphs associated to 5d KK theories. See Section 3 for more details. We leave an explicit classification of 5d KK theories to a future work. Such a classification can be performed in a straightforward fashion starting from the explicit classification of 6d SCFTs presented in [33, 36] and applying the folding operations discussed in Section 3.

A noteworthy point deserving a special mention is that our work applies uniformly to all 6d SCFTs irrespective of whether they are constructed in the frozen phase of F-theory or in the unfrozen phase of F-theory. In other words, the dictionary relating M-theory and 5d KK theories applies uniformly to all 5d KK theories irrespective of the F-theory origin of the associated 6d SCFT. This is in stark contrast with the case of 6d SCFTs for which the dictionary relating F-theory and the resulting 6d theory is modified depending on the presence (called the frozen phase) or absence (called the unfrozen phase) of O7⁺ planes in the base of the elliptic Calabi-Yau threefold used for compactification of F-theory. See [32] for more details.

In the future, it will be interesting to use the geometries presented in this paper to derive 5d gauge theory descriptions associated to 6d SCFTs compactified on a circle (possibly with a twist). This can be done by performing local S-dualities on the geometries associated to 5d KK theories. See the recent work [54] for more details on the methodology.

Acknowledgements

The authors thank Sheldon Katz, Sung Soo Kim, and Gabi Zafrir for valuable discussions, as well as the members of the Simons Center for Geometry and Physics for their hospitality during the 2018 and 2019 Simons Summer Workshop(s) while part of this work was being completed. HK also thanks the members of Harvard University for their hospitality while this work was being completed. The research of CV is supported in part by the NSF grant PHY-1719924 and by a grant from the Simons Foundation (602883, CV). The research of LB and HCT is supported by the NSF grant PHY-1719924, and HCT also acknowledges partial support from the Greek America Foundation through the Mavroyannis Scholarship. The research of HK is supported by the POSCO Science Fellowship of POSCO TJ Park Foundation and the National Research Foundation of Korea (NRF) Grant 2018R1D1A1B07042934. The research of PJ is supported by the U.S. Department of Energy, Office of Science, Office of High Energy Physics of U.S. Department of Energy under grant Contract Numbers DE-SC0012567 and DE-SC0019127.

A Geometric background

In this section, we recall some background useful for this paper. We refer the reader to Section 2 of [4] for a more detailed background on various points discussed below in this appendix.

A.1 Hirzebruch surfaces

A Hirzebruch surface is a \mathbb{P}^1 fibration over \mathbb{P}^1 . We denote a Hirzebruch surface with a degree -n fibration as \mathbb{F}_n . We refer to the fiber \mathbb{P}^1 as f and the base \mathbb{P}^1 as e. Their intersection numbers are

$$e^2 = -n \tag{A.1}$$

$$f^2 = 0 \tag{A.2}$$

$$e \cdot f = 1 \tag{A.3}$$

Another very important curve in \mathbb{F}_n is

$$h := e + nf \tag{A.4}$$

whose genus is zero and intersection numbers are

$$h^2 = n \tag{A.5}$$

$$h \cdot e = 0 \tag{A.6}$$

$$h \cdot f = 1 \tag{A.7}$$

Note that e = h for \mathbb{F}_0 . The set of holomorphic curves, often referred to as *Mori cone*, for \mathbb{F}_n with $n \ge 0$ is generated by e and f. For \mathbb{F}_n with $n \le 0$, the Mori cone is generated by h and f.

The canonical class K of \mathbb{F}_n is an antiholomorphic curve which can be determined by the virtue of adjunction formula which states that for a surface S and a curve Cinside S, the canonical class K_S of S satisfies

$$(K_S + C) \cdot C = 2g(C) - 2 \tag{A.8}$$

where g(C) is the genus of C. Demanding that K satisfies (A.8) for e, f determines it to be

$$K = -(e+h+2f) \tag{A.9}$$

from which we can compute that

$$K^2 = 8 \tag{A.10}$$

Notice that \mathbb{F}_n and \mathbb{F}_{-n} are isomorphic to each other via the map

$$e \leftrightarrow h$$
 (A.11)

$$f \leftrightarrow f$$
 (A.12)

 $h \leftrightarrow e$ (A.13)

Thus, we will restrict our attention to Hirzebruch surfaces with $n \ge 0$ in what follows. However, at various points in the main body of the paper we find it useful to include Hirzebruch surfaces with negative degrees since they allow us to express answers in a more uniform way.

We also deal with surfaces which arise by performing b number of blowups on \mathbb{F}_n . The blowups will often be non-generic. We can obtain different surfaces by performing b blowups in different fashions on \mathbb{F}_n . In this paper, we refer to all the different surfaces arising via b blowups of \mathbb{F}_n as \mathbb{F}_n^b . The curves inside \mathbb{F}_n^b can be described by adding the curves x_i with $i = 1, \dots, b$ which are the exceptional divisors created by the blowups. We will use the convention that the total transforms²¹ of the curves e, f and h are denoted by the same names e, f and h in \mathbb{F}_n^b . Thus, the intersection numbers between e, f and h are those mentioned above, and their intersections with x_i are

$$x_i \cdot x_j = -\delta_{ij} \tag{A.14}$$

$$e \cdot x_i = 0 \tag{A.15}$$

$$f \cdot x_i = 0 \tag{A.16}$$

$$h \cdot x_i = 0 \tag{A.17}$$

The blowup procedure creates curves that can be written as

$$\alpha e + \beta f - \sum \gamma_i x_i \tag{A.18}$$

with $\alpha, \beta, \gamma_i \ge 0$. The important point is that the blowups x_i can appear with negative sign.

Again, using the adjunction formula (A.8) we can find the canonical class K for \mathbb{F}_n^b to be

$$K = -(e+h+2f) + \sum x_i$$
 (A.19)

from which we compute

$$K^2 = 8 - b \tag{A.20}$$

An important isomorphism exists between \mathbb{F}_0^1 and \mathbb{F}_1^1 with the blowup on both surfaces being performed at a generic point. In fact, a single blowup of \mathbb{F}_0 is always generic. The map from \mathbb{F}_1^1 to \mathbb{F}_0^1 is

$$e \to e - x$$
 (A.21)

$$f - x \to x$$
 (A.22)

$$x \to f - x \tag{A.23}$$

 $[\]overline{{}^{21}\text{If }B: \tilde{S} \to S \text{ is a blowup of a surface } S, \text{ then the total transform of a curve } C \text{ in } S \text{ is the curve } B^{-1}(C) \text{ in } \tilde{S}.$

It is easy to see that the above isomorphism only works when the blowups are generic. For, the non-generic one point blowup of \mathbb{F}_1 contains the curve e - x, which would be sent to e - f inside \mathbb{F}_0^1 . But e - f is not a holomorphic curve in \mathbb{F}_0^1 . The above isomorphism is responsible for the equivalence of geometries corresponding to

$$\mathfrak{sp}(n)^{(1)}_{(n+1)\pi}$$
1
(A.24)

and

$$\mathfrak{sp}(n)_{n\pi}^{(1)}$$
(A.25)

whenever the theta angle is physically irrelevant. In the situations where theta angle is physically relevant, the above isomorphism is broken by the presence of neighboring surfaces.

To differentiate between the different surfaces \mathbb{F}_n^b for fixed n and b, we have to track the data of their Mori cone. One important point is that the gluing curves inside the surfaces must be the generators of Mori cone. In the paper, we find many instances in which a surface \mathbb{F}_n^b appearing in different contexts carries different kinds of gluing curves, thus demonstrating that the two \mathbb{F}_n^b are different surfaces. For example, the geometry with $\nu = 0$ for

$$\mathfrak{su}(n+4)^{(1)}$$
(A.26)

and the geometry with $\nu = 0$ for

$$\mathfrak{sp}(n)_{(n+1)\pi}^{(1)}$$
(A.27)

both contain a surface \mathbb{F}_0^{2n+8} with different gluing curves $e - \sum x_i$ and $2e + f - \sum x_i$ respectively. Thus the \mathbb{F}_0^{2n+8} appearing in the two theories are different blowups of \mathbb{F}_0 .

The final point we want to address is that \mathbb{F}_2 and \mathbb{F}_0 are same up to decoupled states. This can be seen by noticing that the Mori cone of latter embeds into the Mori cone of former. This embedding $\mathbb{F}_0 \to \mathbb{F}_2$ is

$$e \to e + f$$
 (A.28)

$$f \to f$$
 (A.29)

This means that \mathbb{F}_2 equals \mathbb{F}_0 plus some decoupled states. Decoupling these states corresponds to performing a complex structure deformation $\mathbb{F}_2 \to \mathbb{F}_0$. When \mathbb{F}_0 and \mathbb{F}_2

carry blowups, this conclusion might be changed or unchanged depending on how the blowups are done. See the discussion after (B.17) for an example where this conclusion still holds true even in the presence of blowups.

A.2 del Pezzo surfaces

The discussion of del Pezzo surfaces starts with the discussion of complex projective plane \mathbb{P}^2 which contains a single curve *l* whose genus is zero and intersection number is

$$l^2 = 1 \tag{A.30}$$

(A.8) determines the canonical class to be

$$K = -3l \tag{A.31}$$

from which we compute

$$K^2 = 9 \tag{A.32}$$

Performing n blowups on \mathbb{P}^2 at generic locations leads to the del Pezzo surface dP_n . It can be described in terms of curve l and x_i with intersection numbers

$$x_i \cdot x_j = -\delta_{ij} \tag{A.33}$$

$$l \cdot x_i = 0 \tag{A.34}$$

Again, the blowups create new holomorphic curves which can be written as

$$\alpha l - \sum \gamma_i x_i \tag{A.35}$$

with $\alpha, \gamma_i \geq 0$. In the paper, we abuse the notation and call a non-generic *n* point blowup of \mathbb{P}^2 as dP_n too. The canonical class for dP_n is

$$K = -3l + \sum x_i \tag{A.36}$$

with

$$K^2 = 9 - n \tag{A.37}$$

del Pezzo surfaces and Hirzebruch surfaces are related to each other by virtue of an isomorphism $dP_1 \to \mathbb{F}_1$ which acts as

$$x \to e$$
 (A.38)

$$l - x \to f \tag{A.39}$$

$$l \to h$$
 (A.40)

A one point blowup of \mathbb{P}^2 is always generic and thus there is a unique dP_1 which appears in the above isomorphism.

A special example of del Pezzo surfaces for us in this paper will be dP_9 which is the geometry associated to

$$\begin{array}{c} \mathfrak{sp}(0)^{(1)} \\ 1 \end{array} \tag{A.41}$$

The curve

$$F = 3l - \sum x_i \tag{A.42}$$

has the properties that

$$F^2 = 0 \tag{A.43}$$

and

$$K \cdot F = 0 \tag{A.44}$$

Thus, F is a fiber of genus one, or in other words a torus fiber inside dP_9 .

 dP_n for $n \geq 3$ admits the following basic automorphism. We first choose three distinct blowups x_i, x_j and x_k , and then implement

$$x_i \to l - x_j - x_k \tag{A.45}$$

$$x_j \to l - x_i - x_k \tag{A.46}$$

$$x_k \to l - x_i - x_j \tag{A.47}$$

$$l \to 2l - x_i - x_j - x_k \tag{A.48}$$

Combining this automorphism with permutations of blowups, we can obtain more general automorphisms of dP_n (with $n \ge 3$) which can be decomposed as a sequence comprising of above mentioned basic automorphisms and permutations of blowups. Notice that for dP_9 , any such automorphism leaves the torus fiber (A.42) invariant.

A.3 Arithmetic genus for curves in a self-glued surface

When a surface has no self-gluings, then the arithmetic genus²² of curves living inside the surface can be computed using the adjunction formula (A.8).

However, when the surface has self-gluings, the genus of the curve is modified. For example, consider gluing the exceptional curves x and y in a generic two point blowup of \mathbb{F}_1 . The curve h - x - y (which is a rational curve before gluing) looks like an elliptic fiber with nodal singularity after the gluing, so its arithmetic genus should be one instead of zero, which is what would be suggested by (A.8). This example suggests

 $^{^{22}}$ Throughout this paper, we never use the geometric genus. Whenever the word "genus" appears in this paper, it always refers to arithmetic genus.

that the intersection numbers of a curve C with the curves C_1 and C_2 participating in a self-gluing should be used to modify (A.8) in order to obtain the correct arithmetic genus. However, not all such intersection numbers participate in such a modification. To see this, consider the curve f - x in the above example. This curve remains rational even after gluing. Thus, even though it intersects x, its genus is correctly captured by (A.8).

The examples of h - x - y and f - x above suggest that the genus of a curve C should only be modified whenever an intersection with C_1 has a partner intersection with C_2 . Thus our proposal for the computation of genus of an arbitrary curve C is as follows: Let n_1 and n_2 be the intersections of C with C_1 and C_2 respectively, and let $n = \min(n_1, n_2)$. Then, our proposal for computation of genus is

$$2g(C) - 2 = (K_S + C) \cdot C + 2n \tag{A.49}$$

(A.49) allows certain curves to have a non-negative genus even though they did not have a non-negative genus before self-gluing. For example, consider

- A surface \mathbb{F}_m^2 with x glued to y. The curve e x 2y has g = 0 according to (A.49) while it has g = -1 according to (A.8) which is the formula we would use in the absence of self-gluing. e x 2y appears as a gluing curve in some of our geometries, for example (5.107), (5.108), (5.156) and (5.158).
- A surface \mathbb{F}_0^2 with e x glued to e y. The curve 2f x has g = 0 according to (A.49) while it has g = -1 according to (A.8). 2f x appears as a gluing curve in the gluing rules for

$$\mathfrak{su}(1)^{(1)} \qquad \mathfrak{su}(1)^{(1)} \\
2 \xrightarrow{{-} 2} \xrightarrow{{-} 2}$$
(A.50)

B Exceptional cases

In this Appendix we study some of the exceptional cases where the methods used in the paper are not applicable in a straightforward manner.

B.1 Geometries for non-gauge theoretic nodes

The following non-gauge theoretic nodes arise in our analysis

$$\begin{array}{c}\mathfrak{sp}(0)^{(1)}\\1\end{array}\tag{B.1}$$

with eight fundamental hypers. We can compute the prepotential via

$$6\mathcal{F} = \frac{1}{2} \left(\sum_{r} |r \cdot \phi|^3 - \sum_{f} \sum_{w(\mathcal{R}_f)} |w(\mathcal{R}_f) \cdot \phi + m_f|^3 \right) \tag{B.8}$$

To start with, it is known that (B.1) can be described by the gauge theory $\mathfrak{su}(2)$

However, even though the self-gluing here satisfies the Calabi-Yau condition (5.18), it does not satisfy the condition (5.17). So, this is not a consistent geometry, and there

would suggest that there should exist a phase of (B.2) governed by the geometry 0_0^{1+1}

But this procedure is unreliable. For example, taking the limit of the geometry (5.112)

 $\mathfrak{su}(1)^{(1)}_2$

 $\mathfrak{su}(1)^{(1)}$

geometry cannot be directly guessed sponding limits of the geometries for

$$\begin{array}{c}
\mathfrak{su}(n)^{(1)} \\
\mathfrak{su}(n)^{(1)} \\
\overset{2}{(1)}
\end{array}$$
(B.5)

$$\mathfrak{su}(n)^{(1)}$$
(B.4)

According to our proposal the prepotential
$$6\tilde{\mathcal{F}}$$
 for each case must be zero. So the geometry cannot be directly guessed from the prepotential. One can try to take corresponding limits of the geometries for the following gauge theoretic nodes
$$\operatorname{cm}(n)^{(1)}$$

$$\begin{array}{c}
\text{SP}(n)^{(1)} \\
\text{SP}(n)^{(1)}
\end{array}$$
(B.4)

$$\mathfrak{sp}(n)^{(1)} \\
1 \tag{B.4}$$

(B.7)

(B.2)

(B.3)

and convert it into a geometry as described in Section 5.1. When all mass parameters are turned off, we obtain the geometry

 0^{8}_{1}

(B.9)

which equals dP_9 . See the discussion that follows (5.102).

Next, it is known that (B.2) can be described by the gauge theory $\mathfrak{sp}(1)$ with an adjoint hyper and $\theta = 0$. Moreover, it is known that upon integrating out the adjoint matter of $\mathfrak{sp}(n)$, the theta angle remains unchanged. We know that the geometry corresponding to pure $\mathfrak{sp}(1)$ with $\theta = 0$ is

 $\mathbf{0}_{\mathbf{0}}$

(B.10)

where we adopt the convention that f is the W-boson of $\mathfrak{sp}(1)$ and e is an instanton. So, we just have to integrate the adjoint matter into (B.10) to figure out the geometry for (B.2). We can write the weights of the adjoint as $w_1 = (2)$, $w_2 = (0)$ and $w_3 = (-2)$ in terms of their Dynkin coefficient. When mass parameter for adjoint is very large, then according to the discussion in Section 5.1, we should be able to find a -1 curve C living inside a non-compact surface N such that C intersects $S_0 = \mathbb{F}_0$ transversely at two points. We can consistently choose the gluing curve for N inside S_0 to be fsince $N \cdot f$ must be zero as the mass of the W-boson must be independent of the mass parameter associated to N which is the mass parameter associated to adjoint hyper. As we bring the mass of adjoint to zero, C undergoes a flop transition. If a -1 curve living outside a surface S intersects S at two points transversely, then flopping the -1curve leads to the emergence of self-gluing on the surface S. Thus, the geometry for (B.2) is

$$0_0^{1+1} \bigvee_y^x$$
(B.11)

with the gluing curve to N being the genus one curve f - x - y. We can write the geometry in an isomorphic way by first exchanging e with f, which keeps the description (B.11) while changing the gluing curve to N as e - x - y. Now we perform the

isomorphism $\mathbb{F}^2_0 \to \mathbb{F}^2_2$ such that

$$e - x - y \to e \tag{B.12}$$

$$f - x \to x$$
 (B.13)

$$f - y \to y$$
 (B.14)

$$x \to f - x \tag{B.15}$$

$$y \to f - y \tag{B.16}$$

which changes (B.11) to

$$0_{2}^{1+1} \underbrace{\overbrace{f - y}^{f - x}}_{f - y}$$
(B.17)

with the gluing curve to N being e. As discussed at the end of Appendix A.1, this geometry gives rise to some decoupled states which can be decoupled by doing a complex structure deformation to

$$0_0^{1+1} \underbrace{\overbrace{f-y}^{f-x}}_{f-y}$$
(B.18)

Performing an exchange of e and f again leads to the geometry

$$0_{0}^{1+1} \underbrace{\overset{e-x}{\underset{e-y}{\frown}}}_{e}$$
(B.19)

which is what is displayed in (5.113) because the fiber f becomes an elliptic fiber in this frame (with a nodal singularity). This is as we would expect from the fact that (B.2) arises from an untwisted unfrozen 6d SCFT and hence it must be possible to feed the geometry (B.19) into F-theory, which requires the presence of an elliptic fibration. The gluing curves for the non-compact surface responsible for mass parameter of adjoint are x and y in this frame.

Finally, it is known that (B.3) can be described by the gauge theory $\mathfrak{sp}(1)$ with an adjoint hyper and $\theta = \pi$. The geometry corresponding to pure $\mathfrak{sp}(1)$ with $\theta = \pi$ is

In a similar fashion as above, integrating in the adjoint leads to

$$0_1^{1+1} \bigvee_{y}$$
 (B.21)

which is indeed the "geometry" presented in (5.160). We write the word geometry in quotation marks because it is only to be understood as an algebraic description mimicking the properties of the geometric description available for other KK theories. See the discussion after equation (5.160) for more details.

B.2 Gluing rules between non-gauge theoretic nodes

As we combine non-gauge theoretic nodes via edges, the prepotential $6\tilde{\mathcal{F}}$ still remains zero. Thus, another method to compute the gluing rules presented in the main body of this paper is desirable. The goal of this section is to provide this alternative derivation.

Gluing rules for 2 - 1: It is known that this KK theory is equivalent to a 5d $\mathfrak{sp}(2)$ gauge theory with eight fundamentals and an antisymmetric. The theta angle for $\mathfrak{sp}(2)$ is irrelevant due to the presence of fundamentals. So we can start with geometry corresponding to any theta angle for pure $\mathfrak{sp}(2)$ and then integrate in the matter. The geometry with theta angle zero is

where we have labeled the surfaces according to the labeling of the corresponding simple co-roots of $\mathfrak{sp}(2)$. Notice that this is different than a similar labeling of the surfaces in terms of simple co-roots of affine algebras used in the main body of the text. The weights for fundamental are

$$(1,0)^+$$

 $(-1,1)^+$
 $(1,-1)^+$
 $(-1,0)^+$

where we have arranged the weights in a spindle shape according to their level and the superscripts on top of the weights denotes the sign of virtual volume of the weights in the totally integrated out phase (B.22). The last weight (-1, 0) can be recognized as a -1 curve living in a non-compact surface and intersecting S_1 once. Since there

are eight fundamentals, there are eight copies of the above weight system. Making the virtual volume of (-1, 0) negative for all eight copies leads to the phase

$$1_6^8 \xrightarrow{e} 2h 2_1$$
 (B.23)

The weight system in this phase can be written as eight copies of

$$(1,0)^+$$

 $(-1,1)^+$
 $(1,-1)^+$
 $(-1,0)^-$

The blowups x_i correspond to eight copies of the weight (-1, 0). Indeed, the volume of x_i is ϕ_1 which is negative of the virtual volume of the weight (-1, 0) in this phase. The other weights are obtained by adding the fibers f_i of the two surfaces S_i . For example, $f_1 - x_i$ are eight copies of the weight (1, -1) and indeed $\operatorname{vol}(f_1 - x_i) = \phi_1 - \phi_2$ which matches the virtual volume of (1, -1). Now making the virtual volume of all the eight copies of the weight (1, -1) negative corresponds to flopping the curves $f_1 - x_i$ in (B.23) where f_1 is the fiber of S_1 . The resulting geometry is

$$\mathbf{1}_{\mathbf{2}} \xrightarrow{h \qquad 2h \cdot \sum x_i} \mathbf{2}_{\mathbf{1}}^{\mathbf{8}} \tag{B.24}$$

with the weight system being eight copies of

$$(1,0)^+$$

 $(-1,1)^+$
 $(1,-1)^-$
 $(-1,0)^-$

The curves x_i in the phase (B.24) correspond to eight copies of the weight (1, -1). Notice that we can take mass parameter for all eight fundamentals to be zero in this phase since weights which are negatives of each other have virtual volumes of opposite signs. Thus, we have completely integrated in the eight fundamentals. Now we move onto the integration of antisymmetric. The weight system for antisymmetric of $\mathfrak{sp}(2)$ in phase (B.24) is

$$(0,1)^+$$

 $(2,-1)^+$
 $(0,0)^+$
 $(-2,1)^+$
 $(0,-1)^+$

Flipping the sign for (0, -1), we obtain

$$1_2 \xrightarrow{e \qquad 2h - \sum x_i} 2_1^{8+1}$$
 (B.25)

with the ninth blowup y on S_2 not participating in the gluing curve for S_1 inside S_2 . Now, flipping the sign for (-2, 1) corresponds to flopping $f_2 - y$. Since it intersects the gluing curve $2h - \sum x_i$ twice, this results in a self-gluing on S_1

$$\bigcup_{y}^{x} \mathbf{1}_{2}^{1+1} \xrightarrow{h-x-y \quad 2h+f-\sum x_{i}} \mathbf{2}_{1}^{8}$$
(B.26)

The reader can check that both (5.17) and (5.18) are satisfied here. The weight system of antisymmetric corresponding to this phase is

$$(0,1)^+$$

 $(2,-1)^+$
 $(0,0)^+$
 $(-2,1)^-$
 $(0,-1)^-$

with $x \sim y$ being identified with the weight (-2, 1). After performing an isomorphism on S_1 can be rewritten as

$$\bigoplus_{e-y}^{e-x} \mathbf{1}_{0}^{\mathbf{1}+\mathbf{1}} \xrightarrow{f} 2h+f-\sum x_{i}} \mathbf{2}_{1}^{\mathbf{8}}$$
(B.27)

leading to the same gluing rules as those presented in the main text.

 $\mathfrak{su}(1)^{(1)}$ $\mathfrak{su}(1)^{(1)}$

Gluing rules for 2 - 2: It is known that this KK theory is equivalent to a 5d $\mathfrak{su}(3)$ gauge theory with an adjoint and Chern-Simons level zero. The geometry for $\mathfrak{su}(3)$ with CS level zero is

The weight system for adjoint in this phase is

$$(1,1)^+ (-1,2)^+ (2,-1)^+ (0,0)^+ (0,0)^+ (1,-2)^+ (-2,1)^+ (-1,-1)^+$$

The weight (-1, -1) can be identified with a -1 curve living in a non-compact surface and intersecting both S_1 and S_2 at one point each. Flipping the sign of this weight leads to the appearance of a blowup on both S_1 and S_2

$$1_1^1 \xrightarrow{e,x} 2 \xrightarrow{e,x} 2_1^1$$
 (B.29)

Notice that both the blowups are glued to each other. This can be understood as a consequence of the fact that they both correspond to the same weight i.e. $(-1, -1)^{-}$, but since there is a single such weight, these two curves must be identified with each other. In this flop frame, the weight system is

$$(1,1)^+ (-1,2)^+ (2,-1)^+ (0,0)^+ (0,0)^+ (1,-2)^+ (-2,1)^+ (-1,-1)^-$$

and the curves corresponding $(-1,2)^+$ and $(-2,1)^+$ can be identified as $(f-x)_{S_1}$ and $(f-x)_{S_2}$ respectively. Flopping both of these, flips the sign of both the weights (-1,2) and (-2,1) and leads to the geometry

$$\left(\underbrace{\begin{array}{c} x \\ y \end{array}}_{y} \mathbf{1_{0}^{1+1}} \xrightarrow{e-y, f-x} 2 \xrightarrow{e-y, f-x} \mathbf{2_{0}^{1+1}} \underbrace{\begin{array}{c} x \\ y \end{array}}_{y} \right)$$
(B.30)

which after performing an isomorphism of both the surfaces can be written as

$$\underbrace{\bigoplus_{e-y}^{e-x} \mathbf{1}_{\mathbf{0}}^{\mathbf{1}+\mathbf{1}} \xrightarrow{f-x,x}{2} \cdots \xrightarrow{f-x,x} \mathbf{2}_{\mathbf{0}}^{\mathbf{1}+\mathbf{1}} \bigoplus_{e-y}^{e-x}}_{e-y}$$
(B.31)

leading to the same gluing rules as those presented in the main text.

Gluing rules for $2 \longrightarrow 2 \longrightarrow 2$: It is known that this KK theory is equivalent to a 5d $\mathfrak{sp}(2)$ gauge theory with an adjoint and theta angle zero. The geometry for pure $\mathfrak{sp}(2)$ with zero theta angle is known to be

$$\mathbf{1}_{\mathbf{6}} \xrightarrow{e \qquad 2h} \mathbf{2}_{\mathbf{1}} \tag{B.32}$$

The weight system for adjoint in this phase is

$$(2,0)^{+}$$
$$(0,1)^{+}$$
$$(-2,2)^{+} (2,-1)^{+}$$
$$(0,0)^{+} (0,0)^{+}$$
$$(2,-2)^{+} (-2,1)^{+}$$
$$(0,-1)^{+}$$
$$(-2,0)^{+}$$

Flipping the sign for (-2, 0) leads to the geometry

$$\bigcup_{y}^{x} \mathbf{1}_{6}^{1+1} \xrightarrow{e}{2h} \mathbf{2}_{1}$$
(B.33)

In this phase, the weight $(0, -1)^+$ can be identified with curves $f_1 - x$ and $f_1 - y$, along with a -1 curve z living in a non-compact surface and intersecting S_2 at one point. z is glued to $f_1 - x$ but not to $f_1 - y$. Since if it glues also to $f_1 - y$, then it would mean that $f_1 - x$ is glued to $f_1 - y$ resulting in another self-gluing of S_1 , namely $f_1 - x \sim f_1 - y$. After this self-gluing, the volumes of $f_1 - x$ and $f_1 - y$ will be $\phi_1 - \phi_2$ leading to a contradiction with our starting step that their volume is $-\phi_2$.

Now, to flip the sign of the weight (0, -1), we have to flop $f_1 - x \sim z$ which automatically flops $f_1 - y$ since its volume is same. The flop of $f_1 - x$ creates a new blowup on S_1 that we call x'. Similarly, the flop of $f_1 - y$ creates a new blowup on S_1 that we call y'. Moreover the flop of z creates a blowup on S_2 that we call z'.

After the flop $S_1 = \mathbb{F}_4^2$ with $f_1 - x'$ glued to $f_1 - y'$ and $S_2 = \mathbb{F}_2^1$. The total gluing curve for S_2 in S_1 is $e_1 + x' + y'$, and the total gluing curve for S_1 in S_2 is 2*h*. The gluing $f_1 - x \sim z$ transforms into the gluing $x' \sim z'$ in the new frame. Thus, the total gluing curve splits into two gluing curves:

$$e_1 + y' \sim 2h - z' \tag{B.34}$$

$$x' \sim z' \tag{B.35}$$

The reader can check that the curves involved on both sides in both of these gluings have same genus, and moreover (5.17) and (5.18) are satisfied for both gluings. Notice that if we would have tried to split the total gluing curve into three gluing curves e_1, x', y' glued respectively to 2h - 2z', z', z', we would have run into two problems. First is the same problem that we noted before the flop was performed, that this would imply a second self gluing $x' \sim y'$ of S_1 and the weight system won't match with the system of curves in the geometry anymore. Second, the genus of $2h_2 - 2z'$ is -1 and the genus of e_1 is +1, so the first gluing curve wouldn't make sense.

Thus at this step of the integration process, the geometry is

$$\underbrace{ \int_{f-y}^{f-x} \mathbf{1}_{4}^{1+1} \stackrel{e+y, x}{-}_{2} - \underbrace{ 2h-z, z}_{2} \mathbf{2}_{1}^{1} }_{f-y} \mathbf{2}_{4}^{1-z} \mathbf{2}_{1}^{1-z} \mathbf{2}_$$

where we have dropped the primes on the blowups. The corresponding weight system is

$$(2,0)^{+}$$
$$(0,1)^{+}$$
$$(-2,2)^{+} (2,-1)^{+}$$
$$(0,0)^{+} (0,0)^{+}$$
$$(2,-2)^{+} (-2,1)^{+}$$
$$(0,-1)^{-}$$
$$(-2,0)^{-}$$

By performing an isomorphism, we can write the geometry as

$$\underbrace{\bigcap_{y}^{x} \mathbf{1}_{2}^{1+1} \stackrel{e+f-x-2y, f-x}{\longrightarrow} 2 \stackrel{2h-z, z}{\longrightarrow} \mathbf{2}_{1}^{1}}_{y} (B.37)$$

The weight $(2, -2)^+$ corresponds to the curve $x \sim y$, and the weight $(-2, 1)^+$ corresponds to the curve $f_2 - z$. Upon flopping them, we obtain the geometry with adjoint matter completely integrated in

$$\underbrace{\begin{pmatrix} x \\ y \end{pmatrix}}_{y} \mathbf{1_{2}^{1+1}} \xrightarrow{e+f-y, f-x} 2 \xrightarrow{2e+f-x-2y, f-x} \mathbf{2_{0}^{1+1}} \underbrace{\begin{pmatrix} x \\ y \end{pmatrix}}_{y}$$
(B.38)

After an isomorphism, we obtain

$$\underbrace{\bigoplus_{e-y}^{e-x} \mathbf{1}_{\mathbf{0}}^{\mathbf{1}+\mathbf{1}} \xrightarrow{f-x, x}{2} \underbrace{2 \xrightarrow{2f-x, x}}_{\mathbf{0}} \mathbf{2}_{\mathbf{0}}^{\mathbf{1}+\mathbf{1}} \underbrace{e^{-x}}_{e-y}}_{e-y}}_{(B.39)}$$

which shows that gluing rules are precisely those quoted in the main text.

Gluing rules for $\begin{array}{c} \mathfrak{su}(1)^{(1)} \\ 2 \\ \hline \end{array}$: It is known that this KK theory is equivalent $\hline \end{array}$ to a 5d $\mathfrak{sp}(2)$ gauge theory with an adjoint and theta angle π . Thus, the analysis for

to a 5d $\mathfrak{sp}(2)$ gauge theory with an adjoint and theta angle π . Thus, the analysis for this case is similar to that of the last case which was

$$\mathfrak{su}(1)^{(1)} \qquad \mathfrak{su}(1)^{(1)} \\
2 \xrightarrow{} 2 \xrightarrow{} 2 \qquad (B.40)$$

since only the theta angle is different for these two cases. Following similar steps as above, the final "geometry"²³ analogous to (B.38) is found to be

$$\underbrace{ \sum_{y}^{x} \mathbf{1}_{2}^{1+1} \xrightarrow{e+f-y, f-x} 2 \xrightarrow{2h-x-2y, f-x} \mathbf{2}_{1}^{1+1} \underbrace{ \sum_{y}^{x} }_{y} }_{y}$$
(B.41)

which after an isomorphism becomes

$$\bigoplus_{e-y}^{e-x} \mathbf{1}_{\mathbf{0}}^{\mathbf{1}+\mathbf{1}} \xrightarrow{f-x, x} 2 \xrightarrow{2h-x-2y, f-x} \mathbf{2}_{\mathbf{1}}^{\mathbf{1}+\mathbf{1}} \xrightarrow{x}_{y}$$
(B.42)

which matches the gluing rules claimed in the text.

 $^{^{23}}$ We remind the reader that it should only be viewed as an algebraic description since the KK theory involves the non-geometric node.

B.3 Theta angle for $\mathfrak{sp}(n)$

Notice that there are two inequivalent geometries which give rise to a 5d pure $\mathfrak{sp}(n)$ gauge theory:

$$\mathbf{1_{2n+2}} \stackrel{e}{-} \cdots \stackrel{h}{-} (\mathbf{n-2})_{\mathbf{8}} \stackrel{e}{-} \stackrel{h}{-} (\mathbf{n-1})_{\mathbf{6}} \stackrel{e}{-} \stackrel{2e+f}{-} \mathbf{n_0}$$
(B.43)

and

$$\mathbf{1}_{2\mathbf{n}+2} \stackrel{e}{-} \cdots \stackrel{h}{-} (\mathbf{n}-2)_{\mathbf{8}} \stackrel{e}{-} \stackrel{h}{-} (\mathbf{n}-1)_{\mathbf{6}} \stackrel{e}{-} \stackrel{2h}{-} \mathbf{n}_{\mathbf{1}}$$
(B.44)

These two geometries correspond to two different possible values of theta angle. The only difference between (B.43) and (B.44) is whether $S_n = \mathbb{F}_0$ or $S_n = \mathbb{F}_1$. It is well-known that (see for instance [2]) for $\mathfrak{sp}(1)$, $\theta = 0$ has $S_1 = \mathbb{F}_0$ and $\theta = \pi$ has $S_1 = \mathbb{F}_1$, while for $\mathfrak{sp}(2)$, $\theta = 0$ has $S_2 = \mathbb{F}_1$ and $\theta = \pi$ has $S_2 = \mathbb{F}_0$.

We claim that for higher n, the same pattern continues to hold and the theta angle corresponding to \mathbb{F}_0 (or \mathbb{F}_1) changes by $\pi \pmod{2\pi}$ every time one increases the rank n by one unit. To see this, one can start from the statement [55] that the KK theory

$$\mathfrak{su}(1)^{(1)} \qquad \mathfrak{su}(1)^{(1)} \qquad \mathfrak{su}(1)^{(1)} \qquad \mathfrak{su}(1)^{(1)} \\
2 - - - 2 - - 2 - 2 - 2 \\
(B.45)$$

with a total of n nodes is equivalent to a $5d \mathfrak{sp}(n)$ gauge theory with an adjoint hyper and $\theta = \pi$. We can build the geometry corresponding to (B.45) by using the data presented in this paper and derived in Appendix (B.2). Now the key point is that integrating out the adjoint matter does not change the theta angle. So, we can simply integrate out the adjoint matter from the geometry corresponding to (B.45) to land on to pure $\mathfrak{sp}(n)$ theory with $\theta = \pi$. This process is inverse of the process of integrating in of matter discussed in Appendices (B.1) and (B.2) and corresponds to making the virtual volumes of all the weights of adjoint of $\mathfrak{sp}(n)$ to have the same sign. Once this is done, it is found that the geometry for $\theta = \pi$ is (B.43) whenever n is even, and the geometry (B.44) whenever n is odd. From this we conclude that the geometry (B.43) corresponds to $\theta = \theta_0$ and the geometry (B.44) corresponds to $\theta = \theta_1$ where

$$\theta_1 = n\pi \pmod{2\pi} \tag{B.46}$$

$$\theta_0 = \theta_1 + \pi \pmod{2\pi} \tag{B.47}$$

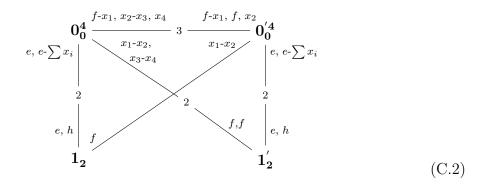
C A concrete non-trivial check of our proposal

We devote this section to a concrete and non-trivial check of our proposal. It is known that [24] the KK theory

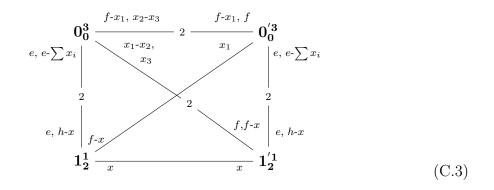
$$\mathfrak{su}(2)^{(1)} \qquad \mathfrak{su}(2)^{(1)} 2 \xrightarrow{ 2} 2 \qquad (C.1)$$

is equivalent to the 5*d* gauge theory with gauge algebra $\mathfrak{su}(2) \oplus \mathfrak{su}(4)$ with a hyper transforming in $\mathsf{F} \otimes \Lambda^2$. More precisely, the gauge-theoretic phase diagram for the $\mathfrak{su}(2) \oplus \mathfrak{su}(4)$ embeds into the phase diagram for the KK theory (C.1). In this section we will show this explicitly.

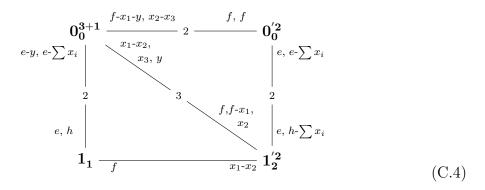
Let us start with the geometry assigned to (C.1) in the paper with ν chosen to be zero for both $\mathfrak{su}(2)^{(1)}$:



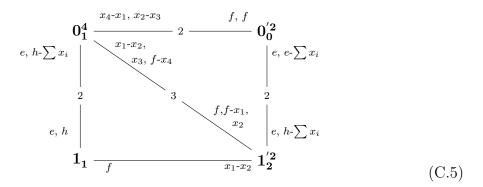
where the surfaces S_0 and S_1 correspond to the left $\mathfrak{su}(2)^{(1)}$ in (C.1), and the surfaces S'_0 and S'_1 correspond to the right $\mathfrak{su}(2)^{(1)}$ in (C.1). As visible in the above diagram, x_4 in S_0 is glued to x_2 in S'_0 . Flopping this curve, we obtain



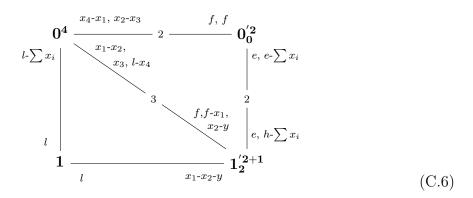
Now flopping f - x in S_1 which is glued to x_1 in S'_0 , we obtain



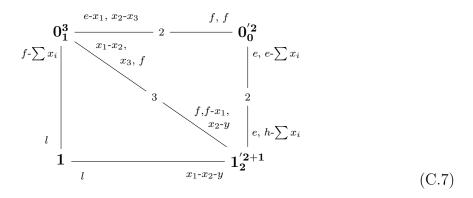
which after performing an isomorphism on S_0 can be written as



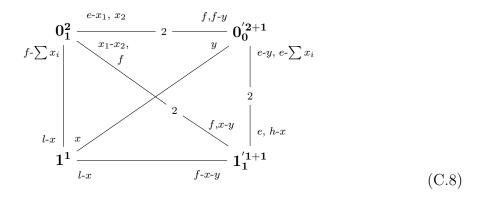
Now, flopping the e curves inside S_0 and S_1 (which are glued to each other), we obtain



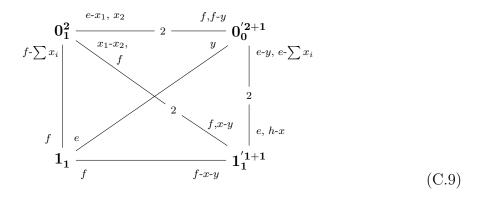
where a surface without a subscript denotes that the surface is a del Pezzo surface rather than a Hirzebruch surface. That is, $S_0 = dP_4$ and $S_1 = \mathbb{P}^2 = dP_0$. Let us use the blowup x_4 on S_0 to write S_0 in terms of the Hirzebruch surface \mathbb{F}_1



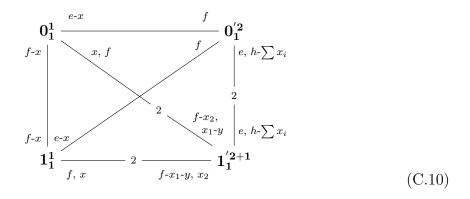
Flopping x_3 in S_0 glued to $f - x_1$ in S'_1 gives rise to



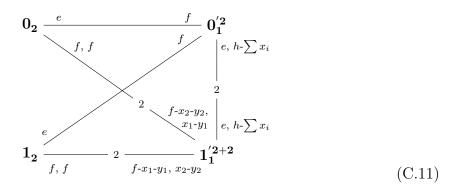
We use x in S_1 to write S_1 in terms of Hirzebruch surface \mathbb{F}_1



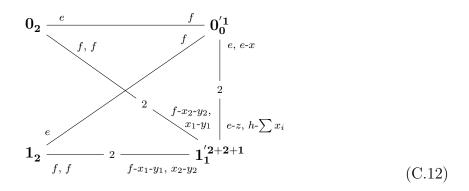
Flop x_2 in S_0 glued to f - y in S'_0 to obtain



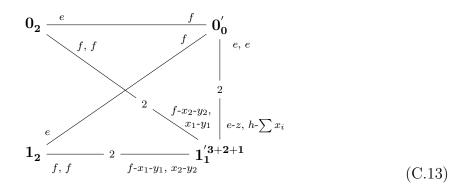
Now flopping f - x in S_0 glued to f - x in S_1 , we obtain



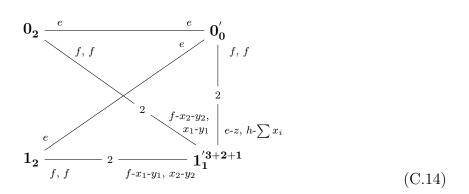
Flopping $f - x_2$ in S'_0 we obtain



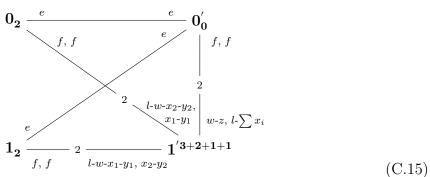
Now flopping x in S'_0 we get



Performing the automorphism on S'_0 that exchanges e and f, we obtain

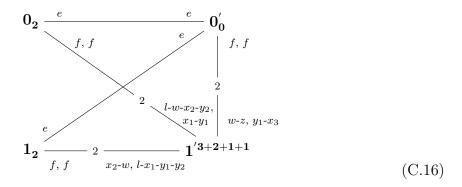


Now let us write S'_1 as a del Pezzo surface. This rewrites the *e* curve as a blowup which we denote by w

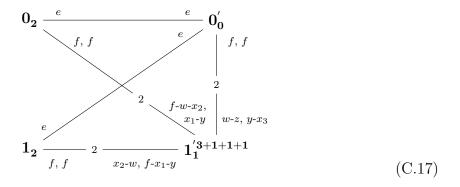


We can now perform a basic automorphism (of del Pezzo surfaces) on S'_1 involving the

three blowups x_1 , x_2 and y_1 to obtain



Converting S'_1 back into \mathbb{F}_1 using the blowup y_2 , we obtain



This is the final form of the geometry that we wanted to obtain.

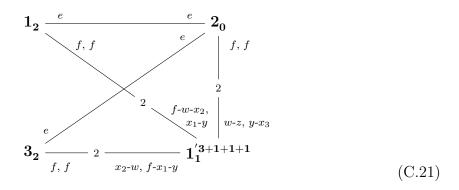
It is clear that S_0 , S'_0 and S_1 describe an $\mathfrak{su}(4)$ and S'_1 describes an $\mathfrak{su}(2)$ in (C.17). This can be checked by intersecting the fibers of the corresponding Hirzebruch surfaces with these surfaces. The intersection matrix yields the Cartan matrix for $\mathfrak{su}(4) \oplus \mathfrak{su}(2)$. Now, let us show that the configuration of blowups indeed describes $\Lambda^2 \otimes \mathsf{F}$ of $\mathfrak{su}(4) \oplus \mathfrak{su}(2)$. For this we relabel the surfaces as

$$S_0 \to S_1$$
 (C.18)

$$S_0' \to S_2 \tag{C.19}$$

$$S_1 \to S_3$$
 (C.20)

thus rewriting the geometry as



The weight system for $\Lambda^2 \otimes \mathsf{F}$ can be written as

$$\begin{array}{c} (0,1,0|1) \\ (1,-1,1|1) \ (0,1,0|-1) \\ (-1,0,1|1) \ (1,0,-1|1) \ (1,-1,1|-1) \\ (-1,1,-1|1) \ (-1,0,1|-1) \ (1,0,-1|-1) \\ (0,-1,0|1) \ (-1,1,-1|-1) \\ (0,-1,0|-1) \end{array}$$

where the three entries on the left hand side of slash denote the weights with respect to $\mathfrak{su}(4)$ comprised by S_1 , S_2 and S_3 , and the entry on the right hand side of slash denotes the weight with respect to $\mathfrak{su}(2)$ comprised by S'_1 .

From the geometry (C.21) we see that the holomorphic curves

$$\operatorname{vol}(x_1) = (1, 0, -1|1)$$
 (C.22)

$$vol(x_2) = (-1, 0, 1|1)$$
 (C.23)

$$\operatorname{vol}(x_3) = (0, -1, 0|1)$$
 (C.24)

$$vol(y) = (-1, 1, -1|1)$$
 (C.25)

$$vol(f - z) = (0, 1, 0|1)$$
 (C.26)

$$vol(f - w) = (1, -1, 1|1)$$
 (C.27)

match weights of the form (x, y, z|1), and the antiholomorphic curves $x_1 - f, x_2 - f, x_3 - f, y - f, -z, -w$ match weights of the form (x, y, z|-1), where f denotes the fiber of Hirzebruch surface $S'_1 = \mathbb{F}^6_1$. Thus we have reproduced the full weight system for $\Lambda^2 \otimes \mathsf{F}$, justifying our claim. More precisely, the geometry (C.21) describes the $\mathfrak{su}(4) \oplus \mathfrak{su}(2)$

gauge theory in the gauge-theoretic phase given by the following virtual volumes

$$\begin{array}{c} (0,1,0|1)^+ \\ (1,-1,1|1)^+ \ (0,1,0|-1)^- \\ (-1,0,1|1)^+ \ (1,0,-1|1)^+ \ (1,-1,1|-1)^- \\ (-1,1,-1|1)^+ \ (-1,0,1|-1)^- \ (1,0,-1|-1)^- \\ (0,-1,0|1)^+ \ (-1,1,-1|-1)^- \\ (0,-1,0|-1)^- \end{array}$$

D Comparisons with known cases in the literature

In this section we provide a comparison with some 5d KK theories known in the literature via other methods. In particular, we show that the geometries we obtain for these 5d KK theories allow us to see the 5d gauge theory descriptions of these 5d KK theories that have been proposed in the literature.

D.1 Untwisted

Let us start with an example of untwisted compactification. It has been proposed [28] that

$$\mathfrak{sp}(n)^{(1)}$$
(D.1)

can be described by the 5*d* gauge theory having gauge algebra $\mathfrak{su}(n+2)$ with 2n+8 hypers in fundamental. To see this consider the $\nu = 1$ phase of (5.101)

$$0_{1}^{2n+7} \xrightarrow{2h-\sum x_{i}} h \mathbf{1}_{2n+1} \xrightarrow{e} \cdots \xrightarrow{h} (n-2)_{7} \xrightarrow{e} h (n-1)_{5} \xrightarrow{e} 2h-x \mathbf{n}_{1}^{1}$$
(D.2)

which after an isomorphism can be written as

Now flopping the blowup sitting on S_n back to S_0 , we obtain

$$\mathbf{0_{2n+8}^{2n+8}} \stackrel{e}{-} \stackrel{h}{-} \mathbf{1_{2n+2}} \stackrel{e}{-} \cdots \stackrel{h}{-} (\mathbf{n-2})_8 \stackrel{e}{-} \stackrel{h}{-} (\mathbf{n-1})_6 \stackrel{e}{-} \stackrel{e+2f}{-} \mathbf{n_0}$$
(D.4)

where we can see that the associated Cartan matrix is that of $\mathfrak{su}(n+2)$ and the 2n+8 blowups sitting on S_0 can be identified with the fundamentals. This identification is

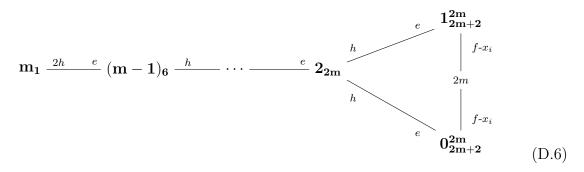
done by noticing that the volume for a blowup matches the absolute value of virtual volume of a weight for the fundamental of $\mathfrak{su}(n+2)$.

D.2 Twisted

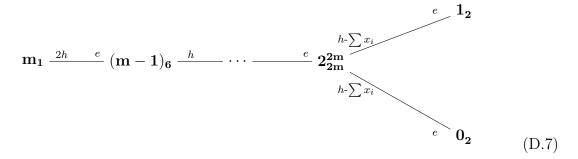
Now, let us consider an example when we twist by an outer automorphism. It has been proposed in [24] that

$$\frac{\mathfrak{su}(n)^{(2)}}{2} \tag{D.5}$$

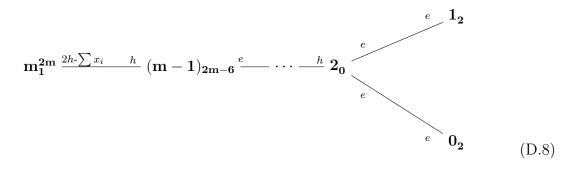
can be described by 5d gauge theory with gauge algebra $\mathfrak{so}(n+2)$ and n fundamental hypers. First let us consider the case when n = 2m. In this case the geometry is displayed in (5.142). Flopping all the y_i , we obtain



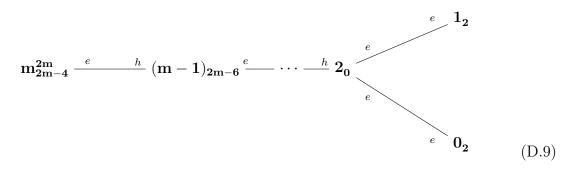
Now flopping all the $f - x_i$, we obtain



Now we can carry the 2m blowups onto S_m to obtain the geometry



which after an isomorphism on S_m can be rewritten as



The Cartan matrix associated to this geometry is indeed that for $\mathfrak{so}(2m+2)$ and the 2m blowups can be identified as 2m hypers in fundamental of $\mathfrak{so}(2m+2)$.

Similarly, the geometry for n = 2m + 1 is given in (5.143). Flopping $x_i \sim y_i$ living on S_0 , we obtain

$$\mathbf{m_1} \xrightarrow{2h} e(\mathbf{m}-1)_6 \xrightarrow{h} \cdots \xrightarrow{e} \mathbf{1_{2m+1}^{2m+1}} \xrightarrow{2h-2\sum x_i} e_{\mathbf{0}_6}$$
 (D.10)

After performing an isomorphism we can write the above geometry as

Now moving the blowups onto S_m we obtain

$$\mathbf{m_1^{2m+1}} \xrightarrow{2h-\sum x_i \quad e} (\mathbf{m}-1)_{2\mathbf{m}-5} \xrightarrow{h} \cdots \xrightarrow{e} \mathbf{1_1} \xrightarrow{2h \quad e} \mathbf{0_6}$$
(D.12)

which can be rewritten as

which precisely describes $\mathfrak{so}(2m+3)$ with 2m+1 hypers in fundamental of $\mathfrak{so}(2m+3)$.

E Instructions for using the attached Mathematica notebook

A Mathematica notebook is included as an ancillary file with the arXiv submission of this paper. The use of this notebook requires installation of the Mathematica package LieArt.nb which can be found online at. In particular, the notebook provides the evaluation of two functions Geometry5dKK and SignsKK. The former can be used to compute the shifted prepotential $6\tilde{\mathcal{F}}$ (defined in Section 4.2) for 5d KK theories whose associated graph contains either one or two nodes; see Tables 1–5 and Tables 8–11. The latter function can be used for the evaluation of all possible signs associated to different phases of the above prepotential.

The Mathematica notebook is built around the use of the function

Geometry5dKK[...]

The above function outputs a graphical representation of the shifted prepotential $6\tilde{\mathcal{F}}$ associated to the input 5*d* KK theory. The graphical output is naturally organized in the form of triple intersection numbers for the associated geometry. See Section 5.1.1 for the map between triple intersection numbers and the shifted prepotential.

Input

Let us now describe possible inputs for the function Geometry5dKK:

• For a single node

$$\mathfrak{g}_{k}^{(q)}$$
(E.1)

the first input is the number k as shown below

Geometry5dKK[{k,...}]

• For two nodes α and β , the first input is the matrix $\Omega = \begin{pmatrix} \Omega_S^{\alpha\alpha} & \Omega_S^{\alpha\beta} \\ \Omega_S^{\beta\alpha} & \Omega_S^{\beta\beta} \end{pmatrix}$:

Geometry5dKK[{ Ω ,...}]

See Section 3.3 for the definition of $\Omega_S^{\alpha\beta}$ etc.

• When there is a single node, the second and final input captures the data of $\mathfrak{g}^{(q)}$. When there are two nodes, the second input captures the data of $\mathfrak{g}^{(q_{\alpha})}_{\alpha}$, and the third and final input captures the data of $\mathfrak{g}^{(q_{\beta})}_{\beta}$. The data of an affine algebra is captured by dividing it into the "algebra part" and the "twist part". For example, the algebra part of $\mathfrak{g}^{(q)}$ is \mathfrak{g} which is a finite Lie algebra, and the twist part of $\mathfrak{g}^{(q)}$ is q. The algebra part can be inserted in LieArt format. For example, A-type can be inserted as

A1, A2, ..., An

B-type can be inserted as

B2, B3, ..., Bn

C-type can be inserted as

C2, C3, ..., Cn

D-type can be inserted as

D3, D4, ..., Dn

E-type can be inserted as

E6, E7, E8

And other types can be inserted as

G2, F4

The twist part can be inserted as

U, T2, T3

where U means 'untwisted' (corresponding to q = 1), T2 means ' \mathbb{Z}_2 twisted (corresponding to q = 2) and T3 means ' \mathbb{Z}_3 twisted' (corresponding to q = 3).

The full input thus is as follows:

• For a single node, the following format is used:

Geometry5dKK[{k,{Algebra,Twist}}]

For example,

Geometry5dKK[{2,{A4,T2}}]

• For two nodes, the format is:

Geometry5dKK[{\Omega, Algebra1, Twist1}, {Algebra2, Twist2}}]

For example,

$Geometry5dKK[{\Omega, {C3, U}, {D6, T2}}]$

In order to consider trivial gauge algebras of type $\mathfrak{su}(1)$, $\mathfrak{sp}(0)$, one needs to insert a zero in the place of the algebra and twist input: that is we perform the replacement $\{Algebra, Twist\} \rightarrow 0$. For example, if \mathfrak{g}_{α} is trivial, but \mathfrak{g}_{β} is not, then the input takes the form

```
Geometry5dKK[{Ω,0,{Algebra2,Twist2}}]
```

Some of the nodes contain extra decorations. Such nodes can be inserted by using extra identifiers as follows:

 $\mathfrak{su}(n)^{(1)} \qquad \mathfrak{su}(\widehat{n})^{(1)}$ $\mathfrak{su}(\widehat{n})^{(1)}$

To incorporate the second case, we replace Twist with $\{Twist, Frozen\}$. For example,

```
Geometry5dKK[{1,{A8,U}}]
```

becomes

 $\mathfrak{su}(6)^{(1)} \qquad \mathfrak{su}(\tilde{6})^{(1)}$ 1 vs. 1

To incorporate the second case, we replace Twist with $\{Twist, Three\}$, so that

Geometry5dKK[{1,{A5,U}}]

becomes

Geometry5dKK[{1,{A5,{U,Three}}}]

•
$$\mathfrak{su}(n)^{(1)}$$
 $\mathfrak{su}(n)^{(1)}$
• 2 vs 2

To incorporate the second case, we replace Twist with $\{Twist, Loop\}$, so that

```
Geometry5dKK[{2,{A5,U}}]
```

becomes

Geometry5dKK[{2,{A5,{U,Loop}}}]

$$\mathfrak{so}(12)^{(q)} \qquad \mathfrak{so}(\widehat{12})^{(q)}$$

$$k \qquad \mathrm{vs} \qquad 1$$

To incorporate the second case, we replace Twist with $\{Twist, Cospinor\}$, so that

Geometry5dKK[{1,{D6,U}}]

becomes

•
$$\mathfrak{so}(8)^{(2)}$$
 $\mathfrak{sp}(1)^{(1)}$

To incorporate this case we use the usual input without any extra identifiers.

 $\texttt{Geometry5dKK}[\{\Omega, \{D4, T2\}, \{A1, U\}\}]$

•
$$\mathfrak{sp}(n_i)^{(1)}$$
 $\mathfrak{so}(7)^{(1)}$ $\mathfrak{sp}(n_i)^{(1)}$ $\mathfrak{so}(7)^{(1)}$
• $1 - - - k$ vs. $1 - - - - - k$ and $\mathfrak{sp}(n_i)^{(1)}$ $\mathfrak{so}(8)^{(q)}$ $\mathfrak{sp}(n_i)^{(1)}$ $\mathfrak{so}(8)^{(q)}$
 $1 - - - - k$ vs. $1 - - - - - k$

To incorporate these cases, we replace Twist with $\{Twist, S\}$. For example, one would use the following formats:

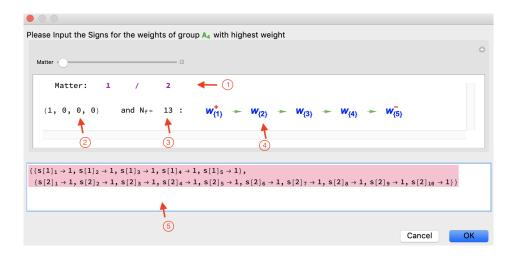
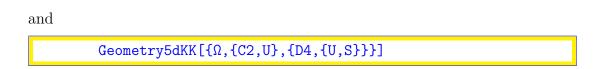


Figure 1. An illustration of the various features of the initial (sign input) pop-up window of the function Geometry5dKK. The various aspects, numbered 1 through 5, are explained in the body of this appendix.



Choice of Phase

For each input, the output (i.e. the prepotential) depends on a particular choice of gauge-theoretic phase for the theory. The different gauge-theoretic phases correspond to different choices of signs for the virtual volumes of the weights of the representations associated to the matter content for the input KK theory. See Sections 4 and 5.1.3 along with Appendix B for more details.

After the input is inserted, the notebook will request as additional input the signs of virtual volumes for all the weights corresponding to matter hypermultiplets. A popup window appears containing the information needed to make a consistent choice of $\mathfrak{su}(5)^{(1)}$

signs. For example, consider 1 . After inputting the correct data associated to this theory, a window appears as depicted in Figure 1. The information indicated in the window can be understood as follows:

(1) This labels the difference choices of irreducible representations of the invariant subalgebra (under the twist) in which the hypers of the canonical 5d gauge theory associated to the KK theory transform. In this particular case we have two distinct rep-

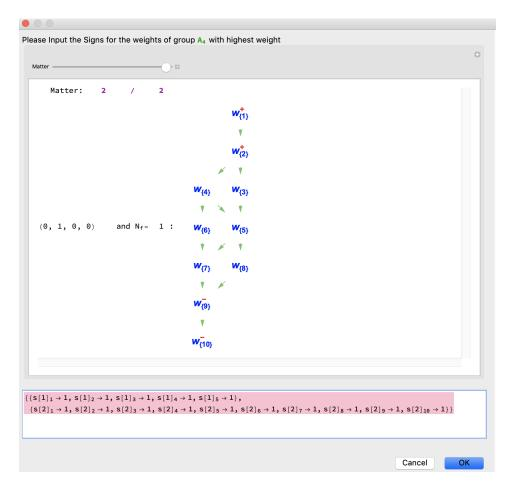


Figure 2. The slider moves between different representations; in the example depicted above, the slider moves from the first to the second representation.

resentations, namely the fundamental and the antisymmetric representations of $\mathfrak{su}(5)$, as can be seen from Table 1. The slider on top can be used to slide between the two irreps. For example in Figure 1, we see data associated to fundamental representation and in 2 we see the data associated to antisymmetric representation.

2 This indicates the highest weight of the representation.

(3) Here, N_f represents the number full hypermultiplets transforming in the given representation. In Figure 1 there are 13 hypermultiplets transforming in the fundamental representation, while in Figure 2 there is one hypermultiplet transforming in the anti-symmetric representation.

(4) shows the Hasse diagram of the weight system of the representation. The Hasse diagram is a graphical representation of the partial order of the weight system. Recall, that given a highest weight w_1 one can construct the entire weight system by subtracting positive simple roots, $w_i = w_{i-1} - n_i \alpha_i$ (α_i denote the simple roots). For example, the fundamental representation of $\mathfrak{su}(5)$, which is comprised of weights $w_{i=1,\dots,5}$, is characterized by the partial order $w_1 \ge w_2 \ge \cdots \ge w_5$, where $w_i \ge w_j$ means that $w_i - w_j = n_i \alpha_i$ where $n_i \ge 0$. This information is important when determining the possible choices of signs for the virtual volumes of weights lying in this weight system. For example, if we choose w_3 to be have a positive virtual volume, then w_2 needs to also have a positive virtual volume since $w_2 \ge w_3$ according to the Hasse diagram.

The red superscript indicates whether a weight is positive or negative. A positive (resp. negative) weight is defined as the positive (resp. negative) linear combination of simple roots. When no mass parameters are turned on, then the signs of virtual volumes for positive and negative weights are fixed to be positive and negative, respectively (assuming the dual of the irreducible Weyl chamber is defined as the region in which the virtual volumes of all positive simple roots are positive.) The signs of the rest of the weights are undetermined by the signs of simple roots and hence can be chosen freely as long as the ordering described by the Hasse diagram is satisfied. When mass parameters are turned on, then it is possible for positive weights to have negative virtual volume and negative weights to have positive virtual volume, for some values of the mass parameters. For a generic choice of mass parameters, the only constraint for any of the signs of the weights is that the ordering provided by the Hasse diagram is respected.

(5) This is the area in which a choice of signs should be specified. A default input is given where all the signs are positive, that is "+1". The notation $s[i]_j$ is explained as follows: *i* labels each different representation (in this case, *i* runs over two two representations) and *j* labels the different of weights (in this case, for the fundamental representation, *j* runs from 1 to 5, while for the antisymmetric representation, *j* runs from 1 to 10). For example, based on the Hasse diagram presented in Figure 1 and assuming we do not turn on any mass parameters, we can make a list of all the allowed

choices of signs for the fundamental representation of $\mathfrak{su}(5)$:

$$s(1)_{1} \to 1, s(1)_{2} \to 1, s(1)_{3} \to 1, s(1)_{4} \to 1, s(1)_{5} \to -1$$

$$s(1)_{1} \to 1, s(1)_{2} \to 1, s(1)_{3} \to 1, s(1)_{4} \to -1, s(1)_{5} \to -1$$

$$s(1)_{1} \to 1, s(1)_{2} \to 1, s(1)_{3} \to -1, s(1)_{4} \to -1, s(1)_{5} \to -1$$

$$s(1)_{1} \to 1, s(1)_{2} \to -1, s(1)_{3} \to -1, s(1)_{4} \to -1, s(1)_{5} \to -1.$$

(E.2)

If we choose to turn mass parameters on then we can also have the following sign choices:

$$s(1)_1 \to 1, s(1)_2 \to 1, s(1)_3 \to 1, s(1)_4 \to 1, s(1)_5 \to 1 s(1)_1 \to -1, s(1)_2 \to -1, s(1)_3 \to -1, s(1)_4 \to -1, s(1)_5 \to -1.$$
 (E.3)

In the case of two nodes, the code first asks for the signs of the weights associated to the first algebra. The pop-up window is exactly as discussed above, with the sole difference being that the notation for the signs is modified to $s[i]_{j,1}$, where in addition to the subscripts i, j that respectively label the different representations and weights, there is another subscript 1 that indicates the representation is charged under the first algebra. After the signs associated to the representations of the first algebra have been specified, a second window appears requesting the signs associated to the second algebra. The format is identical, with the distinction that the signs are denoted by $s[i]_{j,2}$, with the subscript 2 labeling the second algebra. Finally, a third window appears requesting signs for the weights of tensor product representations charged under both the first and second algebras.

For example consider $\begin{array}{cc} \mathfrak{su}(2) & \mathfrak{su}(2) \\ 2 & --- 2 \end{array}$, for which the input is:

Geometry5dKK[{{{2,-1}, {-1,2}}, {A1,U}, {A1,U}}]

An example of the third window is displayed in Figure 3. In this case, on the upper left side of the window instead of a slider one can find the number of hypermultiplets transforming in a mixed representation. In Figure 3 there is one such hypermultiplet, but in other cases there can be a half-integer number of hypermultiplets. This information is necessary to determine a consistent choice of signs, since for example mass parameters cannot be switched on for half-hypermultiplets. The Hasse diagram in this case is that of the tensor product representation $R_1 \otimes R_2$, where $R_1 = R_2 = 2$ of $\mathfrak{su}(2)$. Let v_i denote the weights associated to the first $\mathfrak{su}(2)$ and let ω_i denote the weights

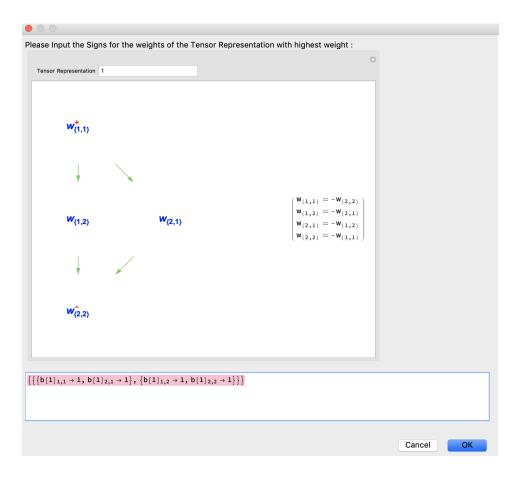


Figure 3. Signs for the tensor product representation.

associated to the second $\mathfrak{su}(2)$. The weight system of the tensor product of these two representations is

$$w_{\{i,j\}} = v_i \oplus \omega_j. \tag{E.4}$$

The Hasse diagram of this weight system can now be determined based on the ordering of the weights v_i and ω_j . For example,

$$w_{\{1,1\}} = v_1 + \omega_1 \ge v_2 + \omega_1 = w_{\{2,1\}} \tag{E.5}$$

The Hasse diagram and the number of hypermultiplets is enough to determine a consistent choice of signs. The signs follow a similar notation as above, namely

$$b[1]_{i,j} \tag{E.6}$$

where the bracketed '1' indicates that there is only one mixed representation and the subscripts i, j are the same as the subscripts for $w_{\{i,j\}}$, referring to weights of the first

and second algebras respectively.

Allowed signs for the representations

As mentioned above the choice of signs depends on the Hasse diagrams, the values of mass parameters, and on which combinations of representations are chosen. The function

SignsKK[]

determines all the possible allowed signs for each hypermultiplet of a specific theory. A word of caution: the computational cost of this function increases very quickly with the dimensions of the representations.

The input of for this function is of the same format described in the previous section:

SignsKK[{k,{Algebra,Twist}}]

OR

SignsKK[{Ω,{Algebra1,Twist1},{Algebra2,Twist2}}]

The output of this function is the appropriate number of hypermultiplets and the type of representation, together with the Hasse diagrams of the weight systems. As described above, the Hasse diagram includes superscripts indicating whether a weight is positive, negative, or indeterminate sign. In the absence of mass parameters the only signs that need to be determined are those of the indeterminate weights. Note that zero weights have superscript '0'. The output, namely all consistent gauge-theoretic phases of the theory, is presented both as a collection of Hasse diagrams and as a list of sign choices. The Hasse diagrams for the allowed signs includes superscripts indicating when the signs are taken to be positive (blue) or negative (red). This function is useful for determining all allowed phases and corresponding sign choices when computing the geometry.

It is important to note that in some cases the signs associated to different hypermultiplets are not independent. For example, consider

$$\frac{N_f}{\left[\frac{2n_\alpha+8-\frac{n_\beta-1}{2}}{2}\right]} \quad \mathfrak{sp}(n_\alpha)^{(1)} \quad \mathfrak{so}(n_\beta)^{(2)} \quad \frac{N_f}{1\frac{1}{2}(n_\alpha \otimes (n_\beta-1))} \quad \mathbb{E}^{\frac{n_\beta-8-\frac{n_\alpha}{2}}{2}}$$
(E.7)

where the extra labels indicate the number of hypermultiplets included in the theory. In particular, note that there are $2n_{\alpha} + 8 - \frac{n_{\beta}}{2}$ full hypermultiplets of $\mathfrak{sp}(n_{\alpha})^{(1)}$ and one half-hyper in a mixed representation. This half-hypermultiplet comes from the branching of the bifundamental $n_{\alpha} \otimes n_{\beta} \to n_{\alpha} \otimes ((n_{\beta} - 1) \oplus 1)$ after performing the twist of $\mathfrak{so}(n_{\beta})^{(2)}$, which leaves invariant the algebra $\mathfrak{so}(n_{\beta} - 1)$. This implies that the signs associated to the half-hypermultiplet are not independent but rather depend on the signs chosen for the bifundamental representation. In this case the function SignsKK returns all possible sign choices consistent with these branching rules.

For example, consider $n_{\alpha} = 1$, k = 3 and $n_{\beta} = 4$. The Hasse diagram for the bifundamental combined with the half-hypermultiplet of $\mathfrak{sp}(1)$ is displayed in Figure 4. The possible sign choices are displayed in Figure 5.

$$w_{(1,1)}^{+}$$

$$w_{(1,2)}^{+} w_{(2,1)}$$

$$v = v$$

$$w_{(1,3)}^{+} w_{(2,2)}$$

$$v = v$$

$$w_{(1,4)}^{+} v = v$$

$$w_{(1,5)}^{+} w_{(2,4)}^{-} v_{2}$$

$$v = v$$

$$w_{(1,5)}^{+} w_{(2,5)}^{-}$$

$$v = v$$

$$w_{(1,6)}^{+} w_{(2,5)}^{-}$$

$$v = v$$

$$w_{(1,7)}^{+} w_{(2,6)}^{-}$$

Figure 4. Hasse diagram for the case $n_{\alpha} = 1, k = 3, n_{\beta} = 4$ of the theory displayed in (E.7). Note that $w_{\{i,j\}}$ are the weights of the bifundamental and v_1, v_2 are the weights of the half-hypermultiplet.

Output

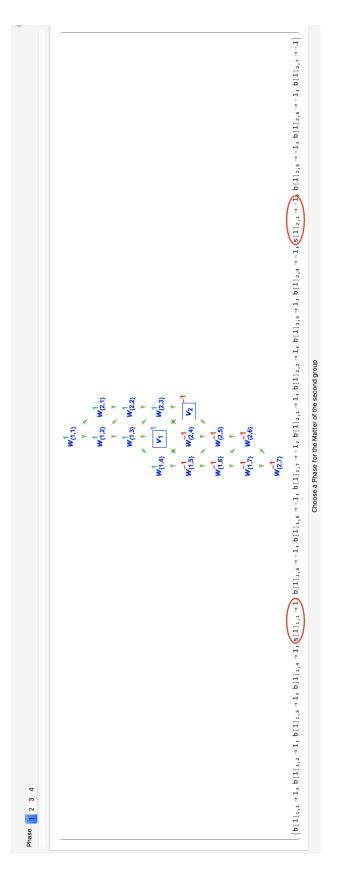
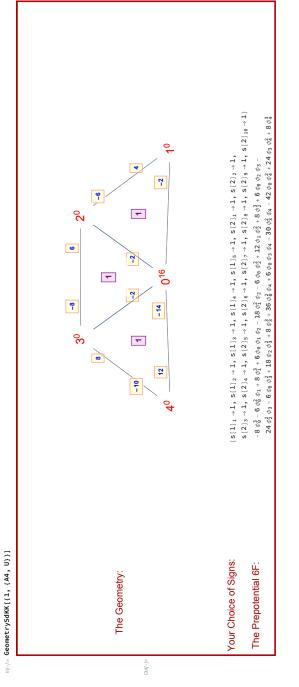


Figure 5. Signs choices for the case $n_{\alpha} = 1, k = 3, n_{\beta} = 4$ of the theory displayed in (E.7). The list provides the signs for both the bifundamental and the half hypermultiplet. The signs with the red circles represent those of the half-hypermultiplet.





Once the signs have been specified in Geometry5dKK, the following output is returned (see an example shown in Figure 6), and is comprised of the following elements:

- 1. The triple intersection numbers for the corresponding geometry are presented in a graphical form similar to the graphs presented in Section 5 of this paper. The vertices of the graph are surfaces and edges between the vertices indicate the intersections between the corresponding surfaces. The superscript on a vertex idenotes $8 - S_i^3$. If the superscript is zero, then it is not displayed. Every edge carries two yellow boxes at either ends. Consider an edge going between vertices i and j. The number in the yellow box near the vertex i denotes the triple intersection number $S_i S_j^2$, and the number in the yellow box near the vertex jdenotes the triple intersection number $S_i^2 S_j$. If the number carried by some yellow box is zero, then that box is not displayed. There is a purple box placed in the middle of every face formed by three edges joining three vertices, say i, j and k. The number in the purple box denotes the triple intersection number $S_i S_j S_k$. If the number carried by purple box is zero, then it is not displayed.
- 2. The choice of signs made by the user.
- 3. The the shifted prepotential $6\tilde{\mathcal{F}}$. In the case of a KK theory with a single node, ϕ_0 is the Coulomb branch parameter associated to the affine node of the Dynkin diagram and ϕ_i with i = 1, ...Rank[Algebra] are the Coulomb branch parameters associated to the finite part of the diagram. In the case of a KK theory with two nodes, $\phi_{0,1}, \phi_{i,1}$ are the Coulomb branch parameters associated to the first (affine) algebra and $\phi_{0,2}, \phi_{i,2}$ are the Coulomb branch parameters associated to the second (affine) algebra.

References

- P. Jefferson, H.-C. Kim, C. Vafa, and G. Zafrir, "Towards Classification of 5d SCFTs: Single Gauge Node," arXiv:1705.05836 [hep-th].
- [2] P. Jefferson, S. Katz, H.-C. Kim, and C. Vafa, "On Geometric Classification of 5d SCFTs," JHEP 04 (2018) 103, arXiv:1801.04036 [hep-th].
- [3] L. Bhardwaj and P. Jefferson, "Classifying 5d SCFTs via 6d SCFTs: Rank one," arXiv:1809.01650 [hep-th].
- [4] L. Bhardwaj and P. Jefferson, "Classifying 5d SCFTs via 6d SCFTs: Arbitrary rank," arXiv:1811.10616 [hep-th].
- [5] M. Del Zotto, J. J. Heckman, and D. R. Morrison, "6D SCFTs and Phases of 5D Theories," *JHEP* 09 (2017) 147, arXiv:1703.02981 [hep-th].

- [6] F. Apruzzi, L. Lin, and C. Mayrhofer, "Phases of 5d SCFTs from M-/F-theory on Non-Flat Fibrations," JHEP 05 (2019) 187, arXiv:1811.12400 [hep-th].
- [7] F. Apruzzi, C. Lawrie, L. Lin, S. Schafer-Nameki, and Y.-N. Wang, "5d Superconformal Field Theories and Graphs," arXiv:1906.11820 [hep-th].
- [8] F. Apruzzi, C. Lawrie, L. Lin, S. Schafer-Nameki, and Y.-N. Wang, "Fibers add Flavor, Part I: Classification of 5d SCFTs, Flavor Symmetries and BPS States," arXiv:1907.05404 [hep-th].
- [9] F. Apruzzi, C. Lawrie, L. Lin, S. Schafer-Nameki, and Y.-N. Wang, "Fibers add Flavor, Part II: 5d SCFTs, Gauge Theories, and Dualities," arXiv:1909.09128 [hep-th].
- [10] L. Bhardwaj, "On the classification of 5d SCFTs," arXiv:1909.09635 [hep-th].
- [11] M. Del Zotto and G. Lockhart, "Universal Features of BPS Strings in Six-dimensional SCFTs," JHEP 08 (2018) 173, arXiv:1804.09694 [hep-th].
- [12] N. Seiberg, "Five-dimensional SUSY field theories, nontrivial fixed points and string dynamics," *Phys. Lett.* B388 (1996) 753-760, arXiv:hep-th/9608111 [hep-th].
- K. A. Intriligator, D. R. Morrison, and N. Seiberg, "Five-dimensional supersymmetric gauge theories and degenerations of Calabi-Yau spaces," *Nucl. Phys.* B497 (1997) 56-100, arXiv:hep-th/9702198 [hep-th].
- [14] O. Aharony, A. Hanany, and B. Kol, "Webs of (p,q) five-branes, five-dimensional field theories and grid diagrams," JHEP 01 (1998) 002, arXiv:hep-th/9710116 [hep-th].
- [15] O. Aharony and A. Hanany, "Branes, superpotentials and superconformal fixed points," Nucl. Phys. B504 (1997) 239-271, arXiv:hep-th/9704170 [hep-th].
- [16] O. Bergman and G. Zafrir, "5d fixed points from brane webs and O7-planes," JHEP 12 (2015) 163, arXiv:1507.03860 [hep-th].
- [17] G. Zafrir, "Brane webs and O5-planes," JHEP 03 (2016) 109, arXiv:1512.08114
 [hep-th].
- [18] H. Hayashi, S.-S. Kim, K. Lee, and F. Yagi, "Rank-3 antisymmetric matter on 5-brane webs," JHEP 05 (2019) 133, arXiv:1902.04754 [hep-th].
- [19] H. Hayashi, S.-S. Kim, K. Lee, and F. Yagi, "Dualities and 5-brane webs for 5d rank 2 SCFTs," *JHEP* **12** (2018) 016, arXiv:1806.10569 [hep-th].
- [20] H. Hayashi, S.-S. Kim, K. Lee, and F. Yagi, "5-brane webs for 5d $\mathcal{N} = 1$ G₂ gauge theories," *JHEP* **03** (2018) 125, arXiv:1801.03916 [hep-th].
- [21] D. R. Morrison and N. Seiberg, "Extremal transitions and five-dimensional supersymmetric field theories," *Nucl. Phys.* B483 (1997) 229-247, arXiv:hep-th/9609070 [hep-th].
- [22] M. R. Douglas, S. H. Katz, and C. Vafa, "Small instantons, Del Pezzo surfaces and type I-prime theory," Nucl. Phys. B497 (1997) 155–172, arXiv:hep-th/9609071

[hep-th].

- [23] C. Closset, M. Del Zotto, and V. Saxena, "Five-dimensional SCFTs and gauge theory phases: an M-theory/type IIA perspective," *SciPost Phys.* 6 no. 5, (2019) 052, arXiv:1812.10451 [hep-th].
- [24] H. Hayashi, S.-S. Kim, K. Lee, M. Taki, and F. Yagi, "More on 5d descriptions of 6d SCFTs," JHEP 10 (2016) 126, arXiv:1512.08239 [hep-th].
- [25] H. Hayashi, S.-S. Kim, K. Lee, and F. Yagi, "6d SCFTs, 5d Dualities and Tao Web Diagrams," JHEP 05 (2019) 203, arXiv:1509.03300 [hep-th].
- [26] G. Zafrir, "Brane webs, 5d gauge theories and 6d $\mathcal{N} = (1,0)$ SCFT's," JHEP 12 (2015) 157, arXiv:1509.02016 [hep-th].
- [27] S.-S. Kim, M. Taki, and F. Yagi, "Tao Probing the End of the World," *PTEP* 2015 no. 8, (2015) 083B02, arXiv:1504.03672 [hep-th].
- [28] H. Hayashi, S.-S. Kim, K. Lee, M. Taki, and F. Yagi, "A new 5d description of 6d D-type minimal conformal matter," JHEP 08 (2015) 097, arXiv:1505.04439 [hep-th].
- [29] E. Witten, "Toroidal compactification without vector structure," JHEP 02 (1998) 006, arXiv:hep-th/9712028 [hep-th].
- [30] J. de Boer, R. Dijkgraaf, K. Hori, A. Keurentjes, J. Morgan, D. R. Morrison, and S. Sethi, "Triples, fluxes, and strings," *Adv. Theor. Math. Phys.* 4 (2002) 995–1186, arXiv:hep-th/0103170 [hep-th].
- [31] Y. Tachikawa, "Frozen singularities in M and F theory," JHEP 06 (2016) 128, arXiv:1508.06679 [hep-th].
- [32] L. Bhardwaj, D. R. Morrison, Y. Tachikawa, and A. Tomasiello, "The frozen phase of F-theory," JHEP 08 (2018) 138, arXiv:1805.09070 [hep-th].
- [33] J. J. Heckman, D. R. Morrison, T. Rudelius, and C. Vafa, "Atomic Classification of 6D SCFTs," *Fortsch. Phys.* 63 (2015) 468–530, arXiv:1502.05405 [hep-th].
- [34] J. J. Heckman, D. R. Morrison, and C. Vafa, "On the Classification of 6D SCFTs and Generalized ADE Orbifolds," *JHEP* 05 (2014) 028, arXiv:1312.5746 [hep-th].
 [Erratum: JHEP06,017(2015)].
- [35] L. Bhardwaj, "Classification of 6d $\mathcal{N} = (1,0)$ gauge theories," *JHEP* **11** (2015) 002, arXiv:1502.06594 [hep-th].
- [36] L. Bhardwaj, "Revisiting the classifications of 6d SCFTs and LSTs," arXiv:1903.10503 [hep-th].
- [37] D. R. Morrison and W. Taylor, "Sections, multisections, and U(1) fields in F-theory," arXiv:1404.1527 [hep-th].
- [38] N. Mekareeya, K. Ohmori, Y. Tachikawa, and G. Zafrir, "E₈ instantons on type-A

ALE spaces and supersymmetric field theories," *JHEP* **09** (2017) 144, arXiv:1707.04370 [hep-th].

- [39] D. D. Frey and T. Rudelius, "6D SCFTs and the Classification of Homomorphisms $\Gamma_{ADE} \rightarrow E_8$," arXiv:1811.04921 [hep-th].
- [40] F. Bonetti and T. W. Grimm, "Six-dimensional (1,0) effective action of F-theory via M-theory on Calabi-Yau threefolds," *JHEP* 05 (2012) 019, arXiv:1112.1082 [hep-th].
- [41] F. Bonetti, T. W. Grimm, and S. Hohenegger, "Exploring 6D origins of 5D supergravities with Chern-Simons terms," JHEP 05 (2013) 124, arXiv:1303.2661 [hep-th].
- [42] T. W. Grimm and A. Kapfer, "Anomaly Cancelation in Field Theory and F-theory on a Circle," JHEP 05 (2016) 102, arXiv:1502.05398 [hep-th].
- [43] T. W. Grimm, "The N=1 effective action of F-theory compactifications," Nucl. Phys. B845 (2011) 48-92, arXiv:1008.4133 [hep-th].
- [44] M. Esole, P. Jefferson, and M. J. Kang, "Euler Characteristics of Crepant Resolutions of Weierstrass Models," arXiv:1703.00905 [math.AG].
- [45] M. Esole and S.-H. Shao, "M-theory on Elliptic Calabi-Yau Threefolds and 6d Anomalies," arXiv:1504.01387 [hep-th].
- [46] M. Esole and M. J. Kang, "The Geometry of the $SU(2) \times G_2$ -model," arXiv:1805.03214 [hep-th].
- [47] M. Esole, R. Jagadeesan, and M. J. Kang, "The Geometry of G₂, Spin(7), and Spin(8)-models," arXiv:1709.04913 [hep-th].
- [48] M. Esole, P. Jefferson, and M. J. Kang, "The Geometry of F₄-Models," arXiv:1704.08251 [hep-th].
- [49] M. Esole and S.-T. Yau, "Small resolutions of SU(5)-models in F-theory," Adv. Theor. Math. Phys. 17 no. 6, (2013) 1195-1253, arXiv:1107.0733 [hep-th].
- [50] M. Esole, S.-H. Shao, and S.-T. Yau, "Singularities and Gauge Theory Phases," Adv. Theor. Math. Phys. 19 (2015) 1183–1247, arXiv:1402.6331 [hep-th].
- [51] M. Esole, S.-H. Shao, and S.-T. Yau, "Singularities and Gauge Theory Phases II," Adv. Theor. Math. Phys. 20 (2016) 683-749, arXiv:1407.1867 [hep-th].
- [52] K. Oguiso, "On algebraic fiber space structures on a Calabi-Yau 3-fold," Internat. J. Math. 4 3 (1993) 439–465.
- [53] P. M. H. Wilson, "The existence of elliptic fibre space structures on Calabi-Yau threefolds," Math. Ann. 300 4 (1994) 693,703.
- [54] L. Bhardwaj, "Dualities of 5d gauge theories from S-duality," arXiv:1909.05250 [hep-th].

[55] Y. Tachikawa, "On S-duality of 5d super Yang-Mills on S^1 ," *JHEP* **11** (2011) 123, arXiv:1110.0531 [hep-th].