Online hierarchical clustering approximations

Anand Rajagopalan Google Research anandbr@google.com Aditya Krishna Menon Google Research adityakmenon@google.com

Gui Citovsky Google Research gcitovsky@google.com Baris Sumengen Google Research sumengen@google.com Qin Cao Google Research qincao@google.com

Sanjiv Kumar Google Research sanjivk@google.com

September 24, 2019

Abstract

Hierarchical clustering is a widely used approach for clustering datasets at multiple levels of granularity. Despite its popularity, existing algorithms such as hierarchical agglomerative clustering (HAC) are limited to the offline setting, and thus require the entire dataset to be available. This prohibits their use on large datasets commonly encountered in modern learning applications. In this paper, we consider hierarchical clustering in the *online* setting, where points arrive one at a time. We propose two algorithms that seek to optimize the *Moseley and Wang* (MW) revenue function, a variant of the *Dasgupta cost*. These algorithms offer different tradeoffs between efficiency and MW revenue performance. The first algorithm, *OTD*, is a highly efficient Online Top Down algorithm which provably achieves a $\frac{1}{3}$ -approximation to the MW revenue under a data separation assumption. The second algorithm, *OHAC*, is an online counterpart to offline HAC, which is known to yield a $\frac{1}{3}$ -approximation to the MW revenue, and produce good quality clusters in practice. We show that OHAC approximates offline HAC by leveraging a novel split-merge procedure. We empirically show that OTD and OHAC offer significant efficiency and cluster quality gains respectively over baselines.

1 Introduction

Clustering is a canonical unsupervised learning problem, concerned with the goal of identifying groups (or *clusters*) of similar instances in a dataset [Jain et al., 1999, Aggarwal and Reddy, 2014]. Real-world applications of clustering bring several challenges: datasets may have an unknown number of clusters with arbitrary (e.g., non-convex) shapes which drift over time. Further, individual data points may only be available in a streaming manner, rather than all at once (e.g., network traffic records), which is known as the *online* setting. In addressing these challenges, it is further desirable to have a rigorous objective function that one's algorithm (approximately) optimizes.

Ideally, then, one would like clustering algorithms that are:

- non-parametric, with no distributional assumptions about the shape or number of clusters;
- efficiently trainable in *online* settings, when data is available one at a time; and,
- equipped with *guarantees* of cluster quality when updated in online settings.

Existing methods fail to meet at least one of these challenges. Many online algorithms have been designed only for parametric models, such as k-means [Silva et al., 2013], [Aggarwal and Reddy, 2014], [Ackermann et al., 2012, Liberty et al., 2014]. Conversely, many nonparametric methods do not have a tractable online counterpart. In particular, hierarchical agglomerative clustering (HAC) [Sneath and Sokal, 1973] is a popular nonparametric algorithm that outputs a *hierarchy* or

nested *sequence* of clusters; it is, however, not designed for the online setting. While there exist online hierarchical clustering algorithms with theoretical results [Zhang et al., 1996, Kobren et al., 2017], these methods' guarantees are *not* with respect to an optimal hierarchical structure.

In this paper, we present two online hierarchical clustering algorithms that address the above challenges. For both algorithms, we use the Moseley and Wang [2017] (MW) revenue function (Definition 3) to define the optimal hierarchy. These algorithms offer different tradeoffs between efficiency and MW revenue performance. The first algorithm, OTD, is an online top down hierarchical clustering algorithm. OTD is very efficient as it performs a single root-to-leaf tree search when inserting a new point. Further, we prove that it yields a $\frac{\beta}{3}$ -approximation to the MW revenue function, where β parameterizes the separation of the input points.

The second algorithm, OHAC, is an online counterpart to offline HAC. OHAC is motivated by the fact that offline HAC with average linkage in theory yields a $\frac{1}{3}$ -approximation to the MW revenue [Moseley and Wang, 2017], and in practice produces good quality clusters. We empirically show that OHAC, while having more involved updates than OTD, outperforms OTD and other baselines in terms of MW revenue.

In detail, our key contributions are as follows:

- (1) We prove that OTD yields a $\frac{\beta}{3}$ -approximation to the MW revenue function (Definition 3), where β defines the separation of the input points (Theorem 1). We provide a well-separated setting in which OTD yields a $\frac{1}{3}$ -approximation, matching the Moseley and Wang [2017] offline result. We experimentally show that OTD beats the 1/3 factor on several real-world and synthetic datasets, while being highly efficient.
- (2) We experimentally show that OHAC closely approximates offline HAC in triplet distance (Definition 4) based on a novel splitting criterion (Definition 5). We also show that OHAC tends to outperform OTD and several baselines relative to the MW revenue function.
- (3) For certain linkages, we guarantee a per-round time complexity of O(d) for OTD, where d is the depth of the hierarchy. Similarly, we show that OHAC has a per-round time complexity of O(n) (Theorem 2) for certain linkages, where n is the number of data points.

We proceed as follows. In §2, we review literature on offline and online hierarchical clustering, including the Dasgupta and MW optimization view of a hierarchy. In §3, we introduce OTD and prove the approximation factor it yields for MW revenue. In §4, we introduce OHAC and formalize what it means to approximate offline HAC. Lastly, in §5, we present experiments for OTD and OHAC.

2 Background and related work

Our goal in this paper is to design online hierarchical clustering algorithms that approximate the Moseley-Wang revenue. Consequently, we first review hierarchical clustering in general; provide the Dasgupta [2016] and Moseley and Wang [2017] optimization view of hierarchical clustering, which will serve as our central notion of cluster quality; and review existing online hierarchical clustering approaches, which do not aim to optimize either of these measures of cluster quality.

2.1 Hierarchical clustering: definition

Hierarchical clustering approaches partition a given dataset into a nested *sequence* of partitions, where the number of such partitions is determined automatically [Sneath and Sokal, 1973, Murtagh and Contreras, 2012, Dasgupta, 2016]. Within this framework, a distinction is made between top-down or divisive clustering [Kaufman and Rousseeuw, 1990], and bottom-up or hierarchical agglomerative clustering (HAC). Hierarchical clustering approaches are particularly appealing in scenarios such as exploratory data analysis, where it is unrealistic to *a priori* specify the number of clusters. In order to describe hierarchical clustering, we first define what we mean by a hierarchy and a cluster.

Definition 1. Given a set of points $X = \{x_i\}_{i=1}^n$, a hierarchy T(X) over X is a binary tree with n leaf nodes, one for each $x_i \in X$. A cluster is any subset $C \subseteq X$.

Given a hierarchy T(X), each intermediate node z induces a cluster whose elements are all leaf nodes falling in the subtree with root z. Consequently, any hierarchy T(X) implicitly defines a sequence of clusters over X; thus we use the terms "hierarchy" and "hierarchical clustering" interchangeably.

2.2 Hierarchical clustering: objectives

In Dasgupta [2016], a cost function was introduced which defines an optimal hierarchy: given a tree T(X) on *n* input points, and a matrix $W(X) = [w_{ij}]_{i,j=1}^n$ of similarities between points:

Definition 2 (Dasgupta cost). The Dasgupta cost for a hierarchy T and weights W is

$$\operatorname{Cost}(T; W) = \sum_{1 \le i \le j \le n} w_{ij} \cdot |\operatorname{leaves}(\operatorname{lca}(i, j))|,$$

where w_{ij} is the similarity between points *i* and *j*, leaves(*v*) is the set of leaves in the tree rooted at *v*, and lca(*i*, *j*) is the least common ancestor of leaves *i* and *j* in *T*.

The intuition behind this cost function is the following: for a pair of leaves i and j that are highly similar, a "good" hierarchy T would place them close together in the tree, which would be reflected in leaves(lca(i, j)) having small cardinality. In Moseley and Wang [2017], a complementary notion of Moseley and Wang *revenue* is introduced.

Definition 3 (Moseley and Wang revenue). The Moseley and Wang revenue for a hierarchy T is

$$\operatorname{Rev}(T; W) = \sum_{1 \le i < j \le n} w_{ij} \cdot |\operatorname{leaves}(\operatorname{lca}(i, j))^c|,$$

where $S^c = X \setminus S$ for a set of input points $S \subseteq X$. Note that for any hierarchy T(X) on n points, $\operatorname{Cost}(T; W) + \operatorname{Rev}(T; W) = n \sum_{1 \le i < j \le n} w_{ij}$. Thus, the hierarchy minimizing the Dasgupta cost also maximizes the Moseley and Wang revenue.

Moseley and Wang [2017] show that offline hierarchical agglomerative clustering (HAC) with average linkage achieves a $\frac{1}{3}$ -approximation to Definition 3.¹ We now delve deeper into offline HAC.

2.3 Offline hierarchical clustering algorithms: HAC

Hierarchical agglomerative clustering (HAC) is a popular hierarchical clustering algorithm. Informally, HAC begins by treating each data point as a separate cluster. One then iteratively selects the two maximally similar clusters to merge into a new cluster, until all points belong in one cluster. Appealingly, HAC with average linkage yields a $\frac{1}{3}$ -approximation to the Moseley-Wang revenue.

Despite its merits, HAC does not scale well: for a general linkage, the fastest implementations run in time $O(n^2 \log n)$ [Day and Edelsbrunner, 1984] on n data points. Furthermore, HAC is not suited to the online setting, where data points are available one at a time. These weaknesses motivate the study of scalable, *online* versions of HAC that can also approximate the Moseley-Wang revenue.

¹Interestingly, Charikar et al. [2019] show that a random tree achieves the same approximation factor and give a semidefinite programming based algorithm that achieves a 0.336379-approximation.

2.4 The online hierarchical clustering problem

We now define the online hierarchical clustering problem of interest in this paper. In the online clustering setting, there is an infinite stream of points $\{x_i\}_{i=1}^{\infty}$, with each $x_i \in \mathbb{R}^d$. In consecutive rounds $k = 0, 1, 2, \ldots$, we observe a new point x_{k+1} , and must maintain a hierarchy T_k over the points $X_k := \{x_1, \ldots, x_k\}$ seen so far. Thus, an online hierarchical clustering algorithm must produce a new hierarchy T_{k+1} that incorporates this point.

From an optimization lens, in the case that we have ground truth similarity measures $W_k = (w_{ij})_{1 \le i,j \le k}$ with w_{ij} denoting the similarity between x_i and x_j , we would like the resulting Moseley-Wang revenue $\text{Rev}(T_{k+1}; W_{k+1})$ to be (approximately) maximal ².

Online hierarchical clustering has received limited attention, but with some exceptions. These include algorithms that process batch data in an online manner for efficiency [Sun et al., 2009, Loewenstein et al., 2008, Nguyen et al., 2014], and an online top-down algorithm [Rodrigues et al., 2006]. Two particularly relevant methods are BIRCH [Zhang et al., 1996] and PERCH [Kobren et al., 2017].

BIRCH [Zhang et al., 1996] is a top-down rather than bottom-up clustering approach. A BIRCH tree can have branching factor greater than two (user specified), and its leaves are themselves clusters (whose maximum size and diameter are also user specified). PERCH [Kobren et al., 2017] was recently proposed for "extreme clustering" problems, characterized by large numbers of samples and clusters. Here, it is assumed that there is a ground truth flat clustering of the data, and the goal is to infer a hierarchical clustering which respects *dendrogram purity*: a distance function between a hierarchical clustering of the same dataset.

Both our proposed algorithms are different from these works in key respects:

- (1) Our OTD algorithm provides a guarantee with respect to an optimal *hierarchy*, per Definition 3. By contrast, PERCH provides a guarantee with respect to an optimal *flat* clustering.
- (2) Our OHAC algorithm is algorithmically different from both methods. Compared to BIRCH, our tree splits can change the tree drastically compared to BIRCH's incremental changes. Compared to PERCH, the objective function is fundamentally different. The aim of OHAC is to approximate the output of offline HAC at each step, which would approximate an optimal hierarchy, per Definition 3. By contrast, PERCH is agnostic to the precise hierarchy generated, as long as it agrees with the underlying ground truth flat clustering.

3 Online top down clustering (OTD)

We present OTD, our first algorithm for online hierarchical clustering. This algorithm performs highly efficient online updates, and provably approximates the Moseley-Wang revenue.

3.1 The OTD algorithm

Our OTD algorithm performs an online top down update. To proceed, we need the following notions of average inter- and intra-subtree similarity for subtrees A, B of a hierarchy T:

$$\overline{w}(A) = \frac{1}{\binom{|A|}{2}} \cdot \sum_{\substack{i,j \in \text{leaves}(A) \\ i < j}} w_{ij} \quad \text{and} \quad \overline{w}(A,B) = \frac{1}{|A| \cdot |B|} \sum_{i \in \text{leaves}(A)} \sum_{j \in \text{leaves}(B)} w_{ij}.$$

Given a hierarchy T_k created from the first k points X_k and a new point x_{k+1} , OTD updates T_k by first comparing the average similarity of pairs of points in T_k , $\overline{w}(T_k)$ with the average similarity of x_{k+1} to T_k , i.e. $\overline{w}(T_k, \{x_{k+1}\})$. We proceed depending on the outcome of this comparison:

 $^{^{2}}$ When ground truth distances are provided, we may transform these to similarities by e.g. negating them.

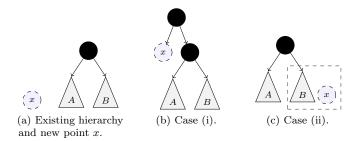


Figure 1: Illustration of the OTD algorithm execution given an existing tree, and a new query point x (panel (a)). One compares the average similarity of the point to the current tree against the average similarity of points in the current tree. If the former is larger (Case (i)), we attach x as a sibling to the tree. If the former is smaller (Case (ii)), we find the subtree which x is more similar to (in the illustration, B), and recursively perform the OTD update.

- (i) If the former quantity is larger, OTD outputs T_{k+1} whose children are x_{k+1} and T_k .
- (ii) Otherwise, denoting the children of T_k by A_k and B_k , OTD compares the average similarities of the new point to each of these subtrees, i.e., $\overline{w}(A_k, \{x_{k+1}\})$ with $\overline{w}(B_k, \{x_{k+1}\})$. Supposing without loss of generality that $\overline{w}(B_k, \{x_{k+1}\}) \ge \overline{w}(A_k, \{x_{k+1}\})$, OTD proceeds by recursively inserting x_{k+1} into B_k .

The updates in both cases make sense intuitively. For case (i), if the new point is very dissimilar to the previously seen points, it should be placed far away from the existing point, which is achieved by attaching it as a sibling of the existing hierarchy. Case (ii) is similarly a reasonable greedy choice for proceeding in a top down fashion. The algorithm update is illustrated in Figure 1; see Appendix C for a formal description of the algorithm.

3.2 Approximation guarantee for OTD

A salient aspect of OTD is that we can provide a provable approximation guarantee for the Mosley-Wang revenue. This guarantee relies on the following *well-separatedness* assumption of the data. Many existing guarantees of clustering quality rest on similar assumptions; see, e.g., Kobren et al. [2017] for an analogous notion of *flat* separability.

Assumption 1 (β -well-separated). Let T_n be a hierarchy on X_n . We say that T_n is β -well-separated $(0 \le \beta \le 1)$ if for every subtree S of T_n with children A and B, and new point x_{n+1} ,

 $\overline{w}(S, \{x_{n+1}\}) > \overline{w}(S) \land \overline{w}(A, \{x_{n+1}\}) \leq \overline{w}(B, \{x_{n+1}\}) \implies \overline{w}(A) \geq \beta \overline{w}(A, \{x_{n+1}\}).$

Under this assumption, we have the following guarantee for OTD (full proof in Appendix A).

Theorem 1. If Assumption 1 is satisfied with parameter β , Algorithm 1 is a $\frac{\beta}{3}$ -approximation algorithm for the Moseley-Wang revenue (Definition 3).

Proof sketch (full proof in Appendix). Let $w(A) = \overline{w}(A) \cdot {\binom{|A|}{2}}$ and $w(A, B) = \overline{w}(A, B) \cdot |A| \cdot |B|$. Observe that an upper bound on the revenue of T_n is $(n-2)\sum_{1 \le i \le j \le n} w_{ij}$. One can show that the maximum revenue gain when encountering point x_{n+1} is $\Delta_{n+1}^{\text{Max}} = w(T_n) + (n-1)w(T_n, \{x_{n+1}\})$. We can then break the proof into the two cases described in the algorithm and Figure 1, comparing the revenue gain of OTD when encountering x_{n+1} ($\Delta_{n+1}^{\text{OTD}}$), to $\Delta_{n+1}^{\text{Max}}$.

Case i. $\overline{w}(T) \ge \overline{w}(T, \{x_{n+1}\}) \implies w(T) \ge ((n-1)/2)w(T, \{x_{n+1}\})$ [see Figure 1b]. In this case, we can show that $\Delta_{n+1}^{\text{Max}} = w(T) + (n-1)w(T, \{x_{n+1}\}) \le w(T) + 2w(T) = 3\Delta_{n+1}^{\text{OTD}}$. **Case ii.** $\overline{w}(T, \{x_{n+1}\}) > \overline{w}(T) \implies ((n-1)/2)w(T, \{x_{n+1}\}) > w(T)$ [see Figure 1c]. We first prove by induction, using Assumption 1, that $\Delta_{n+1}^{\text{OTD}} \ge (\beta(n-1)/2)w(T, \{x_{n+1}\}).$

Then,
$$\Delta_{n+1}^{\text{Max}} = w(T) + (n-1)w(T, \{x_{n+1}\}) < 3((n-1)/2)w(T, \{x_{n+1}\}) \le (3/\beta)\Delta_{n+1}^{\text{OTD}}$$
.

Assumption 1 is a way of imposing a hierarchical structure on the data. For each pair of sibling subtrees A and B, Assumption 1 requires that if any new x_{n+1} is closer on average to B than A, then it is significantly far from A, in the sense that the average pairwise similarity within points in A is greater than the average similarity between x_{n+1} and A. Our assumption has the advantage of being parameterized, with β quantifying the extent to which it is satisfied. As we allow β to decrease, the assumption is satisfied by a larger class of (possibly noisy) datasets.

Complexity of OTD. The fact below (explanation in Appendix C) states that OTD performs efficient updates.

Fact 1 (OTD Complexity). Consider OTD applied to dataset $X = \{x_i\}_{i=1}^n$ with linkage that can be computed in O(1). For any round k, T_k can be computed in time O(d), where d is the depth of T_k .

We provide a discussion on the variety of linkages that can be computed in O(1) time in Appendix C.

4 Online HAC (OHAC)

We now present our second online hierarchical clustering algorithm. While OTD greedily maximized the MW revenue (Definition 3), here we explore another avenue: since offline HAC yields a $\frac{1}{3}$ -approximation to the MW revenue, we seek an online algorithm which approximates offline HAC (and in turn, the MW revenue). The resulting OHAC algorithm provides a different operating point to OTD: while less efficient, it inherits offline HAC's good cluster quality, as we show empirically.

To proceed, we first formally define the sense in which we seek to approximate offline HAC.

4.1 The triplet distance between hierarchies

Our goal is to design an online counterpart to offline HAC; fundamentally, such an algorithm should output a hierarchy which is "close" to that of offline HAC. To measure "closeness" of two hierarchies, we will rely on the notion of the triplet distance [Emamjomeh-Zadeh and Kempe, 2018].

Definition 4 (Triplet distance). Given a hierarchy T on $\{x_i\}_{i=1}^n$, let $\text{Trip}(T) := \{(i, j, k) : i, j, k \text{ distinct } \land x_k \notin \text{leaves}(\text{lca}(x_i, x_j))\}$. The triplet distance between T_1, T_2 is

$$\Delta_{\text{trip}}(T_1, T_2) := |\text{Trip}(T_2) \setminus \text{Trip}(T_1)| / |\text{Trip}(T_2)|.$$
(1)

Intuitively, given two points x_i, x_j , the least common ancestor $lca(x_i, x_j)$ specifies the most finegrained cluster which contains them. Now, given three points, exactly one of them does not belong to the cluster induced by the LCA of the other two. This information is what Trip(T) captures, and in fact two hierarchies are equivalent if and only if they have the same triplets.

Given the above, we can precisely state our goal of approximating HAC. Suppose we have seen k points in the online stream. Let T_k^* be the solution of offline HAC applied to these k points, and let T_k be the hierarchy produced by some online algorithm. Our goal is to design an algorithm such that $\Delta_{\text{trip}}(T_k, T_k^*)$ is small for each k = 1, 2, ...

4.2 Online approximation of offline HAC: a general recipe

We now present a general recipe to approximate the offline HAC tree (in a triplet distance sense) in an online setting. Given the current hierarchy T_k and new point x_{k+1} , one proceeds to:

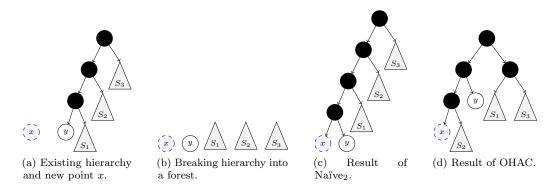


Figure 2: Illustration of online algorithms' execution given an existing tree, and a new query point x (panel (a)). The first step is to find the nearest neighbour leaf node y, and break the hierarchy into a forest of subtrees (panel (b)). In **Naïve**₂ (panel (c)), we create a new subtree with x and y as leaves. In **OHAC** (panel (d)), we re-do hierarchical clustering on all subtrees ending at the root node. Panel (d) illustrates that the resulting tree may be markedly different in structure than the original.

- (1) break the hierarchy T_k based on a *splitting procedure* into set of subtrees (or *forest*);
- (2) add the singleton tree with node x_{k+1} to the forest;
- (3) apply HAC to the new forest and merge the trees to produce the updated hierarchy T_{k+1} .

Intuitively, for suitable implementation of step (1), this should result in a tree which minimizes the triplet distance to the offline HAC tree. One can imagine leaving subtrees that are far away from the new point intact, while splitting those that have leaves close to the new point.

We thus arrive at the question of determining a suitable splitting procedure. To do so, it is instructive to consider two naïve algorithms that operate on extreme points of the accuracy-efficiency curve. In the first algorithm, **Naïve**₁, we re-run offline HAC on the entire dataset for a new point x_{k+1} . This perfectly optimizes $\Delta_{trip}(T_k, T_k^*)$, but is inefficient, with per-round time complexity $O(k^2 \log k)$.

In the second algorithm, **Naïve**₂, we find the nearest neighbor y_{k+1} of x_{k+1} from the set $X_k = \{x_i\}_{i=1}^k$. Intuitively, as this point is the most similar to x_{k+1} , the two should belong to the same cluster. The next step, then, is to simply replace the leaf node corresponding to y_{k+1} with a subtree containing both x_{k+1} and y as nodes. This process is visualized in Figure 2 (a) and (c). This process is efficient, but can lead to a poor worst-case approximation to T_k^* . Consider three points on the line, at positions 0, 1, and K. If they arrive sequentially, this algorithm merges point K with point 1 first in the hierarchy, leading to arbitrarily poor MW revenue approximation for large K.

In terms of the above recipe, step (1) of Naïve₁ chooses to break T_k maximally into singleton trees, one for each leaf node. On the other hand, step (1) of Naïve₂ minimally breaks T_k , at the cost of a poor worst-case approximation of T_k^* . We now present our algorithm, OHAC, which aims to improve on the efficiency of Naïve₁, while still being as faithful as possible to the output of offline HAC.

4.3 Online approximation of offline HAC: the OHAC algorithm

The OHAC algorithm employs the following splitting procedure to choose a suitable set of subtrees to split the hierarchy T_k in step 1. See also Figure 2(a) and (b).

Definition 5 (Splitting). Given a hierarchy T and leaf node y, define Split(T, y) as the set of subtrees

 $S_0 = \{y\}$ $S_1 = \text{Sibling}(y)$ $S_i = \text{Sibling}(\text{Parent}(S_{i-1})), i = 2, \dots, \text{depth}(y)$

Note that $\bigcup_{S \in \text{Split}(T,y)} \text{leaves}(S) = X$, so the S_i 's partition X. The OHAC algorithm (Algorithm 2) applies the above procedure to split the nearest neighbor y_{k+1} of the newly inserted point x_{k+1} .

While Naïve₂ merges x_{k+1} with y_{k+1} , it is possible that y_{k+1} 's nearest neighbor is not x_{k+1} but its sibling S_1 . Similarly, S_1 's nearest neighbor might be its sibling S_2 , and not x_{k+1} . Thus, we consider the whole set of subtrees $S_1, \ldots, S_{\text{depth}(y_{k+1})}$ as possible merge candidates for x_{k+1} .

Finally, it is possible that once x_{k+1} is merged with the appropriate subtree, the distances between the newly created subtree and other subtrees are changed "higher up" in the hierarchy. We address this potentiality by applying HAC to the forest. Unlike Naïve₁, which applies HAC to the trivial forest of singleton subtrees, note that we apply HAC to a relatively small number of inputs. This is quantified in the next section where we show how our splitting procedure is computationally efficient.

4.4 Complexity analysis of OHAC

We derive the computational complexity of OHAC based on two assumptions. The first is a technical condition on the hierarchies we encounter in the online process.

Assumption 2 (Balance). A hierarchy T with k leaves is balanced if height(T) = $O(k^{\frac{1}{2}}/\log k)$.

Assumption 3 (Admissible linkage). Call a linkage L admissible if \exists an algorithm which given clusters C_1, \ldots, C_m computes $\{L(C_i, C_j)\}_{i \neq j}$ in time $O(m^2 + \sum_{i=1}^m |C_i|)$.

Centroid linkage, average linkage with dot product, and moment-based linkages are all admissible, showing that this class is not unduly restrictive. For details of these linkages, see Appendix B.

Under Assumptions 2 and 3, we have:

Theorem 2 (OHAC Complexity). Consider OHAC applied to dataset $X = \{x_i\}_{i=1}^n$ with respect to an admissible linkage L. Then, for any round k, if T_{k-1} is balanced, T_k is computed in time O(k).

5 Experimental results

We now present empirical results verifying that OTD and OHAC achieve their core aim of providing efficient online algorithms that reliably approximate the MW revenue. Further, we verify that they provide different tradeoffs: while OTD is significantly more efficient, OHAC is more accurate, including against the baselines of offline HAC and PERCH [Kobren et al., 2017].

We evaluate the algorithms on both synthetic and real-world datasets. For the former, we construct gmm-1, gmm-8, and gmm-100, three synthetic datasets comprising points drawn from a mixture of 1, 8, and 100 clusters respectively. For the latter, we use the UCI datasets iris, glass, and mnist as well as ILSVRC12 projected down by PCA to allow for runtimes in hours. See Table 3 in Appendix E for detailed statistics of the datasets. For each dataset, we run offline HAC on the entire data, and each online algorithm by processing the data points one at a time.

Table 1 compares the MW Revenue for all methods.³ We draw the following conclusions:

- (1) OTD consistently achieves, or improves upon, the approximation factor of 1/3 that is guaranteed by our theory. This is despite the fact that these datasets are not 1-well-separated; thus, OTD can produce good quality clusters even in regimes not covered by the theory.
- (2) offline HAC yields the best quality clustering across the datasets. However, its runtime is also the most prohibitive: see Figure 3, showing that it is consistently slower than OHAC and OTD.
- (3) the approximation factors for OHAC are very similar to that of HAC, which validates our approach of approximating HAC as a way to optimize the MW Revenue.
- (4) the imagenet dataset consisting of over one million points proves overwhelming for offline HAC. However, both OTD and OHAC are capable of finishing in a reasonable amount of time.

	gmm-1	gmm-8	iris	glass	mnist	gmm-100	ILSVRC12
HAC	$120 \ (0.58)$	9.83(0.95)	$22.1 \ (0.74)$	25.4(0.68)	6.16K(0.36)	DNF	DNF
PERCH OTD OHAC	$\begin{array}{c} 99.0 \ (0.48) \\ 69.9 \ (0.34) \\ 118 \ (0.57) \end{array}$	$\begin{array}{c} 9.57 \ (0.93) \\ 4.12 \ (0.40) \\ 9.81 \ (0.95) \end{array}$	$\begin{array}{c} 19.82 \ (0.67) \\ 13.9 \ (0.47) \\ 22.1 \ (0.74) \end{array}$	$\begin{array}{c} 16.72 \ (0.44) \\ 20.2 \ (0.53) \\ 25.4 \ (0.68) \end{array}$	6.09K (0.36) 5.73K (0.34) 5.78K (0.34)	173K (0.41) 137K (0.33) 182K (0.44)	$\begin{array}{c} 140 \mathrm{K} \; (0.37) \\ 125 \mathrm{K} \; (0.33) \\ 153 \mathrm{K} \; (0.40) \end{array}$

Table 1: MW Revenue normalized by number of pairs, with fraction of maximum revenue in parentheses; \uparrow is better. We have highlighted in each column the best performing online method (lower panel). "DNF" indicates that a method did not finish training within 8 hours.

0.02 0.12 0.44	
	$\begin{array}{cccccccccccccccccccccccccccccccccccc$

Table 2: Triplet distance with respect to offline HAC hierarchy; \downarrow is better.

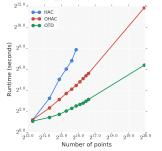


Figure 3: Runtime of OHAC, OTD, and offline HAC versus dataset size. Offline HAC runs out of memory at 70K points. The dataset consists of uniformly generated points within the unit square.

We additionally compare the performance of OHAC versus offline HAC. Our aim is to confirm that OHAC indeed approximates the HAC tree, while being more efficient to train in an online setting.

Table 2 compares the hierarchies generated by OHAC and PERCH against HAC with respect to triplet distance. For any dataset X, the expected distance between two random hierarchies T_1 and T_2 on X is $\frac{2}{3}$, which is a baseline for interpreting the results in Table 2. gmm-8 was designed to have well separated clusters, and both OHAC and PERCH accurately recreate the hierarchy. On both iris and glass, OHAC performs relatively well in capturing the hierarchy of HAC, compared to PERCH. Finally, gmm-1 is a single Gaussian cluster with no sub-clusters. Even here, OHAC is able to recreate a hierarchy with triplet distance about half that of a random hierarchy.

Finally, Figure 3 plots the running times of OHAC, OTD and offline HAC as a function of dataset size. The runtime for the former two is the total time to process all points sequentially. We see that OHAC is asymptotically faster than HAC, with OTD being faster still, validating our claim of efficiency.

6 Conclusion

The prevalence of streaming datasets, low latency and large throughput requirements necessitate the need for online hierarchical clustering algorithms. In this paper, we have studied two such algorithms, OTD and OHAC, which offer operational tradeoffs between efficiency and cluster quality. We have justified these algorithms both theoretically and experimentally, by comparing their output to a widely accepted definition of an optimal hierarchy. These are the first online hierarchical clustering algorithms shown to approximate an optimal hierarchy.

 $^{^{3}}$ Performance numbers are approximated by sampling, since exhaustive computation is prohibitive.

References

- Marcel R. Ackermann, Marcus Märtens, Christoph Raupach, Kamil Swierkot, Christiane Lammersen, and Christian Sohler. Streamkm++: A clustering algorithm for data streams. J. Exp. Algorithmics, 17:2.4:2.1–2.4:2.30, May 2012. ISSN 1084-6654.
- Charu C. Aggarwal and Chandan K. Reddy, editors. *Data Clustering: Algorithms and Applications*. Chapman & Hall/CRC Press, Boca Raton, FL, USA, 2014.
- Moses Charikar, Vaggos Chatziafratis, and Rad Niazadeh. Hierarchical clustering better than averagelinkage. In Proceedings of the Thirtieth Annual ACM-SIAM Symposium on Discrete Algorithms, SODA 2019, San Diego, California, USA, January 6-9, 2019, pages 2291–2304, 2019.
- Sanjoy Dasgupta. A cost function for similarity-based hierarchical clustering. In Proceedings of the Forty-eighth Annual ACM Symposium on Theory of Computing, STOC '16, 2016.
- William H. E. Day and Herbert Edelsbrunner. Efficient algorithms for agglomerative hierarchical clustering methods. *Journal of Classification*, 1(1):7–24, Dec 1984.
- Ehsan Emamjomeh-Zadeh and David Kempe. Adaptive hierarchical clustering using ordinal queries. In *Proceedings of the Twenty-Ninth Annual ACM-SIAM Symposium on Discrete Algorithms*, SODA '18, 2018.
- A. K. Jain, M. N. Murty, and P. J. Flynn. Data clustering: A review. ACM Comput. Surv., 31(3): 264–323, September 1999. ISSN 0360-0300.
- L. Kaufman and P.J. Rousseeuw. Finding Groups in Data: an introduction to cluster analysis. Wiley, 1990.
- Ari Kobren, Nicholas Monath, Akshay Krishnamurthy, and Andrew McCallum. A hierarchical algorithm for extreme clustering. In *Proceedings of the 23rd ACM SIGKDD International Conference* on Knowledge Discovery and Data Mining, KDD '17, pages 255–264, New York, NY, USA, 2017. ACM.
- Edo Liberty, Ram Sriharsha, and Maxim Sviridenko. An algorithm for online k-means clustering. CoRR, abs/1412.5721, 2014.
- Yaniv Loewenstein, Elon Portugaly, Menachem Fromer, and Michal Linial. Efficient algorithms for accurate hierarchical clustering of huge datasets: tackling the entire protein space. In ISMB, 2008.
- Benjamin Moseley and Joshua Wang. Approximation bounds for hierarchical clustering: Average linkage, bisecting k-means, and local search. In I. Guyon, U. V. Luxburg, S. Bengio, H. Wallach, R. Fergus, S. Vishwanathan, and R. Garnett, editors, Advances in Neural Information Processing Systems 30. 2017.
- Fionn Murtagh and Pedro Contreras. Algorithms for hierarchical clustering: an overview. Wiley Interdisciplinary Reviews: Data Mining and Knowledge Discovery, 2(1):86–97, 2012.
- Thuy-Diem Nguyen, Bertil Schmidt, and Chee-Keong Kwoh. Sparsehc: A memory-efficient online hierarchical clustering algorithm. *Procedia Computer Science*, 29:8 19, 2014. 2014 International Conference on Computational Science.
- Pedro Pereira Rodrigues, João Gama, and João Pedro Pedroso. ODAC: hierarchical clustering of time series data streams. In Proceedings of the Sixth SIAM International Conference on Data Mining, April 20-22, 2006, Bethesda, MD, USA, pages 499–503, 2006.
- Jonathan A. Silva, Elaine R. Faria, Rodrigo C. Barros, Eduardo R. Hruschka, André C. P. L. F. de Carvalho, and João Gama. Data stream clustering: A survey. ACM Comput. Surv., 46(1): 13:1–13:31, July 2013. ISSN 0360-0300.

- P.H.A. Sneath and R.R. Sokal. Numerical Taxonomy: The Principles and Practice of Numerical Classification. Freeman, San Francisco, 1973.
- Yijun Sun, Yunpeng Cai, Li Liu, Fahong Yu, Michael L. Farrell, William Mckendree, and William Farmerie. Esprit: Estimating species richness using large collections of 16s rrna pyrosequences. *Nucleic Acids Research*, 37(10), 2009. ISSN 0305-1048.
- Tian Zhang, Raghu Ramakrishnan, and Miron Livny. Birch: An efficient data clustering method for very large databases. In *Proceedings of the 1996 ACM SIGMOD International Conference* on Management of Data, SIGMOD '96, pages 103–114, New York, NY, USA, 1996. ACM. ISBN 0-89791-794-4.

Supplementary material for "Approximate online hierarchical clustering"

A Proofs of results in main body

Proof of Theorem 1.

First, we introduce some more notation. For trees A and B, let

(i)
$$w(A) = \sum_{\substack{i,j \in \text{leaves}(A) \\ i < j}} w_{ij}$$
 (i.e. $w(A) = \overline{w}(A) \cdot {\binom{|A|}{2}}$).
(ii) $w(A, B) = \sum_{i \in \text{leaves}(A)} \sum_{j \in \text{leaves}(B)} w_{ij}$ (i.e. $w(A, B) = \overline{w}(A, B) \cdot |A| \cdot |B|$)
Now, note that an upper bound on the revenue gain for point n is

$$\operatorname{MaxRev}_{n} := (n-2) \sum_{1 \le i \le j \le n} w_{ij}.$$
(2)

Let $T_n := \text{OTD}(X_n)$ and $\Delta_{n+1}^{\text{OTD}} := \text{Rev}(T_{n+1}) - \text{Rev}(T_n)$. Also define

$$\Delta_{n+1}^{\text{Max}} = \text{MaxRev}_{n+1} - \text{MaxRev}_n$$
$$= \sum_{1 \le i \le j \le n} w_{ij} + (n-1) \sum_{i=1}^n w_{i,n+1}$$
$$= w(T_n) + (n-1)w(T_n, \{x_{n+1}\})$$

By the property of telescoping series, it suffices to show that $\Delta_{n+1}^{\text{OTD}} \ge (\beta/3)\Delta_{n+1}^{\text{Max}}$ where $0 \le \beta \le 1$. Set $T = T_n$, and let A, B be subtrees of T such that, WLOG, $\overline{w}(A, \{x_{n+1}\}) \le \overline{w}(B, \{x_{n+1}\})$.

Case 1 $\overline{w}(T) \ge \overline{w}(T, \{x_{n+1}\})$, i.e. $w(T) \ge ((n-1)/2)w(T, \{x_{n+1}\})$.

$$\Delta_{n+1}^{\text{OTD}} = \text{Rev}(\text{Merge}(T, x_{n+1})) - \text{Rev}(T) = w(T)$$
(3)

Now, we have

$$\Delta_{n+1}^{\text{Max}} = w(T) + (n-1)w(T, \{x_{n+1}\}) \le w(T) + 2w(T) = 3\Delta_{n+1}^{\text{OTD}}$$
(4)

Case 2 $\overline{w}(T, \{x_{n+1}\}) > \overline{w}(T)$, i.e, $((n-1)/2)w(T, \{x_{n+1}\}) > w(T)$

In this case, we first prove by induction on the size of T that

$$\Delta_{n+1}^{\text{OTD}} = \text{Rev}(\text{Merge}(T, x_{n+1})) - \text{Rev}(T) \ge \beta \frac{n-1}{2} w(T, \{x_{n+1}\}).$$
(5)

Base case. Given $X_2 = \{a, b\}$, we show the above holds for new point c.

We assume WLOG that $w_{bc} \ge w_{ac}$ and thus insert c as a sibling of b. Now, for the LHS of inequality 5 we have $\text{Rev}(\text{Merge}(T, \{c\})) - \text{Rev}(T) = w_{bc}$. For the RHS of inequality 5, we have

 $(\beta/2)w(T, \{c\}) = (\beta/2)(w_{ac} + w_{bc})$. We know $w_{bc} \ge w_{ac}$, and thus have shown the base case to be true.

Inductive step. By Assumption 1,

$$w(A) \ge \beta \frac{|A| - 1}{2} w(A, \{x_{n+1}\}).$$
(6)

Also, since $\overline{w}(B, \{x_{n+1}\}) \ge \overline{w}(A, \{x_{n+1}\})$, we have

$$|A|w(B, \{x_{n+1}\}) \ge (\beta/2)(|A|w(B, \{x_{n+1}\}) + |B|w(A, \{x_{n+1}\})).$$
(7)

By our inductive hypothesis, we have

$$\operatorname{Rev}(\operatorname{OTD}(B, x_{n+1})) - \operatorname{Rev}(B) \ge \beta \frac{|B| - 1}{2} w(B, \{x_{n+1}\}).$$
(8)

Then we have

$$\begin{split} \Delta_{n+1}^{\text{OTD}} &\geq w(A) + |A|w(B, \{x_{n+1}\}) + \beta \frac{|B| - 1}{2} w(B, \{x_{n+1}\}) \text{ (Using 8)} \\ &\geq \beta \frac{|A| - 1}{2} w(A, \{x_{n+1}\}) + |A|w(B, \{x_{n+1}\}) + \beta \frac{|B| - 1}{2} w(B, \{x_{n+1}\}) \text{ (Using 6)} \\ &\geq \beta \frac{|A| - 1}{2} w(A, \{x_{n+1}\}) + \frac{\beta}{2} (|A|w(B, \{x_{n+1}\}) + |B|w(A, \{x_{n+1}\})) \\ &\quad + \beta \frac{|B| - 1}{2} w(B, \{x_{n+1}\}) \text{ (Using 7)} \\ &\geq \beta \frac{n - 1}{2} w(T, \{x_{n+1}\}). \end{split}$$

Finally, we have

$$\Delta_{n+1}^{\text{Max}} = w(T) + (n-1)w(T, \{x_{n+1}\}) < 3((n-1)/2)w(T, \{x_{n+1}\}) \le (3/\beta)\Delta_{n+1}^{\text{OTD}}.$$
(9)

Proof of Theorem 2. OHAC involves three key steps:

- finding the nearest neighbour y_{k+1}
- splitting the hierarchy with respect to the neighbour
- running HAC on the resulting collection of subtrees.

The first two operations have easily computable complexity: the nearest neighbor search takes O(k) time, while the splitting of T_k takes O(l) time, for $l = \text{depth}(y_{k+1})$.

We now discuss the complexity of applying the final HAC step. To apply HAC, we must compute the pair-wise distances between the split clusters $\{S_0, S_1, \ldots, S_l\}$. Given that we are using an admissible linkage, this translates to a time complexity of $O(k + l^2)$. Recalling the time complexity of HAC, we get a complexity of $O(k + l^2 + l^2 \log l)$ for this last step. Noting that by our assumption $O(l^2 \log l) = O(k)$ and putting the pieces together, we arrive at an O(k) per-round cost of OHAC. \Box

B Examples of admissible linkages [Assumption 3]

Example 1 (Centroid Linkage). We note immediately that centroid linkage with any distance function is an admissible linkage. This is because one can compute the centroids of the clusters in time $O(\sum_{i=1}^{m} |C_i|)$ followed by the intercluster distances in time $O(m^2)$.

Example 2 (Average linkage, dot product). A canonical example of an admissible linkage is average linkage with dot product which is equivalent to centroid linkage with dot product. The latter fact follows from the computation

$$\begin{split} L_{\text{dot}}^{\text{AL}}(C,D) &= \frac{1}{|C||D|} \sum_{x \in C, y \in D} x^{\text{T}} y \\ &= \frac{1}{|C||D|} \left(\sum_{x \in C} x \right)^{\text{T}} \left(\sum_{y \in D} y \right) \\ &= \mu(C)^{\text{T}} \mu(D) \\ &= L_{\text{dot}}^{\text{CL}}(C,D). \end{split}$$

Centroid linkage depends on the first moments of the two clusters. The following generalizes this observation.

Definition 6 (Moment-based linkages). Define the moments of a cluster C by

$$m_0(C) := |C|$$
 and $m_i(C) := \sum_{x \in C} x^{(i)},$

where $x^{(i)} \in \mathbb{R}^d$ is the vector with coordinates $x_j^{(i)} = (x_j)^i$, $j \in \{1, 2, ..., d\}$. We say linkage L(C, D)a is k-moment linkage if there is an algorithm that computes L(C, D) from $\{m_i(C), m_i(D)\}_{i=0}^k$ in time O(k).

All moment-based linkages are admissible linkages: the reasoning mimics the reasoning that centroid linkages are admissible. The following is an example of a 2-moment linkage that is equivalent to a version of average linkage.

Example 3 (Average linkage, l_2^2 distance). Set $d(x, y) = ||x - y||_2^2$ and $L = L_d^{AL}$. It is easily verified that

$$L(C,D) = \frac{m_2(C)}{m_0(C)} + \frac{m_2(D)}{m_0(D)} - 2\frac{m_1(C)^{\mathrm{T}}m_1(D)}{m_0(C) \cdot m_0(D)}$$
(10)

and hence L is a 2-moment linkage.

C OTD algorithm: formal statement

We present the formal definition of the OTD algorithm in Algorithm 1.

Algorithm 1 The OTD algorithm.

```
Require: Current hierarchy T, new point x_k
Ensure: Hierarchy T
 1: if k = 1 then
         T \leftarrow \operatorname{Node}(x_1) \ \{ \triangleright \text{ Initialize Tree} \}
 2:
 3: else if k = 2 then
         T \leftarrow \text{Merge}(T, \text{Node}(x_2))
 4:
 5: else if |T| = 1 or \overline{w}(T) \ge \overline{w}(T, \{x_k\}) then
         T \leftarrow \operatorname{Merge}(T, \operatorname{Node}(x_k))
 6:
 7: else
         A \leftarrow T.left, B \leftarrow T.right
 8:
         if \overline{w}(A, \{x_k\}) \leq \overline{w}(B, \{x_k\}) then
 9:
            T \leftarrow \text{Merge}(A, \text{OTD}(B, x_k))
10:
11:
         else
12:
            T \leftarrow \text{Merge}(\text{OTD}(A, x_k), B)
         end if
13:
14: end if
```

OTD runtime. Below, we explain the runtime of OTD (Algorithm 1), as stated in Fact 1.

In analyzing Algorithm 1, we note that in the worst case, the algorithm recurses for O(d) steps, where d denotes the depth of the tree. As we move down the hierarchy to insert x_{n+1} , we need to compute the self-similarity of a subset with itself and with the new point. For Euclidean data with O(1) dimensions and dot product similarity, this computation can be done in O(1) time by storing and updating the centroids and sizes (number of leaves) of each of the nodes. Thus, if $w_{ij} = x_i^{\mathrm{T}} x_j$, then $\overline{w}(A, B) = \mu(A)^{\mathrm{T}} \mu(B)$ where $\mu(T)$ denotes the centroid of the leaves of T. Once x_{n+1} is inserted in the tree, the centroids and sizes of all its ancestors can be updated in O(d) time.

More generally, this line of reasoning can be extended to a class of similarity functions that depend only on the first O(1) moments of the nodes; see Appendix B for a fuller discussion.

D OHAC algorithm: formal statement

Algorithm 2 OHAC update rule

Require: Current hierarchy T_k , new point x_{k+1} **Ensure:** Hierarchy T_{k+1} 1: **if** k = 0 **then** 2: $T_{k+1} \leftarrow \text{Node}(x_0) \{\triangleright \text{ Initialize Tree}\}$ 3: **else** 4: $y_{k+1} \leftarrow \operatorname{argmin}_{x \in \text{leaves}(T)} d(x_{k+1}, x)$ 5: $S \leftarrow \text{Split}(T_k, y_{k+1}) \{\triangleright \text{ Definition 5}\}$ 6: $T_{k+1} \leftarrow \text{HAC}(S \cup \text{Node}(x_{k+1}))$ 7: **end if**

E Additional experiments

E.1 Description of datasets

Table 3 summarises statistics of the various datasets used in our experiments.

Dataset	n	d	# clusters
gmm-1	1K	2	1
gmm-8	800	3	8
iris	150	2	3
glass	214	10	6
mnist	55K	784	10
gmm-100	1M	3	100
ILSVRC12	1.3M	10	1000

Table 3: Summary of evaluation datasets in terms of # of instances (n), dimensionality (d), and intrinsic # of flat clusters.