# ATTRACTION-REPULSION ACTOR-CRITIC FOR CONTINUOUS CONTROL REINFORCEMENT LEARNING

Thang Doan\* McGill University, Mila

**Bogdan Mazoure**\* McGill University, Mila

Moloud Abdar Deakin University

Audrey Durand Université Laval, Mila Joelle Pineau McGill University, Mila Facebook AI Research R Devon Hjelm MSR Montreal, Mila Université de Montréal

## **ABSTRACT**

Continuous control tasks in reinforcement learning are important because they provide an important framework for learning in high-dimensional state spaces with deceptive rewards, where the agent can easily become trapped into suboptimal solutions. One way to avoid local optima is to use a population of agents to ensure coverage of the policy space, yet learning a population with the "best" coverage is still an open problem. In this work, we present a novel approach to population-based RL in continuous control that leverages properties of normalizing flows to perform attractive and repulsive operations between current members of the population and previously observed policies. Empirical results on the MuJoCo suite demonstrate a high performance gain for our algorithm compared to prior work, including Soft-Actor Critic (SAC).

## 1 Introduction

Many reinforcement learning (RL) tasks such as robots and self-driving cars pose a major challenge due to large action and state spaces (Lee et al., 2018). In particular, environments with large non-convex continuous action spaces are prone to *deceptive* rewards, i.e. local optima (Conti et al., 2018). Applying traditional policy optimization algorithms to these domains often leads to locally optimal, yet globally sub-optimal policies. This implies that learning should involve some form of exploration.

Not all RL domains that require exploration are suitable for understanding how to train agents that are robust to deceptive rewards. For example, Montezuma Revenge, a game in the Atari Learning Environment (Bellemare et al., 2013), has *sparse rewards*; algorithms that perform the best on this task encourage exploration by providing learning signal to the agent (Tang et al., 2017).

On the other hand, continuous control problems, such as MuJoCo (Todorov et al., 2012), already provide the agent with a dense reward signal. Yet, the high-dimensional action space induces a multimodal (potentially deceptive) reward landscape. Such domain properties can lead the agent to sub-optimal policies. For example, in the biped environments, coordinating both arms and legs is crucial for performing well on even simple tasks such as forward motion. However, simply learning to maximize the reward can be detrimental in the long run: agents will tend to run and fall further away from the start point instead of discovering a stable walking motion. Exploration in this setting serves to provide a more reliable learning signal for the agent by covering more different types of actions during learning.

One way to maximize action space coverage is the maximum entropy RL framework (Ziebart, 2010), which prevents variance collapse by adding a policy entropy auxiliary objective. One such prominent algorithm, Soft Actor-Critic (SAC, Haarnoja et al. (2018)), has been shown to excel in large continuous action spaces. To further improve on exploration properties of SAC, one can maintain a population of agents that cover non-identical sections of the policy space. To prevent premature convergence, a diversity-preserving mechanism is typically put in place; balancing the objective and the diversity

<sup>\*</sup>These authors contributed equally.

term becomes key to converging to a global optimum (Hong et al., 2018). This paper studies a particular family of population-based exploration methods, which conduct coordinated local search in the policy space. Prior work on population-based strategies improves performance on continuous control domains through stochastic perturbation on a single actor's parameter (Pourchot & Sigaud, 2019) or a set of actor's parameters (Conti et al., 2018; Khadka & Tumer, 2018; Liu et al., 2017). We hypothesize that exploring directly in the policy space is more important than perturbing the parameters of the policy, as the latter does not guarantee diversity (i.e., different neural network parameterizations can approximately represent the same function).

Given a population of RL agents, we enforce local exploration using an Attraction-Repulsion (AR) mechanism. The later consists in adding an auxiliary loss to encourage pairwise attraction or repulsion between members of a population, as measured by a divergence term. We make use of the Kullback-Leibler (KL) divergence because of its desirable statistical properties and its easiness of computation. However, naively maximizing the KL term between two Gaussian policies can be detrimental (e.g. drives both means apart). As a result, we parametrize the policy with a general family of distributions called Normalizing Flows (NF) (NFs, Rezende & Mohamed, 2015); this modification allows to improve upon AR+Gaussian (see Appendix Figure 6). NFs are shown to improve the expressivity of the policies using invertible mappings while maintaining entropy guarantees (Mazoure et al., 2019; Tang & Agrawal, 2018). Nonlinear density estimators have been previously used for deep RL problems in contexts of distributional RL (Doan et al., 2018) and reward shaping with count-based methods (Tang et al., 2017). The AR objective blends particularly well with SAC, since computing the KL requires stochastic policies with tractable densities for each agent.

## 2 Preliminaries

We first formalize the RL setting in a Markov decision process (MDP). A discrete-time, finite-horizon, MDP (Bellman, 1957; Puterman, 2014) is described by a state space  $\mathcal{S}$ , an action space  $\mathcal{A}$ , a transition function  $\mathcal{P}: \mathcal{S} \times \mathcal{A} \times \mathcal{S} \mapsto \mathbb{R}^+$ , and a reward function  $r: \mathcal{S} \times \mathcal{A} \mapsto \mathbb{R}^1$  On each round t, an agent interacting with this MDP observes the current state  $s_t \in \mathcal{S}$ , selects an action  $a_t \in \mathcal{A}$ , and observes a reward  $r(s_t, a_t) \in \mathbb{R}$  upon transitioning to a new state  $s_{t+1} \sim \mathcal{P}(s_t, a_t)$ . Let  $\gamma \in [0, 1]$  be a discount factor. The goal of an agent evolving in a discounted MDP is to learn a policy  $\pi: \mathcal{S} \times \mathcal{A} \mapsto [0, 1]$  such as taking action  $a_t \sim \pi(\cdot|s_t)$  would maximize the expected sum of discounted returns,

$$V^{\pi}(s) = \mathbb{E}_{\pi} \left[ \sum_{t=0}^{\infty} \gamma^{t} r(s_{t}, a_{t}) | s_{0} = s \right].$$

In the following we use  $\rho_{\pi}$  to denote the trajectory distribution induced by following policy  $\pi$ . If S or A are vector spaces, action and space vectors are respectively denoted by a and s.

# 2.1 DISCOVERING NEW SOLUTIONS THROUGH POPULATION-BASED ATTRACTION-REPULSION

Consider evolving a population of M agents, also called *individuals*,  $\{\pi_{\theta_m}\}_{m=1}^M$ , each agent corresponding to a policy with its own parameters. In order to discover new solutions, we aim to generate agents that can mimic some target policy while following a path different from those of other policies.

Let  $\mathcal{G}$  denote an archive of policies encountered in previous generations of the population. A natural way of enforcing  $\pi$  to be different from or similar to the policies contained in  $\mathcal{G}$  is by augmenting the loss of the agent with an Attraction-Repulsion (AR) term:

$$\mathcal{L}_{AR} = -\underset{\pi' \sim \mathcal{G}}{\mathbb{E}} \left[ \beta_{\pi'} D_{KL}[\pi || \pi'] \right], \tag{1}$$

where  $\pi'$  is an archived policy and  $\beta_{\pi'}$  is a coefficient weighting the relative importance of the Kullback-Leibler (KL) divergence between  $\pi$  and  $\pi'$  which we will choose to be a function of the average reward (see Sec. 3.2 below). Intuitively, Eq. 1 adds to the agent objective the average distance between the current and the archived policies. For  $\beta_{\pi'} \geq 0$ , the agent tends to move away from the archived policy's behavior (i.e. *repulsion*, see Figure 1) a). On the other hand,  $\beta_{\pi'} < 0$  encourages the agent  $\pi$  to imitate  $\pi'$  (i.e. *attraction*).

 $<sup>{}^{1}\</sup>mathcal{A}$  and  $\mathcal{S}$  can be either discrete or continuous.

**Requirements for AR** In order for agents within a population to be trained using the proposed AR-based loss (Eq. 1), we have the following requirements:

- Their policies should be stochastic, so that the KL-divergence between two policies is well-defined.
- 2. Their policies should have tractable distributions, so that the KL-divergence can be computed easily, either with closed-form solution or Monte Carlo estimation.

Several RL algorithms enjoy such properties (Haarnoja et al., 2018; Schulman et al., 2015; 2017). In particular, the soft actor-critic (SAC, Haarnoja et al., 2018) is a straightforward choice, as it currently outperforms other candidates and is off-policy, thus maintains a single critic shared among all agents (instead of one critic per agent), which reduces computation costs.

## 2.2 Soft actor-critic

SAC (Haarnoja et al., 2018) is an off-policy learning algorithm which finds the information projection of the Boltzmann Q-function onto the set of diagonal Gaussian policies  $\Pi$ :

$$\pi = \operatorname*{arg\,min}_{\pi' \in \Pi} D_{KL} \bigg( \pi'(.|\mathbf{s}_t) \bigg\| \frac{\exp\left(\frac{1}{\alpha} Q^{\pi_{\text{old}}}(\mathbf{s}_t,.)\right)}{Z^{\pi_{\text{old}}}(\mathbf{s}_t)} \bigg),$$

where  $\alpha \in (0,1)$  controls the temperature, i.e. the peakedness of the distribution. The policy  $\pi$ , critic Q, and value function V are optimized according to the following loss functions:

$$\mathcal{L}_{\pi,SAC} = \mathbb{E}_{\mathbf{s}_t \sim \mathcal{B}}[\mathbb{E}_{\mathbf{a}_t \sim \pi}[\alpha \log \pi(\mathbf{a}_t | \mathbf{s}_t) - Q(\mathbf{s}_t, \mathbf{a}_t)]]$$
(2)

$$\mathcal{L}_{Q} = \mathbb{E}_{(s,a,r,s') \sim \mathcal{B}} [\{Q(s,a) - (r + \gamma V_{\nu}^{\pi}(s'))\}^{2}]$$
 (3)

$$\mathcal{L}_{V} = \mathbb{E}_{\mathbf{s}_{t} \sim \mathcal{D}} \left[ \frac{1}{2} \left\{ V_{\nu}^{\pi}(\mathbf{s}_{t}) - \mathbb{E}_{\mathbf{a}_{t} \sim \pi} [Q(\mathbf{s}_{t}, \mathbf{a}_{t}) - \alpha \log \pi(\mathbf{a}_{t} | \mathbf{s}_{t})] \right\}^{2} \right], \tag{4}$$

where  $\mathcal{B}$  is the replay buffer. The policy used in SAC as introduced in Haarnoja et al. (2018) is Gaussian, which is both stochastic and tractable, thus compatible with our AR loss function in Eq. 1. Together with the AR loss in Eq. 1, the final policy loss becomes:

$$\mathcal{L}_{\pi} = \mathcal{L}_{\pi, SAC} + \mathcal{L}_{AR} \tag{5}$$

However, Gaussian policies are arguably of limited expressibility; we can improve on the family of policy distributions without sacrificing qualities necessary for AR or SAC by using Normalizing Flows (NFs, Rezende & Mohamed, 2015).

## 2.3 NORMALIZING FLOWS

NFs (Rezende & Mohamed, 2015) were introduced as a means of transforming simple distributions into more complex distributions using learnable and invertible functions. Given a random variable  $\mathbf{z}_0$  with density  $q_0$ , they define a set of differentiable and invertible functions,  $\{f_i\}_{i=1}^N$ , which generate a sequence of d-dimensional random variables,  $\{\mathbf{z}_i\}_{i=1}^N$ .

Because SAC uses explicit, yet simple parametric policies, NFs can be used to transform the SAC policy into a richer one (e.g., multimodal) without risk loss of information. For example, Mazoure et al. (2019) enhanced SAC using a family of radial contractions around a point  $\mathbf{z}_0 \in \mathbb{R}^d$ ,

$$f(\mathbf{z}) = \mathbf{z} + \frac{\beta}{\alpha + ||\mathbf{z} - \mathbf{z}_0||_2} (\mathbf{z} - \mathbf{z}_0)$$
(6)

for  $\alpha \in \mathbb{R}^+$  and  $\beta \in \mathbb{R}$ . This results in a rich set of policies comprised of an initial noise sample  $\mathbf{a}_0$ , a state-noise embedding  $h_{\theta}(\mathbf{a}_0,\mathbf{s}_t)$ , and a flow  $\{f_{\phi_i}\}_{i=1}^N$  of arbitrary length N, parameterized by  $\phi = \{\phi_i\}_{i=1}^N$ . Sampling from the policy  $\pi_{\phi,\theta}(\mathbf{a}_t|\mathbf{s}_t)$  can be described by the following set of equations:

$$\mathbf{a}_{0} \sim \mathcal{N}(0, \mathbf{I});$$

$$\mathbf{z} = h_{\theta}(\mathbf{a}_{0}, \mathbf{s}_{t});$$

$$\mathbf{a}_{t} = f_{\phi_{N}} \circ f_{\phi_{N-1}} \circ \dots \circ f_{\phi_{1}}(\mathbf{z}),$$
(7)

where  $h_{\theta} = \mathbf{a}_0 \sigma \mathbf{I} + \mu(\mathbf{s}_t)$  depends on the state and the noise variance  $\sigma > 0$ . Different SAC policies can thus be crafted by parameterizing their NFs layers.

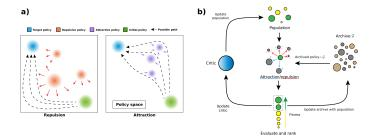


Figure 1: **a)** Augmenting the loss function with AR constraints allows an agent to reach a target policy by following different paths. Attractive and Repulsive policies represent any other agent's policy. **b)** General flow of the proposed ARAC strategy.

# 3 ARAC: ATTRACTION-REPULSION ACTOR-CRITIC

We now detail the general procedure for training a population of agents using the proposed diversity-seeking AR mechanism. More specifically, we consider here SAC agents enhanced with NFs (Mazoure et al., 2019). Figure 1 displays the general flow of the procedure. Algorithm 1 (Appendix) provides the pseudo-code of the proposed ARAC strategy, where sub-procedures for rollout and archive update can be found in the Appendix.

Overview ARAC works by evolving a population of M SAC agents  $\{\pi_{\phi,\theta}^m\}_{m=1}^M$  with radial NFs policies (Eq. 7) and shared critic  $Q_\omega$ , and by maintaining an archive of policies encountered in previous generations of the population. After performing T steps per agent on the environment (Alg. 1 L8-12), individuals are evaluated by performing R rollouts<sup>2</sup> on the environment (Alg. 1 L26-28). This allows to identify the top-K best agents (Alg. 1 L29), also called *elites*, which will be used to update the critic as they provide the most meaningful feedback (Alg. 1 L13-17). The archive is finally updated in a diversity-seeking fashion using the current population (Alg. 1 L30).

The core component of the proposed approach lies within the update of the agents (Alg. 1 L18-25). During this phase, elite individuals are updated using AR operations w.r.t. policies sampled from the archive (Eq. 5), whereas non-elites are updated regularly (Eq. 2).

#### 3.1 Enhancing diversity in the archive

Throughout the training process, we maintain an archive  $\mathcal{G}$  of maximum capacity G, which contains some previously encountered policies. The process goes as follow: until reaching full capacity, the archive saves a copy of the parameters of every individual in the population after the evaluation step. However, by naively adding all individuals as if the archive were just a heap, the archive could end up filled with policies leading to similar rewards, which would result in a loss of diversity (Mauldin, 1984). We mitigate this issue by keeping track of two fitness clusters (low and high) using the partition formed by running a k-means algorithm on the fitness value. Hence, when  $|\mathcal{G}| = G$  is reached and a new individual is added to the archive, it randomly replaces an archived policy from its respective cluster. This approach, also known as *niching*, has proved itself effective at maintaining high diversity levels (Gupta & Ghafir, 2012; Mahfoud, 1995).

## 3.2 DISCOVERING NEW POLICIES THROUGH ATTRACTION-REPULSION

The crux of this work lies in the explicit search for diversity in the policy space achieved using the AR mechanism. Since the KL between two base policies (i.e. input of the first flow layer) can be trivially maximized by driving their means apart, we apply attraction-repulsion only on the flow layers, while holding the mean of the base policy constant. This ensures that the KL term doesn't depend on the difference in means and hence controls the magnitude of the AR mechanism. Every time the AR operator is applied (Alg. 1 L20-21), n policies are sampled from the archive and are used for estimating the AR loss (Eq. 1). As in Hong et al. (2018), we consider two possible strategies

<sup>&</sup>lt;sup>2</sup>These steps can be performed in parallel.

to dictate the value of  $\beta_{\pi'}$  coefficients for policies  $\pi' \sim \mathcal{G}$ :

$$\beta_{\pi'} = -\left[2\left(\frac{f(\pi') - f_{min}}{f_{max} - f_{min}} - 1\right)\right]$$
 (proactive) (8)

$$\beta_{\pi'} = 1 - \frac{f(\pi') - f_{min}}{f_{max} - f_{min}}$$
 (reactive) (9)

where  $f(\pi)^3$  represents the fitness function of policy  $\pi$  (average reward in our case), and  $f_{min}$  and  $f_{max}$  are estimated based on the n sampled archived policies. The *proactive* strategy aims to mimic high reward archived policies, while the *reactive* strategy is more cautious, only repulsing away the current policy from low fitness archived policies. Using this approach, the current agent policy will be attracted to some sampled policies ( $\beta_{\pi'} < 0$ ) and will be repulsed from others ( $\beta_{\pi'} \ge 0$ ) in a more or less aggressive way, depending on the strategy.

Unlike Hong et al. (2018) who applied proactive and reactive strategies on policies up to 5 timesteps back, we maintain an archive consisting of two clusters seen so far: policies with low and high fitness, respectively. Having this cluster allows to attract/repulse from a set of diverse agents, replacing high-reward policies by policies with similar performance. Indeed, without this process, elements of the archive would collapse on the most frequent policy, from which all agents would attract/repulse. To avoid performing AR against a single "average policy", we separate low-reward and high-reward agents via clustering.

## 4 RELATED WORK

The challenges of exploration are well studied in the RL literature. Previously proposed approaches for overcoming hard exploration domains tend to either increase the capacity of the state-action value function (Gal & Ghahramani, 2016; Henderson et al., 2017) or the policy expressivity (Mazoure et al., 2019; Tang & Agrawal, 2018; Touati et al., 2018). This work rather tackles exploration from a diverse multi-agent perspective. Unlike prior population-based approaches for exploration (Conti et al., 2018; Khadka & Tumer, 2018; Pourchot & Sigaud, 2019), which seek diversity through the parameters space, we directly promote diversity in the policy space.

The current work was inspired by Hong et al. (2018), who relied on the KL divergence to attract/repulse from a set of previous policies to discover new solutions. However, in their work, the archive is time-based (they restrict themselves to the 5 most recent policies), while our archive is built following a diversity-seeking strategy (i.e., niching and policies come from multiple agents). Notably, ARAC is different of previously discussed works in that it explores the action space in multiple regions simultaneously, a property enforced through the AR mechanism.

The proposed approach bears some resemblance with Liu et al. (2017), who took advantage of a multi-agent framework in order to perform repulsion operations among agents using of similarity kernels between parameters of the agents. The AR mechanism gives rise to exploration through structured policy rather than randomized policy. This strategy has also been employed in multi-task learning (Gupta et al., 2018), where experience on previous tasks was used to explore on new tasks.

# 5 EXPERIMENTS

## 5.1 DIDACTIC EXAMPLE

Consider a 2-dimensional multi-armed bandit problem where the actions lie in the real square  $[-6, 6]^2$ . We illustrate the example of using a proactive strategy where a SAC agent with radial flows policy imitates a desirable (expert) policy while simultaneously repelling from a less desirable policy. The task consists in matching the expert's policy (blue density) while avoiding taking actions from a repulsive policy  $\pi'$  (red). We illustrate the properties of radial flows in Figure 2 by increasing the number of flows (where 0 flow corresponds to a Gaussian distribution).

We observe that increasing the number of flows (bottom to top) leads to more complex policy's shapes and multimodality unlike the Gaussian policy which has its variance shrinked (indeed, the

<sup>&</sup>lt;sup>3</sup>We overload our notation f for both the normalizing flow and the fitness depending on the context

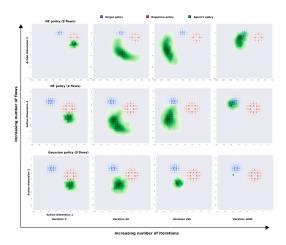


Figure 2: Agent trained to imitate a target while avoiding a repulsive policy using a proactive strategy.

Increasing the number of flows leads to more complex policy's shape.




Figure 3: Mapping in two-dimensional space (t-SNE) of agents' actions for two arbitrary states. Each color represents a different agent.

KL divergence is proportional to the ratio of the two variances, hence maximizing it can lead to a reduction in the variance which can be detrimental for exploration purpose). Details are provided in Appendix.

## 5.2 MuJoCo Locomotion Benchmarks

We now compare ARAC against the CEM-TD3 (Pourchot & Sigaud, 2019), ERL (Khadka & Tumer, 2018) and CERL (Khadka et al., 2019) baselines on seven continuous control tasks from the MuJoco suite (Duan et al., 2016): Ant-v2, HalfCheetah-v2, Humanoid-v2, HumanoidStandup-v2, Hopper-v2, Walker2d-v2 and Humanoid (rllab). We also designed a sparse reward environment SparseHumanoid-v2. All algorithms are run over 1M time steps on each environment, except Humanoid (rllab) which gets 2M time steps and SparseHumanoid-v2 on 0.6M time steps.

ARAC performs R=10 rollouts for evaluation steps every 10,000 interaction steps with the environment. We consider a small population of N=5 individuals with K=2 as elites. Every SAC agent has one feedforward hidden layer of 256 units acting as state embedding, followed by a radial flow of length  $\in \{3,4\}$ . A temperature of  $\alpha=0.05$  or 0.2 is used across all the environments (See appendix for more details). AR operations are carried out by sampling uniformly n=5 archived policies from  $\mathcal{G}$ . Parameters details are provided in the Appendix (Table 4). All networks are trained with Adam optimizer (Kingma & Ba, 2015) using a learning rate of  $3E^{-4}$ . Baselines CEM-TD3<sup>4</sup>, ERL<sup>5</sup>, CERL<sup>6</sup> use the code contained in their respective repositories.

<sup>4</sup>https://github.com/apourchot/CEM-RL

<sup>5</sup>https://github.com/ShawK91/erl\_paper\_nips18

<sup>6</sup>https://github.com/IntelAI/cerl

	ARAC	CEM-TD3	CERL	ERL	SAC - NF	SAC	TD3
Ant	6044	4239	1639	1442	4912	4370	4372
HC	10264	10659	5703	6746	8429	11900	9543
Hopper	<u>3587</u>	3655	2970	1149	3538	2794	3564
Ĥu	<u>5965</u>	212	4756	551	5506	5504	71
Standup	175000	29000	117000	12900	116000	149000	54000
Hu (rllab)	$\underline{14230}$	1334	3340	57	5531	1963	286
Walker2d	4704	4710	4386	1107	5196	3783	4682
Hu (Sparse)	<u>816</u>	0	1.32	8.65	547	88	0

Table 1: Maximum average return after 1M (2M for Humanoid (rllab) and 600k for SparseHumanoid-v2) time steps 5 random seeds. Bold: best methods when the gap is less than 100 units. See appendix for average return with standard deviation. Environment short names: HC: HalfCheetah-v2, Hu: Humanoid-v2, Standup: HumanoidStandup-v2

Figure 4 displays the performance of all algorithms on three environments over time steps (see Appendix Figure 7 for all environments). Results are averaged over 5 random seeds. Table 1 reports the best observed reward for each method.

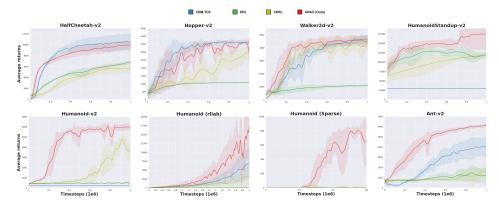


Figure 4: Average return and one standard deviation on 5 random seeds across 8 MuJoCo tasks. Curves are smoothed using Savitzky-Golay filtering with window size of 7.

Small state space environments HalfCheetah-v2, Hopper-v2, and Walker2d-v2 are low-dimensional state space environments ( $d \le 17$ ). Except for HalfCheetah-v2, the proposed approach shows comparable results with its concurrent. Those results meet the findings of (Plappert et al., 2018) that some environments with well-structured dynamics require little exploration. Full learning curves can be found in the Appendix.

Deceptive reward and Large state space environments Humanoid-v2, HumanoidStandup-v2 and Humanoid (rllab) belong to bipedal environments with high-dimensional state space (d=376 and d=147), and are known to trap algorithms into suboptimal solutions. Indeed, in addition to the legs, the agent also needs to control the arms, which may influence the walking way and hence induce deceptive rewards (Conti et al., 2018). Figure 4 shows the learning curves on MuJoCo tasks. We observe that ARAC beats both baselines in performance as well as in convergence rate.

Ant-v2 is another high-dimensional state space environment ( $d \ge 100$ ). In an unstable setup, a naive algorithm implementing an unbalanced fast walk could still generate high reward, the reward taking into account the distance from start, instead of learning to stand, stabilize, and walk (as expected).

**Sparse reward environment** To test ARAC in a sparse reward environment, we created SparseHumanoid-v2. The dynamic is the same as Humanoid-v2 but rewards of +1 is granted only given is the center of mass of the agent is above a threshold (set to 0.6 unit in our case). The

challenge not only lies in the sparse reward property but also on the complex body dynamic that can make the agent falling down and terminating the episode. As shown in Figure 4, ARAC is the only method that can achieve non zero performance. A comparison against single agent methods in the Appendix also shows better performance for ARAC.

Sample efficiency compared with single agent methods Figure 8 (in Appendix) also shows that the sample efficiency of the population-based ARAC compares to a single SAC agent (with and without NFs) and other baselines methods (SAC, TD3). Indeed on Humanoid-v2 and Ant-v2 ARAC converges faster, reaching the 6k (4k, respectively) milestone performance after only 1M steps, while a single SAC agent requires 4M (3M, respectively) steps according to (Haarnoja et al., 2018). In general, ARAC achieves competitive results (no flat curves) and makes the most difference (faster convergence and better performance) in the biped environments.

**Attraction-repulsion ablation study** To illustrate the impact of repulsive forces, we introduce a hyperparameter  $\lambda$  in the overall loss (Eq. 5):

$$\mathcal{L}_{\theta,\phi,\lambda} = \mathcal{L}_{\theta,\phi,SAC} + \lambda \mathcal{L}_{\phi,AR} \tag{10}$$

We ran an ablation analysis on Humanoid-v2 by varying that coefficient. For two random states, we sampled 500 actions from all agents and mapped these actions onto a two-dimensional space (via t-SNE). Figure 3 shows that without repulsion ( $\lambda=0$ ), actions from all agents are entangled, while repulsion ( $\lambda>0$ ) forces agents to behave differently and hence explore different regions of the action space.

The second ablation study is dedicated to highlight the differences between a Gaussian (like in Hong et al. (2018) and a NF policy under AR operators. As one can observe in Figure 6, using a Gaussian policy deteriorates the solution as the repulsive KL term drives apart the means of agents and blows up/ shrinks the variance of the Gaussian policy. On the other side, applying the AR term on the NF layers maximizes the KL conditioned on the mean and variance of both base policies, resulting in a solution which allows sufficient exploration. More details are provided in the Appendix.

Also, through a toy example, under a repulsive term, we characterize the policy's shape when increasing the number of our radial flow policy in Figure 2 (Also show in Appendix). Unlike the diagonal Gaussian policy (SAC) that has symmetry constraint, increasing the number of flows allow radial policy to adopt more complex shape (from bottom to top).

## 6 CONCLUSION

In this paper, we introduced a population-based approach for structured exploration leveraging distributional properties of normalizing flows. Our method performs local search by means of Attraction-Repulsion strategies. Performing these operations with NF policies allowed a better handle over local solutions. The AR is done with respect to diverse ancestors across all training steps which are sampled from a bi-modal archive.

Empirical results on the MuJoCo suite demonstrate high performance of the proposed method in most settings. Moreover, in biped environments that are known to trap algorithms into suboptimal solutions, ARAC enjoys higher sample efficiency and better performance compare to its competitors. As future steps, borrowing from multi-objective optimization literature methods could allow one to combine other diversity metrics with the performance objective, to in turn improve the coverage of the solution space among the individuals by working with the corresponding Pareto front (Horn et al., 1994).

#### ACKNOWLEDGEMENTS

We want to thank Compute Canada/Calcul Québec and Mila – Quebec AI Institute for providing computational resources. We also thank Linda Petrini and Lucas Caccia for insightful discussions.

# REFERENCES

- Marc G Bellemare, Yavar Naddaf, Joel Veness, and Michael Bowling. The arcade learning environment: An evaluation platform for general agents. *Journal of Artificial Intelligence Research*, 47: 253–279, 2013.
- Richard Bellman. A markovian decision process. *Journal of Mathematics and Mechanics*, pp. 679–684, 1957.
- Edoardo Conti, Vashisht Madhavan, Felipe Petroski Such, Joel Lehman, Kenneth Stanley, and Jeff Clune. Improving exploration in evolution strategies for deep reinforcement learning via a population of novelty-seeking agents. In *Advances in Neural Information Processing Systems* (*NeurIPS*), pp. 5027–5038, 2018.
- Thang Doan, Bogdan Mazoure, and Clare Lyle. Gan q-learning. *arXiv preprint arXiv:1805.04874*, 2018.
- Yan Duan, Xi Chen, Rein Houthooft, John Schulman, and Pieter Abbeel. Benchmarking deep reinforcement learning for continuous control. In *International Conference on Machine Learning (ICML)*, pp. 1329–1338, 2016.
- Yarin Gal and Zoubin Ghahramani. Dropout as a bayesian approximation: Representing model uncertainty in deep learning. In *International conference on machine learning (ICML)*, pp. 1050–1059, 2016.
- Abhishek Gupta, Russell Mendonca, YuXuan Liu, Pieter Abbeel, and Sergey Levine. Metareinforcement learning of structured exploration strategies. In *Advances in Neural Information Processing Systems (NeurIPS)*, pp. 5302–5311, 2018.
- Deepti Gupta and Shabina Ghafir. An overview of methods maintaining diversity in genetic algorithms. *International journal of emerging technology and advanced engineering*, 2(5):56–60, 2012.
- Tuomas Haarnoja, Aurick Zhou, Pieter Abbeel, and Sergey Levine. Soft Actor-Critic: Off-policy maximum entropy deep reinforcement learning with a stochastic actor. In *International Conference on Machine Learning (ICML)*, pp. 1856–1865, 2018.
- Peter Henderson, Thang Doan, Riashat Islam, and David Meger. Bayesian policy gradients via alpha divergence dropout inference. *NIPS Bayesian Deep Learning Workshop*, 2017.
- Zhang-Wei Hong, Tzu-Yun Shann, Shih-Yang Su, Yi-Hsiang Chang, Tsu-Jui Fu, and Chun-Yi Lee. Diversity-driven exploration strategy for deep reinforcement learning. In *Advances in Neural Information Processing Systems (NeurIPS)*, pp. 10489–10500, 2018.
- Jeffrey Horn, Nicholas Nafpliotis, and David E. Goldberg. A niched pareto genetic algorithm for multiobjective optimization. In *Proceedings of the 1st IEEE Conference on Evolutionary Computation, IEEE World Congress on Computational Intelligence*, pp. 82–87, 1994.
- Shauharda Khadka and Kagan Tumer. Evolution-guided policy gradient in reinforcement learning. In *Advances in Neural Information Processing Systems (NeurIPS)*, pp. 1188–1200, 2018.
- Shauharda Khadka, Somdeb Majumdar, Tarek Nassar, Zach Dwiel, Evren Tumer, Santiago Miret, Yinyin Liu, and Kagan Tumer. Collaborative evolutionary reinforcement learning. *CoRR*, abs/1905.00976, 2019. URL http://arxiv.org/abs/1905.00976.
- Diederik P. Kingma and Jimmy Ba. Adam: A method for stochastic optimization. In *International Conference on Learning Representations (ICLR)*, 2015.
- Kyowoon Lee, Sol-A Kim, Jaesik Choi, and Seong-Whan Lee. Deep reinforcement learning in continuous action spaces: a case study in the game of simulated curling. In *International Conference on Machine Learning*, pp. 2943–2952, 2018.
- Yang Liu, Prajit Ramachandran, Qiang Liu, and Jian Peng. Stein variational policy gradient. In *Conference on Uncertainty in Artificia Intelligence (UAI)*, 2017.

- Samir W Mahfoud. *Niching methods for genetic algorithms*. PhD thesis, University of Illinois at Urbana-Champaign Champaign, USA, 1995.
- Michael L Mauldin. Maintaining diversity in genetic search. In AAAI Conference on Artificial Intelligence (AAAI), pp. 247–250, 1984.
- Bogdan Mazoure, Thang Doan, Audrey Durand, R Devon Hjelm, and Joelle Pineau. Leveraging exploration in off-policy algorithms via normalizing flows. *Proceedings of the 3rd Conference on Robot Learning (CoRL 2019)*, 2019.
- Joelle Pineau. The machine learning reproducibility checklist. 2018.
- Matthias Plappert, Rein Houthooft, Prafulla Dhariwal, Szymon Sidor, Richard Y Chen, Xi Chen, Tamim Asfour, Pieter Abbeel, and Marcin Andrychowicz. Parameter space noise for exploration. *arXiv* preprint arXiv:1706.01905, 2017.
- Matthias Plappert, Rein Houthooft, Prafulla Dhariwal, Szymon Sidor, Richard Y. Chen, Xi Chen, Tamim Asfour, Pieter Abbeel, and Marcin Andrychowicz. Parameter space noise for exploration. In *International Conference on Learning Representations (ICLR)*, 2018.
- Aloïs Pourchot and Olivier Sigaud. CEM-RL: Combining evolutionary and gradient-based methods for policy search. In *International Conference on Learning Representations (ICLR)*, 2019.
- Martin L Puterman. Markov decision processes: discrete stochastic dynamic programming. John Wiley & Sons, 2014.
- Danilo Jimenez Rezende and Shakir Mohamed. Variational inference with normalizing flows. In *International Conference on Machine Learning (ICML)*, pp. 1530–1538, 2015.
- John Schulman, Sergey Levine, Pieter Abbeel, Michael Jordan, and Philipp Moritz. Trust region policy optimization. In *International Conference on Machine Learning (ICML)*, pp. 1889–1897, 2015.
- John Schulman, Filip Wolski, Prafulla Dhariwal, Alec Radford, and Oleg Klimov. Proximal policy optimization algorithms. *arXiv preprint:* 1707.06347, 2017.
- Haoran Tang, Rein Houthooft, Davis Foote, Adam Stooke, OpenAI Xi Chen, Yan Duan, John Schulman, Filip DeTurck, and Pieter Abbeel. # Exploration: A study of count-based exploration for deep reinforcement learning. In *Advances in neural information processing systems (NeurIPS)*, pp. 2753–2762, 2017.
- Yunhao Tang and Shipra Agrawal. Boosting trust region policy optimization by normalizing flows policy. *arXiv preprint:* 1809.10326, 2018.
- Emanuel Todorov, Tom Erez, and Yuval Tassa. Mujoco: A physics engine for model-based control. In *IEEE/RSJ International Conference on Intelligent Robots and Systems (IROS)*, pp. 5026–5033. IEEE, 2012.
- Ahmed Touati, Harsh Satija, Joshua Romoff, Joelle Pineau, and Pascal Vincent. Randomized value functions via multiplicative normalizing flows. *arXiv* preprint: 1806.02315, 2018.
- Brian D Ziebart. *Modeling purposeful adaptive behavior with the principle of maximum causal entropy*. PhD thesis, figshare, 2010.

#### APPENDIX

## REPRODUCIBILITY CHECKLIST

We follow the reproducibility checklist (Pineau, 2018) and point to relevant sections explaining them here.

For all algorithms presented, check if you include:

- A clear description of the algorithm, see main paper and included codebase. The proposed approach is completely described by Alg. 1 (main paper), 2 (Appendix), and 3 (Appendix). The proposed population-based method uses attraction-repulsion operators in order to enforce a better policy space coverage by different agents.
- An analysis of the complexity (time, space, sample size) of the algorithm. See Appendix Figure 7 and 8. Experimentally, we demonstrate improvement in sample complexity as discussed in our main paper. In term of computation time, the proposed method scales linearly with the population size if agents are evaluated sequentially (as presented in Alg. 1 for clarity). However, this as mentioned in the paper, can be parallelized. All our results are obtained using M small network architectures with  $1 \times 256$ -units hidden layer followed by f layers of |A| + 2 units each (f being the number of radial flows and |A| being the action space dimension).
- A link to a downloadable source code, including all dependencies. The code is included with the Appendix as a zip file; all dependencies can be installed using Python's package manager. Upon publication, the code would be available on Github.

For all figures and tables that present empirical results, check if you include:

- A complete description of the data collection process, including sample size. We use standard benchmarks provided in OpenAI Gym (Brockman et al., 2016).
- A link to downloadable version of the dataset or simulation environment. See: https://github.com/
- An explanation of how samples were allocated for training / validation / testing. We do not use a training-validation-test split, but instead report the mean performance (and one standard deviation) of the policy at evaluation time, openai/gym for OpenAI Gym benchmarks and https://www.roboti.us/index.html for MuJoCo suite. obtained with 5 random seeds.
- An explanation of any data that were excluded. We did not compare on easy environments (e.g. Reacher-v2) because all existing methods perform well on them. In that case, the improvement of our method upon baselines is incremental and not worth mentioning.
- The exact number of evaluation runs. 5 seeds for MuJoCo experiments, 1M, 2M or 3M environment steps depending on the domain.
- A description of how experiments were run. See Section 5 in the main paper and didactic example details in Appendix.
- A clear definition of the specific measure or statistics used to report results. Undiscounted returns across the whole episode are reported, and in turn averaged across 5 seeds.
- ullet Clearly defined error bars. Confidence intervals and table values are always mean  $\pm 1$  standard deviation over 5 seeds.
- A description of results with central tendency (e.g. mean) and variation (e.g. stddev). All results use the mean and standard deviation.
- A description of the computing infrastructure used. All runs used 1 CPU for all experiments (toy and MuJoCo) with 8Gb of memory.

## IMPACT OF REPULSIVE FORCE

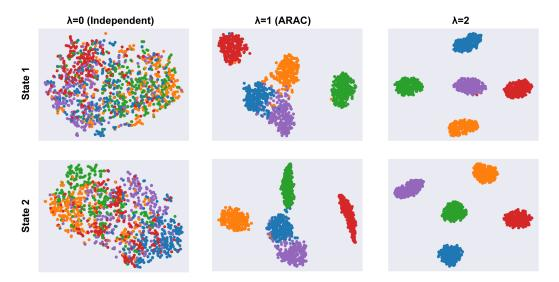


Figure 5: Mapping in two-dimension space (t-SNE) of agents' actions for two arbitrary states. Each color represents a different agent.

To illustrate the impact of the repulsive force coefficient  $\lambda$ , we ran an ablation analysis by varying that coefficient (recall that the overall loss function is  $\mathcal{L}_{\pi} = \mathcal{L}_{\pi,SAC} + \lambda \mathcal{L}_{AR}$  where  $\lambda = 1$  in our experiment).

For two random states, we sampled 500 actions from all agents and mapped theses actions in a common 2-dimensional space (t-SNE).

As shown in the Figure 5, policies trained without AR ( $\lambda=0$ ) result in entangled actions, while increasing the repulsive coefficient  $\lambda$  forces agents to have different actions and hence explore different regions of the policy space. Note that due to the specific nature of t-SNE , the policies are shown as Gaussians in a lower-dimensional embedding, while it is not necessarily the case in the true space.

## STABILIZING ATTRACTION-REPULSION WITH NORMALIZING FLOW

In this section, we illustrate the consequence of the AR operators with a Gaussian policy (as in Hong et al. (2018)) and our Normalizing flow policy for Ant-v2, Humanoid-v2 and HalfCheetah-v2. As shown in the figure below, AR with Gaussian policies yield worse results. One reason is that the KL term drives apart the mean and variance of the Gaussian policy which deteriorates the main objective of maximizing the reward. On the other side, our method applies the AR only on the NF layers allows enough exploration by deviating sufficiently from the main objective function.

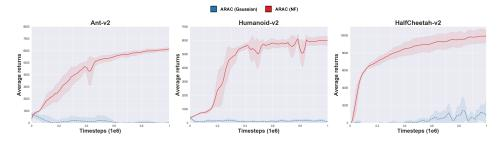


Figure 6: Comparison of ARAC agents using (1) AR with radial flows, (2) AR with only the base (Gaussian) policy and (3) no AR with radial flows.

## COMPARING ARAC AGAINST BASELINES ON MUJOCO TASKS

Figure 7 shows the performance of ARAC and baselines (CEM-TD3, CERL and ERL) over time steps. Learning curves are averaged over 5 random seeds and displayed with one standard deviation. Evaluation is done every 10,000 environment steps using 10 rollouts per agent. Overall, ARAC has reasonable performance on all tasks (no flat curves) and demonstrates high performance, especially in humanoid tasks.

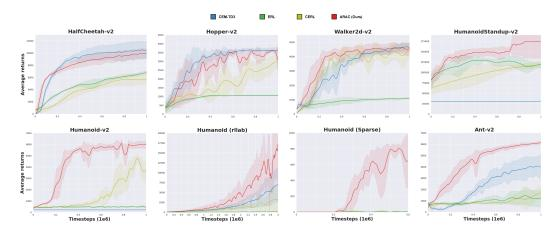


Figure 7: Average return and one standard deviation on 5 random seeds across 7 MuJoCo tasks for ARAC against baselines. Curves are smoothed using Savitzky-Golay filtering with window size of 7.

## BENEFITS OF POPULATION-BASED STRATEGIES: ARAC AGAINST SINGLE AGENTS

In this section, we highlight the benefits of the proposed population-based strategy by comparing with single agents. Figure 8 shows the performance of ARAC against a single SAC agent (with and without normalizing flows). Learning curves are averaged over 5 random seeds and displayed with one standard deviation. Evaluation is done every 10,000 environment steps using 10 rollouts per agent. We observe a high beneficial impact on the convergence rate as well as on the performance. ARAC outperforms single agents in almost all tasks (except for HalfCheetah-v2 and Walker-v2) with large improvement. Note the high sample efficiency on humanoid environments (Humanoid-v2 and Humanoid (rllab)), where it shows faster convergence in addition to better performance. Indeed, on Humanoid (rllab) a single SAC agent reaches the 4k milestone after 4M steps (Haarnoja et al., 2018) while ARAC achieves this performance in less than 2M steps. Also, in SparseHumanoid-v2, due to its better coordinated exploration, ARAC could find a good solution faster than SAC-NF.

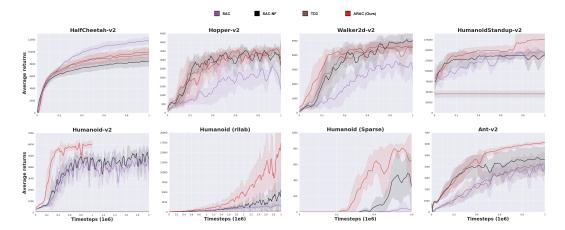


Figure 8: Average return and one standard deviation on 5 random seeds across 7 MuJoCo tasks for ARAC against single SAC agents (with and without NFs). Curves are smoothed using Savitzky-Golay filtering with window size of 7.

# OVERALL PERFORMANCES ON MUJOCO TASKS

	ARAC	CEM-TD3	CERL	ERL	SAC - NF	SAC	TD3
Ant-v2	$6,044 \pm 216$	$4,239 \pm 1,048$	$1,639 \pm 564$	$1,442 \pm 819$	$4,912 \pm 954$	$4,370 \pm 173$	$4,372 \pm 900$
HalfCheetah-v2	$10,264 \pm 271$	$10,659 \pm 1,473$	$5,703 \pm 831$	$6,746 \pm 295$	$8,429 \pm 818$	$\textbf{11,896} \pm \textbf{574}$	$9,543 \pm 978$
Hopper-v2	$\textbf{3,587} \pm \textbf{65}$	$\textbf{3,655} \pm \textbf{82}$	$2,970 \pm 341$	$1,149 \pm 3$	$3,538 \pm 108$	$2,794 \pm 729$	$3,564 \pm 114$
Humanoid-v2	$5,965 \pm 51$	$212 \pm 1$	$4,756 \pm 454$	$551 \pm 60$	$5,506 \pm 147$	$5,504 \pm 116$	$71 \pm 10$
HumanoidStandup-v2	$175\mathrm{k}\pm38\mathrm{k}$	$29k \pm 4k$	$117k \pm 8k$	$129k \pm 4k$	$116k \pm 9k$	$149k \pm 7k$	$54k \pm 24k$
Humanoid (rllab)	$14,234 \pm 7251$	$1,334 \pm 551$	$3,340 \pm 3,340$	$57 \pm 17$	$5,531 \pm 4,435$	$1,963 \pm 1,384$	$286 \pm 151$
Walker2d-v2	$4,704 \pm 261$	$4,710 \pm 320$	$4,3860 \pm 615$	$1,107 \pm 60$	$\textbf{5,196} \pm \textbf{527}$	$3,783 \pm 366$	$4,682 \pm 539$
SparseHumanoid-v2	$\textbf{816} \pm \textbf{20}$	$0 \pm 0$	$1.32 \pm 2.64$	$8.65 \pm 15.90$	$547 \pm 268$	$88 \pm 159$	$0 \pm 0$

Table 2: Maximum average return after 1M (2M for Humanoid (rllab) and 600k for SparseHumanoid-v2) time steps  $\pm$  one standard deviation on 5 random seeds. Bold: best methods when the gap is less than 100 units.

	CLEAR	TRPO	PPO	Trust-PCL	Plappert et al. (2017)	Touati et al. (2018)	Hong et al. (2018)
HalfCheetah-v2	10, 264	-15	2,600	2,200	5,000	7,700	4,200
Walker-v2	4,764	2,400	4,050	400	850	500	N/A
Hopper-v2	<b>3</b> , <b>588</b>	600	3,150	280	2,500	400	N/A
Ant-v2	6,044	-76	1,000	1,500	N/A	N/A	N/A
Humanoid-v2	5,939	400	400	N/A	N/A	N/A	1,250
HumanoidStandup-v2	163,884	80,000	N/A	N/A	N/A	N/A	N/A
Humanoid (rllab)	<b>4</b> , <b>117</b>	23	200	N/A	N/A	N/A	N/A

Table 3: Performance after 1M (except for rllab which is 2M) timesteps on 5 seeds. Values taken from their corresponding papers. N/A means the values were not available in the original paper.

# EXPERIMENTAL PARAMETERS

Table 4 provides the hyperparameters of ARAC used to obtain results in the MuJoCo domains. The noise input for normalizing flows in SAC policies (see Sec. 2.3) is sampled from  $\mathcal{N}(0,\sigma)$ , where the variance  $\sigma$  is a function of the state (either fixed at a given value or learned).

ARAC parameters								
	# flows	$\sigma$	G	p	alpha	strategy		
Ant-v2	3	0.2	10	1	0.2	proactive		
HalfCheetah-v2	4	0.4	20	2	0.2	proactive		
Hopper-v2	4	0.8	20	1	0.05	proactive		
Walker2d-v2	4	0.6	10	3	0.05	proactive		
Humanoid-v2	3	0.6	10	1	0.05	reactive		
HumanoidStandup-v2	3	$\sigma$	20	1	0.2	reactive		
Humanoid (rllab)	3	$\sigma$	10	1	0.05	proactive		
SparseHumanoid-v2	2	0.6	20	1	0.2	proactive		
Adam Optim	izer parame	eters	•					
$\alpha_{\gamma}$	$3.10^{-4}$							
$lpha_\omega$	$3.10^{-4}$							
$lpha_{ heta}$	$3.10^{-4}$							
$lpha_{\phi}$	$3.10^{-4}$							
Algorithm	n parameter	s						
Batch size m 256								
Buffer size $\mathcal{B}$	$10^{6}$							
Archive sample size $n$	5							

Table 4: ARAC parameters.

#### IMPACT OF NUMBER OF FLOWS ON THE POLICY SHAPE

We used a single SAC agent with different radial flows numbers and randomly initialized weights, starting with actions centered at (0,0). All flow parameters are  $\ell_1$  regularized with hyperparameter 2. The agent is trained with the classical evidence lower bound (ELBO) objective augmented with the AR loss (Eq. 1), where the coefficient of the repulsive policy  $\pi'$  is given by  $\beta_t = \frac{10}{t+1}$ . Fig. 9 shows how both the NF and learned variance Gaussian policies manage to recover the target policy. We see that NF takes advantage of its flexible parametrization to adjust its density and can show asymmetric properties unlike the Gaussian distribution. This indeed can have advantage in some non symmetric environment where the Gaussian policy would be trapped into a suboptimal behavior. Finally, increasing the number of flows (from bottom to top) can lead to more complex policy's shape.

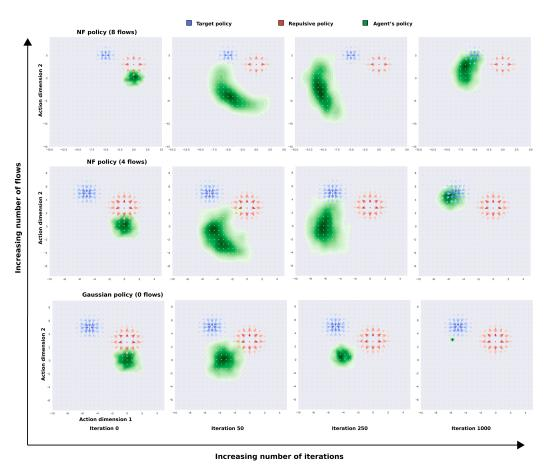


Figure 9: Single state didactic illustration of attraction-repulsion operators. Comparing behavior of NF policy against Gaussian policy with learned variance under a repulsive constraint.

## 6.1 PSEUDO-CODE FOR ARAC

# Algorithm 1 ARAC: Attraction-Repulsion Actor-Critic

1: **Input:** population size M; number of elites K; maximum archive capacity G; archive sample size n; number of evaluation rollouts R; actor coefficient p; strategy (either proactive or reactive).

```
2: Initialize value function network V_{
u} and critic network Q_{\omega}
 3: Initialize population of policy networks \{\pi_{\phi,\theta}^m\}_{m=1}^M
 4: Initialize empty archive G and randomly assign K individuals to top-K
 5: total_step \leftarrow 0
 6: while total_step \leq max_step do
 7:
        step \leftarrow 0
 8:
        for agent m = 1 \dots M do
 9:
           (\_, \operatorname{step} s) \leftarrow \operatorname{rollout}(\pi^m, \operatorname{with\ noise}, \operatorname{over\ } 1 \operatorname{episode})
                                                                                                       Collect samples
10:
           \mathsf{step} \leftarrow \mathsf{step} + s
           \mathsf{total\_step} \leftarrow \mathsf{total\_step} + s
11:
12:
        end for
        C = \text{step}/K
13:
14:
        for policy \pi^e in top-K do
                                                                                                        Update critic
           Update critic with \pi^e for C mini-batches (Eq. 3)
15:
           Update value function (Eq. 4)
16:
17:
        end for
18:
        for agent m = 1 \dots M do
           if policy \pi^m is in top-K then
19:
20:
              Sample n archived policies uniformly from \mathcal G
               Update actor \pi^m for \frac{\text{step}}{M}.p mini-batches (Eq. 5 and 8 or 9)
21:
                                                                                                        Update actors
22:
              Update actor \pi^m for \frac{\text{step}}{M}.p mini-batches (Eq. 2)
23:
           end if
24:
        end for
25:
26:
        for agent m = 1 \dots M do
27:
           (Fitness<sub>m</sub>, _) \leftarrow rollout(\pi^m, without noise, over R episodes)
                                                                                                       Evaluate actors
28:
        Rank population \{\pi_{\phi,\theta}^m\}_{m=1}^M and identify top-K
29:
        update_archive(\mathcal{G}, \{\pi_{\phi,\theta}^m\}_{m=1}^M, G)
30:
31: end while
```

# COMPLEMENTARY PSEUDO-CODE FOR ARAC

Algorithms 2 and 3 respectively provide the pseudo-code of functions rollout and  $update\_archive$  used in Algorithm 1.

## Algorithm 2 rollout

```
Input: actor \pi; noise status; number of episodes E; replay buffer \mathcal{B};
Fitness \leftarrow 0
for episode = 1, \dots, E do
   s \leftarrow \text{Initial state } s_0 \text{ from the environment}
   for step t = 0 \dots termination do
      if with noise then
          Sample noise z
       else
          Set z \leftarrow 0
       end if
      \mathbf{a}_t \sim \pi(.|\mathbf{s}_t,z)
      Observe \mathbf{s}_{t+1} \sim P(\cdot|\mathbf{s}_t, \mathbf{a}_t) and obtain reward r_t
      Fitness \leftarrow Fitness + r_t
       Store transition (\mathbf{s}_t, \mathbf{a}_t, r_t, \mathbf{s}_{t+1}) in \mathcal{B}
   end for
end for
Fitness \leftarrow Fitness /E
return Average fitness per episode and number of steps performed
```

## Algorithm 3 update\_archive

```
Input: archive \mathcal{G}; population of size M; maximal archive capacity G.

if |\mathcal{G}| < G then

Add all agents of current population to \mathcal{G}

else

c_1, c_2 \leftarrow 2-means(fitness of individuals in \mathcal{G})

for agent m = 1, \ldots, M do

Assign agent m to closest cluster c \in \{c_1, c_2\} based on its fitness Sample an archived agent j \sim \text{Uniform}(c)

Replace archived individual j by m

end for

end if

return Updated archive \mathcal{G}
```