Learning Residual Flow as Dynamic Motion from Stereo Videos

Seokju Lee^{†,1}, Sunghoon Im¹, Stephen Lin² and In So Kweon¹

Abstract-We present a method for decomposing the 3D scene flow observed from a moving stereo rig into stationary scene elements and dynamic object motion. Our unsupervised learning framework jointly reasons about the camera motion, optical flow, and 3D motion of moving objects. Three cooperating networks predict stereo matching, camera motion, and residual flow, which represents the flow component due to object motion and not from camera motion. Based on rigid projective geometry, the estimated stereo depth is used to guide the camera motion estimation, and the depth and camera motion are used to guide the residual flow estimation. We also explicitly estimate the 3D scene flow of dynamic objects based on the residual flow and scene depth. Experiments on the KITTI dataset demonstrate the effectiveness of our approach and show that our method outperforms other state-of-the-art algorithms on the optical flow and visual odometry tasks.

I. INTRODUCTION

Interpretation of both agent status and scene change is a fundamental problem in robotics. The ability to infer the motion of cameras and objects enables robots to reason and operate in dynamic real-world, such as autonomous navigation [1], [2], dynamic scene reconstruction [3], and robot manipulation [4]. Recent developments in deep neural networks (DNNs) have led to the state-of-the-art performance in scene geometry reconstruction using monocular images [5], [6] and stereo images [7], [8], optical flow [9], [10], and scene flow estimation [11]. In addition, there has been significant progress in learning-based camera localization [12], [13]. However, the joint estimation of scene geometry, scene flow and ego-motion is still an open and challenging problem, especially in complex urban environments that contain many dynamic objects.

To tackle this problem, we design an unsupervised learning framework that includes depth, pose and residual flow networks as shown in Figure 1. In contrast to the previous monocular-based approaches [14], [15], [16], [17], we introduce a stereo-based motion and residual flow learning module to handle non-rigid cases caused by dynamic objects in an unsupervised manner. Employing a stereo-based system enables to solve the ambiguity of 3D object motion in the monocular setting, and to obtain reliable depth estimates that can facilitate the other tasks. We leverage the pretrained stereo matching network to jointly train a pose and a residual flow network. We formulate the problem of rigid optical flow estimation F^{rig} as a geometric transformation of the estimated

Unlabeled Stereo Video Left Right PoseNet DepthNet ResFlowNet Pose Pose

Fig. 1. Our proposed system learns scene flow and visual odometry with unlabeled stereo videos. Based on the residuals of rigid and non-rigid flow, our system decouples the motions of static and dynamic objects effectively.

depth and camera poses. Then, we estimate the moving object flows F^{res} as a residual component to the rigid flow as

$$F^{tot} = F^{rig} + F^{res},\tag{1}$$

where F^{tot} denotes the total optical flow between consecutive frames. Finally, we show that the proposed pipeline obtains the 3D motion of dynamic objects, as well as the scene geometry and agent motion. The distinctive points of our approach are summarized as follows:

- We propose a novel end-to-end unsupervised deep neural network that simultaneously infers camera motion, optical flow, and 3D motions of moving objects using a stereo vision system.
- 2) We explicitly reason about 3D motion flows of dynamic objects based on the residuals of rigid and non-rigid motion flow. We demonstrate that the depth, pose, and flow estimation networks play complementary roles.
- We show that the proposed scheme achieves state-ofthe-art results in optical flow and visual odometry on the KITTI benchmark dataset.

[†]Part of this work was done during an internship at Microsoft Research Asia ¹S. Lee, S. Im and I. S. Kweon are with the Robotics and Computer Vision Laboratory, KAIST, Daejeon, 34141, Republic of Korea {snapillar, dlar18927, iskweon77}@kaist.ac.kr

²S. Lin is with the Microsoft Research Asia, Beijing, 100080, China stevelin@microsoft.com

II. RELATED WORK

A. Depth from a single image

Recently, methods have emerged for inferring scene depth from a single image. Eigen et al. [5] first demonstrated that CNN features could be utilized for depth inference. Liu et al. [18] improved the quality of depth by combining a superpixel-based conditional random field (CRF) to a CNN. In contrast to the previous approaches that utilize the ground truth depth as supervision, some works [6], [19] utilize the task of view synthesis as supervision for single-view depth estimation. This view synthesis approach was extended to unsupervised end-to-end learning of both depth and egomotion estimation [12], [20], [21], [22]. These methods simultaneously train a depth and a pose network on temporally contiguous frames with a photometric loss between the target and a synthesized nearby view. These approaches are based on rigid motion, so they do not explicitly consider non-rigid motions or they mask out moving object parts.

B. Stereo matching

Stereo matching estimates depth from a pair of rectified images captured by a stereo rig. Traditional stereo matching typically consists of four steps: matching cost computation, cost aggregation, optimization, and disparity refinement. Recent studies have focused on neural network design that is inspired by the traditional pipeline. The first of these methods was introduced by Zbontar et al. [23], which presented a Siamese network structure to compute matching costs based on the similarity of two image patches. Then, they refine by traditional cost aggregation and refinement as post-processing. Later, Mayer et al. [7] introduced stacked convolution and deconvolution layers for depth estimation. Recent approaches [24], [25], [8], [26] propose end-toend networks designed to follow non-learning approaches. Liang et al. [24] utilize both prior and posterior feature consistency to estimate initial depth and refine it. Other works [25], [8] leverage geometric knowledge in building a cost volume and regress disparity using the SoftMax operation in an end-to-end manner. Im et al. [26] generalize the geometric-inspired method to unstructured multiview stereo.

C. Scene flow estimation

Scene flow is commonly described as a flow field of the 3D motion over the scene points in an image [27]. Several works [28], [29], [30], [31] have studied the problem of estimating not only the rigid scene flow of static objects but also the non-rigid scene flow of dynamic foreground objects. Vogel *et al.* [28] formulate the 3D scene flow problem as a combination of motion from the scene and planar segments in 3D space. Lv *et al.* [30] present a factor-graph formulation, which is purely continuous, and a pipeline to decompose scene geometry and motion estimation. Menze *et al.* [29] propose a scene flow estimation method and a large-scale scene flow dataset. Behl *et al.* [31] adopt supervised optical flow and instance segmentation, and show the impact of recognition-based geometric cues.

With the rapid development of deep convolutional neural networks (CNNs), the most recent approaches [14], [15], [16], [17] address the joint estimation of rigid and non-rigid geometry. They introduce an unsupervised learning framework that estimates depth, optical flow and ego-motion of a camera in a coupled way. Yin *et al.* [14] propose a two-stage pipeline that estimates the rigid scene flow and object motion. Zou *et al.* [15] leverage geometric consistency as an additional supervisory signal that measures the discrepancy between the rigid flow and the estimated flow. Yang *et al.* [16] introduce a holistic 3D motion parser to model the consistency between depth and 2D optical flow estimation. Ranjan *et al.* [17] introduce a new framework that facilitates competition and collaboration between neural networks acting as adversaries.

In contrast to the previous works, we (1) explicitly reason about residual flow to jointly learn camera pose in the dynamic environment, (2) introduce the depth-aware smoothness loss, and (3) design a multi-phase training scheme. In addition, we show that the proposed method can provide reliable speed and direction estimates of moving objects.

III. PROPOSED METHOD

Our main objective is to predict the 2D rigid flow of the stationary scene elements and the 3D dynamic motion of moving objects. To achieve this while reducing motion ambiguity, we leverage a stereo vision system with precalibrated parameters. We utilize stereo depth to determine the rigid flow between two images based on projective geometry. Then, the proposed residual FlowNet (ResFlowNet) recovers the non-rigid flow, which represents the difference between the rigid flow and total flow and can be attributed to moving objects. In this section, we describe the overall training scheme for the estimation of rigid and residual flow, camera motion, and how to regress the 3D motion of moving objects.

A. System Overview

The overall schematic framework of the proposed method is illustrated in Figure 2. Our framework has three sub-modules, consisting of depth (DepthNet), camera motion (PoseNet), and residual flow (ResFlowNet) estimation networks. During training, we feed two sequential image pairs (I_t^L, I_t^R) which are the left and right images at time *t*, and I_{t+1}^L , I_{t+1}^R at time t + 1 into those networks.

B. Depth Estimation

For depth estimation from a given pair of stereo images I_t^R and I_t^R , we employ an off-the-shelf algorithm, PSMNet [8], which yields outstanding results on the KITTI stereo benchmark. With a calibrated horizontal focal length f_x and stereo baseline *B*, we convert the stereo disparity d_t into an absolute depth D_t (= $B \cdot f_x/d_t$) at metric scale for the following pipeline. We compute the depth map aligned to the left image and denote it as D_t^L .

C. Ego-Motion Estimation

We first concatenate two sequential left frames I_t^L and I_{t+1}^L , and pass it through 7 convolution layers to produce

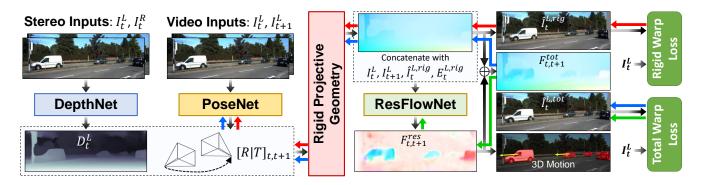


Fig. 2. Schematic overview of our method. The proposed method consists of three sub-modules that estimate depth maps, camera poses, and residual flows. We handle the residual flows as dynamic motions of moving objects. The red, green, and blue arrows indicate the directions of gradient back-propagation in optimizing PoseNet and ResFlowNet.

an output of 6 channels (3 Euler angles and 3 translation components). With the predicted depth map and the 6-DoF change in camera pose, the rigid flow $F_{t,t+1}^{rig}$ can be derived from projective geometry as follows:

$$F_{t,t+1}^{rig}(p_t) = K[R|T]_{t,t+1}D_t(p)K^{-1}p_t - p_t,$$
(2)

where p_t is the homogeneous coordinates of pixels in I_t , and K denotes the camera intrinsic matrix. R,T are a rotation matrix and translation vector, respectively, which are the optimization outputs in this stage.

To train this PoseNet in an unsupervised manner, we impose a photometric loss between a target image I_t and a synthesized image \hat{I}_{tg}^{rig} warped from I_{t+1} to the target viewpoint by rigid flow $F_{t,t+1}^{rig}$. This synthesis of the rigidly warped image is done using a spatial transformer network [32]. The photometric error E_t^{rig} for the rigid motion $F_{t,t+1}^{rig}$ is expressed as follows:

$$E_t^{rig} = (1 - \alpha) \left\| I_t - \hat{I}_t^{rig} \right\|_1 + \alpha \left(1 - SSIM(I_t, \hat{I}_t^{rig}) \right), \quad (3)$$

where *SSIM* is the structural similarity index [33] and α is set to 0.7 based on cross-validation. In this step, we exclude invalid gradients from regions occluded by the rigid transformation through the use of a validity mask [34]. We set the rigid validity mask $\mathbf{M}_t^{rig}(\mathbf{x})$ to be 1 except under the following condition for which it is set to 0:

$$\left| F_{t,t+1}^{rig}(\mathbf{x}) + F_{t+1,t}^{rig}\left(\mathbf{x} + F_{t,t+1}^{rig}(\mathbf{x})\right) \right|^{2} > \gamma_{1}\left(\left| F_{t,t+1}^{rig}(\mathbf{x}) \right|^{2} + \left| F_{t+1,t}^{rig}\left(\mathbf{x} + F_{t,t+1}^{rig}(\mathbf{x})\right) \right|^{2} \right) + \gamma_{2},$$

$$(4)$$

where x is the location of each pixel, and we set $\gamma_1 = 0.01$ and $\gamma_2 = 0.5$. Finally, we define the rigid warping loss for PoseNet as follows:

$$\mathcal{L}_{rig} = \sum_{\mathbf{x} \in X} \mathbf{M}_t^{rig}(\mathbf{x}) \cdot E_t^{rig}(\mathbf{x}).$$
(5)

D. Residual Flow Estimation

In this subsection, we propose a residual flow network (ResFlowNet) that estimates the 3D flow of moving objects. As input, ResFlowNet takes concatenated data from the sequential images I_t , I_{t+1} , the warped image \hat{I}_t^{rig} , the rigid flow $F_{t,t+1}^{rig}$, and the photometric error E_t^{rig} (12 channels in total).

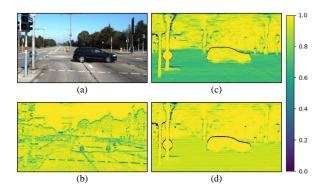


Fig. 3. Comparison of different gradient terms in the y-direction. (a) Input image. (b) 1st order image gradient term, $e^{-|\nabla_y D_t(x)|}$. (c) 1st order depth gradient term, $e^{-|\nabla_y D_t(x)|}$. (d) 2nd order depth gradient term, $e^{-|\nabla_y D_t(x)|}$.

The network adopts the ResNet-50 [35] structure for encoding. To infer multi-scale dense flow, we design the decoder to output multi-scale predictions similar to DispNet [7]. Midlayer skip-connections are deployed after each residual block as described in [35]. Since ResNet-50 has 4 residual blocks, we predict 4 different scales of output flow maps.

To learn the residual flow in an unsupervised manner, we consider the total flow $F_{t,t+1}^{tot}$ as a sum of the rigid flow $F_{t,t+1}^{rig}$ and a residual flow $F_{t,t+1}^{res}$. Same as in Equation (3) and Equation (4), we formulate the total synthesis error E_t^{tot} and total validity mask $\mathbf{M}_t^{tot}(\mathbf{x})$ by replacing $F_{t,t+1}^{rig}$ with $F_{t,t+1}^{tot}$ in each. The total warping loss for each scaled prediction is thus defined as follows:

$$\mathcal{L}_{tot} = \sum_{\mathbf{x} \in X} \mathbf{M}_t^{tot}(\mathbf{x}) \cdot E_t^{tot}(\mathbf{x}).$$
(6)

To mitigate spatial fluctuation, various types of smoothness losses have recently been proposed [12], [21], [22]. In our stereo setup, the depth network produces an accurate depth map, so we utilize its meaningful boundary information to regularize the 2D flow prediction. Taking advantage of our setup, we propose a depth-aware smoothness loss \mathcal{L}_{das} as

$$\mathcal{L}_{das}(D_t, F_{t,t+1}^{res}) = \sum_{\mathbf{x} \in X} \sum_{d \in x, y} \left\| \nabla_d^2 F_{t,t+1}^{res}(\mathbf{x}) \right\|_1 e^{-|\nabla_d^2 D_t(\mathbf{x})|}.$$
 (7)

We input our residual flow and aligned depth map to penalize

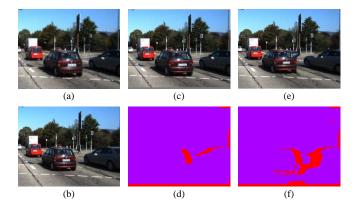


Fig. 4. (a) Source frame. (b) Target frame. (c) Warped image by rigid flow. (d) Rigid validity mask. (e) Warped image by total flow. (f) Total validity mask. Red regions on validity masks are outliers when learning ResFlowNet.

flow fluctuations except at object boundaries. This allows similar residual flow values to be assigned to spatially adjacent pixels. The loss is defined based on the secondorder gradients of both depth and residual flow along the x- and y-directions in 2D space. We show a visual example of the different characteristics of the y-direction gradient terms in Figure 3. The image gradient cannot robustly handle low-level color changes, i.e., road markings, which cause noisy boundary information, while the depth gradient can clearly identify object boundaries. Moreover, we have observed that the second-order depth gradient term has greater effect in penalizing fluctuations on flat and homogeneous regions, *i.e.*, road and wall, than the first-order term. Due to limitations of the photometric loss, finding correspondences in homogeneous regions produces a large amount of fluctuation. We suppress this problem effectively by using the secondorder depth gradient term while training ResFlowNet.

To sum up, our final loss term through the whole framework is defined as

$$\mathcal{L}_n = \lambda_{rig}^{(n)} \mathcal{L}_{rig} + \lambda_{tot}^{(n)} \mathcal{L}_{tot} + \lambda_{das}^{(n)} \mathcal{L}_{das}, \qquad (8)$$

where $\Lambda_n = \{\lambda_{rig}^{(n)}, \lambda_{tot}^{(n)}, \lambda_{das}^{(n)}\}$ denotes the set of loss weights in the *n*th training phase.

E. Multi-Phase Training

We propose a multi-phase training scheme to optimize PoseNet and ResFlowNet efficiently considering the characteristics of residual learning. Our system has two backpropagation paths as shown in Figure 2. The first path is to optimize PoseNet with the directions indicated by red arrows. In the first phase of training, we optimize PoseNet solely with the rigid warping loss \mathcal{L}_{rig} . We set the loss weights as $\Lambda_1 = \{0.2, 0, 0\}$ by cross-validation.

In the second training phase, we fix the weights of PoseNet and optimize ResFlowNet solely with the total warping loss \mathcal{L}_{tot} and the depth-aware smoothness loss \mathcal{L}_{das} . The direction of back-propagation is denoted by green arrows in Figure 2. We set the loss weights as $\Lambda_2 = \{0, 1.0, 0.2\}$ by cross-validation. In the last phase of training, we simultaneously train PoseNet and ResFlowNet. In this step, the new paths of gradient back-propagation are represented by blue arrows (from the total warping loss to PoseNet). In the PoseNet optimization, an additional supervisory signal provided by the total warping loss is included. Since flow information decomposed into rigid and residual flow can better reconstruct the target image than only the rigid flow, we conjecture that this new path has a favorable effect on predicting residual flows. In this last phase, we replace \mathbf{M}_t^{rig} with \mathbf{M}_t^{tot} in Equation (6) and set the loss weights as $\Lambda_3 = \{0.1, 1.0, 0.2\}$ by cross-validation.

In our system, the goal is to explicitly reason about the motion of moving objects. However, in the residual flow field, there are other aspects of pixel displacement, *i.e.*, covering occluded regions. Those issues are fundamentally caused from the limitations of the photometric loss terms. To prevent those unnecessary gradient back-propagations as much as possible, we use a two-stage validity mask. We observe that while training ResFlowNet, the two-stage validity mask also has residual characteristics. Figure 4 shows that the final validity mask filters out additional occluded regions caused by moving objects.

F. 2D to 3D Motion Regression

With the predicted depth, the 2D optical flow vectors can be projected into the 3D space. From these outputs, instancelevel 3D object motion can be predicted. We utilize the instance information produced by the off-the-shelf algorithm of PANet [36]. We define the instance segmentation mask as $S_t^{(i)} \in \{0,1\}^{H \times W}$ that provides the binary mask information of the *i*th instance at time *t*. Then, we can back-project each instance pixel in 2D space into 3D space as follows:

$$\Omega(D_t, p_t^{(i)}) = D_t(p_t^{(i)}) K^{-1} p_t^{(i)}, \tag{9}$$

where $p_t^{(i)}$ indicates pixel locations for which $S_t^{(i)} = 1$. According to the generated flow field, the corresponding pixel \hat{p}_{t+1} at time t+1 is $p_t + F_{t,t+1}^{tot}$. Therefore, the 3D motion vectors of the *i*th instance from time t to t+1 can be computed as

$$\mathcal{M}_{t,t+1}^{(i)} = [R|T]_{t,t+1}^{-1} \Omega(D_{t+1}, p_t^{(i)} + F_{t,t+1}^{tot}) - \Omega(D_t, p_t^{(i)}).$$
(10)

We employ the RANSAC scheme to estimate a representative magnitude and direction among the 3D motion vectors of the i^{th} instance.

IV. EXPERIMENTS

We evaluate the performance of our system and compare with previous supervised and unsupervised methods on optical flow and visual odometry. We train and test our method on the KITTI dataset [37] for benchmarking.

A. Implementation Details

Training Our system is implemented in PyTorch [38]. We train our networks using the ADAM optimizer [39] with $\beta_1 = 0.9$ and $\beta_2 = 0.999$ on 8×Nvidia Titan X GPUs. The initial learning rate is set to 2×10⁻⁴ for the first and second

TABLE I NUMBER OF PARAMETERS AND FORWARD PASS TIME OF EACH NETWORK.

Sub-module	No. params.	Runtime (ms)
Stereo Matching [8]	5,224,768	410
ResFlowNet	73,403,272	35
PoseNet	1,586,774	5
Total	80,214,814	450

training phases, and 10^{-4} for the third training phase. During training, we use a batch size of 4 and decrease each learning rate by half every 30 epochs. We train PoseNet for about 70 epochs in the first phase and train ResFlowNet for about 40 epochs in the second phase. In the third phase, we train both networks until the validation accuracy (evaluated with flow ground truth) converges.

Networks For the stereo matching network, we use the *StackedHourglass* model of PSMNet pretrained with the KITTI 2015 stereo dataset. Since the encoding part of ResFlowNet is adopted from ResNet-50, we use the ImageNet [40] pretrained model as initialization of ResFlowNet except for the first convolutional layer, which receives an input of 12 channels. The number of parameters and running time of each sub-module are listed in Table I.

Dataset The proposed network is learnable in an unsupervised manner, and we train our models with KITTI raw stereo videos. In the joint training of PoseNet and ResFlowNet, we take two consecutive stereo pairs as input: stereo pairs for stereo matching inference, and two sequential left images. This results in a total of 20,000 paired training sequences. We pre-process the input image size to be 832×256 for each sub-module, which is twice as large as the input in [12], for more detailed inference. We perform data augmentation by left-right flipping and reversing the time direction.

B. Optical Flow Estimation

To evaluate performance on optical flow estimation, we test our networks with the KITTI 2015 scene flow training set, which has 200 urban scenes captured by stereo RGB cameras and a Velodyne laser scanner, with sparse 3D scene flow ground truth generated by point cloud projection. For a fair evaluation, we exclude scenes from the training set that also appear in the test set.

In this evaluation, we compare our method with state-ofthe-art supervised optical flow methods (*e.g.*, FlowNet [9], FlowNet2 [41], SpyNet [42], and PWC-Net [10]), and unsupervised methods (*e.g.*, DSTFlow [43], UnFlow [34], OccAwareFlow [44], GeoNet [14], DF-Net [15], and EPC [16]). For the supervised methods, we report their performance without finetuning. Our evaluation employs common quantitative measures for optical flow and scene flow, namely endpoint error (EPE) and F1-score.

As shown in Table II, the proposed network achieves the lowest EPE and F1-score in overall pixels and the second best in non-occluded regions. An ablation study of the proposed multi-phase training scheme shows that the joint learning of PoseNet and ResFlowNet (ours, 3^{rd} phase) improves

TABLE II

Optical flow evaluation on the KITTI scene flow 2015 training set. F1: F1-score representing the percentage of erroneous pixels. EPE: average endpoint error, where a pixel is considered to be correctly estimated if the flow EPE is < 3px or < 5%. For both metrics, lower is the better. The datasets used are FlyingChairs (C) [9], Sintel (ST) [45], FlyingThings (T) [7], KITTI (K), and SYNTHIA (SY) [46]. Noc denotes non-occluded pixels.

Method				Noc	All		
	dataset	stereo	geometry	supervised	EPE	EPE	F1 (%)
FlowNetS [9]	C+ST			\checkmark	8.12	14.19	_
FlowNet2 [41]	C+T			\checkmark	4.93	10.06	30.37
SPyNet [42]	C+T			\checkmark	_	20.26	_
PWC-Net [10]	C+T			\checkmark	-	10.35	33.67
DSTFlow [43]	К				_	16.79	36.00
UnFlow-C [34]	Κ				4.29	8.80	28.95
OccAwareFlow [44]	Κ				-	8.88	_
GeoNet [14]	Κ		\checkmark		8.05	10.81	_
DF-Net [15]	K+SY		\checkmark		_	8.98	_
EPC [16]	Κ	\checkmark	\checkmark		-	-	25.74
Ours (2 nd phase)	К	\checkmark	√		6.91	9.98	24.77
Ours (3 rd phase)	Κ	\checkmark	\checkmark		4.68	8.74	20.88

TABLE III Absolute Trajectory Error (ATE) on the KITTI odometry dataset.

Method	No. frames	Seq. 09	Seq. 10
ORB-SLAM (full) [47]	All	0.014 ± 0.008	0.012 ± 0.011
ORB-SLAM (short) [47]	5	0.064 ± 0.141	0.064 ± 0.130
SfM-Learner [12]	5	0.021 ± 0.017	0.020 ± 0.015
SfM-Learner (updated) [12]	5	0.016 ± 0.017	0.013 ± 0.015
Vid2Depth [21]	3	0.013 ± 0.017	0.012 ± 0.015
GeoNet [14]	3	0.012 ± 0.007	0.012 ± 0.009
Ours (1 st phase)	2	0.013 ± 0.007	0.012 ± 0.023
Ours (3 rd phase)	2	0.012 ± 0.006	0.012 ± 0.007

the performance significantly compared to separate learning (ours, 2^{nd} phase). This shows that gradient back-propagation while learning camera pose produces a favorable effect on learning residual flow. The comparison between ours and GeoNet, which has a similar architecture of ResNet-50 but no joint training, also supports this reasoning. Compared to UnFlow-C, the average EPE of ours is slightly higher, but the F1-score shows noticeable improvements from our method. According to this result, we conjecture that ours is robust on occluded regions which are additionally generated by residual flows from dynamic motions since the ratio of our correctly estimated flows (including occlusion) is higher than others. Among the methods using geometric constraints, ours demonstrates the best result on flow estimation. This shows that using the residual characteristics of rigid (geometric) and non-rigid (non-geometric) motion has considerable benefits for 2D matching. The qualitative results in Figure 5 shows that our method effectively decouples the rigid and non-rigid flows.

C. Pose Estimation

Performance on pose estimation is compared to state-ofthe-art methods (*e.g.*, ORB-SLAM [47], SfM-Learner [12],




Fig. 5. Qualitative results of optical flow estimation, which show that the rigid warping errors after the 2^{nd} training phase are significantly refined by the 3^{rd} training phase.

Vid2Depth [21], and GeoNet [14]) on the KITTI visual odometry dataset. For a fair comparison, we directly report the results of comparison methods from [14], [21] in Table III. Following their evaluation setting, we measure the absolute trajectory error (ATE).

An ablation study of our method compared to only the 1^{st} training phase shows that the joint learning of PoseNet and ResFlowNet (ours, 3^{rd} phase) has a positive effect on learning ego-motion. We conjecture that the better reconstruction of a target image from the total warping loss reduces the outlier errors which rigid projective geometry cannot solve. This leads to better gradient information for learning PoseNet. Continuing the ablation study in Table II, we show the effectiveness of the proposed multi-phase training scheme on learning residual flow.

In contrast to [14], we have not finetuned our model using the KITTI visual odometry dataset. Moreover, we use only 2 frames to regress the camera poses while all competing methods use more than 3 images. As shown in Table III, our method outperforms all of the competing baselines.

D. 3D Motion Prediction

Qualitative results of our method on 3D motion prediction of moving objects are illustrated in Figure 6. Our system




Fig. 6. Images on the left are 3D motion predictions of moving objects while the camera moves. Images on the right are the corresponding residual flows. Dividing motion vectors by the camera sampling time (KITTI: $0.1 \ sec$) gives the velocity (m/s) of dynamic objects.

predicts the speed and movement direction of all instances together with the rigid flow and camera motion. The 3D motion vectors are represented using the right-handed coordinate system (*x*-axis: right, *y*-axis: down, *z*-axis: forward), same as the KITTI machine vision camera coordinates [29].

We believe that the outputs of the proposed method can be beneficially used in a number of robotics applications.

V. CONCLUSION

We have presented a joint learning framework that predicts camera motion, optical flow, and the 3D motion of moving objects in an unsupervised manner. Leveraging a stereo vision system, the proposed pose network and residual flow network are jointly trained with a new multi-phase optimization technique, which improves the quality of all the individual flow components (static, moving, and all) and 6-DoF camera poses. We have demonstrated that the proposed method based on a stereo vision system effectively decouples the motion sources, namely camera motion and object motion. Experiments on the KITTI benchmark dataset show that our method outperforms state-of-the-art methods on optical flow and visual odometry. In future, we will extend this work to the dynamic region segmentation and generalized 3D motion prediction of generic rigid body objects.

Acknowledgement This work was supported by Institute for Information & communications Technology Promotion (IITP) grant funded by the Korea government (MSIT, 2017-0-01780).

REFERENCES

- A. Geiger, M. Lauer, C. Wojek, C. Stiller, and R. Urtasun, "3d traffic scene understanding from movable platforms," *IEEE Transactions on Pattern Analysis and Machine Intelligence*, 2014.
- [2] A. Shashua, Y. Gdalyahu, and G. Hayun, "Pedestrian detection for driving assistance systems: Single-frame classification and system level performance," in *IEEE Intelligent Vehicles Symposium*, 2004.
- [3] R. A. Newcombe, D. Fox, and S. M. Seitz, "Dynamicfusion: Reconstruction and tracking of non-rigid scenes in real-time," in *CVPR*, 2015.
- [4] A. Byravan and D. Fox, "Se3-nets: Learning rigid body motion using deep neural networks," in *ICRA*, 2017.
- [5] D. Eigen, C. Puhrsch, and R. Fergus, "Depth map prediction from a single image using a multi-scale deep network," in *NIPS*, 2014.
- [6] R. Garg, V. K. BG, G. Carneiro, and I. Reid, "Unsupervised cnn for single view depth estimation: Geometry to the rescue," in ECCV, 2016.
- [7] N. Mayer, E. Ilg, P. Hausser, P. Fischer, D. Cremers, A. Dosovitskiy, and T. Brox, "A large dataset to train convolutional networks for disparity, optical flow, and scene flow estimation," in *CVPR*, 2016.
- [8] J.-R. Chang and Y.-S. Chen, "Pyramid stereo matching network," in CVPR, 2018.
- [9] A. Dosovitskiy, P. Fischer, E. Ilg, P. Hausser, C. Hazirbas, V. Golkov, P. Van Der Smagt, D. Cremers, and T. Brox, "Flownet: Learning optical flow with convolutional networks," in *ICCV*, 2015.
- [10] D. Sun, X. Yang, M.-Y. Liu, and J. Kautz, "Pwc-net: Cnns for optical flow using pyramid, warping, and cost volume," in CVPR, 2018.
- [11] Z. Lv, K. Kim, A. Troccoli, D. Sun, J. M. Rehg, and J. Kautz, "Learning rigidity in dynamic scenes with a moving camera for 3d motion field estimation," in *ECCV*, 2018.
- [12] T. Zhou, M. Brown, N. Snavely, and D. G. Lowe, "Unsupervised learning of depth and ego-motion from video," in CVPR, 2017.
- [13] H. Zhou, B. Ummenhofer, and T. Brox, "Deeptam: Deep tracking and mapping," in *ECCV*, 2018.
- [14] Z. Yin and J. Shi, "Geonet: Unsupervised learning of dense depth, optical flow and camera pose," in CVPR, 2018.
- [15] Y. Zou, Z. Luo, and J.-B. Huang, "Df-net: Unsupervised joint learning of depth and flow using cross-task consistency," in ECCV, 2018.
- [16] Z. Yang, P. Wang, Y. Wang, W. Xu, and R. Nevatia, "Every pixel counts: Unsupervised geometry learning with holistic 3d motion understanding," in *ECCV*, 2018.
- [17] A. Ranjan, V. Jampani, K. Kim, D. Sun, J. Wulff, and M. J. Black, "Competitive collaboration: Joint unsupervised learning of depth, camera motion, optical flow and motion segmentation," in *CVPR*, 2019.

- [18] F. Liu, C. Shen, G. Lin, and I. Reid, "Learning depth from single monocular images using deep convolutional neural fields," *IEEE Transactions on Pattern Analysis and Machine Intelligence*, 2016.
- [19] C. Godard, O. Mac Aodha, and G. J. Brostow, "Unsupervised monocular depth estimation with left-right consistency," in CVPR, 2017.
- [20] R. Li, S. Wang, Z. Long, and D. Gu, "Undeepvo: Monocular visual odometry through unsupervised deep learning," in *ICRA*, 2018.
 [21] R. Mahjourian, M. Wicke, and A. Angelova, "Unsupervised learning
- [21] R. Mahjourian, M. Wicke, and A. Angelova, "Unsupervised learning of depth and ego-motion from monocular video using 3d geometric constraints," in *CVPR*, 2018.
- [22] Z. Yang, P. Wang, Y. Wang, W. Xu, and R. Nevatia, "Lego: Learning edge with geometry all at once by watching videos," in CVPR, 2018.
- [23] J. Zbontar and Y. LeCun, "Stereo matching by training a convolutional neural network to compare image patches," *Journal of Machine Learning Research*, 2016.
- [24] Z. Liang, Y. Feng, Y. Guo, H. Liu, L. Qiao, W. Chen, L. Zhou, and J. Zhang, "Learning deep correspondence through prior and posterior feature constancy," in *CVPR*, 2018.
- [25] A. Kendall, H. Martirosyan, S. Dasgupta, P. Henry, R. Kennedy, A. Bachrach, and A. Bry, "End-to-end learning of geometry and context for deep stereo regression," in *ICCV*, 2017.
- [26] S. Im, H.-G. Jeon, S. Lin, and I. S. Kweon, "Dpsnet: End-to-end deep plane sweep stereo," *ICLR*, 2019.
- [27] S. Vedula, S. Baker, P. Rander, R. Collins, and T. Kanade, "Threedimensional scene flow," in *ICCV*, 1999.
- [28] C. Vogel, K. Schindler, and S. Roth, "Piecewise rigid scene flow," in *ICCV*, 2013.
- [29] M. Menze and A. Geiger, "Object scene flow for autonomous vehicles," in CVPR, 2015.
- [30] Z. Lv, C. Beall, P. F. Alcantarilla, F. Li, Z. Kira, and F. Dellaert, "A continuous optimization approach for efficient and accurate scene flow," in *ECCV*, 2016.
- [31] A. Behl, O. Hosseini Jafari, S. Karthik Mustikovela, H. Abu Alhaija, C. Rother, and A. Geiger, "Bounding boxes, segmentations and object coordinates: How important is recognition for 3d scene flow estimation in autonomous driving scenarios?" in *ICCV*, 2017.
- [32] M. Jaderberg, K. Simonyan, A. Zisserman, et al., "Spatial transformer networks," in NIPS, 2015.
- [33] Z. Wang, A. C. Bovik, H. R. Sheikh, and E. P. Simoncelli, "Image quality assessment: from error visibility to structural similarity," *IEEE Transactions on Image Processing*, 2004.
- [34] S. Meister, J. Hur, and S. Roth, "Unflow: Unsupervised learning of optical flow with a bidirectional census loss," in AAAI, 2018.
- [35] K. He, X. Zhang, S. Ren, and J. Sun, "Deep residual learning for image recognition," in CVPR, 2016.
- [36] S. Liu, L. Qi, H. Qin, J. Shi, and J. Jia, "Path aggregation network for instance segmentation," in CVPR, 2018.
- [37] A. Geiger, P. Lenz, and R. Urtasun, "Are we ready for autonomous driving? the kitti vision benchmark suite," in *CVPR*, 2012.
- [38] A. Paszke, S. Gross, S. Chintala, G. Chanan, E. Yang, Z. DeVito, Z. Lin, A. Desmaison, L. Antiga, and A. Lerer, "Automatic differentiation in pytorch," 2017.
- [39] D. P. Kingma and J. Ba, "Adam: A method for stochastic optimization," in *ICLR*, 2015.
- [40] O. Russakovsky, J. Deng, H. Su, J. Krause, S. Satheesh, S. Ma, Z. Huang, A. Karpathy, A. Khosla, M. Bernstein, *et al.*, "Imagenet large scale visual recognition challenge," *International journal of computer vision*, 2015.
- [41] E. Ilg, N. Mayer, T. Saikia, M. Keuper, A. Dosovitskiy, and T. Brox, "Flownet 2.0: Evolution of optical flow estimation with deep networks," in *CVPR*, 2017.
- [42] A. Ranjan and M. J. Black, "Optical flow estimation using a spatial pyramid network," in CVPR, 2017.
- [43] Z. Ren, J. Yan, B. Ni, B. Liu, X. Yang, and H. Zha, "Unsupervised deep learning for optical flow estimation," in AAAI, 2017.
- [44] Y. Wang, Y. Yang, Z. Yang, L. Zhao, P. Wang, and W. Xu, "Occlusion aware unsupervised learning of optical flow," in CVPR, 2018.
- [45] D. J. Butler, J. Wulff, G. B. Stanley, and M. J. Black, "A naturalistic open source movie for optical flow evaluation," in *ECCV*, 2012.
- [46] G. Ros, L. Sellart, J. Materzynska, D. Vazquez, and A. M. Lopez, "The synthia dataset: A large collection of synthetic images for semantic segmentation of urban scenes," in *CVPR*, 2016.
- [47] R. Mur-Artal, J. M. M. Montiel, and J. D. Tardos, "Orb-slam: a versatile and accurate monocular slam system," *IEEE Transactions on Robotics*, 2015.