TiM-DNN: Ternary in-Memory accelerator for Deep Neural Networks

Shubham Jain, Sumeet Kumar Gupta, Anand Raghunathan School of Electrical and Computer Engineering, Purdue University {jain130,guptask,raghunathan}@purdue.edu

Abstract—The use of lower precision has emerged as a popular technique to optimize the compute and storage requirements of complex Deep Neural Networks (DNNs). In the quest for lower precision, recent studies have shown that ternary DNNs, which represent weights and activations by signed ternary values, represent a promising sweet spot, and achieve accuracy close to fullprecision networks on complex tasks such as language modeling and image classification. We propose TiM-DNN, a programmable, in-memory accelerator that is specifically designed to execute ternary DNNs. TiM-DNN supports various ternary representations including unweighted (-1,0,1), symmetric weighted (-a,0,a), and asymmetric weighted (-a,0,b) ternary systems. TiM-DNN is designed using TiM tiles - specialized memory arrays that perform massively parallel signed vector-matrix multiplications on ternary values with a single access. TiM tiles are in turn composed of Ternary Processing Cells (TPCs), new bit-cells that function as both ternary storage units and signed scalar multiplication units. We evaluate an implementation of TiM-DNN in 32nm technology using an architectural simulator calibrated with SPICE simulations and RTL synthesis. TiM-DNN achieves a peak performance of 114 TOPs/s, consumes 0.9W power, and occupies 1.96 mm^2 chip area, representing a 300X and 388X improvement in TOPS/W and TOPS/mm², respectively, compared to a state-of-the-art NVIDIA Tesla V100 GPU. In comparison to popular DNN accelerators, TiM-DNN achieves 55.2X-240X and 160X-291X improvement in TOPS/W and TOPS/ mm^2 , respectively. We compare TiM-DNN with a well-optimized nearmemory accelerator for ternary DNNs across a suite of state-ofthe-art DNN benchmarks including both deep convolutional and recurrent neural networks, demonstrating 3.9x-4.7x improvement in system-level energy and 3.2x-4.2x speedup.

I. INTRODUCTION

The advent of DNNs has drastically advanced the field of machine learning by enabling super-human accuracies for many cognitive tasks involved in image, video, and natural language processing [1]. However, the high computation and storage costs of DNNs severely limit their ubiquitous adoption in energy and cost-constrained IoT devices [2].

The use of lower precision to represent the weights and activations in DNNs is a promising technique for realizing DNN inference (evaluation of pre-trained DNN models) on energy-constrained platforms [3]–[14]. Reduced bit-precision can lower all facets of energy consumption including computation, memory and interconnects. Current commercial hardware [15], [16], includes widespread support for 8-bit and 4-bit

fixed point DNN inference, and recent research has continued the push towards even lower precision [4]–[12].

Recent studies [4]–[12], [17] suggest that among lowprecision networks, ternary DNNs represent a promising sweet-spot in the tradeoff between efficiency and accuracy. Figure 1 shows the reported accuracies of various state-of-theart binary [4]–[6], ternary [7]–[12], and full-precision (FP32) networks on complex image classification (ImageNet [18]) and language modeling (PTB [19]) tasks. We observe that the accuracy degradation of binary DNNs over the FP32 networks can be considerable (5-13% on image classification, 150-180 PPW [Perplexity Per Word] on language modeling). In contrast, ternary DNNs achieve accuracy significantly better than binary networks (and much closer to FP32 networks). Motivated by these results, we focus on the design of a programmable accelerator for realizing various state-of-the-art ternary DNNs.




Fig. 1: Accuracy comparison of binary, ternary, and full-precision (FP32) DNNs [4]–[12]

Ternary networks greatly simplify the multiply-andaccumulate (MAC) operation that constitutes 95-99% of total DNN computations. Consequently, the amount of energy and time spent on DNN computations can be drastically improved by using lower-precision processing elements (the complexity of a MAC operation has a super-linear relationship with precision). However, when classical accelerator architectures (*e.g.*, TPU and GPU) are adopted to realize ternary DNNs, on-chip memory due to sequential (row-by-row) reads and leakage in un-accessed rows becomes the energy and performance bottleneck. In-memory computing [20]–[30] is an emerging computing paradigm that overcomes memory bottlenecks by integrating computations within the memory

This work was supported in part by C-BRIC, one of six centers in JUMP, a Semiconductor Research Corporation (SRC) program sponsored by DARPA.

array itself, enabling much greater parallelism and reducing the need to transfer data to/from memory. This work explores in-memory computing in the specific context of ternary DNNs and demonstrates that it leads to significant improvements in performance and energy efficiency.

While several efforts have explored in-memory accelerators in recent years, TiM-DNN differs in significant ways and is the first to apply in-memory computing (massively parallel vector-matrix multiplications within the memory array itself) to ternary DNNs using a new CMOS based bit-cell. Many inmemory accelerators use non-volatile memory (NVM) technologies such as PCM and ReRAM [20]-[25] to realize inmemory dot product operations. While NVMs promise much higher density and lower leakage than CMOS memories, they are still an emerging technology with open challenges such as large-scale manufacturing yield, limited endurance, high write energy, and errors due to device and circuit-level non-idealities [31], [32]. Other efforts have explored SRAMbased in-memory accelerators for binary networks [26]-[30]. However, the restriction to binary networks is a significant limitation as binary networks known to date incur a large drop in accuracy as highlighted in Figure 1. Near-memory accelerators for ternary networks [10], [33] have also been proposed, but their performance and energy benefits are limited by the on-chip memory due to sequential (row-by-row) reads. Extended SRAMs that perform bitwise binary operations in-memory need to be augmented with near-memory logic to perform higher precision computations in a bit-serial manner [34]. However, such an approach suffers from similar bottlenecks, limiting efficiency. In contrast, we propose TiM-DNN, a programmable in-memory accelerator that can realize massively parallel signed ternary vector-matrix multiplications per array access. TiM-DNN supports various ternary representations including unweighted (-1,0,1), symmetric weighted (a,0,a), and asymmetric weighted (-a,0,b) systems, enabling it to execute a broad range of state-of-the-art ternary DNNs. This is motivated by recent efforts [8] that show weighted ternary systems can achieve improved accuracies.

The building block of TiM-DNN is a new memory cell called the Ternary Processing Cell (TPC), which functions as both a ternary storage unit and a scalar ternary multiplication unit. Using TPCs, we design TiM tiles, which are specialized memory arrays to execute signed ternary dot-product operations. TiM-DNN comprises of a plurality of TiM tiles arranged into banks, wherein all tiles compute signed vector-matrix multiplications in parallel.

In summary, the key contributions of our work are:

- We present TiM-DNN, a programmable in-memory accelerator supporting various ternary representations including unweighted (-1,0,1), symmetric weighted (-a,0,a), and asymmetric weighted (-a,0,b) systems for realizing a broad range of ternary DNNs.
- We propose a Ternary Processing Cell (TPC) that functions as both ternary storage and a ternary scalar multiplications unit and a TiM tile that is a specialized memory array to realize signed vector-matrix multiplication oper-

ations with ternary values.

We develop an architectural simulator for evaluating TiM-DNN, with array-level timing and energy models obtained from circuit-level simulations. We evaluate an implementation of TiM-DNN in 32nm CMOS using a suite of 5 popular DNNs designed for image classification and language modeling tasks. A 32-tile instance of TiM-DNN achieves a peak performance of 114 TOPs/s, consumes 0.9W power, and occupies $1.96mm^2$ chip area, representing a 300X improvement in TOPS/W compared to a state-of-the-art NVIDIA Tesla V100 GPU [15]. In comparison to low-precision accelerators [33], [34], TiM-DNN achieves 55.2X-240X improvement in TOPS/W. TiM-DNN also obtains 3.9x-4.7x improvement in system energy and 3.2x-4.2x improvement in performance over a well-optimized near-memory accelerator for ternary DNNs.

II. RELATED WORK

In recent years, several research efforts have focused on improving the energy efficiency and performance of DNNs at various levels of design abstraction. In this section, we limit our discussion to efforts on in-memory computing for DNNs [20]–[30], [34]–[38].

TABLE I: Related work summary	TABLE I:	Related	work	summarv
-------------------------------	----------	---------	------	---------

		In-memory Cor	Near-memory Computing	
Weight Precision		CMOS	NVM	CMOS/NVM
E	Binary	In-Mem Classifier[26], Conv-RAM [27], R Lui. et al. [28], XNOR- SRAM [29], Xcel-RAM[30]	Binary-RRAM[21], XNOR-RRAM[20]	-
Townows	Unweighted (-1,0,1)	TiM-DNN	-	BRein[33],TNN[10]
Ternary	Weighted (-a,0,b)	[This work]	-	-
> Ternary		Neural Cache [34], A Jaiswal et al. [35], Compute-mem[36]	RENO [22], PRIME [23], SPINDLE [24], PUMA [25]	Neurocube[38]

Table I classifies prior in-memory computing efforts based on the memory technology [CMOS and Non-Volatile Memory (NVMs)] and the targeted precision. One group of efforts [20]-[25] has focused on in-memory DNN accelerators using emerging Non-Volatile memory (NVM) technology such as PCM and ReRAM. Although NVMs promise density and low leakage relative to CMOS, they still face several open challenges such as large-scale manufacturing yield, limited endurance, high write energy, and errors due to device and circuit-level non-idealities [31], [32]. Efforts on SRAM-based in-memory accelerators can be classified into those that target binary [26]-[30] and high-precision [34]-[36] DNNs. Accelerators targeting binary DNNs [26]-[30] can execute massively parallel vector-matrix multiplication per array access. However, the restriction to binary networks is a significant limitation as binary networks known to date incur a large drop in accuracy as highlighted in Figure 1. Efforts [34]-[36] that target higher precision (4-8 bit) DNNs require

multiple execution steps (array accesses) to realize signed dotproduct operations, wherein both weights and activations are signed numbers. For example, Neural cache [34] computes bitwise Boolean operations in-memory but uses bit-serial nearmemory arithmetic to realize multiplications, requiring several array accesses per multiplication operation (and many more to realize dot-products). Apart from in-memory computing efforts, Table I also details efforts targeting near-memory accelerators for ternary networks [10], [33]. However, the efficiency of these near-memory accelerators is limited by the on-chip memory, as they can enable only one memory row per access. Further, none of these efforts support asymmetric weighted (-a,0,b) ternary systems.

In contrast to previous proposals, TiM-DNN is the first specialized and programmable in-memory accelerator for ternary DNNs that supports various ternary representations including unweighted (-1,0,1), symmetric weighted (-a,0,a), and asymmetric weighted (-a,0,b) ternary systems. TiM-DNN utilizes a new CMOS based bit-cell (i.e., TPC) and enables multiple memory rows simultaneously to realize massively parallel in-memory signed vector-matrix multiplications with ternary values per memory access, enabling efficient realization of ternary DNNs. As illustrated in our experimental evaluation, TiM-DNN achieves 3.9x-4.7x improvement in systemlevel energy and 3.2x-4.2x speedup over a well-optimized near-memory accelerator. In comparison to the near-memory ternary accelerator [33], it achieves 55.2X improvement in TOPS/W.

III. TIM-DNN ARCHITECTURE

In this section, we present the proposed TiM-DNN accelerator along with its building blocks, *i.e.*, Ternary Processing Cells and TiM tiles.

A. Ternary Processing Cell (TPC)

To enable in-memory signed multiplication with ternary values, we present a new Ternary Processing Cell (TPC) that operates as both a ternary storage unit and a ternary scalar multiplication unit. Figure 2 shows the proposed TPC circuit, which consists of two cross-coupled inverters for storing two bits ('A' and 'B'), a write wordline (WL_W) , two source lines $(SL_1 \text{ and } SL_2)$, two read wordlines $(WL_{R1} \text{ and } WL_{R2})$ and two bitlines (BL and BLB). A TPC supports two operations - write and scalar ternary multiplication. A write operation is performed by enabling WL_W and driving the source-lines and the bitlines to either V_{DD} or 0 depending on the data. We can write both bits simultaneously, with 'A' written using BL and SL_2 and 'B' written using BLB and SL_1 . Using both bits 'A' and 'B' a ternary value (-1,0,1) is inferred based on the storage encoding shown in Figure 2 (Table on the top). For example, when A=0 the TPC stores W=0. When A=1 and B=0 (B=1) the TPC stores W=1 (W=-1).

A scalar multiplication in a TPC is performed between a ternary input and the stored weight to obtain a ternary output. The bitlines are precharged to V_{DD} , and subsequently, the ternary inputs are applied to the read wordlines (WL_{R1} and

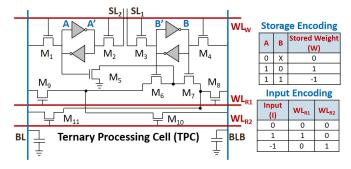


Fig. 2: Ternary Processing Cell (TPC) circuit and encoding scheme

 WL_{R2}) based on the input encoding scheme shown in Figure 2 (Table on the bottom). The final bitline voltages (V_{BL} and V_{BLB}) depend on both the input (I) and the stored weight (W). The table in Figure 3 details the possible outcomes of the scalar ternary multiplication (W*I) with the final bitline voltages and the inferred ternary output (Out). For example, when W=0 or I=0, the bitlines remain at V_{DD} and the output is inferred as 0 (W*I=0). When W=I= ± 1 , BL discharges by a certain voltage, denoted by Δ , and BLB remains at V_{DD} . This is inferred as Out=1. In contrast, when W=-I=±1, BLB discharges by Δ and BL remains at V_{DD} producing Out=-1. The final bitline voltages are converted to a ternary output using single-ended sensing at BL and BLB. Figure 3 depicts the output encoding scheme and the results of SPICE simulation of the scalar multiplication operation with various possible final bitline voltages. Note that, the TPC design uses separate read and write paths to avoid read disturb failures during in-memory multiplications.

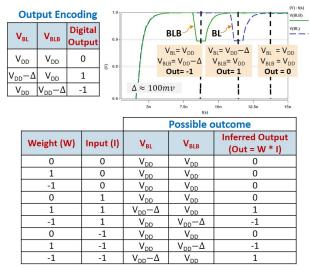


Fig. 3: Scalar multiplication using a TPC

B. Dot-product computation using TPCs

Next, we extend the idea of realizing a scalar multiplication using the TPC to a dot-product computation. Figure 4(a) illustrates the mapping of a dot-product operation $(\sum_{i=1}^{L} Inp[i] * W[i])$ to a column of TPCs with shared bitlines. To compute,

first the bitlines are precharged to V_{DD} , and then the inputs (Inp) are applied to all TPCs simultaneously. The bitlines (BL and BLB) function as an analog accumulator, wherein the final bitline voltages (V_{BL} and V_{BLB}) represent the sum of the individual TPC outputs. For example, if 'n/L' and 'k/L' TPCs have output 1 and -1, respectively, the final bitline voltages are $V_{BL} = V_{DD} - n\Delta$ and $V_{BLB} = V_{DD} - k\Delta$. The bitline voltages are converted using Analog-to-Digital converters (ADCs) to yield digital values 'n' and 'k'. For the unweighted encoding where the ternary weights are encoded as (-1,0,1), the final dot-product is 'n-k'. Figure 4(b) shows the sensing circuit required to realize dot-products with unweighted (-1,0,1) ternary system.

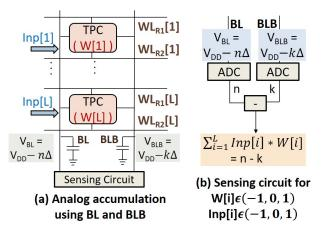


Fig. 4: Dot-product computation using TPCs: (a) Analog accumulation using BL and BLB, (b) sensing circuit for unweighted (-1,0,1) ternary system

We can also realize dot-products with a more general ternary encoding represented by asymmetric weighted (-a,0,b) values. Support for a more general ternary encoding is motivated by recent efforts [8] that show weighted ternary systems can achieve improved accuracies. Figure 5(a) shows the sensing circuit that enables dot-product with asymmetric ternary weights $(-W_2, 0, W_1)$ and inputs $(-I_2, 0, I_1)$. As shown, the ADC outputs are scaled by the corresponding weights (W_1 and W_2), and subsequently, an input scaling factor (I_{α}) is applied to yield ' $I_{\alpha}(W_1 * n - W_2 * k)$ '. In contrast to dot-products with unweighted values, we require two execution steps to realize dot-products with the asymmetric ternary system, wherein each step computes a partial dot-product (pOut). Figure 5(b) details these two steps using an example. In step 1, we choose $I_{\alpha}=I_1$, and apply I_1 and I_2 as '1' and '0', respectively, resulting in a partial output (pOut) given by $pOut_1 = I_1(W_1*n W_2$ *k). In step 2, we choose I_{α} =- I_2 , and apply I_1 and I_2 as '0' and '1', respectively, to yield $pOut_2 = -I_2(W_1*n-W_2*k)$. The final dot-product is given by ' $pOut_1+pOut_2$ '.

To validate the dot-product operation, we perform a detailed SPICE simulation to determine the possible final voltages at BL (V_{BL}) and BLB (V_{BLB}). Figure 6 shows various BL states (S_0 to S_{10}) and the corresponding value of V_{BL} and 'n'. Note that the possible values for V_{BLB} ('k') and V_{BL} ('n') are identical, as BL and BLB are symmetric. The state S_i refers to the scenario where 'i' out of 'L' TPCs compute an output

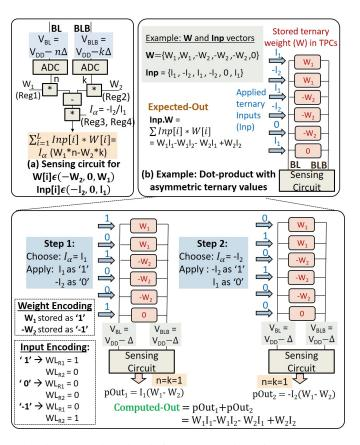


Fig. 5: (a) Sensing circuit for asymmetric weighted (-a,0,b) ternary system, (b) Example dot-product computation with asymmetric weighted ternary values

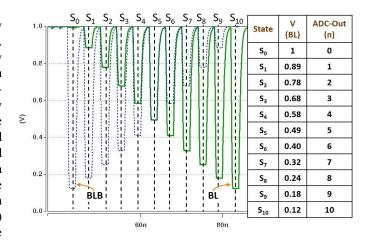


Fig. 6: Dot-product circuit simulation

of '1'. We observe that from S_0 to S_7 the average sensing margin (Δ) is 96mv. The sensing margin decreases to 60-80mv for states S_8 to S_{10} , and beyond S_{10} the bitline voltage (V_{BL}) saturates. Therefore, we can achieve a maximum of 11 BL states (S_0 to S_{10}) with sufficiently large sensing margin required for sensing reliably under process variations [29]. The maximum value of 'n' and 'k' is thus 10, which in turn determines the number of TPCs ('L') that can be enabled simultaneously. Setting $L = n_{max} = k_{max}$ would be a

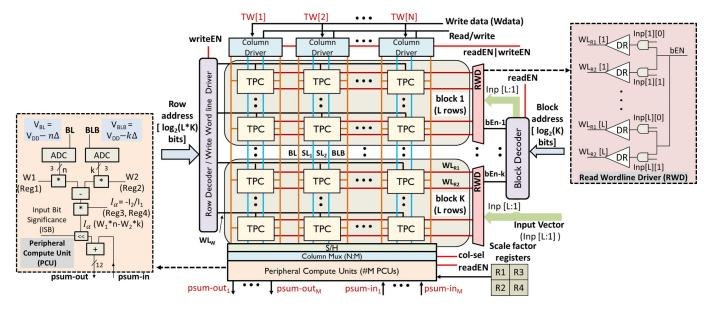


Fig. 7: Ternary in-Memory processing tile

conservative choice. However, exploiting the weight and input sparsity of ternary DNNs [9], [11], [12], wherein 40% or more of the elements are zeros, and the fact that non-zero outputs are distributed between '1' and '-1', we choose a design with $n_{max} = 8$, and L = 16. Our experiments indicate that this choice had no effect on the final DNN accuracy compared to the conservative case. In this paper, we also evaluate the impact of process variations on the dot-product operations realized using TPCs, and provide the experimental results on variations in Section V-F.

C. TiM tile

We now present the TiM tile, *i.e.*, a specialized memory array designed using TPCs to realize massively parallel vectormatrix multiplications with ternary values. Figure 7 details the tile design, which consists of a 2D array of TPCs, a row decoder and write wordline driver, a block decoder, Read Wordline Drivers (RWDs), column drivers, a sample and hold (S/H) unit, a column mux, Peripheral Compute Units (PCUs), and scale factor registers. The TPC array contains 'L*K*N' TPCs, arranged in 'K' blocks and 'N' columns, where each block contains 'L' rows. As shown in the Figure, TPCs in the same row (column) share wordlines (bitlines and source-lines). The tile supports two major functions, (i) programming, *i.e.*, row-by-row write operations, and (ii) a vector-matrix multiplication operation. A write operation is performed by activating a write wordline (WL_W) using the row decoder and driving the bitlines and source-lines. During a write operation, 'N' ternary words (TWs) are written in parallel. In contrast, to the row-wise write operation, a vector-matrix multiplication operation is realized at the block granularity, wherein 'N' dotproduct operations each of vector length 'L' are executed in parallel. The block decoder selects a block for the vectormatrix multiplication, and RWDs apply the ternary inputs. During the vector-matrix multiplication, TPCs in the same row share the ternary input (Inp), and TPCs in the same column produce partial sums for the same output. As discussed in section III-B, accumulation is performed in the analog domain using the bitlines (BL and BLB). In one access, TiM tile can compute the vector-matrix product Inp.W, where Inp is a vector of length L and W is a matrix of dimension LxN stored in TPCs. The accumulated outputs at each column are stored using a sample and hold (S/H) unit and get digitized using PCUs. To attain higher area efficiency, we utilize 'M' PCUs per tile ('M' < 'N') by matching the bandwidth of the PCUs to the bandwidth of the TPC array and operating the PCUs and TPC array as a two-stage pipeline. Next, we discuss the TiM tile peripherals in detail.

Read Wordline Driver (RWD). Figure 7 shows the RWD logic that takes a ternary vector (**Inp**) and block enable (bEN) signal as inputs and drives all 'L' read wordlines (WL_{R1} and WL_{R2}) of a block. The block decoder generates the bEN signal based on the block address that is an input to the TiM tile. WL_{R1} and WL_{R2} are activated using the input encoding scheme shown in Figure 2 (Table on the bottom).

Peripheral Compute Unit (PCU). Figure 7 shows the logic for a PCU, which consists of two ADCs and a few small arithmetic units (adders and multipliers). The primary function of PCUs is to convert the bitline voltages to digital values using ADCs. However, PCUs also enable other key functions such as partial sum reduction, and weight (input) scaling for weighted ternary encoding $(-W_2,0,W_1)$ and $(-I_2,0,I_1)$. Although the PCU can be simplified if $W_2=W_1=1$ or/and $I_2=I_1=1$, in this work, we target a programmable TiM tile that can support various state-of-the-art ternary DNNs. To further generalize, we use a shifter to support DNNs with ternary weights and higher precision activations [9], [12]. The activations are evaluated bit-serially using multiple TiM accesses. Each access uses an input bit, and we shift the computed partial sum based on the input bit significance using the shifter. TiM tiles have scale factor registers (shown in Figure 7) to store the weight and the activation scale factors that vary across layers within a network.

D. TiM-DNN accelerator architecture

Figure 8 shows the proposed TiM-DNN accelerator, which has a hierarchical organization with multiple banks, wherein each bank comprises of several TiM tiles, an activation buffer, a partial sum (Psum) buffer, a global Reduce Unit (RU), a Special Function Unit (SFU), an instruction memory (Inst Mem), and a Scheduler. The compute time and energy in Ternary DNNs are heavily dominated by vector-matrix multiplications which are realized using TiM tiles. Other DNN functions, viz., ReLU, pooling, normalization, Tanh and Sigmoid are performed by the SFU. The partial sums produced by different TiM tiles are reduced using the RU, whereas the partial sums produced by separate blocks within a tile are reduced using PCUs (as discussed in section III-C). TiM-DNN has a small instruction memory and a Scheduler that read instructions and orchestrates operations inside a bank. TiM-DNN also contains activation and Psum buffers to store activations and partial sums, respectively.

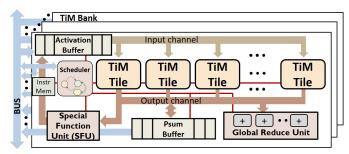


Fig. 8: TiM-DNN accelerator architecture

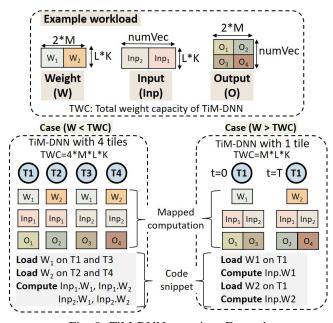


Fig. 9: TiM-DNN mapping: Example

Mapping. DNNs can be mapped to TiM-DNN both temporally and spatially. The networks that fit on TiM-DNN entirely are

mapped spatially, wherein the weight matrix of each convolution (Conv) and fully-connected (FC) layer is partitioned and mapped to dedicated (one or more) TiM tiles, and the network executes in a pipelined fashion. In contrast, networks that cannot fit on TiM-DNN at once are executed using the temporal mapping strategy, wherein we execute Conv and FC layers sequentially over time using all TiM tiles. The weight matrix (W) of each CONV/FC layer could be either smaller or larger than the total weight capacity (TWC) of TiM-DNN. Figure 9 illustrates the two scenarios using an example workload (vector-matrix multiplication) that is executed on two separate TiM-DNN instances differing in the number of TiM tiles. As shown, when (W < TWC) the weight matrix partitions $(W_1 \& W_2)$ are replicated and loaded to multiple tiles, and each TiM tile computes on input vectors in parallel. In contrast, when (W > TWC), the operations are executed sequentially using multiple steps.

IV. EXPERIMENTAL METHODOLOGY

In this section, we present our experimental methodology for evaluating TiM-DNN.

TiM tile modeling. We perform detailed SPICE simulations to estimate the tile-level energy and latency for the write and vector-matrix multiplication operations. The simulations are performed using 32nm bulk CMOS technology and PTM models. We use 3-bit flash ADCs to convert bitline voltages to digital values. To estimate the area and latency of digital logic both within the tiles (PCUs and decoders) and outside the tiles (SFU and RU), we synthesized RTL implementations using Synopsys Design Compiler and estimated power consumption using Synopsys Power Compiler. We performed the TPC layout (Figure 10) to estimate its area, which is about $720F^2$ (where F is the minimum feature size). We also performed variation analysis to estimate error rates due to incorrect sensing by considering variations in transistor V_T ($\sigma/\mu=5\%$) [39].

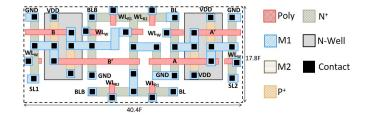


Fig. 10: Ternary Processing Cell (TPC) layout

System-level simulation. We developed an architectural simulator to estimate application-level energy and performance benefits of TiM-DNN. The simulator maps various DNN operations, *viz.*, vector-matrix multiplications, pooling, Relu, etc. to TiM-DNN components and produces execution traces consisting of off-chip accesses, write and in-memory operations in TiM tiles, buffer reads and writes, and RU and SFU operations. Using these traces and the timing and energy

models from circuit simulation and synthesis, the simulator computes the application-level energy and performance.

TiM-DNN parameters. Table II details the microarchitectural parameters for the instance of TiM-DNN used in our evaluation, which contains 32 TiM tiles, with each tile having 256x256 TPCs. The SFU consists of 64 Relu units, 8 vector processing elements (vPE) each with 4 lanes, 20 special function processing elements (SPEs), and 32 Quantization Units (QU). SPEs computes special functions such as Tanh and Sigmoid. The output activations are quantized to ternary values using QUs. The latency of the dot-product operation is 2.3 ns. TiM-DNN can achieve a peak performance of 114 TOPs/sec, consumes ~0.9 W power, and occupies ~1.96 mm^2 chip area.

TABLE II: TiM-DNN micro-architectural parameters

Components	Values
No. of processing tiles	32 TiM tiles
TiM tile	256x256 TPCs, 32 PCUs, (M=32, N=256, L=K=16)
Buffer (Activation + Psum)	16 KB + 8 KB
I-Mem	128 entries
Global Reduce Unit (RU)	256 adders (12-bit)
Special function unit (SFU)	64 ReLUs, 8 vPE with 4 lanes, 20 SPEs, 32 QUs
Main memory	HBM2 (256 GB/s)

Baseline. The processing efficiency (TOPS/W) of TiM-DNN is 300X better than NVIDIA's stateof-the-art Volta V100 GPU [15]. This is to be expected, since the GPU is not specialized for ternary DNNs. In comparison to previous near-memory ternary accelerators [33]. TiM-DNN achieves 55.2X improvement in TOPS/W.

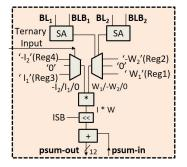


Fig. 11: Near-memory compute unit for the baseline design

To perform a fairer comparison and to report the benefits exclusively due to in-memory computations enabled by the proposed TPC, we design a well-optimized near-memory ternary DNN accelerator. This baseline accelerator differs from TiM-DNN in only one aspect — tiles consist of regular SRAM arrays (256x512) with 6T bit-cells and near-memory compute (NMC) units (shown in Figure 11), instead of the TiM tiles. Note that, to store a ternary word using the SRAM array, we require two 6T bit-cells. The baseline tiles are smaller than TiM tiles by 0.52x, therefore, we use two baselines designs. (i) An iso-area baseline with 60 baseline tiles and the overall accelerator area is same as TiM-DNN.(ii) An iso-capacity baseline with the same weight storage capacity (2 Mega ternary words) as TiM-DNN. We note that the baseline is well-optimized, and our iso-area baseline can achieve 21.9 TOPs/sec, reflecting an improvement of 17.6X

in TOPs/sec over near-memory accelerator for ternary DNNs proposed in [33].

DNN Benchmarks. We evaluate the system-level energy and performance benefits of TiM-DNN using a suite of DNN benchmarks. Table III details our benchmark applications. We use state-of-the-art convolutional neural networks (CNN), viz., AlexNet, ResNet-34, and Inception to perform image classification on ImageNet. We also evaluate popular recurrent neural networks (RNN) such as LSTM and GRU that perform language modeling task on the Penn Tree Bank (PTB) dataset [19]. Table III also details the activation precision and accuracy of these ternary networks.

TABLE	III:	DNN	benchmarks
-------	------	-----	------------

Application	CNN Network	FP32 Accuracy	Ternary network		
			Precision [A,W]	Accuracy	Quantization method
Image	AlexNet	56.5%	[2,T]	55.8%	WRPN [9]
Classification	ResNet-34	73.59%	[2,T]	73.32%	WRPN [9]
on ImageNet	Inception	71.64%	[2,T]	70.75%	WRPN [9]

	RNN Network	PPW* FP32	Ternary network		
Application			Precision [A,W]	PPW	Quantization method
Language	LSTM	97.2	[T,T]	110.3	HitNet [11]
Modeling on PTB	GRU	102.7	[T,T]	113.5	HitNet [11]

*PPW: Perplexity per word (Lower is better)

V. RESULTS

In this section, we present various results that quantify the improvements obtained by TiM-DNN. We also compare TiM-DNN with other state-of-the-art DNN accelerators.

TABLE IV: Comparison with other DNN accelerators

	Brein [29]	Neural Cache [30]	Nvidia GPU (Tesla V100) [14]	TiM-DNN (This work)
Precision	Binary/Ternary	8 bits	8-32 bit	Ternary
Technology	65nm	22nm	12nm	32nm
TOPS/W	2.3	0.529	0.42	127
TOPS/mm ²	0.365	0.2	0.15	58.2

A. Comparison with prior DNN accelerators

We first quantify the advantages of TiM-DNN over prior DNN accelerators using processing efficiencies (TOPS/W and TOPS/ mm^2) as our metric. Table IV details 3 prior DNN accelerators including - (i) Nvidia Tesla V100 [15], a state-of-the-art GPU, (ii) Neural-Cache [34], a design using bitwise in-memory operations and bit-serial near-memory arithmetic to realize dot-products, (iii) BRien [33], a near-memory accelerator for ternary DNNs. As shown, TiM-DNN achieves substantial improvements in both TOPS/W and TOPS/ mm^2 . GPUs, near-memory accelerators [33], and binary in-memory accelerators [34] are less efficient than TiM-DNN as their

efficiency is still limited by the on-chip memory bandwidth, wherein they can simultaneously access one [15], [33] or at most two [34] memory rows. In contrast, TiM-DNN offers addition parallelism by simultaneously accessing 'L' (L=16) memory rows to compute in-memory vector-matrix multiplications.

B. Analysis of performance benefits

We analyze the performance benefits of TiM-DNN using our two baselines (Iso-capacity and Iso-area near-memory accelerators). Figure 12 shows the two major components of the normalized inference time which are MAC-Ops (vectormatrix multiplications) and Non-MAC-Ops (other DNN operations) for TiM-DNN (TiM) and the baselines. Overall, we achieve 5.1x-7.7x speedup over the Iso-capacity baseline and 3.2x-4.2x speedup over the Iso-area baseline across our benchmark applications. The speedups depend on the fraction of application runtime spent on MAC-Ops, with DNNs having higher MAC-Ops times attaining superior speedups. This is expected as the performance benefits of TiM-DNN over the baselines derive from accelerating MAC-Ops using in-memory computations. Iso-area (baseline2) is faster than Iso-capacity (baseline1) due to the higher-level of parallelism available from the additional baseline tiles. The 32-tile instance of TiM-DNN achieves 4827, 952, 1834, 2*10⁶, and 1.9*10⁶ inference/sec for AlexNet, ResNet-34, Inception, LSTM, and GRU, respectively. Our RNN benchmarks (LSTM and GRU) fit on TiM-DNN entirely, leading to better inference performance than CNNs.

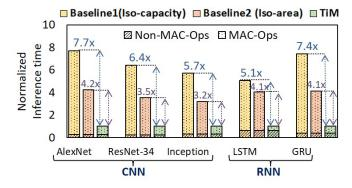


Fig. 12: Performance benefits of TiM-DNN

C. Analysis of energy benefits

We now analyze the application level energy benefits of TiM-DNN over the superior of the two baselines (Baseline2). Figure 13 shows major energy components for TiM-DNN and Baseline2, which are programming (writes to TiM tiles), DRAM accesses, reads (writes) from (to) activation and Psum buffers, operations in reduce units and special function units (RU+SFU Ops), and MAC-Ops. As shown, TiM reduces the MAC-Ops energy substantially and achieves 3.9x-4.7x energy improvements across our DNN benchmarks. The primary cause for this energy reduction is that TiM-DNN computes on 16 rows simultaneously per array access.

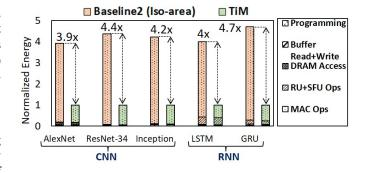


Fig. 13: Energy benefits of TiM-DNN

D. Kernel-level benefits

To provide more insights on the application-level benefits, we compare the TiM tile and the baseline tile at the kernellevel. We consider a primitive DNN kernel, *i.e.*, a vectormatrix computation (Out = Inp*W, where Inp is a 1x16 vector and W is a 16x256 matrix), and map it to both TiM and baseline tiles. We use two variants of TiM tile, (i) TiM-8 and (ii) TiM-16, wherein we simultaneously activate 8 wordlines and 16 wordlines, respectively. Using the baseline tile, the vector-matrix multiplication operation requires row-by-row sequential reads, resulting in 16 SRAM accesses. In contrast, TiM-16 and TiM-8 require 1 and 2 accesses, respectively. Figure 14 shows that the TiM-8 and TiM-16 designs achieve a speedup of 6x and 11.8x respectively, over the baseline design. Note that the benefits are lower than 8x and 16x, respectively, as SRAM accesses are faster than TiM-8 and TiM-16 accesses.

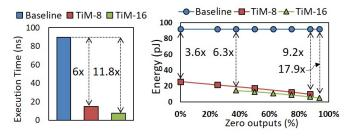


Fig. 14: Kernel-level benefits of TiM tile

Next, we compare the energy consumption in TiM-8, TiM-16, and baseline designs for the above kernel computation. In TiM-8 and TiM-16, the bit-lines are discharged twice and once, respectively, whereas, in the baseline design the bitlines discharge multiple (16*2) times. Therefore, TiM tiles achieve substantial energy benefits over the baseline design. The additional factor '2' in (16*2) arises as the SRAM array uses two 6T bit-cells for storing a ternary word. However, the energy benefits of TiM-8 and TiM-16 is not 16x and 32x, respectively, as TiM tiles discharge the bitlines by a larger amount (multiple Δ s). Further, the amount by which the bitlines get discharged in TiM tiles depends on the number of non-zero scalar outputs. For example, in TiM-8, if 50% of the TPCs output in a column are zeros the bitline discharges by 4Δ , whereas if 75% are zeros the bitline discharges by 2Δ . Thus, the energy benefits over the baseline design are a function of the output sparsity (fraction of outputs that are zero). Figure 14 shows the energy benefits of TiM-8 and TiM-16 designs over the baseline design at various output sparsity levels.

E. TiM-DNN area breakdown

We now discuss the area breakdown of various components in TiM-DNN. Figure 15 shows the area breakdown of the TiM-DNN accelerator, a TiM tile, and a baseline tile. The major area consumer in TiM-DNN is the TiM-tile. In the TiM and baseline tiles, area mostly goes into the core-array that consists of TPCs and 6T bit-cells, respectively. Further, as discussed in section IV, TiM tiles are 1.89x larger than the baseline tile at iso-capacity. Therefore, we use the iso-area baseline with 60 tiles and compare it with TiM-DNN having 32 TiM tiles.

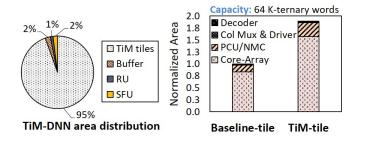


Fig. 15: TiM-DNN area breakdown

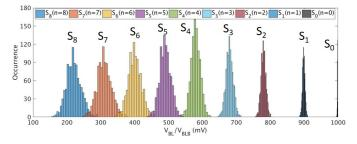


Fig. 16: Histogram of the bit-line voltages (V_{BL}/V_{BLB}) under process variations

F. Impact of process variations

Finally, we study the impact of process variations on the computations (*i.e.*, ternary vector-matrix multiplications) performed using TiM-DNN. To that end, we first perform Monte-Carlo circuit simulation of ternary dot-product operations executed in TiM tiles with $n_{max} = 8$ and L = 16to determine the sensing errors under random variations. We consider variations ($\sigma/\mu = 5\%$) [39] in the threshold voltage (V_T) of all transistors in each and every TPC. We evaluate 1000 samples for every possible BL/BLB state (S_0 to S_8) and determine the spread in the final bitline voltages (V_{BL}/V_{BLB}). Figure 16 shows the histogram of the obtained V_{BL} voltages of all possible states across these random samples. As mentioned in section III-B, the state S_i represents n = i, where 'n' is the ADC Output. We can observe in the figure that some of the neighboring histograms slightly overlap, while the others do not. For example, the histograms S_7 and S_8 overlap but S_1 and S_2 do not. The overlapping areas in the figure represent the samples that will result in sensing errors (SEs). However, the overlapping areas are very small, indicating that the probability of the sensing error (P_{SE}) is extremely low. Further, the sensing errors depend on 'n', and we represent this dependency as the conditional sensing error probability [P_{SE} (SE/n)]. It is also worth mentioning that the error magnitude is always ± 1 , as only the adjacent histograms overlap.

$$P_E = \sum_{n=0}^{8} P_{SE}(SE/n) * P_n$$
 (1)

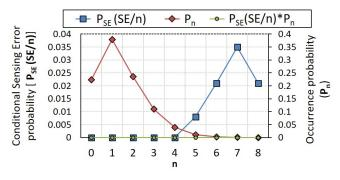


Fig. 17: Error probability during vector-matrix multiplications

Equation 1 details the probability (P_E) of error in the ternary vector-matrix multiplications executed using TiM tiles, where $P_{SE}(SE/n)$ and P_n are the conditional sensing error probability and the occurrence probability of the state S_n (ADC-Out = n), respectively. Figure 17 shows the values of $P_{SE}(SE/n)$, P_n , and their product $(P_{SE}(SE/n)*P_n)$ for each n. $P_{SE}(SE/n)$ is obtained using the Monte-Carlo simulation (described above), and P_n is computed using the traces of the partial sums obtained from sample ternary DNNs [9], [11]. As shown in Figure 17, P_n is maximum at n=1 and drastically decreases with higher values of n. In contrast, $P_{SE}(SE/n)$ shows an opposite trend, wherein the probability of sensing error is higher for larger n. Therefore, we find the product $P_{SE}(SE/n)^*P_n$ to be quite small across all values on n. In our evaluation, the P_E is found to be $1.5*10^{-4}$, reflecting an extremely low probability of error. In other words, we have roughly 2 errors of magnitude (± 1) for every 10K ternary vector matrix multiplications executed using TiM-DNN. In our experiments, we found that $P_E = 1.5^{*}10^{-4}$ has no impact on the application level accuracy. We note that this is due to the low probability and magnitude of error as well as the ability of DNNs to tolerate errors in their computations [3].

VI. CONCLUSION

Ternary DNNs are extremely promising due to their ability to achieve accuracy similar to full-precision networks on complex machine learning tasks, while enabling DNN inference at low energy. In this work, we present TiM-DNN, an in-memory accelerator for executing state-of-the-art ternary DNNs. TiM-DNN is programmable accelerator designed using TiM tiles, *i.e.*, specialized memory arrays for realizing massively parallel signed vector-matrix multiplications with ternary values. TiM tiles consist of a new Ternary Processing Cell (TPC) that functions as both a ternary storage unit and a scalar multiplication unit. We evaluate an embodiment of TiM-DNN with 32 TiM tiles and demonstrate that TiM-DNN achieves significant energy and performance improvements over a well-optimized near-memory accelerator baseline.

REFERENCES

- C. Metz. Google, Facebook and Microsoft are remaking themselves around AI. https://wired.com/2016/11/google-facebookmicrosoft-remaking-around-ai/. Online. Accessed Sept. 17, 2017.
- [2] S. Venkataramani, K. Roy, and A. Raghunathan. Efficient embedded learning for iot devices. In *Proc. ASP-DAC*, pages 308–311, Jan 2016.
- [3] Swagath Venkataramani, Ashish Ranjan, Kaushik Roy, and Anand Raghunathan. Axnn: Energy-efficient neuromorphic systems using approximate computing. In *Proceedings of the 2014 International Symposium on Low Power Electronics and Design*, ISLPED '14, pages 27–32, New York, NY, USA, 2014. ACM.
- [4] Mohammad Rastegari, Vicente Ordonez, Joseph Redmon, and Ali Farhadi. XNOR-Net: ImageNet Classification Using Binary Convolutional Neural Networks. *CoRR*, abs/1603.05279, 2016.
- [5] Matthieu Courbariaux, Yoshua Bengio, and Jean-Pierre David. BinaryConnect: Training Deep Neural Networks with binary weights during propagations. *CoRR*, abs/1511.00363, 2015.
- [6] Shuchang Zhou, Zekun Ni, Xinyu Zhou, He Wen, Yuxin Wu, and Yuheng Zou. DoReFa-Net: Training Low Bitwidth Convolutional Neural Networks with Low Bitwidth Gradients. *CoRR*, abs/1606.06160, 2016.
- [7] Z. Lin, M. Courbariaux, R. Memisevic, Y. Bengio. Neural Networks with Few Multiplications. *CoRR*, abs, 2015.
- [8] Chenzhuo Zhu, Song Han, Huizi Mao, and William J. Dally. Trained ternary quantization. *CoRR*, abs/1612.01064, 2016.
- [9] Asit K. Mishra, Eriko Nurvitadhi, Jeffrey J. Cook, and Debbie Marr. WRPN: wide reduced-precision networks. *CoRR*, abs/1709.01134, 2017.
- [10] Hande Alemdar, Nicholas Caldwell, Vincent Leroy, Adrien Prost-Boucle, and Frédéric Pétrot. Ternary neural networks for resourceefficient AI applications. *CoRR*, abs/1609.00222, 2016.
- [11] Peiqi Wang, Xinfeng Xie, Lei Deng, Guoqi Li, Dongsheng Wang, and Yuan Xie. Hitnet: Hybrid ternary recurrent neural network. In Advances in Neural Information Processing Systems 31, pages 604–614. Curran Associates, Inc., 2018.
- [12] Naveen Mellempudi, Abhisek Kundu, Dheevatsa Mudigere, Dipankar Das, Bharat Kaul, and Pradeep Dubey. Ternary neural networks with fine-grained quantization. *CoRR*, abs/1705.01462, 2017.
- [13] Qinyao He, He Wen, Shuchang Zhou, Yuxin Wu, Cong Yao, Xinyu Zhou, and Yuheng Zou. Effective quantization methods for recurrent neural networks. *CoRR*, abs/1611.10176, 2016.
- [14] Jungwook Choi, Zhuo Wang, Swagath Venkataramani, Pierce I-Jen Chuang, Vijayalakshmi Srinivasan, and Kailash Gopalakrishnan. PACT: parameterized clipping activation for quantized neural networks. *CoRR*, abs/1805.06085, 2018.
- [15] NVIDIA Tesla V100 Tensor Core GPU. https://www.nvidia.com/enus/data-center/tesla-v100/. Online. Accessed March 15, 2019.
- [16] Google Edge TPU. https://cloud.google.com/edge-tpu/. Online. Accessed March 15, 2019.
- [17] S. Jain, S. Venkataramani, V. Srinivasan, J. Choi, P. Chuang, and L. Chang. Compensated-dnn: Energy efficient low-precision deep neural networks by compensating quantization errors. In 2018 55th ACM/ESDA/IEEE Design Automation Conference (DAC), pages 1–6, June 2018.
- [18] Olga Russakovsky, Jia Deng, Hao Su, Jonathan Krause, Sanjeev Satheesh, Sean Ma, Zhiheng Huang, Andrej Karpathy, Aditya Khosla, Michael Bernstein, Alexander C. Berg, and Li Fei-Fei. ImageNet Large Scale Visual Recognition Challenge. *International Journal of Computer Vision (IJCV)*, 115(3):211–252, 2015.
- [19] Ann Taylor, Mitchell Marcus, and Beatrice Santorini. *The Penn Tree-bank: An Overview*, pages 5–22. Springer Netherlands, Dordrecht, 2003.

- [20] X. Sun, S. Yin, X. Peng, R. Liu, J. Seo, and S. Yu. XNOR-RRAM: A scalable and parallel resistive synaptic architecture for binary neural networks. In 2018 Design, Automation Test in Europe Conference Exhibition (DATE), pages 1423–1428, March 2018.
- [21] X. Sun, X. Peng, P. Chen, R. Liu, J. Seo, and S. Yu. Fully parallel RRAM synaptic array for implementing binary neural network with (+1, -1) weights and (+1, 0) neurons. In 2018 23rd Asia and South Pacific Design Automation Conference (ASP-DAC), pages 574–579, Jan 2018.
- [22] X. Liu, M. Mao, B. Liu, H. Li, Y. Chen, B. Li, Yu Wang, Hao Jiang, M. Barnell, Qing Wu, and Jianhua Yang. RENO: A high-efficient reconfigurable neuromorphic computing accelerator design. In 2015 52nd ACM/EDAC/IEEE Design Automation Conference (DAC), pages 1–6, June 2015.
- [23] Ping Chi, Shuangchen Li, Cong Xu, Tao Zhang, Jishen Zhao, Yongpan Liu, Yu Wang, and Yuan Xie. PRIME: A Novel Processing-in-memory Architecture for Neural Network Computation in ReRAM-based Main Memory. In *Proceedings of the 43rd International Symposium on Computer Architecture*, ISCA '16, pages 27–39, Piscataway, NJ, USA, 2016. IEEE Press.
- [24] Shankar Ganesh Ramasubramanian, Rangharajan Venkatesan, Mrigank Sharad, Kaushik Roy, and Anand Raghunathan. Spindle: Spintronic deep learning engine for large-scale neuromorphic computing. In *Proceedings* of the 2014 international symposium on Low power electronics and design, pages 15–20. ACM, 2014.
- [25] Aayush Ankit, Izzat El Hajj, Sai Rahul Chalamalasetti, Geoffrey Ndu, Martin Foltin, R. Stanley Williams, Paolo Faraboschi, Wen-mei Hwu, John Paul Strachan, Kaushik Roy, and Dejan Milojicic. PUMA: A programmable ultra-efficient memristor-based accelerator for machine learning inference. In *International Conference on Architectural Support for Programming Languages and Operating Systems (ASPLOS)*, 2019.
- [26] J. Zhang, Z. Wang, and N. Verma. In-Memory Computation of a Machine-Learning Classifier in a Standard 6T SRAM Array. *IEEE Journal of Solid-State Circuits*, 52(4):915–924, April 2017.
- [27] A. Biswas and A. P. Chandrakasan. Conv-RAM: An energy-efficient SRAM with embedded convolution computation for low-power CNNbased machine learning applications. In 2018 IEEE International Solid - State Circuits Conference - (ISSCC), pages 488–490, Feb 2018.
- [28] Rui Liu, Xiaochen Peng, Xiaoyu Sun, Win-San Khwa, Xin Si, Jia-Jing Chen, Jia-Fang Li, Meng-Fan Chang, and Shimeng Yu. Parallelizing sram arrays with customized bit-cell for binary neural networks. In *Proceedings of the 55th Annual Design Automation Conference*, pages 21:1–21:6, New York, NY, USA, 2018. ACM.
- [29] Z. Jiang, S. Yin, M. Seok, and J. Seo. XNOR-SRAM: In-Memory Computing SRAM Macro for Binary/Ternary Deep Neural Networks. In 2018 IEEE Symposium on VLSI Technology, pages 173–174, June 2018.
- [30] Amogh Agrawal, Akhilesh Jaiswal, Bing Han, Gopalakrishnan Srinivasan, and Kaushik Roy. Xcel-RAM: Accelerating Binary Neural Networks in High-Throughput SRAM Compute Arrays. *CoRR*, abs/1807.00343, 2018.
- [31] L. Xia, B. Li, T. Tang, P. Gu, X. Yin, W. Huangfu, P. Y. Chen, S. Yu, Y. Cao, Y. Wang, Y. Xie, and H. Yang. MNSIM: Simulation platform for memristor-based neuromorphic computing system. In 2016 Design, Automation Test in Europe Conference Exhibition (DATE), pages 469– 474, March 2016.
- [32] Shubham Jain, Abhronil Sengupta, Kaushik Roy, and Anand Raghunathan. RxNN: A Framework for Evaluating Deep Neural Networks on Resistive Crossbars. *CoRR*, abs/1809.00072, 2018.
- [33] K. Ando, K. Ueyoshi, K. Orimo, H. Yonekawa, S. Sato, H. Nakahara, M. Ikebe, T. Asai, S. Takamaeda-Yamazaki, T. Kuroda, and M. Motomura. Brein memory: A 13-layer 4.2 k neuron/0.8 m synapse binary/ternary reconfigurable in-memory deep neural network accelerator in 65 nm cmos. In 2017 Symposium on VLSI Circuits, pages C24–C25, June 2017.
- [34] Charles Eckert, Xiaowei Wang, Jingcheng Wang, Arun Subramaniyan, Ravi Iyer, Dennis Sylvester, David Blaauw, and Reetuparna Das. Neural cache: Bit-serial in-cache acceleration of deep neural networks. In *Proceedings of the 45th Annual International Symposium on Computer Architecture*, ISCA '18, pages 383–396, Piscataway, NJ, USA, 2018. IEEE Press.
- [35] Akhilesh Jaiswal, Indranil Chakraborty, Amogh Agrawal, and Kaushik Roy. 8t SRAM cell as a multi-bit dot product engine for beyond vonneumann computing. *CoRR*, abs/1802.08601, 2018.
- [36] Mingu Kang, Sujan Gonugondla, Min-Sun Keel, and Naresh

R. Shanbhag. An energy-efficient memory-based high-throughput VLSI architecture for convolutional networks. 2015:1037–1041, 08 2015.

- [37] S. Jain, A. Ranjan, K. Roy, and A. Raghunathan. Computing in Memory With Spin-Transfer Torque Magnetic RAM. *IEEE Transactions on Very Large Scale Integration (VLSI) Systems*, 26(3):470–483, March 2018.
- [38] D. Kim, J. Kung, S. Chai, S. Yalamanchili, and S. Mukhopadhyay. Neurocube: A Programmable Digital Neuromorphic Architecture with High-Density 3D Memory. In 2016 ACM/IEEE 43rd Annual International Symposium on Computer Architecture (ISCA), pages 380–392, June 2016.
- [39] K. J. Kuhn, M. D. Giles, D. Becher, P. Kolar, A. Kornfeld, R. Kotlyar, S. T. Ma, A. Maheshwari, and S. Mudanai. Process technology variation. *IEEE Transactions on Electron Devices*, 58(8):2197–2208, Aug 2011.



Anand Ragunathan is a Professor of Electrical and Computer Engineering and Chair of the VLSI area at Purdue University, where he directs research in the Integrated Systems Laboratory. His current areas of research include domain-specific architecture, system-on-chip design, computing with post-CMOS devices, and heterogeneous parallel computing. Previously, he was a Senior Research Staff Member at NEC Laboratories America, where he led projects on system-on-chip architecture and design methodology. He has also held the Gopalakrishnan

Visiting Chair in the Department of Computer Science and Engineering at the Indian Institute of Technology, Madras.

Prof. Raghunathan has co-authored a book, eight book chapters, and over 200 refereed journal and conference papers, and holds 21 U.S patents. His publications received eight best paper awards and five best paper nominations. He received a Patent of the Year Award and two Technology Commercialization Awards from NEC, and was chosen among the MIT TR35 (top 35 innovators under 35 years across various disciplines of science and technology) in 2006.

Prof. Raghunathan has been a member of the technical program and organizing committees of several leading conferences and workshops, chaired premier IEEE/ACM conferences (CASES, ISLPED, VTS, and VLSI Design), and served on the editorial boards of various IEEE and ACM journals in his areas of interest. He received the IEEE Meritorious Service Award and Outstanding Service Award. He is a Fellow of the IEEE and Golden Core Member of the IEEE Computer Society. Prof. Raghunathan received the B. Tech. degree from the Indian Institute of Technology, Madras, and the M.A. and Ph.D. degrees from Princeton University.



Shubham Jain is currently a PhD student in the School of Electrical and Computer Engineering, Purdue University. His primary research interests include exploring the circuit and architectural techniques for emerging post-CMOS devices, in-memory computing, approximate computing, and energyefficient hardware architecture for deep learning. He has a B.Tech (Hons.) degree in Electronics and Electrical Communication Engineering from the Indian Institute of Technology, Kharagpur, India, in 2012. Previously, he worked as a design engineer in the

Bangalore Design Center, Qualcomm, Bangalore, India from 2012 to 2014. He also worked as a summer intern at IBM TJ Watson Research Center, Yorktown Heights, in 2017 and 2018. He has received the Mitacs Globalink scholarship from Mitacs, in 2011, the Andrews Fellowship from Purdue University, in 2014, and the A. Richard Newton Young Student Fellowship from DAC in 2015. His research has received the best technical paper award in DAC 2018, and a best-in session award in TECHCON 2016.



Sumeet Kumar Gupta Sumeet Kumar Gupta received his Ph.D. degree from the School of Electrical and Computer Engineering, Purdue University, West Lafayette IN in 2012. He is currently an Assistant Professor of Electrical and Computer Engineering at Purdue University. Prior to this, he was an Assistant professor of Electrical Engineering at The Pennsylvania State University from 2014 to 2017 and a Senior Engineer at Qualcomm Inc. in San Diego CA from 2012 to 2014, where he developed circuit design techniques and methodologies for analysis

and benchmarking of standard cells. His research interests include low power variation-aware VLSI circuit design, neuromorphic computing, memory design, and in-memory computing, nano-electronics and spintronics, devicecircuit co-design and nano-scale device modeling. He has published over 90 articles in refereed journals and conferences. He was the recipient of DARPA Young Faculty Award in 2016, an Early Career Professorship by Penn State in 2014, the 6th TSMC Outstanding Student Research Bronze Award in 2012, Magoon Award and the Outstanding Teaching Assistant Award from Purdue University in 2007 and Intel Ph.D. Fellowship in 2009.