Parallel in time dynamics with quantum annealers

Konrad Jałowiecki¹, Andrzej Więckowski², Piotr Gawron³, and Bartłomiej Gardas^{3,4}

¹Institute of Physics, University of Silesia, Bankowa 12, 40-007 Katowice, Poland

²Department of Theoretical Physics, Faculty of Fundamental Problems of Technology, Wrocław University of Science and Technology, 50-370 Wrocław, Poland

³Institute of Theoretical and Applied Informatics, Polish Academy of Sciences, Bałtycka 5, 44-100 Gliwice, Poland

⁴Institute of Physics, Jagiellonian University, Łojasiewicza 11, 30-348 Kraków, Poland

September 10, 2019

Recent years have witnessed an unprecedented increase in experiments and hybrid simulations involving quantum computers. In particular, quantum annealers. Although quantum supremacy has not been established thus far, there exist a plethora of algorithms promising to outperform classical computers in the near-term future. Here, we propose a parallel in time approach to simulate dynamical systems designed to be executed already on present-day quantum annealers. In essence, purely classical methods for solving dynamics systems are serial. Therefore, their parallelization is substantially limited. In the presented approach, however, the time evolution is rephrased as a ground-state search of a classical Ising model. Such a problem is solved intrinsically in parallel by quantum computers. The main idea is exemplified by simulating the Rabi oscillations generated by a two-level quantum system (i.e. qubit) experimentally.

1 Introduction

It is needless to say that simulating dynamical systems with near-term quantum technology poses one of the most difficult and technologically challenging endeavor [1]. Various computations of certain aspects of many-body quantum physics can already be assisted by the existing hardware [2–4]. For instance, recent experiments have demonstrated that quantum annealers [5] can be turned into neural networks that can learn the ground state energy of a physical system [6]. A similar task can also be accomplished with fewer qubits using quantum gates [7, 8].

The aforementioned examples characterize static processes where there is no real-time dynamics being simulated *directly*. Noticeably, near-term quantum annealers *do* simulate quantum annealing, which is a time-dependent phenomenon. However, the optimization problem itself, i.e., the one to be solved by the annealer, exhibits no time dependence [9]. Thus, following the time evolution, even of a single qubit on a quantum annealer is a challenging task for the current technology. This should, nonetheless, be possible at least in principle. Indeed, a time-dependent quantum problem can be (re)formulated as a static one, defined on an appropriately enlarged Hilbert space [10]. This is realized using the Feynman's clock operator [11, 12].

This observation naturally encapsulates a family of powerful algorithms referred to as *parallel in time* or *parareal* methods, often invoked to simulate the system's dynamics on heterogeneous classical hardware [13, 14]. The latter techniques effectively take advantage of the fact that a part of the evolution can be distributed and carried out in parallel. Nevertheless, with such an approach, one can never reach full parallelism on any classical hardware (of the Turing type) due to the communication bottlenecks [15].

Nonetheless, these limitations do *not* apply to the quantum hardware. Quite the contrary, quantum computers operate in parallel and any algorithm (cf. Refs. [16–18]) they execute needs to be carefully designed from scratch to utilize their intrinsic parallelism fully.

As a proof of concept, in this article, we demonstrate that already the present-day quantum annealers can be programmed to simulate dynamical systems in parallel. In particular, we determine the time evolution of a single qubit (Rabi oscillations) solely from experiments conducted on the newest D-Wave 2000Q quantum chip [19–22]. At the same time, due to the underlying connectivity (all-to-all) and the extensive amount of qubits it requires, the proposed algorithm constitutes a natural test which can determine the usefulness of various annealing technology realized by e.g. the Floquet annealer [23], the largescale (photonic [24]) Ising machines [25–28], and the Fujitsu digital annealer [29] in simulating physical systems.

2 Parallel in time dynamics

Consider a dynamical system (e.g. a quantum system isolated from its environment [30]) whose behavior can be described by a L dimensional and possibly

time-dependent, Kamiltonian K(t). The system dynamics is encoded, at all times, in a (quantum) state, $|\psi(t)\rangle$, whose evolution is governed by a Schrödinger like equation [31],

$$\frac{\partial |\psi(t)\rangle}{\partial t} = K(t) |\psi(t)\rangle.$$
(1)

This first order differential equation admits a unique solution $|\psi(t)\rangle := U(t, t_0) |\psi(t_0)\rangle$, where

$$U(t,t_0) = \mathcal{T} \exp\left(\int_{t_0}^t K(\tau) d\tau\right), \qquad (2)$$

propagates an arbitrary initial state, $|\psi(t_0)\rangle$, from t_0 to $t \geq t_0$ whereas \mathcal{T} denotes the time-ordering operator [32]. Such an ordering can be omitted whenever [K(t), K(t')] = 0. In particular, for time independent systems, $\partial_t K(t) = 0$. Furthermore, when $K(t) = -iH(t)/\hbar$ where $H(t)^{\dagger} = H(t)$ is a Hamiltonian, the evolution operator (2) is unitary and the dynamics (1) is norm preserving and reversible, i.e. $U(t, t')^{\dagger} = U(t, t')^{-1} = U(t', t)$.

To solve Eq. (1), one usually discretizies the time interval $[t_0, t]$ selecting N distinct moments, i.e. $t := t_{N-1} > \cdots > t_{n+1} > t_n > \cdots > t_0$. The dynamics can then be formulated as a sequence of unitary gates,

$$U(t, t_0) = U_{N-1} \cdots U_{n+1} U_n \cdots U_0,$$
 (3)

acting on an initial state. Note, each $U_n := U(t_{n+1}, t_n)$ can also be formally expressed using Eq. (2). Practically, however, for small time steps, all gates U_n are approximated using variety of methods [31]. Those include exact diagonalization for small systems [33], Suzuki–Trotter decomposition [34], commutator-free expansion [35] or sophisticated tensor networks techniques [36].

The latter equation provides a starting point for various sequential numerical schemes for solving differential equations on classical computers [37]. In principle, however, those gates could also be realized on a quantum computer, which could then resolve the unitary dynamics efficiently [31]. Unfortunately, current quantum hardware does not allow for such gates to be constructed yet. Nevertheless, the underlying idea behind decomposition (3) can be harnessed to formulate an optimization problem that can be solved by present-day quantum annealers [4]. This is the main idea we put forward in this work.

Indeed, consider a superposition of quantum states in different moments of time t_n ,

$$|\Psi\rangle = \sum_{n=0}^{N-1} |t_n\rangle \otimes |\psi(t_n)\rangle, \qquad (4)$$

where the *clock* states are orthonormal, $\langle t_n | t_m \rangle = \delta_{nm}$. With the corresponding clock operator,

$$\mathcal{C} = \sum_{n=0}^{N-2} \left(\left| t_{n+1} \right\rangle \left\langle t_{n+1} \right| \otimes I - \left| t_{n+1} \right\rangle \left\langle t_n \right| \otimes U_n + \text{h.c.} \right),$$
(5)

one obtains $C |\Psi\rangle = 0 |\Psi\rangle$. Thus, $|\Psi\rangle$ is the ground state of C. Obviously, this state is not unique since we have specified neither initial nor boundary condition. However, introducing a penalty, say C_0 , allows one to provide additional constrains. In particular, specifying that $C_0 = |t_0\rangle \langle t_0| \otimes (I - |\psi_0\rangle \langle \psi_0|)$, the following linear system

$$\mathcal{A} |\Psi\rangle = |t_0\rangle \otimes |\psi_0\rangle, \quad \mathcal{A} = \mathcal{C} + |t_0\rangle \langle t_0| \otimes I, \quad (6)$$

encodes Eq. (1) subjected to $|\psi(t_0)\rangle = |\psi_0\rangle$. For hermitian systems, the above complex linear system of $N \times L$ equations expresses the reversible dynamics of the system in terms of a sequence of unitary gates (3). The hermitian clock operator can also be derived from e.g. time-embedded discrete variational principle [10]. The idea can be further extended to open quantum systems [38].

To solve the dynamics expressed in Eq. (6) on a quantum annealer one needs to formulate it as an optimization problem [12, 39, 40]. Moreover, such an optimization needs to be encoded via the Ising spin-glass Hamiltonian [5] (or QUBO [41]) defined on a particular sparse graph called chimera [42] (or pegazus [43]). Furthermore, at least complex fixed-point arithmetic is also required to express quantum states in consecutive moments of time [44]. Here, we incorporate a strategy introduced only recently in Ref. [45], cf. also Ref. [44] for real matrices. To this end, we employ a natural correspondence between complex numbers and real 2×2 matrices, namely $a + bi \mapsto a\hat{I} + ib\hat{\sigma}_y$, to represent \mathcal{A} using only real entries.

We further rely on a straightforward observation that the solution to Eq. (6), expanded in the standard basis as $|\mathbf{x}\rangle = \sum x_i |i\rangle$, also minimizes the following functional $h(\mathbf{x}) = ||\mathcal{A}||\mathbf{x}\rangle - |\Phi\rangle||^2$ and vice versa. That is, a global minimum of h, i.e. \mathbf{x}_0 is a solution (6) as $h(\mathbf{x}_0)=0$. Moreover, when the simulated system is hermitian then \mathcal{A} is positive definite. Therefore, \mathbf{x}_0 is also a minimum of

$$f(\mathbf{x}) = \frac{1}{2} \langle \mathbf{x} | \mathcal{A} | \mathbf{x} \rangle - \langle \mathbf{x} | \Phi \rangle.$$
 (7)

as $\nabla f(\mathbf{x}) = \mathcal{A} |\mathbf{x}\rangle - |\Phi\rangle$ and $\nabla^2 f(\mathbf{x}) = \mathcal{A} > 0$. Hence-forward, we consider only hermitian systems and focus exclusively on the latter equation ¹.

Since variables x_i are real, the objective functions $f(\mathbf{x})$ can *not* be programmed directly to be optimized on a quantum annealer. Nevertheless, one can obtain the so called fixed-point representation for each x_i as a linear combination of *binary* variables q_i^{α} [44]

$$x_i = 2^D \left(2\sum_{\alpha=0}^{R-1} 2^{-\alpha} q_i^{\alpha} - 1 \right).$$
 (8)

The above correspondence is constructed with the assumption that R bits of binary representation are used

 $^{1}\mathrm{This}$ is mostly due to the technical limitations (e.g. coupling's precision) of the current annealing technology.

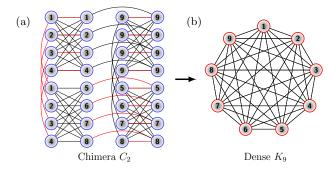


Figure 1: (a) An example of a sparse chimera graph [here C_2 (e.g., $2 \times 2 \times 8$) consisting of $2 \cdot 2 \cdot 8 = 32$ qubits, cf. Eq. (12)] and (b) the 9 qubits complete graph K_9 embedded on C_2 . Certain interactions on the chimera graph (marked as red) effectively "glue" physical qubits, $\hat{\sigma}_j^z$, to form logical variables, q_i^{α} .

for every real number in the solution vector. In our approach, the order of magnitude of the solution's coefficients is also assumed, i.e. $x_i \in [-2^D, 2^D]$ for a fixed $D \in \mathbb{N}$.

Therefore, the minimization problem to be solved on a quantum annealer can finally be formulated as

$$f(\mathbf{q}) = \sum_{i,\alpha} a_i^{\alpha} q_i^r + \sum_{i,j,\alpha,\beta} b_{ij}^{\alpha\beta} q_i^{\alpha} q_j^{\beta} + f_0, \qquad (9)$$

where $b_{ij}^{\alpha\beta} = \mathcal{A}_{ij} 2^{1-\alpha-\beta+2D}$ and

$$a_{i}^{\alpha} = \left(2^{-\alpha+D}\mathcal{A}_{ii} - 2^{D}\sum_{j}\mathcal{A}_{ij} - \phi_{i}\right)2^{1-\alpha+D},$$

$$f_{0} = 2^{D}\left(2^{D-1}\sum_{ij}\mathcal{A}_{ij} + \sum_{i}\phi_{i}\right).$$
(10)

The constant energy contribution, f_0 , can be omitted as both $f(\mathbf{q})$ and $f(\mathbf{q}) - f_0$ have the same optimal solution \mathbf{q}_0 . Since $f(\mathbf{q}_0) = f_0$, one can easily asses the quality of the solution found by any heuristic approach.

For small N, QUBO (9) is defined on a complete graph [cf. Fig. 1(b)] with $|\mathcal{V}| = R \times N \times (2L)$ vertices. In contrast, when $N \gg 2$ the number of edges is equal to the number of nonzero elements of \mathcal{A} which is sparse. Currently, the biggest complete graph that can be embedded on the 2000Q chip has $|\mathcal{V}| = 65$ vertices $(|\mathcal{V}| = 180 \text{ for the Pegazus topology } [43]),$ cf. Fig. 1. It is worth mentioning that classical solvers (hardware-based or otherwise) usually offer better connectivity and thus can realize much denser graphs without the need for embedding. For example, the so-called coherent Ising machines (among others) can incorporate complete graphs consisting of the order of 10^3 vertices [26]. Therefore, QUBO generated from the dynamics provide a natural "stress" test for those machines which can asses their usefulness in simulating physics.

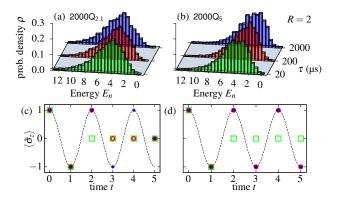


Figure 2: Rabi oscillations simulated on two generations of D-Wave quantum annealers. (a)–(b) the distribution of energy outputted by the annealers for different annealing times τ . The two instances were generated from Eq. (9) where R = 2 bits of precision was assumed. The total number of variables in the corresponding QUBO was |V| = 168. (c)–(d) the evolution in time of the spin *z*-component of a two level system (13), $\omega = \pi/2$. ($\Box - 20 \ \mu$ s, $\bullet - 200 \ \mu$ s, $\bullet - 2000 \ \mu$ s)

3 Quantum annealing

Adiabatic quantum computing can be seen as an alternative paradigm of computation [5]. Essentially, it is equivalent to the gate model of quantum computation that uses logical gates operating on quantum states to implement quantum algorithms [31]. The main idea is based on the quantum adiabatic theorem [46]. When a system starting from its ground state is driven slowly enough, it has time to adjust to any change, and thus it can remain in the ground state during the entire evolution.

Assume a quantum system is prepared in the ground state of an initial ("simple") Hamiltonian \mathcal{H}_0 . Then, it will slowly evolve to the ground state of the final ("complex") Hamiltonian \mathcal{H}_p that one can harness to encode the solution to an optimization problem. In particular, the dynamics of the current D-Wave 2000Q quantum annealer is supposed to be governed by the following time-dependent Hamiltonian (cf. Ref. [9])

$$\mathcal{H}(s)/(2\pi\hbar) = -g(s)\sum_{i}\hat{\sigma}_{i}^{x} - \Delta(s)\mathcal{H}_{p}, \quad s \in [0,\tau],$$
(11)

where the problem Hamiltonian \mathcal{H}_{p} realizes the spinglass Ising model defined on the chimera graph, $(\mathcal{E}, \mathcal{V})$, specified by its edges and vertices,

$$\mathcal{H}_{\mathbf{p}} = \sum_{\langle i,j \rangle \in \mathcal{E}} J_{ij} \hat{\sigma}_i^z \hat{\sigma}_j^z + \sum_{i \in \mathcal{V}} h_i \hat{\sigma}_i^z.$$
(12)

The annealing time τ varies from microseconds to milliseconds depending on the programmable schedule [9]. Typically, during the evolution g(s) varies from $g(0) \gg 0$ [i.e. all spins point in the *x*-direction] to $g(\tau) \approx 0$ whereas $\Delta(s)$ is changed from $\Delta(0) \approx 0$

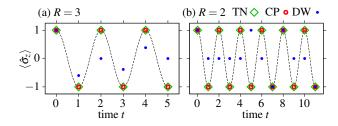


Figure 3: Performance of the two state of the art heuristic algorithms: the CPLEX optimizer (CP) and a recent solver based on tensor networks (TN) in comparison to the D-Wave 2000Q quantum annealer (DW), cf. Fig 2. The corresponding QUBO instances (encoded using double numerical precision) had total of |V| = 360 and |V| = 624 spin variables for (a), and (b) respectively. The annealing time was set to $\tau = 200\mu$ s. The numerical precision of the solution vector is denoted as R.

to $\Delta(\tau) \gg 0$ [i.e. $\mathcal{H}(\tau) \sim \mathcal{H}_{\rm p}$]. Note, the Hamiltonian $\mathcal{H}_{\rm p}$ is classical in a sense that all its terms commute. Thus, its eigenstates translate directly to classical optimization variables, q_i^{α} , which we introduced to encode the time evolution (6) as QUBO (9). The Pauli operators $\hat{\sigma}_i^z$, $\hat{\sigma}_i^x$ describe the spin degrees of freedom in the z- and x-direction respectively.

Dimensionless real couplers, $J_{ij} \in [-1, 1]$, and magnetic fields, $h_i \in [-2, 2]$, are programmable. In practice, the actual values of those parameters that are sent to the quantum processing unit differ from the ones specified by the user by a small amount δJ_{ij} , δh_i [47]. This is due to various reasons including noise effects which we will neglect in this work (cf. Ref. [4, 48]).

Most practical optimization problems are defined on dense graphs which can be embedded onto the chimera graph [49]. There is, however, a substantial overhead that effectively limits the size of problems that can be solved with current quantum annealers. This is, nonetheless, an engineering issue that will most likely be overcome in the near future [23, 43].

4 Results

To exemplify the main idea we consider a two-level quantum system (qubit) whose Hamiltonian reads

$$H = \omega \hat{\sigma}_y,\tag{13}$$

where $\hat{\sigma}_y$ is the Pauli spin matrix in the *y*-direction. For the sake of simplicity, we further set $\omega = \pi/2$. Moreover, due to the limited number of qubits and sparse connectivity of D-Wave quantum annealers, we mainly consider the system's evolution at six distinct integer time points, starting from $|\psi_0\rangle = |0\rangle$. This ensures that the dynamics can be captured precisely with two bits of precision per component of the state vector, thus allowing one to run experiments on the D-Wave 2000Q annealer. For the illustrative purposes we reconstruct $\langle \hat{\sigma}_z \rangle(t)$.

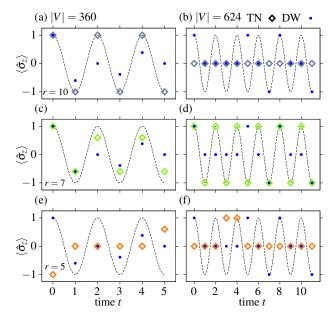


Figure 4: Degradation of the solution quality resulting from the truncation of the problem coefficients, cf. Eq. (10), to a given numerical precision denoted as r. The numerical results were obtained by finding the ground state with tensor networks (TN). As a reference point, we included experimental data from the D-Wave 2000Q quantum annealer (DW). This effect is expected to be predominant for the current quantum annealing technology. It is already visible on Fig. 2, 3 and it further increases with the increasing graph size V.

As depicted in Fig. 2, the low noise D-Wave 2000Q annealer was able to capture the dynamics faith-fully [cf. Figs. 2(b), (d)], for $\tau = 200$ µs, 2000 µs. This demonstrate an improvement in comparison to the (not that) older generation, results for which are shown in Figs. 2(a), (c).

In contrast, results obtained from an emulation of the D-Wave output with tensor networks (cf. Ref. [50]) are presented in Fig. 3. As a reference point, we have also included solutions found by the CPLEX optimizer [51]. Both these solvers, being purely classical, exhibit superior performance in comparison to the D-Wave quantum annealers ². This is noticeable especially for problems that require bigger graphs resulting from higher precision— $(R \ge 3, N = 6)$, cf. Fig. 3(a)—or extra time points (N > 6, R = 2), cf. Fig. 3(b). Similar degradation of the solution quality with the increasing problem size has been observed, e.g., in Ref. [52, 53] in the context of problems requiring complete graphs, cf. Fig. 1.

The behavior, as mentioned above, is expected from an early stage device which is prone to errors. Their origins, however, are anything but straightforward to pinpoint precisely. In stark contrast, there is yet another source of errors that is related to the precision of J_{ij} , and h_i [54]. Those errors are believed to be predominant for the type of simulations introduced in

²Assuming sufficiently large precision of all A_{ij}

this work. Indeed, Fig. 4 shows the destructive (above all *not* monotonic) effect of the limited precision—r, of the problem coefficients \mathcal{A}_{ij} —on the solution. Beyond a certain threshold, neither the D-Wave annealer nor the aforementioned classical heuristics can reproduce the dynamics (i.e., oscillations) accurately.

5 Conclusions

In this article, we have proposed a parallel in time approach to simulate dynamical systems with the quantum annealing technology. Our results constitute, first and foremost, a proof of concept demonstrating how the first generation of quantum annealers can be employed to simulate the time evolution of simple (e.g. two-level) quantum systems. This task is a *priori* difficult for the current prototypical quantum computers which has been designed mostly to simulate static phenomena.

Furthermore, not only the Ising instances we have generated can be executed on the commercially available D-Wave annealers, but they can also be tested on: coherent Ising machines [24–28], the Floquet annealer [23], and the Fujitsu digital annealer [29] that celebrate all-to-all connectivity. This provides a practical "stress" test for those machines which can determine their usefulness in simulating various timedependent properties of physical systems.

Acknowledgments

All authors are thankful to Marek M. Rams and Jacek Dziarmaga for very fruitful discussions and comments. This work was supported by the National Science Centre (NCN, Poland) under Grant No. 2015/19/B/ST2/02856 (KJ), 2016/22/E/ST6/00062 (PG), 2016/23/B/ST3/00647 (AW), 2016/20/S/ST2/00152 (BG) and NCN together with European Union through QuantERA ERA-NET program 2017/25/Z/ST2/03028 (BG). BG acknowledges the Google Faculty Research Award 2018.We gratefully acknowledge the support of NVIDIA Corporation with the donation of the Titan V GPU used for this research.

References

- Feynman, R. P. There's Plenty of Room at the Bottom. *Caltech Eng. Sci.* 23, 22 (1960).
- [2] King, A. D., Carrasquilla, J., Raymond, J., Ozfidan, I., Andriyash, E., Berkley, A., Reis, M., Lanting, T., Harris, R., Altomare, F., et al. Observation of topological phenomena in a programmable lattice of 1,800 qubits. *Nature* 560, 456 (2018).
- [3] Harris, R., Sato, Y., Berkley, A. J., Reis, M., Altomare, F., Amin, M. H., Boothby, K., Bunyk,

P., Deng, C., Enderud, C., et al. Phase transitions in a programmable quantum spin glass simulator. *Science* **361**, 162 (2018).

- [4] Gardas, B., Dziarmaga, J., Zurek, W. H. & Zwolak, M. Defects in Quantum Computers. *Sci. Rep.* 8, 4539 (2018).
- [5] Kadowaki, T. & Nishimori, H. Quantum annealing in the transverse Ising model. *Phys. Rev. E* 58, 5355 (1998).
- [6] Gardas, B., Rams, M. M. & Dziarmaga, J. Quantum neural networks to simulate manybody quantum systems. *Phys. Rev. B* 98, 184304 (2018).
- [7] Kandala, A., Mezzacapo, A., Temme, K., Takita, M., Brink, M., Chow, J. M. & Gambetta, J. M. Hardware-efficient variational quantum eigensolver for small molecules and quantum magnets. *Nature* 549, 242 (2017).
- [8] Cervera-Lierta, A. Exact Ising model simulation on a quantum computer. *Quantum* 2, 114 (2018).
- [9] Lanting, T., Przybysz, A. J., Smirnov, A. Y., Spedalieri, F. M., Amin, M. H., Berkley, A. J., Harris, R., Altomare, F., Boixo, S., Bunyk, P., et al. Entanglement in a Quantum Annealing Processor. *Phys. Rev. X* 4, 021041 (2014).
- [10] McClean, J. R., Parkhill, J. A. & Aspuru-Guzik, A. Feynman's clock, a new variational principle, and parallel-in-time quantum dynamics. *Proc. Natl. Acad. Sci. U.S.A.* **110**, E3901 (2013).
- [11] Caha, L., Landau, Z. & Nagaj, D. Clocks in Feynman's computer and Kitaev's local Hamiltonian: Bias, gaps, idling, and pulse tuning. *Phys. Rev.* A 97, 062306 (2018).
- [12] Biamonte, J. D. & Love, P. J. Realizable Hamiltonians for universal adiabatic quantum computers. *Phys. Rev. A* 78, 012352 (2008).
- [13] Baffico, L., Bernard, S., Maday, Y., Turinici, G. & Zérah, G. Parallel-in-time molecular-dynamics simulations. *Phys. Rev. E* 66, 057701 (2002).
- [14] Ruprecht, D. Shared Memory Pipelined Parareal. in *Euro-Par 2017: Parallel Processing* edited by Rivera, F. F., Pena, T. F. & Cabaleiro, J. C. (Springer International Publishing, Cham, 2017) pp. 669–681.
- [15] Hill, M. D. & Marty, M. R. Amdahl's Law in the Multicore Era. *Comput. J.* 41, 33 (2008).
- [16] Shor, P. Polynomial-Time Algorithms for Prime Factorization and Discrete Logarithms on a Quantum Computer. *SIAM J. Sci. Statist. Comput.* 26, 1484 (1997).
- [17] Grover, L. K. Quantum Mechanics Helps in Searching for a Needle in a Haystack. *Phys. Rev. Lett.* **79**, 325 (1997).
- [18] Harrow, A. W., Hassidim, A. & Lloyd, S. Quantum Algorithm for Linear Systems of Equations. *Phys. Rev. Lett.* **103**, 150502 (2009).
- [19] Rabi, I. I. Space Quantization in a Gyrating Magnetic Field. *Phys. Rev.* 51, 652 (1937).

- [20] Kaluzny, Y., Goy, P., Gross, M., Raimond, J. M. & Haroche, S. Observation of Self-Induced Rabi Oscillations in Two-Level Atoms Excited Inside a Resonant Cavity: The Ringing Regime of Superradiance. *Phys. Rev. Lett.* **51**, 1175 (1983).
- [21] Brune, M., Schmidt-Kaler, F., Maali, A., Dreyer, J., Hagley, E., Raimond, J. M. & Haroche, S. Quantum Rabi Oscillation: A Direct Test of Field Quantization in a Cavity. *Phys. Rev. Lett.* **76**, 1800 (1996).
- [22] Barnes, E. & Das Sarma, S. Analytically Solvable Driven Time-Dependent Two-Level Quantum Systems. *Phys. Rev. Lett.* **109**, 060401 (2012).
- [23] Onodera, T., Ng, E. & McMahon, P. L. A quantum annealer with fully programmable all-toall coupling via Floquet engineering. Preprint at arXiv:math-ph/0409035 (2019).
- [24] Pierangeli, D., Marcucci, G. & Conti, C. Large-Scale Photonic Ising Machine by Spatial Light Modulation. *Phys. Rev. Lett.* **122**, 213902 (2019).
- [25] McMahon, P. L., Marandi, A., Haribara, Y., Hamerly, R., Langrock, C., Tamate, S., Inagaki, T., Takesue, H., Utsunomiya, S., Aihara, K., et al. A fully programmable 100-spin coherent Ising machine with all-to-all connections. *Science* **354**, 614 (2016).
- [26] Inagaki, T., Haribara, Y., Igarashi, K., Sonobe, T., Tamate, S., Honjo, T., Marandi, A., McMahon, P. L., Umeki, T., Enbutsu, K., et al. A coherent Ising machine for 2000-node optimization problems. *Science* **354**, 603 (2016).
- [27] Marandi, A., Wang, Z., Takata, K., Byer, R. L. & Yamamoto, Y. Network of time-multiplexed optical parametric oscillators as a coherent Ising machine. *Nat. Photonics* 8, 937 (2014).
- [28] Inagaki, T., Inaba, K., Hamerly, R., Inoue, K., Yamamoto, Y. & Takesue, H. Large-scale Ising spin network based on degenerate optical parametric oscillators. *Nat. Photonics* **10**, 415 (2016).
- [29] Aramon, M., Rosenberg, G., Valiante, E., Miyazawa, T., Tamura, H. & Katzgraber, H. G. Physics-inspired optimization for quadratic unconstrained problems using a digital annealer. *Front. Phys.* 7, 48 (2019).
- [30] Zurek, W. H. Decoherence, einselection, and the quantum origins of the classical. *Rev. Mod. Phys.* 75, 715 (2003).
- [31] Nielsen, M. A. & Chuang, I. L. Quantum Computation and Quantum Information: 10th Anniversary Edition (Cambridge University Press, Cambridge, UK, 2010).
- [32] Kosovtsov, Y. N. The Chronological Operator Algebra and Formal Solutions of Differential Equations. Preprint at arXiv:math-ph/0409035 (2004).
- [33] Iskakov, S. & Danilov, M. Exact diagonalization

library for quantum electron models. *Comput. Phys. Commun.* **225**, 128 (2018).

- [34] Hatano, N. & Suzuki, M. Finding Exponential Product Formulas of Higher Orders. in *Quan*tum Annealing and Other Optimization Methods edited by Das, A. & K. Chakrabarti, B. (Springer Berlin Heidelberg, Berlin, Heidelberg, 2005) pp. 37–68.
- [35] Alvermann, A. & Fehske, H. High-order commutator-free exponential time-propagation of driven quantum systems. J. Comput. Phys. 230, 5930 (2011).
- [36] Schollwöck, U. The density-matrix renormalization group. *Rev. Mod. Phys.* 77, 259 (2005).
- [37] Wanner, G. & Hairer, E. Solving ordinary differential equations II (Springer Berlin Heidelberg, 1996).
- [38] Tempel, D. G. & Aspuru-Guzik, A. The Kitaev– Feynman clock for open quantum systems. *New J. Phys.* 16, 113066 (2014).
- [39] Barahona, F. On the computational complexity of Ising spin glass models. J. Phys. A: Math. Gen. 15, 3241 (1982).
- [40] Lucas, A. Ising formulations of many NP problems. *Front. Phys.* 2, 5 (2014).
- [41] Di Wang, & Kleinberg, R. Analyzing quadratic unconstrained binary optimization problems via multicommodity flows. *Discrete Appl. Math.* 157, 3746 (2009).
- [42] Dattani, N. & Chancellor, N. Embedding quadratization gadgets on Chimera and Pegasus graphs. Preprint at arXiv:1901.07676v1 (2019).
- [43] Dattani, N., Szalay, S. & Chancellor, N. Pegasus: The second connectivity graph for largescale quantum annealing hardware. Preprint at arXiv:1901.07636 (2019).
- [44] Chang, C. C., Gambhir, A., Humble, T. S. & Sota, S. Quantum annealing for polynomial systems of equations. Preprint at arXiv:1812.06917v1 (2018).
- [45] Michael L Rogers, R. L. S. J. Floating-Point Calculations on a Quantum Annealer: Division and Matrix Inversion. Preprint at arXiv:1901.06526 (2019).
- [46] Avron, J. E. & Elgart, A. Adiabatic Theorem without a Gap Condition. *Commun. Math. Phys.* 203, 445 (1999).
- [47] Więckowski, A., Deffner, S. & Gardas, B. Disorder-assisted graph coloring on quantum annealers. *Phys. Rev. A* 100, 062304 (2019).
- [48] Gardas, B. & Deffner, S. Quantum fluctuation theorem for error diagnostics in quantum annealers. *Sci. Rep.* 8, 17191 (2018).
- [49] Choi, V. Minor-embedding in adiabatic quantum computation: I. The parameter setting problem. *Quantum Inf. Process.* 7, 193 (2008).
- [50] Rams, M. M., Mohseni, M. & Gardas, B. Heuris-

tic optimization and sampling with tensor networks. Preprint at arXiv:1811.06518 (2018).

- [51] CPLEX optimizer. https://www.ibm.com/ analytics/cplex-optimizer accessed: 2019-07-29.
- [52] King, A. D., Bernoudy, W., King, J., Berkley, A. J. & Lanting, T. Emulating the coherent Ising machine with a mean-field algorithm. Preprint at arXiv:1806.08422 (2018).
- [53] Hamerly, R., Inagaki, T., McMahon, P. L., Venturelli, D., Marandi, A., Onodera, T., Ng, E., Langrock, C., Inaba, K., Honjo, T., et al. Experimental investigation of performance differences between coherent ising machines and a quantum annealer. *Sci. Adv.* 5, eaau0823 (2019).
- [54] D-Wave System Documentation. https://docs. dwavesys.com/docs/latest/c_qpu_1.html accessed: 2019-09-08.