Pose Agnostic Cross-spectral Hallucination via Disentangling Independent Factors

Boyan Duan¹, Chaoyou Fu^{1,2}, Yi Li^{1,2}, Xingguang Song⁴, Ran He^{1,2,3}

¹NLPR&CRIPAC Institute of Automation, Chinese Academy of Sciences, China

²University of Chinese Academy of Sciences, China

³Center for Excellence in Brain Science and Intelligence Technology, CAS, China

⁴Central Media Technology Institute, Huawei Technology Co., Ltd., China

dby96@163.com, {chaoyou.fu, rhe}@nlpr.ia.ac.cn, yi.li@cripac.ia.ac.cn, songxingguang@huawei.com

Abstract

The cross-sensor gap is one of the challenges that arise much research interests in Heterogeneous Face Recognition (HFR). Although recent methods have attempted to fill the gap with deep generative networks, most of them suffered from the inevitable misalignment between different face modalities. Instead of imaging sensors, the misalignment primarily results from geometric variations (e.g., pose and expression) on faces that stay independent from spectrum. Rather than building a monolithic but complex structure, this paper proposes a Pose Agnostic Cross-spectral Hallucination (PACH) approach to disentangle the independent factors and deal with them in individual stages. In the first stage, an Unsupervised Face Alignment (UFA) network is designed to align the nearinfrared (NIR) and visible (VIS) images in a generative way, where 3D information is effectively utilized as the pose guidance. Thus the task of the second stage becomes spectrum transform with paired data. We develop a Texture Prior Synthesis (TPS) network to accomplish complexion control and consequently generate more realistic VIS images than existing methods. Experiments on three challenging NIR-VIS datasets verify the effectiveness of our approach in producing visually appealing images and achieving state-of-the-art performance in cross-spectral HFR.

Introduction

In real world systems, there are multiple imaging sensors in cameras. For example, near infrared (NIR) sensors work well in low lighting conditions and are widely used in night vision devices and surveillance cameras. Nevertheless, visible (VIS) images are much easier to capture, leading it to the most common type. Different sensors result in face appearance variations, which imposes a great challenge to precisely match face images in different light spectra. Face recognition with NIR images is an important task in computer vision. However, in most face recognition scenarios, the only available face templates are VIS images. And there lacks large-scale datasets with NIR faces for complex model learning, compared with the VIS face datasets. Therefore, it is significant to utilize both NIR and VIS images effectively and boost cross-spectral Heterogeneous Face Recognition (HFR).

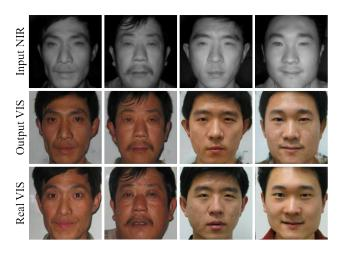


Figure 1: Synthesized results $(256 \times 256 \text{ resolution})$ of PACH. There are distinct pose deviations between the NIR images (1st row) and the VIS images (3rd row). PACH disentangles the independent factors in cross-spectral hallucination and produces realistic VIS images from NIR inputs.

To solve this problem, much efforts have been paid in past decades. These methods can be classified into three categories. The first contrives to learn domain-invariant features of faces in different domains, e.g., (Liu et al. 2012). The second category is projecting NIR images and VIS images into a common subspace, e.g., (Yi et al. 2007). Face generation (or hallucination) has raised as another popular trend, especially in recent years It converts an NIR image to a VIS image while keeping the identity of the face, and then applies recognition models to the generated VIS images. As an advantage, these methods exploit existing face recognition approaches trained with VIS images well in the last step.

However, there are still challenges regarding the generation based methods. The main challenge is that each pair of an NIR image and a VIS image (coming from the same person) in the training set are not exactly aligned, i.e. the misalignment issue. We exhibit some sample NIR-VIS pairs in Figure 1 as well as our generated VIS results. The reason is that the NIR and VIS images are usually captured in differ-

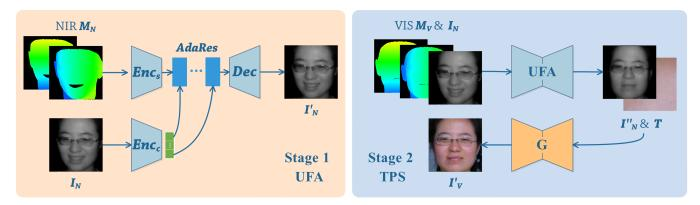


Figure 2: The schematic diagram of the Pose Agnostic Cross-spectral Hallucination (PACH). There are two stages in PACH, each having an individual duty. Unsupervised Face Alignment (UFA) in the 1st stage learns to rotate the input face I_N according to the given 3D guidance M_N . Texture Prior Synthesis (TPS) in the 2nd stage translates an NIR image to a VIS image based on the texture T.

ent scenarios involving imaging distances or environments. Most existing methods required aligned (or paired) data to train a decent model. But when confronting unaligned data, they tend to produce unsatisfying images, and the image resolution of the synthesized image is usually no more than 128×128 . Although (Yu et al. 2019) proposed to address the misalignment issue by learning attention from warped images, their generated results generally have similar skin color, which violates variations in reality and lacks personal textures. Moreover, their network is quite complex as well as with complicated data pre-processing.

In this paper, we propose a simple but effective solution against the misalignment problem in cross-spectral HFR, namely Pose Agnostic Cross-spectral Hallucination (PACH). The schematic diagram is presented in Figure 2. During the hallucination, procedures containing pose adjustment and spectrum transform are independent from each other. Instead of dealing with the blended factors together, PACH disentangles them and settle each in a individual stage. In the first stage, we design an Unsupervised Face Alignment (UFA) network to adjust the face pose according a 3D guidance. UFA is trained following an unsupervised principle of reconstructing the input image. Inspired by (Huang and Belongie 2017), UFA could naturally separate the style (or identity) and the content (or pose) of an NIR image. In the second stage, UFA has been well trained and stays unchanged. We use another 3D pose input (from a VIS image) to guide the pose adjustment of the NIR image. By this means, UFA generates the NIR image that is aligned with the VIS image. The aligned data produced by UFA simplifies the task of the second stage which becomes spectrum transform with paired data. To address the face texture problem, we develop a Texture Prior Synthesis (TPS) network that is able to control skin color and produces realistic results with personal textures. We train our network on the CASIA NIR-VIS 2.0 dataset, and evaluate it on three datasets including CASIA NIR-VIS 2.0, OULU-CASIA NIR-VIS and BUAA-VISNIR. Experimental results show that our method generates high-quality images as well as promotes HFR performance.

In summary, there are three main contributions in this work:

- 1. This paper proposes a novel solution to deal with data misalignment in cross-spectral HFR, namely Pose Agnostic Cross-spectral Hallucination (PACH). Since pose and spectrum are two independent factors, we suggest to disentangle the factors and settle them separately in different stages with relatively simpler networks.
- 2. There are two stages in PACH, each focusing on a certain factor. In the first stage, we design an Unsupervised Face Alignment (UFA) network to adjust face poses according to the 3D guidance and produce aligned NIR-VIS data. The second stage contains a Texture Prior Synthesis (TPS) network that accomplish complexion control and produces realistic VIS images for HFR.
- 3. Experiments on three NIR-VIS datasets are conducted and PACH achieves state-of-the-art performance in both visualization and recognition.

Related Work

NIR-VIS face recognition is an important problem that has been studied in recent years. Existing methods could be classified into three categories : image synthesis, common subspace learning and domain-invariant feature representation.

Image synthesis methods generate VIS images from NIR images such that the generated VIS images could be used to compared with the VIS image templates. Image synthesis was first used in a similar task: (Tang and Wang 2003) used this method to solve the sketch-photo recognition problem. (Juefei-Xu, Pal, and Savvides 2015) learned a mapping function between the NIR and VIS domains with a l_0 -Dictionary Based Approach. Recent methods have applied deep learning in the image synthesis process. (Lezama, Qiu, and Sapiro 2017) used a Convolutional Neural Network (CNN) to synthesis VIS image from NIR image in patches and then applied a low-rank embedding to further improve the result. Generative Adversarial Network (GAN) (Goodfellow et al. 2014) is also used in the field, (Song et al. 2018) proposed to use a framework based on Cycle-GAN for the image hallucination in NIR-VIS recognition. In addition, (Fu et al. 2019b) proposed a dual generation method that generates paired NIR-VIS images from noise to reduce the domain gap of HFR.

Feature representation methods aim to learn features that are robust and invariant in NIR and VIS domains. Traditional methods are based on hand-crafted local features. (Liao et al. 2009) applied Difference-of-Gaussian (DoG) filtering and Multi-scale Block Local Binary Patterns (MB-LBP) to get the feature representation. (Galoogahi and Sim 2012) used Local Radon Binary Pattern (LRBP) as the feature that is robust in two different modalities to tackle a similar task with Sketch-VIS recognition. (Gong et al. 2017) encoded face images into a common encoding model (which is a feature descriptor), and used a discriminant matching method to match images in different domains.

Subspace learning methods learn to project the NIR and VIS domains into a common subspace such that the projections of the same person images in two domains are similar in the subspace. (Yi et al. 2007) applied Canonical Correlation Analysis (CCA) learning in Linear Discriminant Analysis (LDA) subspace for the task. (Sharma and Jacobs 2011) used Partial Least Squares (PLS) to map heterogeneous face images from different modalities into a common subspace. (Huang et al. 2012) proposed regularized discriminative spectral regression to match heterogeneous face images in a subspace. (Kan et al. 2015) used Multi-view Discriminant Analysis (MvDA) approach to learn a discriminant common subspace.

Method

The goal of our method is to transfer a NIR image to the VIS one, which is expected to facilitate the performance of heterogeneous face recognition. However, on the one hand, the paired NIR and VIS images in heterogeneous face datasets, such as the CASIA NIR-VIS 2.0 dataset, are not aligned. There are inevitable differences in the pose and expression of the paired NIR-VIS images. The discrepancies between the pose and expression make it hard to synthesize VIS images from the paired NIR images. On the other hand, the diverse complexions of the VIS images in the CASIA NIR-VIS 2.0 dataset also brings challenges for photo-realistic face synthesis. In order to tackle the above problems, we explicitly divide the cross spectral face hallucination task as two independent stages: unsupervised face alignment and texture prior cross spectral synthesis. The first stage is proposed to align the pose and expression of the NIR images with the corresponding VIS images. After that, we can obtain the aligned paired NIR and VIS images for training. The second stage adopts the texture prior to help with the synthesis of VIS images in the complex scene. In the following subsections, the details of the above two stages are given respectively.

Unsupervised Face Alignment (UFA)

Inspired by the recent proposed StyleGAN (Karras, Laine, and Aila 2019) that utilizes the Adaptive Instance Normal-



Figure 3: Examples of face alignment on the CASIA NIR-VIS 2.0 dataset. There are large differences in the pose and expression of the paired NIR (the first row) and VIS (the third row) images. The aligned NIR (the second row) images obtained by our face alignment method have the same pose and expression with the VIS images.

ization (AdaIN) (Huang and Belongie 2017) to control the image styles, we propose an unsupervised face alignment method with AaIN to disentangle the facial shape and identity. The AdaIN is defined as:

$$AdaIN(z,\gamma,\beta) = \gamma\left(\frac{z-u(z)}{\sigma(z)}\right) + \beta.$$
(1)

where z is feature of the 'content' image (Huang et al. 2018). u(z) and $\sigma(z)$ denote the channel-wise mean and standard deviation of z. γ and β are the affine parameters that learned by a network. By controlling γ and β , the image style can be switched (Huang and Belongie 2017). In our face alignment task, the identity texture is equal to the 'style' in (Huang and Belongie 2017; Karras, Laine, and Aila 2019; Huang et al. 2018), and the facial shape is the 'content' in (Huang et al. 2018). Our unsupervised face alignment method is mainly based on the above analysis.

As shown in Fig. 2, our face alignment generator consists of a style encoder Enc_s , a content encoder Enc_c , several AdaIN residual blocks AdaRes and a decoder Dec. Encs is used to extract the style features of the input NIR image I_N , which are irrelevant with the facial shape information. The style features $Enc_s(I_N)$ is indeed the affine parameters γ and β in Eq. 1, which can decide the identity of the synthesized images. Enc_c is a facial shape extractor. The input of Enc_c is the UV map M_N (3D model), which gives the detailed facial shape of I_N . The shape features $Enc_c(M_N)$ is also independent with the style features $Enc_s(I_N)$. From Fig. 2 we can see that the pose and expression information of I_N are all contained in M_N . AdaRes are residual blocks with adaptive instance normalization. It is used to fuse the style features $Enc_s(I_N)$ and the shape features $Enc_c(M_N)$. The affine parameters γ and β of AdaRes are learned by the style encoder Enc_s . Dec transfers the fused features $AdaRes(Enc_s(I_N), Enc_c(M_N))$ to the image space, outputting the NIR image I'_N . The loss functions of this stage are introduced as bellow.

Reconstruction Loss. As mentioned above, our face alignment method is unsupervised, which is reflected in the fact that we only reconstruct the input image without any other supervision. The output image I'_N is required to keep consistent with the input image I_N , which is implemented by a L1 loss:

$$\mathcal{L}_{\text{rec}} = |Dec(AdaRes(Enc_s(I_N), Enc_c(M_N))) - I_N|.$$
(2)

Identity Preserving Loss. The reconstructed NIR image I'_N should be consistent with the ground truth not only at the image space, but also at the feature semantic space. Inspired by (Hu et al. 2018; Fu et al. 2019a), we begin with introducing an identity preserving network D_{ip} to extract the identity features $D_{ip}(I_N)$ and $D_{ip}(I'_N)$ respectively. Note that D_{ip} is a pre-trained LightCNN-29 (Wu et al. 2018) and $D_{ip}(.)$ means the output of the last fully connected layer of D_{ip} . Then, the feature distance between $D_{ip}(I_N)$ and $D_{ip}(I'_N)$ is constrained by a L2 loss:

$$\mathcal{L}_{\rm ip} = ||D_{ip}(I_N') - D_{ip}(I_N)||_2. \tag{3}$$

Adversarial Loss. In order to improve the visual quality of the reconstructed images, we add a discriminator D to perform adversarial learning (Goodfellow et al. 2014) with the face alignment generator:

$$\mathcal{L}_{adv} = \mathbb{E}_{I_{N} \sim P(I_{N})} \left[\log D(I_{N}) \right] \\ + \mathbb{E}_{I_{N}^{'} \sim P(I_{N}^{'})} \left[\log(1 - D(I_{N}^{'})) \right].$$
(4)

Overall Loss. The overall loss in the unsupervised face alignment stage is the weighted sum of the above losses:

$$\mathcal{L}_{ufa} = \lambda_1 \mathcal{L}_{rec} + \lambda_2 \mathcal{L}_{ip} + \lambda_3 \mathcal{L}_{adv}.$$
 (5)

where λ_1 , λ_2 and λ_3 are trade-off parameters. The face alignment generator (including Enc_s , Enc_c , AdaRes and Dec) and the discriminator D are trained alternatively to play the min-max game (Goodfellow et al. 2014).

Texture Prior Synthesis (TPS)

After training the face alignment generator, we align the input NIR image with the target VIS image by changing the UV map. That is, replacing the UV map of the input NIR image with the UV map of the target VIS image. In this way, we obtain the aligned paired NIR-VIS training images $I''_N =$ $Dec(AdaRes(Enc_s(I_N), Enc_c(M_V)))$ and I_V , as shown in Fig. 3.

The complexions of all NIR images in the CASIA NIR-VIS 2.0 dataset are unified, while the complexions of VIS images are diverse. The diverse complexions will affect the performance of traditional image to image translation methods (Isola et al. 2017; Zhu et al. 2017). Because the NIR to VIS translation is essentially a 'one to many' problem, i.e.,




Figure 4: The results of changing prior textures. The top left is the input NIR image. The rest VIS images are all synthesized under different prior textures. For each synthesized VIS image, the lower right corner is the corresponding prior texture.

one NIR complexion to multiple VIS complexions. However, traditional image to image translation methods are only applicable to 'one to one' problems.

Based on the above analysis, we propose a texture prior cross spectral synthesis method. We adopt a prior texture to guide the NIR to VIS translation process. Specifically, this prior texture is cropped from the target VIS image, which indicates the complexion of the VIS image. Then, the prior texture is concatenated with the input NIR image as a new input to be fed to the generator. By the cross spectral synthesis generator G, we obtain $I'_V = G(I''_N, T)$, where T is the cropped texture of the target VIS image I_V . The involved losses in this stage are listed as follows.

Pixel Loss. Since the aligned NIR image I''_N has the same facial shape with I_V , we can use the direct pixel-wise supervision to train the NIR to VIS translation network G. The pixel loss with the texture prior defines the differences between the synthesized $I'_V = G(I''_N, T)$ and the target I_V is formulated as:

$$\mathcal{L}_{\text{pix}} = |G(I_N'', T) - I_V|.$$
(6)

Total Variation Regularization. The synthesized images are easily to get artifacts (Radford, Metz, and Chintala 2016) in the training process, which will affect the visual quality. In order to reduce the artifacts, following (Hu et al. 2018), we also introduce a total variation regularization loss (Johnson, Alahi, and Fei-Fei 2016):

$$\mathcal{L}_{\text{tv}} = \sum_{c=1}^{C} \sum_{w,h=1}^{W,H} |G(I_N^{''},T)_{w+1,h,c} - G(I_N^{''},T)_{w,h,c}| + |G(I_N^{''},T)_{w,h+1,c} - G(I_N^{''},T)_{w,h,c}|.$$
(7)

where W and H denote the width and height of the generated image, respectively.

In addition, we also use an identity preserving loss \mathcal{L}_{ip} and an adversarial loss \mathcal{L}_{adv} in this stage. Both of these two losses are same with Eq. (2) and Eq. (3), except for replacing I'_N with I'_V . The discriminator D of the adversarial loss is retrained from random initialization in this stage.

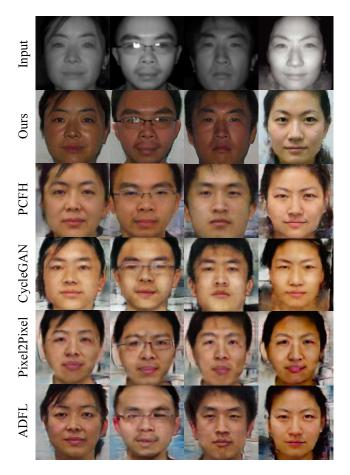


Figure 5: The comparison results of different methods on the CASIA NIR-VIS 2.0 dataset.

Overall Loss. The overall loss of the texture prior synthesis stage is the sum of above losses:

$$\mathcal{L}_{tps} = \alpha_1 \mathcal{L}_{pix} + \alpha_2 \mathcal{L}_{tv} + \alpha_3 \mathcal{L}_{ip} + \alpha_4 \mathcal{L}_{adv}.$$
(8)

where $\alpha_1, \alpha_2, \alpha_3$ and α_4 are all trade-off parameters.

Experiments

In this section, we evaluate our proposed approach against state-of-the-art methods on three widely employed NIR-VIS face datasets, including the CASIA NIR-VIS 2.0 dataset (Li et al. 2013), the Oulu-CASIA NIR-VIS dataset (Chen et al. 2009) and the BUAA-VisNir face dataset (Huang, Sun, and Wang 2012). We first introduce these three datasets and the testing protocols. Then, experimental details are given. Finally, qualitative and quantitative experimental results are reported to demonstrate the effectiveness of our approach.

Datasets and Protocols

The CASIA NIR-VIS 2.0 **dataset** (Li et al. 2013) is a public available challenging NIR-VIS heterogeneous face dataset with largest number of images. It consists of 725 subjects, and the number of VIS images for each subject ranges from 1 to 22, the number of NIR images for each subject ranges

from 5 to 50. The images in this dataset contain diverse variations, such as different expressions, poses, background and lighting conditions. The NIR and VIS images of each subject are not aligned. We follow the protocol of (Wu et al. 2019) to split the training and testing set, all of which contain 10-fold experimental settings. For each setting, 2, 500 VIS images and 6, 100 NIR images from about 360 subjects are used as the training set. The probe set is composed of over 6, 000 NIR images from 358 subjects. The gallery set contains 358 VIS images from the same subjects. Note that, we also follow the generation protocol of (Yu et al. 2019). That is, the qualitative and quantitative results are all obtained from the first fold. The Rank-1 accuracy, verification rate (VR)@ false accept rate (FAR) = 1% and VR@FAR = 0.1% are reported for comparisons.

The BUAA-VisNir face dataset (Chen et al. 2009) has images from 150 subjects with 40 images per subject (containing 13 VIS-NIR pairs and 14 VIS images). A total of 900 images from 50 subjects are chosen as the training set and the remaining 100 subjects are the testing set. According to (Yu et al. 2019), we train our model on the first fold of the CASIA NIR-VIS 2.0 dataset, and directly test it on the testing set of the BUAA-VisNir face dataset. The Rank-1 accuracy, VR@FAR = 1% and VR@FAR = 0.1% are reported.

The Oulu-CASIA NIR-VIS dataset (Huang, Sun, and Wang 2012) consists of 80 identities with 6 different expressions. Following the protocols of (Wu et al. 2019), 20 identities are selected as the training set, and another 20 identities are selected as the testing set. Each identity contains 48 NIR images and 48 VIS images. For the testing set, all the NIR images are used as the probe set and all the VIS images are the gallery set. Similarly, we train our model on the CASIA NIR-VIS 2.0 dataset and test it on the Oulu-CASIA NIR-VIS dataset. The Rank-1 accuracy, VR@FAR = 1% and VR@FAR = 0.1% are reported.

Experimental Details

All images in the heterogeneous datasets are aligned to 144×144 and center cropped to 128×128 . In addition, we also align and crop 256×256 resolution images on the CA-SIA NIR-VIS 2.0 dataset for high-resolution face synthesis. In the training stage, a 15×15 patch is cropped from the facial cheek of the VIS image and then resized to 128×128 as the prior texture. The prior textures are randomly given in the testing stage. We use the method (Booth and Zafeiriou 2014) to calculate the UV map. It can adequately represent facial shapes, as shown in Fig. 2. LightCNN-29 (Wu et al. 2018) is employed as the feature extractor that has been pre-trained on the MS-Celeb-1M dataset (Guo et al. 2016). Meanwhile, it is also used as the basic recognition network. Adam is used as the optimization and the learning rate is fixed to 2e-4. The batch size is set to 64. The tradeoff parameters λ_1 , λ_2 and λ_3 in Eq. 5 are set to 1, 50, 1.5 respectively. $\alpha_1, \alpha_2, \alpha_3$ and α_4 in Eq. 8 are set to 1, 25, 0.75 and 1e-5 respectively. All parameters are set to balance the magnitude of each loss function.

Table 1: Comparisons on the 1-fold of the CASIA NIR-VIS 2.0 dataset.

Method	Rank-1	VR@FAR=1%	VR@FAR=0.1%
LightCNN-29	96.84	99.10	94.68
Pixel2Pixel	22.13	39.22	14.45
CycleGAN	87.23	93.92	79.41
Ours	99.00	99.61	98.51

Table 2: Comparisons on the 10-fold of the CASIA NIR-VIS 2.0 dataset.

Method	Rank-1	VR@FAR=1%	VR@FAR=0.1%
VGG	62.1 ± 1.88	71.0 ± 1.25	39.7 ± 2.85
TRIVET	95.7 ± 0.52	98.1 ± 0.31	91.0 ± 1.26
LightCNN-29	96.7 ± 0.23	98.5 ± 0.64	94.8 ± 0.43
IDR	97.3 ± 0.43	98.9 ± 0.29	95.7 ± 0.73
ADFL	98.2 ± 0.34	99.1 ± 0.15	97.2 ± 0.48
PCFH	98.8 ± 0.26	99.6 ± 0.08	97.7 ± 0.26
Ours	$\textbf{98.9} \pm \textbf{0.19}$	$\textbf{99.6} \pm \textbf{0.10}$	$\textbf{98.3} \pm \textbf{0.21}$

Comparisons

Results on the CASIA NIR-VIS 2.0 **dataset.** We first compare the qualitative results of our method with other generation methods, including Pixel2Pixel (Isola et al. 2017), CycleGAN (Zhu et al. 2017), ADFL (Song et al. 2018) and PCFH (Yu et al. 2019), on the 1-fold of the CA-SIA NIR-VIS 2.0 dataset. The visual comparisons are presented in Fig. 5. All the compared generated images of other methods come from (Yu et al. 2019).

For Pixel2Pixel and CycleGAN, the pose and expression of the generated VIS images are not completely consistent with the input NIR images. For example, the mouth shape of the third synthesized VIS image of CycleGAN is different from the mouth of the input NIR image. The facial size of the first synthesized VIS image of Pixel2Pixel is smaller than the input NIR image. We argue that the reason behind these phenomena is the unaligned paired training data with large pose and expression variants. The unaligned paired training data make it hard to obtain direct pixel-to-pixel supervision, whether for Pixel2Pixel or CycleGAN. As a result, the generated VIS images are unsatisfactory. ADFL is mainly based on CycleGAN, leading to the similar visual problems. PCFH utilizes complex attention warping way to alleviate the unaligned problem and thus gets better results. However, the generated images still have huge gap with the real ones, which is mainly reflected in the complexion. It is obvious that our method outperforms all other generation methods. The generated VIS images not only maintain the facial pose and expression of the input NIR images, but also have more realistic textures. The pose and expression consistency of our method owes to the proposed face alignment stage, which creates aligned paired training data. As shown in Fig. 3, the aligned NIR images have the same pose and expression with the VIS ones. Benefited from the developed prior texture synthesis stage, the generated images of our method can be more realistic than other methods, which will be further studied in the following ablation study.

In Table. 1, following (Yu et al. 2019), we report the

Table 3: Comparisons on the BUAA-VisNir face dataset.

Method	Rank-1	VR@FAR=1%	VR@FAR=0.1%
KDSR	83.0	86.8	69.5
TRIVET	93.9	93.0	80.9
IDR	94.3	93.4	84.7
ADFL	95.2	95.3	88.0
LightCNN-29	93.5	95.4	86.7
PCFH	98.4	97.9	92.4
Ours	98.6	98.0	93.5

Table 4: Comparisons on the Oulu-CASIA NIR-VIS dataset.

Method	Rank-1	VR@FAR=1%	VR@FAR=0.1%
KDSR	66.9	56.1	31.9
TRIVET	92.2	67.9	33.6
IDR	94.3	73.4	46.2
ADFL	95.5	83.0	60.7
LightCNN-29	96.9	93.7	79.4
PCFH	100	97.7	86.6
Ours	100	97.9	88.2

quantitative comparison results with the Pixel2Piexl, Cycle-GAN and the baseline LightCNN-29 on the first-fold of the CASIA NIR-VIS 2.0 dataset. We can see that our method performs better than the baseline LightCNN-29. Rank-1 , VR@FAR=1% and VR@FAR=0.1% are improved from 96.84 to 99.0, 99.1 to 99.61 and 94.68 to 98.51, respectively. It proves that our method can indeed improve the recognition performance by translating NIR images to VIS images. This translation manner is expected to reduce the domain gap between NIR and VIS images. On the contrary, compared with the baseline LightCNN-29, other generation methods, such as Pixel2Pixel and CycleGAN, result in worse recognition performance. This degradation may be caused by the terrible image quality, as shown in Fig. 5.

In addition, we also conduct experiments on more folds of the CASIA NIR-VIS 2.0 dataset, the results are tabulated in Table. 2. Except for the LightCNN-29, the compared methods also contain VGG (Parkhi et al. 2015), TRIVET (Liu et al. 2016), IDR (He et al. 2017), ADFL (Song et al. 2018) and PCFH (Yu et al. 2019). Our method gets the best results on all the Rank-1, VR@FAR=1% and VR@FAR=0.1% recognition indicators. In particular, VR@FAR=0.1% is improved from the state-of-the-art 97.7 (PCFH) to 98.3.

Results on the BUAA-VisNir face dataset. We further compare our proposed method with LightCNN-29, KDSR (Huang et al. 2012), VGG, TRIVET, IDR, ADFL and PCFH on the BUAA-VisNir face dataset. The results are shown in Table. 3. Among them, LightCNN-29 and PCFH are two crucial benchmarks. The results of LightCNN-29 are obtained by matching the plain NIR and VIS images in the dataset. Our approach outperforming it demonstrates the validity of synthesizing photo-realistic VIS images from NIR images. As for PCFH, it has improved the merits significantly comparing with previous methods. We can observe that our method obtains the best recognition performance on the BUAA-VisNir face dataset. Compared with the state-of-the-art method PCFH, our method gains 1.1%

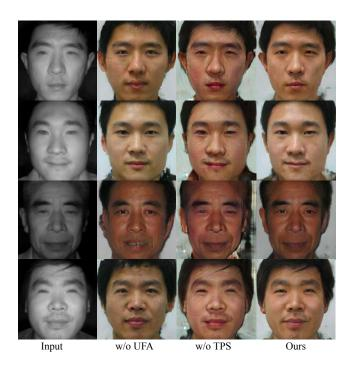


Figure 6: The synthesis results of our method and its two variants on the CASIA NIR-VIS 2.0 dataset.

on VA@FAR=0.1%. The improvements against PCFH are quite gratifying and promising, since it suggests the importance of realistic textures.

Results on the Oulu-CASIA NIR-VIS dataset. The comparison results with KDSR, TRIVET, IDR, ADFL, LighCNN-29 and PCFH on the Oulu-CASIA NIR-VIS dataset are tabulated in Table. 4. It is obvious that our method outperforms the state-of-the-art method such as PCFH by a large margin. For instance, the VR@FAR=0.1% is improved from 86.6 to 88.2 on the BUAA-VisNir face dataset. Since PCFH has accomplished rather striking results in Rank-1 and VR@FAR=1%, it is impressive to gain the improvements. The experimental results demonstrate that our method can reduce the domain discrepancy between the NIR and VIS images better.

Ablation Study

PACH disentangles the pose factor and the spectrum information in cross-spectral hallucination and accomplish the transformation from NIR images to VIS images in a twostage way. The first stage contains a UFA network to adjust the face pose in NIR images and generates aligned data for the second stage. In the second stage, there is a TPS network that focus on the NIR-VIS transformation, integrating texture priors. In this subsection, we study the roles of the two main components (UFA and TPS) of our method and report both the qualitative results and quantitative results for better comparison.

Fig. 6 presents the visual comparisons between our method and its two variants. It is obvious that our method has the best visual results. Without pose alignment (UFA),

Table 5: Ablation study on the CASIA NIR-VIS 2.0 dataset.

Method	Rank-1	VR@FAR=1%	VR@FAR=0.1%
w/o UFA	35.76	43.53	21.36
w/o TPS	86.56	90.64	81.67
Ours	99.00	99.61	98.51

the generated images are blurred, especially for the facial edges. For example, the cheek of the first generated VIS image is not consistent with the input NIR image. This may be caused by the unaligned paired data, leading to a lack of pixel to pixel supervision in the training process. Without the prior texture (TPS), the generated images look unrealistic. The complexions of subjects in the CASIA NIR-VIS 2.0 dataset are various, which brings challenges for image translation. Our prior texture provides a complexion simulation mechanism in the training process, helping with synthesizing realistic facial texture. Moreover, Fig. 4 shows the generated results under different prior textures. The complexions of generated results change with the color of prior texture, which demonstrates the controllability of the complexion.

Table. 5 tabulates the quantitative recognition results of different variants. We can see that the recognition performance will decrease if any component is not used, suggesting that each component of our method is useful. Especially, the Rank-1 accuracy drops significant when the the pose alignment module is removed. This demonstrates the essential role of pose alignment for effective image translation.

Conclusion

To deal with the misalignment problem in cross-spectral Heterogeneous Face Recognition (HFR), this paper proposed to disentangle the pose factor and the spectrum information and settle them in individual stages. The first stage focused on the pose factor. We designed an Unsupervised Face Alignment (UFA) network to make the pose in a near-infrared (NIR) image similar to the pose in the corresponding visible (VIS) image. Then we acquired aligned data to train a superior generator to transform NIR images to VIS images. The second stage was in charge of the transformation. To improve the reality of the generated results, we developed a Texture Prior Synthesis (TPS) network and produced VIS images with different complexion cases, which has been proved to facilitate cross-spectral HFR performance. We conducted experiments on three NIR-VIS databases and achieved state-of-the-art results in visual effects and quantitative comparisons.

References

Booth, J., and Zafeiriou, S. 2014. Optimal uv spaces for facial morphable model construction. In *ICIP*.

Chen, J.; Yi, D.; Yang, J.; Zhao, G.; Li, S. Z.; and Pietikainen, M. 2009. Learning mappings for face synthesis from near infrared to visual light images. In *CVPR*.

Fu, C.; Hu, Y.; Wu, X.; Wang, G.; Zhang, Q.; and He, R. 2019a. High fidelity face manipulation with extreme pose and expression. *arXiv preprint arXiv:1903.12003*.

Fu, C.; Wu, X.; Hu, Y.; Huang, H.; and He, R. 2019b. Dual variational generation for low-shot heterogeneous face recognition. In *NeurIPS*.

Galoogahi, H. K., and Sim, T. 2012. Face sketch recognition by local radon binary pattern: Lrbp. In *ICIP*.

Gong, D.; Li, Z.; Huang, W.; Li, X.; and Tao, D. 2017. Heterogeneous face recognition: A common encoding feature discriminant approach. *TIP*.

Goodfellow, I.; Pouget-Abadie, J.; Mirza, M.; Xu, B.; Warde-Farley, D.; Ozair, S.; Courville, A.; and Bengio, Y. 2014. Generative adversarial nets. In *NeurIPS*.

Guo, Y.; Zhang, L.; Hu, Y.; He, X.; and Gao, J. 2016. Ms-celeb-1m: A dataset and benchmark for large-scale face recognition. In *ECCV*.

He, R.; Wu, X.; Sun, Z.; and Tan, T. 2017. Learning invariant deep representation for nir-vis face recognition. In *AAAI*.

Hu, Y.; Wu, X.; Yu, B.; He, R.; and Sun, Z. 2018. Pose-guided photorealistic face rotation. In *CVPR*.

Huang, X., and Belongie, S. 2017. Arbitrary style transfer in real-time with adaptive instance normalization. In *ICCV*.

Huang, X.; Lei, Z.; Fan, M.; Wang, X.; and Li, S. Z. 2012. Regularized discriminative spectral regression method for heterogeneous face matching. *TIP*.

Huang, X.; Liu, M.-Y.; Belongie, S.; and Kautz, J. 2018. Multimodal unsupervised image-to-image translation. In *ECCV*.

Huang, D.; Sun, J.; and Wang, Y. 2012. The buaa-visnir face database instructions. *Technical report*.

Isola, P.; Zhu, J.-Y.; Zhou, T.; and Efros, A. A. 2017. Imageto-image translation with conditional adversarial networks. In *CVPR*.

Johnson, J.; Alahi, A.; and Fei-Fei, L. 2016. Perceptual losses for real-time style transfer and super-resolution. In *ECCV*.

Juefei-Xu, F.; Pal, D. K.; and Savvides, M. 2015. Nir-vis heterogeneous face recognition via cross-spectral joint dictionary learning and reconstruction. In *CVPR workshops*.

Kan, M.; Shan, S.; Zhang, H.; Lao, S.; and Chen, X. 2015. Multi-view discriminant analysis. *TPAMI*.

Karras, T.; Laine, S.; and Aila, T. 2019. A style-based generator architecture for generative adversarial networks. In *CVPR*.

Lezama, J.; Qiu, Q.; and Sapiro, G. 2017. Not afraid of the dark: Nir-vis face recognition via cross-spectral hallucination and low-rank embedding. In *CVPR*.

Li, S.; Yi, D.; Lei, Z.; and Liao, S. 2013. The casia nir-vis 2.0 face database. In *CVPR workshops*.

Liao, S.; Yi, D.; Lei, Z.; Qin, R.; and Li, S. Z. 2009. Heterogeneous face recognition from local structures of normalized appearance. In *ICB*.

Liu, S.; Yi, D.; Lei, Z.; and Li, S. Z. 2012. Heterogeneous face image matching using multi-scale features. In *ICB*.

Liu, X.; Song, L.; Wu, X.; and Tan, T. 2016. Transferring deep representation for nir-vis heterogeneous face recognition. In *ICB*.

Parkhi, O. M.; Vedaldi, A.; Zisserman, A.; et al. 2015. Deep face recognition. In *BMVC*.

Radford, A.; Metz, L.; and Chintala, S. 2016. Unsupervised representation learning with deep convolutional generative adversarial networks. In *ICLR*.

Sharma, A., and Jacobs, D. W. 2011. Bypassing synthesis: Pls for face recognition with pose, low-resolution and sketch. In *ICCV*.

Song, L.; Zhang, M.; Wu, X.; and He, R. 2018. Adversarial discriminative heterogeneous face recognition. In *AAAI*.

Tang, X., and Wang, X. 2003. Face sketch synthesis and recognition. In *ICCV*.

Wu, X.; He, R.; Sun, Z.; and Tan, T. 2018. A light cnn for deep face representation with noisy labels. *TIFS*.

Wu, X.; Huang, H.; Patel, V. M.; He, R.; and Sun, Z. 2019. Disentangled variational representation for heterogeneous face recognition. In *AAAI*.

Yi, D.; Liu, R.; Chu, R.; Lei, Z.; and Li, S. Z. 2007. Face matching between near infrared and visible light images. In *ICB*.

Yu, J.; Cao, J.; Li, Y.; Jia, X.; and He, R. 2019. Posepreserving cross-spectral face hallucination. In *IJCAI*.

Zhu, J.-Y.; Park, T.; Isola, P.; and Efros, A. A. 2017. Unpaired image-to-image translation using cycle-consistent adversarial networks. In *ICCV*.