Cost-aware Multi-objective Bayesian optimisation

Majid Abdolshah, Alistair Shilton, Santu Rana, Sunil Gupta, Svetha Venkatesh

Applied Artificial Intelligence Institute (A²I²), Deakin University {majid, alistair.shilton, santu.rana, sunil.gupta, svetha.venkatesh}@deakin.edu.au

Abstract

The notion of "expense" in Bayesian optimisation generally refers to the uniformly expensive cost of function evaluations over the whole search space. However, in some scenarios, the cost of evaluation for black-box objective functions is non-uniform since different inputs from search space may incur different costs for function evaluations. We introduce a cost-aware multi-objective Bayesian optimisation with nonuniform evaluation cost over objective functions by defining cost-aware constraints over the search space. The costaware constraints are a sorted tuple of indexes that demonstrate the ordering of dimensions of the search space based on the user's prior knowledge about their cost of usage. We formulate a new multi-objective Bayesian optimisation acquisition function with detailed analysis of the convergence that incorporates this cost-aware constraints while optimising the objective functions. We demonstrate our algorithm based on synthetic and real-world problems in hyperparameter tuning of neural networks and random forests.

Introduction

Bayesian optimisation is a well-known algorithm for optimising black-box and expensive to evaluate functions. Multi-objective Bayesian optimisation is a generalised form with multiple conflicting objectives to be optimised simultaneously (Khan, Goldberg, and Pelikan 2002). In such scenarios, the optimiser is seeking for a set of Pareto optimal outcomes often called the Pareto front. Finding Pareto front is an expensive procedure. The notion of *expense* in single/multi-objective Bayesian optimisation refers to uniform cost of function evaluations. In some real-world situations, however, the cost of function evaluation may not be uniform because of differential costs across inputs in the search space.

As an example, consider designing steel using Nickel and Chromium as two key minority (< 20%) ingredients in the mix where the rest is Iron. We may consider this differential component cost: "Nickel is very expensive compared to Chromium" and we would like to find steel with high yield strength. A plain Bayesian optimisation will progress without awareness of the costs and may sample anywhere in the

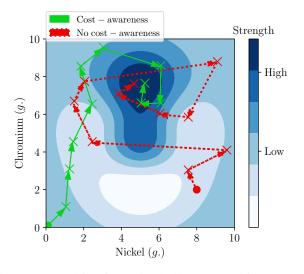


Figure 1: Searching for optimal alloy composition to maximise strength, given component Nickel is more expensive than Chromium. Optimisation paths with and without costawareness are shown. "•" are initial observation and "×" indicates the remaining points.

search space. The judicious approach is to start with small amounts of the expensive component (Nickel) initially and gradually increase it if the user is not satisfied with solutions obtained with higher quantities of the cheaper component (Chromium). The optimisation path in a single-objective case with and without awareness of costs is shown in Figure 1. Both paths found the optimum, but the cost-aware path uses a much lower amount of Nickel (32.1 g) compared to the vanilla option with no cost-awareness (54.1 g).

Such non-uniform cost of function evaluation has not been investigated in the context of Bayesian optimisation. The closest related works investigate budget constraints leading to the need to find solutions within specified number of iterations (Hoffman, Shahriari, and Freitas 2014; Lam, Willcox, and Wolpert 2016; Li and Yao 2019). This problem is quite different and the solutions do not translate.

Copyright © 2020, Association for the Advancement of Artificial Intelligence (www.aaai.org). All rights reserved.

There are studies based on evolutionary methods related to cost-effective search space optimisation but these are out of the context in Bayesian optimisation and our proposed problem since their precise definition of cost vary for each case of study such as cache allocation and assignment review (Li et al. 2017; Wang et al. 2017).

To formalise this notion of non-uniform evaluation cost of objective functions, we define a new constraint on the search space (independent of the objective space) based on user's prior knowledge . This knowledge is of the form: "dimension i of the search space is more expensive than dimension j". We term these as cost-aware preferences over the input domain. Our goal is to formulate a solution to incorporate non-uniform cost of functions evaluation through a Costaware Multi-objective Bayesian Optimisation (CA-MOBO) acquisition function. Our motivation follows:

- 1. Initial optimiser suggestions should avoid expensive inputs in search space since a desirable solution may be possible with a cheaper combination of inputs - as an example, Figure 1 shows a cost-aware optimiser starting from a cheap combination.
- 2. As optimisation progresses, the influence of cost-aware constraints must diminish to ensure the optimiser is able to eventually find all Pareto front solutions.

Our proposed acquisition function has two criteria: Chebyshev scalarisation for objective functions to ensure the solutions satisfy Pareto optimality, and a cost function as a component of the acquisition function that incorporates the user's prior knowledge of the search space. Our algorithm (CA-MOBO) favors solutions that comply with the costaware constraints whilst finding "good" quality solutions in the optimisation process.

Our main contributions are:

- Construction of a new Bayesian optimisation framework to incorporate non-uniform cost of function evaluations;
- Design of a new acquisition function that scales linearly with the number of objective functions. This is significant as comparing to hypervolume based methods, this algorithm is able to tackle many-objective problems;
- Definition of regret for this problem, and theoretical proof that it is upper bounded; and,
- Demonstration of the method on real and synthetic experiments.

Notation

 $\mathbb{Z}_+ = \{1, 2, ...\}, \mathbb{Z}_n = \{0, 1, ..., n-1\}, \text{ and } \mathbb{Z}_n^+ = \{1, 2, ..., n\}. \mathbb{X}$ is the search space, \mathbb{D} is the set of observations and \mathbb{R} is the set of real numbers. $|\mathbb{X}|$ is the cardinality of the set \mathbb{X} . Tuples (ordered sets) are denoted $\mathcal{A}, \mathcal{B}, \mathcal{C}, ...$ Column vectors are bold lower case $\mathbf{a}, \mathbf{b}, \mathbf{c}, ...$ and matrices bold upper case $\mathbf{A}, \mathbf{B}, \mathbf{C}, ...$ Element *i* of vector \mathbf{a} is a_i , and element *i*, *j* of matrix \mathbf{A} is $A_{i,j}$ (all indexed i, j = 1, 2, ...).

Background

Gaussian Processes

We briefly review Gaussian process (GP) (Rasmussen and Williams 2006). Given that $\mathbb{X} \subset \mathbb{R}^N$ is compact, a Gaussian process $\mathcal{GP}(\mu, K)$ is a distribution on the function space $f : \mathbb{X} \to \mathbb{R}$ defined by mean $\mu : \mathbb{X} \to \mathbb{R}$ (assumed zero without loss of generality) and kernel (covariance) K : $\mathbb{X} \times \mathbb{X} \to \mathbb{R}$. If $f(\mathbf{x}) \sim \mathcal{GP}(0, K(\mathbf{x}, \mathbf{x}'))$ then the posterior of f given $\mathbb{D} = \{(\mathbf{x}_j, y_j) \in \mathbb{R}^N \times \mathbb{R} | y_j = f(\mathbf{x}_j) + \epsilon, \epsilon \sim \mathcal{N}(0, \sigma_{noise}^2), j \in \mathbb{Z}_N^+\}$ is $f(\mathbf{x}) | \mathbb{D} \sim \mathcal{N}(\mu(\mathbf{x}), \sigma^2(\mathbf{x}, \mathbf{x}'))$, where:

$$\mu \left(\mathbf{x} \right) = \mathbf{k}^{\mathrm{T}} \left(\mathbf{x} \right) \left(\mathbf{K} + \sigma_{noise}^{2} \mathbf{I} \right)^{-1} \mathbf{y}$$

$$\sigma^{2} \left(\mathbf{x}, \mathbf{x}' \right) = K \left(\mathbf{x}, \mathbf{x}' \right) - \mathbf{k}^{\mathrm{T}} \left(\mathbf{x} \right) \left(\mathbf{K} + \sigma_{noise}^{2} \mathbf{I} \right)^{-1} \mathbf{k} \left(\mathbf{x}' \right)$$

(1)

and $\mathbf{y}, \mathbf{k}(\mathbf{x}) \in \mathbb{R}^{|\mathbb{D}|}, \mathbf{K} \in \mathbb{R}^{|\mathbb{D}| \times |\mathbb{D}|}, k(\mathbf{x})_j = K(\mathbf{x}, \mathbf{x}_j), K_{jk} = K(\mathbf{x}_j, \mathbf{x}_k)$. Typically in Bayesian optimisation, the black-box, expensive to evaluate objective function is modeled as a draw from a Gaussian process.

Multi-Objective Optimisation

Multi-objective Optimisation (MOO) problem is defined as:

$$\operatorname{argmax}_{\mathbf{x}\in\mathbb{X}}\mathbf{f}\left(\mathbf{x}\right) \tag{2}$$

where the components of $\mathbf{f} : \mathbb{X} \subset \mathbb{R}^N \to \mathbb{Y} \subset \mathbb{R}^M$ represent the M distinct objectives $f_i : \mathbb{X} \to \mathbb{R}$. \mathbb{X} and \mathbb{Y} are called design space and objective space, respectively. These objectives must be optimised simultaneously. A Pareto-optimal solution is a point $\mathbf{x}^* \in \mathbb{X}$ for which it is not possible to find another solution $\mathbf{x} \in \mathbb{X}$ such that $f_i(\mathbf{x}) > f_i(\mathbf{x}^*)$ for all objectives $f_i, \forall i \in \mathbb{Z}_M^+$. The set of all Pareto optimal solutions is called the Pareto set (Deb 2001):

$$\mathbb{X}^{\star} = \{ \mathbf{x}^{\star} \in \mathbb{X} | \, \nexists \mathbf{x} \in \mathbb{X} : \mathbf{f}(\mathbf{x}) \succ \mathbf{f}(\mathbf{x}^{\star}) \}$$
(3)

where $\mathbf{y} \succ \mathbf{y}'$ (\mathbf{y} dominates \mathbf{y}') means $\mathbf{y} \neq \mathbf{y}', y_i \geq y'_i \forall i$, and $\mathbf{y} \succeq \mathbf{y}'$ means $\mathbf{y} \succ \mathbf{y}'$ or $\mathbf{y} = \mathbf{y}'$. Given observations $\mathbb{D} = \{(\mathbf{x}_j, \mathbf{y}_j) \in \mathbb{R}^N \times \mathbb{R}^M | \mathbf{y}_j = \mathbf{f}(\mathbf{x}_j) + \boldsymbol{\epsilon}, \boldsymbol{\epsilon}_i \sim \mathcal{N}(0, \sigma_i^2)\}$ of \mathbf{f} the dominant set:

$$\mathbb{D}^* = \{ (\mathbf{x}^*, \mathbf{y}^*) \in \mathbb{D} | \nexists (\mathbf{x}, \mathbf{y}) \in \mathbb{D} : \mathbf{y} \succeq \mathbf{y}^* \}$$
(4)

is the most optimal subset of \mathbb{D} (in the Pareto sense).

Multi-objective Bayesian Optimisation

Multi-objective Bayesian Optimisation (MOBO) is an iterative optimisation algorithm designed to simultaneously optimise objective functions that are black-box and expensive to evaluate. At every iteration a sample is selected by maximising a cheap acquisition function $\alpha_t : \mathbb{X} \to \mathbb{R}$ constructed based on a model of f, given the previous observations \mathbb{D} (Brochu, Cora, and De Freitas 2010; Khan, Goldberg, and Pelikan 2002). MOBO aims to obtain the Pareto front in least number of function evaluations.

Generally, in MOBO, three approaches are considered to obtain the Pareto front. (a) Predictive Entropy Search (Hernández-Lobato et al. 2016; Garrido-Merchán and Hernández-Lobato 2019) finds the most expected solution to reduce the entropy of posterior estimate of the Pareto set. (b) Dominated Hypervolume Improvement (*S*-metric) (Zitzler 1999; Emmerich, Deutz, and Klinkenberg 2011; Abdolshah et al. 2018) maximises the dominated hypervolume (the volume of points in functional space above the Pareto front, with respect to a given reference point $z \in \mathbb{R}^{M}$). (c) Scalarisation (Boyd and Vandenberghe 2004) is a standard technique for finding Pareto optimal points by transforming a MOO problem into a single objective optimisation problem $S : \mathbb{R}^{M} \to \mathbb{R}$.

Many different types of scalarisation functions have been studied in multi-objective optimisation problems (Miettinen and Mäkelä 2002; Chugh 2019). The most simple form of scalarised functions for a multi-objective optimisation problem is weighted sum of the objective functions. The weighted sum combines different objectives linearly and has been widely used (Miettinen 2012). However, it fails for non-convex regions of the Pareto front (Emmerich and Deutz 2018). Chebyshev scalarisation (Borwein and Zhuang 1993) was introduced to overcome this limitation of weighted sum scalarisation function. Chebyshev scalarisation function is defined as:

$$S_{\boldsymbol{\theta}}(f(\mathbf{x})) = \min_{m=1}^{M} \theta_m(f(\mathbf{x})_m - R_m)$$
(5)

where $\mathbf{R} = [R_1, \ldots, R_M]$ is a preferred reference point and $\boldsymbol{\theta}$ is the weight vector. $\boldsymbol{\theta}$ can be selected randomly or sampled based on a distribution such as $U_{\boldsymbol{\theta}}$.

Proposition 1 For a given set of mutually non-dominated solutions (e.g., a Pareto front) in objective space \mathbb{R}^M , for every non-dominated point such as \mathbf{x}' there exists a set of weight vectors for a Chebyshev scalarisation, that makes this point a maximum of a Chebyshev scalarisation problem provided that the reference point \mathbf{R} is properly selected.

As explained and proved in (Emmerich and Deutz 2018), Proposition 1 ensures that by modification of the weight vectors, all points of the Pareto front are also a solution of (5). As a result, in Chebyshev scalarising function, there exist theoretical results stating that the solutions of (5) will be at least weakly Pareto optimal for any weighting vector (Emmerich and Deutz 2018).

In this study we are defining a new cost-aware acquisition function for multi-objective Bayesian optimisation based on the Chebyshev scalarisation function. We will formulate the new algorithm in the next section.

Problem Formulation

Our proposed acquisition function is based on two criteria: scalarised Gaussian Process Upper Confidence Bound (GP-UCB), and a cost function that operates as an independent cost-aware agent. We first start with scalarised GP-UCB.

Scalarised GP-UCB

GP-UCB (Srinivas et al. 2009) defines an upper confidence bound as $q_t(\mathbf{x}) = \mu_{t-1}(\mathbf{x}) + \sqrt{\beta}_t \sigma_{t-1}(\mathbf{x})$ where $\mu_{t-1}(\mathbf{x})$ and $\sigma_{t-1}(\mathbf{x})$ is defined as in (1) and β_t is a trade-off parameter that grows with O(log(t)). In a single-objective BO framework, GP-UCB at each time step t, selects the point that maximises $q_t(\mathbf{x})$, i.e. $\mathbf{x}_t = \operatorname{argmax}_{\mathbf{x} \in \mathbb{X}} q_t(\mathbf{x})$. Recently, an scalarised modification of GP-UCB has been introduced (Paria, Kandasamy, and Póczos 2018). The core idea of scalarised GP-UCB follows from (Roijers et al. 2013; Zintgraf et al. 2015) and the assumption of $S_{\theta}(f(\mathbf{x}))$ monotonically increasing in all coordinates. Given the mentioned assumptions and Proposition 1, optimising $S_{\theta}(f(\mathbf{x}))$ as a maximisation problem returns a single optimal point lying on the Pareto front:

$$\mathbf{x}_{\boldsymbol{\theta}}^* = \underset{\mathbf{x} \in \mathbb{X}}{\operatorname{argmax}} \quad S_{\boldsymbol{\theta}}(f(\mathbf{x})) \tag{6}$$

Generally, MOBO models the objective functions f_i , $\forall i \in \mathbb{Z}_M^+$ by sampling from M independent GP posteriors $\mathcal{GP}_{1...M}(\mu^t(\mathbf{x}), \sigma^t(\mathbf{x}))$. Inspired by (Srinivas et al. 2009) and MOBO modeling of objective functions, we can define the scalarised GP-UCB as:

$$Q(\mathbf{x}, \boldsymbol{\theta}_t) = S_{\boldsymbol{\theta}_t}(\mu^{t-1}(\mathbf{x}) + \sqrt{\beta_t}\sigma^{t-1}(\mathbf{x})) = \dots$$
$$= \min_{m=1}^M \theta_m \left(\left(\mu_m^{t-1}(\mathbf{x}) + \sqrt{\beta_t}\sigma_m^{t-1}(\mathbf{x}) \right) - R_m \right) \quad (7)$$

 $\mu^{t-1}(\mathbf{x})$ and $\sigma^{t-1}(\mathbf{x})$ are M dimensional vectors denoting the posterior means and variances at \mathbf{x} for the M objectives respectively at iteration t-1. Having defined scalarised GP-UCB, we now introduce CA-MOBO acquisition function.

CA-MOBO Acquisition Function

In our proposed problem, for a sample input vector as $\mathbf{x} \in \mathbb{X}$, x_i and x_j , $i \neq j$ may incur different costs for the optimiser based on the cost-aware constraints defined by user. In order to calculate the incurred cost of objective function evaluation for input \mathbf{x} , we first formulate cost-aware constraints.

Definition 1 (Cost-Aware Constraints) Let $\mathcal{I} = (i_1, i_2, ..., i_k) | \{i_1, i_2, ..., i_k\} \subset \mathbb{Z}_N^+, i_k \neq i_{k'} \forall k \neq k'$ be a cost-aware constraint over k dimensions of the search space $(1 \leq k \leq N)$. Then selecting $x_{(i_j)}$ value as a input from dimension i_j of the search space is more expensive than selecting the same value of x from dimension i_{j+1} of the search space given that $x_{1...k}$ are in the same normalised range and $j \in \mathbb{Z}_{k-1}^+$.

Based on Definition 1, cost-aware constraints are a sorted tuple of indexes that demonstrate the *ordering* of dimensions of the search space based on the user's knowledge about their cost of usage. Given a cost-aware preference as defined in Definition 1 and a candidate solution such as \mathbf{x} , we formulate the cost of selecting \mathbf{x} at iteration t as a cost function:

$$C(\mathbf{x},t) = \prod_{j=1}^{k} (1 - \pi(x_{\mathcal{I}_{(j)}},t))$$
(8)

where \mathcal{I} is a tuple with size of k, consist of cost-aware constraints orderings as defined in Definition 1 and $\pi(x_{\mathcal{I}_{(j)}}, t)$ is sampled from an exponential distribution as:

$$\pi(x_{\mathcal{I}_{(j)}}, t) \sim \operatorname{Exp}(x_{\mathcal{I}_{(j)}}, \lambda), \quad \lambda = \frac{1}{w_{\mathcal{I}_{(j)}}t + 1}$$

where $w_{\mathcal{I}_{(1)}}, ..., w_{\mathcal{I}_{(k)}} \sim Dir(1, ..., 1)$ such that $w_{\mathcal{I}_{(j)}} > w_{\mathcal{I}_{(j+1)}}, \forall j \in \mathbb{Z}_{k-1}^+$.

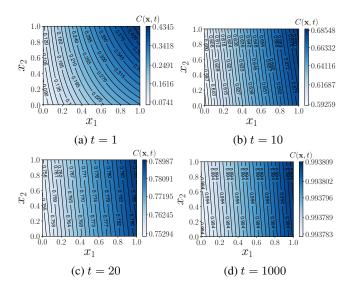


Figure 2: Illustration of the cost function with cost-aware constraint $\mathcal{I} = (1, 2)$. Figure 2a shows the cost of selecting a combination of x_1 and x_2 when t = 1. When high values of x_1 and x_2 is selected, $C(\mathbf{x}, t)$ is significantly higher than the cost of low values of x_1 and x_2 . As the optimisation progress, $C(\mathbf{x}, t)$ increases for any combination of x_1 and x_2 (Figure 2b and 2c) and the difference of cost for a cheap and expensive combination reduces. As for Figure 2d, $C(\mathbf{x}, t)$ is close to 1 for all the combinations.

The idea behind the $C(\mathbf{x},t)$ comes from the natural properties of exponential distribution in modeling situations where certain events occur with a constant probability per unit length. Given that the cheaper regions of the search space can be selected more often than the expensive regions, the cost function constructs different exponential distributions based on each dimension of the search space with respect to their ordering in cost-aware preferences. This is achieved by using different λ values. Having a higher cost of usage for a dimension of search space will result in a higher value of $w_{\mathcal{I}_{(k)}}$ and accordingly smaller values of λ for its corresponding distribution for that dimension which reshapes the distribution based on cost-aware constraints. $C(\mathbf{x},t)$ follows our motivations introduced before and it is also independent from objective space since cost-aware preference has been defined uniquely on the search space and t.

Consider the example of $f : \mathbb{R}^2 \to \mathbb{R}^2$ and $\mathcal{I} = (1, 2)$, i.e. using dimension 1 of the search space is more expensive than second dimension. Since the cost function is independent of f (objective space), we plot the cost function $C(\mathbf{x}, t)$ with respect to different values of x_1, x_2 and t. Figure 2 confirms that at t = 1, there is a significant difference between the cost of a candidate point with an expensive combination of inputs (i.e. $x_1 = 0.9$ and $x_2 = 0.9$) and the cost of a cheaper combination of the inputs from the search space (i.e. $x_1 = 0.1, x_2 = 0.2$). As the optimisation progresses, this gap will shrink and the effects of cost-aware constraints will diminish (see Figure 2b and Figure 2c). Finally, when

Algorithm 1 CA-UCB

Input: Initial observations \mathbb{D} , GP prior $\mu^{t=1}(\mathbf{x}) = 0$, K **for** t = 1, ..., T **do** Sample $\theta_t \sim U_{\theta_t} \qquad \triangleright$ for Eq (5) Find $\mathbf{x}_t = \operatorname{argmax}_{\mathbf{x} \in \mathbb{X}} \quad \alpha(\mathbf{x}, \theta_t, t) \triangleright$ defined in Eq (9) Update $\mathbb{D} \cup \{\mathbf{x}, f(\mathbf{x})\}$ Update $\mathcal{GP}_m \quad \forall m \in \mathbb{Z}_M^+$ **end for**

 $t \to \infty, \ C(\mathbf{x}, t) \approx 1, \ \forall \mathbf{x} \text{ (see Figure 2d).}$

We now define CA-MOBO cost-aware acquisition function based on scalarised UCB and the cost-aware constraints incorporated in a separate cost function as:

$$\alpha(\mathbf{x}, \boldsymbol{\theta}_t, t) = Q(\mathbf{x}, \boldsymbol{\theta}_t) \times (1 - C(\mathbf{x}, t))$$
(9)

where $Q(\mathbf{x}, \boldsymbol{\theta}_t)$ is the scalarised UCB as defined in (7) and $C(\mathbf{x}, t)$ calculates the cost of selecting \mathbf{x} as the input at iteration t (see (8)). Algorithm 1 details the cost-aware multiobjective Bayesian Optimisation.

Theoretical Bounds

We first define our proposed instantaneous and cumulative regret for a cost-aware multi-objective optimisation problem and then derive the theoretical upper bound on the cumulative regret. The proof builds on the ideas in (Srinivas et al. 2009) and recently published work in multi-objective optimisation (Paria, Kandasamy, and Póczos 2018). In this section we assume that the kernel hyperparameters are known.

The regret defined in this problem must be representative of both compliance with cost-aware constraints and also the goodness of the Pareto front. The instantaneous regret (simple regret) incurred by CA-MOBO at iteration number t is:

$$r(\mathbf{x}_t, \boldsymbol{\theta}_t) = \max_{\mathbf{x} \in \mathcal{X}} S_{\boldsymbol{\theta}_t} (f(\mathbf{x})) (1 - C(\mathbf{x}, t)) - \dots$$
(10)
$$\dots S_{\boldsymbol{\theta}_t} (f(\mathbf{x}_t)) (1 - C(\mathbf{x}_t, t))$$

where: $\mathbf{x}_t = \operatorname{argmax}_{\mathbf{x} \in \mathbb{X}} \quad \alpha(\mathbf{x}, \boldsymbol{\theta}_t, t). \ \boldsymbol{\theta}_t$ is the sampled weights for scalarisation function S based on an arbitrary distribution $U_{\boldsymbol{\theta}}$ as defined in (5) and $C(\mathbf{x}, t)$ is the cost function for input \mathbf{x} at iteration t as defined in (8). Accordingly the cumulative regret is calculated as:

$$\mathcal{R}(T) = \sum_{t=1}^{T} r(\mathbf{x}_t, \boldsymbol{\theta}_t) = \sum_{t=1}^{T} \left(\max_{\mathbf{x} \in \mathcal{X}} S_{\boldsymbol{\theta}_t}(f(\mathbf{x})) \dots (11) \right)$$
$$\dots (1 - C(\mathbf{x}, t)) - S_{\boldsymbol{\theta}_t}(f(\mathbf{x}_t)) (1 - C(\mathbf{x}_t, t))$$

Theorem 1 Given the cost-aware acquisition function defined in (9) with $\beta_t = 2ln(\frac{t^2|\mathbb{X}|}{\sqrt{2\pi}})$, the cumulative regret $\mathcal{R}(T)$ is upper bounded as:

$$\bar{U}_{\boldsymbol{\theta}} \Big(MT \beta_T \sum_{m=1}^M \frac{\gamma_{T(m)}}{\ln(1+\sigma_m^{-2})} \Big)^{\frac{1}{2}} + \frac{\pi^2}{3} M\mathbb{E}[U_{\boldsymbol{\theta}}]$$

where $\gamma_{T(m)}$ is the maximum information gain after T iteration for objective function m as defined in (Srinivas et al. 2009). \bar{U}_{θ} is also defined as $\bar{U}_{\theta} = \mathbb{E}\left[\sqrt{\frac{1}{T}\sum_{t=1}^{T}U_{\theta_{t}}^{2}}\right]$.

Proof: The proof is provided in the supplementary materials. \Box

Based on the Theorem 1, we can see that the upper bound on the regret for CA-MOBO is no worse (in order) than the cumulative regret bound introduced in (Paria, Kandasamy, and Póczos 2018) even though cost-aware constraints restricts exploration during early iterations.

Experiments

We now present our experimental results comparing the performance of CA-MOBO to other strategies without cost awareness. These experiments including multiple synthetic and two real-world problems of optimising the hyperparameters of a feed-forward neural network and a random forest. For all synthetic functions, the experiment was repeated 50 times with 500 iterations and we map the search space and objective space to [0, 1]. For real-world experiments, we report the average values of 10 runs in 300 iterations and the initial observations are randomly selected. The hyperparameters of the GP are updated based on the observed data every 10 evaluations. Squared Exponential (SE) kernel is used in all experiments.

To the best of our knowledge there are no studies aiming to solve our proposed problem. However, we compare our results with (Paria, Kandasamy, and Póczos 2018), as a scalarised multi-objective UCB (MO-UCB) with no costawareness. Additional experiments and CA-MOBO source codes are available in supplementary materials.

Synthetic Functions

We first compare performance on minimising synthetic functions. To better illustrate the theoretical analysis on regret in CA-MOBO, we define the average regret at time $t \in \{1, ..., T\}$ based on the mean of obtained regrets in 1...t iterations, i.e.:

$$\mathcal{R}'(t) = \frac{\sum_{t'=1}^{t} r(\mathbf{x}_{t'}, \boldsymbol{\theta}_{t'})}{t}$$
(12)

The average regret is easier to interpret than the instantaneous regret.

We start our experiments with Zitzler-Deb-Thiele's function N. 3 (Zitzler, Deb, and Thiele 2000) with 5-dimensional input and 2-dimensional output. Without loss of generality, we define the cost-aware preferences as $\mathcal{I} = (1, 2, 3, 4, 5)$ - i.e. selecting x_1 value as a input from dimension 1 of the search space is more expensive than selecting the same value of x from dimension 2 and so on. Figure 3a shows the whole Pareto front as the ground-truth. Figure 3e and 3g show that both CA-MOBO and MO-UCB obtain regions of Pareto front, and both methods achieved approximately the same dominated hypervolume but with different exploration strategies on the search space (see Figure 3b). Figure 3f shows the value of $\sum_{t=1}^{T} x_t$, $i \in \{1, ..., 5\}$ with respect to t and it confirms that CA-MOBO is complying with the cost-aware constraints since the cumulative selected values of x_1 (the most expensive dimension of search space) is $\sum_{t=1}^{T=500} x_1 \approx 17.8$ for CA-MOBO while in Figure 3h

this values is approximately $\sum_{t=1}^{T=500} x_1 \approx 85.2$ for MO-UCB. Moreover, based on Figure 3f, our proposed method successfully followed the ordering of dimensions of search space based on cost-aware constraint \mathcal{I} as the highest usage is for dimension 5 and the lowest one is for dimension 1. Whereas in Figure 3h with no cost-awareness, x_3 has the highest value of cumulative usage during the optimisation. It is noteworthy to mention that while both methods approximately achieved the same value of dominated hypervolume in finding Pareto front, given the cost-aware constraints, CA-MOBO uses smaller amounts of expensive inputs during the optimisation. Figure 3c shows the average regret as defined in (12). MO-UCB achieves a better regret initially due to its capacity for exploration in more expensive regions of search space that allows it to find higher number of dominating solutions. CA-MOBO obtains a better regret at the end of the optimisation due to its compliance with the costaware constraints and gradually explores more expensive regions. Likewise, Figure 3d illustrates the cumulative regret incurred by CA-MOBO comparing to MO-UCB.

Figure 4 shows the results for minimising Cross-in-tray function as the first objective and Hlder table function (Jamil and Yang 2013) as the second objective:

$$f_1(\mathbf{x}) = -10^{-4} \left[\left| \sin(x_1) \sin(x_2) \exp(\left| 100 - \frac{\sqrt{x_1^2 + x_2^2}}{\pi} \right|) \right| + 1 \right]^{0.1}$$
$$f_2(\mathbf{x}) = - \left| \sin(x_1) \cos(x_2) \exp\left(\left| 1 - \frac{\sqrt{x_1^2 + x_2^2}}{\pi} \right| \right) \right|$$

For this problem, we define $\mathcal{I} = \{1, 2\}$ as the cost-aware constraint. Unlike the previous experiment, this constraint results in better initial observations for CA-MOBO as Figure 4b illustrates the initial values of dominated hypervolume for CA-MOBO is higher than MO-UCB. Correspondingly, Figure 4c and Figure 4d show an advantage in average regret and cumulative regret for CA-MOBO at initial iterations of optimisation. Comparing Figure 4f and Figure 4h, $\sum_{t=1}^{T=500} x_1 < \sum_{t=1}^{T=500} x_2$ for CA-MOBO (with low uncertainty) and $\sum_{t=1}^{T=500} x_1 \approx \sum_{t=1}^{T=500} x_2$ for MO-UCB. That implies CA-MOBO complies with cost-aware constraints while achieving the same percentage of dominated hypervolume in comparison to MO-UCB with no cost-awareness.

Hyperparameters of Random Forest

For random forest, we have defined two objectives - training time and prediction error. The hyperparameters are the number of estimators ($x_1 \in [1, 100]$) and the depth of estimators ($x_2 \in [1, 100]$). The defined estimators are decision trees. The Scikit-Learn python package (Pedregosa et al. 2011) is used for implementation.

We define the cost-aware constraints for CA-MOBO as $\mathcal{I} = \{1, 2\}$ - i.e. the changes in number of estimators are considered to be more expensive compared to the depth of estimators. Figure 5a compares the Pareto fronts found by CA-MOBO and MO-UCB. Our proposed method achieved more diverse Pareto front in comparison to MO-UCB, specifically when the training time is low and error high. We believe the reason for more diverse solutions in

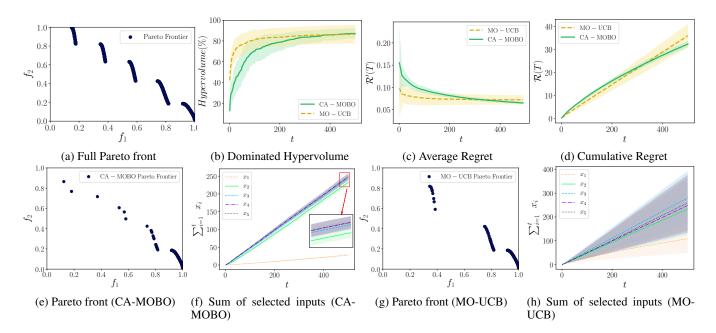


Figure 3: Minimising Zitzler-Deb-Thiele's N. 3 (Zitzler, Deb, and Thiele 2000) function. Figure 3a shows the full Pareto front. Figure 3b shows the comparison of dominated hypervolume for CA-MOBO and MO-UCB. Figure 3c illustrates the average regret of both methods. Figure 3d demonstrates the cumulative regret. Figure 3e illustrates the Pareto front obtained by CA-MOBO. Figure 3f shows the cumulative amount of selected inputs for each dimension of search space. Figure 3g and Figure 3h illustrate the obtained Pareto front by MO-UCB and the corresponding cumulative amount of selected inputs respectively.

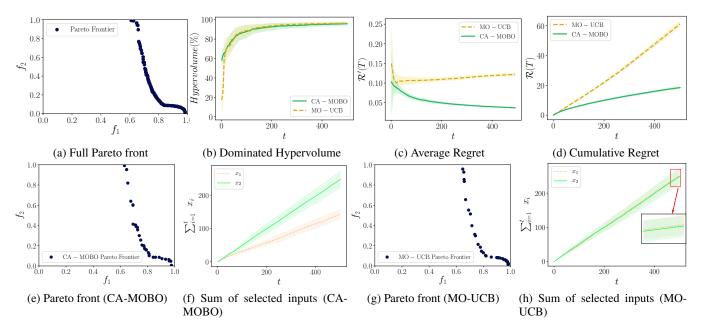


Figure 4: Minimising Cross-in-tray function as first objective and Hlder table function and the second objective. Figure 4a shows the full Pareto front. Figure 4b demonstrates a comparison of the dominated hypervolume for MO-UCB and CA-MOBO. Figure 4c and Figure 4d demonstrate the comparison of the average regret and cumulative regret for both methods respectively. Figure 4e and Figure 4g show Obtained Pareto front by CA-MOBO and MO-UCB, respectively. Figure 4f shows the calculation of $\sum_{i=1}^{T} x_i$ as the sum of selected inputs for CA-MOBO and it confirms the compliance of CA-MOBO with the cost-aware constraints. Figure 4h illustrates sum of selected inputs for MO-UCB.

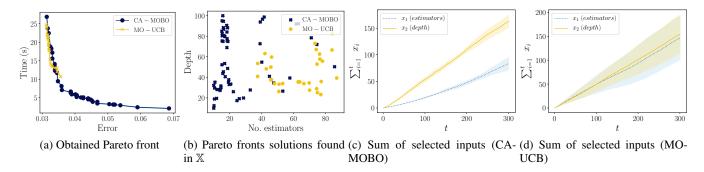


Figure 5: Optimising a random forest model with two hyperparameters of number of estimators and depth of estimators.

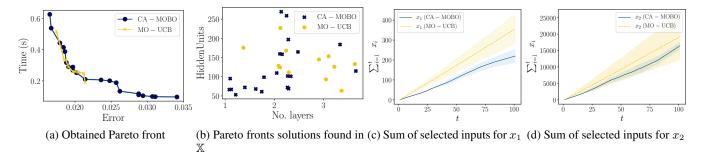


Figure 6: Optimising a neural network with six hyperparameters with two conflicting objectives of prediction error and prediction time.

the region with low training time and high error is related to the cost-aware constraints on the search space which in turn discourages the optimiser to initially explore the regions of the search space with high values of estimators for the random forest. As a result, initial solutions with high error are favored for CA-MOBO. However, MO-UCB obtains more number of Pareto front solutions in the region with low error after t = 300 iterations. Figure 5b confirms our conclusion as most of the selected solutions by CA-MOBO in X (search space) have low values in number of estimators (x_1) . Figure 5c shows the sum of all the selected inputs from the search space - CA-MOBO has $\sum_{i=1}^{T} x_1 \approx 71.4$ the sum over the number of estimators, which increases almost to twice the value for MO-UCB ($\sum_{i=1}^{T} x_1 \approx 141.8$)(see Figure 5d).

Fast and Accurate Neural Network

In neural networks, low prediction error and small prediction time is desirable, however, these are conflicting objectives. We define the aim of this experiment to find fast and accurate neural networks by tuning six hyperparameters on the MNIST dataset (LeCun et al. 1998). This problem first proposed by (Hernández-Lobato et al. 2016) and we have slightly modified this experiment to fit in our problem framework. The hyperparameters to be tuned are: Number of hidden layers ($x_1 \in [1, 4]$), the number of hidden units per layer ($x_2 \in [50, 300]$), the learning rate ($x_3 \in (0, 0.2]$), amount of dropout ($x_4 \in [0.4, 0.8]$), and the level of l_1 ($x_5 \in (0, 0.1]$) and l_2 ($x_6 \in (0, 0.1]$) regularization. We consider a feedforward networks with ReLUs at the hidden layers and a soft-max output layer. The networks are coded in the Keras library and trained using Adam (Kingma and Ba 2014) with a batch size of 4000 instances in 64 epochs.

We define the cost-aware constraints for CA-MOBO as $\mathcal{I} = \{1, 2\}$, which means dimension 1 from the search space is more expensive comparing to second dimension - i.e. increasing the number of hidden layers is more expensive than the number of hidden units per layer. Figure 6a illustrates more diverse solutions for CA-MOBO as compared to MO-UCB, mainly in the region with high error and low test time due to the constraints imposed by cost-awareness initially. As in the random forest experiment, Figure 6b shows our proposed method favors cheaper regions of X. Finally, Figure 6c indicates in 300 iterations of the optimisation for CA-MOBO with $\sum_{i=1}^{T} x_1 \approx 205.7$, whereas for MO-UCB $\sum_{i=1}^{T} x_1 \approx 349.5$. Figure 6d illustrates the sum of inputs over number of hidden units (x_2) for both algorithms.

Conclusion

We have proposed a novel algorithm for multi-objective Bayesian optimization to incorporate non-uniform blackbox function evaluations. We have defined cost-aware constraints over the search space in order to model the varied cost of function evaluations for different combination of inputs from the search space. CA-MOBO initially explores less expensive regions of the search space and gradually moves towards the more expensive regions of the search space. Experimental results show the effectiveness of our algorithm.

References

Abdolshah, M.; Shilton, A.; Rana, S.; Gupta, S.; and Venkatesh, S. 2018. Expected hypervolume improvement with constraints. In 2018 24th International Conference on Pattern Recognition (ICPR), 3238–3243. IEEE.

Borwein, J. M., and Zhuang, D. 1993. Super efficiency in vector optimization. *Transactions of the American Mathematical Society* 338(1):105–122.

Boyd, S., and Vandenberghe, L. 2004. *Convex optimization*. Cambridge university press.

Brochu, E.; Cora, V. M.; and De Freitas, N. 2010. A tutorial on bayesian optimization of expensive cost functions, with application to active user modeling and hierarchical reinforcement learning. *arXiv preprint arXiv:1012.2599*.

Chugh, T. 2019. Scalarizing functions in bayesian multiobjective optimization. *arXiv preprint arXiv:1904.05760*.

Deb, K. 2001. *Multi-objective optimization using evolutionary algorithms*, volume 16. John Wiley & Sons.

Emmerich, M. T., and Deutz, A. H. 2018. A tutorial on multiobjective optimization: fundamentals and evolutionary methods. *Natural computing* 17(3):585–609.

Emmerich, M. T.; Deutz, A. H.; and Klinkenberg, J. W. 2011. Hypervolume-based expected improvement: Monotonicity properties and exact computation. In *2011 IEEE Congress of Evolutionary Computation (CEC)*, 2147–2154. IEEE.

Garrido-Merchán, E. C., and Hernández-Lobato, D. 2019. Predictive entropy search for multi-objective bayesian optimization with constraints. *Neurocomputing*.

Hernández-Lobato, D.; Hernandez-Lobato, J.; Shah, A.; and Adams, R. 2016. Predictive entropy search for multiobjective bayesian optimization. In *International Conference on Machine Learning*, 1492–1501.

Hoffman, M.; Shahriari, B.; and Freitas, N. 2014. On correlation and budget constraints in model-based bandit optimization with application to automatic machine learning. In *Artificial Intelligence and Statistics*, 365–374.

Jamil, M., and Yang, X.-S. 2013. A literature survey of benchmark functions for global optimization problems. *arXiv preprint arXiv:1308.4008*.

Khan, N.; Goldberg, D. E.; and Pelikan, M. 2002. Multiobjective bayesian optimization algorithm. *IlliGAL Report* (2002009):114–125.

Kingma, D. P., and Ba, J. 2014. Adam: A method for stochastic optimization. *arXiv preprint arXiv:1412.6980*.

Lam, R.; Willcox, K.; and Wolpert, D. H. 2016. Bayesian optimization with a finite budget: An approximate dynamic programming approach. In *Advances in Neural Information Processing Systems*, 883–891.

LeCun, Y.; Bottou, L.; Bengio, Y.; Haffner, P.; et al. 1998. Gradient-based learning applied to document recognition. *Proceedings of the IEEE* 86(11):2278–2324.

Li, Y., and Yao, Y. 2019. Bayesian optimization with directionally constrained search. *arXiv preprint arXiv:1906.09459*.

Li, Y.; Yue, T.; Ali, S.; and Zhang, L. 2017. A multiobjective and cost-aware optimization of requirements assignment for review. In 2017 IEEE Congress on Evolutionary Computation (CEC), 89–96. IEEE.

Miettinen, K., and Mäkelä, M. M. 2002. On scalarizing functions in multiobjective optimization. *OR spectrum* 24(2):193–213.

Miettinen, K. 2012. *Nonlinear multiobjective optimization*, volume 12. Springer Science & Business Media.

Paria, B.; Kandasamy, K.; and Póczos, B. 2018. A flexible multi-objective bayesian optimization approach using random scalarizations. *CoRR* abs/1805.12168.

Pedregosa, F.; Varoquaux, G.; Gramfort, A.; Michel, V.; Thirion, B.; Grisel, O.; Blondel, M.; Prettenhofer, P.; Weiss, R.; Dubourg, V.; et al. 2011. Scikit-learn: Machine learning in python. *Journal of machine learning research* 12(Oct):2825–2830.

Rasmussen, C. E., and Williams, C. K. I. 2006. *Gaussian Processes for Machine Learning*. MIT Press.

Roijers, D. M.; Vamplew, P.; Whiteson, S.; and Dazeley, R. 2013. A survey of multi-objective sequential decisionmaking. *Journal of Artificial Intelligence Research* 48:67–113.

Srinivas, N.; Krause, A.; Kakade, S. M.; and Seeger, M. 2009. Gaussian process optimization in the bandit setting: No regret and experimental design. *arXiv preprint arXiv:0912.3995*.

Wang, H.; Hu, J.; Min, G.; Miao, W.; and Georgalas, N. 2017. Cost-aware optimisation of cache allocation for information-centric networking. In *GLOBECOM 2017-2017 IEEE Global Communications Conference*, 1–6. IEEE.

Zintgraf, L. M.; Kanters, T. V.; Roijers, D. M.; Oliehoek, F. A.; and Beau, P. 2015. Quality assessment of morl algorithms: A utility-based approach. In *Benelearn 2015: Proceedings of the Twenty-Fourth Belgian-Dutch Conference on Machine Learning.*

Zitzler, E.; Deb, K.; and Thiele, L. 2000. Comparison of multiobjective evolutionary algorithms: Empirical results. *Evolutionary computation* 8(2):173–195.

Zitzler, E. 1999. *Evolutionary Algorithms for Multiobjective Optimization: Methods and Applications*. Ph.D. Dissertation, Swiss Federal Institute of Technology Zurich.

Supplementary Materials

Proof of Theorem 1

Considering $\alpha(\mathbf{x}, \boldsymbol{\theta}_t, t)$ as defined in (9) (CA-MOBO acquisition function), $\mathbb{E}[\mathcal{R}(T)]$ can be written as:

$$\mathbb{E}\left[\sum_{t=1}^{T} \left(\max_{\mathbf{x}\in\mathcal{X}} S_{\boldsymbol{\theta}_{t}}(f(\mathbf{x}))(1-C(\mathbf{x},t)) - S_{\boldsymbol{\theta}_{t}}(f(\mathbf{x}_{t}))...\right) \\ \dots (1-C(\mathbf{x}_{t},t))\right] \\ \leq \mathbb{E}\left[\sum_{t=1}^{T} \left(\alpha(\mathbf{x}_{t},\boldsymbol{\theta}_{t},t) - S_{\boldsymbol{\theta}_{t}}(f(\mathbf{x}_{t}))\right) \cdot (1-C(\mathbf{x}_{t},t))\right] + \underbrace{\mathbb{E}\left[\sum_{t=1}^{T} \left(S_{\boldsymbol{\theta}_{t}}(f(\mathbf{x}_{t}^{*})) - \alpha(\mathbf{x}_{t}^{*},\boldsymbol{\theta}_{t},t)\right) \cdot (1-C(\mathbf{x}_{t}^{*},t))\right]}_{(II)}$$

given that: $\mathbf{x}_t = \operatorname{argmax}_{\mathbf{x} \in \mathbb{X}} \alpha(\mathbf{x}, \boldsymbol{\theta}_t, t)$ and $\mathbf{x}_t^* = \operatorname{argmax}_{\mathbf{x} \in \mathbb{X}} S_{\boldsymbol{\theta}_t}(f(\mathbf{x}))(1 - C(\mathbf{x}, t))$. Based on the definition of \mathbf{x}_t and \mathbf{x}_t^* , it is clear that $\alpha(\mathbf{x}_t, \boldsymbol{\theta}_t, t) \geq \alpha(\mathbf{x}_t^*, \boldsymbol{\theta}, t)$ since \mathbf{x}_t results in the highest value of $\alpha(\mathbf{x}_t, \boldsymbol{\theta}_t, t)$. Based on (I) and (II), we are defining corollary 1 and corollary 2.

Corollary 1 It can be proved that (II) is bounded as:

$$\mathbb{E}\left[\sum_{t=1}^{T} \left(S_{\boldsymbol{\theta}_{t}}(f(\mathbf{x}_{t}^{*})) - \alpha(\mathbf{x}_{t}^{*}, \boldsymbol{\theta}_{t}, t)\right) \cdot \left(1 - C(\mathbf{x}_{t}^{*}, t)\right)\right] \dots \\ \dots \leq \frac{\pi^{2}}{6} \mathbb{E}[U_{\boldsymbol{\theta}}]M$$

where U_{θ} is an arbitrary distribution over the weights of Chebyshev scalarisation.

Proof: We start the proof by:

$$\mathbb{E}\Big[\big(S_{\boldsymbol{\theta}_{t}}(f(\mathbf{x}_{t}^{*})) - \alpha(\mathbf{x}_{t}^{*},\boldsymbol{\theta}_{t},t)\big).(1 - C(\mathbf{x}_{t}^{*},t))\Big]$$

$$\leq \mathbb{E}\Big[\big(S_{\boldsymbol{\theta}_{t}}(f(\mathbf{x}_{t}^{*})) - \alpha(\mathbf{x}_{t}^{*},\boldsymbol{\theta}_{t},t)\big).(1 - C(\mathbf{x}_{t}^{*},t))\Big]_{+}$$

$$\leq \mathbb{E}\Big[\sum_{\mathbf{x}\in\mathbb{X}}\big(S_{\boldsymbol{\theta}_{t}}(f(\mathbf{x}_{t}^{*})) - \alpha(\mathbf{x}_{t}^{*},\boldsymbol{\theta}_{t},t)\big).(1 - C(\mathbf{x}_{t}^{*},t))\Big]_{+}$$

where $[z]_+ = \max(0, z)$. Based on the assumption of $\mathbb{E}[U_{\theta}]$ -Lipschitz for S scalarisation function, it can be concluded that:

$$\mathbb{E}\Big[\sum_{\mathbf{x}\in\mathcal{X}} \left(S_{\boldsymbol{\theta}_t}(f(\mathbf{x}_t^*)) - \alpha(\mathbf{x}_t^*, \boldsymbol{\theta}_t, t)\right) \cdot (1 - C(\mathbf{x}_t^*, t))\Big]$$

$$\leq \mathbb{E}[U_{\theta}] \sum_{m=1}^{M} \mathbb{E}\Big[\Big(f_m(\mathbf{x}) - \mu_m^t(\mathbf{x}) - \sqrt{\beta_t} \sigma_m^t(\mathbf{x}) \Big) . (1 - C(\mathbf{x}, t)) \Big]$$

Since $C(\mathbf{x},t)$ is bounded as $C(\mathbf{x},t) \in (0,1)$:

$$\mathbb{E}[U_{\theta}] \sum_{m=1}^{M} \mathbb{E}\Big[\Big(f_m(\mathbf{x}) - \mu_m^t(\mathbf{x}) - \sqrt{\beta_t} \sigma_m^t(\mathbf{x}) \Big) \cdot (1 - C(\mathbf{x}, t)) \Big]_{\mathcal{H}} \\ \leq \mathbb{E}[U_{\theta}] \sum_{m=1}^{M} \mathbb{E}\Big[f_m(\mathbf{x}) - \mu_m^t(\mathbf{x}) - \sqrt{\beta_t} \sigma_m^t(\mathbf{x}) \Big]_{\mathcal{H}}$$

Following the Gaussian process, we know that $[(f_m(\mathbf{x}) - \mu_m^t(\mathbf{x}) - \sqrt{\beta_t}\sigma_m^t(\mathbf{x}))_+ |\mathcal{H}_t] \sim \mathcal{N}(-\sqrt{\beta_t}\sigma_m^t(\mathbf{x}), (\sigma_m^t(\mathbf{x}))^2)$. As it has been described in (Paria, Kandasamy, and Póczos 2018):

 $\left[\left(f_m(\mathbf{x}) - \mu_m^t(\mathbf{x}) - \sqrt{\beta_t} \sigma_m^t(\mathbf{x})\right)_+ |\mathcal{H}_t\right] \le \frac{\sigma_m^t(\mathbf{x})}{\sqrt{2\pi}} e^{-\frac{\beta_t}{2}} \le \frac{1}{t^2 |\mathcal{X}|}$

Using tower property of expectation:

$$\mathbb{E}\Big[\Big(S_{\boldsymbol{\theta}_{t}}(f(\mathbf{x}_{t}^{*})) - \alpha(\mathbf{x}_{t}^{*}, \boldsymbol{\theta}_{t}, t)\Big).(1 - C(\mathbf{x}_{t}^{*}, t))\Big] \leq \mathbb{E}[U_{\boldsymbol{\theta}}]\frac{M}{t^{2}}$$
As $\sum_{t=1}^{T} \frac{1}{t^{2}} \leq \frac{\pi^{2}}{6}$, finally:
$$\mathbb{E}\Big[\sum_{t=1}^{T} \Big(S_{\boldsymbol{\theta}_{t}}(f(\mathbf{x}_{t}^{*})) - \alpha(\mathbf{x}_{t}^{*}, \boldsymbol{\theta}_{t}, t)\Big).(1 - C(\mathbf{x}_{t}^{*}, t))\Big]$$

$$\leq \frac{\mathbb{E}[U_{\boldsymbol{\theta}}] \times \pi^{2}}{6}M$$

Corollary 2 It can be proved that (I) is bounded as:

$$\begin{split} & \mathbb{E} \Bigg[\sum_{t=1}^{T} \Big(\alpha(\mathbf{x}_{t}, \boldsymbol{\theta}_{t}, t) - S_{\boldsymbol{\theta}_{t}}(f(\mathbf{x}_{t})) \Big) . \Big(1 - C(\mathbf{x}_{t}, t) \Big) \Bigg] \\ & \leq \bar{U}_{\boldsymbol{\theta}} \Big(MT \beta_{T} \sum_{m=1}^{M} \frac{\gamma_{T(m)}}{\ln(1 + \sigma_{m}^{-2})} \Big)^{\frac{1}{2}} + \frac{\pi^{2}}{6} M \mathbb{E}[U_{\boldsymbol{\theta}}] \\ & \text{where } \bar{U}_{\boldsymbol{\theta}} = \mathbb{E} \Big[\sqrt{\frac{1}{T} \sum_{t=1}^{T} U_{\boldsymbol{\theta}_{t}}^{2}} \Big]. \end{split}$$

Proof: We are starting the proof by:

$$\mathbb{E}\left[\sum_{t=1}^{T} \left(\alpha(\mathbf{x}_{t}, \boldsymbol{\theta}_{t}, t) - S_{\boldsymbol{\theta}_{t}}(f(\mathbf{x}_{t}))\right) \cdot \left(1 - C(\mathbf{x}_{t}, t)\right) | \mathcal{H}_{t}\right]$$

$$\leq \mathbb{E}\left[U_{\boldsymbol{\theta}_{t}} \sum_{m=1}^{M} \left(\mu_{m}^{t}(\mathbf{x}_{t}) + \sqrt{\beta_{t}}\sigma_{m}^{t}(\mathbf{x}_{t}) - f_{m}(\mathbf{x}_{t})\right) \cdot \left(1 - C(\mathbf{x}_{t}, t)\right) + U_{\boldsymbol{\theta}_{t}} \sum_{m=1}^{M} \left(f_{m}(\mathbf{x}_{t}) - \mu_{m}^{t}(\mathbf{x}_{t}) - \sqrt{\beta_{t}}\sigma_{m}^{t}(\mathbf{x}_{t})\right)_{+} \cdot \left(1 - C(\mathbf{x}_{t}, t)\right)\right]$$

Based on the corollary 1, $(f_m(\mathbf{x}) - \mu_m^t(\mathbf{x}) - \sqrt{\beta_t}\sigma_m^t(\mathbf{x}))_+ \leq \frac{1}{t^2|\mathcal{X}|}$ and since we know the cost function is bounded $C(\mathbf{x}_t, t) \in (0, 1)$, the inequality can be +written as:

$$\leq \mathbb{E}\left[U_{\boldsymbol{\theta}_{t}}\sum_{m=1}^{M}\sqrt{\beta_{t}}\sigma_{m}^{t}(\mathbf{x}_{t})\right] + \mathbb{E}\left[\frac{MU_{\boldsymbol{\theta}_{t}}}{t^{2}|\mathcal{X}|}\right]$$

Adding the sum over T iterations:

$$\mathbb{E}\left[\sum_{t=1}^{T} \left(\alpha(\mathbf{x}_{t}, \boldsymbol{\theta}_{t}, t) - S_{\boldsymbol{\theta}_{t}}(f(\mathbf{x}_{t}))\right) \cdot \left(1 - C(\mathbf{x}_{t}, t)\right)\right]$$
$$\leq \mathbb{E}\left[\sum_{m=1}^{M} \sum_{t=1}^{T} U_{\boldsymbol{\theta}_{t}} \sqrt{\beta_{t}} \sigma_{m}^{t}(\mathbf{x}_{t})\right] + \mathbb{E}\left[\sum_{t=1}^{T} \frac{MU_{\boldsymbol{\theta}_{t}}}{t^{2}|\mathcal{X}|}\right]$$

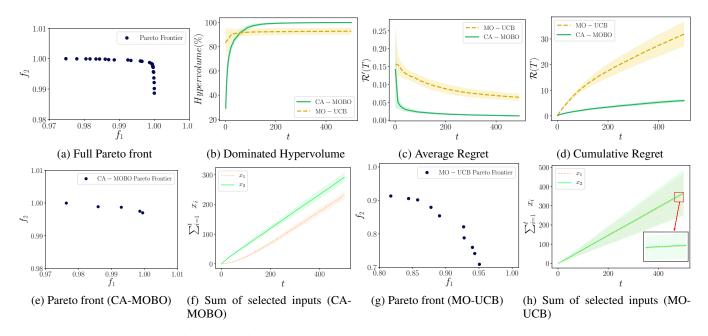


Figure 7: Minimising Matyas function as first objective and Booth function as the second objective. Figure 7a shows the full Pareto front for this problem. Figure 7b show the comparison of dominated hypervolume. Figure 7c and Figure 7d demonstrate the average and cumulative regret respectively. Figure 7e and 7g shows the obtained Pareto front for CA-MOBO and MO-UCB respectively. Figure 7e confirms the role of cost-aware constraints as $\sum_{t=1}^{T} x_1 < \sum_{t=1}^{T} x_2$, $\forall t$ with low uncertainty. Whereas Figure 7h indicates higher usage of dimension 1 during the optimisation for MO-UCB.

$$\leq \mathbb{E}\left[\sum_{m=1}^{M}\sum_{t=1}^{T}U_{\boldsymbol{\theta}_{t}}\sqrt{\beta_{t}}\sigma_{m}^{t}(\mathbf{x}_{t})\right] + \frac{\pi^{2}}{6}\frac{M\mathbb{E}[U_{\boldsymbol{\theta}_{t}}]}{|\mathcal{X}|}$$

Based on the sums over T and M, (Paria, Kandasamy, and Póczos 2018) and (Srinivas et al. 2009) proved that:

$$\mathbb{E}\left[\sum_{m=1}^{M}\sum_{t=1}^{T}U_{\boldsymbol{\theta}_{t}}\sqrt{\beta_{t}}\sigma_{m}^{t}(\mathbf{x}_{t})\right]$$
$$\leq \mathbb{E}\left[\left(M\beta_{T}\sum_{t=1}^{T}U_{\boldsymbol{\theta}_{t}}^{2}\right)^{\frac{1}{2}}\left(\sum_{m=1}^{M}\frac{\gamma_{T(m)}}{ln(1+\sigma_{m}^{-2})}\right)^{\frac{1}{2}}\right]$$

So it can be concluded that

$$\mathbb{E}\left[\sum_{t=1}^{T} \left(\alpha(\mathbf{x}_{t}, \boldsymbol{\theta}_{t}, t) - S_{\boldsymbol{\theta}_{t}}(f(\mathbf{x}_{t}))\right) \cdot \left(1 - C(\mathbf{x}_{t}, t)\right)\right]$$
$$\leq \bar{U}_{\boldsymbol{\theta}}\left(MT\beta_{T}\sum_{m=1}^{M} \frac{\gamma_{T(m)}}{\ln(1 + \sigma_{m}^{-2})}\right)^{\frac{1}{2}} + \frac{\pi^{2}}{6}M\mathbb{E}[U_{\boldsymbol{\theta}}]$$

Finally based on the corollary 1 and corollary 2, it proves that:

$$\sum_{t=1}^{T} \left(\max_{\mathbf{x}\in\mathbb{X}} S_{\boldsymbol{\theta}_{t}}(f(\mathbf{x})) \left(1 - C(\mathbf{x}, t)\right) - S_{\boldsymbol{\theta}_{t}}(f(\mathbf{x}_{t})) \left(1 - C(\mathbf{x}_{t}, t)\right) \right)^{\text{age a}}$$
$$\leq \bar{U}_{\boldsymbol{\theta}} \left(MT\beta_{T} \sum_{m=1}^{M} \frac{\gamma_{T(m)}}{\ln(1 + \sigma_{m}^{-2})} \right)^{\frac{1}{2}} + \frac{\pi^{2}}{3} M\mathbb{E}[U_{\boldsymbol{\theta}}]$$
where $\bar{U}_{\boldsymbol{\theta}}$ is defined as $\bar{U}_{\boldsymbol{\theta}} = \mathbb{E}\left[\sqrt{\frac{1}{T}\sum_{t=1}^{T} U_{\boldsymbol{\theta}_{t}}^{2}}\right].$

where \bar{U}_{θ} is defined as $U_{\theta} = \mathbb{E}\left[\sqrt{\frac{1}{T}\sum_{t=1}^{T}U_{\theta_{t}}^{2}}\right]$.

Additional Experiments

Figure 7 shows the results for minimising Matyas function as first objective and Booth function (Jamil and Yang 2013) as the second objective:

$$f_1(\mathbf{x}) = 0.26(x_1^2 + x_2^2) - 0.48x_1x_2$$
$$f_2(\mathbf{x}) = (x_1 + 2x_2 - 7)^2 - (2x_1 + x_2 - 5)^2$$

Figure 7a show the whole Pareto front solution for this problem. A comparison between Figure 7e and Figure 7g shows that CA-MOBO finds the regions of Pareto front in a different regions of objective space compared to MOBO that found the solutions with higher exploration in expensive regions of search space due to lack of cost-aware constraints. Comparing Figure 7f and 7h, $\sum_{t=1}^{T=500}$ $x_1 <$ $\sum_{t=1}^{T=500} x_2$, $\forall t$ for CA-MOBO which indicates that the expensive dimension of search space has been used less than the cheaper dimension of search space, however in Figure 7h, $\sum_{t=1}^{T=500} x_2 < \sum_{t=1}^{T=500} x_1$, $\forall t$. As Figure 7b demonstrates, even by imposing cost-aware constraints, CA-MOBO achieved better dominance in hypervolume comparing to MO-UCB. Figure 7c and Figure 7d illustrate the averand cumulative regret respectively.