FraudJudger: Real-World Data Oriented Fraud Detection on Digital Payment Platforms

Ruoyu Deng

Shanghai Jiao Tong University China dengruoyu@sjtu.edu.cn

Na Ruan

Shanghai Jiao Tong University China naruan@sjtu.edu.cn

ABSTRACT

Automated fraud behaviors detection on electronic payment platforms is a tough problem. Fraud users often exploit the vulnerability of payment platforms and the carelessness of users to defraud money, steal passwords, do money laundering, etc, which causes enormous losses to digital payment platforms and users. There are many challenges for fraud detection in practice. Traditional fraud detection methods require a large-scale manually labeled dataset, which is hard to obtain in reality. Manually labeled data cost tremendous human efforts. Besides, the continuous and rapid evolution of fraud users makes it hard to find new fraud patterns based on existing detection rules. In our work, we propose a realworld data oriented detection paradigm which can detect fraud users and upgrade its detection ability automatically. Based on the new paradigm, we design a novel fraud detection model, FraudJudger, to analyze users behaviors on digital payment platforms and detect fraud users with fewer labeled data in training. FraudJudger can learn the latent representations of users from unlabeled data with the help of Adversarial Autoencoder (AAE). Furthermore, FraudJudger can find new fraud patterns from unknown users by cluster analysis. Our experiment is based on a real-world electronic payment dataset. Comparing with other well-known fraud detection methods, FraudJudger can achieve better detection performance with only 10% labeled data.

CCS CONCEPTS

 \bullet Security and privacy \to Economics of security and privacy.

KEYWORDS

real-world electronic payment data, fraud detection, adversarial autoencoder, cluster analysis

1 INTRODUCTION

Digital payment refers to transactions that consumers pay for products or services on the Internet. With the explosive growth of electronic commerce, more and more people choose to purchase on the Internet. Different from traditional face-to-face payments, digital transactions are ensured by a third-party digital payment platform. The security of the third-party platform is the primary concern. The digital payment brings huge convenience to people's daily life, but it is vulnerable to cybercrime attacks [25] [28]. There are many kinds of fraud behaviors. For example, fraudsters may pretend to be a staff in a digital payment platform and communicate with normal users to steal valuable information. Some fraudsters will use fake identities to transact in these platforms. An estimated 73% of enterprises report some form of suspicious activity that puts around \$7.6 of every \$100 transacted at risk [1]. Those frauds cause tremendous damage to companies and consumers.

Challenges. Automatic detection for fraud payments is a hot topic in companies and researchers. Many researchers focus on understanding fraud users' behavior patterns. It is believed that fraud users have different habits comparing with benign users. The first challenge is how to find useful features to distinguish fraud users with benign users. Sun et al. [19] use the clickstream to understand user's behavior and intentions. Some other features like transaction records [33], time patterns [11] and illicit address information [13], etc, are also proved useful in fraud detection. Fraud users always have social connections. Some researchers focus on analyzing user's social networks to find suspicious behaviors [4] [21] by graph models. They believe fraud users have some common group behaviors.

The limitation of the above methods is that it is hard to manually find appropriate features to detect frauds. In traditional fraud detection methods, researchers should try many features until the powerful features are found, and these features may be partial in practice. With the help of deep learning, we can automatically learn the best "feature". Autoencoder [15] is an unsupervised model to learn efficient data codings. It can get rid of "noise" features and only leave essential features. Origin features are encoded to latent representations by autoencoder. Makhzani et al. [17] combine autoencoder and generative adversarial network (GAN) [9], and propose a novel model called "adversarial autoencoder (AAE)". AAE can generate data's latent representations matching the aggregated posterior in an adversarial way.

Another challenge is lacking sufficient and convincing manually labeled data in the real world. Manually labeled data are always hard to obtain in reality. It costs a vast human

resource to identify fraud users manually [24]. Besides, the human's judgment is sometimes subjective, and it is difficult to detect cunning cheaters. Some researchers use unsupervised learning or semi-supervised learning models to detect frauds [7]. However, for unsupervised learning, it is hard to set targets and evaluate the performance in training models.

New deceptive patterns of fraud users appear everyday. With the development of detection methods, fraud users also evolve quickly to anti-detection. It is impossible to find all detection rules manually. Labeled data are based on historical experience, and it is hard to find unseen fraud patterns by using labeled data. Since unsupervised learning has no past knowledge [5], we can use unsupervised learning methods to find new fraud patterns.

In our work, we aim at overcoming these real-world challenges in fraud detection. We aim at analyzing users' behaviors and detecting fraud users with a small ratio of labeled data. Furthermore, we want to play an active role in the competition between fraud detection and anti-detection. We aim at detecting potential fraud users who cannot be detected by existing detection knowledge.

FraudJudger. We propose a fraud detection model named FraudJudger to detect digital payment frauds automatically. Our detection model contains three steps. First, we merge users' operation and transaction data. Then merged features are converted to latent representations by adversarial autoencoder. We can use these latent representations to classify users. It is a semi-supervised learning process, which means we only need a few labeled data to train the classification model. Finally, new fraud patterns can be detected by cluster analysis.

Contributions. In summary, our work makes the following main contributions:

- (1) We design a novel automated fraud detection paradigm for real-world application. Based on the paradigm, we propose a digital payment fraud detection model FraudJudger to overcome the shortcomings of real-world data. Our model requires fewer labeled data and can learn efficient latent features of users.
- (2) Our experiment is based on real-world data. The experiment result shows that our detection model achieves better detection performance with only 10% labeled data compared with other well-known supervised methods. We propose a new measurement Cluster Recall to evaluate cluster results, and our model outperforms others.
- (3) Our model can discover potential fraud users who can not be detected by existing detection rules, and analyzing behaviors of these potential fraud users can help companies build a safer payment environment.

Roadmaps. The remainder of the paper is organized as follows. In Section 2, we present related work. Our improved detection paradigm is provided in Section 3. Section 4 presents the details of our detection model FraudJudger. Our experiment is shown in Section 5. Finally, we conclude our research in Section 6.

2 PRELIMINARIES

Digital Payment Fraud Detection

Recently, fraud detection on digital payment platforms becomes a hot issue in the finance industry, government, and researchers. There is currently no sophisticated monitoring system to solve such problems since the digital payment platforms have suddenly emerged in recent years. Researchers often use financial fraud detection methods to deal with this problem. The types of financial fraud including credit card fraud [8], telecommunications fraud [10], insurance fraud [27] and many researchers regard these detection problems as a binary classification problem. Traditional detection method uses rule-based systems [3] to detect the abnormal behavior, which is eliminated by the industry environment where financial fraud is becoming more diverse and updated quickly. With the gradual maturity of machine learning and data mining technologies, some artificial intelligence models have gradually been applied to the field of fraud detection. The models most favored by researchers are Naive Bayes (NB), Support Vector Machines (SVM), Decision Tree, etc. However, these models have a common disadvantage that it is easy to overfit the training data for them. In order to overcome this problem, some models based on bagging ensemble classifier [30] and anomaly detection [2] are used in fraud detection. Besides, there are also researchers who use an entity relationship network [20] to infer possible fraudulent activity. In recent years, more and more deep learning models are proposed. Generate adversarial network (GAN) [9] is proposed to generate adversarial samples and simulate the data distribution to improve the classification accuracy, and new deep learning methods are applied in this field. Zheng et al. [33] use a GAN based on a deep denoising autoencoder architecture to detect telecom fraud.

Many researchers focus on the imbalanced data problem. In the real world, fraud users account for only a small portion, which will lower the model's performance. Traditional solutions are oversampling minority class [6]. It does not fundamentally solve this problem. Zhang et al. [32] construct a clustering tree to consider imbalanced data distribution. Li et al. [14] propose a Positive Unlabeled Learning (PU-Learning) model that can improve the performance by utilizing positive labeled data and unlabeled data in detecting deceptive opinions.

Some researchers choose unsupervised learning and semisuper-

vised learning due to lack of enough labeled data in the real-world application. Unsupervised learning methods require no prior knowledge of users' labels. It can learn data distributions and have potential in finding new fraud users. Zaslavsky et al. [31] use Self-Organizing Maps (SOM) to analyze transactions in payment platforms to detect credit card frauds. Roux et al. [22] proposed a cluster detection based method to detect tax fraud without requiring historic labeled data.

In our work, we use semi-supervised learning to detect fraud users, and an unsupervised method is applied in analyzing fraud users patterns and finding potential fraud users.

Adversarial Autoencoder

Adversarial Autoencoder (AAE) is proposed by Makhzani et al [17]. AAE is a combination of autoencoder (AE) and generative adversarial network (GAN). Like GAN, AAE has a discriminator part and a generative part. The encoder part of an autoencoder can be regarded as the generative part of GAN. The encoder can encode inputs to latent vectors. The mission of AAE's discriminator is discriminating whether an input latent vector is fake or real. The discriminator and generator are trained in an adversarial way. AAE is trained in an unsupervised way, and it can be used in semi-supervised classification.

Autoencoder. AE is a feedforward neural network. The information in its hidden layer is called latent variable z, which learns latent representations or latent vector of inputs. Recently, AE and its variants like sparse autoencoder (SAE) [18], stacked autoencoder [26] have been widely used in deep learning. Basic autoencoder consists of two parts: the encoder part and the decoder part. Encoders and decoders consist of two or more layers of fully connected layers. The encoding process is mapping the original data feature x to the low-dimensional hidden layer z.

$$z = p(x) \tag{1}$$

The decoding process is reconstructing the latent variable z to the output layer x' whose dimension is the same as x.

$$x' = q(z) \tag{2}$$

Finally, it optimizes its own parameters according to the Mean Square Error loss (MSE-loss) of x and x'.

$$AE_{loss} = \frac{1}{n} \sum_{i=1}^{n} (x - x')^2$$
 (3)

Generative adversarial autoencoder. GAN is first proposed by Ian Goodfellow et al. [9] as a new generation model. Once proposed, it becomes one of the most popular models in the

deep learning field. The model mainly consists of two parts, generator G and discriminator D. The model can learn the prior distribution p(x) of training data and then generate data similar to this distribution. The discriminator model is a binary-classifier that is used to distinguish whether the sample is a newly generated sample or the real sample. GAN is proposed based on game theory, and its training process is a process of the mutual game. In the beginning, the generator generates some bad samples from random noise, which is easily recognized by the discriminator, and then the generator can learn how to generate some samples that make the discriminator difficult to discriminate or even misjudge. In each training round, GAN will update itself through the process of loss back-propagation. After multiple rounds of the game, the fitting state is finally reached, that is, the generator can generate samples that hard to be distinguished by the discriminator. Here is the loss function of GAN:

$$\min_{G} \max_{D} \mathbb{E}_{x \sim p_{data}}[\log D(x)] + \mathbb{E}_{z \sim p(z)} \log (1 - D(G(z))) \tag{4}$$

where G represents the generator, D represents the discriminator, and D(x) represents a neural network that computes the probabilities that x is real-world samples rather than the generator. p(z) represents the distribution of the noise samples z, and D(G(z)) represents a neural network that computes the probabilities that a sample is generated by the generator.

Comparing AAE to GAN. Adversarial autoencoder and generative adversarial network have many similarities in unsupervised learning. Both of them can learn data distributions. However, when dealing with discrete data, it will be hard to backpropagate gradient by GAN [29]. Many discrete features are encoded by one-hot encoding methods. The discriminator of GAN may play tricks that it only needs to discriminate whether the inputs are encoding in the one-hot format. AAE learns latent representations of input features and encodes them as continuous data. The discriminator part of AAE focuses on discriminating latent representations rather than initial inputs so that the original data type of input features does not matter. So AAE has advantages in dealing with discrete features comparing with GANs. In digital payment platforms, many features are discrete, which need to be encoded in one-hot format. It is more reasonable to choose AAE.

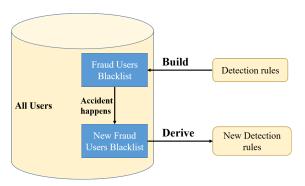
3 FRAUD DETECTION PARADIGM

In this section, we present the traditional fraud detection paradigm on the electronic payment platform first, and then we show our improved paradigm.

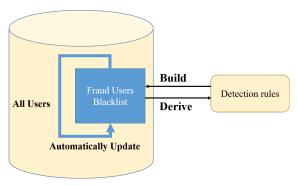
Traditional Fraud Detection Paradigm

Many digital payment platforms have been devoted to fraud detection for many years. These platforms have their own fraud users blacklists, and they track and analyze fraud users on the blacklists continuously. They have concluded many detection rules based on years of experience. As shown in Fig 1(a), platforms can use these detection rules to detect new fraud users and build a larger fraud user blacklist. It is impossible to gather all kinds of fraud users in this blacklist. There always exists unknown fraud users. These unknown fraud users cannot be detected based on existing detection rules. Moreover, if fraud users change their behavior patterns, they can escape from being detected by the platforms easily. In the traditional fraud detection paradigm, platforms cannot find new fraud patterns until new patterns of fraud users appear after they cause visible accidents on platforms.

The limitations of traditional fraud detection paradigm are obvious. Platforms can only detect fraud users by existing knowledge. It is a passive defending paradigm. Platforms cannot update their detection rules to defense unknown fraud users automatically, which makes themselves vulnerable when new patterns of fraudsters appear.



(a) Traditional fraud detection paradigm



(b) Improved fraud detection paradigm

Figure 1: Fraud detection paradigms

Improved Fraud Detection Paradigm

Traditional fraud detection paradigm cannot update detection rules until visible accidents happen, which will cause huge losses to platforms and other users. It is better to have an improved paradigm that can update its blacklist automatically. Platforms can derive new detection rules from new detected users. The improved fraud detection paradigm is shown in Fig 1(b).

The most critical part of the improved paradigm is automatically updating fraud users blacklist. It requires the paradigm can detect new fraud users from unknown users, especially potential fraud users who can not be detected by existing detecting rules. Compared with traditional fraud detection paradigm, our improved paradigm can find new patterns of fraud users before they appear in large numbers and cause huge losses to others. The potential fraud users detection is offline, and the cost for the automatically updating part will not have much influence in practice.

Based on the improved fraud detection paradigm, we design a creative fraud users detection model, FraudJudger. It can detect fraud users and actively identify fraud users beyond existing detecting rules from unknown users.

4 FRAUDJUDGER: FRAUD DETECTION MODEL Model Overview

In this section, we introduce our fraud detection model, FraudJudger. As shown in the new detection paradigm, our model should contain two main functions: building fraud users blacklist and automatically updating the blacklist. The overview of our detection model is shown in Fig 2. The whole detection model contains three phases:

Phase I: Merging features from raw data. Platforms collect two main classes of information: operation data and transaction data. We first merge the two classes data, and the merged features are passed to our fraud detection part.

Phase II: Building fraud users blacklist. Merged features in Phase I are of high dimensions, which can not be used directly. We can omit ineffective and noisy features and get efficient low dimension features with the help of adversarial autoencoder. In the meantime, we can detect fraud users by a few labeled data. It is a semi-supervised learning process. Detected fraud users will be added in the blacklist.

Phase III: Updating fraud users blacklist by cluster analysis. The key idea is to find new fraud users beyond existing detection rules. In this phase, we train a new AAE network without labels to learn the latent representations of users. Then we cluster these latent variables from the network. After clustering latent variables, different users groups are formed. We detect fraud users with new patterns from these fraud groups.

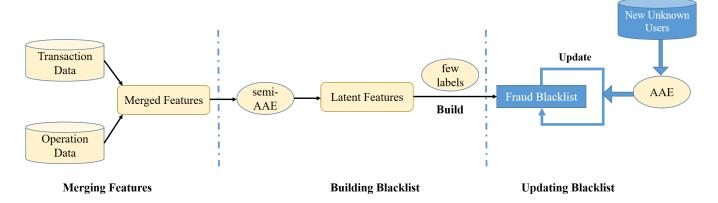


Figure 2: The overview of FraudJudger

Merging Features

Many electronic payment platforms record users' operation and transaction information. Operation data contain users' operation actions on payment platforms, such as device information, operation type (changing password, viewing balance, etc.), operation time, etc. Transaction data contain user's transaction information, such as transaction time, transaction amount, transaction receiver, etc.

A user may leave many operation and transaction records on the electronic payment platform. We proposed an appropriate method to merge a user's records on the platform.

We merge the two kinds of features by the key feature, which is "user id". It means that features belong to the same user will be merged. The value of each feature can be divided into two types, numeric and non-numeric. Numeric features can be analyzed directly. For non-numeric features, such as location information or device types, we use one-hot encoding method to convert them into a numeric vector. Each non-numeric feature is mapped into a discrete vector after one-hot encoding. If two features f_i and f_j have connections, we will construct a new feature f_{new} to combine the two features. The new feature f_{new} contains statistic properties of f_i and f_j .

Building fraud users blacklist

In this phase, our model detects fraud users and build a fraud users blacklist. The main purposes of our models in this phase are:

- (1) Learning latent vectors of users.
- (2) Detecting fraud users by latent vectors with a small scale of labels.

The dimension of merged features from Phase I is too high to analyze directly for the following reasons:

(1) Raw data contain irrelevant information, which is noise in our perspective. These irrelevant features will waste

- computation resources and affect the model's performance.
- (2) High dimension features will weaken the model's generalization ability. Detection model will be easily overfitted.

We should reduce the dimension of features and only leave essential features. Furthermore, if we manually choose important features based on experience, it will be hard to find new fraud patterns when fraud users change their attack patterns.

We build a semi-supervised AAE (semi-AAE) based fraud detection model to learn the latent representations of merged features and classify users. Our detection network contains three parts: encoder E, decoder E' and two discriminators D_1 and D_2 . Fig 3 shows the architecture of our detection network.

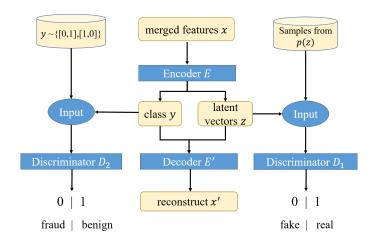


Figure 3: Architecture of semi-AAE network for fraud detection in FraudJudger

Encoder: For an input merged feature x, encoder E will learn the latent representation z of x. The dimension of the latent variables z is less than the dimension of the input x, and the encoder's network structure determines it. The encoding procedure can be regarded as dimensionality reduction. Besides, it will output an extra one-hot variable y to indicate the class of input value, which is a benign user or fraud user in our model. Our model uses y to classify an unknown user. The inner structure of the encoder is a multi-layer network in our model.

$$E(x) = (y, z) \tag{5}$$

Decoder: The purpose of the decoder is learning how to reconstruct the input of the encoder from encoder's outputs. The decoder's procedure is the inverse of the encoder. Inputs of the decoder E' are outputs of the encoder E. The decoder will learn how to reconstruct inputs x from y and z. The output of the decoder is x'. The inner structure of the decoder is also the inverse of the inner structure of the encoder.

$$E'(y,z) = x' \tag{6}$$

Loss of Encoder-Decoder: The loss of the encoder and the decoder L_{e-d} is defined by mean-square loss between the input x of the encoder and output x' of the decoder. It measures the similarity between x and x'.

$$L_{e-d} = \mathbb{E}((x - x')^2) \tag{7}$$

Generator: Encoding the class y and latent vectors z from x can be regarded as the generator. Let p(y) be the prior distribution of y, which is the distributions of fraud users and benign users in the real world. And p(z) is the prior distribution of z, which is assumed as Gaussian distribution: $z \sim \mathcal{N}(\mu, \sigma^2)$. The generator tries to generate y and z in their prior distributions to fool the discriminators. The loss function of the generator L_G is:

$$L_G = -\mathbb{E}(\log(1 - D_1(z)) + \log(1 - D_2(y))) \tag{8}$$

Discriminator: Like the discriminator of GAN, we use discriminators in our model to judge whether a variable is real or fake. Since the encoder has two outputs, y and z, we have two discriminators to discriminate them separately. The discriminators will judge whether a variable is in the real distribution. The loss function of discriminators L_D are defined as:

$$L_{D_1} = -\mathbb{E}(a_z log(D_1(z)) + (1 - a_z) log(1 - D_1(z)))$$

$$L_{D_2} = -\mathbb{E}(a_y log(D_2(y)) + (1 - a_y) log(1 - D_2(y)))$$

$$L_D = L_{D_1} + L_{D_2}$$
(9)

where a_z , a_y are the true labels (fake samples or real) of inputs z and y. The total loss of the discriminator part is the sum of each discriminator.

Classifier: We can teach the encoder to output the right label y with the help of a few samples with labels. And the loss function L_C is:

$$L_C = -\mathbb{E}(a_u' \log(y) + (1 - a_u') \log(1 - y)) \tag{10}$$

where a_y' means the right label (fraud samples or benign) for a sample, and y is the output label from the encoder. When the encoder outputs a wrong label, the classifier will back-propagate the classification loss and teach the encoder how to predict right labels correctly.

Training Procedure: The generator generates like the real label information y and latent representations z by the encoder network. Two discriminators try to judge whether the inputs are fake or real. It is a two-player min-max game. The generator tries to generate true values to fool discriminators, and discriminators are improving discrimination accuracy. Both of the generator and discriminators will improve their abilities simultaneously. For samples with labels, they can help to increase the classification ability of our model.

Once the training of the semi-AAE model finishes, we can use it to classify users and build a fraud users blacklist.

Updating fraud users blacklist

The fraud detection part of FraudJudger can help us identify users based on rules we have known. We also hope that our model can detect users beyond existing detecting rules that we have known. In this section, we will teach our model how to learn unknown rules. The intuition is that we can identify potential fraud users with new fraud patterns. The architecture of the fraud updating part is shown in Fig 4. It contains two parts, learning latent representations of unknown users by AAE network, and finding new fraud patterns from latent representations.

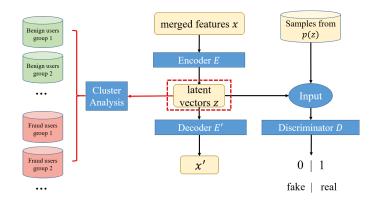


Figure 4: Architecture of detecting new fraud patterns in FraudJudger

Learning latent representations from unknown users. First, we build another adversarial autoencoder network to learn latent representations of new users without labels. As we can see from Fig 4, the network of learning latent representations in this phase has slight changes comparing with the network in Fig 3.

Since we need to find new fraud patterns from unknown users, we do not have label information in training data. We want to learn appropriate latent representation z of input x so that we can analyze users by z. The first change of the network is that the encoder only outputs latent representation z instead of label information y. All information of a user is contained in the latent representation. The discriminator for label information is deleted as well. Since we have no data with labels, we do not have loss function for classification as well. The training phase of this network is also a two-player min-max game.

Cluster analysis to find potential fraud users. After learning users' latent representations, we can find potential fraud users from unknown users by cluster analysis. Algorithm 1 shows the procedure of finding potential fraud users.

First, we classify unknown users by the classifier we construct in Section 4. Detected fraud users in this step are identified based on existing detection rules. Our aim is finding potential fraud users who have unknown fraud patterns. Potential fraud users will be wrongly classified as benign users in this step. We cluster users by their latent representations. Fraud users' behavior patterns are different from benign users'. Cluster analysis can cluster users with similar behavior patterns in the same group. We choose k-means as our cluster analysis method. Users will form k clusters by k-means. Ideally, users can be divided into two groups by clustering, one is fraud users group, and the other one is benign users group. However, it does not work in reality. Both of benign users and fraud users contain various kinds of behavior patterns on the electronic payment platforms. It is not reasonable to only cluster users into two groups. An appropriate cluster number $n_{cluster}$ should be chosen. And users will be partitioned into $n_{cluster}$ groups. Each group contains users in a similar behavior pattern. Each group will be a benign user group or fraud user group depending on the ratio of detected fraud users. If the ratio is larger than a threshold t_{fraud} , we regard this group as fraud users group. If we find a user who is judged as a benign user in a fraud user group, he has high similarities with fraud users in his group, which indicates that he is more likely to be a fraud user in practice.

The intuition of our potential fraud users detection algorithm is that fraud users will gather together by clustering, and the learned latent representations ensure it. In traditional detection methods, features are manually chosen based on

Algorithm 1: Finding Potential Fraud Users

```
Input: Set of unknown users U = \{u_1, u_2, ..., u_n\};
   Classifier Clf // The classification model we constructed
   Cluster numbers n_{cluster}, the threshold of fraud users
   ratio t_{fraud};
   Output: Potential fraud users set Up
 1 Set of users' predicted labels Y = \{y_1, y_2, ..., y_n\};
 <sup>2</sup> Set of clustering group G = {g_1, g_2, ..., g_{n_{cluster}}};
 3 for i = 1, ..., n do
        y_i = Cl f(u_i) // Classify each user by FraudJudger;
 5 end
 6 G = Cluster(U, n_{cluster}) // Cluster users to <math>n_{cluster}
     groups;
 7 for i = 1, ..., n_{cluster} do
 8
        Calculate the ratio of fraud users r_{faud};
        if r_{faud} > t_{fraud} then
 9
           for user u_i in group i do
10
                if y_i = benign users then
11
                    Add u_i to U_p
12
                end
13
            end
14
15
        end
16 end
```

historical knowledge. We cannot find new fraud patterns in this way. In our FraudJudger model, we can learn latent representations of users without prior fraud detection knowledge. Even if fraud users change part of their fraud patterns, our model can still detect them.

If potential fraud users are found, we can update our backlist and new detection rules can be derived by platforms.

5 EXPERIMENT

In this section, we first describe the real-world dataset we use in Section 5. Then we evaluate FraudJudger's detection performance in Section 5. In order to intuitively showing the latent representations, we visualize the latent vectors of users in Section 5. Next, we evaluate the performance of cluster analysis in Section 5. Finally, we find the best dimension of latent representations in Section 5.

Dataset Description

We use a real-world dataset from Bestpay, which is a popular digital payment platform. The dataset has been anonymized before we use in case of privacy leakage. The dataset contains more than 29,000 user's operation behaviors and transaction behaviors in 30 days. All users in the dataset are manually labeled. We regard labels in this dataset as ground truth. In this

dataset, the amount of fraud users is 4,046, which accounts for 13.78% of total users. The dataset contains two kinds of data, one is operation data, and the other one is transaction data. There are 20 features in operation data and 27 features in transaction data. Some important operation features are listed in Table 1, and part of important transaction features are listed in Table 2.

Table 1: Part features in operation data

Feature	Explanation	Missing rate
mode	user's operation type	0%
time	operation time	0%
device	operation device	29.3%
version	operation version	19%
IP	device's IP address	18.0%
MAC	device's MAC address	89.9%
os	device's operation system	0%
geo_code	location information	33.9%

Table 2: Part features in transaction data

Feature	Explanation	Missing rate
time	transaction time	0%
device	transaction device	34.2%
tran_amt	transaction amount	0%
IP	device's IP address	14.6%
channel	platform type	0%
acc_id	account id	62.1%
balance	balance after transaction	0%
trains_type	type of transaction	0%

As shown in Table 1 and Table 2, there are some common features in both operation data and transaction data. We have some essential and useful information, like IP address, time, amounts, etc, to analyze a user's behavior. After merging features, we get 2174 dimensions of features for each user. Some features have a high missing rate, like acc_id . We filter out features with a missing rate more than 30%, and get 940-dimensional merged features for each user. FraudJudger will analyze the 940-dimensional merged features to detect frauds.

Detection Performance

In this experiment, we evaluate the detection ability of Fraud-Judger. First, we compare the model's performance with different proportions of labeled data. Then, we compare Fraud-Judger with other well-known supervised detection methods. Different proportions of labeled data. We use 20,000 samples for training and the rest 9,354 samples for evaluating. To evaluate the performance of our model, we set five groups of experiments with different proportions of labeled samples:

- 1% samples with labels.
- 2.5% samples with labels.
- 5% samples with labels.
- 10% samples with labels.
- 25% samples with labels.

The dimension of latent representations in our experiment is 100. We use a five-layer neural network as the structure of our encoder and decoder. The number of neurons in each hidden layer is 1024. Models are trained in 500 epochs, and the batch size in training is 200.

We use four acknowledged standard performance measures to evaluate our model, which is precision, accuracy, recall and F-1 score. Precision is the fraction of true detected fraud users among all users classified as fraud users. Accuracy is the proportion of users who are correctly classified. Recall is intuitively the ability of the model to find all the fraud samples. F1-score is a weighted harmonic mean of precision and recall.

$$\frac{1}{F1 - score} = \frac{1}{Precsion} + \frac{1}{Recall} \tag{11}$$

And the result is shown in Fig 5.

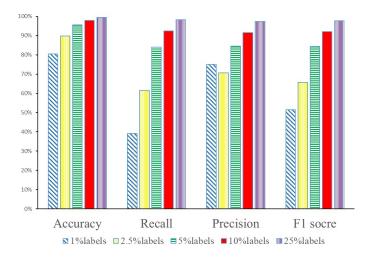


Figure 5: Accuracy, Precision, Recall and F1 Score of models

Fig 5 illustrates our model FraudJudger can achieve better performance with more labeled training samples. When the ratio of labeled samples is less than 10%, the performance of the model increases rapidly as the ratio of labeled sample increases. When the ratio of labeled samples is more than 10%, the increasing speed slows down. As we mentioned before, it is hard to obtain enough labeled samples to train our model in practical application. We do not need to use a large

number of manually labeled data. Our experiment result shows that FraudJudger can achieve excellent classification performance with a small ratio of labeled data.

Compared with supervised models. We compare our model's classification performance with other supervised classification models. Three different excellent machine learning models are chosen: Linear Discriminant Analysis (LDA), Random Forest and Adaptive Boosting model (AdaBoost). We set three groups of FraudJudger models with 5% labels, 10% labels, and 20% labels, respectively. We use the ROC curve to evaluate the result. The result is shown in Figure 6, and the AUC of each model is shown in Table 3.

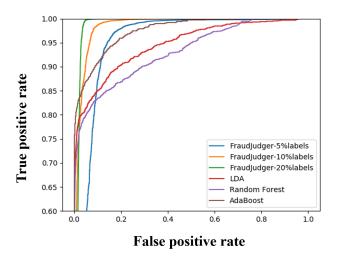


Figure 6: ROC of FraudJudger and other models

Table 3: AUC of FraudJudger and other models

Models	AUC
FraudJudger-5%labels	0.944
FraudJudger-10%labels	0.983
FraudJudger-20%labels	0.985
LDA	0.946
Random Forest	0.930
AdaBoost	0.975

As we can see from the result, the model's detection accuracy increases with more labeled training data. When the proportion of labeled data is larger than 10%, FraudJudger outperforms all other supervised classification models. If we use fewer labels, FraudJudger still has satisfying performance. Compared with other supervised algorithms, we save more than 90% work on manually labeling data and we achieve better performance.

In conclusion, FraudJudger has an excellent performance on fraud users detection even with a small ratio of labeled data. Comparing with other supervised fraud detection methods, FraudJudger has a low requirement for the amount of labeled data. Our model can be applied in more realistic situations.

Visualization of Latent Representation

FraudJudger uses learned latent representations to detect fraud users. In order to have an intuitively understanding of the latent representations, we use t-SNE [16] to visualize the latent representations learned from FraudJudger. T-SNE is a practical method to visualize high-dimensional data by giving each data point a location in a two-dimensional map. Here we choose the dimension of latent representations equals to 100, and the ratio of labeled data is 10%. The visualized result of t-SNE is shown in Fig 7.

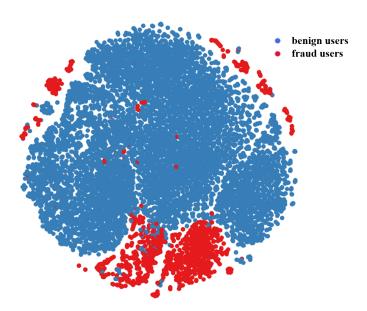


Figure 7: Visualization of latent representations by t-SNE

As we can see from Fig 7, the red points represent fraud users, and blue points represent benign users. Fraud users and benign users are well separated by latent representations. Benign users gather together and benign users are isolated to benign users. It means that the latent representations learned from FraudJudger can well separate benign users and fraud users.

Furthermore, we cluster latent representations into five groups by K-means, and we visualize the result in Fig 8.

Fig 8 contains five different colors, and five colors representing five different groups of users. It is hoped that benign users and fraud users will form different groups after clustering, and the cluster result verifies it. The dividing lines

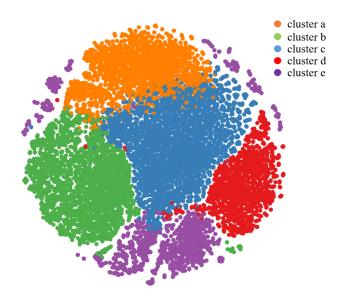


Figure 8: Visualization of cluster result of latent representations

between different groups are quite apparent. Comparing Fig 8 with Fig 7, we can find that most fraud users are clustered into the same group in Fig 8. The fraud users in Fig 7 are corresponding to the purple group in Fig 8. Benign users with different behavior patterns are clustered into four different groups. Fraud users and benign users are well separated by cluster analysis.

Cluster Result

In this section, we measure the performance of cluster analysis. As we mentioned in Section 4, we use cluster analysis to find potential fraud users. A more reasonable cluster result indicates that more likely to find potential fraud users.

After clustering, users are clustered into $n_{cluster}$ groups, and each group contains fraud users and benign users. If a group's fraud users ratio is larger than the threshold t_{fraud} , we regard this group as fraud group. However, different users may gather together because of other criterions, such as age, gender, etc. Different ages or genders of users will gather together instead of fraud users or benign users. We should measure whether users gather together with the right criterion.

We propose a new measurement \mathcal{R} called "Cluster Recall" to measure the performance of the cluster result in gathering fraud users into the same group. \mathcal{R} equals to the ratio of the number of fraud users in fraud groups and the number of all fraud users. A larger cluster recall indicates that more fraud users will gather into the same group, and the latent

variables are better in representing fraud behaviors. A more reasonable learned latent representations will lead to a better cluster recall.

$$\mathcal{R} = \frac{\text{the number of fraud users in fraud groups}}{\text{the number of total fraud users}}$$
 (12)

We set the threshold t_{fraud} equals to 0.7. And we have four different models:

- (1) Origin features: merged features without dimensionality reduction
- (2) DAE: latent representations learned by DAE [22] (Denoising Autoencoder)
- (3) VAE: latent representations learned by VAE [12] (Variational Autoencoder)
- (4) FraudJudger: our proposed model in learning latent representations

In the first group, we cluster origin features directly. Both of DAE and VAE are well-known unsupervised methods to learn representations of a set of data. We use them as comparison models. We use k-means as our cluster methods. We set $n_{cluster} = 2, 5, 100$, and the result is shown in Table 4.

Table 4: Cluster Recall for different models

Number of cluster	10	50	100
Origin Features	0.05	0.18	0.36
DAE	0.14	0.43	0.55
VAE	0.09	0.32	0.42
FraudJudger	0.30	0.48	0.59

Table 4 shows that our proposed model FraudJudger has a better performance than VAE and DAE in all three groups of different cluster numbers. It indicates that our model can better learn behavior patterns of fraud users. When the cluster number increases, the cluster recall is larger. However, it is meaningless if we use a too large number of clusters. If n_{cluster} is too large, the number of users in each group after clustering will be small. It will be hard for digital payment platforms to analyze users' behavior patterns in this group. All of the dimensionality reduction models have a significant improvement compared with the group that uses origin features without dimensionality reduction. The experiment demonstrates that fraud users with similar fraud patterns will gather together in our model. We can use our model to find potential fraud users. If we set a lower t_{fraud} , we can find more suspicious potential fraud users, and the credibility of suspicious potential users will drop. We should balance this in the real-world application.

Dimension of Latent Representations

We analyze the performance of different dimensions of latent representations in FraudJudger to find the appropriate dimensions in practice. We use cluster recall $\mathcal R$ and adjust mutual information (AMI) [23] to measure models' performance in different dimensions.

AMI is a variation of mutual information (MI) to compare two clusterings results. A higher AMI indicates the distributions of the two groups are more similar. For two groups A and B, the AMI is given as below:

$$AMI(A,B) = \frac{MI(A,B) - E(MI(A,B))}{avg(H(A),H(B)) - E(MI(A,B))}$$
(13)

In our experiment, we calculate the AMI between data distribution of real data and data distribution of cluster results. We use 10% labeled data when training FraudJudger. Ten groups of different dimensions of latent representations from 0 to 512 are conducted, and the result is shown in Fig 9:

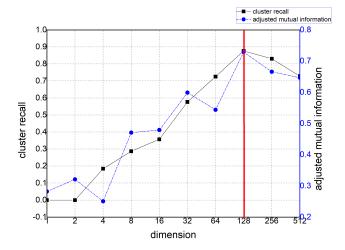


Figure 9: Performance of different dimensions of latent representations

The result shows that the performance of FraudJudger varies with dimensions of latent representations. When the dimension is too low (dimension = 1 or 2), cluster recall is 0. Nearly no fraud users gather together in the same group. It shows that FraudJudger has poor performance in this case. Low dimensions of latent vectors cannot learn data distribution well. The model will lose many important features due to too low dimensions. When the dimension is higher, latent vectors contain more information about origin data, and the model's performance is better. When the dimension is around 128, FraudJudger has the best performance both in cluster recall and AMI. When the dimension of latent representations is too high, the performance decreases

again. Under this circumstance, the model will learn a lot of noise features, which is harmful. Besides, a large dimension will lead to high model complexity and over-fitted. Thus, we should choose the dimension of latent representations around 128.

6 CONCLUSION

In this paper, we proposed a novel fraud users detection model FraudJudger on real-world digital payment platforms. FraudJudger can learn latent features of users from original features and classify users based on the learned latent features. We overcome restrictions of real-world data, and only a few labeled training data are required. Fraud patterns are diverse and evolving, and our proposed method can be used in finding potential fraud users from unknown users, which is useful in anti-frauding. Our experiment is based on a real-world dataset, and the result demonstrates that FraudJudger has a good performance in fraud detection. Compared with other well-known methods, FraudJudger has advantages in learning latent representations of fraud users and saves more than 90% manually labeling work. We have seen broad prospects of deep learning in fraud detection.

REFERENCES

- Aerospike. 2019. Enabling Digital Payments Transformation. Retrieved March 28, 2019 from https://www.aerospike.com/lp/enablingdigital-payments-transformation-ebook
- [2] Mohiuddin Ahmed, Abdun Mahmood, and Md Rafiqul Islam. 2015. A survey of anomaly detection techniques in financial domain. Future Generation Computer Systems 55 (01 2015), 278–288. https://doi.org/ 10.1016/j.future.2015.01.001
- [3] Alejandro Correa Bahnsen, Djamila Aouada, Aleksandar Stojanovic, and Björn Ottersten. 2016. Feature engineering strategies for credit card fraud detection. Expert Systems with Applications 51 (2016), 134– 142.
- [4] Alex Beutel, Wanhong Xu, Venkatesan Guruswami, Christopher Palow, and Christos Faloutsos. 2013. Copycatch: stopping group attacks by spotting lockstep behavior in social networks. In Proceedings of the 22nd international conference on World Wide Web (WWW). ACM, 119– 130
- [5] Fabrizio Carcillo, Yann-Aël Le Borgne, Olivier Caelen, Yacine Kessaci, Frédéric Oblé, and Gianluca Bontempi. 2019. Combining Unsupervised and Supervised Learning in Credit Card Fraud Detection. *Information Sciences* (2019).
- [6] Nitesh V Chawla, Kevin W Bowyer, Lawrence O Hall, and W Philip Kegelmeyer. 2002. SMOTE: synthetic minority over-sampling technique. Journal of artificial intelligence research 16 (2002), 321–357.
- [7] Daniel de Roux, Boris Perez, Andrés Moreno, Maria del Pilar Villamil, and César Figueroa. 2018. Tax Fraud Detection for Under-Reporting Declarations Using an Unsupervised Machine Learning Approach. In Proceedings of the 24th ACM SIGKDD International Conference on Knowledge Discovery & Data Mining. ACM, 215–222.
- [8] Kang Fu, Dawei Cheng, Yi Tu, and Liqing Zhang. 2016. Credit card fraud detection using convolutional neural networks. In Proceedings of the International Conference on Neural Information Processing (ICONIP). Springer, 483–490.

[9] Ian Goodfellow, Jean Pouget-Abadie, Mehdi Mirza, Bing Xu, David Warde-Farley, Sherjil Ozair, Aaron Courville, and Yoshua Bengio. 2014. Generative adversarial nets. In Proceedings of the Advances in neural information processing systems (NIPS). 2672–2680.

- [10] Ledisi G Kabari, Domaka N Nanwin, and Edikan Uduak Nquoh. 2016. Telecommunications Subscription Fraud Detection Using Naïve Bayesian Network. *International Journal of Computer Science and Mathematical Theory* 2, 2 (2016).
- [11] Santosh KC and Arjun Mukherjee. 2016. On the temporal dynamics of opinion spamming: Case studies on yelp. In Proceedings of the 25th International Conference on World Wide Web (WWW). ACM, 369–379.
- [12] Diederik P Kingma and Max Welling. 2013. Auto-encoding variational bayes. arXiv preprint arXiv:1312.6114 (2013).
- [13] S Lee, C Yoon, H Kang, Y Kim, Yongdae Kim, D Han, S Son, and S Shin. 2019. Cybercriminal Minds: An investigative study of cryptocurrency abuses in the Dark Web. In *Network and Distributed Systems Security* Symposium (NDSS).
- [14] Huayi Li, Zhiyuan Chen, Bing Liu, Xiaokai Wei, and Jidong Shao. 2014. Spotting fake reviews via collective positive-unlabeled learning. In Proceedings of the IEEE International Conference on Data Mining (ICDM). IEEE, 899–904.
- [15] Cheng-Yuan Liou, Wei-Chen Cheng, Jiun-Wei Liou, and Daw-Ran Liou. 2014. Autoencoder for words. *Neurocomputing* 139 (2014), 84–96.
- [16] Laurens van der Maaten and Geoffrey Hinton. 2008. Visualizing data using t-SNE. Journal of machine learning research 9, Nov (2008), 2579– 2605.
- [17] Alireza Makhzani, Jonathon Shlens, Navdeep Jaitly, Ian Goodfellow, and Brendan Frey. 2015. Adversarial autoencoders. arXiv preprint arXiv:1511.05644 (2015).
- [18] Andrew Ng et al. 2011. Sparse autoencoder. CS294A Lecture notes 72, 2011 (2011), 1–19.
- [19] Jiao Sun, Qixin Zhu, Zhifei Liu, Xin Liu, Jihae Lee, Zhigang Su, Lei Shi, Ling Huang, and Wei Xu. 2018. FraudVis: Understanding Unsupervised Fraud Detection Algorithms. In Proceedings of the IEEE Pacific Visualization Symposium (Pacific Vis.). IEEE, 170–174.
- [20] Véronique Van Vlasselaer, Tina Eliassi-Rad, Leman Akoglu, Monique Snoeck, and Bart Baesens. 2016. Gotcha! Network-based fraud detection for social security fraud. *Management Science* 63, 9 (2016), 3090–3110.
- [21] Onur Varol, Emilio Ferrara, Clayton A Davis, Filippo Menczer, and Alessandro Flammini. 2017. Online human-bot interactions: Detection, estimation, and characterization. In Proceedings of the Eleventh international AAAI conference on web and social media (ICWSM).
- [22] Pascal Vincent, Hugo Larochelle, Isabelle Lajoie, Yoshua Bengio, and Pierre-Antoine Manzagol. 2010. Stacked denoising autoencoders: Learning useful representations in a deep network with a local denoising criterion. Journal of machine learning research 11, Dec (2010), 3371–3408.
- [23] Nguyen Xuan Vinh, Julien Epps, and James Bailey. 2010. Information theoretic measures for clusterings comparison: Variants, properties, normalization and correction for chance. *Journal of Machine Learning* Research 11, Oct (2010), 2837–2854.
- [24] Bimal Viswanath, M Ahmad Bashir, Mark Crovella, Saikat Guha, Krishna P Gummadi, Balachander Krishnamurthy, and Alan Mislove. 2014. Towards detecting anomalous user behavior in online social networks. In Proceedings of the 23rd USENIX Security Symposium (USENIX Security). 223–238.
- [25] Jarrod West and Maumita Bhattacharya. 2016. Intelligent financial fraud detection: a comprehensive review. Computers & Security 57 (2016), 47–66.

[26] Jun Xu, Lei Xiang, Renlong Hang, and Jianzhong Wu. 2014. Stacked Sparse Autoencoder (SSAE) based framework for nuclei patch classification on breast cancer histopathology. In Proceedings of the IEEE 11th International Symposium on Biomedical Imaging (ISBI). IEEE, 999–1002.

- [27] Wei Xu, Shengnan Wang, Dailing Zhang, and Bo Yang. 2011. Random rough subspace based neural network ensemble for insurance fraud detection. In Proceedings of the Fourth International Joint Conference on Computational Sciences and Optimization. IEEE, 1276–1280.
- [28] Yuanshun Yao, Bimal Viswanath, Jenna Cryan, Haitao Zheng, and Ben Y Zhao. 2017. Automated crowdturfing attacks and defenses in online review systems. In Proceedings of the 2017 ACM SIGSAC Conference on Computer and Communications Security (CCS '17). ACM, 1143–1158.
- [29] Lantao Yu, Weinan Zhang, Jun Wang, and Yong Yu. 2017. Seqgan: Sequence generative adversarial nets with policy gradient. In *Proceedings of the 31th AAAI*.
- [30] Masoumeh Zareapoor, Pourya Shamsolmoali, et al. 2015. Application of credit card fraud detection: Based on bagging ensemble classifier. Procedia computer science 48, 2015 (2015), 679–685.
- [31] Vladimir Zaslavsky and Anna Strizhak. 2006. Credit card fraud detection using self-organizing maps. *Information and Security* 18 (2006), 48.
- [32] Youjun Zhang, Guanjun Liu, Lutao Zheng, Chungang Yan, and Changjun Jiang. 2018. A Novel Method of Processing Class Imbalance and Its Application in Transaction Fraud Detection. In Proceedings of the IEEE/ACM 5th International Conference on Big Data Computing Applications and Technologies (BDCAT). IEEE, 152–159.
- [33] Yu-Jun Zheng, Xiao-Han Zhou, Wei-Guo Sheng, Yu Xue, and Sheng-Yong Chen. 2018. Generative adversarial network based telecom fraud detection at the receiving bank. Neural Networks 102 (2018), 78–86.