Towards Automated Machine Learning: Evaluation and Comparison of AutoML Approaches and Tools

Anh Truong*, Austin Walters*, Jeremy Goodsitt*, Keegan Hines*, C. Bayan Bruss*, Reza Farivar*[†]

*Applied Research, Center for Machine Learning Capital One McLean, VA, USA {anh.truong, austin.walters, jeremy.goodsitt keegan.hines, bayan.bruss}@capitalone.com [†]Department of Computer Science University of Illinois Urbana-Champaign, IL, USA farivar2@illinois.edu

Abstract—There has been considerable growth and interest in industrial applications of machine learning (ML) in recent years. ML engineers, as a consequence, are in high demand across the industry, yet improving the efficiency of ML engineers remains a fundamental challenge. Automated machine learning (AutoML) has emerged as a way to save time and effort on repetitive tasks in ML pipelines, such as data pre-processing, feature engineering, model selection, hyperparameter optimization, and prediction result analysis. In this paper, we investigate the current state of AutoML tools aiming to automate these tasks. We conduct various evaluations of the tools on many datasets, in different data segments, to examine their performance, and compare their advantages and disadvantages on different test cases.

Index Terms—AutoML, automated machine learning, driverless AI, model selection, hyperparameter optimization

I. INTRODUCTION

Automated Machine Learning (AutoML) promises major productivity boosts for data scientists, ML engineers and ML researchers by reducing repetitive tasks in machine learning pipelines. There are currently a number of different tools and platforms (both open-source and commercially available solutions) that try to automate these tasks. The goal of this paper is to address the following questions: (i) what are the available ML functionalities provided by the tools; (ii) how the tools perform when facing a wide spectrum of real world datasets; (iii) find the trade-off between optimization speed and accuracy of the results; and (iv) the reproducibility of the results (a.k.a. tool robustness).

The rest of the paper is organized as follows. Section II covers the history and background of AutoML tools. Next, in Section III we compare the tools' features and functionalities on an automated ML pipeline including data preprocessing, model selection, hyperparameter optimization, and model interpretation. After that, in Section IV we experimentally evaluate the performance of a selected subset of these tools on a large variety of datasets and a range of supervised ML tasks. Finally, we conclude the paper in Section V.

II. BACKGROUND AND HISTORY

Between 1995 to 2015 many ML libraries and tools were developed, spanning from Weka (1990s), RapidMiner (2001),

Scikit-learn (2007-2010), H2O (2011), and Spark MLlib (2013) among many others. Deep Neural Network platforms have also gained popularity in the last 5 years. Tensorflow (2015), Keras (2015) and MXNet (2015) contributed to the wide adoption of deep learning models.

During this time period it became evident to many ML practitioners that extracting the best performance from machine learning models requires substantial human expertise. Developing good models from a dataset is almost an art form involving intuition, experience, and many tedious manual tasks to tune algorithmic parameters. The combination of market pressure for more ML engineers, and the tedious nature of developing 'optimal' ML solutions sparked the idea of automating the ML tasks.

AutoML's initial effort came out of academia and ML practitioners first, and later startups. One of the first attempts was Auto-Weka (2013) [1] from Universities of British Columbia (UBC) and Freiburg, which utilizes algorithms provided by Weka [2]. Auto-sklearn (2014) [3] came next from the University of Freiburg. TPOT [4] was developed at the University of Pennsylvania (2015). Auto-ml [5], an open-source python package, was released in 2016 (to avoid confusion with the general term 'AutoML', please note the spelling for this tool). Auto-sklearn, Auto-ml, and TPOT are all built on the well-known 'scikit-learn' ML package. Other tools followed, including Auto-Keras (2017) [6] from the Texas A&M University running on top of Keras, Tensorflow and Scikit-learn. MLjar (2018) [7] also uses Scikit-learn, in conjunction with Tensorflow. On the same timeframe, some startups started developing their tools for AutoML. Datarobot [8], [9], [10] launched its automated machine learning tool in 2015. H2O-Automl [11], [12] was introduced by the H2O (2016), using ML models from the H2O platform. The H2O team later released their commercialized H2O-DriverlessAI product (2017) [13], and SparkCognition introduced Darwin (2018) [14] utilizing their own ML platform.

After a while, the large cloud providers and technology companies followed suit, offering Automated Machine Learning as a Service (AMLaaS) or standalone products. Google Cloud Automl (2017) [15] runs on Google Cloud platform. Microsoft AzureML (2018) [16] takes advantage of algorithms on Azure, and Salesforce's TransmogrifAI (2018) [17] runs on top of Spark ML, and Uber's Ludwig (2019) [18] runs model training on Horovod, Uber's open-source distributed training framework.

The aforementioned platforms emphasize different aspects of the AutoML space. For example, Darwin, H2O-DriverlessAI and DataRobot provide the functionality of detecting and processing time-series data. They also offer interactive UI to help customers experiment quickly with different machine learning tasks. H2O-DriverlessAI exports a Plain Old Java Object (POJO) or a Model ObJect Optimized (MOJO) for the optimized models to be easily deployed in any Javasupported platform. TPOT exports optimized code for developers. Auto-ml offers 'categorical ensembling', where segments of categories in a column can have different models. Google Cloud AutoML and Auto-keras conduct neural network search [19], [20], for both image and text data.

III. AUTOML PLATFORMS' FEATURES AND FUNCTIONALITY COMPARISON: THE COMMON PIPELINE



Fig. 1. The common AutoML pipeline.

Most AutoML tools follow a common three stage pipeline illustrated in Figure 1. In general, these three components are optimized iteratively to obtain the best outcome. Figure 2 briefly summarizes the comparison across the surveyed tools. More detailed comparisons follow in the subsequent sections.

A. Data Preprocessing and Feature Engineering

Data preprocessing is typically the first task in ML pipelines. At the moment, this task is not handled very well by any of the AutoML tools and still requires considerable human intervention. In particular, this task requires data type and schema detection which have not been widely supported among the AutoML tools. However, once data types are identified, the tools provide appropriate feature engineering for the next component in the pipeline. TransmogrifAI seems to be further ahead in this regard by supporting different detailed data types detection (e.g., addresses, phone numbers, names, currency, etc), however this functionality appears to not be very stable on multiple datasets. H2O-Automl, H2O-DriverlessAI, DataRobot, MLjar and Darwin gain some advantage by offering the ability to detect basic data types or schemas, currently limited to numerical, categorical and timeseries data. Auto-ml, Auto-sklearn, AzureML and Ludwig are less favorable here, in the sense that they can only do feature engineering from user-input specifications, e.g. data types for each column. The other tools need much more human interaction on feature engineering. Auto-sklearn requires users input to convert categorical data into integers (e.g., using label encoder) before any other transformation. TPOT and Autokeras do not provide either data preprocessing or feature generation steps and instead require users to manually perform data pre-processing, and only accept numerical feature matrices.

B. Model Selection, Hyperparameter Optimization, and Architecture Search

In this step, the extracted features from the previous step are used to train many different types of models, each with many different sets of parameters (hyperparameter optimization), then the best model (or an ensemble of models) is selected as the final model. Each tool supports a collection of existing machine learning algorithms to build models. They include, but not limited to, Logistic Regression, tree-based algorithms, SVM, and neural network models. H2O-Automl, Ludwig, DataRobot, Darwin, Auto-ml, Auto-sklearn, MLjar, TransmogrifAI, and TPOT all work in this fashion for supervised methods. DataRobot, H2O-DriverlessAI and Darwin provide additional unsupervised methods such as clustering and outlier detection. TPOT and Darwin also utilize genetic algorithms to iteratively select the best traits of each model and pass them to the next generation. Google Cloud AutoML and Auto-keras work differently, utilizing neural architecture search to select the best neural network model.

For hyperparameter optimization, some of the most popular methods are grid search, random search, and Bayesian search. Auto-Weka uses SMAC (Sequential Model-based Algorithm Configuration, [21]) while Auto-sklearn utilizes SMAC3, a re-implementation of SMAC to efficiently perform Bayesian optimization. H2O-Automl and MLjar apply random search on the parameter spaces, while H2O-DriverlessAI, Ludwig, Auto-ml, TransmogrifAI and Auto-keras use both random and Bayesian search.

In order to reduce time for model search and hyperparameter optimization, it is common to prune the parameter space. In the first approach, the tools attempt to quickly find an initial parameter set. Auto-sklearn and Darwin use pre-processed 'meta-features' from previously trained datasets, each with a known 'meta-learner'. Given a target dataset, they find a similar dataset based on 'meta-feature', and use the closest 'meta-learners' as the initial model. The second approach is to use the relationship between model selection and hyperparameter optimization. H2O-Automl uses the combination of random grid search with stacked ensembles, as diversified models improve the accuracy of ensemble method. The third approach is to fix an allowed runtime for the tools to search for a best model. All AutoML tools, except Auto-ml, currently offer this option. The fourth approach (only applies for H2O-Automl and Auto-sklearn) is to restrict the parameters that cause a slow optimization. For example, non-linear feature approximation combined with KNN models is restricted as it dramatically slows down the optimization.

ΤοοΙ	Platform	Input data sources		Data pre- processing	Data types detected				Feature engineering			ML Tasks		Model selection and Hyperparameter optimization				Quick start / early stop			Model evaluation / Result analysis/ Visualization					
		Spreadsheet datasets	Image, text		Numerical	Categorical	Datetime	Time-series	Other (Hierarchical types) (7*)	Datetime, categorical processing	Imbalance, missing values	Feature selection, reduction	Advanced feature extraction (8*)	Supervised learning (9*)	Unsupervised learning (10*)	Ensemble	Genetic algorithm	Random search	Bayesian search	Neural architecture search	Quick finding of starting model	Allow maximum limit search time	Restrict time consuming combination of components	Model dashboard	Feature importance	Model explainability and interpretation, and reason code
TransmogrifAl	Apache Spark	Y	N	Y(*)	Y	Y	Y	Y	Y	Y	Y	Y	Y	Y	N	Y	N	Y	Y	N	N			Y	Y	
H2O-AutoML	AWS, GCP, Azure	Y	N	Y	Y	Y	Y	Y	N	Y	Y	Y	N	Y	N	Y	N	Y	N	N	N	Y	Y	Y	Y	Y
Darwin (+)	GCP	Y	N	Y	Y	Y	Y	Y	N	Y	Y	Y	Y	Y	Υ	Y	Υ	N	N	Y	Y	Y	N	Y	Y	Y
DataRobot (+)	AWS, GCP, Azure	Y	Υ	Y	Y	Y	Y	Y	N	Y	Y	Y	Y	Y	Y	Y	Y	Y	Y	N	Y(12*)	Y		Y	Y	Y
Google AutoML (+)	Google Cloud	N	Y	Y						N	Y	Y	Y	Y	Y		Y	Y	Y	Y	Y	Y	Y	Y	Y	Y
Auto-sklearn		Y	N	N	N	Ν	Ν	N	Ν	Y(2*)	Y	Y	Y	Y	Ν	Y	Ν	Y	Y	Ν	Y	Y	Y	Y	Y	Y
MLjar (+)	MLJAR Cloud	Y(3*)	N	Y	Y	Y	Ν	N	Ν	Y	Y(4*)	Ν	N	Y(5*)	Ν	Y	N	Y	N	N	N	N	N	Y	Y	N
Auto_ml		Y	Ν	N	Ν	Ν	Ν	N	Ν	Y	Y	Y	Y	Y	Ν	Y	Ν	Y	Y	Ν	Ν	N	Ν	Y	Y	Y
ТРОТ		Y	Ν	N	Ν	Ν	Ν	Ν	N	N	Y	Ν	Y	Y	Ν	Y	Y	Ν	N	N	Ν	Y	Ν	Y	Y	N
Auto-keras		Y	Y	N	N	N	Ν	N	N	N	Y	Y	Ν	Y	Ν	N	N	Y	Y	Y	Y	Y	N	Y	N	Y
Ludwig		Y	Y	Y(*)	Y	Y	N	Υ	Y	N	Y	Y	Y	Y	Ν	Y	Ν	Y	Y	Υ	Y	N	N	Y	Υ	N
Auto-Weka		Y	N	N	Y	Y	N	N	N	N	Y	Y	N	Y	N	Y	N	Y	Y	N	N	Y	Y	Y	N	N
Azure ML (+)	Azure	Y	Y	Y(6*)	Y	Y	Y	Y	N	Y	Y	Y	Y	Y	Ν	Y	Ν	Y	Y	N		Υ	Y	Y	Y	
H2O-Driverless AI (+)	AWS, GCP, Azure	Y(3*)	Y	Y	Y	Y	Y	Y	Y	Y	Y	Y	Y	Y	Y	Y	Y	Y	Y	N	N	N	Y	Y	Y	Y

Fig. 2. Comparison table of functionality for AutoML tools. (+): commercialized tools; (*): the function is not very stable, it fails for some datasets; (2^*) : categorical input must be converted into integers; (3^*) : datasets have to include headers; (4^*) : missing values must be represented as NA; (5^*) : multiclass classification not provided; (6^*) : need some users' input for dataset description such as column types; (7^*) : ability to detect primitive data types and rich data types such as: text (id, url, phone), numerical (integer, real); (8^*) : advanced feature processing: bucketing of values, removing features with zero variance or features with drift over time; (9^*) : supervised learning includes binary classification, multiclass classification, regression; (10^*) : unsupervised learning includes clustering and anomaly detection; (11^*) : model interpretation and explainability refers to techniques such as LIME, Shapley, Decision Tree Surrogate, Partial Dependence, Individual Conditional Expectation, Lift chart, feature fit, prediction distribution plot, accuracy over time, hot spot and reason codes; (12^*) : confirmed by a company spokesperson, we could not find public documentation at the time of publication; In a few empty cells, it is not clear that the functionality is provided from documentations of the tools, to the best of our knowledge.

C. Model Interpretation and Prediction Analysis

This component is currently applied to most commercialized tools such as H2O-DriverlessAI, DataRobot and Darwin whereas it is not the concentration of non-commercialized tools. In essence, it provides detailed result representation through model dashboards, feature importance and different visualization methods, e.g., lift chart and prediction distribution. Those tools even highlight outlier data points that the best model was not confident in predictions, and support 'reason code', LIME, Shapley, and partial dependence, etc., for better model interpretation.

IV. EXPERIMENTAL EVALUATION

We evaluate a selected subset ¹ of AutoML tools on nearly 300 datasets collected from Openml [22], which allows users to query data for different use cases. Detailed descriptions on the datasets are given on the Table I in the Appendix. The two advantages of using Openml datasets are: (i) the

Categorical proportion	Less than one third	More than one third
Feature dimensionality	Less than 100 features	More than 100 features
Class imbalance	Low imbalance	High imbalance
Missing proportion	Less than one third	More than one third
Sample size	Less than 10k data samples	More than 10k data samples

Fig. 3. Data segments used for evaluation. Each cell is referred to as a 'data segment'. For example, in the first row, '*Less than one third*' stands for datasets with the categorical proportion less than 1/3.

datasets are already pre-processed into the numerical features ², therefore the same data will be fed to all AutoML tools, minimizing the risk of bias from data selection process; and (ii) guarantee a fair comparison among the tools as some do not provide the pre-processing steps for raw datasets. In order to evaluate AutoML tools on a variety of dataset characteristics, we selected multiple datasets according to the criteria depicted in Figure 3. For the sake of clarity, each cell in this table is referred to as a <u>'data segment'</u>, each containing datasets with different sample sizes, feature dimensions, categorical

¹Due to the unavailability of the licensed or trial versions, we have not evaluated most commercialized tools. Some other open-sourced tools have not been evaluated due to the lack of widely supported Python wrappers.

²Although there are still a few datasets containing text or non-numerical features, those are not included in this paper.




Fig. 4. Evaluation of AutoML tools on binary classification task across ten data segments (depicted in Figure 3). Each diagram refers to a data segment. All experiments are run up to 15 minutes. Some experiments are completed faster but in some other cases, several tools cannot obtain results after that time limit. Specifically, the percentage of experiments that did not finish in 15 minutes are: Ludwig 4%, H2O-Automl 8%, TPOT 13%, Darwin 26%, Auto-sklearn 30%

features ratio (defined as the ratio of number of categorical features over total number of features), missing proportion (proportion of samples with at least one missing feature), and class imbalance (samples in minority class vs. in majority class). Each dataset is divided into two parts, one for training and another for testing with the ratio 4 : 1. All AutoML tools are applied to the same training and testing proportions of all datasets. For all evaluations, the following tools and associated versions are used: Darwin 1.6, Auto-sklearn 0.5.2, Auto-keras 0.4.0, Auto-ml 2.9.10, Ludwig 0.1.2, H2O-Automl 3.24.0.5, TPOT 0.10.1.

In the next subsections, we will evaluate AutoML tools on different test cases, each with three different supervised learning tasks: binary classification, multiclass classification, and regression. All experiments are run on Amazon EC2 p2.xlarge instances, which provide 1 Tesla K80 GPU, 4 vCPUs (Intel Xeon E5-2686, 2.30Ghz) and 61 GiB of host memory.

Setting a time-limit for all experiments is not straightforward. On the one hand, we would like to let each tool run as long as it takes to produce the best results. On the other hand, with 3 ML tasks, 300 datasets and 6 tools, we have 5,400 experiments to run. To keep the experiment run-time and cost to practical limits, we aim for a 'completion target' of 70%, i.e., we select a run-time for which all tools are able to finish the AutoML tasks for 70% of the datasets. All the

AutoML tools proved to be capable of hitting the 70% target within 15 minutes for binary classification. 5 out of the 6 tools (all but Darwin) hit 70% target for regression, and 4 out of 6 tools hit the 70% target in multiclass classification, (TPOT nearly reaches the target, and Darwin misses the target again). As Darwin appears to be slow in convergence, and to be fair to the other tools, it is excluded from our completion target analysis. We therefore decide to run all our extensive experiments (5,400) for 15 minutes time-limits, for a total of 1,350-hour EC2 run-time (which includes the overhead of benchmark harness code), where the results are detailed in Section IV-A. We then run another experiment with a randomized subset of our datasets for longer time limits to evaluate the performance of the tools when more time is given to finish. The results of this latter experiment (3 tasks, 5 data segments, 6 run-time periods, 7 tools, for a total of 717 EC2 hours including benchmark harness overhead) are detailed in Section IV-B. Note that the Auto-ml tool was not included in the extensive experiments as it does not offer an option to limit its run-time from a user-input value (15 minutes in our case), it simply can only run to completion. As such, its results are only included among the experiments in Section IV-B.




Fig. 5. Evaluation of AutoML tools on multiclass classification task across ten data segments (depicted in Figure 3). Each diagram refers to a data segment. All experiments are run up to 15 minutes. Some experiments are completed faster but in some other cases, several tools cannot obtain results after that time limit. Specifically, the percentage of experiments that did not finish in 15 minutes are: Auto-keras 2%, H2O-Automl 21%, Ludwig 24%, Auto-sklearn 30%, TPOT 35%, Darwin 51%.

A. Evaluation on multiple data segments

In this section, we investigate the performance of the tools across many datasets and applications (please see Table I in the Appendix for the detailed descriptions on the datasets). To that end, the evaluated data is divided into ten segments (as shown in Figure 3), each including ten random datasets. 'Accuracy' is the comparison metric used for binary and multiclass classification tasks and 'Mean Squared Error (MSE)' is used for regression tasks.

Figure 4 shows the performance of AutoML tools for binary classification task in different data segments. In this Figure, the performance is represented in the box-whisker format, where each box shows the median, and the first and third quartiles of the performance at the two ends. Note that, for the data segment with class imbalance (third row in Figure 4), F1-score is used instead of the regular accuracy as it is a more appropriate metric for imbalanced data.

It can be observed from Figure 4 that, the performance of AutoML tools fluctuate more with a larger number of categorical features, and fluctuate less with more data samples. This makes intuitive sense, as the tools will learn better with more data samples, and each tool has different approaches to encode categorical values that result in different performance. In addition, most tools suffer from the imbalanced datasets except Ludwig and Darwin. Comparing the tools against each other, H2O-Automl and Darwin slightly outperform the rest, however it is worth reiterating that Darwin cannot deliver results for 26% of all datasets. Auto-sklearn and TPOT perform slightly worse than the aforementioned tools. Auto-keras does not perform as well as other tools for most datasets in binary classification. As noted before, in this experiment, we limit the optimization time to 15 minutes. Here, TPOT manages to complete and deliver results within the 15-minutes time limit for 87% of datasets, while Darwin and Auto-sklearn suffer slightly higher non-delivering ratios of 26% and 30% respectively. Ludwig's performance appears to fluctuate the most compared to other tools.

The performance of the tools for muticlass classification is illustrated in Figure 5. Here, minimal variation was found when evaluating between data segments of the same categories (the two graphs in each row). For this multiclass classification task, Auto-keras and Auto-sklearn slightly outperform the rest, even though Auto-sklearn cannot deliver results within the time limit for 30% of datasets. TPOT comes next after these two tools. Finally, Ludwig, H2O-Automl and Darwin perform slightly worse than the rest.

Figure 6 shows the performance of the tools for regression task. The results from this task has similar trends to binary

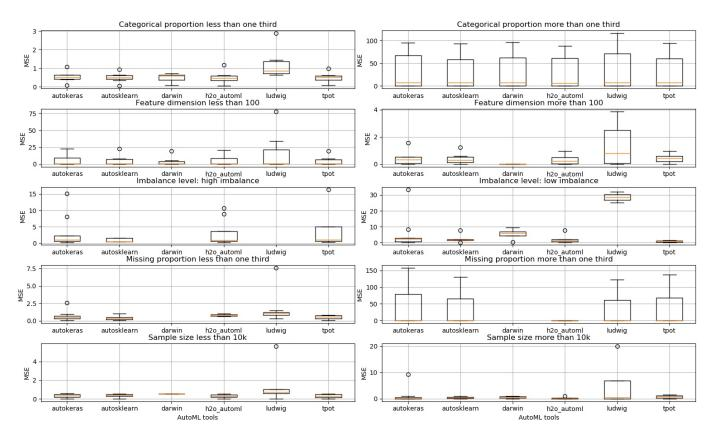


Fig. 6. Evaluation of AutoML tools on regression task across ten data segments (depicted in Figure 3). Each diagram refers to a data segment. All experiments are run up to 15 minutes. Some experiments are completed faster but in some other cases, several tools cannot obtain results after that time limit. Specifically, the percentage of experiments that did not finish in 15 minutes are: Auto-keras 4%, H2O-Automl 11%, Auto-sklearn 20%, Ludwig 24%, TPOT 25%, Darwin 56%

classification on categorical features. Furthermore, the performance variance tends to increase for all tools when the features dimensions decreases, or missing proportion increases. For this task, H2O-Automl and Auto-sklearn slight outperform Autokeras and TPOT while Darwin cannot deliver results on half of the datasets.

To summarize what we have seen from the three different ML tasks, Auto-keras does not perform as well as other tools for some datasets in binary classification. In other words, whether Auto-keras can perform well or not (in binary classification) depends significantly on the nature of the dataset. For multiclass classification, H2O-Automl performs slightly worse than the rest. For the regression task, Auto-keras, H2O-Automl and Auto-sklearn outperform the rest for most data segments (even though Auto-sklearn struggles somewhat more to complete results in the allotted 15 minutes, failing in 26% of datasets). TPOT performs slightly worse than those three tools, Ludwig's performance varies across the datasets, and Darwin can only complete work on about half of the datasets in the allotted 15 minutes.

B. Evaluation on time limit

Our next targeted evaluation is to explore the impact of time limit in order to investigate how quickly the tools can deliver the results, and whether the tools can consistently guarantee better results given more time availability. We performed various time-limit experiments for datasets with different sample sizes. Here, we randomly select a dataset given a sample size range (i.e., we pick a uniformly random dataset among all datasets in each sample size range) and evaluate each tools' accuracy bounded by the time limits: 5 minutes, 15 minutes, 30 minutes, 1 hour, 2 hours and 3 hours. Since the dataset sizes do not exceed one million samples, the maximum allotted time of 3 hours should allow the tools to converge. Figure 7 shows the results of this evaluation. As observed from the figure, most tools can generally improve the performance (increase the accuracy for classification tasks and decrease the meansquared error for regression task) given more time for their optimization. Among the tools, H2O-Automl, Auto-keras and Ludwig converge to the optimal performance very quickly for most cases, roughly within 15 minutes. Auto-sklearn needs almost 2-3 hours to obtain reasonable results while TPOT converges slightly faster. Darwin appears fluctuating its performance even with more time for optimization.

C. Evaluation on robustness

In this evaluation, we test the robustness of AutoML tools, i.e., whether the tools deliver similar results across multiple runs on the same input datasets. For each task, we select a random dataset with the sample size from 10000 to 50000

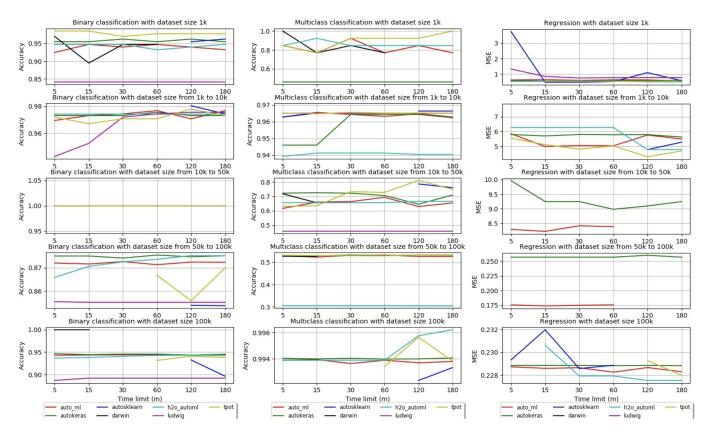


Fig. 7. Evaluation of AutoML on multiple time limits. The left (middle) subgraphs show the accuracy of tools for binary (multiclass) classification. The right subgraphs show the mean squared error of tools for regression. From top-to-bottom: each row shows a random dataset in the increasing order of the sample size, from 1000 to 100000. Note: In the left graph of the third row, all tools except Darwin obtain the same performance although the graph displays only the result for TPOT; in the graphs at the rows 3 & 4, column 3, all tools except Auto-keras and Auto-ml cannot deliver results due to the large number of features, roughly 62000 and 21000, respectively; in the second graph of third column, we omit the results of Ludwig as its error is roughly 100-times larger than the others.

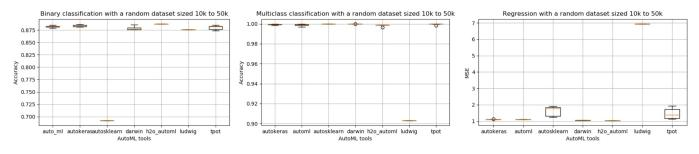


Fig. 8. Evaluation of AutoML tools on robustness.

(this is a common sample size for many real-world datasets) and run each tool on it for ten different times, each times in 10 minutes. The results are illustrated in Figure 8. We observe that H2O-Automl and Ludwig obtain very stable performance across three different tasks. Darwin, Auto-keras and Auto-ml get slightly less stable performance than H2O-Automl. TPOT and Auto-sklearn are somewhat unstable in regression task. It is worth noting that even though Ludwig's performance is very stable, it deviates largely from others.

V. CONCLUSIONS AND FUTURE WORK

In this paper, we have evaluated AutoML tools on their capabilities in the common machine learning pipeline. At the current state, different tools have different approaches for model selection and hyperparameter optimization. Commercialized tools such as H2O-DriverlessAI, DataRobot and Darwin extend their offering functionality on the first and the third component of the pipeline where they are able to detect the data schema, run feature engineering, and analyze the detailed results for interpretation purpose. In contrast, open

source tools focus more on the second task in the pipeline, which is training and selecting the best model itself.

In addition, we have evaluated tools across many datasets on different data segments. We observed that most AutoML tools obtain reasonable results in terms of their performance across many datasets. However, there is no perfect tool at the current state yet, no tool managed to outperform all others on a plurality of tasks. Across the various evaluations and benchmarks we have tested, H2O-Automl, Auto-keras and Auto-sklearn performed better than Ludwig, Darwin, TPOT and Auto-ml. In particular, H2O-Automl slightly outperforms the rest for binary classification and regression, and quickly converges to the optimal results. However, it suffers from low performance in multiclass classification. Auto-keras is very stable across all tasks and performs slightly better than the rest for multiclass classification and ties with H2O-Automl for regression, but suffers from low performance in binary classification. For a production environment where the computation speed and performance stability are key requirements, these two tools might be good candidates depending on applications and machine learning tasks. Auto-sklearn ties with H2O-Automl and Auto-keras for all tasks but it is comparatively slower than the other two and usually requires longer run time. Other tools such as Ludwig, Darwin, TPOT and Automl showed more varying results depending on the dataset and task.

Ultimately there is no one AutoML tool at this point that can clearly outperform every other tool. We are at an early juncture for Automated Machine Learning, and there are many innovations announced at a rapid pace. We believe as the tools mature and borrow ideas from each other, they will gain more strength in their core task. We also observed a gap in the AutoML tools' support for the first and third stages of the AutoML pipeline, and expect major developments to happen in those areas in near future.

Disclaimer: For commercialized tools, our analyses and descriptions are consistent with our understanding derived from publicly available documentation and product descriptions. In some of these cases, we are unable to explore source code and regret any factual errors that may arise.

A subsidiary of Capital One - Capital One Ventures - is an investor in H2O.ai. During the course of our research we were neither in contact with H2O.ai nor Capital One Ventures.

REFERENCES

- L. Kotthoff, C. Thornton, H. H. Hoos, F. Hutter, and K. Leyton-Brown, "Auto-weka 2.0: Automatic model selection and hyperparameter optimization in weka," *The Journal of Machine Learning Research*, vol. 18, no. 1, pp. 826–830, Jan. 2017.
- [2] M. Hall, E. Frank, G. Holmes, B. Pfahringer, P. Reutemann, and I. H. Witten, "The weka data mining software: An update," ACM SIGKDD Explorations Newsletter, vol. 11, no. 1, pp. 10–18, 2009.
- [3] M. Feurer, A. Klein, K. Eggensperger, J. Springenberg, M. Blum, and F. Hutter, "Efficient and robust automated machine learning," in *Advances in Neural Information Processing Systems* 28, 2015, pp. 2962– 2970.

- [4] R. S. Olson, N. Bartley, R. J. Urbanowicz, and J. H. Moore, "Evaluation of a tree-based pipeline optimization tool for automating data science," in *Proceedings of the Genetic and Evolutionary Computation Conference* (*GECCO*) 2016. New York, NY, USA: ACM, 2016, pp. 485–492.
- [5] "Auto-ml: Automated machine learning for production and analytics," https://github.com/ClimbsRocks/\$auto_ml\$, accessed: 2019-04-10.
- [6] H. Jin, Q. Song, and X. Hu, "Auto-keras: An efficient neural architecture search system," in *arXiv*, 2018.
- [7] "Mljar," https://github.com/mljar/mljar-api-python, accessed: 2019-04-10.
- [8] "Datarobot usage examples," https://github.com/datarobot/ datarobot-sagemaker-examples, accessed: 2019-04-10.
- [9] "Datarobot documentation," https://www.datarobot.com/about-us/, accessed: 2019-04-10.
- [10] "Datarobot python client," https://datarobot-public-api-client. readthedocs-hosted.com/en/v2.11.0/setup/getting{_}started.html, accessed: 2019-04-10.
- [11] "H2o.ai automl github," https://github.com/h2oai/h2o-3, accessed: 2019-04-10.
- [12] "H2o.ai automl documentation," http://docs.h2o.ai/h2o/latest-stable/ h2o-docs/automl.html, accessed: 2019-04-10.
- "H2o-driverlessai," http://docs.h2o.ai/driverless-ai/latest-stable/docs/ userguide/index.html, accessed: 2019-04-10.
- [14] "Darwin-sparkcognition," https://github.com/sparkcognition/darwin-sdk, accessed: 2019-04-10.
- [15] "Google cloud automl," https://cloud.google.com/automl/, accessed: 2019-04-10.
- [16] "Automated machine learning with azureml," https://github.com/ Azure/MachineLearningNotebooks/tree/master/how-to-use-azureml/ automated-machine-learning, accessed: 2019-04-10.
- [17] "Transmogrifai," https://github.com/salesforce/TransmogrifAI, accessed: 2019-04-10.
- [18] "Ludwig," https://github.com/uber/ludwig, accessed: 2019-04-10.
- [19] B. Zoph and Q. Le, "Neural architecture search with reinforcement learning," in *arXiv*, Nov. 2016.
- [20] H. Pham, M. Guan, B. Zoph, Q. Le, and J. Dean, "Efficient neural architecture search via parameters sharing," in *Proceedings of the* 35th International Conference on Machine Learning, vol. 80, Stockholmsmssan, Stockholm Sweden, 10–15 Jul 2018, pp. 4095–4104.
- [21] F. Hutter, H. H. Hoos, and K. Leyton-Brown, "Sequential model-based optimization for general algorithm configuration," in *Proceedings of the* 5th International Conference on Learning and Intelligent Optimization, ser. LION'05, 2011, pp. 507–523.
- [22] J. Vanschoren, J. N. van Rijn, B. Bischl, and L. Torgo, "Openml: Networked science in machine learning," ACM SIGKDD Explorations Newsletter, vol. 15, pp. 49–60, Jun. 2014.

APPENDIX

TABLE I DATASET DESCRIPTIONS.

	Binary classification		Multiclass classification		Regression
Id 054	Name	Id 342	Name squash unstared	Id 2584	Name
954 23499	spectrometer breast-cancer-dropped-missing-attributes-values	342 385	squash-unstored tr31.wc	3584 3536	QSAR-TID-12665 QSAR-TID-12868
862	sleuth-ex2016	48	tae	3682	QSAR-TID-12000 QSAR-TID-100790
905	chscase-adopt	1565	heart-h	4096	QSAR-TID-30028
724	analcatdata-vineyard	1516	robot-failures-lp1	4057	QSAR-TID-10547
40978	Internet-Advertisements	1535	volcanoes-b5	197	cpu-act
983	cmc	40708	allrep	3394	QSAR-TID-20154
40649	GAMETES-Heterogeneity-20atts-1600-Het-0.4-0.2-50-EDM-2-001	40476	thyroid-allhypo	573	cpu-act
41156 40648	ada GAMETES-Epistasis-3-Way-20atts-0.2H-EDM-1-1	181 28	yeast	1028 558	SWD bank32nh
959	nursery	1044	optdigits eye-movements	1594	news20
881	mv	41163	dilbert	1583	w3a
977	letter	40926	CIFAR-10-small	564	fried
734	ailerons	1536	volcanoes-b6	344	mv
357	vehicle-sensIT	119	" BNG(cmc, nominal, 55296)"	1578	real-sim
1111	KDDCup09-appetency	255	BNG(cmc)	1588	w8a
1112 41150	KDDCup09-churn MiniBooNE	554 23397	mnist-784 COMET-MC-SAMPLE	1591 273	connect-4 IMDB.drama
1212	BNG(SPECTF)	148	" BNG(zoo, nominal, 1000000)"	1191	BNG(pbc)
1369	" BNG(kr-vs-kp, 1000, 1)"	157	RandomRBF-10-1E-3	1192	BNG(autoHorse)
875	analcatdata-chlamydia	455	cars	533	arsenic-female-bladder
472	lupus	1413	MyIris	556	analcatdata-apnea2
461	analcatdata-creditscore	1528	volcanoes-a2	689	chscase-vine2
796	cpu	11	balance-scale	551	analcatdata-michiganacc
37	diabetes	1499	seeds	678	visualizing-environmental
1590	adult	41169	helena	4553	TurkiyeStudentEvaluation
1059 1442	ar1 MagaWatt1	4535	Census-Income	287 1191	wine-quality RNG(pba)
1442 917	MegaWatt1 fri-c1-1000-25	188 453	eucalyptus analcatdata-bondrate	1191 608	BNG(pbc) fri-c3-1000-10
806	fri-c1-1000-25	455	" BNG(anneal.ORIG, 1000, 5)"	1572	german.numer
742	fri-c4-500-100	40670	dna	1586	w6a
1116	musk	41082	USPS	315	us-crime
1563	dbworld-subjects-stemmed	313	spectrometer	422	topo-2-1
40910	Speech	1548	autoUniv-au4-2500	1584	w4a
357	vehicle-sensIT	41166	volkert	412	Phen
1157	AP-Endometrium-Kidney	1082	rsctc2010-6	3626	QSAR-TID-103437
1123	AP-Endometrium-Breast	1078	rsctc2010-2	3363	QSAR-TID-19905
4134	Bioresponse	41163	dilbert	3574	QSAR-TID-10958 QSAR-TID-104390
1164 41159	AP-Endometrium-Uterus	391 1514	re0.wc micro-mass	3586 3955	QSAR-11D-104390 OSAR-TID-12406
734	guillermo ailerons	1514	ovarianTumour	3955	QSAR-TID-12406 QSAR-TID-11169
41142	christine	40996	Fashion-MNIST	3836	QSAR-TID-11109 QSAR-TID-142
1448	KnuggetChase3	1544	volcanoes-e3	40753	delays-zurich-transport
1021	page-blocks	477	fl2000	3707	QSAR-TID-25
868	fri-c4-100-25	377	synthetic-control	4050	QSAR-TID-218
990	eucalyptus	1539	volcanoes-d2	620	fri-c1-1000-25
749	fri-c3-500-5	1087	hepatitisC	3230	QSAR-TID-10930
162	SEA(50000)	1523	vertebra-column	223	stock
874	rabe-131	1117	desharnais	3298	QSAR-TID-12163
1130 950	OVA-Lung arsenic-female-lung	277 41000	meta-ensembles.arff	1093 200	Brainsize
804	hutsof99-logis	155	jungle-chess-2pcs-endgame-panther-elephant pokerhand	534	pbc cps-85-wages
43	haberman	380	SyskillWebert-Bands	665	sleuth-case2002
963	heart-h	457	prnn-cushings	515	baseball-team
40536	SpeedDating	379	SyskillWebert-Goats	553	kidney
992	analcatdata-broadway	148	" BNG(zoo, nominal, 1000000)"	31	credit-g
960	postoperative-patient-data	184	kropt	203	lowbwt
72	BNG(kr-vs-kp)	4541	Diabetes130US	213	pharynx
1010	dermatology	1363	" BNG(anneal.ORIG, 5000, 1)"	224	breastTumor
40680	mofn-3-7-10	130	BNG(segment)	301	ozone-level
40647 804	GAMETES-Epistasis-2-Way-20atts-0.4H-EDM-1-1 hutsof99-logis	400	tr41.wc robot-failures-lp5	3915	QSAR-TID-11109 QSAR-TID-100071
1462	banknote-authentication	1520 1113	KDDCup99	3668 3925	QSAR-TID-100071 QSAR-TID-101090
714	fruitfly	1404	" BNG(lymph, 1000, 10)"	3760	QSAR-TID-101050 QSAR-TID-117
719	veteran	1356	" BNG(anneal, 5000, 10)"	193	bolts
726	fri-c2-100-5	186	braziltourism	1432	colon-cancer
933	fri-c4-250-25	74	" BNG(letter, nominal, 1000000)"	3833	QSAR-TID-12898
808	fri-c0-100-10	1177	BNG(primary-tumor)	619	fri-c4-250-50
904	fri-c0-1000-50	375	JapaneseVowels	3625	QSAR-TID-11000
40994	climate-model-simulation-crashes	401	oh10.wc	3522	QSAR-TID-100629
55	hepatitis	171	primary-tumor	200	pbc
56	vote	327	bridges	222	echoMonths
172 757	shuttle-landing-control	328	bridges	232	fishcatch
802	meta	40966 2	MiceProtein anneal	516 524	pbcseq
1114	pbcseq KDDCup09-upselling	5	arrhythmia	566	pbc meta
1000	hypothyroid	7	audiology	231	hungarian
470	profb	57	hypothyroid	315	us-crime
38	sick	378	ipums-la-99-small	1072	qqdefects-numeric
51	heart-h	381	ipums-la-98-small	41021	Moneyball
40713	dis	71	" BNG(anneal.ORIG, nominal, 1000000)"	383	tr45.wc
1142	OVA-Endometrium	1086	ovarianTumour	384	tr21.wc
951	arsenic-male-lung	388	tr23.wc	385	tr31.wc
1018	ipums-la-99-small	39	ecoli	387	tr11.wc
40910	Speech	279	meta-stream-intervals.arff	388	tr23.wc
1056	mc1	183	abalone	395	re1.wc
977	letter	40498	wine-quality-white " PNG(hypph 1000 1)"	397 398	tr12.wc
1001 450	sponge	1402 30	" BNG(lymph, 1000, 1)" page-blocks	398 400	wap.wc
450 1045	analcatdata-lawsuit kcl-top5	30 1541	page-blocks volcanoes-d4	400 40596	tr41.wc slashdot
1045 803	kc1-top5 delta-ailerons	1541	volcanoes-d4 autoUniv-au7-500	40596	slashdot credit-g
803 920	fri-c2-500-50	61	iris	273	IMDB.drama
739	sleep	1548	autoUniv-au4-2500	300	isolet
1486	nomao	40996	Fashion-MNIST	386	oh15.wc
1167	pc1-req	46	splice	390	new3s.wc
1125	AP-Omentum-Prostate	6	letter	392	oh0.wc
787	witmer-census-1980	1493	one-hundred-plants-texture	393	la2s.wc
481	biomed	1385	" BNG(letter, 10000, 5)"	394	oh5.wc
		1041	gina-prior2	396	la1s.wc
935 763	fri-c1-250-10 fri-c0-250-10	1041	" BNG(waveform-5000, nominal, 1000000)"	399	ohscal.wc