Multiple Subordinated Modeling of Asset Returns

Abootaleb Shirvani, Svetlozar T. Rachev, Department of Mathematics and Statistics, Texas Tech University

and

Frank J. Fabozzi EDHEC Business School, United States

July 31, 2019

Abstract

Subordination is an often used stochastic process in modeling asset prices. Subordinated Lèvy price processes and local volatility price processes are now the main tools in modern dynamic asset pricing theory. In this paper, we introduce the theory of multiple internally embedded financial time-clocks motivated by behavioral finance. To be consistent with dynamic asset pricing theory and option pricing, as suggested by behavioral finance, the investors view is considered by introducing an intrinsic time process which we refer to as a behavioral subordinator. The process is subordinated to the Brownian motion process in the well-known log-normal model, resulting in a new log-price process. The number of embedded subordinations results in a new parameter that must be estimated and this parameter is as important as the mean and variance of asset returns. We describe new distributions, demonstrating how they can be applied to modeling the tail behavior of stock market returns. We apply the proposed models to modeling S&P 500 returns, treating the CBOE Volatility Index as intrinsic time change and the CBOE Volatility-of-Volatility Index as the volatility subordinator. We find that these volatility indexes are not proper time-change subordinators in modeling the returns of the S&P 500.

Keywords: behavioral finance; dynamic asset pricing models; Lèvy-stable distribution; normal-compound inverse Gaussian distribution; variance-gamma-gamma distribution.

1 Introduction

There is a vast literature that has sought to model the dynamics of asset returns. The assumption typically made is that asset returns follow a normal distribution despite the preponderance of empirical evidence that rejects this distribution (see Rachev et al., 2005). There are several stylized facts about asset returns that should be recognized in modeling the dynamics of asset returns (see Cont, 2001). Specifically, asset returns exhibit asymmetry and heavy tails. Modeling and analyzing the tail properties of asset returns are crucial for asset managers and risk managers. Consequently, the usefulness of the results of models that assume asset returns follow the normal law are questionable.

To deal with non-normality, the method of subordination 1 has been proposed in the literature to include business time and allow the variance of the normal distribution to change over time. The subordination process in finance, also called random time change, Y(t) = X(T(t)), under the assumption of independence of X(t) and T(t), is a technique employed to introduce additional parameters to the return model to reflect the heavy tail phenomena present in most asset returns and to generalize the classical asset pricing model. The concept of random time change was first applied to Brownian motion to obtain more realistic speculative prices by Clark (1973). Hurst et al. (1997) applied various subordinated log-return processes to model the leptokurtic characteristics of stock-index returns. They compared the classical log-normal model, the Mandelbrot and Fama log-stable model, the Clark model, the log symmetric generalized hyperbolic model, the Barndorff–Nielsen model, the log hyperbolic model and the log variance gamma model in order to find the best threeparameter model that adequately takes into account leptokurtic characteristics for indices.² In the option pricing literature, Carr and Wu (2004) used random-time change to derive a more realistic price process and to extend the approach in Carr et al. (2003) by providing an efficient way to include the correlation between the stock price process and random-time change. Klingler et al. (2013) introduced two new six-parameter processes based on time changing tempered stable distributions and developed an option pricing model based on

¹See Bochner (1995), Sato and Katok (1999), and Schoutens (2003).

 $^{^{2}}$ For a further discussion of the use of subordinators in financial modeling, see the books by Sato and Katok (1999) and Schoutens (2003).

these processes.

According to behavioral finance theory, the views of investors change the underlying asset process models. Investors view positive and negative returns on financial assets differently according to the disposition effect (i.e., the manner in which investors treat capital gains). Thus to obtain more realistic asset prices, it is essential to incorporate the views of investors in log-return and option pricing models. To be consistent with dynamic asset pricing theory, the views of investors can be taken into account by introducing an intrinsic time process, what we refer to as a behavioral subordinator. The process is subordinated to the Brownian motion process in the well-known log-normal model, resulting in a new log-price process.

In this paper, we define multiple subordinated methods, provide a model for the dynamics of asset returns, and generalize the classical log-normal asset pricing model. We do so by replacing physical time in the well-known return model by multiple stochastic intrinsic times, which allows for tail effects. In a double subordinated model, we view $\{V(t) = T(U(t)), t \ge 0\}$ as stock intrinsic time, and $\{U(t), t \ge 0\}$ as stock-volatility intrinsic time or volatility subordinator.

We will define and investigate the properties of various multiple subordinated log-return processes that are applied to model the leptokurtic characteristics of asset returns. The possible multiple subordinated models that we consider for the distribution of changes in asset returns are the α -stable, gamma and inverse Gaussian subordinated models. These models differ by their intrinsic time processes that are subordinated to the standard Brownian motion for modeling asset returns. They are simple models that usually add some extra parameters and reflect several fundamental probabilistic relationships such as asymptotic laws, self-similarity, and infinite divisibility. There are other classes of distributional models that could be used, but they are more complex and do not emphasize characteristics that arise from fundamental relationships. Also, we generalize the multiple α -stable subordination to the τ -subordination or continuous subordination, arguing that τ could be an additional parameter that allows for heavy-tailedness in the modeling of asset returns. We show that two popular stock market volatility indexes – the CBOE volatility index (VIX ³) and the CBOE volatility of volatility index (VVIX ⁴) – are not proper intrinsic time change subordinators for modeling the stock market as measured by the SPDR S&P 500 ⁵ (an exchange-traded fund).

The remainder of this paper is organized as follows. In Section 2, we introduce the double subordinated model and present a multiple subordinated model using a continuous-time change process. In Section 3, we empirically estimate the return distribution of the stock market index by applying the double subordinated models that we presented in Section 2 and offer some concluding remarks in Section 4.

2 Doubly Subordinated Price processes

Consider a stock price process $\{S_t, t \ge 0, S_0 > 0\}$, with dynamics given by its log-price process $L_t = lnS_t$,

$$L_{t} = L_{0} + \mu t + \gamma U(t) + \rho T(U(t)) + \sigma B_{T(U(t))}, t \ge 0, \mu \in \mathbb{R}, \gamma \in \mathbb{R}, \sigma > 0, \qquad (1)$$

where the triplet $(B_s, T(s), U(s), s \ge 0)$ are independent processes generating stochastic basis $(\Omega, \mathcal{F}, \mathbb{F} = (\mathcal{F}_t, t \ge 0), \mathbb{P}$) representing the natural world with $\{B_s, s \ge 0\}$ being a standard Brownian motion. $\{T(s), U(s), s \ge 0\}$ and $\{T(0) = 0, U(0) = 0\}$ are Lévy subordinators. A Lévy subordinator is a Lévy process with increasing sample path.⁶

 B_t , T(t) and U(t) are \mathcal{F}_t -adopted processes whose trajectories are right-continuous with left limits. We view V(t) = T(U(t)), $t \ge 0$ as stock intrinsic time, and U(t), $t \ge 0$ as the stock-volatility intrinsic time or the volatility subordinator. For example, in modeling the SPDR S&P 500 by the triplet $(L_t, V(t), U(t))$, $t \ge 0$ one can choose: (i) L_t , $t \ge 0$ as a stochastic model for the SPDR S&P 500 index; (ii) V(t), $t \ge 0$ as the cumulative VIX

³ VIX is an index created by the CBOE, representing 30-day implied volatility calculated by S&P 500 options. (see http://www.cboe.com/vix).

⁴The VVIX is an index created by the CBOE, (see http://www.cboe.com/products/vix-index-volatility/volatility-on-stock-indexes/the-cboe-vvix-index/vvix-whitepaper). It is a volatility of volatility (vol-of-vol) measure, and represents 30-day implied volatility calculated from VIX options.

⁵See SPDR S&P 500 ETF Indices, https://us.sprdrs.com/.

⁶See Chapter 6 in Sato and Katok (1999).

(i.e., V(t) representing the cumulative value of VIX in [0, t]) and (*iii*) $U(t) t \ge 0$ as the cumulative VVIX (i.e., $U(t), t \ge 0$ representing the cumulative value of VVIX in [0, t]).

The general framework of behavioral finance provides an alternative view of the doubly subordinated price process.⁷ In their seminal paper, Tversky and Kahneman (1992) introduced the Cumulative Prospect Theory (CPT). According to this theory, positive and negative returns on financial assets are viewed differently due to the general "fear" disposition of investors. To quantify an investor's fear disposition, Tversky and Kahneman (1992) and Prelec (1998) introduced a probability weighting function (PWF), $w^{(\mathcal{R},S)}$: $[0,1] \rightarrow [0,1]$, transforming the asset return distribution $F_{\mathcal{R}}(x) = \mathbb{P}(\mathcal{R} \leq x), x \in \mathbb{R}$ according to the investor's views to a new one $F_{\mathcal{S}}(x) = \mathbb{P}(\mathcal{S} \leq x) = w^{(\mathcal{R},\mathcal{S})}(F_{\mathcal{R}}(x)), x \in \mathbb{R}$. Tversky and Kahneman (1992) introduced the following PWF

$$w^{(\mathcal{R},\mathcal{S};TK)}(u) = \frac{u^{\gamma}}{\left[u^{\gamma} + (1-u)^{\gamma}\right]^{\frac{1}{\gamma}}}, \ u \in (0,1), \ \gamma \in [0,1].$$
(2)

Unfortunately, this choice of the PWF is inconsistent with dynamic asset pricing theory (DAPT) because F_S is not an infinitely divisible distribution function, leading to arbitrage opportunities in behavioral asset pricing models. Prelec (1998) introduced an alternative WPF:

$$w^{(\mathcal{R},\mathcal{S};P)}(u) = \exp(-\delta lnu)^{\rho}, \ u \in [0,1], \ \delta > 0, \ \rho \in (0,1).$$
(3)

Prelec's $w^{(\mathcal{R},\mathcal{S};P)}$ is consistent with DAPT only in the case when \mathcal{R} has a Gumbel distribution given by

$$F_{\mathcal{R}}(x) = \exp\left(-e^{-\frac{x-\mu}{\beta}}\right), \ x \in \mathcal{R}, \ \mu \in \mathcal{R}, \ \beta > 0.$$
(4)

Rachev et al. (2017) studied the general form of PWF consistent with DAPT. Following their arguments, we view the \mathcal{R} as the return in unit time of a single subordinated log-price process; that is, $\mathcal{R} = M_1$, where

$$M_t = \ln S_0 + \mu t + \gamma U(t) + \sigma B_{U(t)}, \ t \ge 0, \ \mu \in R, \ \gamma \in R, \ \sigma > 0.$$

$$(5)$$

The log-price process M_t , $t \ge 0$ represents the asset price dynamics before the introduction of the views of investors. Investor's fear disposition amounts to the introduction of a second ("behavioral") subordinator T(t), resulting in a new log-price process,

⁷See Barberis and Thaler (2005).

$$L_{t} = \ln S_{0} + \mu t + \gamma U(t) + \rho T(U(t)) + \sigma B_{T(U(t))}, \ t \ge 0, \ \rho \in R.$$
(6)

The distribution of $S = L_1$ is characterized by heavier tails than \mathcal{R} , representing the general fear disposition of the investor. The corresponding WPF, $w^{(\mathcal{R},S)} : [0,1] \to [0,1]$, is defined by $w^{(\mathcal{R},S)}(u) = F_S\left(F_{\mathcal{R}}^{inv}(u)\right)$ where $F_{\mathcal{R}}^{inv}(u) = \min\{x : F_{\mathcal{R}}(x) > u\}$ is the inverse function of $F_{\mathcal{R}}(x)$.⁸ In this setting, the log-price parameters for M_t , $t \ge 0$ should be estimated from the spot prices of the underlying stock. We view M_t , $t \ge 0$ as the dynamics of the log-price process lnS_t as observed by spot traders at the current time, t = 0. Thus, the parameters of M_t , $t \ge 0$ are estimated from the spot market. However, we consider L_t , $t \ge 0$ as the dynamics of the log-price process lnS_t as seen by option traders. The motivation for this choice for the doubly subordinated process L_t , $t \ge 0$ is the generally accepted view that option traders are more "fearful" than spot traders due to the non-linearity of the risk factors they face. Therefore, the remaining parameters, $\rho \in R$, and the parameters for the distribution of T(1) and U(1) should be calibrated from the risk-neutral dynamics $L_t^{risk-neutral}$, preserving the double subordinated structure of L_t .⁹

2.1 Double-Stable subordinators and Normal-Double-Stable logprice processes

Mandelbrot and Taylor (1967) were the first to apply a subordinated Brownian motion to modeling asset returns. In their model, the log-price process is modeled by

$$L_{t} = L_{0} + \mu t + \rho T(t) + \sigma B_{T(t)}, \ t \ge 0, \ \mu \in R, \ \rho \in R, \ \sigma > 0,$$
(7)

where Lévy subordinator T(t), $t \ge 0$ is $\frac{\alpha_T}{2}$ -stable subordinator (see Samorodnitsky and Taqqu, 1994, Proposition 1.3.1) for $\alpha_T \in (0, 2)$ independent of the Brownian motion B_t , $t \ge 0$. The unit increment of T(t), $t \ge 0$ has Laplace transform

⁸The corresponding WPF, $w^{(\mathcal{R},\mathcal{S})} : [0,1] \to [0,1]$, is defined by $w^{(\mathcal{R},\mathcal{S})}(u) = F_{\mathcal{S}}\left(F_{\mathcal{R}}^{inv}(u)\right)$ where $F_{\mathcal{R}}^{inv}(u) = \min\{x : F_{\mathcal{R}}(x) > u\}$ is the inverse function of $F_{\mathcal{R}}(x)$. $F_{\mathcal{S}}(x) = w^{(\mathcal{R},\mathcal{S})}(F_{\mathcal{R}}(x))$, with $F_{\mathcal{R}}(x) = u$, $x = F_{\mathcal{R}}^{inv}(u)$, and from, $F_{\mathcal{S}}(x) = w^{(\mathcal{R},\mathcal{S})}(F_{\mathcal{R}}(x))$, we have $F_{\mathcal{S}}\left(F_{\mathcal{R}}^{inv}(u)\right) = w^{(\mathcal{R},\mathcal{S})}(u)$.

⁹ See change of measure theorem for Lévy processes in Chapter 6 in Sato and Katok (1999) and Chapter 3 in Jacod and Shiryaev (2005).

$$\mathfrak{L}_{T(1)}(s) = \mathbb{E}e^{-sT(1)} = \exp\left(-(\delta_T s)^{\frac{\alpha_T}{2}}\right), \ s > 0, \ \delta_T > 0,$$
(8)

where parameter $\delta_T > 0$ is a scale parameter and $\frac{\alpha_T}{2}$ is the tail index ¹⁰. The tail-probability function $S_{T(1)}(x) = \mathbb{P}(T(1) > x), x \ge 0$ is regularly varying (RV) ¹¹ of order $\left(-\frac{\alpha_T}{2}\right) > -1$ (see Samorodnitsky and Taqqu (1994), Proposition 1.2.15), and thus, $S_{T(1)} \in TI\left(\frac{\alpha_T}{2}\right)$. The explicit form of all moments $-\mathbb{E}(T(1)^p) < \infty, 0 < p < \frac{\alpha_T}{2}$ – is given in Samorodnitsky and Taqqu (1994, p.18). Tagliani and Velásques (2004) provide a numerical procedure to approximate (in total variation distance) the density $f_{T(1)}(x), x > 0$ if there are a sufficient number of moments

$$\mathbb{E}\left(T(1)^{p_j}\right) = \frac{p_j}{\Gamma(1-p_j)} \int_0^\infty \frac{1-\mathfrak{L}_{T(1)}\left(s\right)}{s^{p_j+1}} ds, \quad 0 < p_j < \frac{\alpha_T}{2}, \quad j = 1, \dots, J, \tag{9}$$

are given. In other words, if the sample moments of order $p_j \in (0, \frac{\alpha_T}{2})$, j = 1, ..., J are available and J is sufficiently large, we can approximate the probability density function (pdf) $f_{T(1)}$ in \mathcal{L}_1 -distance (total variation distance).

The subordinated Brownian motion, denoted by $B_{T(t)}$, is a α_T -stable motion with unit increment with $B_{T(1)}$ having characteristic function (Ch.f.) given by ¹²

$$\varphi_{B_{T(1)}}(u) = \mathbb{E} \exp\left\{iuB_{T(1)}\right\} = \exp\left(-\left(\frac{\delta_T}{2}\right)^{\frac{\alpha_T}{2}}u^{\alpha_T}\right).$$
(10)

That is, $B_{T(t)}, t \ge 0$ is α_T - stable motion with scale parameter $\left(\frac{\delta_T}{2}\right)^{\frac{t}{2}}$, and thus, $S_{|B_{T(t)}|}(x) = \mathbb{P}\left(|B_{T(t)}| > x\right), x \ge 0$ is $RV(\alpha_T)$. Consider now the price process model (1) with two stable subordinators $T(t), t \ge 0$ with unit increment Laplace transformation given by (8) and $U(t), t \ge 0$ with

$$\mathfrak{L}_{U(1)}(s) = \mathbb{E}e^{-sU(1)} = \exp\left(-(\delta_U s)^{\frac{a_U}{2}}\right), \ s > 0, \ \delta_U > 0.$$
(11)

¹⁰ See Samorodnitsky and Taqqu (1994) for more information about stable random variables and stable processes that we use in this paper.

¹¹Recall that a function $f:(0,\infty) \to (0,\infty)$ is called *regularly varying* (at infinity) of order $r \in R$, denoted $f \in RV(\alpha)$, if $f(x) = x^r L(x)$, where $L:(0,\infty) \to (0,\infty)$ is a slowly varying function (at infinity); that is, $\lim_{x\uparrow\infty} \frac{f(bx)}{f(x)} = 1$ for every b > 0. For $f \in RV(r)$, we call (-r) the tail index of f, and denote it by $f \in TI(-r)$.

¹²The proof is provided in Appendix A.1 in the supplementary material.

Then, the Lévy subordinator $V(t) = T(U(t)), t \ge 0$ has unit increment V(1) with Laplace transform

$$\mathfrak{L}_{V(1)}(s) = \int_0^\infty \exp\left(-u(\delta_T s)^{\frac{\alpha_T}{2}}\right) f_{U(1)}(u) \, du. \tag{12}$$

The only one known explicit form for $f_{U(1)}$ is when U(t), $t \ge 0$ is a Lévy stable subordinator with scale parameter $b_U > 0$. The pdf of U(1) is given by

$$f_{U(1)}(x) = \sqrt{\frac{b_U}{2\pi}} x^{-\frac{3}{2}} \exp\left(-\frac{b_U}{2x}\right), \ x > 0.$$
(13)

In this case, the Laplace transform of V(1) has the following representation

$$\mathfrak{L}_{V(1)}(s) = \exp\left(-\sqrt{2b_u}(\delta_T s)^{\frac{\alpha_T}{4}}\right).$$
(14)

That is, V(1) is $\frac{\alpha_T}{4}$ -stable subordinator.¹³ Therefore, the subordinated Brownian motion $B_{V(t)}, t \ge 0$ is a $\frac{\alpha_T}{4}$ -stable motion. We refer to the Lévy subordinator $V(t) = T(U(t)), t \ge 0$ with Laplace transform $\mathfrak{L}_{V(1)}$ given by (14) as the *double-stable subordinator*. We shall call $L(t), t \ge 0$ in (6) the *normal-double-stable log-price process*. The subordinated Brownian motion $B_{V(t)}, t \ge 0$ is, therefore, a $\frac{\alpha_T}{4}$ -stable motion.

Now let's look at the distribution of the normal-compound-stable log-price process $L_t = lnS_t, t \ge 0$ given by

$$L_{t} = L_{0} + \mu t + \gamma U(t) + \rho T(U(t)) + \sigma B_{T(U(t))}, t \ge 0, \ \mu \in \mathbb{R}, \ \gamma \in \mathbb{R}, \ \rho \in \mathbb{R}, \ \sigma > 0.$$

The triplet $(B_s, T(s), U(s), s \ge 0)$, $U(1) \sim \text{Lévy-stable}(b_U)$, $T(1) \sim \text{Lévy-stable}(b_T)$ are independent processes generating stochastic basis $(\Omega, \mathcal{F}, \mathbb{F} = (\mathcal{F}_t, t \ge 0), \mathbb{P})$ representing the natural world. $B_s, s \ge 0$ is a standard Brownian motion, and $T(s), U(s), s \ge 0$,

¹³ We shall often have the probability distributions of U(1), T(1), V(1), $B_{T(t)}$, $B_{V(t)}$, and L_1 in closed form in terms of their characteristic functions, Laplace transforms, or moment-generating functions. We will not discuss particular estimation procedures. The estimation procedures are well studied in the literature that deals with estimating distributional parameters, probability density function and cumulative distributions. The probability density function is recovered by using characteristic functions, Laplace transforms, and moment-generating functions. See, for example, Abate and Whitt (1999), Glasserman and Liu (2010), Tsionas (2012), Mnatsakanov and Sarkisian (2013), Carrasco and Kotchoni (2017), and Kateregga et al. (2017).

(T(0) = 0, U(0) = 0) are Lévy subordinators. Denote

$$\Lambda := L_1 - L_0 = \mu + \gamma U(1) + \rho V(1) + \sigma B_{V(1)}.$$
(15)

The pdf of Λ is given by

$$f_{\Lambda}(x) = \frac{2\rho\sqrt{b_{T}b_{U}}}{\sigma(2\pi)^{\frac{3}{2}}} \int_{0}^{\infty} \frac{e^{\frac{(x-\mu-\gamma u)\rho}{\sigma^{2}} - \frac{b_{U}}{2u}} K_{1}\left(\frac{\rho}{\sigma^{2}}\sqrt{(x-\mu-\gamma u)^{2} + b_{T}\sigma^{2}u^{2}}\right)}{\sqrt{u}\sqrt{(x-\mu-\gamma u)^{2} + b_{T}\sigma^{2}u^{2}}} du,$$
(16)

where $K_n(x)$ is the modified Bessel function of the second kind. The Ch.f. $\varphi_{\Lambda}(v) = \mathbb{E}e^{iv\Lambda}, v > 0$ is given by ¹⁴

$$\varphi_{\Lambda}(v) = \mathbb{E}e^{iv\Lambda} = e^{iv\mu} \exp\left\{-\sqrt{-2b_U\left(iv\gamma - \sqrt{-2b_T\left(iv\rho - \frac{1}{2}v^2\sigma^2\right)}\right)}\right\}.$$
 (17)

We call Λ -distribution the normal-compound-Lévy-stable distribution, and L(t), $t \ge 0$ a normal-compound-stable log-price process. We note that the moments of Λ are undefined.

Here is an example of multiple Lévy stable subordinations. Let $U^{(n)}(t), t \ge 0$ be Lévy stable subordinators with scale parameter $b_n > 0$; that is, $U^{(n)}(1) \sim \text{Lévy-stable}(b_n)$. Set $V^{(1)}(t) = U^{(1)}(t)$ and $V^{(n)}(t) = U^{(n)}(V^{(n-1)}(t))$ for n = 2, 3, ... Then, the Laplace exponent of $V^{(n)}(t)$ is given by ¹⁵

$$\Phi_{V^{(n)}}(s) = s^{2^{-n}} \prod_{k=1}^{n} (2b_k)^{2^{-k}}, \ s > 0, \ n \in \mathcal{N} = \{1, 2, \dots\}.$$
(18)

Letting $n \uparrow \infty^{-16}$ and assuming that $\sup_{n \in \mathbb{N}} \prod_{k=1}^{n} (2b_k)^{2^{-k}} < \infty$, the distribution of $V^{(n)}(1)$ degenerates as the distributional mass of $V^{(n)}(1)$ escapes to infinity as $n \uparrow \infty$. As the tail-probability function $S_{V^{(n)}(1)} \in TI(2^{-n})$, then the random variable $\xi^{(n,\beta)} = V^{(n)}(1)^{\frac{2^{-n}}{\beta}}$, $\beta > 0$ will be: (a) in the domain of attraction of β -stable random variable if $\beta < 2$, and (b)

 $^{^{14}\}mathrm{The}$ proof is provided in Appendix A.2 in the supplementary material.

 $^{^{15}\}mathrm{The}$ proof is provided in Appendix A.3 in the supplementary material.

¹⁶The distributional tail of $V^{(n)}(1)$ becomes heavier and heavier as $n \uparrow \infty$. In the limit, if $\sup_{n \in \mathcal{N}} \prod_{k=1}^{n} (2b_k)^{2^{-k}} < \infty$ then $\lim_{n \uparrow \infty} \mathfrak{L}_{V^{(n)}(1)}(s) = \lim_{n \uparrow \infty} \exp\left(-s^{2^{-n}} \prod_{k=1}^{n} (2b_k)^{2^{-k}}\right) = \exp\left(-s^0\right) = \exp\left(-1\right).$

in the domain of attraction of a normal law if $\beta \ge 2$.¹⁷

Next we define a continuous version of multiple Lévy stable subordinators. Let $b_n = B$, $n \in \mathcal{N} = \{1, 2, \ldots\}$. We now extend (18) as follows: for every $\tau \geq 0$, define $V^{(\tau)}(t), t \geq 0$ as the Lévy process with Laplace exponent ¹⁸

$$\Phi_{V^{(\tau)}}(s) = s^{2^{-\tau}} (2B)^{1-2^{-\tau}}, \ s > 0.$$
⁽¹⁹⁾

Thus, $V^{(0)}(t) = t$, and for every $\tau > 0$, $V^{(\tau)}(t)$, $t \ge 0$ is an α -stable subordinator with stable index $\alpha = 2^{-\tau}$. We call $V^{(\tau)}(t)$, $t \ge 0$ a τ -compounded Lévy-stable subordinator with scale-intensity B > 0. Thus, every α -stable subordinator is a τ -compounded Lévy-stable subordinator with $\tau = -\frac{\ln(\alpha)}{\ln^2}$, $\alpha \in (0, 1)$.

Consider next a log-price process $L_t^{(n)} = lnS_t, \, t \geq 0, n = 2, 3, \ldots$ of the form

$$L_t^{(n)} = L_0^{(n)} + \mu t + \sum_{k=1}^n \gamma_k V^{(k)}(t) + \sigma B_{T(V^{(n)}(t))}, t \ge 0,$$
(20)

where $\mu \in \mathbb{R}, \gamma_k \in \mathbb{R}, k = 1, 2, ..., \text{ and } \sigma > 0$. Denote

$$\Lambda^{(n)} := L_1^{(n)} - L_0^{(n)} = \mu + \sum_{k=1}^n \gamma_k V^{(n)}(1) + \sigma B_{T(V^{(n)}(1))}.$$

Then, the Ch.f. of $\Lambda^{(n)}$, n = 2, 3, ... is given by ¹⁹

$$\varphi_{\Lambda^{(n)}}(v) = \mathbb{E}e^{iv\Lambda^{(n)}} = \left\{ iv\mu - \sqrt{-2b_1 \left(iv\gamma_1 - \sqrt{-2b_2 \left(\dots \sqrt{-2b_{n-1} \left(iv\gamma_{n-1} - \sqrt{-2b_n \left(iv\gamma_n - \frac{1}{2}v^2 \sigma^2 \right)} \right)} \dots \right)} \right)} \right\}.$$
(21)

We call $L_t^{(n)}$, $t \ge 0$ with probability law determined by (21), a normal-compound(n)-stable log-price process. Suppose $\mu = 0$, then the characteristic exponent of $\Lambda^{(n)}$ has the following

¹⁷Since the tail-probability function $\overline{S_{V^{(n)}(1)}}(x)$ is $RV(2^{-n})$, then $\xi^{(n,\beta)} = V^{(n)}(1)^{\frac{2^{-n}}{\beta}}$, $\beta > 0$ will be in the domain of attraction of a β -stable random variable if $\beta < 2$, and in the domain of attraction of a normal law if $\beta \ge 2$. We see $\mathbb{P}\left(V^{(n)}(1) > x\right) = x^{-2^{-n}}L(x)$, and $\mathbb{P}\left(\xi^{(n,\beta)} = V^{(n)}(1)^{\frac{2^{-n}}{\beta}} > x\right) = \mathbb{P}\left(\left(V^{(n)}(1)^{2^{-n}\beta^{-1}}\right)^{2^n} > x^{2^n}\right) = \mathbb{P}\left(\left(V^{(n)}\right)^{\beta^{-1}} > x^{2^n}\right)$ $= \mathbb{P}\left(V^{(n)} > x^{2^n\beta}\right) = (x^{2^n\beta})^{-2^{-n}}L(x^{2^n\beta}) = x^{-\beta}L(x).$

 $^{18}{\rm \ddot{T}he}$ proof is provided in Appendix A.4 in the supplementary material.

¹⁹The proof is provided in Appendix A.5 in the supplementary material.

recursive representation

$$\Psi_{\Lambda^{(n)}}(v) = -ln\varphi_{\Lambda^{(n)}}(v) = \sqrt{-2b_n\left(iv\gamma_n - \Psi_{\Lambda^{(n-1)}}(v)\right)}.$$

2.2 Double-Gamma subordinator and Variance-Double-Gamma process

Here we consider the case when the Lévy subordinators ²⁰ T(t), $t \ge 0$ and U(t), $t \ge 0$ are gamma processes; that is, $T(1) \sim Gamma(\alpha_T, \lambda_T)$, ²¹ $\alpha_T > 0$, $\lambda_T > 0$ with pdf

$$f_{T(1)}(x) = \frac{\lambda_T^{\alpha_T}}{\Gamma(\alpha_T)} x^{\alpha_T - 1} e^{-\lambda_T x}, \ x \ge 0,$$
(22)

and moment-generating function (MGF)

$$M_{T(1)}(\nu) = \left(1 - \frac{\nu}{\lambda_T}\right)^{-\alpha_T}, \nu < \lambda_T,$$
(23)

and $U(1) \sim Gamma(\alpha_U, \lambda_U)$. We refer to $V(t) = T(U(t)), t \ge 0$ as the double-gamma subordinator.

The pdf and MGF of V(1) = T(U(1)) are given by ²²

$$f_{V(1)}(x) = e^{-\lambda_T x} \frac{\lambda_U^{\alpha_U}}{\Gamma(\alpha_U)} \int_0^\infty \frac{\lambda_T^{\alpha_T u}}{\Gamma(\alpha_T u)} x^{\alpha_T u - 1} u^{\alpha_U - 1} e^{-\lambda_U u} du,$$
(24)

and

$$M_{V(1)}(v) = \left(1 + \frac{\alpha_T}{\lambda_U} \ln\left(1 - \frac{v}{\lambda_T}\right)\right)^{-\alpha_U},\tag{25}$$

for $0 < v < \lambda_T \left(1 - \exp\left(\frac{\lambda_U}{\alpha_T}\right)\right)$. Thus, V(1) has a finite exponential moment $\mathbb{E}e^{vV(1)}$, for every $v \in \left(0, \lambda_T \left(1 - \exp\left(\frac{\lambda_U}{\alpha_T}\right)\right)\right)$. From the representation of the MGF, we determined all four moments of V(1). The mean of V(1) is given by

$$\mathbb{E}(V(1)) = \frac{\alpha_T}{\lambda_T} \frac{\alpha_U}{\lambda_U} = \mathbb{E}(T(1)) \mathbb{E}(U(1)).$$
(26)

For the variance of V(1) we have

$$var\left(V\left(1\right)\right) = \frac{\alpha_T}{\lambda_T^2} \frac{\alpha_U}{\lambda_U^2} \left(\alpha_T + \lambda_U\right) = var\left(T\left(1\right)\right) var\left(U\left(1\right)\right) \left(\alpha_T + \lambda_U\right),\tag{27}$$

²⁰See Schoutens (2003) and Applebaum (2009).

 $^{^{21}\}mathrm{Here},\sim$ stands for equal in distribution between two random variables or two stochastic processes.

 $^{^{22}\}mathrm{The}$ proof is provided in Appendix A.6 in the supplementary material.

and the skewness of V(1) is

$$Skewness [V(1)] = \frac{\mathbb{E}[V(1) - \mathbb{E}V(1)]^3}{[var(V(1)]^{\frac{3}{2}}} = \frac{2}{\sqrt{\alpha_U}} \frac{1 + \frac{3}{2} \frac{\lambda_U}{\alpha_T} + \left(\frac{\lambda_U}{\alpha_T}\right)^2}{\left(1 + \frac{\lambda_U}{\alpha_T}\right)^{\frac{3}{2}}}$$

$$\geq \frac{2}{\sqrt{\alpha_U}} = Skewness [U(1)].$$
(28)

The equality is reached for $\frac{\lambda_U}{\alpha_T} \downarrow 0$, ²³ implies $\lambda_U \downarrow 0$. Finally, the excess kurtosis of T(U(1))is given by

$$ExcessKurtosis(V(1)) = \frac{\mathbb{E}[V(1) - \mathbb{E}V(1)]^4}{[var(V(1)]^2} - 3 = \frac{6}{\alpha_U} \frac{1 + 2\frac{\lambda_U}{\alpha_T} + \frac{11}{6} \left(\frac{\lambda_U}{\alpha_T}\right)^2 + \left(\frac{\lambda_U}{\alpha_T}\right)^3}{\left(1 + \frac{\lambda_U}{\alpha_T}\right)^2}$$

$$\geq \frac{6}{\alpha_U} = ExcessKurtosis(U(1)),$$

$$(29)$$

and the equality is reached for $\frac{A_U}{\alpha_T} \downarrow 0$.

We now study the distributional characteristic of the variance-double-gamma process

$$L_{t} = L_{0} + \mu t + \gamma U(t) + \rho V(t) + \sigma B_{V(t)}, \ t \ge 0.$$
(30)

Because L_t , $t \ge 0$ is a Lévy process, its distribution is determined by the unit increment $\Lambda = L_1 - L_0 = \mu + \gamma U(1) + \rho V() + \sigma B_{V(1)}$. We shall call Λ -distribution the variance-gammagamma distribution. The pdf of Λ is given by ²⁴

$$f_{\Lambda}(x) = \frac{1}{\sqrt{2\pi}} \frac{\lambda_U^{\alpha_U}}{\Gamma(\alpha_U)} \int_0^\infty \left(\int_0^\infty e^{-\frac{(x-\mu-\gamma u-\rho y)^2}{2\sigma^2 y}} y^{\alpha_T u-1} e^{-\lambda_T y} dy \right) \frac{\lambda_T^{\alpha_T u}}{\Gamma(\alpha_T u)} u^{\alpha_U - 1} e^{-\lambda_U u} du.$$
(31)

The expression for the pdf $f_{\Lambda}(x), x \in R$ is computationally intractable in view of the two integrals in the formula. We prefer to work with the MGF, $M_{\Lambda}(v) = \mathbb{E}e^{v\Lambda}$, v > 0 which has the form

$$M_{\Lambda}(v) = \exp\left\{\mu v - \alpha_U \ln\left[1 - \frac{\gamma}{\lambda_U}v + \frac{\alpha_T}{\lambda_U}ln\left(1 - \frac{\rho}{\lambda_T}v - \frac{\sigma^2}{2\lambda_T}v^2\right)\right]\right\}.$$
(32)

In (32) we require that $0 < v < \frac{\sqrt{\rho^2 + 2\lambda_T \sigma^2 - \rho}}{\sigma^2}$ and $\lambda_U + \alpha_T ln \left(1 - \frac{1}{\lambda_T} \left(v\rho + \frac{1}{2}v^2\sigma^2\right)\right)$ $-v\gamma > 0$, which should be fulfilled when $v \downarrow 0$. Given the representation (32) we determine the four moments of Λ . For the mean of Λ , we have the following representation

$$\mathbb{E}\Lambda = \mu + \frac{\alpha_U}{\lambda_U}\gamma + \frac{\alpha_T}{\lambda_T}\frac{\alpha_U}{\lambda_U}\rho.$$
(33)

²³If together with $\frac{\lambda_U}{\alpha_T} \downarrow 0$, we also require that $var(V(1)) < \infty$, then $\frac{\lambda_U}{\alpha_T} \downarrow 0$. ²⁴The proof is provided in Appendix A.7 in the supplementary material.

The variance of Λ is given by

$$var\left(\Lambda\right) = \frac{\alpha_U}{\lambda_U^2} \left(\frac{\alpha_T}{\lambda_T}\rho + \gamma\right)^2 + \frac{\alpha_U}{\lambda_U}\frac{\alpha_T}{\lambda_T} \left(\sigma^2 + \frac{\rho^2}{\lambda_T}\right). \tag{34}$$

The skewness of Λ is

$$Skewness\left[\Lambda\right] = \frac{(\alpha_T \rho + \lambda_T \gamma) \left\{ (\alpha_T \rho + \lambda_T \gamma)^2 + 3\lambda_U \alpha_T \lambda_T \left(\rho^2 + \sigma^2 \lambda_T\right) \right\} + \lambda_U^2 \alpha_T \rho \left(2\rho^2 + 3\sigma^2 \lambda_T\right)}{\sqrt{\alpha_U} \left((\alpha_T \rho + \lambda_T \gamma)^2 + \alpha_T \lambda_U \left(\lambda_T \sigma^2 + \rho^2\right) \right)^{\frac{3}{2}}}.$$
(35)

For the excess kurtosis of Λ , we have

$$(ExcessKurtosis(\Lambda)) = \frac{\mathbb{E}[\Lambda - \mathbb{E}\Lambda]^4}{[var(\Lambda)]^2} - 3 =$$

$$\begin{pmatrix}
6(\alpha_T \rho + \gamma \lambda_T)^4 + 12\lambda_U \alpha_T \left(\rho^2 + \sigma^2 \lambda_T\right) (\alpha_T \rho + \gamma \lambda_T)^2 + \\
+4\alpha_T \lambda_U^2 \rho \left(2\rho^2 + 3\sigma^2 \lambda_T\right) (\alpha_T \rho + \gamma \lambda_T) + \\
+3\lambda_U^3 \alpha_T \left(2\rho^2 + \sigma^2 \lambda_T\right)^2 + 3\lambda_U^2 \alpha_T^2 \lambda_T^2 \left(\rho^2 + \sigma^2\right)^2 \\
\frac{\alpha_U \left[(\alpha_T \rho + \gamma \lambda_T)^2 + \lambda_U \alpha_T \left(\sigma^2 \lambda_T + \rho^2\right)\right]^2}{\left(\alpha_T \rho + \gamma \lambda_T\right)^2 + \lambda_U \alpha_T \left(\sigma^2 \lambda_T + \rho^2\right)^2}.$$
(36)

Note that from (36) it follows that the excess kurtosis of Λ can be negative if ρ and γ have opposite signs. In this case the distribution of Λ can become platykurtic. However, in the case where ρ and γ have the same sign, then the distribution of Λ is leptokurtic.

Let us consider now the case of a compound subordination with multiple subordinators. Let $U^{(i)}(t), t \ge 0, i = 1, ..., n, n \in \mathcal{N} = \{1, 2, ...\}$ be a sequence of independent gamma subordinators with $U^{(i)}(1) \sim Gamma(\alpha_i, \lambda_i)$, and define $V^{(1)}(t) = U^{(1)}(t)$, $V^{(i+1)}(t) = V^{(i)}(U^{(i+1)}(t))$ for i = 1, 2, ..., n - 1. We shall use the notation $V^{(n)}(t) =$ $U^{(1)} \circ U^{(2)} \circ \cdots \circ U^{(n)}(t), t \ge 0$. Iteratively, we obtain the following representation for the MGF of $V^{(n)}(1)^{25}, n \in \mathcal{N}$:

$$M_{V^{(n)}(1)}(v) = \left(1 + \frac{\alpha_{n-1}}{\lambda_n} \ln\left(1 + \frac{\alpha_{n-2}}{\lambda_{n-1}} \ln \dots \ln\left(1 + \frac{\alpha_1}{\lambda_2} \ln\left(1 - \frac{v}{\lambda_1}\right)\right)\right)\right)^{-\alpha_n},\tag{37}$$

where $0 < v < \tau_n < \tau_{n-1}$, and

$$\tau_n := \lambda_1 \left(1 - \exp\left(-\frac{\lambda_2}{\alpha_1} \left(\dots \left(1 - \exp\left(-\frac{\lambda_{n-1}}{\alpha_{n-2}} \left(1 - exp\left(-\frac{\lambda_n}{\alpha_{n-1}}\right)\right)\right)\right) \dots\right)\right)\right)$$

Note that for n = 2, 3, ... we have the recursive formula:

$$M_{V^{(n)}(1)}(v) = \left(1 - \frac{1}{\lambda_n} ln M_{V^{(n-1)}(1)}(v)\right)^{-\alpha_n}, 0 < v < \tau_n.$$
(38)

 $^{^{25}}$ The proof is provided in Appendix A.8 in the supplementary material.

Formula (38), together with relations (33)-(36), show that the probability mass of $V^{(n)}(1)$ (as $n \uparrow \infty$) will either concentrate in 0, as $\tau_n \downarrow 0$, or will escape to infinity, depending on the choice of (α_n, λ_n) as $n \uparrow \infty$. There is no central limit theorem-type results for $V^{(n)}(1), n \uparrow \infty$, as there is no linear transformation of $V^{(n)}(1)$ leading to a proper distribution as a weak limit. It requires power-transformation of $V^{(n)}(1)$ to obtain non-trivial weak limits. However, those types of limiting results, while of potential academic interest, are beyond the scope of this paper.

Define the moment-generating exponent of $V^{(n)}(t), t \ge 0$ as the cumulant-generating function of $V^{(n)}(1)$, $K_{V^{(n)}}(v) = ln M_{V^{(n)}(1)}(v) = -\alpha_n ln \left(1 - \frac{1}{\lambda_n} K_{V^{(n-1)}}(v)\right)$. Then the cumulants $\kappa_{j,n}, j \in \mathcal{N}$, of $V^{(n)}(1)$ are given by $\kappa_{j,n} = \left[\frac{\partial^j}{\partial v^j} \mathcal{K}_{V^{(n)}}(v)\right]_{v=0}$, and $\mathbb{E}V^{(n)}(1) = \kappa_{1,n}$, $var\left(V^{(n)}(1)\right) = \kappa_{2,n}, Skewness\left[V^{(n)}(1)\right] = \frac{\mathbb{E}\left[V^{(n)}(1) - \mathbb{E}V^{(n)}(1)\right]^{3}}{\left[var(V^{(n)}(1)\right]^{\frac{3}{2}}} = \frac{\kappa_{3,n}}{(\kappa_{2,n})^{\frac{3}{2}}}, \text{ and}$ $ExcessKurtosis\left(V(1)\right) = \frac{\mathbb{E}\left[V(1) - \mathbb{E}V(1)\right]^{4}}{\left[var(V(1))\right]^{2}} - 3 = \frac{\kappa_{n,n}}{(\kappa_{2,n})^{2}}.$

 α

The following recursive formulas for $\kappa_{j,n}$, j = 1, 2, 3, and 4 hold:

$$\kappa_{1,n} = \frac{\alpha_n}{\lambda_n} \kappa_{1,n-1},$$

$$\kappa_{2,n} = \frac{\alpha_n}{\lambda_n} \left(\frac{1}{\lambda_n} \kappa_{1,n}^2 + \kappa_{2,n} \right),$$

$$\kappa_{3,n} = \frac{\alpha_n}{\lambda_n} \left(\frac{2\alpha_n \kappa_{1,n-1}^3}{\lambda_n^2} + \frac{3\alpha_n \kappa_{1,n-1} \kappa_{2,n-1}}{\lambda_n^1} + \kappa_{3,n-1} \right),$$

$$\kappa_{4,n} = \frac{\alpha_n}{\lambda_n} \left(\frac{6\kappa_{1,n-1}^4}{\lambda_n^3} + \frac{12\kappa_{1,n-1}^2 \kappa_{2,n-1}}{\lambda_n^2} + \frac{3\kappa_{2,n-1}^2 + 4\kappa_{3,n-1}\kappa_{1,n-1}}{\lambda_n} + \kappa_{4,n-1} \right), \quad n \ge 2$$

and $\kappa_{1,1} = \frac{\alpha_1}{\lambda_1}$, $\kappa_{2,1} = \frac{\alpha_1}{\lambda_1^2}$, $\kappa_{3,1} = \frac{2\alpha_1}{\lambda_1^3}$, $\kappa_{4,1} = \frac{6\alpha_1}{\lambda_1^4}$.

Let $U^{(i)}(t), t \ge 0, i = 1, ..., n, n \in \mathcal{N} = \{1, 2, ...\}$ be a sequence of independent gamma subordinators with $U^{(i)}(1) \sim Gamma(\alpha_i, \lambda_i)$, and define $V^{(1)}(t) = U^{(1)}(t), V^{(i+1)}(t) = U^{(1)}(t)$ $V^{(i)}\left(U^{(i+1)}(t)\right)$ for i = 1, 2, ..., n-1. Consider next a log-price process $L_t^{(n)} = lnS_t, t \ge 0, n = 0$ 2, 3, .. of the form

$$L_t^{(n)} = L_0^{(n)} + \mu t + \sum_{k=1}^n \gamma_k \tilde{V}^{(k)}(t) + \sigma B_{V^{(n)}(t)}, \ t \ge 0,$$
(39)

where $\mu \in \mathbb{R}, \ \gamma_k \in \mathbb{R}, \ \sigma > 0, \ \tilde{V}^{(k)}(t) = U^{(k)}\left(U^{(k-1)}\left(\dots\left(U^{(1)}(t)\right)\dots\right)\right), \ k = 1, \dots n, \ n \in \mathbb{N},$ and $U^{(i)}(t), t \ge 0, i = 1, ..., n$ is a sequence of independent gamma subordinators with

 $U^{(i)}(1) \sim Gamma(\alpha_i, \lambda_i).$ Denote $\Lambda^{(n)} := L_1^{(n)} - L_0^{(n)} = \mu + \sum_{k=1}^n \gamma_k V^{(k)}(1) + \sigma B_{T(V^{(n)}(1))}.$ Then, the Ch.f. of $\Lambda^{(n)}$, n = 2, 3, ... is given by ²⁶

$$\varphi_{\Lambda^{(n)}}(v) = e^{i\nu\mu} \left(1 - iv\frac{\gamma_1}{\lambda_1} + \frac{\alpha_2}{\lambda_1} ln \left(1 - \cdots - iv\frac{\gamma_{n-1}}{\lambda_{n-1}} + \frac{\alpha_n}{\lambda_{n-1}} ln \left(1 - iv\frac{\gamma_n}{\lambda_n} + \frac{1}{2}v^2\frac{\sigma^2}{\lambda_n} \right) \dots \right) \right)^{-\alpha_1}, v \in \mathbb{R}.$$

$$\tag{40}$$

Doubly-Inverse-Gaussian subordinator and Normal- Doubly-2.3Inverse-Gaussian process.

Here we consider the case when the subordinators $T(t), t \ge 0$ and $U(t), t \ge 0$ are inverse Gaussian (IG) Lévy processes; that is, $T(1) \sim IG(\lambda_T, \mu_T), \lambda_T > 0$, and $\mu_T > 0$ with the pdf given by

$$f_{T(1)}(x) = \sqrt{\frac{\lambda_T}{2\pi x^3}} \exp\left(-\frac{\lambda_T (x-\mu_T)^2}{2\mu_T^2 x}\right), x \ge 0,$$
(41)

and $U(1) \sim IG(\lambda_U, \mu_U)$. We refer to $V(t) = T(U(t)), t \geq 0$ as the double-inverse Gaussian subordinator. We shall also consider the following two particular cases leading to single IG subordinators: (i) $\mu_T = 1$, and $\lambda_T \uparrow \infty$, and thus $T(1) \to 1$ in \mathcal{L}_2^{27} and (ii) $\mu_U = 1$, and $\lambda_U \uparrow \infty$, and thus, $U(1) \to 1$ in \mathcal{L}_2 .

The compound subordinator $V(t) = T(U(t), t \ge 0$ has pdf $f_{V(1)}(x)$ ²⁸

$$f_{V(1)}(x) = \frac{1}{2\pi} \sqrt{\frac{\lambda_T \lambda_U}{x^3}} \int_0^\infty u^{-\frac{1}{2}} \exp\left(-\frac{\lambda_T (x - \mu_T u)^2}{2\mu_T^2 x} - \frac{\lambda_U (u - \mu_T)^2}{2\mu_U^2 u}\right) du, \ x > 0.$$
(42)
The MGF, $M_{V(1)}(v) = \mathbb{E}e^{vT(U(1))}, \ v > 0$ for $v \in \left(0, \frac{\lambda_T}{2\mu_T^2} \left[1 - \left(1 - \frac{\lambda_U \mu_T}{2\mu_U^2 \lambda_T}\right)^2\right]\right)$ is ²⁹
 $M_{V(1)}(v) = \exp\left(\frac{\lambda_U}{\mu_U} \left(1 - \sqrt{1 - 2\frac{\mu_U^2}{\lambda_U}\frac{\lambda_T}{\mu_T} \left(1 - \sqrt{1 - \frac{2\mu_T^2}{\lambda_T}v}\right)}\right)\right),$ (43)
and the Ch f of $V(1)$ is

and the Ch.t of V(1) is

$$\varphi_{V(1)}(v) = \exp\left(\frac{\lambda_U}{\mu_U} \left(1 - \sqrt{1 - 2\frac{\mu_U^2}{\lambda_U}\frac{\lambda_T}{\mu_T}} \left(1 - \sqrt{1 - \frac{2\mu_T^2}{\lambda_T}vi}\right)\right)\right).$$
(44)

²⁶The proof is provided in Appendix A.9 in the supplementary material.

²⁷A sequence $\{f_n\}$ of periodic, square-integrable functions is said to converge in \mathcal{L}_2 to a function f if the sequence of numbers $\int_0^1 |f_n(x) - f(x)|^2 dx$ converges to 0.

²⁸The proof is provided in Appendix A.10 in the supplementary material.

²⁹The proof is provided in Appendix A.10 in the supplementary material.

To find the four central moments of V(1), we use the cumulant-generating function $K_{V(1)}(v) = \ln M_{V(1)}(v)$, and the cumulants $\kappa_n = \left[\frac{\partial^n}{\partial u^n} K_{V(1)}(u)\right]_{u=0}$, n = 1, 2, 3, 4. Then, for the first two central moments of V(1) we have

$$\mathbb{E} \mathcal{V}(1) = \kappa_1 = \mu_T \mu_U = \mathbb{E} T(1) \mathbb{E} U(1),$$

and

$$Var\left(\mathbf{V}(1)\right) = \kappa_2 = \frac{\mu_U^3 \mu_T^2}{\lambda_U} + \frac{\mu_T^3 \mu_U}{\lambda_T}$$

As $Var(T(1)) = \frac{\mu_T^3}{\lambda_T}$, and $Var(U(1)) = \frac{\mu_U^3}{\lambda_U}$, we have

$$Var(V(1)) = (Var(U(1))) (\mathbb{E}(T(1))^{2} + (Var(T(1))\mathbb{E}(U(1))).$$

Therefore, if $\mathbb{E}(T(1)) = 1$, then var(V(1)) > var(U(1)), and if $\mathbb{E}(U(1) = 1$, then var(V(1)) > var(T(1)). If $\mathbb{E}(T(1)) = \mu_T = 1$ and $\lambda_T \uparrow \infty$, then $T(1) \to 1$ in \mathcal{L}_2 -sense, and $var(V(1)) \to \frac{\mu_U^3}{\lambda_U} = var(U(1))$. Similarly, if $\mathbb{E}(U(1)) = \mu_U = 1$ and $\lambda_U \uparrow \infty$, then $U(1) \to 1$ in \mathcal{L}_2 -sense and $Var(V(1)) \to \frac{\mu_T^3}{\lambda_T} = Var(T(1))$.

The skewness of V(1) is given by

Skewness [V(1)] =
$$\kappa_3 \kappa_2^{-\frac{3}{2}} = 3 \frac{\frac{\mu_U^4}{\lambda_U^2} + \frac{\mu_U^2 \mu_T}{\lambda_U \lambda_T} + \frac{\mu_T^2}{\lambda_T^2}}{\mu_U^{\frac{1}{2}} \left(\frac{\mu_U^2}{\lambda_U} + \frac{\mu_T}{\lambda_T}\right)^{\frac{3}{2}}}.$$
 (45)

If $\mathbb{E}(T(1)) = \mu_T = 1$ and $\lambda_T \uparrow \infty$, then $T(1) \to 1$ in the \mathcal{L}_2 -sense, and furthermore, $Skewness [V(1)] \to 3\sqrt{\frac{\mu_U}{\lambda_U}} = Skewness [U(1)]$. Similarly, if $\mathbb{E}(U(1)) = \mu_U = 1$, and $\lambda_U \uparrow \infty$, then $Skewness [V(1)] \to 3\sqrt{\frac{\mu_T}{\lambda_T}} = Skewness [T(1)]$.

Consider next the case when $\mathbb{E}T(1) = \mathbb{E}U(1) = VarT(1) = VarU((1) = 1$. Then Skewness[T(1)] = Skewness[U(1)] = 3, while $Skewness[V(1)] = 3\frac{3}{2^{\frac{3}{2}}} = 3.1819...$

For the excess kurtosis of V(1), we have the following expression

$$ExcessKurtosis(V(1)) = \frac{\kappa_4}{\kappa_2^2} = \frac{3\left[5\left(\frac{\mu_T^2}{\lambda_U}\right)^3 + 6\left(\frac{\mu_U^4 \mu_T}{\lambda_U^2 \lambda_T}\right) + 5\left(\frac{\mu_U^2 \mu_T^4}{\lambda_U \lambda_T^2}\right) + 5\left(\frac{\mu_T^3}{\lambda_T^3}\right)\right]}{\mu_T\left(\frac{\mu_U^2}{\lambda_U} + \frac{\mu_T}{\lambda_T}\right)^2}.$$
(46)

If $\mathbb{E}(T(1)) = \mu_T = 1$ and $\lambda_T \uparrow \infty$, then

$$ExcessKurtosis(V(1)) \rightarrow 15 \frac{\mu_U}{\lambda_U} = ExcessKurtosis(U(1))$$

If $\mathbb{E}(U(1)) = \mu_U = 1$, and $\lambda_U \uparrow \infty$, then

$$ExcessKurtosis(V(1)) \rightarrow 15 \frac{\mu_T}{\lambda_T} = ExcessKurtosis(U(1)).$$

Now consider the case when $\mathbb{E}T(1) = \mathbb{E}U(1) = VarT(1) = VarU((1) = 1$. Then *ExcessKurtosis* [T(1)] = *ExcessKurtosis* [U(1)] = 15, while *ExcessKurtosis* [V(1)] = 15.75.

Now let's study the distribution of the normal compound inverse Gaussian log-price process, $L_t = lnS_t$, $t \ge 0$, given by

$$L_{t} = L_{0} + \mu t + \gamma U(t) + \rho T(U(t)) + \sigma B_{T(U(t))}, t \geq 0, \ \mu \in \mathbb{R}, \ \gamma \in \mathbb{R}, \ \rho \in \mathbb{R}, \ \sigma > 0,$$

where the triplet $(B_s, T(s), U(s), s \ge 0)$, $U(1) \sim$ Lévy-inverse Gaussian (μ_U, λ_U) , $T(1) \sim$ Lévy-inverse Gaussian (μ_T, λ_T) are independent processes generating stochastic basis $(\Omega, \mathcal{F}, \mathbb{F} = (\mathcal{F}_t, t \ge 0), \mathbb{P})$ representing the natural world. $B_s, s \ge 0$ is a standard Brownian motion and $T(s), U(s), s \ge 0$, (T(0) = 0, U(0) = 0) are Lévy subordinators. Denote $\Lambda := L_1 - L_0 = \mu + \gamma U(1) + \rho V(1) + \sigma B_{V(1)}$. The pdf of Λ is given by ³⁰

$$f_{\Lambda}\left(x\right) = \frac{1}{4\pi^{2}} \sqrt{\lambda_{T} \lambda_{U}} \int_{0}^{\infty} \int_{0}^{\infty} \frac{1}{4t^{\frac{3}{2}}} \exp\left(-\frac{x-\mu-\gamma u-\rho t}{2\sigma\sqrt{t}} - \frac{\lambda_{T}(t-u\mu_{T})^{2}}{2ut\mu_{T}^{2}} - \frac{\lambda_{U}(u-\mu_{U})}{2u\mu_{U}^{2}}\right),\tag{47}$$

and for the Ch.f., $\varphi_{\Lambda}(v) = \mathbb{E}e^{iv\Lambda}$, we have the following expression

$$\varphi_{\Lambda}(v) = \mathbb{E}e^{iv\Lambda} = e^{iv\mu + \frac{\lambda_U}{\mu_U} \left[1 - \sqrt{1 - \frac{2\mu_U^2}{\lambda_U} \left(\frac{\lambda_T}{\mu_T} \left(1 - \sqrt{1 - \frac{2\mu_T^2}{\lambda_T} \left(iv\rho - \frac{1}{2}v^2\sigma^2 \right)} \right) + iv\gamma} \right) \right]}.$$
(48)

The MGF, $M_{\Lambda}(u)$, is obtained by setting $u = \frac{v}{i}$, and thus is omitted.

Having the representation given by (48), we can determine the mean and the variance of Λ as follows

$$\mathbb{E}\Lambda = \mu + \mu_U \gamma + \mu_U \mu_T \rho. \tag{49}$$

and for the variance of Λ , we have the following expression

$$Var\left(\Lambda\right) = \mu_U \frac{\rho^2 \mu_T^3}{\lambda_T} + \sigma^2 \mu_U \mu_T + \frac{\mu_U^3 \left(\gamma + \rho \mu_T\right)^2}{\lambda_U}.$$
(50)

Finally, the skewness of Λ is given by

$$Skewness [\Lambda] = \frac{\frac{3\rho^{3}\mu_{T}^{5}}{\lambda_{T}^{2}} + \frac{3\rho\sigma^{2}\mu_{T}^{3}}{\lambda_{T}} + \frac{3\mu_{T}^{4}(\gamma+\mu_{T})^{3}}{\lambda_{U}^{2}} + \frac{3\mu_{U}^{2}}{\lambda_{U}} \left(\frac{\rho^{2}\mu_{T}^{3}}{\lambda_{T}} + \sigma^{2}\mu_{T}\right)(\gamma+\rho\mu_{T})}{\left(\mu_{U} \left(\sigma^{2}\mu_{T} + \frac{\rho^{2}\mu_{T}^{3}}{\lambda_{t}} + \frac{\mu_{U}^{3}}{\lambda_{U}}(\gamma+\rho\mu_{T})^{2}\right)\right)^{\frac{3}{2}}}.$$
 (51)

³⁰The proof is provided in Appendix A.11 in the supplementary material.

We now consider the case of compound subordination with multiple subordinators. Let $U^{(i)}(t), t \ge 0, i = 1, ..., n, n \in \mathcal{N} = \{1, 2, ...\}$ be a sequence of independent IG subordinators with $U^{(i)}(1) \sim IG(\mu_i, \lambda_i)$, and define $V^{(1)}(t) = U^{(1)}(t), V^{(i+1)}(t) = V^{(i)}(U^{(i+1)}(t))$ for i = 1, 2, ..., n-1. We shall use the notation $V^{(n)}(t) = U^{(1)} \circ U^{(2)} \circ \cdots \circ U^{(n)}(t), t \ge 0$. Iteratively, we obtain the following representation for the Ch.f of $V^{(n)}(1), n \in \mathcal{N}^{31}$:

$$\varphi_{V^{(n)}(1)}(v) = e^{\frac{\lambda_n}{\mu_n} \left(1 - \sqrt{1 - \frac{2\mu_n^2 \lambda_{n-1}}{\lambda_n \mu_{n-1}}} \left(1 - \sqrt{1 - \frac{2\mu_{n-1}^2 \lambda_{n-2}}{\lambda_{n-1} \mu_{n-2}}} \left(\dots \sqrt{1 - \frac{2\mu_2^2 \lambda_1}{\lambda_2 \mu_1}} \left(1 - \sqrt{1 - \frac{2\mu_1^2}{\lambda_1}} iv \right) \right) \right) \right)}.$$
(52)

Note that for n = 2, 3, ..., we have the following recursive formula

$$\varphi_{V^{(n)}(1)}(v) = e^{\frac{\lambda_n}{\mu_n} \left(1 - \sqrt{1 - \frac{2\mu_n^2}{\lambda_n} \ln \varphi_{V^{(n-1)}(1)}(v)} \right)}.$$
(53)

Next consider a log-price process $L_t^{(n)} = LnS_t$ of the form (39) and again denote

$$\Lambda^{(n)} := L_1^{(n)} - L_0^{(n)} = \mu + \sum_{k=1}^n \gamma_k V^{(k)}(1) + \sigma B_{T(V^{(n)}(1))}$$

Then the chf of $\Lambda^{(n)}$, n = 2, 3, ..., will be obtained iteratively by the following representation:

$$\varphi_{\Lambda^{(n)}}(v) = e^{-\frac{\lambda_n}{\mu_n} \left[1 - \sqrt{1 - \frac{2\mu_n^2 \lambda_{n-1}}{\lambda_n \mu_{n-1}} \left(1 - \sqrt{1 - \frac{2\mu_{n-1}^2 \lambda_{n-2}}{\lambda_{n-1} \mu_{n-2}} \left(1 - \dots \sqrt{1 - \frac{2\mu_2^2 \lambda_1}{\lambda_2 \mu_1} \left(1 - \sqrt{1 - \frac{2\mu_1^2}{\lambda_1} \left(iv\gamma_1 - \frac{1}{2}v^2 \sigma^2 \right)} + iv\gamma_2 \right)} \right) \dots} \right] + iv\gamma_n \right] + iva \tag{54}$$

3 Empirical Analysis

In this section, we apply the models we proposed in this paper to estimate the returns of a broad-based market index, the S&P 500 as measured by SPR S&P 500 which is an exchange-traded index. We use market indices by the triplet $(L_t, T(U(t)), U(t)), t \ge 0$ where: (i) L_t , $t \ge 0$ as a stochastic model for the SPDR S&P 500 index; (ii) $V(t), t \ge 0$ as the cumulative VIX (i.e., V(t) represents the cumulative value of VIX in [0, t]) (CBOE volatility index), and (iii) $U(t), t \ge 0$, as the cumulative VVIX (CBOE volatility of volatility index) (i.e., $U(t), t \ge 0$ and $U(t), t \ge 0$ are inverse Gaussian Lévy processes (i.e., $T(1) \sim IG(\lambda_T, \mu_T), \lambda_T > 0$, and $\mu_T > 0$).

³¹The proof is provided in Appendix A.11 in the supplementary material.

In the log-return model, $\Lambda_t = \mu t + \gamma U(t) + \rho V(t) + \sigma B_{V(t)}$, conditional on U(t) and V(t), the variance of Λ_t is V(t). Therefore, the conditional volatility of Λ_t is $\sqrt{V(t)}$. Since the VIX index is a measure of the stock market's volatility, in modeling the variance of Λ_t , V(t), we use the squared value of the VIX index (VIX²).

Similarly, in the V(t) log-return model conditional on U(t), the variance of V(t) is U(t), and thus, conditional volatility is $\sqrt{U(t)}$. Since the VVIX index measures the volatility of the price of the VIX index, to model the variance of V(t), we apply the squared value of VVIX index (VVIX²) as a representation of the variance.

We then proceed as follows. First, we fit IG distribution to daily VVIX² data and compare the fitted density by the empirical kernel density. The kernel density estimator $\hat{f}_n(x)$, for estimating the density of f(x) at point x is defined as

$$\hat{f}_n(x) = \frac{1}{nh} \sum_{i=1}^n k\left(\frac{x_i - x}{n}\right),\tag{55}$$

where $k(x) = \frac{1}{\sqrt{2\pi}}e^{-\frac{x^2}{2}}$ is the Gaussian kernel (see Epanechnikov, 1969). The mean and shape parameters of IG fitted on daily VVIX² index data over the period from January 2007 until the end of March 2019 using maximum likelihood methods are summarized in Table 1.

Figure 1 shows the fitted IG distribution, corresponding to the empirical density for the daily VVIX² data. Our estimated model gives a good fit between the pdf and the empirical density of the data. The Kolmogorov–Smirnov test for goodness of fit testing verifies that the fitted IG is a good fit. The Kolmogorov–Smirnov value for the p–value(≈ 1) fails to reject the null hypothesis that the IG distributions are sufficient to describe the data.

In testing the double subordinated model, we view $\{U(t), t \ge 0\}$ as the stock-volatility intrinsic time (or volatility subordinator) and $\{V(t) = T(U(t)), t \ge 0\}$ as stock intrinsic time. In our model, $\{V(t) = T(U(t)), \}$ is the variance of log-return process that is subordinated by IG volatility subordinator. Thus, $\{V(t) = T(U(t))\}$ is a compound IG distribution (CIG) with four parameters. To estimate the model parameters, we fit the CIG distribution to daily VIX² index data. The method of modeling fitting via the empirical characteristic function (ECF) is applied to estimate the model parameters because of the difficulty in maximizing the likelihood function. We match the characteristic function derived from the CIG distribution to the ECF obtained from the daily VIX^2 data. The ECF procedure was first investigated by Paulson et al. (1975) and recently by Yu (2003). There is a one-toone correspondence between the cumulative distribution function and the Ch.f because the pdf is the fast Fourier Transform (FFT) of the Ch.f. Therefore, inference and estimation through the ECF are as efficient as the likelihood methods (see Yu, 2003). To estimate the model parameter, we minimized

$$h(r, x, \theta) = \int_{-\infty}^{\infty} \left(\frac{1}{n} \sum_{i=1}^{n} e^{i\theta x_i} - C(r, \theta) \right)^2 dr$$
(56)

where $C(r, \theta)$ is the Ch.f of V(t) given by (44). The daily VIX index data covering the period from January 1993 until the end of March 2019 consist of 6591 observations that we use to estimate the model's parameters.

Because the CIG distribution has four parameters, the optimization method is more sensitive to the input of initial values and can simply fail to converge or converge to a local optimum. Here, the computational cost of estimating the four parameters model is high. The initial values are obtained from the method of moments estimation and additionally via instructed guesses. For any initial value we estimated the model parameters and consider the model as a good candidate to fit the data.

To answer which model is the best in capturing the features of the data between the candidate density forecasts models, we first focus on the probability integral transforms (PIT) of the data in the evaluation of density models. Diebold et al. (1998) showed that a PIT time series should be independent and identically distributed (iid) uniform if the sequence of densities is correct. They proposed testing the specification of a density model by testing whether or not the transformed series is iid and uniform (0, 1). After evaluation of the density model, we selected the best model which was the one where the likelihood value is the largest.

We implemented the FFT to calculate the pdf and then computed the corresponding likelihood values. The estimated parameters of the best model are reported in Table 2. The p-values($\simeq 1$) of the Kolmogorov (1933) and Kuiper (1960) uniformity tests do not lead to rejecting the uniformity of the PIT. Plotted in Figure 3 is the CIG density with estimated parameters, corresponding to the empirical density of the daily VIX index. The

figure reveals that our estimated model creates a good match between the pdf and the empirical density of the data.

As noted earlier, V(t) is subordinated by an IG volatility subordinator, U(t). From Table 2 it can be seen that this volatility subordinator exhibits an IG distribution with mean $\mu_U = 172.7$ and shape parameter $\lambda_U = 323.6$. Comparing these estimated parameters for the fitted IG distribution to the estimated parameters for the VVIX² index shown in Table 1, we see that there is a significant difference between the two models. This significant difference in mean and shape parameters obtained for the models is an indication that the VVIX index cannot be a proper volatility subordinator for the VIX index. In Table 3, the mean, variance, skewness, and excess kurtosis for the volatility subordinator model and the IG distribution fitted to the VVIX² index are reported.

In the case where we model the VIX index by using the VVIX index as the volatility subordinator, by comparing the skewness and excess kurtosis of the two models we can see again there is a significant difference in skewness and kurtosis for both models. This suggests that using the VVIX index as a measure of time change cannot contain all the information of stochastic volatility models; that is, the skewness and the fat-tail phenomenon of the VIX index are not properly captured by the VVIX index. Thus to have a proper model for the VIX index, the VIX's skewness and fat-tail phenomenon should be recovered by specifying a different volatility subordinator.

Next we investigate the distribution of $\Lambda_t = \mu t + \gamma U(t) + \rho V(t) + \sigma B_{V(t)}$ as a stochastic model for the SPDR S&P 500 log-return index by fitting a normal compound inverse Gaussian (NCIG) distribution to the data. Λ_t is a stochastic process with eight parameters, four of the parameters of Λ_t enter the model because of the intrinsic time change process. To estimate the parameters of the model, we use daily log-returns of the SPDR S&P 500 index based on closing prices by implementing the Ch.f method. The database covers the period from January 1993 to March 2019 and includes 6591 observations collected from Yahoo Finance. As before, the optimization method is more sensitive to the input of initial values. The method of moments and instructed guess are used to obtain the initial values. We implemented the FFT to calculate the pdf and calculate the corresponding likelihood values. The best model to fit and explain the observed data is chosen as the one with the largest likelihood value. To evaluate the forecast density, we applied the PIT and inversenormal-transform of the probability integral transform that should be iid standard normal as presented in Berkowitz (2001). In case of rejection of any tests, we changed the initial values and iterated the process. Finally, we calculated the likelihood value and selected the best model by comparing their likelihoods. The estimated parameters of the best model are summarized in Table 4. The p-values of the Kolmogorov–Smirnov (p-value= 1) and Kuipers (p-value= 1) uniformity tests do not lead to rejecting the uniformity of PIT. The performed adjusted Jarque–Bera test (see Urzua, 1996) for the composite hypothesis of normality (p-value= 0.093) fails to reject the null hypothesis of inverse-normal-transform that the data are normally distributed.

The model density estimates corresponding to the empirical density of the daily logreturn SPDR S&P 500 index are plotted in Figure 2. The figure reveals that our estimated model creates a good match between the pdf and the empirical density of the data.

There is a question as to whether the VIX index is a proper time change subordinator for the SPDR S&P 500 log-return model. An intuitive way to answer the question is by comparing the skewness and excess kurtosis for the subordinator models in the SPDR S&P 500 log-return with the CIG distribution fitted to the VIX data. The first four standardized moments of both models are given in Table 5. The results indicate that the model fitted on VIX² data exhibits a heavy tail in contrast to the subordinated model for the SPDR S&P 500 log-return model. Also, we observe that the skewness of the CIG model fitted to VIX² is more extreme than the time change subordinated model. Thus, it can be concluded that the VIX index is not a proper intrinsic time change for the SPDR S&P 500 index. We see that an index with a thinner tail and slight positive skewness than the VIX index can improve the SPDR S&P 500 log-return model.

Finally, we mention that for the SPDR S&P 500-log return model given by (15), the coefficient of the volatility subordinator, γ , is zero. This finding suggests that the VVIX index does not have too much influence directly in modeling the log-return of SPDR S&P 500. This is because the VVIX is an indicator of the expected volatility of the VIX index, and VIX is not a proper time change subordinate in the model.

4 Conclusion

In this paper, we generalized the classical asset pricing model by replacing physical time in the well-known return model with multiple stochastic intrinsic times subordinator. This modification to the return model takes into account tail effects, one of the stylized facts known about stock return. We introduced the stock-volatility intrinsic time or volatility subordinator to the model to reflect the heavy-tail phenomena present in asset returns. This increased the number of parameters that are required to be estimated. The properties of the α -stable, gamma and inverse Gaussian multiple subordinator models are described. We defined the normal double stable, variance double gamma processes, and normal double inverse Gaussian processes for modeling asset returns. Our empirical results suggest that the VIX and VVIX indexes are not the proper intrinsic time change and volatility subordinators for modeling the SPDR S&P 500 log-return, respectively.

References

- Abate, J. and W. Whitt (1999). Laplace transforms of probability density functions with series representations. *The Operations Research Society of Japan 42*, 268–285.
- Applebaum, D. (2009). Lévy Processes and Stochastic Calculus. Cambridge: Cambridge University Press.
- Berkowitz, J. (2001). Testing density forecasts, with applications to risk management. Journal of Business and Economic Statistics 19, 465–474.
- Bochner, S. (1995). *Harmonic Analysis and the Theory of Probability*. University of California Press: Berkeley and Los Angeles.
- Carr, P., H. Geman, and D. Madan (2003). Stochastic volatility for Lévy processes. Mathematical Finance 13, 345–382.
- Carr, P. and L. Wu (2004). Time-changed Lévy processes and option pricing. Financial Economics 17, 113–141.

- Carrasco, M. and R. Kotchoni (2017). Efficient estimation using the characteristic function. *Econometric Theory 33*, 479–526.
- Clark, P. (1973). A subordinated stochastic process model with fixed variance for speculative prices. *Econometrica* 41, 135–156.
- Cont, R. (2001). Empirical properties of asset returns: Stylized facts and statistical issues. Quantitative Finance 1, 223–236.
- Diebold, F., T. Gunther, and T. Tay (1998). Evaluating density forecasts. International Economic Review 39, 863–883.
- Epanechnikov, V. (1969). Non-parametric estimation of a multivariate probability density. *Theory of Probability and Its Applications* 14, 153–158.
- Glasserman, P. and Z. Liu (2010). Sensitivity estimates from characteristic functions. Operations Research 58, 1611–1623.
- Hurst, S., E. Platen, and S. Rachev (1997). Subordinated market index models: A comparison. *Financial Engineering and the Japanese Markets* 4, 97–124.
- Jacod, J. and A. Shiryaev (2005). *Limit Theorems for Stochastic Processes*. Berlin: Springer Verlag.
- Kateregga, M., S. Mataramvura, and D. Taylor (2017). Parameter estimation for stable distributions with application to commodity futures log-returns. *Cogent Economics & Finance 5*, 1–28.
- Klingler, S., Y. Kim, S. Rachev, and F. Fabozzi (2013). Option pricing with time-changed Lévy processes. Applied Financial Economics 23(15), 12–31.
- Kolmogorov, A. (1933). Sulla determinazione empirica di una legge di distribuzione. G. Ist. Ital. Attuari 4, 83–91.
- Kuiper, N. (1960). Evaluating density forecasts. International Economic Review 63, 38–47.
- Mandelbrot, B. and H. Taylor (1967). On the distribution of stock price differences. *Operations Research* 15, 1057–1062.

- Mnatsakanov, R. and K. Sarkisian (2013). A note on recovering the distributions from exponential moments. *Applied Mathematics and Computation 219*, 8730–8737.
- Paulson, A., E. Holcomb, and R. Leitch (1975). The estimation of the parameters of the stable laws. *Biometrika* 62, 163–170.
- Prelec, D. (1998). The probability weighting function. *Econometrica* 66, 497–527.
- Rachev, S., F. Fabozzi, and B. Racheva-Iotova (2017). Option pricing with greed and fear factor: The rational finance approach. *arXiv:1709.08134/q-fin.GN*.
- Rachev, S., C. Menn, and F. Fabozzi (2005). Fat-Tailed and Skewed Asset Return Distributions. Hoboken, NJ: John Wiley & Sons.
- Samorodnitsky, G. and M. Taqqu (1994). *Stable Non-Gaussian Random Processes*. Boca Raton: Chapman & Hall/CRC.
- Sato, K. and A. Katok (1999). Lévy Processes and Infinitely Divisible Distributions. Cambridge University Press.
- Schoutens, W. (2003). Lévy Processes in Finance: Pricing Financial Derivatives. John Wiley & Sons.
- Tagliani, A. and Y. Velásques (2004). Inverse Laplace transform for heavy-tailed distributions. Applied Mathematics and Computations 150, 337–345.
- Tsionas, E. (2012). Maximum likelihood estimation of stochastic frontier models by the Fourier transform. *Journal of Econometrics* 170, 234–248.
- Tversky, A. and D. Kahneman (1992). Advances in prospect theory: Cumulative representation of uncertainty. *Risk and Uncertainty* 5, 297–232.
- Urzua, C. (1996). On the correct use of omnibus tests for normality. *Economics Letters 53*, 247–251.
- Yu, J. (2003). Empirical characteristic function estimation and its applications. *Economet*ric Reviews 23, 93–123.

Table 1: Estimated parameters of IG fitted to the daily $VVIX^2$ data.

μ_U	λ_U
8096.84	90189.7

_

Table 2: The estimated Parameters of CIG distribution fitted to daily VIX²

Parameters	λ_U	μ_U	λ_T	μ_T
Estimates	323.6	172.7	20.1	2.05

 Table 3: Mean, variance, skewness, and excess kurtosis of IG distribution, in Volatility

 Subordinator model and IG model fitted to VVIX²

Model	$VVIX^2$ model	Volatility Subordinator model
Mean	8096.8	172.7
Variance	5885600	15917
Skewness	0.8989	2.1916
Excess Kurtosis	-1.6534	5.0053

Table 4: The estimated parameters of NCIG distribution fitted to daily SPDR S&P 500 log-returns

λ_U	μ_U	λ_T	μ_T	μ	γ	ρ	σ
17.66	0.0035	12.54	0.122	0.0	0.0	-0.281	0.252

Model	CIG model fitted to VIX index	SPDR time subordinator model
Mean	354.03	0.2167
Variance	66966	0.0025
Skewness	2.191	0.6313
Kurtosis	7.998	0.6707

Table 5: Mean, variance, skewness, and excess kurtosis of CIG distribution in stock intrinsic time subordinator model and CIG model fitted to VIX².

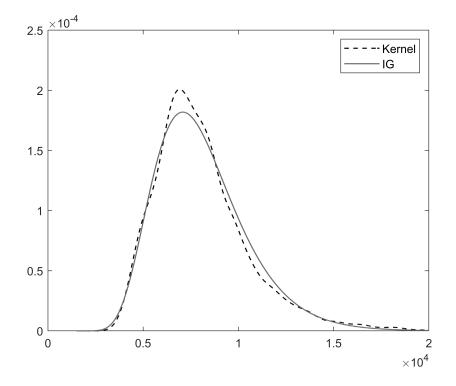


Figure 1: The IG fitted density via the kernel density of the daily $VVIX^2$ data.

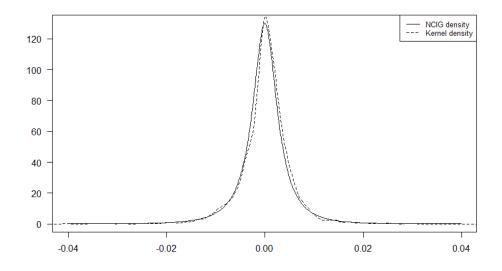


Figure 2: The NCIG density of log-return SPDR S&P 500 via the kernel density.

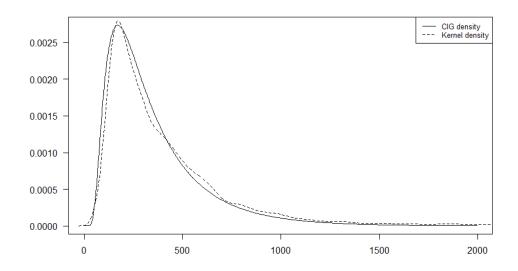


Figure 3: IG fitted CIG density via the kernel density of the daily VIX^2 data.

Appendix

A.1: Characteristic function of α_T -stable process

If $B_{T(t)}$ is an α_T -stable motion with unit increment $B_{T(1)}$, then the characteristic function (Ch.f.) of $B_{T(t)}$ is given by

$$\varphi_{B_{T(1)}}(u) = \mathbb{E}_{T(1)=v} \exp\left\{-v\frac{u^2}{2}\right\} = \mathbb{E} \exp\left\{-T(1)\frac{u^2}{2}\right\} = \mathfrak{L}_{T(1)}\left(\frac{u^2}{2}\right) = \exp\left(-\left(\frac{\delta_T}{2}\right)^{\frac{\alpha_T}{2}}u^{\alpha_T}\right)$$

A.2: Laplace exponent of double α_T -stable subordinator

The Laplace exponent of the compound subordinator $V(t) = T(U(t)), t \ge 0$ where $U(1) \sim$ Lévy-stable (b_U) and $T(1) \sim$ Lévy-stable (b_T) are independent processes, is given by $\Phi_V(s) = -\ln \left(\mathbb{E}_{U(1)=u}\mathbb{E}e^{-sT(u)}\right) = -\ln \left(\mathbb{E}_{U(1)=u}(\exp\left(-\Phi_T(s)\right)\right)^u\right) = -\ln \left(\mathbb{E}\exp\left(-U(1)\Phi_T(s)\right)\right)$ $= \Phi_U(\Phi_T(s)) = (\delta_U\Phi_T(s))^{\frac{\alpha_U}{2}} = \left(\delta_U(\delta_T s)^{\frac{\alpha_T}{2}}\right)^{\frac{\alpha_U}{2}} = \delta_U^{\frac{\alpha_U}{2}}(\delta_T s)^{\frac{\alpha_T}{2}\frac{\alpha_U}{2}}.$

A.3: Ch.f. of normal-double-stable log-price process

Let L_t be a normal-compound-stable log-price process

$$L_{t} = L_{0} + \mu t + \gamma U(t) + \rho T(U(t)) + \sigma B_{T(U(t))}, t \ge 0, \mu \in \mathbb{R}, \gamma \in \mathbb{R}, \rho \in \mathbb{R}, \sigma > 0, \mu \in$$

where the triplet $(B_s, T(s), U(s), s \ge 0), U(1) \sim \text{Lévy-stable}(b_U), T(1) \sim \text{Lévy-stable}(b_T)$ are independent processes, and $B_s, s \ge 0$ is a standard Brownian motion, and T(s), U(s), $s \ge 0, (T(0) = 0, U(0) = 0)$ are Lévy subordinators, Denote $\Lambda := L_1 - L_0 = \mu + \gamma U(1) + \rho V(1) + \sigma B_{V(1)}$, then the Ch.f. of Λ is given by

$$\varphi_{\Lambda_1}(v) = e^{-\Psi_{\Lambda}(v)} = \mathbb{E}e^{iv\left(\mu + \gamma U(1) + \rho T(U(1)) + \sigma B_{T(U(1))}\right)}$$
$$= e^{iv\mu} \exp\left\{-\sqrt{-2b_U\left(iv\gamma - \sqrt{-2b_T\left(iv\rho - \frac{1}{2}v^2\sigma^2\right)}\right)}\right\}$$

A.4: τ -compounded Lévy-stable subordinator Laplace exponent

Let $b_n = B, n \in \mathbb{N} = \{1, 2, \ldots\}$. Then for every $\tau > 0$ define $V^{(\tau)}(t), t \ge 0$ as the τ compounded Lévy-stable subordinator with Laplace exponent denoted by $\Phi_{V^{(\tau)}}(s), s > 0$.
Therefore, for $\tau = n$, the Laplace exponent of $V^{(n)}(s)$ is given by

$$\Phi_{V^{(n)}}(s) = s^{2^{-n}} \prod_{k=1}^{n} (2b_k)^{2^{-k}} = s^{2^{-n}} \prod_{k=1}^{n} (2B)^{2^{-k}} = s^{2^{-n}} (2B)^{\sum_{k=1}^{n} 2^{-k}} = s^{2^{-n}} (2B)^{1-2^{-n}}.$$

Hence, for $n \in \mathcal{N} = \{1, 2, ...\}$ we find that

$$\Phi_{V^{(n)}}(s) - \Phi_{V^{(n-1)}}(s) = s^{2^{-n}} exp\left(\sum_{k=1}^{n-1} \ln\left((2b_k)^{2^{-k}}\right)\right) \left((2b_n)^{2^{-n}} - s^{2^{-n-1}-2^{-n}}\right).$$

Thus, for every $\tau > 0$, we have

$$\begin{split} \Phi_{V^{(\tau+dt)}}(s) &- \Phi_{V^{(\tau)}}(s) = s^{2^{-\tau}} \exp\left(\int_0^{\tau-dt} \ln\left((2b_y)^{2^{-y}}\right) \, dy\right) \, \left((2b_\tau)^{2^{-\tau}-2^{-\tau-dt}} - 0\right) dt \\ &= s^{2^{-\tau}} \exp\left(\int_0^{\tau} \ln\left((2b_y)^{2^{-y}}\right) \, dy\right) \, dt. \\ \text{Since} \end{split}$$

$$\Phi_{V^{(\tau)}}(s) = \frac{\Phi_{V^{(n)}}(s)}{\Phi_{V^{(n-1)}}(s)} = s^{2^{-n}-2^{-n-1}}2b_n,$$

a simple calculation shows that

$$\frac{\Phi_{V^{(n)}}(s) - \Phi_{V^{(n-1)}}(s)}{\Phi_{V^{(n-1)}}(s)} = s^{2^{-n}(1-2)}2b_n - 1.$$

Thus, we have $\frac{\Phi_{V^{(\tau+dt)}}(s)-\Phi_{V^{(\tau)}}(s)}{\Phi_{V^{(\tau)}}(s)} = \left(s^{2^{-\tau}}2b_{\tau}-1\right)dt.$ Therefore, we find $\frac{\partial}{\partial\tau}ln\Phi_{V^{(\tau)}}(s) = \left(s^{2^{-\tau}}2b_{\tau}-1\right) \text{ and, } ln\Phi_{V^{(\tau)}}(s) - ln\Phi_{V^{(0)}}(s) = \int_{0}^{\tau}s^{-2^{-y}}2b_{y}dy.$ Setting $V^{(0)}(t) = t$, then $\Phi_{V^{(0)}}(s) = -ln\mathbb{E}e^{-sV^{(0)}(1)} = -ln\mathbb{E}e^{-s} = s.$

Finally, we find

$$\begin{split} &ln\Phi_{V^{(\tau)}}(s) = lns + \ln\left(exp\int_{0}^{\tau} \left(s^{-2^{-y}}2b_{y}-1\right)dy\right) = ln\Phi_{V^{(\tau)}}(s) = \\ &\ln\left(se^{-\tau + \int_{0}^{\tau}s^{-2^{-y}}2b_{y}dy}\right), \\ &\text{Or}, \end{split}$$

$$\Phi_{V^{(\tau)}}(s) = s^{2^{-\tau}} (2B)^{1-2^{-\tau}}, s > 0$$

A.5: Ch.f. of normal-compound(n)-stable log price process

Consider a log-price process $L_t^{(n)} = lnS_t, \, t \geq 0, n = 2, 3, \ldots$ of the form

$$L_t^{(n)} = L_0^{(n)} + \mu t + \sum_{k=1}^n \gamma_k V^{(k)}(t) + \sigma B_{T(V^{(n)}(t))}, t \ge 0,$$
(57)

where the $V^k(1) \sim \text{Lévy-compound-stable}$, and $T(1) \sim \text{Lévy-stable}(b_T)$ are independent processes, and $B_s, s \ge 0$ is a standard Brownian motion. Denote

$$\Lambda^{(n)} := L_1^{(n)} - L_0^{(n)} = \mu + \sum_{k=1}^n \gamma_k V^{(n)}(1) + \sigma B_{T(V^{(n)}(1))}.$$

Then, the Ch.f. of $\Lambda^{(n)}$, n = 2, 3, ... is given by

$$\varphi_{\Lambda^{(\mathrm{n})}}(v) = \mathbb{E}e^{iv\Lambda^{(\mathrm{n})}} =$$

$$\exp\left\{iv\mu - \sqrt{-2b_1\left(iv\gamma_1 - \sqrt{-2b_2\left(\dots\sqrt{-2b_{n-1}\left(iv\gamma_{n-1} - \sqrt{-2b_n\left(iv\gamma_n - \frac{1}{2}v^2\sigma^2\right)}\right)}\dots\right)}\right)}\right\}}.$$

For simplicity, we consider when $n = 3$, we have:

$$\begin{split} \Lambda^{(3)} &:= L_1^{(3)} - L_0^{(3)} = \mu + \gamma_1 V^{(1)} (1) + \gamma_2 V^{(2)} (1) + \gamma_3 V^{(3)} (1) + \sigma B_{T(V^{(3)}(1))} = \mu + \gamma_1 U^{(1)} (1) + \gamma_2 U^{(2)} \left(U^{(1)} (1) \right) + \gamma_3 U^{(3)} \left(U^{(2)} \left(U^{(1)} (1) \right) \right) + \sigma B_{T(U^{(3)}(U^{(2)}(U^{(1)}(1)))). \end{split}$$

Thus the Ch.f. of $\Lambda^{(3)}$ is given by

$$\varphi_{\Lambda^{(3)}}(v) = \mathbb{E}e^{iv\Lambda^{(3)}} = e^{iv\mu}\mathbb{E}_{U^{(1)}(1)=u} \left\{ \mathbb{E}\exp\left(iv \begin{pmatrix} \gamma_1 + \gamma_2 U^{(2)}(1) + \\ +\gamma_3 U^{(3)} \left(U^{(2)}(1)\right) + \\ +\sigma B_{T(U^{(3)}(U^{(2)}(1))} \end{pmatrix} \right) \right\}^u$$

From $U^{(k)}(1) \sim Lévystable(b_k)$ $k = 1, 2$ and

From
$$U^{(r)} \sim Levystable (b_k), k = 1, 2, ..., and$$

$$\varphi_{\Lambda}(v) = \mathbb{E}e^{iv\Lambda} = e^{iv\mu} \exp\left\{-\sqrt{-2b_U\left(iv\gamma - \sqrt{-2b_T\left(iv\rho - \frac{1}{2}v^2\sigma^2\right)}\right)}\right\} \text{ with}$$

$$\Lambda := L_1 - L_0 = \mu + \gamma U(1) + \rho T(U(1)) + \sigma B_{T(U(1))}, \text{ it follows that}$$

$$\mathbb{E}\exp\left(iv\left(\begin{array}{c}\gamma_{1}+\gamma_{2}U^{(2)}\left(1\right)+\\+\gamma_{3}U^{(3)}\left(U^{(2)}\left(1\right)\right)+\\+\sigma B_{T\left(U^{(3)}\left(U^{(2)}\left(1\right)\right)}\end{array}\right)\right)=e^{iv\gamma_{1}}\exp\left\{-\sqrt{-2b_{2}\left(iv\gamma_{2}-\sqrt{-2b_{3}\left(iv\gamma_{3}-\frac{1}{2}v^{2}\sigma^{2}\right)}\right)}\right\}.$$
Thus, $a_{T}(v)=\mathbb{E}e^{iv\Lambda^{(3)}}=e^{iv\mu\mathbb{E}}$, $a_{T}(v)=\int_{\mathbb{E}}e^{iv\Lambda^{(3)}}=e^{iv\mu\mathbb{E}}e^{iv\Lambda^{(3)}$

$$\begin{aligned} &= e^{i\nu\mu} \mathbb{E} \left[\exp\left(\left\{ iv\gamma_1 - \sqrt{-2b_2 \left(iv\gamma_2 - \sqrt{-2b_3 \left(iv\gamma_3 - \frac{1}{2}v^2\sigma^2 \right)} \right)} \right\} U^{(1)}(1) \right) \right] \\ &= e^{i\nu\mu} \mathbb{E} \left[\exp\left(\left\{ \left(\frac{iv\gamma_1 - \sqrt{-2b_2 \left(iv\gamma_2 - \sqrt{-2b_3 \left(iv\gamma_3 - \frac{1}{2}v^2\sigma^2 \right)} \right)} \right\} U^{(1)}(1) \right) \right] \right] \\ &= e^{i\nu\mu} \mathbb{E} \left[\exp\left(i \left(\frac{iv\gamma_1 - \sqrt{-2b_2 \left(iv\gamma_2 - \sqrt{-2b_3 \left(iv\gamma_3 - \frac{1}{2}v^2\sigma^2 \right)} \right)} \right) U^{(1)}(1) \right) \right] . \end{aligned} \right] \end{aligned}$$

We know the Ch.f of $U \sim L\acute{e}vystable(b)$ is $\varphi_U(u) = \mathbb{E}e^{iuU} = \exp\left\{-\sqrt{-2ibu}\right\}, u \in R$. This leads to

$$\varphi_{\Lambda^{(3)}}(v) = e^{iv\mu} \left[\exp\left\{ -\sqrt{-2ib_1 \frac{iv\gamma_1 - \sqrt{-2b_2\left(iv\gamma_2 - \sqrt{-2b_3\left(iv\gamma_3 - \frac{1}{2}v^2\sigma^2\right)}\right)}}{i}} \right\} \right]$$

$$= \exp\left\{iv\mu - \sqrt{-2b_1\left(iv\gamma_1 - \sqrt{-2b_2\left(iv\gamma_2 - \sqrt{-2b_3\left(iv\gamma_3 - \frac{1}{2}v^2\sigma^2\right)}\right)}\right)}\right\}$$

Consequently, for $n > 3$ we find

 $arphi_{\Lambda^{(\mathrm{n})}}\left(v
ight) =\mathbb{E}e^{iv\Lambda^{(\mathrm{n})}}=% \left[\left(v
ight) +\left(\left(v
ight) +\left(v
ight) +\left(v
ight) +\left(\left(v
ight) +\left(v
ight) +\left(\left(v
ight) +\left(v
ight) +\left(\left(v
ight) +\left(v
ight) +\left(v
ight) +\left(\left(v
ight) +\left(v
ig$

$$\exp\left\{iv\mu - \sqrt{-2b_1\left(iv\gamma_1 - \sqrt{-2b_2\left(\dots\sqrt{-2b_{n-1}\left(iv\gamma_{n-1} - \sqrt{-2b_n\left(iv\gamma_n - \frac{1}{2}v^2\sigma^2\right)}\right)}\dots\right)}\right)}\right\}$$

A.6: Double-gamma subordinator moment-generating function

If $T(1) \sim Gamma(\alpha_T, \lambda_T), \alpha_T, > 0, \lambda_T > 0$, and $U(1) \sim Gamma(\alpha_U, \lambda_U)$, then we have the following representation for the MGF for the double gamma subordinator T(U(t)):

$$\begin{split} M_{T(U(1))}(v) &= \mathbb{E}_{U(1)=u} \left(\mathbb{E} e^{vT(1)} \right)^{u} = \mathbb{E}_{U(1)=u} \left(\left(1 - \frac{v}{\lambda_{T}} \right)^{-\alpha_{T}} \right)^{u} \\ &= \frac{\lambda_{U}^{\alpha_{U}}}{\Gamma(\alpha_{U})} \int_{0}^{\infty} e^{\left(-\alpha_{T} \ln\left(1 - \frac{v}{\lambda_{T}} \right) \right)^{u}} u^{\alpha_{U}-1} e^{-\lambda_{U} u} du = \frac{\lambda_{U}^{\alpha_{U}}}{\left(\lambda_{U} + \alpha_{T} \ln\left(1 - \frac{v}{\lambda_{T}} \right) \right)^{\alpha_{U}}}, \ 0 < v < \lambda_{T}. \ \text{Thus}, \\ M_{T(U(t))}(v) &= \left(M_{T(U(1))}(v) \right)^{t} = \left(1 + \frac{\alpha_{T}}{\lambda_{U}} \ln\left(1 - \frac{v}{\lambda_{T}} \right) \right)^{-\alpha_{U} t}. \end{split}$$

Note that we must have (i) $1 - \frac{v}{\lambda_T} > 0$ and (ii) $1 + \frac{\alpha_T}{\lambda_U} \ln\left(1 - \frac{v}{\lambda_T}\right) > 0$. Therefore, the domain of $M_{T(U(t))}(v)$ is, $0 < v < \min\left(\lambda_T, \lambda_T\left(1 - \exp\left(-\frac{\lambda_U}{\alpha_T}\right)\right)\right) = \lambda_T\left(1 - \exp\left(-\frac{\lambda_U}{\alpha_T}\right)\right)$.

A.7: Variance gamma-gamma Lévy process density and characteristic function

Let $L_t = L_0 + \mu t + \gamma U(t) + \rho V(t) + \sigma B_{V(t)}, t \ge 0$ be a variance-gamma-gamma Lévy process. Then its distribution is determined by the unit increment $\Lambda = L_1 - L_0 = \mu + \gamma U(1) + \rho V() + \sigma B_{V(1)}$. The pdf of Λ is given by $f_{\Lambda}(x) = \frac{\partial}{\partial x} \mathbb{P}(\Lambda \le x) = \frac{\partial}{\partial x} \int_0^\infty \mathbb{P}\left(\mu + \gamma u + \rho T(u) + \sigma \sqrt{T(u)}N(0, 1) \le x\right) f_{U(1)}(u) du$ $= \frac{\partial}{\partial x} \int_0^\infty \left(\int_0^\infty \mathbb{P}\left(N(0, 1) \le \frac{x - \mu - \gamma u - \rho y}{\sigma \sqrt{y}}\right) f_{T(u)}(y) dy\right) f_{U(1)}(u) du$ $= \int_0^\infty \left(\int_0^\infty f_{N(0,1)}\left(\frac{x - \mu - \gamma u - \rho y}{\sigma \sqrt{y}}\right) f_{T(u)}(y) dy\right) f_{U(1)}(u) du$

$$= \int_0^\infty \left(\int_0^\infty \frac{1}{\sqrt{2\pi}} e^{-\frac{(x-\mu-\gamma u-\rho y)^2}{2\sigma^2 y}} f_{T(u)}(y) \, dy \right) f_{U(1)}(u) \, du$$

Next, because $T(u) \sim Gamma\left(\alpha_T u, \lambda_T\right)$ and $U(1) \sim Gamma\left(\alpha_U, \lambda_U\right)$, it follows that
 $f_\Lambda(x) = \int_0^\infty \left(\int_0^\infty \frac{1}{\sqrt{2\pi}} e^{-\frac{(x-\mu-\gamma u-\rho y)^2}{2\sigma^2 y}} \frac{\lambda_T^{\alpha T u}}{\Gamma(\alpha_{T u})} y^{\alpha_{T u}-1} e^{-\lambda_T y} dy \right) \frac{\lambda_U^{\alpha_U}}{\Gamma(\alpha_U)} u^{\alpha_U-1} e^{-\lambda_U u} du$
$$= \frac{1}{\sqrt{2\pi}} \frac{\lambda_U^{\alpha_U}}{\Gamma(\alpha_U)} \int_0^\infty \left(\int_0^\infty e^{-\frac{(x-\mu-\gamma u-\rho y)^2}{2\sigma^2 y}} y^{\alpha_{T u}-1} e^{-\lambda_T y} dy \right) \frac{\lambda_T^{\alpha T u}}{\Gamma(\alpha_{T u})} u^{\alpha_U-1} e^{-\lambda_U u} du.$$

The expression for the pdf $f_{\Lambda}(x), x \in \mathbb{R}$ is computationally intractable in view of the two integrals in the formula. The Ch.f. of Λ , $\varphi_{\Lambda}(v) = \mathbb{E}e^{iv\Lambda}, v \in \mathbb{R}$, has the form

$$\begin{split} \varphi_{\Lambda}(v) &= \mathbb{E}_{U(1)=u} e^{iv(\mu+\gamma u)} \mathbb{E} e^{iv(\rho T(u)+\sigma B_{T(u)})} = \mathbb{E}_{U(1)=u} e^{iv(\mu+\gamma u)} \Big(\mathbb{E} e^{iv(\rho T(1)+\sigma B_{T(1)})} \Big)^{u}. \end{split}$$
Note that
$$\begin{split} &\mathbb{E} e^{iv(\rho T(1)+\sigma B_{T(1)})} = \mathbb{E}_{T(1)=v} e^{iv\rho y} e^{-\frac{1}{2}v^{2}\sigma^{2}y} = \int_{0}^{\infty} e^{-\left(-iv\rho+\frac{1}{2}v^{2}\sigma^{2}\right)y} \frac{\lambda_{T}^{\alpha_{T}}}{\Gamma(\alpha_{T})} y^{\alpha_{T}-1} e^{-\lambda_{T}y} dy \\ &= \int_{0}^{\infty} \frac{\lambda_{T}^{\alpha_{T}}}{\Gamma(\alpha_{T})} y^{\alpha_{T}-1} e^{-\left(-iv\rho+\frac{1}{2}v^{2}\sigma^{2}+\lambda_{T}\right)y} dy = \left(1 - iv\frac{\rho}{\lambda_{T}} + \frac{1}{2}v^{2}\frac{\sigma^{2}}{\lambda_{T}}\right)^{-\alpha_{T}}. \end{split}$$

Conditional on U(1) in $\varphi_{\Lambda}(v)$ we have

$$\begin{split} \varphi_{\Lambda}(v) &= e^{iv\mu} \mathbb{E}_{U(1)=u} e^{iv\gamma u} \left(1 - iv \frac{\rho}{\lambda_{T}} + \frac{1}{2} v^{2} \frac{\sigma^{2}}{\lambda_{T}} \right)^{-u\alpha_{T}} \\ &= e^{iv\mu} \int_{0}^{\infty} e^{iv\gamma u} \left(1 - iv \frac{\rho}{\lambda_{T}} + \frac{1}{2} v^{2} \frac{\sigma^{2}}{\lambda_{T}} \right)^{-u\alpha_{T}} f_{U(1)}(u) \, du \\ &= e^{iv\mu} \left(1 - iv \frac{\gamma}{\lambda_{U}} + \frac{\alpha_{T}}{\lambda_{U}} ln \left(1 - iv \frac{\rho}{\lambda_{T}} + \frac{1}{2} v^{2} \frac{\sigma^{2}}{\lambda_{T}} \right) \right)^{-\alpha_{U}}, \\ \text{and therefore} \end{split}$$

$$\varphi_{\Lambda}(v) = \mathbb{E}e^{iv\Lambda} = e^{iv\mu} \left(1 - iv\frac{\gamma}{\lambda_U} + \frac{\alpha_T}{\lambda_U} ln \left(1 - iv\frac{\rho}{\lambda_T} + \frac{1}{2}v^2\frac{\sigma^2}{\lambda_T} \right) \right)^{-\alpha_U}, v \in \mathbb{R}.$$

By setting $u=\frac{v}{i}$ we find the following form for the MGF

$$M_{\Lambda}(u) = \exp\left\{\mu u - \alpha_U \ln\left[1 - \frac{\gamma}{\lambda_U}u + \frac{\alpha_T}{\lambda_U}ln\left(1 - \frac{\rho}{\lambda_T}u - \frac{\sigma^2}{2\lambda_T}u^2\right)\right]\right\},\$$

for u > 0, such that $1 - \frac{\gamma}{\lambda_U} u + \frac{\alpha_T}{\lambda_U} ln \left(1 - \frac{\rho}{\lambda_T} u - \frac{\sigma^2}{2\lambda_T} u^2 \right) > 0$ which will be fulfilled for sufficient small u > 0.

A.8: Compound-(n) gamma subordinator moment-generating function

Let $U^{(i)}(t), t \ge 0, i = 1, ..., n, n \in \mathbb{N} = \{1, 2, ...\}$ be a sequence of independent gamma subordinators with $U^{(i)}(1) \sim \text{gamma}(\alpha_i, \lambda_i)$, and define $V^{(1)}(t) = U^{(1)}(t), V^{(i+1)}(t) = U^{(1)}(t)$

 $V^{(i)}(U^{(i+1)}(t))$ for i = 1, 2, ..., n-1. We shall use the notation $V^{(n)}(t) = U^{(1)} \circ U^{(2)} \circ \cdots \circ U^{(n)}(t), t \ge 0$.

For simplicity, we consider when n = 3. From A.6 we have

$$\begin{split} &M_{U^{(3)}\left(U^{(2)}\left(U^{(1)}(1)\right)\right)}\left(v\right) = \mathbb{E}_{U^{(1)}(1)=u}\left(\left(1+\frac{\alpha_{3}}{\lambda_{2}}\ln\left(1-\frac{v}{\lambda_{3}}\right)\right)^{-\alpha_{2}}\right)^{u} \\ &= \mathbb{E}_{U^{(1)}(1)=u}\left(1+\frac{\alpha_{3}}{\lambda_{2}}\ln\left(1-\frac{v}{\lambda_{3}}\right)\right)^{-\alpha_{2}u} = \frac{\lambda_{1}^{\alpha_{1}}}{\gamma(\alpha_{1})}\int_{0}^{\infty}u^{\alpha_{1}-1}e^{-\left(\lambda_{1}+\alpha_{2}\ln\left(1+\frac{\alpha_{3}}{\lambda_{2}}\ln\left(1-\frac{v}{\lambda_{3}}\right)\right)\right)^{u}}du \\ &= \left(1+\frac{\alpha_{2}}{\lambda_{3}}\ln\left(1+\frac{\alpha_{1}}{\lambda_{2}}\ln\left(1-\frac{v}{\lambda_{1}}\right)\right)\right)^{-\alpha_{3}} \\ &\text{Note that the domain of } M_{U^{(3)}(t)}\left(v\right) \text{ is, } 0 < v < \lambda_{3}\left(1-\exp\left(\frac{\lambda_{2}}{\alpha_{3}}\left(\exp\left(-\frac{\lambda_{1}}{\alpha_{2}}\right)\right)-1\right)\right)\right). \end{split}$$

Now, let $V^{(n)}(t) = U^{(1)} \circ U^{(2)} \circ \cdots \circ U^{(n)}(t) = V^{(n-1)}(U(t)), t \ge 0$. Therefore, for any $n \in \mathbb{N}$, we find

$$M_{V^{(n)}(1)}\left(v\right) = \left(1 + \frac{\alpha_{n-1}}{\lambda_n} \ln\left(1 + \frac{\alpha_{n-2}}{\lambda_{n-1}} \ln \dots \ln\left(1 + \frac{\alpha_1}{\lambda_2} \ln\left(1 - \frac{v}{\lambda_1}\right)\right)\right)\right)^{-\alpha_n}, 0 < v < \tau_n,$$

where $\tau_n = \lambda_1 \left(1 - \exp\left(-\frac{\lambda_2}{\alpha_1}\left(\dots\left(1 - \exp\left(-\frac{\lambda_{n-1}}{\alpha_{n-2}}\left(1 - \exp\left(-\frac{\lambda_n}{\alpha_{n-1}}\right)\right)\right)\right)\right) \dots\right)\right)\right)$.
Then by the MGF we have
 $\left(M_{V^{(n)}(1)}\left(v\right)\right)^{-\frac{1}{\alpha_n}} = 1 + \frac{\alpha_{n-1}}{\lambda_n} \ln\left(1 + \frac{\alpha_{n-2}}{\lambda_{n-1}} \ln \dots \ln\left(1 + \frac{\alpha_1}{\lambda_2} \ln\left(1 - \frac{v}{\lambda_1}\right)\right)\right)$
 $= 1 + \frac{\alpha_{n-1}}{\lambda_n} \left(-\frac{1}{\alpha_{n-1}}\right) ln M_{V^{(n-1)}(1)}\left(v\right) = 1 - \frac{1}{\lambda_n} ln M_{V^{(n-1)}(1)}\left(v\right),$
Or,

$$M_{V^{(n)}(1)}(v) = \left(1 - \frac{1}{\lambda_n} ln M_{V^{(n-1)}(1)}(v)\right)^{-u_n}.$$

A.9: Ch.f of normal-compound variance gamma

Let $U^{(i)}(t), t \ge 0, i = 1, ..., n, n \in \mathbb{N} = \{1, 2, ...\}$ be a sequence of independent gamma subordinators with $U^{(i)}(1) \sim \text{Gamma}(\alpha_i, \lambda_i)$, and define $V^{(1)}(t) = U^{(1)}(t), V^{(i+1)}(t) = V^{(i)}(U^{(i+1)}(t))$ for i = 1, 2, ..., n - 1. Consider next a log-price process $L_t^{(n)} = \ln S_t, t \ge 0, n = 2, 3, ...$ of the form

$$L_{t}^{(n)} = L_{0}^{(n)} + \mu t + \sum_{k=1}^{n} \gamma_{k} \tilde{V}^{(k)}(t) + \sigma B_{V^{(n)}(t)}, t \ge 0,$$

where $\mu \in R, \gamma_k \in R, \ k = 1, 2, ..., \sigma > 0, \tilde{V}^{(k)}(t) = U^{(k)} \left(U^{(k-1)} \left(\dots \left(U^{(1)}(t) \right) \dots \right) \right), \ k = 1, \dots, n, n \in \mathbb{N}, \text{ and } U^{(i)}(t), t \ge 0, \ i = 1, \dots, n \text{ is a sequence of independent gamma subordinators with } U^{(i)}(1) \sim Gamma(\alpha_i, \lambda_i).$ Denote $\Lambda^{(n)} := L_1^{(n)} - L_0^{(n)} = \mu + \sum_{k=1}^n \gamma_k V^{(k)}(1) + \sigma B_{T(V^{(n)}(1))}.$ Then, we find Ch.f. of $\Lambda^{(n)}, n = 2, 3, \dots$

For,
$$n = 3$$
 we have

$$\begin{split} &\varphi_{\Lambda^{(3)}}(v) = \mathbb{E}e^{iv\Lambda^{(3)}} = \mathbb{E}e^{iv\left(\mu + \sum_{k=1}^{3} \gamma_k V^{(k)}(1) + \sigma B_{V^{(3)}(1)}\right)} \\ &= \mathbb{E}\exp\left(iv\left(\mu + \sum_{k=1}^{3} \gamma_k V^{(k)}(1) + \sigma B_{V^{(3)}(1)}\right)\right) \\ &= e^{iv\mu}\mathbb{E}_{U(1)=u} \mathbb{E}\exp\left(iv\left(\gamma_1 u + \gamma_2 U^{(2)}(u) + \gamma_3 U^{(3)}\left(U^{(2)}(u)\right) + \sigma B_{U^{(3)}(U^{(2)}(u))}\right)\right) \\ &= e^{iv\mu}\mathbb{E}_{U(1)=u} \left\{\mathbb{E}\exp\left(iv\left(\gamma_1 + \gamma_2 U^{(2)}(1) + \gamma_3 U^{(3)}\left(U^{(2)}(1)\right) + \sigma B_{U^{(3)}(U^{(2)}(1))}\right)\right)\right\}^u. \end{split}$$

We know that if $L_t = L_0 + \mu t + \gamma U(t) + \rho V(t) + \sigma B_{V(t)}, t \ge 0$, then $\varphi_{\Lambda}(v) = \mathbb{E}e^{iv\Lambda} = e^{iv\mu} \left(1 - iv\frac{\gamma}{\lambda_U} + \frac{\alpha_T}{\lambda_U} ln \left(1 - iv\frac{\rho}{\lambda_T} + \frac{1}{2}v^2\frac{\sigma^2}{\lambda_T}\right)\right)^{-\alpha_U}, v \in \mathbb{R}.$ Thus, we find $\varphi_{\Lambda^{(3)}}(v) = e^{iv\mu} \mathbb{E}_{U(1)=u} \exp\left[iv\gamma_1 u - \alpha_2 u ln \left(1 - iv\frac{\gamma_2}{\lambda_2} + \frac{\alpha_3}{\lambda_2} ln \left(1 - iv\frac{\gamma_3}{\lambda_3} + \frac{1}{2}v^2\frac{\sigma^2}{\lambda_3}\right)\right)\right]$ Then, by having the distribution of $U(1), f_{U(1)}(x) = \frac{\lambda_1^{\alpha_1}}{\Gamma(\alpha_1)} x^{\alpha_1 - 1} e^{-\lambda_1 x}, x \ge 0$, it follows that

$$\begin{split} \varphi_{\Lambda^{(3)}}(v) &= e^{iv\mu} \mathbb{E}_{U(1)=u} \exp\left[iv\gamma_1 u - \alpha_2 u \ln\left(1 - iv\frac{\gamma_2}{\lambda_2} + \frac{\alpha_3}{\lambda_2} ln\left(1 - iv\frac{\gamma_3}{\lambda_3} + \frac{1}{2}v^2\frac{\sigma^2}{\lambda_3}\right)\right)\right] \\ &= e^{iv\mu} \left[1 - iv\frac{\gamma_1}{\lambda_1} + \frac{\alpha_2}{\lambda_1} ln\left(1 - iv\frac{\gamma_2}{\lambda_2} + \frac{\alpha_3}{\lambda_2} ln\left(1 - iv\frac{\gamma_3}{\lambda_3} + \frac{1}{2}v^2\frac{\sigma^2}{\lambda_3}\right)\right)\right]^{-\alpha_1}. \\ & \text{Consequently, for any } n \in \mathcal{N}, \text{ we find} \end{split}$$

$$\varphi_{\Lambda^{(n)}}(v) = e^{iv\mu} \left(1 - iv\frac{\gamma_1}{\lambda_1} + \frac{\alpha_2}{\lambda_1} ln \left(1 - \cdots - iv\frac{\gamma_{n-1}}{\lambda_{n-1}} + \frac{\alpha_n}{\lambda_{n-1}} ln \left(1 - iv\frac{\gamma_n}{\lambda_n} + \frac{1}{2}v^2\frac{\sigma^2}{\lambda_n} \right) \dots \right) \right)^{-\alpha_1}.$$

A.10: Double-inverse Gaussian subordinator density and moment-generating function.

Let's consider the case when the subordinators, $T(t), t \ge 0$ and $U(t), t \ge 0$ are inverse Gaussian (IG) Lévy processes, i.e. $T(1) \sim IG(\lambda_T, \mu_T), \lambda_T > 0, \mu_T > 0$, and $U(1) \sim IG(\lambda_U, \mu_U)$. Note that the MGF of T(u),

$$M_{T(u)}(v) = \left(M_{T(1)}(v)\right)^{u} = \exp\left[\frac{\left(\lambda_{T}u^{2}\right)}{\left(\mu_{T}u\right)}\left(1 - \sqrt{1 - \frac{2\left(\mu_{T}u\right)^{2}v}{\lambda_{T}u^{2}}}\right)\right],$$

that is, $T(u) \sim IG(\lambda_T u^2, \mu_T u)$. Then the pdf $f_{-1}(x) \to 0$ is given by

Then the pdf
$$f_{V(1)}(x), x > 0$$
 is given by

$$f_{V(1)}(x) = \frac{\partial}{\partial x} \int_0^\infty \mathbb{P}(T(u) \le x) f_{U(1)}(u) \, du = \int_0^\infty f_{T(u)}(x) f_{U(1)}(u) \, du$$

$$= \int_0^\infty \sqrt{\frac{\lambda_T u^2}{2\pi x^3}} e^{-\frac{\lambda_T u^2 (x-\mu_T u)^2}{2\mu_T^2 u^2 x}} \sqrt{\frac{\lambda_U}{2\pi u^3}} e^{-\frac{\lambda_U (u-\mu_T)^2}{2\mu_U^2 u}} \, du = \int_0^\infty \frac{1}{2\pi} \sqrt{\frac{\lambda_T \lambda_U}{ux^3}} \exp\left(-\frac{\lambda_T (x-\mu_T u)^2}{2\mu_T^2 x} - \frac{\lambda_U (u-\mu_T)^2}{2\mu_U^2 u}\right) \, du.$$

Thus, the pdf of V(1) has the form

$$f_{V(1)}(x) = \frac{1}{2\pi} \sqrt{\frac{\lambda_T \lambda_U}{x^3}} \int_0^\infty u^{-\frac{1}{2}} \exp\left(-\frac{\lambda_T (x - \mu_T u)^2}{2\mu_T^2 x} - \frac{\lambda_U (u - \mu_T)^2}{2\mu_U^2 u}\right) du, \ x > 0.$$

Next, the MGF of V(1) is given by

$$\begin{split} M_{V(1)}(v) &= \mathbb{E}_{U(1)=u} \mathbb{E}e^{vT(u)} = \mathbb{E}_{U(1)=u} \left(\mathbb{E}e^{vT(1)} \right)^{u} = \mathbb{E}_{U(1)=u} \exp\left[\frac{\lambda_{T}u}{\mu_{T}} \left(1 - \sqrt{1 - \frac{2\mu_{T}^{2}v}{\lambda_{T}}}\right)\right] \\ &= \mathbb{E}\exp\left[\frac{\lambda_{T}}{\mu_{T}} \left(1 - \sqrt{1 - \frac{2\mu_{T}^{2}v}{\lambda_{T}}}\right) U(1)\right] = \exp\left[\frac{\lambda_{U}}{\mu_{U}} \left(1 - \sqrt{1 - 2\frac{\mu_{U}^{2}}{\lambda_{U}}\frac{\lambda_{T}}{\mu_{T}}} \left(1 - \sqrt{1 - \frac{2\mu_{T}^{2}v}{\lambda_{T}}}\right)\right)\right] \\ &\text{Therefore.} \end{split}$$

1 nereiore,

$$\begin{split} M_{V(1)}(v) &= \exp\left[\frac{\lambda_U}{\mu_U}\left(1 - \sqrt{1 - 2\frac{\mu_U^2}{\lambda_U}\frac{\lambda_T}{\mu_T}\left(1 - \sqrt{1 - \frac{2\mu_T^2 v}{\lambda_T}}\right)}\right)\right]\\ \text{where } v > 0, \ 1 - \frac{2\mu_T^2 v}{\lambda_T} > 0, 1 - 2\frac{\mu_U^2}{\lambda_U}\frac{\lambda_T}{\mu_T}\left(1 - \sqrt{1 - \frac{2\mu_T^2 v}{\lambda_T}}\right) > 0. \text{ That is,}\\ v &<= \frac{\lambda_U}{2\mu_U^2}\left(\frac{1}{\mu_T} - \frac{\lambda_U}{4\mu_U^2\lambda_T}\right). \end{split}$$

As a result we have

$$M_{V(1)}(v) = \exp\left[\frac{\lambda_U}{\mu_U} \left(1 - \sqrt{1 - 2\frac{\mu_U^2}{\lambda_U}\frac{\lambda_T}{\mu_T} \left(1 - \sqrt{1 - \frac{2\mu_T^2 v}{\lambda_T}}\right)}\right)\right].$$

with the restrictions

$$0 < v < \frac{\lambda_T}{2\mu_T^2}, \text{ if } \frac{\lambda_U \mu_T}{2\mu_U^2 \lambda_T} \ge 1, \text{ and } 0 < v < \min\left(\frac{\lambda_T}{2\mu_T^2}, \frac{\lambda_U}{2\mu_U^2}\left(\frac{1}{\mu_T} - \frac{\lambda_U}{4\mu_U^2 \lambda_T}\right)\right), \text{ if } \frac{\lambda_U \mu_T}{2\mu_U^2 \lambda_T} < 1.$$

A.11: Normal-compound inverse Gaussian Lévy process density and characteristic function

Let $L_t = L_0 + \mu t + \gamma U(t) + \rho V(t) + \sigma B_{V(t)}, t \ge 0$, be a normal-compound inverse Gaussian Lévy process, then its distribution is determined by the unit increment $\Lambda = L_1 - L_0 =$ $\mu + \gamma U\left(1\right) + \rho V() + \sigma B_{V(1)}.$ The pdf of Λ is given by $f_{\Lambda}(x) = \frac{\partial}{\partial x} \mathbb{P}(\Lambda \le \mathbf{x}) = \frac{\partial}{\partial x} \int_{0}^{\infty} \mathbb{P}\left(\mu + \gamma u + \rho T(u) + \sigma \sqrt{T(u)} N(0, 1) \le \mathbf{x}\right) f_{U(1)}(u) \, du$ $= \frac{\partial}{\partial x} \int_{0}^{\infty} \left(\int_{0}^{\infty} \mathbb{P}\left(N\left(0,1\right) \leq \frac{x - \mu - \gamma u - \rho y}{\sigma \sqrt{y}} \right) f_{T(u)}\left(y\right) dy \right) f_{U(1)}\left(u\right) du$

$$= \int_0^\infty \left(\int_0^\infty f_{N(0,1)} \left(\frac{x - \mu - \gamma u - \rho y}{\sigma \sqrt{y}} \right) f_{T(u)}(y) \, dy \right) f_{U(1)}(u) \, du$$

$$= \int_0^\infty \left(\int_0^\infty \frac{1}{\sqrt{2\pi}} e^{-\frac{(x - \mu - \gamma u - \rho y)^2}{2\sigma^2 y}} f_{T(u)}(y) \, dy \right) f_{U(1)}(u) \, du$$

Next, because $T(u) \sim IG(\mu_T u, \lambda_T u)$ and $U(1) \sim Gamma(\alpha_U, \lambda_U)$, we find

$$f_{\Lambda}(x) = \frac{1}{4\pi^2} \sqrt{\lambda_T \lambda_U} \int_0^\infty \int_0^\infty \frac{1}{4t^2} \exp\left(-\frac{x - \mu - \gamma u - \rho t}{2\sigma \sqrt{t}} - \frac{\lambda_T (t - u \mu_T)^2}{2ut \mu_T^2} - \frac{\lambda_U (u - \mu_U)}{2u \mu_U^2}\right).$$

The expression for the pdf $f_{\Lambda}(x), x \in R$, is computationally intractable in view of the two
integrals in the formula. The Ch.f. of Λ , $\varphi_{\Lambda}(v) = \mathbb{E}e^{iv\Lambda}, v \in R$ has the form

$$\varphi_{\Lambda}(v) = \mathbb{E}_{U(1)=u} e^{iv(\mu+\gamma u)} \mathbb{E} e^{iv(\rho T(u)+\sigma B_{T(u)})} = \mathbb{E}_{U(1)=u} e^{iv(\mu+\gamma u)} \left(\mathbb{E} e^{iv(\rho T(1)+\sigma B_{T(1)})} \right)^{u}.$$

Note that

$$\begin{split} \mathbb{E}e^{iv\left(\rho T(1) + \sigma B_{T(1)}\right)} &= \mathbb{E}_{T(1)=y}e^{iv\rho y}e^{-\frac{1}{2}v^{2}\sigma^{2}y} = \int_{0}^{\infty}e^{-\left(-iv\rho + \frac{1}{2}v^{2}\sigma^{2}\right)y}\sqrt{\frac{\lambda_{T}}{2\pi y^{3}}}\exp\left(-\frac{\lambda_{T}(y - \mu_{T})^{2}}{2\mu_{T}^{2}y}\right) dy \\ &= \exp\left(\frac{\lambda_{T}}{\mu_{T}}\left(1 - \sqrt{1 + \frac{2\mu_{T}^{2}}{\lambda_{T}}\left(iv\rho - \frac{1}{2}v^{2}\sigma^{2}\right)}\right)\right). \end{split}$$

Conditional on
$$U(1)$$
 in $\varphi_{\Lambda}(v)$ we have

$$\varphi_{\Lambda}(v) = e^{iv\mu} \mathbb{E}_{U(1)=u} e^{ivu\gamma u} e^{\frac{\lambda_T}{\mu_T} \left(1 - \sqrt{1 + \frac{2\mu_T^2}{\lambda_T} (iv\rho - \frac{1}{2}v^2\sigma^2)}\right)}$$

$$= e^{iv\mu} \int_0^\infty e^{iv\gamma u} e^{\frac{u\lambda_T}{\mu_T} \left(1 - \sqrt{1 + \frac{2\mu_T^2}{\lambda_T} (iv\rho - \frac{1}{2}v^2\sigma^2)}\right)} f_{U(1)}(u) \, du.$$

And, therefore,

$$\varphi_{\Lambda}(v) = \mathbb{E}e^{iv\Lambda} = e^{iv\mu + \frac{\lambda_U}{\mu_U} \left[1 - \sqrt{1 - \frac{2\mu_U^2}{\lambda_U} \left(\frac{\lambda_T}{\mu_T} \left(1 - \sqrt{1 - \frac{2\mu_T^2}{\lambda_T} (iv\rho - \frac{1}{2}v^2\sigma^2)} \right) + iv\gamma \right)} \right]}, v \in \mathbb{R}.$$

The proof of the MGF, $M_{\Lambda}\left(u\right),$ follows by setting $u=\frac{v}{i},$ and thus is omitted.