Bandits with Feedback Graphs and Switching Costs

Raman Arora

Dept. of Computer Science Johns Hopkins University Baltimore, MD 21204 arora@cs.jhu.edu

Teodor V. Marinov

Dept. of Computer Science Johns Hopkins University Baltimore, MD 21204 tmarino2@jhu.edu

Mehryar Mohri

Google Research &
Courant Institute of Math. Sciences
New York, NY 10012
mohri@google.com

Abstract

We study the adversarial multi-armed bandit problem where the learner is supplied with partial observations modeled by a *feedback graph* and where shifting to a new action incurs a fixed *switching cost*. We give two new algorithms for this problem in the informed setting. Our best algorithm achieves a pseudo-regret of $\tilde{O}(\gamma(G)^{\frac{1}{3}}T^{\frac{2}{3}})$, where $\gamma(G)$ is the domination number of the feedback graph. This significantly improves upon the previous best result for the same problem, which was based on the independence number of G. We also present matching lower bounds for our result that we describe in detail. Finally, we give a new algorithm with improved policy regret bounds when partial counterfactual feedback is available.

1 Introduction

A general framework for sequential learning is that of online prediction with expert advice [Littlestone and Warmuth, 1994, Cesa-Bianchi et al., 1997, Freund and Schapire, 1997], which consists of repeated interactions between a learner and the environment. The learner maintains a distribution over a set of experts or actions. At each round, the loss assigned to each action is revealed. The learner incurs the expected value of these losses for their current distribution and next updates her distribution. The learner's goal is to minimize her *regret*, which, in the simplest case, is defined as the difference between the cumulative loss over a finite rounds of interactions and that of the best expert in hindsight.

The scenario just described corresponds to the so-called *full information* setting where the learner is informed of the loss of all actions at each round. In the *bandit setting*, only the loss of the action they select is known to the learner. These settings are both special instances of a general model of online learning with side information introduced by Mannor and Shamir [2011], where the information available to the learner is specified by a *feedback graph*. In an undirected feedback graph, each vertex represents an action and an edge between vertices a and a' indicates that the loss of action a' is observed when action a is selected and vice-versa. The bandit setting corresponds to a feedback graph reduced to only self-loops at each vertex, the full information setting to a fully connected graph. Online learning with feedback graphs has been further extensively analyzed by Alon et al. [2013, 2017] and several other authors [Alon et al., 2015, Kocák et al., 2014, Cohen et al., 2016, Yun et al., 2018, Cortes et al., 2018].

In many applications, the learner also incurs a cost when switching to a new action. Consider, for example, a commercial bank that issues various credit card products, many of which are similar, e.g., different branded cards with comparable fees and interest rates. At each round, the bank offers a specific product to a particular sub-population (e.g., customers at a store). The payoff observed for this action also reveals feedback for related cards and similar sub-populations. At the same time, offering a different product to a group incurs a switching cost in terms of designing a new

marketing campaign. Another example of a problem with feedback graph and switching costs is a large company seeking to allocate and reallocate employees to different tasks so that the productivity is maximized. Employees with similar skills, e.g., technical expertise, people skills, can be expected to perform as well as each other on the same task. Reassigning employees between tasks, however, is associated with a cost for retraining and readjustment time. We refer the reader to Appendix B for more motivating examples.

The focus of this paper is to understand the fundamental tradeoffs between exploration and exploitation in online learning with feedback graphs and switching costs, and to design learning algorithms with provably optimal guarantees. We consider the general case of a feedback graph G with a set of vertices or actions V. In the expert setting with no switching cost, the min-max optimal regret is achieved by the weighted-majority or the Hedge algorithm [Littlestone and Warmuth, 1994, Freund and Schapire, 1997], which is in $\Theta(\sqrt{\log{(|V|)}T})$. In the bandit setting, the extension of these algorithms, EXP3 [Auer et al., 2002], achieves a regret of $O(\sqrt{|V|\log{(|V|)}T})$. The min-max optimal regret of $\Theta(\sqrt{|V|T})$ can be achieved by the INF algorithm [Audibert and Bubeck, 2009]. The $\sqrt{|V|}$ -term in the bandit setting is inherently related to the additional exploration needed to observe the loss of all actions.

The scenario of online learning with side information modeled by feedback graphs, which interpolates between the full information and the bandit setting, was introduced by Mannor and Shamir [2011]. When the feedback graph G is fixed over time and is undirected, a regret in the order of $O(\sqrt{\alpha(G)\log{(|V|)}T})$ can be achieved, with a lower bound of $\Omega(\sqrt{\alpha(G)T})$, where $\alpha(G)$ denotes the independence number of G. There has been a large body of work studying different settings of this problem with time-varying graphs $(G_t)_{t=1}^T$, in both the directed or undirected cases, and in both the so-called *informed setting*, where, at each round, the learner receives the graph before selecting an action, or the *uninformed setting* where it is only made available after the learner has selected an action and updated its distribution [Alon et al., 2013, Kocák et al., 2014, Alon et al., 2015, Cohen et al., 2016, Alon et al., 2017, Cortes et al., 2018].

For the expert setting augmented with switching costs, the min-max optimal regret remains in $\tilde{\Theta}(\sqrt{\log{(|V|)}T})$. However, classical algorithms such as the Hedge or Follow-the-Perturbed-Leader [Kalai and Vempala, 2005] no more achieve the optimal regret bound. Several algorithms designed by Kalai and Vempala [2005], Geulen et al. [2010], Gyorgy and Neu [2014] achieve this min-max optimal regret. In the setting of bandits with switching costs, the lower bound was carefully investigated by Cesa-Bianchi et al. [2013] and Dekel et al. [2014] and shown to be in $\tilde{\Omega}(|V|^{\frac{1}{3}}T^{\frac{2}{3}})$. This lower bound is asymptotically matched by mini-batching the EXP3 algorithm, as proposed by Arora et al. [2012].

The only work we are familiar with, which studies both bandits with switching costs and side information is that of Rangi and Franceschetti [2019]. The authors propose two algorithms for time-varying feedback graphs in the uninformed setting. When reduced to the fixed feedback graph setting, their regret bound becomes $\tilde{O}(\alpha(G)^{\frac{1}{3}}T^{\frac{2}{3}})$. We note that, in the informed setting with a fixed feedback graph, this bound can be achieved by applying the mini-batching technique of Arora et al. [2012] to the EXP3-SET algorithm of Alon et al. [2013].

Our main contributions are two-fold. First, we propose two algorithms for online learning in the informed setting with a fixed feedback graph G and switching costs. Our best algorithm admits a pseudo-regret bound in $\tilde{O}(\gamma(G)^{\frac{1}{3}}T^{\frac{2}{3}})$, where $\gamma(G)$ is the domination number of G. We note that the domination number $\gamma(G)$ can be substantially smaller than the independence number $\alpha(G)$ and therefore that our algorithm significantly improves upon previous work by Rangi and Franceschetti [2019] in the informed setting. We also extend our results to achieve a policy regret bound in $\tilde{O}(\gamma(G)^{\frac{1}{3}}T^{\frac{2}{3}})$ when partial counterfactual feedback is available. The $\tilde{O}(\gamma(G)^{\frac{1}{3}}T^{\frac{2}{3}})$ regret bound in the switching costs setting might seem at odds with a lower bound stated by Rangi and Franceschetti [2019]. However, the lower bound of Rangi and Franceschetti [2019] can be shown to be technically inaccurate (see Appendix C). Our second main contribution is a lower bound in $\tilde{\Omega}(T^{\frac{2}{3}})$ for any noncomplete feedback graph. We also extend this lower bound to $\tilde{\Omega}(\gamma(G)^{\frac{1}{3}}T^{\frac{2}{3}})$ for a class of feedback graphs that we will describe in detail. In Appendix I, we show a lower bound for the setting of evolving feedback graphs, matching the originally stated lower bound in [Rangi and Franceschetti, 2019].

The rest of this paper is organized as follows. In Section 2, we describe in detail the setup we analyze and introduce the relevant notation. In Section 3, we describe our main algorithms and results. We further extend our algorithms and analysis to the setting of online learning in reactive environments (Section 4). In Section 5, we present and discuss in detail lower bounds for this problem.

2 Problem Setup and Notation

We study a repeated game between an adversary and a player over T rounds. For any $n \in \mathbb{N}$, we denote by [n] the set of integers $\{1,\ldots,n\}$. At each round $t\in [T]$, the player selects an action $a_t\in V$ and incurs a loss $\ell_t(a_t)$, as well as a cost of one if switching between distinct actions in consecutive rounds $(a_t\neq a_{t-1})$. For convenience, we define a_0 as an element not in V so that the first action always incurs a switching cost. The regret R_T of any sequence of actions $(a_t)_{t=1}^T$ is thus defined by $R_T = \max_{a\in V} \sum_{t=1}^T \ell_t(a_t) - \ell_t(a) + M$, where $M = \sum_{t=1}^T 1_{a_t \neq a_{t-1}}$ is the number of action switches in that sequence. We will assume an oblivious adversary, or, equivalently, that the sequence of losses for all actions is determined by the adversary before the start of the game. The performance of an algorithm $\mathcal A$ in this setting is measured by its *pseudo-regret* $R_T(\mathcal A)$ defined by

$$R_T(\mathcal{A}) = \max_{a \in V} \mathbb{E} \left[\sum_{t=1}^T \left(\ell_t(a_t) + 1_{a_t \neq a_{t-1}} \right) - \ell_t(a) \right],$$

where the expectation is taken over the player's randomized choice of actions. The *regret* of \mathcal{A} is defined as $\mathbb{E}[R_T]$, with the expectation outside of the maximum. In the following, we will abusively refer to $R_T(\mathcal{A})$ as the *regret* of \mathcal{A} , to shorten the terminology.

We also assume that the player has access to an undirected graph G=(V,E), which determines which expert losses can be observed at each round. The vertex set V is the set of experts (or actions) and the graph specifies that, if at round t the player selects action a_t , then, the losses of all experts whose vertices are adjacent to that of a_t can be observed: $\ell_t(a)$ for $a \in N(a_t)$, where $N(a_t)$ denotes the neighborhood of a_t in G defined for any $u \in V$ by: $N(u) = \{v : (u,v) \in E\}$. We will denote by deg(u) = |N(u)| the degree of $u \in V$ in graph G. We assume that G admits a self-loop at every vertex, which implies that the player can at least observe the loss of their own action (bandit information). In all our figures, self-loops are omitted for the sake of simplicity.

We assume that the feedback graph is available to the player at the beginning of the game (informed setting). The independence number of G is the size of a maximum independent set in G and is denoted by $\alpha(G)$. The domination number of G is the size of a minimum dominating set and is denoted by $\gamma(G)$. The following inequality holds for all graphs $G: \gamma(G) \leq \alpha(G)$ [Bollobás and Cockayne, 1979, Goddard and Henning, 2013]. In general, $\gamma(G)$ can be substantially smaller than $\alpha(G)$, with $\gamma(G)=1$ and $\alpha(G)=|V|-1$ in some cases. We note that all our results can be straightforwardly extended to the case of directed graphs.

3 An Adaptive Mini-batch Algorithm

In this section, we describe an algorithm for online learning with switching costs, using adaptive mini-batches. All proofs of results are deferred to Appendix D.

The standard exploration versus exploitation dilemma in the bandit setting is further complicated in the presence of a feedback graph: if a poor action reveals the losses of all other actions, do we play the poor action? The lower bound construction of Mannor and Shamir [2011] suggests that we should not, since it might be better to just switch between the other actions.

Adding switching costs, however, modifies the price of exploration and the lower bound argument of Mannor and Shamir [2011] no longer holds. It is in fact possible to show that EXP3 and its graph feedback variants switch too often in the presence of two good actions, thereby incurring $\Omega(T)$ regret, due to the switching costs. One way to deal with the switching costs problem is to adapt the fixed mini-batch technique of Arora et al. [2012]. That technique, however, treats all actions equally while, in the presence of switching costs, actions that provide additional information are more valuable.

We deal with the issues just discussed by adopting the idea that the mini-batch sizes could depend both on how favorable an action is and how much information an action provides about good actions.

Algorithm 1 Algorithm for star graphs

```
Input: Star graph G(V, E), learning rates (\eta_t), exploration rate \beta \in [0, 1], maximum mini-batch \tau. Output: Action sequence (a_t)_{t=1}^T.

1: q_1 = \frac{1}{|V|}.

2: while \sum_t \lfloor \tau_t \rfloor \leq T do

3: p_t = (1-\beta)q_t + \beta\delta(r) % \delta(r) is the Dirac distribution on r

4: Draw a_t \sim p_t, set \tau_t = p_t(r)\tau

5: if a_{t-1} \neq r and a_t \neq r then

6: Set a_t = a_{t-1}

7: end if

8: Play a_t for the next \lfloor \tau_t \rfloor iterations

9: Set \widehat{\ell}_t(i) = \sum_{j=t}^{t+\lfloor \tau_t \rfloor - 1} \mathbb{I}(a_t = r) \frac{\ell_j(i)}{p_t(r)}

10: For all i \in V, q_{t+1}(i) = \frac{q_t(i) \exp(-\eta_t \widehat{\ell}_t(i))}{\sum_{j \in V} q_t(j) \exp(-\eta_t \widehat{\ell}_t(j))}
```

3.1 Algorithm for Star Graphs

11:

12: end while

We start by studying a simple feedback graph case in which one action is adjacent to all other actions with none of these other actions admitting other neighbors. For an example see Figure 1.

We call such graphs $star\ graphs$ and we refer to the action adjacent to all other actions as the $revealing\ action$. The revealing action is denoted by r. Since only the revealing action can convey additional information about other actions, we will select our mini-batch size to be proportional to the quality of this action. Also, to prevent our algorithm from switching between two non-revealing actions too often, we will simply disallow that and allow switching only between the revealing action and a non-revealing action. Finally, we will disregard any feedback



Figure 1: Example of a star graph.

a non-revealing action provides us. This simplifies the analysis of the regret of our algorithm. The pseudocode of the algorithm is given in Algorithm 1.

The following intuition guides the design of our algorithm and its analysis. We need to visit the revealing action sufficiently often to derive information about all other actions, which is determined by the explicit exploration factor β . If r is a good action, our regret will not be too large if we visit it often and spent a large amount of time in it. On the other hand if r is poor, then the algorithm should not sample it often and, when it does, it should not spend too much time there. Disallowing the algorithm to directly switch between non-revealing actions also prevents it from switching between two good non-revealing actions too often. The only remaining question is: do we observe enough information about each action to be able to devise a low regret strategy? The following regret guarantee provides a precise positive response.

Theorem 3.1. Suppose that the inequality $\mathbb{E}[\ell_t^2(i)] \leq \rho$ holds for all $t \leq T$ and all $i \in V$, for some ρ and $\beta \geq \frac{1}{\tau}$. Then, for any action $a \in V$, Algorithm 1 admits the following guarantee:

$$\mathbb{E}\left[\sum_{t=1}^{T} \ell_t(a_t) - \ell_t(a)\right] \le \frac{\log(|V|)}{\eta} + T\eta\tau\rho + T\beta.$$

Furthermore, the algorithm does not switch more than $2^T/\tau$ times, in expectation.

The exploration parameter β is needed to ensure that $\tau_t = p_t(r)\tau \geq 1$, so that at every iteration of the while loop Algorithm 1 plays at least one action. The bound assumed on the second moment $\mathbb{E}[\ell_t^2(i)]$ might seem unusual since in the adversarial setting we do not assume a randomization of the losses. For now, the reader can just assume that this is a bound on the squared loss, that is, $\ell_t^2(i) \leq \rho$. The role of this expectation and the source of the randomness will become clear in Section 3.3. We note that the star graph admits independence number $\alpha(G) = |V| - 1$ and domination number

 $\gamma(G)=1$. In this case, the algorithms of Rangi and Franceschetti [2019] and variants of the minibatching algorithm only guarantee a regret bound of the order $\tilde{O}(\alpha(G)^{\frac{1}{3}}T^{\frac{2}{3}})$, while Algorithm 1 guarantees a regret bound of the order $\tilde{O}(T^{\frac{2}{3}})$ when we set $\eta=1/T^{\frac{2}{3}}$, $\tau=T^{\frac{2}{3}}$, and $\beta=1/T^{\frac{1}{3}}$.

3.2 Algorithm for General Feedback Graphs

We now extend Algorithm 1 to handle arbitrary feedback graphs. The pseudocode of this more general algorithm is given in Algorithm 2.

Algorithm 2 Algorithm for general feedback graphs

```
Input: Graph G(V, E), learning rates (\eta_t), exploration rate \beta \in [0, 1], maximum mini-batch \tau.
Output: Action sequence (a_t)_t.
  1: Compute an approximate dominating set R
 2: q_1 \equiv Unif(V), u \equiv Unif(R)
3: while \sum_t \tau_t \leq T do
           p_t = (1 - \beta)q_t + \beta u.
Draw i \sim p_t, set \tau_t = p_t(r_i)\tau, where r_i is the dominating vertex for i and set a_t = i.
 5:
            if a_{t-1} \not\in R and a_t \not\in R then
 6:
 7:
 8:
            end if
           Play a_t for the next \lfloor \tau_t \rfloor iterations.

Set \widehat{\ell}_t(i) = \sum_{j=t}^{t+\lfloor \tau_t \rfloor - 1} \mathbb{I}(a_t = r_i) \frac{\ell_j(i)}{p_t(r_i)}.

For all i \in V, q_{t+1}(i) = \frac{q_t(i) \exp\left(-\eta_t \widehat{\ell}_t(i)\right)}{\sum_{j \in V} q_t(j) \exp\left(-\eta_t \widehat{\ell}_t(j)\right)}.
 9:
11:
            t = t + 1.
12:
13: end while
```

The first step of Algorithm 2 consists of computing an approximate minimum dominating set for G using the Greedy Set Cover algorithm [Chvatal, 1979]. The Greedy Set Cover algorithm naturally partitions G into disjoint star graphs with revealing actions/vertices in the dominating set R. Next, Algorithm 2 associates with each star-graph its revealing arm $r \in R$. The mini-batch size at time t now depends on the probability $p_t(r)$ of sampling a revealing action r, as in Algorithm 1. There are several key differences, however, that we now point out. Unlike Algorithm 1, the mini-batch size can change between rounds even if the action remains fixed. This occurs when the newly sampled action is associated with a new revealing action in R, however, it is different from the revealing action. The above difference introduces some complications, because τ_t conditioned on all prior actions $a_{1:t-1}$ is still a random variable, while it is a deterministic in Algorithm 1. We also allow switches between any action and any vertex $r \in R$. This might seem to be a peculiar choice. For example, allowing only switches within each star-graph in the partition and only between revealing vertices seems more natural. Allowing switches between any vertex and any revealing action benefits exploration while still being sufficient for controlling the number of switches. If we further constrain the number of switches by using the more natural approach, it is possible that not enough information is received about each action, leading to worse regret guarantees. We leave the investigation of such more natural approaches to future work. Algorithm 2 admits the following regret bound.

Theorem 3.2. For any $\beta \geq \frac{|R|}{\tau}$ The expected regret of Algorithm 2 is

$$\frac{\log{(|V|)}}{\eta} + \eta \tau T + \beta T.$$

Further, if the algorithm is augmented similar to Algorithm 7, then it will switch between actions at most $\frac{2T|R|}{\tau}$ times.

Setting $\eta=1/(|R|^{\frac{1}{3}}T^{\frac{2}{3}})$, $\tau=|R|^{\frac{2}{3}}T^{\frac{1}{3}}$ and $\beta=|R|^{\frac{1}{3}}/T^{\frac{1}{3}}$, recovers a pseudo-regret bound of $\tilde{O}(|R|^{\frac{1}{3}}T^{\frac{2}{3}})$, with an expected number of switches bounded by $2|R|^{\frac{1}{3}}T^{\frac{2}{3}}$. We note that $|R|=O(\gamma(G)\log(|V|))$ and thus the regret bound of our algorithm scales like $\gamma(G)^{\frac{1}{3}}$. Further, this is a strict improvement over the results of Rangi and Franceschetti [2019] as their result shows a scaling of $\alpha(G)^{\frac{1}{3}}$. The proof of Theorem 3.2 can be found in Appendix D.3.

Algorithm 3 Corralling star-graph algorithms

```
Input: Feedback graph G(V, E), learning rate \eta, mini-batch size \tau Output: Action sequence (a_t)_{t=1}^T.
  1: Compute an approximate minimum dominating set R and initialize |R| base star-graph algo-
        rithms, B_1, B_2, \ldots, B_{|R|}, with step size \frac{\eta'}{2|R|}, mini-batch size \tau and exploration rate 1/\tau (Algo-
  2: T' = \frac{T}{\tau}, \beta = \frac{1}{T'}, \tilde{\beta} = \exp\left(\frac{1}{\log(T)}\right), \eta_{1,i} = \eta, \rho_{1,i} = 2|R| \text{ for all } i \in [|R|], q_1 = p_1 = \frac{1}{|R|}
  3: for t = 1, ..., T' do
             for j_t = (t-1)\tau + 1, \dots, (t-1)\tau + \tau do Receive action a^i_{j_t} from B_i for all i \in [|R|].
  5:
  6:
                 Set a_{j_t} = a_{j_t}^{i_t}, play a_{j_t} and observe loss \ell_{j_t}(a_{j_t}).

Send \frac{\ell_{j_t}(a_{j_t})}{p_t(i_t)}\mathbb{I}\{i=i_t\} as loss to algorithm B_i for all i\in[|R|].

Update \hat{\ell}_t(i) = \hat{\ell}_t(i) + \frac{1}{\tau}\frac{\ell_{j_t}(a_{j_t})}{p_t(i_t)}\mathbb{I}\{i=i_t\}.
  7:
  9:
10:
             Update q_{t+1} = \text{Algorithm } 4(q_t, \hat{\ell}_t, \eta_t).
Set p_{t+1} = (1-\beta)q_{t+1} + \beta \frac{1}{|R|}.
            \begin{array}{l} \text{for } i=1,\ldots,|R| \text{ do} \\ \text{if } \frac{1}{p_t(i)} > \rho_{t,i} \text{ then} \end{array}
13:
14:
                      Set \rho_{t+1,i}=\frac{2}{p_t(i)},\ \eta_{t+1,i}=\tilde{\beta}\eta_{t,i} and restart i-th star-graph algorithm, with updated step-size \frac{\eta'}{\rho_{t+1,i}}
15:
16:
17:
                       Set \rho_{t+1,i} = \rho_{t,i}, \eta_{t+1,i} = \eta_{t,i}.
18:
                  end if
19:
             end for
20: end for
```

3.3 Corralling Star Graph Algorithms

```
Algorithm 4 Log-Barrier-OMD(q_t, \ell_t, \eta_t)
```

```
Input: Previous distribution q_t, loss vector \ell_t, learning rate vector \eta_t.

Output: Updated distribution q_{t+1}.

1: Find \lambda \in [\min_i \ell_t(i), \max_i \ell_t(i)] such that \sum_{i=1}^{|R|} \frac{1}{\frac{1}{q_t(i)} + \eta_{t,i}(\ell_t(i) - \lambda)} = 1

2: Return q_{t+1} such that \frac{1}{q_{t+1}(i)} = \frac{1}{q_t(i)} + \eta_{t,i}(\ell_t(i) - \lambda).
```

An alternative natural method to tackle the general feedback graph problem is to use the recent corralling algorithm of Agarwal et al. [2016]. Corralling star graph algorithms was in fact our initial approach. In this section, we describe that technique, even though it does not seem to achieve an optimal rate. Here too, the first step consists of computing an approximate minimum dominating set. Next, we initialize an instance of Algorithm 1 for each star graph. Finally, we combine all of the star graph algorithms via a mini-batched version of the corralling algorithm of Agarwal et al. [2016]. Mini-batching is necessary to avoid switching between star graph algorithms too often. The pseudocode of this algorithm is given in Algorithm 3. Since during each mini-batch we sample a single star graph algorithm, we need to construct appropriate unbiased estimators of the losses ℓ_{j_t} , which we feed back to the sampled star graph algorithm. The bound on the second moment of these estimators is exactly what Theorem 3.1 requires. Our algorithm admits the following guarantees.

Theorem 3.3. Let $\tau = T^{\frac{1}{3}}/|R|^{\frac{1}{4}}$, $\eta = |R|^{\frac{1}{4}}/(40c\log(T')T^{\frac{1}{3}}\log(|V|))$, and $\eta' = 1/T^{\frac{2}{3}}$, where c is a constant independent of T, τ , |V| and |R|. Then, for any $a \in V$, the following inequality holds for Algorithm 3:

$$\mathbb{E}\left[\sum_{t=1}^{T} \ell_t(a_t) - \ell_t(a)\right] \leq \tilde{O}\left(\sqrt{|R|} T^{\frac{2}{3}}\right).$$

Algorithm 5 Policy regret with side observations

```
Input: Feedback graph G(V, E), learning rate \eta, mini-batch size \tau, where \eta and \tau are set as in
     Theorem 3.3.
Output: Action sequence (a_t)_t.
 1: Transform feedback graph G from m-tuples to actions and initialize Algorithm 2.
 2: for t = 1, ..., T/m do
        Sample action a_t from p_t generated by Algorithm 2 and play it for the next m rounds.
 3:
 4:
        if a_{t-1} = a_t then
           Observe mini-batched loss \widehat{\ell}_t(a_t) = \frac{1}{m} \sum_{j=1}^m \ell_{(t-1)m+j}(a_t) and additional side observations. Feed mini-batched loss and additional side observations to Algorithm 2.
 5:
 6:
        else
           Set \ell_t(a_t) = 0 and set additional feedback losses to 0. Feed losses to Algorithm 2.
 7:
 8:
        end if
 9: end for
```

Furthermore, the expected number of switches of the algorithm is bounded by $T^{\frac{2}{3}}|R|^{\frac{1}{3}}$.

This bound is suboptimal compared to the $\gamma(G)^{\frac{1}{3}}$ -dependency achieved by Algorithm 2. We conjecture that this gap is an artifact of the analysis of the corralling algorithm of Agarwal et al. [2016]. However, we were unable to improve on the current regret bound by simply corralling.

4 Policy Regret with Partial Counterfactual Feedback

In this section, we consider games played against an *adaptive adversary*, who can select losses based on the player's past actions. In that scenario, the notion of pseudo-regret is no longer meaningful or interpretable, as pointed out by Arora et al. [2012]. Instead, the authors proposed the notion of *policy regret* defined by the following: $\max_{a \in V} \sum_{t=1}^T \ell_t(a_1, \ldots, a_t) - \sum_{t=1}^T \ell_t(a, \ldots, a)$, where the benchmark action a does not depend on the player's actions. Since it is impossible to achieve o(T) policy regret when the t-th loss is allowed to depend on all past actions of the player, the authors made the natural assumption that the adversary is m-memory bounded, that is that the t-th loss can only depend on the past m actions chosen by the player. In that case, the known min-max policy regret bounds are in $\tilde{\Theta}(|V|^{\frac{1}{3}}T^{\frac{2}{3}})$ [Dekel et al., 2014], ignoring the dependency on m.

Here, we show that the dependency on |V| can be improved in the presence of partial counterfactual feedback. We assume that partial feedback on losses with memory m is available. We restrict the feedback graph to admitting only vertices for repeated m-tuples of actions in V, that is, we can only observe additional feedback for losses of the type $\ell_t(a,a,\ldots,a)$, where $a\in V$. For a motivating example, consider the problem of prescribing treatment plans to incoming patients with certain disorders. Two patients that are similar, for example patients in the same disease sub-type or with similar physiological attributes, when prescribed different treatments, reveal counterfactual feedback about alternative treatments for each other.

Our algorithm for incorporating such partial feedback to minimize policy regret is based on our algorithm for general feedback graphs (Algorithm 2). The learner receives feedback about m-memory bounded losses in the form of m-tuples. We simplify the representation by replacing each m-tuple vertex in the graph by a single action, that is vertex (a, \ldots, a) represented as a.

As described in Algorithm 5, the input stream of T losses is split into mini-batches of size m, indexed by t, such that $\widehat{\ell}_t(\cdot) = \frac{1}{m} \sum_{j=1}^m \ell_{(t-1)m+j}(\cdot)$. This sequence of losses, $(\widehat{\ell}_t)_{t=1}^{T/m}$, could be fed as input to Algorithm 2 if it were not for the constraint on the additional feedback. Suppose that between the t-th mini-batch and the t+1-st mini-batch, Algorithm 2 decides to switch actions so that $a_{t+1} \neq a_t$. In that case, no additional feedback is available for $\widehat{\ell}_{t+1}(a_{t+1})$ and the algorithm cannot proceed as normal. To fix this minor issue, the feedback provided to Algorithm 2 is that the loss of action a_{t+1} was 0 and all actions adjacent to a_{t+1} also incurred 0 loss. This modification of losses cannot occur more than the number of switches performed by Algorithm 2. Since the expected number of switches is bounded by $O(\gamma(G)^{\frac{1}{3}}T^{\frac{2}{3}})$, the modification does not affect the total expected regret.

Theorem 4.1. The expected policy regret of Algorithm 5 is bounded as $\tilde{O}((m\gamma(G))^{\frac{1}{3}}T^{\frac{2}{3}})$.

The proof of the above theorem can be found in Appendix E. Let us point out that Algorithm 5 requires knowledge (or an upper bound) on the memory of the adversary, unlike the algorithm proposed by Arora et al. [2012]. We conjecture that this is due to the adaptive mini-batch technique of our algorithm. In particular, we believe that for m-memory bounded adversaries, it is necessary to repeat each sampled action a_t at least m times.

5 Lower Bound

The main tool for constructing lower bounds when switching costs are involved is the stochastic process constructed by Dekel et al. [2014]. The crux of the proof consists of a carefully designed multi-scale random walk. The two characteristics of this random walk are its depth and its width. At time t, the depth of the walk is the number of previous rounds on which the value of the current round depends. The width of the walk measures how far apart two rounds that depend on each other are in time. The loss of each action is equal to the value of the random walk at each time step, and the loss of the best action is slightly better by a small positive constant. The depth of the process controls how well the losses concentrate in the interval $[0,1]^1$. The width of the walk controls the variance between losses of different actions and ensures it is impossible to gain information about the best action, unless one switches between different actions.

5.1 Lower Bound for Non-complete Graphs

We first verify that the dependence on the time horizon cannot be improved from $T^{\frac{2}{3}}$ for any feedback graph in which there is at least one edge missing, that is, in which there exist two vertices that do not reveal information about each other. Without loss of generality, assume that the two vertices not joined by an edge are v_1 and v_2 . Take any vertex that is a shared neighbor and denote this vertex by v_3 (see Figure 2

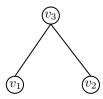


Figure 2: Feedback graph for switching costs

for an example). We set the loss for action v_3 and all other vertices to be equal to one. We now focus the discussion on the subgraph with vertices $\{v_1, v_2, v_3\}$. The losses of actions v_1 and v_2 are set according to the construction in [Dekel et al., 2014]. Since $\{v_1, v_2\}$ forms an independent set, the player would need to switch between these vertices to gain information about the best action. This is also what the lower bound proof of Rangi and Franceschetti [2019] is based upon. However, it is important to realize that the construction in Dekel et al. [2014] also allows for gaining information about the best action if its loss is revealed together with some other loss constructed from the stochastic process. In that case, playing vertex v_3 would provide such information. This is a key property which Rangi and Franceschetti [2019] seem to have missed in their lower bound proof. We discuss this mistake carefully in Appendix C and provide a lower bound matching what the authors claim in the *uninformed* setting in Appendix I. Our discussion suggests that we should set the price for revealing information about multiple actions according to the switching cost and this is why the losses of all vertices outside of the independent set are equal to one. We note that the losses of the best action are much smaller than one sufficiently often, so that enough instantaneous regret is incurred when pulling action v_3 . Our main result follows and its proof can be found in Appendix F.

Theorem 5.1. For any non-complete feedback graph G, there exists a sequence of losses on which any algorithm A in the informed setting incurs expected regret at least

$$R_T(\mathcal{A}) \ge \Omega\left(\frac{T^{\frac{2}{3}}}{\log(T)}\right).$$

5.2 Lower Bound for Disjoint Union of Star Graphs

How do we construct a lower bound for a disjoint union of star graphs? First, note that if two adjacent vertices are allowed to admit losses set according to the stochastic process and one of them

¹Technically, the losses are always clipped between [0, 1].

is the best vertex, then we could distinguish it in time $O(\sqrt{T})$ by repeatedly playing the other vertex. This suggests that losses set according to the stochastic process should be reserved for vertices in an independent set. Second, it is important to keep track of the amount of information revealed by common neighbors.

Consider the feedback graph of Figure 3. This disjoint union of star graphs admits a domination number equal to four and its minimum dominating set is denoted by $\{v_1, v_2, v_3, v_4\}$. Probably the most natural way to set up the losses of the vertices is to set the losses of the maximum independent set, which consists of the colored vertices, according to the construction of Dekel et al. [2014] and the losses of the minimum dominating set

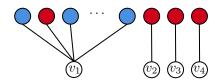


Figure 3: Disjoint union of star graphs.

equal to one. Let v_1 be the vertex with highest degree. Any time the best action is sampled to be not adjacent to v_1 , switching between that action and v_1 reveals $deg(v_1)$ information about it. On the other hand, no matter how we sample the best action as a neighbor of v_1 , it is then enough to play v_1 to gain enough information about it. If I denotes the maximum independent set, the above reasoning shows that only $O(T^{\frac{2}{3}}|I|/deg(v_1))$ rounds of switching are needed to distinguish the best action. Since $deg(v_1)$ can be made arbitrarily large and thus $|I|/deg(v_1)$ gets arbitrary close to one, we see that the regret lower bound becomes independent of the domination number and equal to $\tilde{\Omega}(T^{\frac{2}{3}})$.

We now present a construction for the disjoint union of star graphs which guarantees a lower bound of the $\tilde{\Omega}(\gamma(G)^{\frac{1}{3}}T^{\frac{2}{3}})$. The idea behind our construction is to choose an independent set such that none of its members have a common neighbor, thereby avoiding the problem described above. We note that such an independent set cannot have size greater than $\gamma(G)$. Let R be the set of revealing vertices for the star graphs. We denote by V_i the set of vertices associated with the star graph with revealing vertex v_i . To construct the losses, we first sample an active vertex for each star graph from its leaves. The active vertices are represented in red in Figure 3. This forms an independent set I indexed by R. Next, we follow the construction of Dekel et al. [2014] for the vertices in I, by first sampling a best vertex uniformly at random from I and then setting the losses in I according to the multi-scale random walk. All other losses are set to one. For any star graph consisting of a single vertex, we treat the vertex as a non-revealing vertex. This construction guarantees the following.

Theorem 5.2. The expected regret of any algorithm A on a disjoint union of star graphs is lower bounded as follows:

$$R_T(\mathcal{A}) \ge \Omega\left(\frac{\gamma(G)^{\frac{1}{3}}T^{\frac{2}{3}}}{\log(T)}\right).$$

The proof of this theorem can be found in Appendix G. This result can be viewed as a consequence of that of Dekel et al. [2014] but it can also be proven in alternative fashion. The general idea is to count the amount of information gained for the randomly sampled best vertex. For example, a strategy that switches between two revealing vertices v_i and v_j will gain information proportional to $deg(v_i)deg(v_j)$. The lower bound follows from carefully counting the information gain of switching between revealing vertices. This counting argument can be generalized beyond the disjoint union of star graphs, by considering an appropriate pair of minimal dominating/maximal independent sets. We give an argument for the disjoint union of star graphs in Appendix G and leave a detailed argument for general graphs to future work.

6 Conclusion

We presented an extensive analysis of online learning with feedback graphs and switching costs in the adversarial setting, a scenario relevant to several applications in practice. We gave a new algorithm whose regret guarantee only depends on the domination number. We also presented a matching lower bound for a family of graphs that includes disjoint unions of star graphs. The technical tools introduced in our proofs are likely to help derive a lower bound for all graph families. We further derived an algorithm with more favorable policy regret guarantees in the presence of feedback graphs.

Acknowledgements

This research was partly supported by NSF BIGDATA grants IIS-1546482 and IIS-1838139, and by NSF CCF-1535987, NSF IIS-1618662, and a Google Research Award.

References

- Alekh Agarwal, Haipeng Luo, Behnam Neyshabur, and Robert E. Schapire. Corralling a band of bandit algorithms. *arXiv preprint arXiv:1612.06246*, 2016.
- Noga Alon, Nicolò Cesa-Bianchi, Claudio Gentile, and Yishay Mansour. From bandits to experts: A tale of domination and independence. In *Advances in Neural Information Processing Systems*, pages 1610–1618, 2013.
- Noga Alon, Nicolò Cesa-Bianchi, Ofer Dekel, and Tomer Koren. Online learning with feedback graphs: Beyond bandits. In *JMLR Workshop and Conference Proceedings*, volume 40. Microtome Publishing, 2015.
- Noga Alon, Nicolò Cesa-Bianchi, Claudio Gentile, Shie Mannor, Yishay Mansour, and Ohad Shamir. Nonstochastic multi-armed bandits with graph-structured feedback. *SIAM Journal on Computing*, 46(6):1785–1826, 2017.
- Raman Arora, Ofer Dekel, and Ambuj Tewari. Online bandit learning against an adaptive adversary: from regret to policy regret. In *Proceedings of the 29th International Conference on Machine Learning*, pages 1747–1754, 2012.
- Jean-Yves Audibert and Sébastien Bubeck. Minimax policies for adversarial and stochastic bandits. In *COLT*, pages 217–226, 2009.
- Peter Auer, Nicolò Cesa-Bianchi, Yoav Freund, and Robert E. Schapire. The nonstochastic multi-armed bandit problem. *SIAM journal on computing*, 32(1):48–77, 2002.
- Béla Bollobás and Ernest J Cockayne. Graph-theoretic parameters concerning domination, independence, and irredundance. *Journal of Graph Theory*, 3(3):241–249, 1979.
- Swapna Buccapatnam, Atilla Eryilmaz, and Ness B. Shroff. Stochastic bandits with side observations on networks. In *The 2014 ACM International Conference on Measurement and Modeling of Computer Systems*, SIGMETRICS '14, pages 289–300. ACM, 2014.
- Stephane Caron, Branislav Kveton, Marc Lelarge, and Smriti Bhagat. Leveraging side observations in stochastic bandits. In *UAI*, 2012.
- Nicolò Cesa-Bianchi, Yoav Freund, David Haussler, David P Helmbold, Robert E. Schapire, and Manfred K. Warmuth. How to use expert advice. *Journal of the ACM (JACM)*, 44(3):427–485, 1997.
- Nicolò Cesa-Bianchi, Ofer Dekel, and Ohad Shamir. Online learning with switching costs and other adaptive adversaries. In *Advances in Neural Information Processing Systems*, pages 1160–1168, 2013.
- Vasek Chvatal. A greedy heuristic for the set-covering problem. *Mathematics of operations research*, 4(3):233–235, 1979.
- Alon Cohen, Tamir Hazan, and Tomer Koren. Online learning with feedback graphs without the graphs. In *International Conference on Machine Learning*, pages 811–819, 2016.
- Corinna Cortes, Giulia DeSalvo, Claudio Gentile, Mehryar Mohri, and Scott Yang. Online learning with abstention. In *35th ICML*, 2018.
- Ofer Dekel, Jian Ding, Tomer Koren, and Yuval Peres. Bandits with switching costs: $T^{2/3}$ regret. In *Proceedings of the forty-sixth annual ACM symposium on Theory of computing*, pages 459–467. ACM, 2014.

- Yoav Freund and Robert E. Schapire. A decision-theoretic generalization of on-line learning and an application to boosting. *Journal of computer and system sciences*, 55(1):119–139, 1997.
- Sascha Geulen, Berthold Vöcking, and Melanie Winkler. Regret minimization for online buffering problems using the weighted majority algorithm. In *COLT*, pages 132–143, 2010.
- Wayne Goddard and Michael A. Henning. Independent domination in graphs: A survey and recent results. *Discrete Mathematics*, 313(7):839–854, 2013.
- Andras Gyorgy and Gergely Neu. Near-optimal rates for limited-delay universal lossy source coding. *IEEE Transactions on Information Theory*, 60(5):2823–2834, 2014.
- Adam Kalai and Santosh Vempala. Efficient algorithms for online decision problems. *Journal of Computer and System Sciences*, 71(3):291–307, 2005.
- Tomávs Kocák, Gergely Neu, Michal Valko, and Rémi Munos. Efficient learning by implicit exploration in bandit problems with side observations. In *Advances in Neural Information Processing Systems*, pages 613–621, 2014.
- Nick Littlestone and Manfred K Warmuth. The weighted majority algorithm. *Information and computation*, 108(2):212–261, 1994.
- Fang Liu, Swapna Buccapatnam, and Ness Shroff. Information directed sampling for stochastic bandits with graph feedback. In 32nd AAAI Conference on Artificial Intelligence, 2018.
- Shie Mannor and Ohad Shamir. From bandits to experts: On the value of side-observations. In *Advances in Neural Information Processing Systems*, pages 684–692, 2011.
- Anshuka Rangi and Massimo Franceschetti. Online learning with feedback graphs and switching costs. In *The 22nd International Conference on Artificial Intelligence and Statistics*, pages 2435–2444, 2019.
- Aristide Tossou, Christos Dimitrakakis, and Devdatt Dubhashi. Thompson sampling for stochastic bandits with graph feedback. In *31st AAAI Conference on Artificial Intelligence*, 2017.
- Yifan Wu, András György, and Csaba Szepesvari. Online learning with gaussian payoffs and side observations. In *Advances in Neural Information Processing Systems* 28, pages 1360–1368. Curran Associates, Inc., 2015a.
- Yifan Wu, András György, and Csaba Szepesvári. Online learning with Gaussian payoffs and side observations. In *NIPS*, pages 1360–1368, 2015b.
- Donggyu Yun, Alexandre Proutiere, Sumyeong Ahn, Jinwoo Shin, and Yung Yi. Multi-armed bandit with additional observations. Proc. ACM Meas. Anal. Comput. Syst., 2(1):13:1–13:22, 2018.

A Related Work

We now discuss the work involving online learning with feedback graphs carefully. Most of the work we discuss deals with a feedback graph sequence $(G_t)_{t=1}^T$. The work of Mannor and Shamir [2011] is the first to study the online learning problem when feedback graphs model which losses the player gets to observe after choosing an action. Their work proposes two algorithms, the ExpBan, which has regret $O(\sqrt{\sum_{t=1}^T \bar{\chi}(G_t)})$, where $\bar{\chi}(G)$ is the clique partition number, and the ELP algorithm which has regret $O(\sqrt{\sum_{t=1}^T \alpha(G_t)})$. They also show a regret lower bound when $G_t = G$ for all G of the order $\Omega(\sqrt{\alpha(G)T})$. The work of Alon et al. [2013] improves on that Mannor and Shamir [2011] in two significant ways. First the authors consider a setting in which the feedback graphs are directed and can be observed only after taking an action. Secondly the provided algorithms even for the informed setting are more efficient than the ones in Mannor and Shamir [2011]. Their algorithm Exp3-SET has regret $\tilde{O}(\sqrt{\sum_{t=1}^T \mathbf{mas}(G_t)})$ for the uninformed setting with directed feedback graphs. Here $mas(G_t)$ is the size of the maximum acyclic subgraph of G_t . When considering the undirected setting $\mathbf{mas}(G_t)$ can be replaced by $\alpha(G_t)$. In the informed setting Alon et al. [2013] propose the algorithm Exp3-DOM, which requires approximating or computing a minimum dominating set of G_t . Kocák et al. [2014] avoid such tedious computation with their algorithm Exp3-IX. The regret achieved by their algorithm is of the order $\tilde{O}(\sqrt{\sum_{t=1}^T \alpha(G_t)})$ even in the uninformed setting. The paper also extends the implicit exploration trick used by Exp3-IX to Follow the Perturbed Leader and solves the combinatorial bandit problem with side observations, where at each round the player is permitted to select m out of the |V| available actions. The achieved regret is of the order $\tilde{O}(m^{2/3}\sqrt{\sum_{t=1}^T\alpha(G_t)})$. In Alon et al. [2015] the authors consider a setting where the feedback graph system is fixed i.e. $G_t=G$ for all $t\in [T]$, however, the graph need not have self loops. The authors distinguish between three settings. First a setting in which each vertex either has a self loop or is revealed by all other vertices, called the strongly observable setting. The second setting assumes that every vertex is revealed by some other vertex but there exists at least one vertex which is not strongly observable. This setting is called the weakly observable setting. The third setting is that of some vertex not being revealed by any other vertex. This is called the not observable setting. Alon et al. [2015] show that the regret bounds are respectively $\Theta(\sqrt{\alpha(G)T})$ in the strongly observable setting, $\tilde{\Theta}(\gamma(G)^{1/3}T^{2/3})$ in the weakly observable setting and $\Theta(T)$ in the not observable setting. The work of Cohen et al. [2016] studies a setting where the feedback graph is never fully revealed to the player. They show that if the feedback graph and the losses are generated by the adversary a lower bound for the regret of any strategy is $\Omega(\sqrt{|V|T})$, which matches the lower bound of the bandit setting. In contrast it is possible to recover a $\Theta(\sqrt{\alpha(G)T})$ regret bound if the losses are stochastic.

We also note that online learning with feedback graphs has also been studied in the setting of stochastic losses by numerous works [Caron et al., 2012, Buccapatnam et al., 2014, Wu et al., 2015a,b, Tossou et al., 2017, Liu et al., 2018], however, we chose not to discuss these works here as our focus is on the adversarial case.

B Motivating Examples

In this section we provide more motivating examples for studying the problem of online learning with feedback graphs and switching costs.

Stock investment: Consider a stock market investor who is charged a fixed commission when selling one stock or buying another (switching cost), but who may be exempt from additional fees when keeping their position in a stock. Similarly, an investor can sign a contract with an expert giving market advice, which, if broken, entails a termination fee. We assume that each expert works for a parent company and each parent company is willing to share the predictions made by its experts, together with the incurred losses.

Store location: In certain states grocery stores are allowed to sell liquor, however, if a store brand has more than seven stores in a city, only seven of the stores are allowed to sell liquor. Switching which store is selling liquor comes at a cost since a new liquor licence is required. If two stores in different cities have similar customer demographic, they reveal information about each other's sales and can be predictive of liquor sales revenue.

Transportation logistics: Logistic companies within the European Union are tasked with efficiently moving cargo within and between countries. Cargo is usually moved through ground transportation in the form of freight trucks. Since most logistic companies do not own their own trucks or drivers they have to chose among a set of truck companies serving different routes. A Truck companies like loyal customers and prefer working with logistic companies which regularly use the truck company's service. If a logistic company, however, decides to switch between several truck companies among serving the same route along a short period of time, the truck companies will raise their prices or altogether decide to not take more orders from the logistic company. Additional information is in the following form. A truck company offers a service between Paris and Berlin. The same truck company offers a service between Barcelona and Amsterdam. Since the routes are similar, the logistic company expects the utility of using this truck company for one of the routes to be close to the utility of using it for the other route.

Moving between houses: Students usually rent houses throughout their undergraduate and graduate studies. Moving between houses is a costly and time consuming process. However, students also get additional information when choosing a property to move to based on their current landlord/managing company. For example if a landlord is good but the property has some problems, the students might want to move to a different property managed by the same landlord.

Oil field drilling: A company in the oil business wants to decide where to setup drilling sites. They only have partial information about areas and can assume that two areas within some range have equal likelihood to have the same amount of oil resources. Switching between possible drilling sites is costly as it requires developing infrastructure. Further, switching between already build oil rigs and refineries requires relocating personal which is costly.

C Lower Bound of Rangi and Franceschetti [2019]

While going through the proof of Theorem 1 in Rangi and Franceschetti [2019], we came across an important technical mistake. In page 2 of the supplementary material, in the paragraph after Equation 8, the authors state that, at a single time instance, the loss of only one single action can be observed from the independent set in their construction. This is not correct since a player's strategy can play an action that is not in the independent set but is adjacent to two or more vertices in the independent set.

The problem with this statement becomes apparent when one considers a fixed feedback graph system, i.e., $G_t = G, \forall t \in [T]$, where G is a star graph. In that case, the construction of the losses by Rangi and Franceschetti [2019] amounts to sampling a best action from the leaves of G, setting its loss to be ϵ_1 smaller than the loss of all other actions in the leaves of G, and setting the revealing action to be ϵ_2 larger than the losses in the leaves of G. The losses of the remaining actions are set according to the stochastic process of Dekel et al. [2014]. With these choice of losses and ϵ_1 and ϵ_2 set according to what the authors suggest, a very simple strategy is information-theoretically optimal: the player only needs to play the revealing action $T^{2/3}$ times to distinguish which of the leaves of G contains the best action. This strategy would actually incur expected regret of the order $\tilde{\Theta}(\sqrt{T})$.

Let $\alpha(G_{1:T})$ denote the largest cardinality among all intersections of independent sets of the sequence $(G_t)_{t=1}^T$. A lower bound of $\tilde{\Omega}(\alpha(G_{1:T})^{1/3}T^{2/3})$ is still possible under additional assumptions about how the feedback graph system is generated in the *uninformed* setting. In particular, we show that if we allow the feedback graphs to be chosen by the adversary, there still exists a sequence of feedback graphs for which the lower bound is $\tilde{\Omega}(\alpha(G_{1:T})^{1/3}T^{2/3})$, while for each G_t , we have $\gamma(G_t)=1$. This construction is presented in Section I with the main result stated in Theorem I.3.

Algorithm 6 Greedy algorithm for minimum dominating set

```
Input: An undirected graph G(V, E)
Output: A dominating set S

1: R = \emptyset
2: if V == \emptyset then
3: Return S
4: else
5: Find v \in V s.t. deg(v) is maximized
6: R = S \bigcup \{v\}
7: V = V \setminus \{\{v\} \bigcup N(v)\} and update G to be the induced graph on the new set of vertices V.
8: end if
```

D Proofs from Section 3

D.1 Approximation to Minimum Dominating Set

The following notes http://ac.informatik.uni-freiburg.de/teaching/ss_12/netalg/lectures/chapter7.pdf provide us with a proof that the greedy Algorithm 6 returns a dominating set R which is $2 + \log{(\Delta)}$ approximation to the smallest size minimal dominating set, where Δ is the maximum degree if G. It is possible to implement the algorithm so that it has total runtime of the order $O((|V| + |E|) \log{(V)})$ (e.g. http://homepage.cs.uiowa.edu/~sriram/3330/spring17/greedyMDS.pdf). We note that this is essentially the Greedy Set Cover algorithm of Chvatal [1979] and that it is possible to extend to directed graphs, by replacing the degree of v by the out-degree of v and the neighbours of v by just the vertices which have in-going edge from v.

D.1.1 Adaptive Mini-batching for Star Graphs

The proof of Theorem 3.1 begins by considering a slightly modified version of Algorithm 1. In particular we remove lines 5 through 7 which disallow switching between non-revealing actions. This intuitively should not change the policy which Algorithm 1 produces as such switches do not provide any new information to the algorithm. For convenience of the reader we give the pseudocode of the modified algorithm in Algorithm 7, where the lines in red are commented out and are not part of the algorithm.

Algorithm 7 Algorithm for star graphs (modified)

```
Input: Star graph G(V, E), learning rate sequence (\eta_t), exploration rate \beta \in [0, 1], maximum
       mini-batch \tau.
Output: Action sequence (a_t)_t.
 1: q_1 \equiv Unif(V).

2: while \sum_t \tau_t \leq T do

3: p_t = (1 - \beta)q_t + \beta\delta(r).
           Draw a_t \sim p_t, set \tau_t = p_t(r)\tau.
 5:
          if a_{t-1} \neq r and a_t \neq r then
 6:
               Set a_t = a_{t-1}
 7:
           Play a_t for the next |\tau_t| iterations.
 9:
                                                          \widehat{\ell}_t(i) = \sum_{i=t}^{t+\lfloor \tau_t \rfloor - 1} \mathbb{I}(a_t = r) \frac{\ell_j(i)}{p_t(r)}.
          For all i \in V, q_{t+1}(i) = \frac{q_t(i) \exp(-\eta_t \widehat{\ell}_t(i))}{\sum_{j \in V} q_t(j) \exp(-\eta_t \widehat{\ell}_t(j))}.
10:
           t = t + 1.
11:
12: end while
```

Algorithm 7 comes with the following regret guarantee.

Theorem D.1. Suppose that for all $t \leq T$ and all $i \in V$ it holds that $\mathbb{E}[\ell_t(i)^2] \leq \rho$ and $\beta \geq \frac{1}{\tau}$. Then Algorithm 7 produces an action sequence $(a_t)_{t=1}^T$ satisfying:

$$\mathbb{E}\left[\sum_{t=1}^{T} \ell_t(a_t) - \ell_t(a)\right] \le \frac{\log\left(|V|\right)}{\eta} + T\eta\tau\rho + T\beta,$$

for any $a \in V$.

Proof. Since $\beta \geq \frac{1}{\tau}$, this implies that $\lfloor \tau_t \rfloor \geq 1$ and the algorithm terminates, producing an action sequence $(a_t)_{t=1}^T$. Let i_t^* be the best action at time t and let $L_{t,*} = \sum_{s=1}^t \widehat{\ell}_s(i_t^*)$. Let $w_t(i) = \exp\left(-\eta \sum_{j=1}^{t-1} \widehat{\ell}_j(i)\right)$ and $W_t = \sum_{i \in V} w_t(i)$. We have

$$\log\left(\frac{W_{t+1}}{w_{t+1}(i_{t+1}^*)}\right) - \log\left(\frac{W_t}{w_t(i_t^*)}\right) = \eta\left(L_{t+1,*} - L_{t,*}\right)$$

$$+ \log\left(\frac{\sum_{i \in V} w_t(i) \exp\left(-\eta \sum_{j=t}^{t+\lfloor \tau_t \rfloor - 1} \mathbb{I}(a_t = r) \frac{\ell_j(i)}{p_t(r)}\right)}{W_t}\right)$$

$$= \eta\left(L_{t+1,*} - L_{t,*}\right)$$

$$+ \log\left(\sum_{i \in V} q_t(i) \exp\left(-\eta \sum_{j=t}^{t+\lfloor \tau_t \rfloor - 1} \mathbb{I}(a_t = r) \frac{\ell_j(i)}{p_t(r)}\right)\right)$$

$$\leq \eta\left(L_{t+1,*} - L_{t,*}\right) - 1$$

$$+ \sum_{i \in V} q_t(i) \exp\left(-\eta \sum_{j=t}^{t+\lfloor \tau_t \rfloor - 1} \mathbb{I}(a_t = r) \frac{\ell_j(i)}{p_t(r)}\right)$$

$$\leq \eta\left(L_{t+1,*} - L_{t,*}\right) - \eta \frac{\mathbb{I}(a_t = r)}{p_t(r)} \sum_{i \in V} q_t(i) \sum_{j=t}^{t+\lfloor \tau_t \rfloor - 1} \ell_j(i)$$

$$+ \frac{\eta^2}{2} \frac{\mathbb{I}(a_t = r)}{p_t(r)^2} \sum_{i \in V} q_t(i) \left(\sum_{j=t}^{t+\tau_t - 1} \ell_j(i)\right)^2,$$

where the first inequality follows from $\log{(x)} \le x-1$ for all x>0 and the second inequality follows from $e^{-x} \le 1-x+x^2/2$ for $x \ge 0$. Rearranging terms in the above and taking expectation

we have

$$\begin{split} &\mathbb{E}\left[\mathbb{E}\left[\frac{\mathbb{I}(a_{t}=r)}{p_{t}(r)}\sum_{i\in V}q_{t}(i)\sum_{j=t}^{t+\lfloor\tau_{t}\rfloor-1}\ell_{j}(i)|a_{1:t-1}\right]\right] \leq \frac{1}{\eta}\mathbb{E}\left[\log\left(\frac{W_{t}}{w_{t}(i_{t}^{*})}\right) - \log\left(\frac{W_{t+1}}{w_{t+1}(i_{t+1}^{*})}\right)\right] \\ &+ \frac{\eta}{2}\mathbb{E}\left[\mathbb{E}\left[\frac{\mathbb{I}(a_{t}=r)}{p_{t}(r)^{2}}\sum_{i\in V}q_{t}(i)\left(\sum_{j=t}^{t+\tau_{t}-1}\ell_{j}(i)\right)^{2}|a_{1:t-1}\right]\right] + \mathbb{E}[L_{t+1,*} - L_{t,*}] \\ &\Longrightarrow \\ &\mathbb{E}\left[\sum_{i\in V}q_{t}(i)\sum_{j=t}^{t+\lfloor\tau_{t}\rfloor-1}\ell_{j}(i)\right] \leq \frac{1}{\eta}\mathbb{E}\left[\log\left(\frac{W_{t}}{w_{t}(i_{t}^{*})}\right) - \log\left(\frac{W_{t+1}}{w_{t+1}(i_{t+1}^{*})}\right)\right] \\ &+ \frac{\eta}{2}\mathbb{E}\left[\frac{1}{p_{t}(r)}\sum_{i\in V}q_{t}(i)\left(\sum_{j=t}^{t+\tau_{t}-1}\ell_{j}(i)\right)^{2}\right] + \mathbb{E}[L_{t+1,*} - L_{t,*}] \\ &\Longrightarrow \\ &\mathbb{E}\left[\sum_{i\in V}q_{t}(i)\sum_{j=t}^{t+\mid\tau_{t}\rfloor-1}\ell_{j}(i)\right] \leq \frac{1}{\eta}\mathbb{E}\left[\log\left(\frac{W_{t}}{w_{t}(i_{t}^{*})}\right) - \log\left(\frac{W_{t+1}}{w_{t+1}(i_{t+1}^{*})}\right)\right] \\ &+ \frac{\eta}{2}\mathbb{E}\left[\frac{1}{p_{t}(r)}\sum_{i\in V}q_{t}(i)\tau_{t}\sum_{j=t}^{t+\mid\tau_{t}\rfloor-1}\ell_{j}(i)^{2}\right] + \mathbb{E}[L_{t+1,*} - L_{t,*}] \\ &\Longrightarrow \\ &\mathbb{E}\left[\sum_{i\in V}q_{t}(i)\sum_{j=t}^{t+\mid\tau_{t}\rfloor-1}\ell_{j}(i)\right] \leq \frac{1}{\eta}\mathbb{E}\left[\log\left(\frac{W_{t}}{w_{t}(i_{t}^{*})}\right) - \log\left(\frac{W_{t+1}}{w_{t+1}(i_{t+1}^{*})}\right)\right] \\ &+ \frac{\eta}{2}\mathbb{E}\left[\frac{1}{p_{t}(r)}\sum_{i\in V}q_{t}(i)\tau_{t}\sum_{j=t}^{t+\mid\tau_{t}\rfloor-1}\mathbb{E}[\ell_{j}(i)^{2}|a_{1:t-1}]\right] + \mathbb{E}[L_{t+1,*} - L_{t,*}] \\ &\Longrightarrow \\ &\mathbb{E}\left[\sum_{i\in V}q_{t}(i)\sum_{j=t}^{t+\mid\tau_{t}\rfloor-1}\ell_{j}(i)\right] \leq \frac{1}{\eta}\mathbb{E}\left[\log\left(\frac{W_{t}}{w_{t}(i_{t}^{*})}\right) - \log\left(\frac{W_{t+1}}{w_{t+1}(i_{t+1}^{*})}\right)\right] \\ &+ \frac{\eta}{2}\mathbb{E}\left[\rho\frac{p_{t}(r)^{2}\tau^{2}}{p_{t}(r)}\sum_{i\in V}q_{t}(i)\right] + \mathbb{E}[L_{t+1,*} - L_{t,*}]. \end{split}$$

Notice that $\mathbb{E}[L_{T,*}] = \mathbb{E}[\sum_{t=1}^{T'} \frac{\mathbb{I}(a_t=r)}{p_t(r)} \sum_{j=t}^{t+\lfloor \tau_t \rfloor - 1} \ell_j(i^*)] = \mathbb{E}[\sum_{t=1}^{T'} \sum_{j=t}^{t+\lfloor \tau_t \rfloor - 1} \ell_j(i^*)]$. Summing over t=1 through T and using the fact $\log\left(\frac{W_1}{w_1(i^*)}\right) = \log\left(|V|\right)$ we have

$$\mathbb{E}\left[\sum_{t=1}^{T'} \sum_{i \in V} q_t(i) \sum_{j=t}^{t+\lfloor \tau_t \rfloor - 1} (\ell_j(i) - \ell_j(i^*))\right] \leq \frac{\log(|V|)}{\eta} + \frac{\eta}{2} \tau \mathbb{E}\left[\rho \sum_{t=1}^{T'} p_t(r)\tau\right]$$
$$\leq \frac{\log(|V|)}{\eta} + T\eta\tau\rho,$$

where T' is the random variable equaling the number of mini-batches. The last inequality in the above follows since $\tau_T \in o(T)$ and from our while loop we know that $\sum_{t=1}^{T'-1} \tau_t \leq T$, thus we can bound $\mathbb{E}[\sum_{t=1}^{T'} \tau_t] \leq 2T$. Notice that the LHS in the above inequality is almost equal to the expected regret of our algorithm. We have $q_t(i) \leq p_t(i) - \beta$ and thus the expected regret is bounded

by

$$\mathbb{E}\left[\sum_{t=1}^{T} \ell_t(a_t) - \ell_t(a)\right] \le \frac{\log(|V|)}{\eta} + T\eta\tau\rho + T\beta.$$

Lemma D.2. Algorithm 7 switches between a revealing and a non-revealing action at most $\frac{T}{\tau}$ times in expectation.

Proof. The number of switches can be upper bounded by twice the number of times a_t is equal to r. Thus the expected number of switches is bounded by $\mathbb{E}[\sum_{t=1}^{T'} \mathbb{I}(a_t = r)] = \frac{1}{\tau} \mathbb{E}[\sum_{t=1}^{T'} p_t(r)\tau] = \frac{1}{\tau} \mathbb{E}[\sum_{t=1}^{T'} \tau_t] \leq \frac{2T}{\tau}$.

To finish the proof of Theorem 3.1 we need to verify that the expected regret of Algorithm 7 is the same as the expected regret of Algorithm 1.

Lemma D.3. Algorithm 7 and Algorithm 1 have the same expected regret bound.

Proof. Let $(p_t)_{t=1}^T$ be the sequence of random vectors generated by Algorithm 7 and let $(p_t')_{t=1}^T$ be the sequence of random vectors generated by Algorithm 1. First we show by induction that the distribution of p_t is the same as that of p_t' . The base case is trivial as $p_1 = p_1'$. To see that the induction step holds we just notice that if we condition on p_t either both algorithms update p_{t+1} and p_{t+1}' because action p_t' was sampled, in which case the updates are exactly the same, or both algorithms do not update p_{t+1} , respectively p_{t+1}' . Let p_t' denote the p_t' denote the p_t' and Algorithm 1 respectively. We now show that $\mathbb{E}[\ell_t(a_t)] = \mathbb{E}[\ell_t(a_t')]$. Let p_t' denote the random variable indicating the last time before p_t' in which action p_t' was played by Algorithm 1. Since p_t' is function of p_t' , ..., p_{t-1}' , then p_t' have the same distribution. Now we can write

$$\mathbb{E}[\ell_{t}(a_{t})] = \sum_{j=1}^{t-1} \mathbb{P}(X_{t} = j) \mathbb{E}[\ell_{t}(a_{t})|X_{t} = j] = \sum_{j=1}^{t-1} \mathbb{P}(X_{t} = j) \mathbb{E}[\sum_{i \in V} p_{t}(i)\ell_{t}(i)|X_{t} = j]$$

$$= \sum_{j=1}^{t-1} \mathbb{P}(X_{t} = j) \mathbb{E}[\sum_{i \in V} p_{j+1}(i)\ell_{t}(i)|X_{t} = j]$$

$$= \sum_{j=1}^{t-1} \mathbb{P}(X_{t} = j) \mathbb{E}[\sum_{i \in V} p'_{j+1}(i)\ell_{t}(i)|X'_{t} = j]$$

$$= \sum_{j=1}^{t-1} \mathbb{P}(X'_{t} = j) \mathbb{E}[\ell_{t}(a'_{t})|X'_{t} = j] = \mathbb{E}[\ell_{t}(a'_{t})].$$

Proof of Theorem 3.1. Lemma D.3 together with Theorem D.1 imply the bound

$$\mathbb{E}\left[\sum_{t=1}^{T} \ell_t(a_t) - \ell_t(a)\right] \leq \tilde{O}\left(\sqrt{\rho}T^{2/3}\right).$$

Lemma D.2 together with the fact that Algorithm 1 can only switch between the revealing action and non-revealing actions imply the bound on number of switches.

D.2 Corralling the Star-graph Algorithms

We use a mini-batch version of Algorithm 1 in Agarwal et al. [2016] where each of the base algorithms is Algorithm 1. We note that the greedy algorithm for computing an approximate minimum dominating set gives a natural way to partition the feedback graph G into star graphs. In particular,

whenever the greedy algorithm adds a vertex v to the dominating set, we create a new instance of the star graph algorithm with revealing vertex v and leaf nodes all neighbors of v which have not already been assigned to a star graph algorithm.

Lemma D.4. For any $i \in [|R|]$, Algorithm 3 ensures that:

$$\mathbb{E}\left[\sum_{t=1}^{T} \ell_t(a_t) - \ell_t(a_t^i)\right] \le O\left(\frac{\tau |R| \log (T')}{\eta} + T\eta\right) - \mathbb{E}\left[\frac{\tau \rho_{T',i}}{40\eta \log (T')}\right]$$

Proof. From the proof of Lemma 13 in Agarwal et al. [2016] it follows that for any $i \in [|R|]$

$$\sum_{t=1}^{T'} \langle p_t - e_i, \widehat{\ell}_t \rangle \le O\left(\frac{|R|\log{(T')}}{\eta} + T'\eta\right) + \sum_{t=1}^{T'} \frac{2\widehat{\ell}_t(a_t)}{T'|R|} - \frac{\rho_{T',i}}{40\eta\log{(T')}}.$$

Notice that by construction we have $\mathbb{E}[\widehat{\ell}_t(a_t)] = \sum_{i \in [|R|]} \frac{1}{\tau} \sum_{j=t}^{t+\tau-1} \ell_j(a_j^i) \leq |R|$. Also notice that $\mathbb{E}[\langle p_t, \widehat{\ell}_t \rangle] = \mathbb{E}[\frac{1}{\tau} \sum_{j=t}^{t+\tau-1} \ell_j(a_j)]$ and $\mathbb{E}[\widehat{\ell}_t(i)] = \frac{1}{\tau} \sum_{j=t}^{t+\tau-1} \ell_t(a_j^i)$. These imply

$$\mathbb{E}\left[\sum_{t=1}^{T'} \frac{1}{\tau} \sum_{j=t}^{t+\tau-1} \ell_j(a_j) - \frac{1}{\tau} \sum_{j=t}^{t+\tau-1} \ell_t(a_j^i)\right] \le O\left(\frac{|R| \log{(T')}}{\eta} + T'\eta\right) + \sum_{t=1}^{T'} \frac{2\widehat{\ell}_t(a_t)}{T'|R|} - \frac{\rho_{T',i}}{40\eta \log{(T')}}.$$

Multiplying by τ and using the fact that $T'\tau = T$ finishes the proof.

The following theorem from Agarwal et al. [2016] shows that restarting the *i*-th algorithm in line 16 of Algorithm 3 does not hinder the regret bound by too much.

Theorem D.5 (Theorem 15 [Agarwal et al., 2016]). Suppose a base algorithm B_i is such that if the loss sequence $(\ell_t)_{t=1}^T$ is replaced by $\ell'_t = \rho_t \ell_t$ such that $\mathbb{E}[\ell'_t] = \ell_t$, its regret bound changes from R(T) to $\mathbb{E}[\rho^{\alpha}]R(T)$, where $\rho = \max_{t \leq T} \rho_t$. Let $(a_t^i)_{t \leq T}$ be the action sequence generated by B_i ran under Algorithm 3. Then for any action a in the action set of B_i , it holds that

$$\mathbb{E}\left[\sum_{t=1}^{T} \ell_t'(a_t^i) - \ell_t'(a)\right] \le \frac{2^{\alpha}}{2^{\alpha} - 1} \mathbb{E}[\rho^{\alpha}] R(T).$$

Theorem D.6. Let $\tau = \frac{T^{1/3}}{|R|^{1/4}}$, $\eta = \frac{|R|^{1/4}}{40 \log(T') T^{1/3} c \log(|V|)}$, where c is a constant independent of T, τ , |V| or |R|. For any $a \in V$, Algorithm 3 ensures that:

$$\mathbb{E}\left[\sum_{t=1}^{T} \ell_t(a_t) - \ell_t(a)\right] \leq \tilde{O}\left(\sqrt{|R|}T^{2/3}\right).$$

Further the expected number of switches of the algorithm is bounded by $T^{2/3}|R|^{1/3}$.

Proof of Theorem 3.3. For any action $a \in V$, let i_a be the star-graph algorithm which has a in its actions and let its regret be $R_{i_a}(T)$. Notice that the loss estimators $\ell'_t(i) = \frac{\ell_{t+j}(a_{t+j})}{p_t(i_t)} \mathbb{I}\{i=i_t\}$ we feed the algorithm are such that $\mathbb{E}[\ell'_t(i)^2] \leq \rho_T$. Now Theorem 3.1 implies that the condition of Theorem D.5 is satisfied with $\alpha=1/2$. Thus, Theorem D.5 implies that

$$\mathbb{E}\left[\sum_{t=1}^{T} \ell'_{t}(a_{t}) - \ell'_{t}(a)\right] \leq \sqrt{2}(\sqrt{2} + 1)\mathbb{E}[\rho_{T',i_{a}}^{1/2}]3T^{2/3}\log(|V|).$$

Combining the above with Lemma D.4 we have

$$\mathbb{E}\left[\sum_{t=1}^{T} \ell_{t}(a_{t}) - \ell_{t}(a)\right] \leq O\left(\frac{\tau |R| \log (T')}{\eta} + T\eta\right) - \mathbb{E}\left[\frac{\tau \rho_{T',i_{a}}}{40\eta \log (T')}\right] + 3\sqrt{2}(\sqrt{2} + 1)\mathbb{E}[\rho_{T',i_{a}}^{1/2}]T^{2/3} \log (|V|)$$

Let $c = 3\sqrt{2}(\sqrt{2} + 1)$. We now consider the terms containing ρ_{T',i_a} in the above inequality.

$$c\mathbb{E}[\rho_{T',i_a}^{1/2}]T^{2/3}\log\left(|V|\right) - \mathbb{E}\left[\frac{\tau\rho_{T',i_a}}{40\eta\log\left(T'\right)}\right] = \mathbb{E}\left[\rho_{T',i_a}^{1/2}\left(cT^{2/3}\log\left(|V|\right) - \frac{\tau\rho_{T',i_a}^{1/2}}{40\eta\log\left(T'\right)}\right)\right].$$

Set
$$au = rac{T^{1/3}}{|R|^{1/4}}, \eta = rac{|R|^{1/4}}{40\log(T')T^{1/3}c\log(|V|)}$$
 to get

$$\mathbb{E}\left[\rho_{T',i_a}^{1/2}\left(cT^{2/3}\log\left(|V|\right) - \frac{\tau\rho_{T',i_a}^{1/2}}{40\eta\log\left(T'\right)}\right)\right] = cT^{2/3}\log\left(|V|\right)\mathbb{E}\left[\rho_{T',i_a}^{1/2}\left(1 - \frac{\rho_{T',i_a}^{1/2}}{|R|^{1/2}}\right)\right] \\ \leq c\sqrt{|R|}\log\left(|V|\right)T^{2/3}.$$

Plugging in the the values of η and τ in the rest of the bound finishes the regret bound.

The number of switches is bounded from the fact that Algorithm 3 can switch between star-graph algorithms at most $T^{2/3}|R|^{1/3}$ times and Lemma D.2.

Improving the Domination Number Dependence for General Feedback Graphs

For convenience of the reader we restate the pseudo code for Algorithm 2 below.

Algorithm 8 Algorithm for general feedback graphs

Input: Graph G(V, E), learning rate sequence (η_t) , exploration rate $\beta \in [0, 1]$, maximum mini-

Output: Action sequence $(a_t)_t$.

```
1: Compute an approximate dominating set R
```

2:
$$q_1 \equiv Unif(V), u \equiv Unif(R)$$

3: while
$$\sum_{t} \tau_{t} \leq T \operatorname{do}$$

3: while
$$\sum_{t} \tau_{t} \leq T$$
 do
4: $p_{t} = (1 - \beta)q_{t} + \beta u$.

Draw $i \sim p_t$, set $\tau_t = p_t(r_i)\tau$, where r_i is the dominating vertex for i and set $a_t = i$.

6: **if**
$$a_{t-1} \notin R$$
 and $a_t \notin R$ **then**

7: Set
$$a_t = a_{t-1}$$

8: end if

Play a_t for the next $\lfloor \tau_t \rfloor$ iterations. 9:

10:

$$\widehat{\ell}_t(i) = \sum_{j=t}^{t+\lfloor \tau_t \rfloor - 1} \mathbb{I}(a_t = r_i) \frac{\ell_j(i)}{p_t(r_i)}.$$

11: For all
$$i \in V$$
, $q_{t+1}(i) = \frac{q_t(i) \exp\left(-\eta_t \widehat{\ell}_t(i)\right)}{\sum_{j \in V} q_t(j) \exp\left(-\eta_t \widehat{\ell}_t(j)\right)}$.

t = t + 1. 12:

13: end while

Theorem D.7. For any $\beta \geq \frac{|R|}{\tau}$ The expected regret of Algorithm 2 is

$$\frac{\log(|V|)}{\eta} + 2\eta\tau T + \beta T.$$

Further, if the algorithm is augmented similar to Algorithm 7, then it will switch between actions at most $\frac{2T|R|}{\tau}$ times.

Proof of Theorem 3.2. First note that because of the condition $\beta \geq \frac{|R|}{\tau}$ each of the mini-batches $\lfloor \tau_t \rfloor$ is at least 1, since for any $r \in R$ we have $p_t(r) \geq \frac{\beta}{|R|} \geq \frac{1}{\tau}$, and thus the algorithm will terminate in at most 2T iterations. Next, similarly to Lemma D.3, we can analyze the regret of Algorithm 2 by removing lines 6 and 7 when bounding the cumulative loss of the algorithm and then use lines 6 and 7 to guarantee that the algorithm does not switch too often. Let $w_{t+1}(i) = w_t(i) \exp\left(-\eta_t \sum_{j=t}^{t+\lfloor \tau_t \rfloor - 1} \mathbb{I}(a_t = r_i) \frac{\ell_j(i)}{p_t(r_i)}\right)$ and $W_t = \sum_{i \in V} w_t(i)$, so that $q_t(i) = \frac{w_t(i)}{W_t}$. Let V_r be the subset of actions dominated by the vertex r. Let i_t^* be the best action at time t and let $L_{t,*} = \sum_{s=1}^t \widehat{\ell}_s(i_t^*)$. We consider the difference $\log\left(\frac{W_{t+1}}{w_{t+1}(i_{t+1}^*)}\right) - \log\left(\frac{W_t}{w_t(i_t^*)}\right)$.

$$\log\left(\frac{W_{t+1}}{w_{t+1}(i_{t+1}^*)}\right) - \log\left(\frac{W_t}{w_t(i_t^*)}\right) = \eta_t(L_{t+1,*} - L_{t,*})$$

$$+ \log\left(\sum_{r \in R} \sum_{i \in V_r} q_t(i) \exp\left(-\eta_t \sum_{j=t}^{t+\lfloor \tau_t \rfloor - 1} \mathbb{I}(a_t = r_i) \frac{\ell_j(i)}{p_t(r_i)}\right)\right)$$

$$\leq \eta_t(L_{t+1,*} - L_{t,*}) - 1$$

$$+ \sum_{r \in R} \sum_{i \in V_r} q_t(i) \exp\left(-\eta_t \sum_{j=t}^{t+\lfloor \tau_t \rfloor - 1} \mathbb{I}(a_t = r_i) \frac{\ell_j(i)}{p_t(r_i)}\right)$$

$$\leq \eta_t(L_{t+1,*} - L_{t,*}) - \eta_t \sum_{r \in R} \sum_{i \in V_r} q_t(i) \sum_{j=t}^{t+\lfloor \tau_t \rfloor - 1} \mathbb{I}(a_t = r_i) \frac{\ell_j(i)}{p_t(r_i)}$$

$$+ \frac{\eta_t^2}{2} \sum_{r \in R} \sum_{i \in V_r} q_t(i) \left(\sum_{j=t}^{t+\tau_t - 1} \mathbb{I}(a_t = r) \frac{\ell_j(i)}{p_t(r)}\right)^2,$$

where the first inequality follows from the fact that $\log{(()x)} \le x-1$ for all $x \ge 0$ and the second inequality follows from the fact that $e^{-x} \le 1-x+x^2/2$, for all $x \ge 0$. Set $\eta_t = \eta$ and divide both sides by η . Shuffling terms around, taking expectation and noting that if one drops the floor function from the quadratic term it will only get larger we arrive at the following

$$\mathbb{E}\left[\sum_{r \in R} \sum_{i \in V_r} q_t(i) \sum_{j=t}^{t+\lfloor \tau_t \rfloor - 1} \mathbb{I}(a_t = r) \frac{\ell_j(i)}{p_t(r)} + L_{t+1,*} - L_{t,*}\right] \\
\leq \frac{1}{\eta} \mathbb{E}\left[\log\left(\frac{W_t}{w_t(i_{r^*}^*)}\right) - \log\left(\frac{W_{t+1}}{w_{t+1}(i_{r^*}^*)}\right)\right] \\
+ \frac{\eta}{2} \mathbb{E}\left[\sum_{r \in R} \sum_{i \in V_r} q_t(i) \left(\sum_{j=t}^{t+\tau_t - 1} \mathbb{I}(a_t = r) \frac{\ell_j(i)}{p_t(r)}\right)^2\right].$$
(1)

Consider the term on the LHS.

$$\mathbb{E}\left[\sum_{r \in R} \sum_{i \in V_r} q_t(i) \sum_{j=t}^{t + \lfloor \tau_t \rfloor - 1} \mathbb{I}(a_t = r) \frac{\ell_j(i)}{p_t(r)} + L_{t+1,*} - L_{t,*}\right]$$

$$= \mathbb{E}\left[\sum_{r \in R} \sum_{i \in V_r} q_t(i) \sum_{j=t}^{t + \lfloor \tau_t \rfloor - 1} \ell_j(i) + L_{t+1,*} - L_{t,*}\right],$$

where in the last inequality we used that $\ell_j(i) \leq 1$ for all $i \in V$. Now we consider the second term on the RHS of the inequality.

$$\begin{split} & \mathbb{E}\left[\sum_{r \in R} \sum_{i \in V_r} q_t(i) \left(\sum_{j=t}^{t+\tau_t-1} \mathbb{I}(a_t = r) \frac{\ell_j(i)}{p_t(r)}\right)^2\right] \\ = & \mathbb{E}\left[\sum_{r \in R} \sum_{i \in V_r} q_t(i) \mathbb{E}\left[\frac{\mathbb{I}(a_t = r)}{p_t(r)^2} \left(\sum_{j=t}^{t+\tau_t-1} \ell_j(i)\right)^2 |a_{1:t-1}\right]\right] \\ \leq & \mathbb{E}\left[\sum_{r \in R} \sum_{i \in V} q_t(i) \mathbb{E}\left[\frac{\mathbb{I}(a_t = r)}{p_t(r)^2} \tau_t^2 |a_{1:t-1}\right]\right] \end{split}$$

Consider the term $\mathbb{E}\left[\frac{\mathbb{I}(a_t=r)}{p_t(r)^2}\tau_t^2|a_{1:t-1}\right]$. We have $a_t=r$ with probability $p_t(r)$ and so $\tau_t=p_t(r)\tau$. Otherwise we have $\frac{\mathbb{I}(a_t=r)}{p_t(r)^2}\tau_t^2=0$. Thus the RHS is bounded by

$$\mathbb{E}\left[\sum_{r \in R} \sum_{i \in V_r} q_t(i) \left(\sum_{j=t}^{t+\tau_t-1} \mathbb{I}(a_t = r) \frac{\ell_j(i)}{p_t(r)}\right)^2\right]$$

$$\leq \mathbb{E}\left[\sum_{r \in R} \sum_{i \in V_r} q_t(i) \mathbb{E}\left[\frac{\mathbb{I}(a_t = r)}{p_t(r)^2} \tau_t^2 | a_{1:t-1}\right]\right] = \mathbb{E}\left[\sum_{r \in R} \sum_{i \in V_r} q_t(i) p_t(r) \tau^2\right]$$

$$= \tau \mathbb{E}\left[\sum_{r \in R} p_t(r) \tau \mathbb{P}\left[\tau_t = p_t(r)\tau\right]\right] = \tau \mathbb{E}[\tau_t].$$

Summing the LHS and RHS of Equation 1 and using our respective bounds, we get:

$$\mathbb{E}\left[\sum_{t=1}^{T'} \sum_{r \in R} \sum_{i \in V_r} q_t(i) \sum_{j=t}^{t+\lfloor \tau_t \rfloor - 1} \ell_j(i) - \sum_{j=t}^{t+\lfloor \tau_t \rfloor - 1} \ell_j(i_{r^*}^*)\right]$$

$$\leq \frac{\log(|V|)}{\eta} + \frac{\eta}{2} \tau \mathbb{E}\left[\sum_{t=1}^{T'} \tau_t\right] \leq \frac{\log(|V|)}{\eta} + \eta \tau T.$$

Next we notice that the LHS is almost the expected regret of the algorithm, except we need to replace $q_t(i)$ by $p_t(i)$. This is done at the cost of an additional βT term, since $q_t(r) \leq p_t(r) - \frac{\beta}{|R|}$ for $r \in R$. Finally we upper bound the number of times the algorithm switches by the number of times it samples a revealing arm which is equal to $\mathbb{E}\left[\sum_{t=1}^{T'}\sum_{r\in R}\mathbb{I}(a_t=r)\right]$. To bound this term we do the following

$$2T \geq \mathbb{E}\left[\sum_{t=1}^{T'} \tau_t\right] = \mathbb{E}\left[\sum_{t=1}^{T'} \mathbb{E}\left[\tau_t \middle| p_t\right]\right] = \mathbb{E}\left[\sum_{t=1}^{T'} \sum_{r \in R} p_t(r) \tau \sum_{i \in V_r} p_t(i)\right]$$

$$\geq \mathbb{E}\left[\sum_{t=1}^{T'} \sum_{r \in R} \tau p_t(r)^2\right] = \tau \mathbb{E}\left[\sum_{t=1}^{T'} \sum_{r \in R} p_t(r)^2\right] \geq \frac{\tau}{|R|} \mathbb{E}\left[\sum_{t=1}^{T'} \left(\sum_{r \in R} p_t(r)\right)^2\right]$$

$$\geq \frac{\tau}{|R|} \mathbb{E}\left[\sum_{t=1}^{T'} \left(\mathbb{E}\left[\sum_{r \in R} p_t(r) \middle| a_{1:(t-1)}\right]\right)^2\right] = \frac{\tau}{|R|} \mathbb{E}\left[\sum_{t=1}^{T'} \left(\sum_{r \in R} \mathbb{I}(a_t = r)\right)^2\right]$$

$$= \frac{\tau}{|R|} \mathbb{E}\left[\sum_{t=1}^{T'} \sum_{r \in R} \mathbb{I}(a_t = r)\right],$$

where the second inequality follows from the fact that $\sum_{i \in V_r} p_t(i) \ge p_t(r)$, the third inequality follows from the fact that $(\sum_{r \in R} p_t(r))^2 \le |R| \sum_{r \in R} p_t(r)^2$ and the fourth inequality follows from Jensen's inequality for conditional expectations.

E Policy Regret Bounds

In this section we assume that we are provided with a feedback graph for losses with memory m. We restrict the feedback graph to only have vertices for repeated m-tuples of actions in V. In particular we can only observe additional feedback for losses of the type $\ell_t(a,a,\ldots,a)$, where $a\in V$. The algorithm for this setting is based on Algorithm 2. The feedback graph we provide to our policy regret algorithm is the same as for the m-memory bounded losses, however, each m-tuple vertex is replaced by a copy of a single action e.g. the vertex (a,\ldots,a) is replaced by a. Next we split the stream of T losses into mini-batches of size m such that $\widehat{\ell}_t(\cdot) = \frac{1}{m} \sum_{j=1}^m \ell_{(t-1)m+j}(\cdot)$. Now we

would simply feed the sequence $(\widehat{\ell}_t)_{t=1}^{T/m}$ to Algorithm 2 if it were not for the constraint on the additional feedback. Suppose that between the t-th mini-batch and the t+1-st mini-batch Algorithm 2 decides to switch actions so that $a_t \neq a_{t+1}$. In this case no additional feedback is available for $\widehat{\ell}_{t+1}(a_{t+1})$ and the algorithm can not proceed as normal. To fix this minor problem, the provided feedback to Algorithm 2 is that the loss of action a_{t+1} was 0 and all actions adjacent to a_{t+1} also incurred 0 loss. This modification can not occur more times than the number of switches Algorithm 2 does. Since the expected number of switches is bounded by $O(\gamma(G)^{1/3}T^{2/3})$, intuitively the modification becomes benign to the total expected regret. Pseudocode for the above algorithm can be found in Algorithm 5.

Algorithm 9 Policy regret with side observations

Input: Feedback graph G(V, E), learning rate η , mini-batch size τ , where η and τ are set as in Theorem 3.3.

Output: Action sequence $(a_t)_t$.

- 1: Transform feedback graph G from m-tuples to actions and initialize Algorithm 2.
- 2: **for** t = 1, ..., T/m **do**
- 3: Sample action a_t from p_t generated by Algorithm 2 and play it for the next m rounds.
- 4: **if** $a_{t-1} == a_t$ **then**
- 5: Observe mini-batched loss $\widehat{\ell}_t(a_t) = \frac{1}{m} \sum_{j=1}^m \ell_{(t-1)m+j}(a_t)$ and additional side observations. Feed mini-batched loss and additional side observations to Algorithm 2.
- 6: else
- 7: Set $\hat{\ell}_t(a_t) = 0$ and set additional feedback losses to 0. Feed losses to Algorithm 2.
- 8: **end if**
- 9: end for

Theorem E.1. The expected policy regret of Algorithm 5 is bounded by $\tilde{O}(m^{1/3}\gamma(G)^{1/3}T^{2/3})$.

Proof of Theorem 4.1. Theorem 3.2 guarantees that

$$\mathbb{E}\left[\sum_{t=1}^{T/m} \widehat{\ell}_t(a_t) - \sum_{t=1}^{T/m} \widehat{\ell}_t(a)\right] \leq \widetilde{O}\left(\gamma(G)^{1/3} (T/m)^{2/3}\right),$$

for any action a. On the other hand we have

$$\mathbb{E}\left[\sum_{t=1}^{T/m} \widehat{\ell}_t(a_t) - \sum_{t=1}^{T/m} \widehat{\ell}_t(a)\right] \leq \mathbb{E}\left[\sum_{t=1}^{T/m} \widehat{\ell}_t(a_t) - \sum_{t=1}^{T/m} \frac{1}{m} \sum_{j=1}^m \ell_{(t-1)m+j}(a)\right]$$

$$= \mathbb{E}\left[\sum_{t=1}^{T/m} \frac{1}{m} \sum_{j=1}^m \ell_{(t-1)m+j}(a_t) - \sum_{t=1}^{T/m} \frac{1}{m} \sum_{j=1}^m \ell_{(t-1)m+j}(a) - \sum_{t=1}^{T/m} \mathbb{I}(a_{t-1} \neq a_t) \frac{1}{m} \sum_{j=1}^m \ell_{(t-1)m+j}(a_t)\right].$$

Combined with the regret bound, the above implies

$$\frac{1}{m}\mathbb{E}[R(T)] \le \tilde{O}\left(\gamma(G)^{1/3}(T/m)^{2/3}\right) + \mathbb{E}\left[\sum_{t=1}^{T/m} \mathbb{I}(a_{t-1} \ne a_t)\right]. \tag{2}$$

The second term in the right hand side bounded by the number of switches bound in Theorem 3.3 as

$$\mathbb{E}\left[\sum_{t=1}^{T/m} \mathbb{I}(a_{t-1} \neq a_t)\right] \leq \tilde{O}(\gamma(G)^{1/3} (T/m)^{2/3}).$$

Multiplying Inequality 2 by m on both sides finishes the proof.

F Lower Bound for Non-complete Graphs

Before proceeding with the proof of Theorem 5.1, we introduce the stochastic process defined in Dekel et al. [2014].

Stochastic process definition: We denote by $\xi_{1:T}$ a sequence of i.i.d. zero-mean Gaussian random variables with variance σ^2 and $\rho: [T] \to \{0\} \bigcup [T]$ the parent function, which assigns to $t \in [T]$ a parent $\rho(t) \in [T]$ with $\rho(t) < t$. The stochastic process W_t associated with $\rho(t)$ is defined as

$$W_0 = 0$$

$$W_t = W_{\rho(t)} + \xi_t.$$
(3)

The set of ancestors of t is the set $\rho^*(t) = \rho^*(\rho(t)) \bigcup \{\rho(t)\}$ with $\rho^*(0) = \{\}$. The depth of ρ is $d(\rho) = \max_{t \in [T]} |\rho^*(t)|$. The cut of ρ is $cut(t) = \{s \in [T] : \rho(s) < t \le s\}$ i.e. the set of rounds which are separated from their parent by t. The width of ρ is defined as $\omega(\rho) = \max_{t \in [T]} |cut(t)|$. The specific random walk which Dekel et al. [2014] consider has both depth and width logarithmic in T. In particular the parent function is defined as

$$\rho(t) = t - 2^{\delta(t)}, \text{ where }, \delta(t) = \max\{i \ge 0 : t \equiv 0 \text{ mod } 2^i\}$$

$$\tag{4}$$

Let us consider two examples of a stochastic processes defined by Equation 3. The first one is just setting $\rho(t)=0$, so that W_t is just a standard Gaussian variable. The width of this process is just T and its depth is 1. While we have good concentration guarantees over the maximum value of W_t uniformly over all $t\in [T]$, which is important for controlling the losses, it is very easy to gain information about actions 1 and 2 without switching. Indeed one can just first play 1 for a sufficient number of iteration and then play 2 for fixed number of iterations to be able, with high probability, to distinguish between the two losses. Now consider a Gaussian random walk where $\rho(t)=t-1$. In this case the cut is 1 but the depth is T. It turns out that to distinguish between two processes with small width, we require that we observe both the processes at the same time (or times differing by a small amount). This is intuitively because of the large drift of the process that occurs between W_t and W_{t+k} . We note that the simple Gaussian walk is not a good process for the losses, since its depth is too large for us to be able to control the size of the (unclipped) losses.

The feedback graph we work for the reset of this section is G(V, E), where $V = \{1, 2, 3\}$ and $E = \{(1, 3), (2, 3), (1, 1), (2, 2), (3, 3)\}$ (see Figure 2).

Constructing the losses: We consider the following adversarial sequence of losses. First sample an action uniformly at random from $\{1,2\}$. WLOG we condition on the event that the sampled action is 1. Next set $\ell_t(3) = 1$, $\ell_t(2) = clip(W_t + \frac{1}{2})$, $\ell_t(1) = clip(W_t + \frac{1}{2} - \epsilon)$, where $clip(\alpha) = \min\{\max\{\alpha,0\},1\}$. The intuition behind our lower bound is very simple and holds for a general feedback graph. It is as follows: if we do not have a complete feedback graph then there are at least two actions which do not tell us anything about each other. We leverage this by selecting one of the two actions uniformly at random to be the *best* action. If we play an action which is not 1 or 2 we incur constant regret in that turn but we can gain information about the losses of both 1 and 2. If we play 2, then we do not learn anything about 1 and if we play 1 we do not learn anything about 2. In these two cases the per round regret incurred is ϵ , however, because of the loss construction, we need to switch between these actions to be able to distinguish them and thus we will incur regret from switching. Overall the loss construction together with the result in Dekel et al. [2014] implies that to distinguish between 1 and 2 we need to observe the losses of both actions at the same time or switch between them at least $\tilde{\Omega}(T^{2/3})$ rounds. This is what we formally argue below.

Let Y_t be the observed loss vector associated with the action at time t, a_t , i.e. if $a_t=2$ then $Y_t=W_t+\frac{1}{2}$, if $a_t=1$ then $Y_t=W_t+\frac{1}{2}-\epsilon$ and if $a_t=3$ then $Y_t=\begin{pmatrix} W_t+\frac{1}{2}\\W_t+\frac{1}{2}-\epsilon \end{pmatrix}$. We let $Y_t=0$ be the probability measure on the σ -field $\mathcal F$ generated by $\{Y_t\}_{t=0}^T$. Let $\mathcal G_0$ be the probability measure on the same σ -field if $\ell_t(1)=\ell_t(2)=clip(W_t+\frac{1}{2})$ i.e. there is no best action. In this case $Y_t=W_t+\frac{1}{2}$ for $a_t=1$ or $a_t=2$ and $Y_t=\begin{pmatrix} W_t+\frac{1}{2}\\W_t+\frac{1}{2} \end{pmatrix}$ if $a_t=2$. Denote by $d_{\mathrm{TV}}^{\mathcal F}(\mathcal G_0,\mathcal G_1)$ the total variational distance between $\mathcal G_0$ and $\mathcal G_1$ on the σ -field $\mathcal F$. Let

Denote by $d_{TV}^{\sigma}(Q_0, Q_1)$ the total variational distance between Q_0 and Q_1 on the σ -field \mathcal{F} . Let $D_{KL}(Q_0||Q_1)$ be the KL-divergence between Q_0 and Q_1 . We now show that a sufficiently large number of switches between actions 1 and 2 or choosing action 3 is required to distinguish between Q_0 and Q_1 . As it was discussed above, the width of the process plays an important role, which is clarified by the lemma below. It essentially is an upper bound on the number of switches required to distinguish between Q_0 and Q_1 .

Lemma F.1. Let M be the number of times the player's strategy switched between actions 1 and 2. Let N be the number of times the payer chose to play action 3. Then $d_{TV}^{\mathcal{F}}(\mathcal{Q}_0, \mathcal{Q}_1) \leq \frac{\epsilon}{2\sigma} \sqrt{\omega(\rho)\mathbb{E}_{\mathcal{Q}_0}[M+N]}$.

Proof. Let $Y_{0:t}$ denote (Y_0, Y_1, \ldots, Y_t) and whenever Y_t is a vector, let $Y_t(i)$ be its i-th coordinate. We assume that the player is deterministic. By Yao's minimax principle this is without loss of generality. Thus we have that a_t is a deterministic function of $Y_{0:t-1}$. Using the chain rule for relative entropy and by the construction of W_t , we have:

$$D_{KL}\left(\mathcal{Q}_{0}(Y_{0:T})||\mathcal{Q}_{1}(Y_{0:T})\right) = D_{KL}\left(\mathcal{Q}_{0}(Y_{0})||\mathcal{Q}_{1}(Y_{1})\right) + \sum_{t=1}^{T} D_{KL}\left(\mathcal{Q}_{0}(Y_{t}|Y_{\rho*(t)})||\mathcal{Q}_{1}(Y_{t}|Y_{\rho*(t)})\right).$$

Let us consider the term $D_{\mathrm{KL}}\left(\mathcal{Q}_0(Y_t|Y_{\rho*(t)})||\mathcal{Q}_1(Y_t|Y_{\rho*(t)})\right)$. First assume that $a_t=a_{\rho(t)}\neq 3$. Then $Y_t=\mathcal{N}(Y_{\rho(t)},\sigma^2)$ under both \mathcal{Q}_0 and \mathcal{Q}_1 . Next consider the case when $a_t=a_{\rho(t)}=3$. In this case $Y_t=\mathcal{N}\left(\begin{pmatrix} Y_{\rho(t)}(2) \\ Y_{\rho(t)}(2) \end{pmatrix},\sigma^2\mathrm{I}_2\right)$ under \mathcal{Q}_0 and $Y_t=\mathcal{N}\left(\begin{pmatrix} Y_{\rho(t)}(2)-\epsilon \\ Y_{\rho(t)}(2) \end{pmatrix},\sigma^2\mathrm{I}_2\right)$ under \mathcal{Q}_1 . If $a_t\neq a_{\rho(t)}$ we have 6 options:

1.
$$a_{\rho(t)} = 3$$

- (a) $a_t = 1$, in this case $Y_t = \mathcal{N}(Y_{\rho(t)}(2), \sigma^2)$ under Q_0 and $Y_t = \mathcal{N}(Y_{\rho(t)}(2) \epsilon, \sigma^2)$ under Q_1 :
- (b) $a_t=2$ in this case $Y_t=\mathcal{N}(Y_{\rho(t)}(2),\sigma^2)$ under \mathcal{Q}_0 and $Y_t=\mathcal{N}(Y_{\rho(t)}(2),\sigma^2)$ under \mathcal{Q}_1 ;

2.
$$a_{\rho(t)} = 1$$

(a)
$$a_t = 3$$
, in this case $Y_t = \mathcal{N}\left(\begin{pmatrix} Y_{\rho(t)} \\ Y_{\rho(t)} \end{pmatrix}, \sigma^2 \mathbf{I}_2\right)$ under \mathcal{Q}_0 and $Y_t = \mathcal{N}\left(\begin{pmatrix} Y_{\rho(t)} \\ Y_{\rho(t)} + \epsilon \end{pmatrix}, \sigma^2 \mathbf{I}_2\right)$ under \mathcal{Q}_1 ;

(b)
$$a_t = 2$$
 in this case $Y_t = \mathcal{N}(Y_{\rho(t)}, \sigma^2)$ under \mathcal{Q}_0 and $Y_t = \mathcal{N}(Y_{\rho(t)} + \epsilon, \sigma^2)$ under \mathcal{Q}_1 ;

3.
$$a_{\rho(t)} = 2$$

(a)
$$a_t = 3$$
, in this case $Y_t = \mathcal{N}\left(\begin{pmatrix} Y_{\rho(t)} \\ Y_{\rho(t)} \end{pmatrix}, \sigma^2 \mathbf{I}_2\right)$ under \mathcal{Q}_0 and $Y_t = \mathcal{N}\left(\begin{pmatrix} Y_{\rho(t)} - \epsilon \\ Y_{\rho(t)} \end{pmatrix}, \sigma^2 \mathbf{I}_2\right)$ under \mathcal{Q}_1 ;

(b)
$$a_t=1$$
 in this case $Y_t=\mathcal{N}(Y_{\rho(t)},\sigma^2)$ under \mathcal{Q}_0 and $Y_t=\mathcal{N}(Y_{\rho(t)}-\epsilon,\sigma^2)$ under \mathcal{Q}_1 .

Thus we have

$$\begin{split} \mathrm{D_{KL}}\left(\mathcal{Q}_{0}(Y_{t}|Y_{\rho*(t)})||\mathcal{Q}_{1}(Y_{t}|Y_{\rho*(t)})\right) &= \mathcal{Q}_{0}(a_{t} = a_{\rho(t)} = 3)\mathrm{D_{KL}}\left(\mathcal{N}(0,\sigma^{2})||\mathcal{N}(-\epsilon,\sigma^{2})\right) \\ &+ \mathcal{Q}_{0}(a_{\rho(t)=3},a_{t} = 1)\mathrm{D_{KL}}\left(\mathcal{N}(0,\sigma^{2})||\mathcal{N}(\epsilon,\sigma^{2})\right) \\ &+ \mathcal{Q}_{0}(a_{\rho(t)=1},a_{t} = 3)\mathrm{D_{KL}}\left(\mathcal{N}(0,\sigma^{2})||\mathcal{N}(\epsilon,\sigma^{2})\right) \\ &+ \mathcal{Q}_{0}(a_{\rho(t)=1},a_{t} = 2)\mathrm{D_{KL}}\left(\mathcal{N}(0,\sigma^{2})||\mathcal{N}(\epsilon,\sigma^{2})\right) \\ &+ \mathcal{Q}_{0}(a_{\rho(t)=2},a_{t} = 3)\mathrm{D_{KL}}\left(\mathcal{N}(0,\sigma^{2})||\mathcal{N}(-\epsilon,\sigma^{2})\right) \\ &+ \mathcal{Q}_{0}(a_{\rho(t)=2},a_{t} = 1)\mathrm{D_{KL}}\left(\mathcal{N}(0,\sigma^{2})||\mathcal{N}(-\epsilon,\sigma^{2})\right) \\ &= \frac{\epsilon^{2}}{2\sigma^{2}}\mathcal{Q}_{0}(A_{t}), \end{split}$$

where A_t is the event that either action 3 was played at round t or there were odd number of switches between actions 1 and 2. Let N denote the random number of times action 3 was played and let M

denote the random number of switches between action 1 and action 2. Let $S_{1:M}$ denote the random sequence of times during which there was a switch. Then we have

$$\sum_{t=1}^{T} \mathbb{1}_{A_t} \le \sum_{r=1}^{M} \sum_{t \in \text{cut}(S_r)} \mathbb{1}_{A_t} + N \le \omega(\rho)(M+N),$$

where $\operatorname{cut}(t)$ and $\omega(\rho)$ are defined in Dekel et al. [2014]. Thus

$$D_{\mathrm{KL}}\left(\mathcal{Q}_0(Y_t|Y_{\rho*(t)})||\mathcal{Q}_1(Y_t|Y_{\rho*(t)})\right) \le \frac{\epsilon^2 \omega(\rho)}{2\sigma^2} \mathbb{E}_{\mathcal{Q}_0}[M+N].$$

Pinsker's inequality that $d_{\text{TV}}^{\mathcal{F}}(\mathcal{Q}_0, \mathcal{Q}_1) \leq \frac{\epsilon}{2\sigma} \sqrt{\omega(\rho)\mathbb{E}_{\mathcal{Q}_0}[M+N]}$

Next we show that, because of the depth of the random walk, we are able to say that with high probability most of the non-clipped losses will be equal to the clipped losses. The implications of this result are two-fold. First the regret incurred on the non-clipped versions is close to the regret incurred on the clipped version. Secondly, we are able to say that loss of action 3 is worse by a constant from the losses of actions 1 and 2 often enough, so that we also incur constant regret when playing action 3 as compared to the other two actions. Let ℓ_t' denote the non-clipped version of ℓ_t and define

$$R' = \sum_{t=1}^{T} \ell'_{t}(a_{t}) + M - \min_{a \in \mathcal{A}} \sum_{t=1}^{T} \ell'_{t}(a)$$

$$R = \sum_{t=1}^{T} \ell_t(a_t) + M - \min_{a \in \mathcal{A}} \sum_{t=1}^{T} \ell_t(a)$$

Lemma 4 in Dekel et al. [2014] compares R' to R

Lemma F.2. For $T \geq 6$, $\mathbb{E}[R] \geq \mathbb{E}[R'] - \epsilon T/6$.

We now lower bound $\mathbb{E}[R']$.

Lemma F.3. Let Q_2 be the conditional distribution induced by sampling the best action to be equal to 2. Then

$$\mathbb{E}[R'] \ge \frac{\epsilon T}{2} - \frac{\epsilon T}{2} (d_{TV}^{\mathcal{F}}(\mathcal{Q}_0, \mathcal{Q}_1) + d_{TV}^{\mathcal{F}}(\mathcal{Q}_0, \mathcal{Q}_2)) + \mathbb{E}\left[M + \frac{N}{7}\right]$$

Proof. First let us consider the amount of regret the player incurs for picking action 3 N times. To do this we consider the number of times $1/2 + W_t > 5/6$. The expected number of times this occurs is

$$\mathbb{E}\sum_{t=1}^{T} \mathbb{I}(1/2 + W_t > 5/6) \le \sum_{t=1}^{T} \mathbb{P}\left(|W_t| + \frac{1}{2} \ge \frac{5}{6}\right) \le \sum_{t=1}^{T} e^{-\frac{1}{d(\rho)\sigma^2}} \le \sum_{t=1}^{T} e^{-\frac{9\log(T)}{2}} \le 1.$$

Thus in expectation the regret for picking action 2 N times is at least $(1/6+\epsilon)(N-1)$. Since we choose $\epsilon = \tilde{\Theta}(T^{-1/3})$, for sufficiently large T we have that in expectation the regret for picking action 3 N times is at least (N-1)/6. Let χ denote the uniform random variable over actions $\{1,2\}$, which picks the best action in the beginning of the game. Denote by B_i the number of times action i was played. Then $\mathbb{E}[R'] \geq \mathbb{E}[\epsilon(T-N-B_\chi)+M+(N-1)/6]$ (this is a lower bound since M only tracks the switches between actions 1 and 2, so the switches to and from action 2 are left out). Thus we have

$$\mathbb{E}[R'] = \frac{\mathbb{E}[\epsilon(T - N - B_1) + M + (N - 1)/6|\chi = 1] + \mathbb{E}[\epsilon(T - N - B_2) + M + (N - 1)/6|\chi = 2]}{2}$$

$$= \epsilon T - \frac{\epsilon}{2} \left(\mathbb{E}_{\mathcal{Q}_1}[B_1] + \mathbb{E}_{\mathcal{Q}_2}[B_0] \right) + \mathbb{E}\left[M + \frac{N - 1}{6} - \epsilon N \right].$$

Since $\epsilon = \tilde{\Theta}(T^{-1/3})$ we have $\frac{N-1}{6} - \epsilon N \leq \frac{N}{7}$. Consider $\mathbb{E}_{\mathcal{Q}_1}[B_1]$, we have

$$\mathbb{E}_{Q_1}[B_1] - \mathbb{E}_{Q_0}[B_1] = \sum_{t=1}^{T} (Q_1(a_t = 1) - Q_0(a_t = 1)) \le Td_{TV}^{\mathcal{F}}(Q_0, Q_1).$$

A similar inequality holds for $\mathbb{E}_{\mathcal{Q}_2}[N_0]$ and thus we get

$$\mathbb{E}_{\mathcal{Q}_1}[B_1] + \mathbb{E}_{\mathcal{Q}_2}[B_0] \leq T(d_{\mathsf{TV}}^{\mathcal{F}}(\mathcal{Q}_0, \mathcal{Q}_1) + d_{\mathsf{TV}}^{\mathcal{F}}(\mathcal{Q}_0, \mathcal{Q}_2)) + \mathbb{E}_{\mathcal{Q}_0}[B_0 + B_1]$$
$$\leq T(d_{\mathsf{TV}}^{\mathcal{F}}(\mathcal{Q}_0, \mathcal{Q}_1) + d_{\mathsf{TV}}^{\mathcal{F}}(\mathcal{Q}_0, \mathcal{Q}_2)) + T - \mathbb{E}_{\mathcal{Q}_0}[N].$$

The above implies

$$\mathbb{E}[R'] \geq \frac{\epsilon T}{2} - \frac{\epsilon T}{2} (\mathrm{d}_{\mathsf{TV}}^{\mathcal{F}} (\mathcal{Q}_0, \mathcal{Q}_1) + \mathrm{d}_{\mathsf{TV}}^{\mathcal{F}} (\mathcal{Q}_0, \mathcal{Q}_2)) + \mathbb{E}\left[M + \frac{N}{7}\right] + \frac{\epsilon}{2} \mathbb{E}_{\mathcal{Q}_0}[N].$$

Putting the above two lemmas together, we are able to show the following result.

Theorem F.4. For any non-complete feedback graph G, there exists a sequence of losses on which any algorithm A in the informed setting incurs expected regret at least

$$R_T(\mathcal{A}) \ge \Omega\left(\frac{T^{2/3}}{\log(T)}\right).$$

Proof of Theorem 5.1. First assume that the event $M+N/7>\epsilon T$ does not occur on losses generated from \mathcal{Q}_0 or \mathcal{Q}_i . This implies $\mathcal{Q}_0(M+N/7>\epsilon T)=\mathcal{Q}_i(M+N/7>\epsilon T)=0$. Then

$$\begin{split} \mathbb{E}_{\mathcal{Q}_0}[M+N/7] - \mathbb{E}[M+N/7] &= \frac{\mathbb{E}_{\mathcal{Q}_0}[M+N/7] - \mathbb{E}_{\mathcal{Q}_1}[M+N/7] + \mathbb{E}_{\mathcal{Q}_0}[M+N/7] - \mathbb{E}_{\mathcal{Q}_2}[M+N/7]}{2} \\ &\leq \frac{\epsilon T}{2} (\mathrm{d}_{\mathsf{TV}}^{\mathcal{F}}(\mathcal{Q}_0, \mathcal{Q}_1) + \mathrm{d}_{\mathsf{TV}}^{\mathcal{F}}(\mathcal{Q}_0, \mathcal{Q}_2)). \end{split}$$

The above, together with Lemma F.3 implies

$$\mathbb{E}[R'] \ge \frac{\epsilon T}{2} - \epsilon T(d_{\mathsf{TV}}^{\mathcal{F}}(\mathcal{Q}_0, \mathcal{Q}_1) + d_{\mathsf{TV}}^{\mathcal{F}}(\mathcal{Q}_0, \mathcal{Q}_2)) + \mathbb{E}_{\mathcal{Q}_0} \left[M + \frac{N}{7} \right].$$

Applying Lemma F.2 now gives

$$\mathbb{E}[R] \geq \frac{\epsilon T}{3} - \epsilon T(d_{TV}^{\mathcal{F}}(\mathcal{Q}_0, \mathcal{Q}_1) + d_{TV}^{\mathcal{F}}(\mathcal{Q}_0, \mathcal{Q}_2)) + \mathbb{E}_{\mathcal{Q}_0}\left[M + \frac{N}{7}\right].$$

On the other hand we can bound $(d_{TV}^{\mathcal{F}}(\mathcal{Q}_0, \mathcal{Q}_1) + d_{TV}^{\mathcal{F}}(\mathcal{Q}_0, \mathcal{Q}_2))/2$ by Lemma F.1 as

$$(\mathrm{d}_{\mathrm{TV}}^{\mathcal{F}}\left(\mathcal{Q}_{0},\mathcal{Q}_{1}\right)+\mathrm{d}_{\mathrm{TV}}^{\mathcal{F}}\left(\mathcal{Q}_{0},\mathcal{Q}_{2}\right))/2\leq\frac{\epsilon}{\sigma\sqrt{2}}\sqrt{\mathbb{E}_{\mathcal{Q}_{0}}[M+N]\log\left(T\right)}.$$

This implies

$$\mathbb{E}[R] \geq \frac{\epsilon T}{3} - \frac{\sqrt{2}\epsilon^2 T}{\sigma} \sqrt{\mathbb{E}_{\mathcal{Q}_0}[M+N]\log\left(T\right)} + \mathbb{E}_{\mathcal{Q}_0}\left[M + \frac{N}{7}\right].$$

Let $x = \sqrt{\mathbb{E}_{\mathcal{Q}_0}[M+N]}$. Then we have

$$\mathbb{E}[R] \ge \frac{\epsilon T}{3} - \frac{\sqrt{2}\epsilon^2 T \sqrt{\log(T)}}{\sigma} x + \frac{x^2}{7}.$$

The quadratic $\frac{x^2}{7} - \frac{\sqrt{2}\epsilon^2 T \sqrt{\log(T)}}{\sigma} x$ has minimum $-\frac{7\log(T)\epsilon^4 T^2}{2\sigma^2}$. We set $\epsilon = c\frac{1}{T^{1/3}\log(T)}$ for a constant c to be determined later. We then have

$$\mathbb{E}[R] \ge \frac{cT^{2/3}}{3\log(T)} - \frac{7c^4}{2} \frac{T^{2/3}}{\log(T)^3 \sigma^2}.$$

Set $\sigma = \frac{1}{\log(T)}$. The above implies

$$\mathbb{E}[R] \ge \frac{T^{2/3}}{\log{(T)}} \left(\frac{c}{3} - \frac{7c^4}{2}\right).$$

Choosing $c = \frac{1}{42^{1/3}}$ gives $\frac{c}{3} - \frac{7c^4}{2} \ge \frac{1}{16}$.

Suppose there is some strategy for which $M+N/7 \geq c \frac{T^{2/3}}{\log(T)}$ occurs. Let this strategy have regret R. We change the strategy in the following way. Keep track of M+N/7 and the moment it exceeds $c \frac{T^{2/3}}{\log(T)}$ pick an action which has had loss smaller than 5/6. If there is no such action, pick any action and play it until the end of the game. With probability at least 1/T we know that such an action exists and that it was set according to the stochastic process construction. Thus the regret of the new strategy R^* is bounded by $\mathbb{E}[R^*] \leq \mathbb{E}[R] + (1-1/T)\epsilon T + 1/T \times T \leq 2\mathbb{E}[R] + 1$. Since the lower bound holds for $\mathbb{E}[R^*]$ the proof is complete.

G Lower Bound for Disjoint Union of Star Graphs

Let G be the graph which is a union of star graphs. Let R be the set of revealing vertices for the star graphs. We denote by V_i the set of vertices associated with the star graph with revealing vertex v_i . First for each star graph we sample an *active* vertex uniformly at random from its leaves. Next we sample the best vertex uniformly at random from the set of active vertices. We set the loss of the best vertex to be $clip(W_t+1/2-\epsilon)$ and the loss of all other active vertices to $clip(W_t+1/2)$. For any star graph consisting of a single vertex, we treat the vertex as a leaf. The following theorem follows as an easy reduction from the proof of Dekel et al. [2014].

Theorem G.1. The expected regret of any algorithm A on a disjoint union of star graphs is lower bounded as follows:

$$R_T(\mathcal{A}) \ge \Omega\left(\frac{\gamma(G)^{1/3}T^{2/3}}{\log(T)}\right).$$

Proof of Theorem 5.2. Let \mathcal{I} be the set of all possible ways to sample a set of active vertices. Let \mathbb{E}_i be the expectation conditioned on the event that the set of active vertices indexed by $i \in \mathcal{I}$ is sampled in the beginning of the game. Consider the subgraph induced by the active vertices I and all of their neighbors R. Suppose that there exists a player's strategy such that $\mathbb{E}_i[R] \leq o\left(\frac{\gamma(G)^{1/3}T^{2/3}}{\log(T)}\right)$. We claim this strategy implies a regret upper bound for bandits with switching costs of the order $o\left(\frac{\gamma(G)^{1/3}T^{2/3}}{\log(T)}\right)$. We convert the player's strategy over $I \cup R$ to a strategy over I. For every time that $a_t \in R$ is played, we replace a_t by the unique neighbor of a_t in I. This updated strategy's regret is at most the regret of the original strategy and thus by our assumption it has regret at most $o\left(\frac{\gamma(G)^{1/3}T^{2/3}}{\log(T)}\right) = \left(\frac{|I|^{1/3}T^{2/3}}{\log(T)}\right)$. This is in contradiction with the result of Dekel et al. [2014] since the subgraph induced by I is precisely modeling bandit feedback and the losses of actions in I are exactly constructed as in Dekel et al. [2014]. Thus we have $\mathbb{E}[R] \geq \frac{1}{|I|} \sum_{i \in \mathcal{I}} \mathbb{E}_i[R] = \widetilde{\Omega}\left(\frac{\gamma(G)^{1/3}T^{2/3}}{\log(T)}\right)$.

Even though the above theorem is a trivial consequence of the result in Dekel et al. [2014] it can also be proved in another way. Let I denote the set of conditional distributions induced by the observed losses, where the conditioning is with respect to the random sampling of vertices as described in the beginning of the section. The general idea of the complicated proof is to count the number of distributions which each strategy of the player gains information about. For example a strategy which switches between two revealing vertices v_i and v_j will gain information about $deg(v_i)deg(v_j)$ distributions. Now the lower bound follows from a careful counting of the number of distributions for which we gain information by switching between revealing vertices. This counting argument can be generalized beyond union of star graphs, by considering an appropriate pair of minimal dominating/maximal independent sets. We leave a detailed argument for future work.

G.1 Counting Argument for Theorem 5.2

Let \mathcal{I} denote the set of all possible ways to sample active vertices. The cardinality of this set is $|\mathcal{I}| = \prod_{v_i \in R} deg(v_i)$. Denote by \mathcal{Q}_0^i the conditional distribution generated by the observed losses if all losses for active vertices indexed by $i \in \mathcal{I}$ were set to $clip(W_t + 1/2)$. Denote by \mathcal{Q}_i^i the

conditional distribution generated by the observed losses when active vertex j is chosen to be the best given the active vertices are indexed by $i \in \mathcal{I}$. Let M^i_j denote the random variable counting the number of times the player switched from and to an action adjacent to j. Let N^i_j denote the random variable counting the number of times the player played an action adjacent to j.

Lemma G.2. For all
$$i \in \mathcal{I}$$
 and $j \in [|R|]$ it holds that $d_{TV}^{\mathcal{F}}\left(\mathcal{Q}_0^i, \mathcal{Q}_j^i\right) \leq \frac{\epsilon}{2\sigma} \sqrt{\omega(\rho)\mathbb{E}_{\mathcal{Q}_0^i}[M_j^i + N_j^i]}$.

Proof. Fix $i \in \mathcal{I}$. Repeat the proof of Lemma H.1. Due to the construction of the losses we have $|I_i^*|\phi(G_i)=1$, where G_i is the induced subraph of G by the active vertices and the revealing set R and I_i^* is the set of active vertices. The result follows.

Let M_i denote the random variable measurable with respect to the draw of $i \in \mathcal{I}$ which counts the total number of switches. Similarly let N_i count the total number of times a revealing vertex of degree at least 2 was played.

Lemma G.3. The following holds

$$\frac{1}{|R||\mathcal{I}|} \sum_{i \in \mathcal{I}} \sum_{j \in [|R|]} \mathrm{d}_{TV}^{\mathcal{F}} \left(\mathcal{Q}_0^i, \mathcal{Q}_j^i \right) \le \frac{\epsilon}{\sigma \sqrt{2|R|}} \sqrt{\frac{\omega(\rho)}{|\mathcal{I}|} \sum_{i \in \mathcal{I}} \mathbb{E}_{\mathcal{Q}_0^i} [M_i + N_i]}.$$

Proof. Notice that conditioned on the draw of $i \in \mathcal{I}$ we have $\sum_{j \in [|R|]} N_i^j \leq N_i$. This happens because there is only one revealing vertex adjacent to the best vertex for every \mathcal{Q}_i^j , i.e., the revealing vertex indexed by $j \in [|R|]$. Similarly we have $\sum_{j \in [|R|]} M_i^j \leq 2M_i$, where the constant two appears because we have counted each switch twice – once from action j and once to action j. Using Lemma G.2 with concavity of the square root finishes the proof.

The above lemma was easy to prove because we did not have two vertices which are dominated simultaneously by two different neighbors in R. This allowed us to count very easily the number of times we might have over-count N_i for two different choices of the best action. We were also lucky that it was impossible to gain information about the best action proportional to the degree of a revealing vertex. For a general graph both of these events can happen and the counting argument would have to be more careful. Indeed we expect to see a factor similar to $\phi(G)$, which appeared in Lemma H.2, however G would be replaced by an appropriate subgraph.

Lemma G.4. The following holds

$$\mathbb{E}[R'] \ge \frac{\epsilon T}{2} - \frac{\epsilon T}{|\mathcal{I}||R|} \sum_{i \in \mathcal{I}} \sum_{j \in \lceil |R| \rceil} \mathrm{d}_{TV}^{\mathcal{F}} \left(\mathcal{Q}_0^i, \mathcal{Q}_j^i \right) + \frac{1}{|\mathcal{I}|} \sum_{i \in \mathcal{I}} \mathbb{E}_i \left[M_i + \frac{N_i}{7} \right]$$

Proof. Let \mathbb{E}_i denote the conditional distribution for sampling the active vertex set indexed by $i \in \mathcal{I}$. We have $\mathbb{E}[R'] = \frac{1}{|\mathcal{I}|} \sum_{i \in \mathcal{I}} \mathbb{E}_i[R']$. First let us consider the amount of regret the player incurs for picking a revealing action N_i times. To do this we consider the number of times $1/2 + W_t > 5/6$. The expected number of times this occurs is

$$\mathbb{E}\sum_{t=1}^{T} \mathbb{1}_{1/2+W_t > 5/6} \le \sum_{t=1}^{T} \mathbb{P}\left(|W_t| + \frac{1}{2} \ge \frac{5}{6}\right) \le \sum_{t=1}^{T} e^{-\frac{1}{d(\rho)\sigma^2}} \le \sum_{t=1}^{T} e^{-\frac{9\log(T)}{2}} \le 1.$$

Thus in expectation the regret for picking a revealing action N_i times is at least $(1/6+\epsilon)(N_i-1)$. Let χ_i denote the uniform random variable over R which picks the best action. Denote by B^i_j the number of times action j was played from the active vertices. Then $\mathbb{E}_i[R'] \geq \mathbb{E}_i[\epsilon(T-N_i-B^i_{\chi_i})+M_i+N_i/6-1/6]$. Thus we have

$$\mathbb{E}[R'] = \frac{\sum_{i \in |\mathcal{I}|} \mathbb{E}_i [\epsilon(T - N_i - B_{\chi_i}^i) + M_i + N_i/6 - 1/6]}{|\mathcal{I}|}$$
$$= \epsilon T - \frac{\epsilon}{|\mathcal{I}|} \sum_{i \in \mathcal{I}} \mathbb{E}_i [B_{\chi_i}^i] + \frac{1}{|\mathcal{I}|} \sum_{i \in \mathcal{I}} \mathbb{E}_i \left[M_i + \frac{N_i}{6} - 1/6 - \epsilon N_i \right].$$

Consider $\mathbb{E}_i[B^i_{\chi_i}] = \frac{1}{|R|} \sum_{j \in [|R|]} \mathbb{E}_{\mathcal{Q}^i_j}[B^i_j]$. For each term of the sum we have

$$\mathbb{E}_{\mathcal{Q}_j^i}[B_j^i] - \mathbb{E}_{\mathcal{Q}_0^i}[B_j^i] = \sum_{t=1}^T (\mathcal{Q}_j^i(a_t = j) - \mathcal{Q}_0(a_t = j)) \le T d_{\mathsf{TV}}^{\mathcal{F}} \left(\mathcal{Q}_0^i, \mathcal{Q}_j^i \right).$$

Thus we get

$$\sum_{i \in \mathcal{I}} \mathbb{E}_{i}[B_{\chi_{i}}^{i}] \leq T \frac{1}{|R|} \sum_{i \in \mathcal{I}} \sum_{j \in [|R|]} d_{TV}^{\mathcal{F}} \left(\mathcal{Q}_{0}^{i}, \mathcal{Q}_{j}^{i} \right) + \frac{1}{|R|} \sum_{i \in \mathcal{I}} \sum_{j \in [|R|]} \mathbb{E}_{\mathcal{Q}_{0}^{i}}[B_{j}^{i}]$$

$$\leq \frac{T}{|R|} \sum_{i \in \mathcal{I}} \sum_{j \in [|R|]} d_{TV}^{\mathcal{F}} \left(\mathcal{Q}_{0}^{i}, \mathcal{Q}_{j}^{i} \right) + T - \frac{1}{|R|} \sum_{i \in \mathcal{I}} \mathbb{E}_{\mathcal{Q}_{0}^{i}}[N_{i}].$$

Using the assumption that $|\mathcal{I}| \geq 2$, the above implies

$$\mathbb{E}[R'] \ge \frac{\epsilon T}{2} - \frac{\epsilon T}{|\mathcal{I}||R|} \sum_{i \in \mathcal{I}} \sum_{j \in [|R|]} d_{\text{TV}}^{\mathcal{F}} \left(\mathcal{Q}_0^i, \mathcal{Q}_j^i \right) + \frac{1}{|\mathcal{I}|} \sum_{i \in \mathcal{I}} \mathbb{E}_i \left[M_i + \frac{N_i}{6} - 1/6 - \epsilon N_i \right]$$

Since
$$\epsilon = \tilde{\Theta}(T^{-1/3})$$
 we have $\mathbb{E}_i \left[M_i + \frac{N_i - 1}{6} - \epsilon N_i \right] \geq \mathbb{E}_i \left[M_i + \frac{N_i}{7} \right]$.

Let M denote the random variable counting the total number of switches and N the random variable denoting the total number of times a revealing action with degree at least 2 was played. We can write $\frac{1}{|\mathcal{I}|} \sum_{i \in \mathcal{I}} \mathbb{E}_i[M_i] \leq \frac{1}{|\mathcal{I}|} \sum_{i \in \mathcal{I}} \mathbb{E}_i[M] = \mathbb{E}[M]$ and similarly $\frac{1}{|\mathcal{I}|} \sum_{i \in \mathcal{I}} \mathbb{E}_i[N_i] \leq \mathbb{E}[N]$. The proof of Theorem 5.2 can now be completed by following the proof of Theorem H.4. We note that bounding M_i by M is in general tight for disjoint union of star graphs and equality occurs for all strategies which switch only between revealing vertices. For general graphs this upper bound can become very loose and we should exercise caution when constructing an upper bound. In particular we should carefully count how many distributions are covered by a single switch.

H Lower Bound for Arbitrary Graphs

In this section we propose a construction leading to a non-tight lower bound for general graphs. We choose to present this construction due to it developing tools which can be useful for a tight generic bound. In particular the way we use Lemma H.1 in the proof of Lemma G.2 can be mimicked for general graphs when coupled with a careful counting argument.

Let G=(V,E) be a feedback graph with vertex set V and edge set E. Let $\mathcal I$ denote the set of all maximal independent sets I of G. For any I we say that I is dominated by $S\subseteq V$ if for every $v\in I$, there exists a neighbor of v in S. For any I let S_I be a minimal set of vertices which dominates I and let S_I be the set of all such S_I . Let $\delta(S_I)$ equal the maximum number of neighbors in I, which a vertex in S_I can have. Let $\delta(S_I)$ be the maximum over all $\delta(S_I)$ and let $\phi(G)=\min_{I\in\mathcal I}\frac{\delta(S_I)}{|I|}$. Let I^* be a maximal independent set for which $|S_{I^*}|=\phi(G)$. To construct our adversarial loss sequence we begin by uniformly sampling an action i from i and setting it to be the action with smallest loss. Let $\mathcal Q_i$ denote the conditional probability measure given the sampled best action was i and let $\mathcal Q_0$ be the probability distribution when all of the actions in i are equal i.e. there is no best action. Let i be the stochastic process as defined in Section i. We set the losses for actions in i to be i to i to be i to be i to i to

Our intuition behind the definition of $\phi(G)$ and the above construction is the following. First we require that the losses based on the stochastic process $(W_t)_{t=1}^T$ be assigned to vertices in an independent set. Otherwise, there would exist a setting in which the best action would be adjacent to another action with losses generated from $(W_t)_{t=1}^T$ and in this case it is information theoretically possible to obtain $O(\sqrt{T})$ regret by playing the best action or its adjacent action enough times, without switching. For every independent set, once a best action is fixed, from the lower bound in Section F we

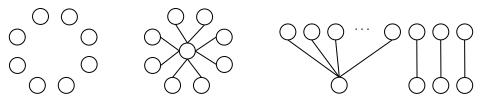


Figure 4: Example of feedback graphs with different $\phi(G)$.

know two ways to distinguish it. First we switch between the best action and some other action in the independent set (or more generally switch between actions giving information about the best action and another action in the independent set), or play an action which is adjacent to the best action and another action in the independent set. In the general setting there might be an action which is adjacent to multiple actions in the independent set and not adjacent to the best action. In such cases switching between the best action and said action, reveals information proportional to the degree of said action. Similarly if there is an action adjacent to the best action and multiple other actions, selecting it again reveals information proportional to its degree. Since we do not want to assume anything about the strategy of the player, it is natural to select an independent set, such that minimum amount of vertices have a common neighbor. Because the size of the independent set also gives freedom to hide information from the player, we would simultaneously like to maximize its size. This suggests that we search for and independent set which minimizes the ratio in the definition of $\phi(G)$. In Figure 4 we give three examples of graphs with different $\phi(G)$. For the first example the independent set $|I^*|$ is the set of all vertices. The set S_{I^*} is also the set of all vertices and $\delta(S_{I^*}) = 1$ thus $\phi(G) = 1/|V|$ and this is exactly equal to $\gamma(G)^{-1}$. For the second example I^* is the set of leafs of the star graph and S_{I^*} is the vertex adjacent to all other vertices. In this case $\delta(S_{I^*}) = |I^*|$ and $\phi(G) = 1$ which again equals the inverse of the dominating number of G. Our final example shows that $\phi(G)$ can be arbitrary close to 1 even though $\gamma(G)^{-1} < 1$. In particular S_{I^*} consists of the bottom 4 vertices and this is also the minimum dominating set of G. However, there exists a vertex (the first vertex of the bottom four) of arbitrary large degree so that $\frac{\delta(S_{I^*})}{|I^*|}$ can be arbitrary close to 1. The problem with our lower bound construction becomes clear from this example. The player has a strategy in which too much information is revealed by playing the action of arbitrary large degree. To try and fix this problem we could set only one of the vertices adjacent to the action of large degree according to $(W_t)_{t=1}^T$ and the rest of the adjacent actions are set to have loss equal to 1. This construction can fail for general graphs, as it might happen that there exists another action which is adjacent to exactly the four actions whose losses were chosen according to $(W_t)_{t=1}^T$ in the right most graph of Figure 4.

Lemma H.1. Let M_i be the number of times the player's strategy switched between action adjacent only to i and another action not adjacent to i but adjacent to at least one other action in I^* . Let N_i be the number of times the player chose to play an action adjacent to i and another action in I^* . Then $\mathrm{d}_{TV}^{\mathcal{F}}(\mathcal{Q}_0,\mathcal{Q}_i) \leq \frac{\epsilon}{2\pi} \sqrt{\omega(\rho)\mathbb{E}_{\mathcal{Q}_0}[|I^*|\phi(G)M_i+N_i]}$.

Proof. Using Yao's minimax principle we can assume the player is deterministic and thus their t-th action a_t is a deterministic function of $Y_{0:t-1}$. Using the chain rule for relative entropy and by the construction of W_t , we have:

$$D_{KL}(Q_0(Y_{0:T})||Q_i(Y_{0:T})) = D_{KL}(Q_0(Y_0)||Q_i(Y_1)) + \sum_{t=1}^{T} D_{KL}(Q_0(Y_t|Y_{\rho*(t)})||Q_i(Y_t|Y_{\rho*(t)})).$$

Let us consider the term $D_{\mathrm{KL}}\left(\mathcal{Q}_0(Y_t|Y_{\rho*(t)})||\mathcal{Q}_i(Y_t|Y_{\rho*(t)})\right)$. First assume that $a_t=a_{\rho(t)}$ is not an action adjacent to i or $a_t=a_{\rho(t)}=i$. Then for any observed $j\in I^*$ we have $Y_t(j)=\mathcal{N}(Y_{\rho(t)},\sigma^2)$ under both \mathcal{Q}_0 and \mathcal{Q}_i . Next consider the case when $a_t=a_{\rho(t)}$ is an action adjacent to i and some other $j\in I^*$. In this case $Y_t(j)=Y_t(i)=\mathcal{N}(Y_{\rho(t)}(j),\sigma^2)$ under \mathcal{Q}_0 and $Y_t(i)=\mathcal{N}(Y_{\rho(t)}(j)-\epsilon,\sigma^2)$, $Y_t(j)=\mathcal{N}(Y_{\rho(t)}(j),\sigma^2)$ under \mathcal{Q}_i for all observed $j\in I^*\setminus\{i\}$. If $a_t\neq a_{\rho(t)}$ we have 6 options:

1. $a_{\rho(t)}$ is an action adjacent to i and another action $j \in I^* \setminus \{i\}$

- (a) a_t is an action adjacent to i, in this case $Y_t(j) = Y_t(i) = \mathcal{N}(Y_{\rho(t)}(j'), \sigma^2)$ under \mathcal{Q}_0 for all observed $j' \in I^*$ and $Y_t(i) = \mathcal{N}(Y_{\rho(t)}(j) \epsilon, \sigma^2)$, $Y_t(j') = \mathcal{N}(Y_{\rho(t)}(j), \sigma^2)$ under \mathcal{Q}_i for all observed $j' \in I^*$;
- (b) a_t is an action not adjacent to i in this case $Y_t(j') = \mathcal{N}(Y_{\rho(t)}(j), \sigma^2)$ under \mathcal{Q}_0 and $Y_t(j') = \mathcal{N}(Y_{\rho(t)}(j), \sigma^2)$ under \mathcal{Q}_i for all observed j' in I^* ;
- 2. $a_{\rho(t)}$ is an action not adjacent to i but adjacent to j
 - (a) a_t is an action adjacent to i, in this case $Y_t(j') = Y_t(i) = \mathcal{N}(Y_t(j), \sigma^2)$ under \mathcal{Q}_0 and $Y_t(i) = \mathcal{N}(Y_{\rho(t)}(j) \epsilon, \sigma^2), Y_t(j') = \mathcal{N}(Y_{\rho(t)}(j), \sigma^2)$ under \mathcal{Q}_i for all observed j';
 - (b) a_t is an action not adjacent to i, in this case $Y_t(j') = \mathcal{N}(Y_{\rho(t)}(j), \sigma^2)$ under \mathcal{Q}_0 and $Y_t(j') = \mathcal{N}(Y_{\rho(t)}(j), \sigma^2)$ under \mathcal{Q}_i for all observed j';
- 3. $a_{\rho(t)}$ is an action only adjacent to i and no other $j \in I^*$
 - (a) a_t is an action adjacent to i, in this case $Y_t(j') = Y_t(i) = \mathcal{N}(Y_{\rho(t)}(i), \sigma^2)$ under \mathcal{Q}_0 and $Y_t(i) = \mathcal{N}(Y_{\rho(t)}(i), \sigma^2)$, $Y_t(j') = \mathcal{N}(Y_{\rho(t)}(j') + \epsilon, \sigma^2)$ under \mathcal{Q}_i for all observed j':
 - (b) a_t is an action not adjacent to i, in this case $Y_t(j') = \mathcal{N}(Y_{\rho(t)}(i), \sigma^2)$ under \mathcal{Q}_0 and $Y_t(j') = \mathcal{N}(Y_{\rho(t)}(i) + \epsilon, \sigma^2)$ under \mathcal{Q}_i for all observed j'.

Thus we have

$$D_{\mathrm{KL}}\left(\mathcal{Q}_0(Y_t|Y_{\rho*(t)})||\mathcal{Q}_i(Y_t|Y_{\rho*(t)})\right) \leq \frac{\epsilon^2}{2\sigma^2}\mathcal{Q}_0(A_t) + |I^*|\phi(G)\frac{\epsilon^2}{2\sigma^2}\mathcal{Q}_i(B_t)$$

where A_t is the event that $a_{\rho(t)}$ was adjacent to at least one action in $I^* \setminus \{i\}$ and at time t action i was observed and B_t is the event that $a_{\rho(t)}$ was adjacent only to i and the player switched at time t to an action which is adjacent to an action in $I^* \setminus \{i\}$. Let N_i denote the random number of times an action adjacent to i was played and let M_i denote the random number of switches between an action adjacent to i and an action not adjacent to i. Let $S_{1:M}$ denote the random sequence of times during which there was a switch. Then we have

$$\sum_{t=1}^{T} \mathbb{1}_{A_t} + \mathbb{1}_{B_t} \le \sum_{r=1}^{M} \sum_{t \in \text{cut}(S_r)} \mathbb{1}_{A_t} + N_i \le \omega(\rho)(M_i + N_i),$$

where $\operatorname{cut}(t)$ and $\omega(\rho)$ are defined in Dekel et al. [2014]. Thus

$$D_{KL}\left(\mathcal{Q}_0(Y_t|Y_{\rho*(t)})||\mathcal{Q}_i(Y_t|Y_{\rho*(t)})\right) \le \frac{\epsilon^2\omega(\rho)}{2\sigma^2}\mathbb{E}_{\mathcal{Q}_0}[|I^*|\phi(G)M_i + N_i].$$

Pinsker's inequality that
$$d_{TV}^{\mathcal{F}}(\mathcal{Q}_0, \mathcal{Q}_i) \leq \frac{\epsilon}{2\sigma} \sqrt{\omega(\rho) \mathbb{E}_{\mathcal{Q}_0}[|I^*|\phi(G)M_i + N_i]}$$
.

Let M denote the total number of switches and N the total number of times an action revealing adjacent to at least two vertices in I^* is played.

Lemma H.2. It holds that
$$\frac{1}{|I^*|} \sum_{i \in I^*} d_{TV}^{\mathcal{F}}(\mathcal{Q}_0, \mathcal{Q}_i) \leq \frac{\epsilon}{\sigma} \sqrt{\frac{\omega(\rho)\phi(G)}{2}} \sqrt{\mathbb{E}_{\mathcal{Q}_0}[M+N]}$$
.

Proof. From concavity of square root and Lemma H.1 we have

$$\frac{1}{|I^*|} \sum_{i \in I^*} \mathrm{d}_{\mathsf{TV}}^{\mathcal{F}} \left(\mathcal{Q}_0, \mathcal{Q}_i \right) \leq \frac{\epsilon \sqrt{\omega(\rho)}}{2\sigma} \sqrt{\frac{1}{|I^*|} \mathbb{E}_{\mathcal{Q}_0} \left[\sum_{i \in I^*} |I^*| \phi(G) M_i + N_i \right]}.$$

Now $\sum_{i\in I^*} M_i = 2M$ since we count each switch twice, once from i and once to i. On the other hand each action which is adjacent to n actions in I^* has been overcounted n times. Since $n \leq |I^*|\phi(G)$ we have $\sum_{i\in I^*} N_i \leq |I^*|\phi(G)N$.

Lemma H.3. It holds that

$$\mathbb{E}[R'] \ge \frac{\epsilon T}{2} - \epsilon T \frac{1}{|I^*|} \sum_{i \in I^*} \mathrm{d}_{TV}^{\mathcal{F}}(\mathcal{Q}_0, \mathcal{Q}_i) + \mathbb{E}\left[M + \frac{N}{7}\right].$$

Proof. First let us consider the amount of regret the player incurs for picking action adjacent to two actions in I^* N times. To do this we consider the number of times $1/2 + W_t > 5/6$. The expected number of times this occurs is

$$\mathbb{E} \sum_{t=1}^{T} \mathbb{1}_{1/2 + W_t > 5/6} \leq \sum_{t=1}^{T} \mathbb{P} \left(|W_t| + \frac{1}{2} \geq \frac{5}{6} \right) \leq \sum_{t=1}^{T} e^{-\frac{1}{d(\rho)\sigma^2}} \leq \sum_{t=1}^{T} e^{-\frac{9\log(T)}{2}} \leq 1.$$

Thus in expectation the regret for picking an action adjacent to actions in I^* N times is at least $(1/6+\epsilon)(N-1)$. Let χ denote the uniform random variable over actions in I^* , which picks the best action in the beginning of the game. Denote by B_i the number of times action $i \in I^*$ was played. Then $\mathbb{E}[R'] \geq \mathbb{E}[\epsilon(T-N-B_\chi)+M+N/6]$. Thus we have

$$\mathbb{E}[R'] = \frac{\sum_{i \in I^*} \mathbb{E}[\epsilon(T - N - B_i) + M + (N - 1)/6 | \chi = i]}{|I^*|}$$
$$= \epsilon T - \frac{\epsilon}{|I^*|} \sum_{i \in I^*} \mathbb{E}_{\mathcal{Q}_i}[B_i] + \mathbb{E}\left[M + \frac{N - 1}{6} - \epsilon N\right].$$

Consider $\mathbb{E}_{\mathcal{Q}_i}[B_i]$, we have

$$\mathbb{E}_{\mathcal{Q}_i}[B_i] - \mathbb{E}_{\mathcal{Q}_0}[B_i] = \sum_{t=1}^T (\mathcal{Q}_i(a_t = i) - \mathcal{Q}_0(a_t = i)) \le Td_{\mathsf{TV}}^{\mathcal{F}}(\mathcal{Q}_0, \mathcal{Q}_i).$$

Thus we get

$$\sum_{i \in I^*} \mathbb{E}_{\mathcal{Q}_i}[B_i] \le T \sum_{i \in I^*} d_{\mathsf{TV}}^{\mathcal{F}}(\mathcal{Q}_0, \mathcal{Q}_i) + \sum_{i \in I^*} \mathbb{E}_{\mathcal{Q}_0}[B_i]$$
$$\le T \sum_{i \in I^*} d_{\mathsf{TV}}^{\mathcal{F}}(\mathcal{Q}_0, \mathcal{Q}_i) + T - \mathbb{E}_{\mathcal{Q}_0}[N].$$

Using the assumption that $|I^*| \ge 2$, the above implies

$$\mathbb{E}[R'] \ge \frac{\epsilon T}{2} - \frac{\epsilon T}{|I^*|} \sum_{i \in I^*} \mathrm{d}_{\mathrm{TV}}^{\mathcal{F}} \left(\mathcal{Q}_0, \mathcal{Q}_i \right) + \mathbb{E} \left[M + \frac{N-1}{6} - \epsilon N \right] + \frac{\epsilon}{2} \mathbb{E}_{\mathcal{Q}_0}[N].$$

Since
$$\epsilon = \tilde{\Theta}(T^{-1/3})$$
 we have $\mathbb{E}\left[M + \frac{N-1}{6} - \epsilon N\right] + \frac{\epsilon}{2}\mathbb{E}_{Q_0}[N] \geq \mathbb{E}\left[M + \frac{N}{7}\right]$

Theorem H.4. The expected regret of a deterministic player is at least

$$\mathbb{E}[R] \ge 4 \frac{T^{2/3}}{\log(T)\,\phi(G)^{1/3}}$$

Proof. First assume that the event $M+N/7>\epsilon T$ does not occur on losses generated from \mathcal{Q}_0 or \mathcal{Q}_i for a deterministic player strategy. This implies $\mathcal{Q}_0(M+N/7>\epsilon T)=\mathcal{Q}_i(M+N/7>\epsilon T)=0$. Then

$$\mathbb{E}_{\mathcal{Q}_0}[M+N/7] - \mathbb{E}[M+N/7] = \frac{1}{|I^*|} \sum_{i \in I^*} \left(\mathbb{E}_{\mathcal{Q}_0}[M+N/7] - \mathbb{E}_{\mathcal{Q}_i}[M+N/7] \right)$$

$$\leq \frac{\epsilon T}{|I^*|} \sum_{i \in I^*} d_{\mathsf{TV}}^{\mathcal{F}} \left(\mathcal{Q}_0, \mathcal{Q}_i \right).$$

The above, together with Lemma H.3 implies

$$\mathbb{E}[R'] \geq \frac{\epsilon T}{2} - \frac{2\epsilon T}{|I^*|} \sum_{i \in I^*} \mathrm{d}_{\mathsf{TV}}^{\mathcal{F}}\left(\mathcal{Q}_0, \mathcal{Q}_i\right) + \mathbb{E}_{\mathcal{Q}_0}\left[M + \frac{1}{7}N\right].$$

Applying Lemma F.2 now gives

$$\mathbb{E}[R] \ge \frac{\epsilon T}{3} - \frac{2\epsilon T}{|I^*|} \sum_{i \in I^*} d_{\text{TV}}^{\mathcal{F}}(\mathcal{Q}_0, \mathcal{Q}_i) + \mathbb{E}_{\mathcal{Q}_0} \left[M + \frac{1}{7} N \right].$$

On the other hand we can bound $\frac{1}{|I^*|}\sum_{i\in I^*}\mathrm{d}_{\mathrm{TV}}^{\mathcal{F}}\left(\mathcal{Q}_0,\mathcal{Q}_i\right)$ by Lemma H.2 as

$$\frac{1}{|I^*|} \sum_{i \in I^*} \mathrm{d}_{\mathrm{TV}}^{\mathcal{F}} \left(\mathcal{Q}_0, \mathcal{Q}_i \right) \leq \frac{\epsilon}{\sigma} \sqrt{\frac{\log \left(T \right) \phi(G)}{2}} \sqrt{\mathbb{E}_{\mathcal{Q}_0}[M+N]}.$$

This implies

$$\mathbb{E}[R] \geq \frac{\epsilon T}{3} - \frac{\sqrt{2}\epsilon^2 T}{\sigma} \sqrt{\phi(G)\log\left(T\right)\mathbb{E}_{\mathcal{Q}_0}[M+N]} + \mathbb{E}_{\mathcal{Q}_0}\left[M + \frac{1}{7}N\right].$$

Let $x = \sqrt{\mathbb{E}_{\mathcal{Q}_0}[M+N]}$. Then we have

$$\mathbb{E}[R] \ge \frac{\epsilon T}{3} - \frac{\sqrt{2}\epsilon^2 T \sqrt{\log(T)\phi(G)}}{\sigma} x + \frac{x^2}{7}.$$

The quadratic $\frac{x^2}{7} - \frac{\epsilon^2 T \sqrt{2\log(T)\phi(G)}}{\sigma} x$ has global minimum $-\frac{\epsilon^4 T^2 \log(T)\phi(G)}{14}$ We set $\epsilon = c \frac{1}{T^{1/3} \log(T)}$ for a constant c to be determined later. We then have

$$\mathbb{E}[R] \ge \frac{cT^{2/3}}{3\log(T)} - \frac{c^4}{14} \frac{T^{2/3}\phi(G)}{\log(T)^3 \sigma^2}.$$

Set $\sigma = \frac{1}{\log(T)}$. The above implies

$$\mathbb{E}[R] \ge \frac{T^{2/3}}{\log(T)} \left(\frac{c}{3} - \frac{c^4 \phi(G)}{14}\right).$$

Choosing $c=\left(\frac{7}{6\phi(G)}\right)^{1/3}$ guarantees $\mathbb{E}[R]\geq \frac{T^{2/3}}{16\log(T)\phi(G)^{1/3}}.$

The case when $M+N/7>\epsilon T$ is treated in the same way as in the proof of Theorem 5.1

I Lower bound for a sequence of feedback graphs in the uninformed setting.

As we already mentioned, the statement of Theorem 1 of Rangi and Franceschetti [2019] does not hold, at least in the informed setting for a fixed feedback graph sequence, where $G_t = G, \forall t \in [T]$. We will show that in the uninformed setting, when we allow the graphs to be chosen by the adversary, there exists a sequence $(G_t)_{t=1}^T$ such that for all $t \in [T]$, $\gamma(G_t) = 1$, $\alpha(G_t) \gg 1$ and $\alpha(G_{1:t}) = \Theta(\alpha(G_t))$, for which any player's strategy will incur regret of the order $\tilde{\Omega}(\alpha(G_{1:t})^{1/3}T^{2/3})$. In particular, there is a non-trivial example of a sequence of graphs for which the independence number is arbitrarily larger than the domination number and every strategy has to incur regret depending on the independence number.

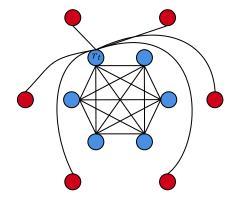


Figure 5: G_t

We now present our construction. Fix $\alpha\gg 1$ and let $|V|=2\alpha$. Let I be a subset of V of size α and let $R=V\setminus I$. Set the losses of actions in I according to the construction of Dekel et al. [2014], as described in Section G. Set the losses of actions in R equal to one. The edges of the graph $G_t=(V,E_t)$ at round t are defined as follows. The vertices in R form a clique. A vertex r is sampled uniformly at random from R to be the revealing action and all edges $(r,v_i),v_i\in I$ are also added to E_t . We note that $\alpha(G_t)=\alpha+1, \gamma(G_t)=1$ for all $t\in [T]$ and $\alpha(G_{1:T})=\alpha$. We present an illustration for our construction in Figure 5. Here $\alpha=6$, the set I are the vertices in red, the set I are the vertices in blue.

The intuition behind our construction is that the player needs on average α rounds to observe the losses of all actions, due to the randomization over the revealing vertex r. The switching cost again contributes to the $T^{2/3}$ time-horizon regret.

Again assume that the strategy of the player is deterministic. As in Section H, we let \mathcal{Q}_i denote the conditional distribution generated by the observed losses, when the best action was sampled to be $v_i \in I$ and \mathcal{Q}_0 denotes the distribution over observed losses when there is no best action in I. Let M_i be the number of times the player's strategy switched between an action in $I \setminus \{i\}$ and i. Let M_i' be the number of times that the player switched between i and the revealing action. Let N be the total number of times a vertex in R was played and let N' be the total number of times a revealing vertex was played. We have the following.

Lemma I.1. For all $i \in [|I|] \bigcup \{0\}$

$$\frac{1}{\alpha}\mathbb{E}_{\mathcal{Q}_i}[N] = \mathbb{E}_{\mathcal{Q}_i}[N'].$$

Proof. Let r_t denote the revealing action at time t.

$$\mathbb{E}_{\mathcal{Q}_i}[N'] = \sum_{t=1}^T \mathbb{E}_{\mathcal{Q}_i}[\mathbb{I}(a_t = r_t)] = \sum_{t=1}^T \mathcal{Q}_i(a_t \in R) \mathbb{E}_{\mathcal{Q}_i}[\mathbb{I}(a_t = r_t)|a_t \in R]$$

$$+ \sum_{t=1}^T \mathcal{Q}_i(a_t \notin R) \mathbb{E}_{\mathcal{Q}_i}[\mathbb{I}(a_t = r_t)|a_t \notin R]$$

$$= \sum_{t=1}^T \mathcal{Q}_i(a_t \in R) \mathbb{E}_{\mathcal{Q}_i}[\mathbb{I}(a_t = r_t)|a_t \in R]$$

$$= \sum_{t=1}^T \mathcal{Q}_i(a_t \in R) \frac{1}{\alpha} = \frac{1}{\alpha} \sum_{t=1}^T \mathbb{E}_{\mathcal{Q}_i}[\mathbb{I}(a_t \in R)] = \frac{1}{\alpha} \mathbb{E}_{\mathcal{Q}_i}[N].$$

This completes the proof.

Let M denote the random variable counting the total number of switches.

Lemma I.2. The following inequality holds:
$$\frac{1}{\alpha} \sum_{v_i \in I} d_{TV}^{\mathcal{F}}(\mathcal{Q}_0, \mathcal{Q}_i) \leq \frac{\epsilon}{\sigma} \sqrt{\frac{\omega(\rho)}{2\alpha}} \sqrt{\mathbb{E}_{\mathcal{Q}_0}[M+N]}$$
.

Proof. The proof of Lemma H.1 implies that for any Q_i we have

$$d_{\text{TV}}^{\mathcal{F}}(\mathcal{Q}_0, \mathcal{Q}_i) \leq \frac{\epsilon}{2\sigma} \sqrt{\omega(\rho) \mathbb{E}_{\mathcal{Q}_0}[\alpha M_i' + M_i + N']},$$

since the amount of information that can be revealed by a switch is at most α and this precisely happens when the player switches from i to the revealing action. Notice that $\sum_{v_i \in I} M_i' \leq N'$, because the number of switches between any i and a revealing action is bounded by the number of times a revealing action is played. Lemma I.1 implies that $\mathbb{E}_{\mathcal{Q}_0}[\alpha M_i' + M_i + N'] \leq \mathbb{E}_{\mathcal{Q}_0}[N/\alpha + M_i + \alpha M_i']$. Next, we note that $\sum_{i \in [|I|]} M_i \leq 2M$ as each switch is counted at most twice by M_i . Thus we have

$$\begin{split} \frac{1}{\alpha} \sum_{v_i \in I} \mathrm{d}_{\mathrm{TV}}^{\mathcal{F}} \left(\mathcal{Q}_0, \mathcal{Q}_i \right) &\leq \frac{1}{\alpha} \frac{\epsilon}{2\sigma} \sum_{v_i \in I} \sqrt{\omega(\rho)} \mathbb{E}_{\mathcal{Q}_0} [N/\alpha + M_i + \alpha M_i'] \\ &\leq \frac{\epsilon}{2\sigma} \sqrt{\frac{\omega(\rho)}{\alpha}} \mathbb{E}_{\mathcal{Q}_0} \left[\sum_{v_i \in I} N/\alpha + M_i + \alpha M_i' \right] \\ &\leq \frac{\epsilon}{\sigma} \sqrt{\frac{\omega(\rho)}{2\alpha}} \sqrt{\mathbb{E}_{\mathcal{Q}_0} [M+N]}, \end{split}$$

where the second to last inequality follows again from Lemma I.1.

Repeating the rest of the arguments in Section H with $\phi(G)$ replaced by $\frac{1}{\alpha}$ shows the following theorem.

Theorem I.3. For any $\alpha > 1$, $\alpha \in \mathbb{N}$, there exists an adversarially generated sequence of feedback graphs $(G_t)_{t=1}^T$, with $\alpha(G_t) = \alpha + 1$, $\gamma(G_t) = 1$, $\forall t \in [T]$ and $\alpha(G_{1:T}) = \alpha$, such that the expected regret of any strategy in the uninformed setting is at least

$$\mathbb{E}[R] \ge \frac{\alpha^{1/3} T^{2/3}}{16 \log (T)}.$$