Unsupervised Learning for Optical Flow Estimation Using Pyramid Convolution LSTM

Shuosen Guan, Haoxin Li, Wei-Shi Zheng

Code is available at: https://github.com/Kwanss/PCLNet

For reference of this work, please cite:

Shuosen Guan, Haoxin Li, Wei-Shi Zheng. "Unsupervised Learning for Optical Flow Estimation Using Pyramid Convolution LSTM." In *Proceedings of IEEE International Conference on Multimedia and Expo(ICME)*. 2019.

Bib:

@inproceedings{PCLNet-icme2019, title={Unsupervised Learning for Optical Flow Estimation Using Pyramid Convolution LSTM}, author={Shuosen Guan, Haoxin Li, Wei-Shi Zheng}, booktitle={Proceedings of IEEE International Conference on Multimedia and Expo(ICME)}, year={2019} }

UNSUPERVISED LEARNING FOR OPTICAL FLOW ESTIMATION USING PYRAMID CONVOLUTION LSTM

Shuosen Guan^{1,3} Haoxin Li^{2,3} Wei-Shi Zheng^{1,3,*}

¹School of Data and Computer Science, Sun Yat-sen University, China ²School of Electronics and Information Technology, Sun Yat-sen University, China ³Key Laboratory of Machine Intelligence and Advanced Computing, Ministry of Education, China

guanshs@mail2.sysu.edu.cn, lihaoxin05@gmail.com, wszheng@ieee.org

ABSTRACT

Most of current Convolution Neural Network (CNN) based methods for optical flow estimation focus on learning optical flow on synthetic datasets with groundtruth, which is not practical. In this paper, we propose an unsupervised optical flow estimation framework named PCLNet. It uses pyramid Convolution LSTM (ConvLSTM) with the constraint of adjacent frame reconstruction, which allows flexibly estimating multi-frame optical flows from any video clip. Besides, by decoupling motion feature learning and optical flow representation, our method avoids complex short-cut connections used in existing frameworks while improving accuracy of optical flow estimation. Moreover, different from those methods using specialized CNN architectures for capturing motion, our framework directly learns optical flow from the features of generic CNNs and thus can be easily embedded in any CNN based frameworks for other tasks. Extensive experiments have verified that our method not only estimates optical flow effectively and accurately, but also obtains comparable performance on action recognition.

Index Terms— Optical flow estimation, motion representation, unsupervised learning

1. INTRODUCTION

As a key problem in video analysis, optical flow estimation is widely used in lots of fields such as visual SLAM, autonomous driving, action recognition, *etc.* Traditional optical flow estimation methods (*e.g.* TVL-1 [1]) treat the estimation problem as a energy function minimization problem, making strong assumptions on the pixel-level information such as brightness and spatial smoothness [2]. These methods are time-consuming and are hard to use for large scale video data.

With the remarkable success of CNN in image understanding, the optical flow estimation problem has been promoted by recently proposed deep learning based methods such as FlowNet [3], FlowNet2.0 [4], PWC-Net [5], *etc.* These methods are end-to-end trainable and meanwhile achieve better accuracy and lower time consumption than the traditional methods. However, most of these CNN based methods need groundtruth optical flow for supervision during learning, which is almost unavailable in lots of real-world applications, such as action recognition on website videos, pedestrian tracking on surveillance videos, *etc*.

In addition, these methods generally adopt a "coarse-tofine" manner to predict optical flow by utilizing auxiliary short-cut connections among high-level semantic layers. This brings the following shortcomings: First, it increases the complexity on the short-cut connections handling; Second, with this coupled architecture binding motion feature learning and optical flow representation, these frameworks make it hard to extend to other tasks. Moreover, these methods tend to customize architectures for optical flow estimation and thus generally need training from scratch on some synthetic datasets, which leads to low compatibility with currently mature CNN backbones (*e.g.* VGG, ResNet, *etc.*).

We address the above issues in this work from three aspects: First, for the sake of unsupervised learning on realworld videos, we formulate the optical flow estimation as a reconstruction problem using adjacent frames and employ the reconstruction loss [6] to guide our network training. Second, our framework decouples motion capturing and optical flow representation by first applying spatial pyramid pooling to aggregate multi-scale motion information into low dimension motion features and then decoding optical flow directly from these features. As a result, it avoids complex connections while improving estimation accuracy. Last, our method constructs optical flow learning on generic CNNs and thus can be flexibly embedded in other CNN based architectures for other tasks, meanwhile, significantly reduce the time for network training with ImageNet pre-training. Different from other unsupervised learning methods [6, 7], our method performs optical flow learning using ConvLSTM rather than merely CNN. Therefore, it is able to simultaneously handle multi-frames on video sequences.

In summary, the contributions of our work are of three

^{*} Corresponding author

folds: First, we propose an unsupervised approach to simultaneously learn multi-frame optical flow on real-world videos without groundtruth. Second, our method decouples motion learning and optical flow representation. In this way, it avoids time consumption on complex short-cut connections among high-level semantic layers while improving estimation accuracy. Last, our model is compatible with generic CNNs and thus can be embedded in general CNN based frameworks.

2. RELATED WORK

Traditional methods for flow estimation are mainly based on variational approach. The most representative one is the method proposed by Horn and Schunck [2]. It estimates optical flow by minimizing an energy function with some photometry assumptions such as brightness consistency and spatial smoothness. However, these assumptions could not stand in some realistic cases. Other methods make improvements by choosing approximative but looser constraints, *e.g.* [8]. Nevertheless, these methods prone to be restricted due to the hand-crafted design of these assumptions.

FlowNet [3] takes an significant step to first deal with this problem by using a simple U-Net [9] architecture to learn optical flow layer by layer in a refinement way. After that, many other CNN based optical flow estimation methods were proposed. Among them, FlowNet2.0 pushes this task forward by stacking several sub-models in FlowNet (FlowNetS and FlowNetC) into a large model and obtains great improvement on estimation. SpyNet [10] only calculates optical flow residual at each layer and thus obtains smaller model size and faster inference speed than previous methods. PWC-Net [5] constructs optical flow following three principles: pyramidal processing, warping and cost volume. By applying these principles at each CNN layers, PWC-Net achieved much better results than previous ones with less parameters. To capture motion information, these methods generally compute cost volume at different feature levels using a special CNN layer named "Correlation", which takes a patch of the second feature as a convolution kernel to conduct convolution on the first feature. It can be viewed as a matching scheme to find regions with spatial similarities between two feature representations.

In general, these CNN based methods for optical flow estimation mainly focus on learning optical flow on the videos with groundtruth and use complex short-cut connections for refinement. By contrast, our method explores to learn optical flow on real-world videos without groundtruth data. Moreover, by applying ConvLSTMs to capture motion information on multi-scale and aggregate motion information before optical flow estimation, our framework is capable of learning multi-frame optical flows without these complex connections. Besides, different from those methods using "correlation" layer to capture motion between two frames, we use ConvLSTM to implicitly learn the motion dynamics and decode it as optical flow. Thanks to the compatibility with generic CNNs, our framework can be flexibly embedded in other CNN based networks.

3. APPROACH

Our framework mainly consists of three modules: the generic CNN that used for appearance feature extraction, the motion concentration module that learns multi-scale motion representation and the optical flow reconstruction module that estimates optical flows from the motion features (see Figure 1). We use the generic ResNet18 [11] as our feature extraction network and take the output of its 4 blocks for the following processing. In the remaining of this section, we present the details about the other two modules: motion concentration module and the optical flow reconstruction module.

3.1. Motion Concentration Module

For completeness, we first give a brief introduction to ConvLSTM that we use for capturing motion dynamics on CNN feature pyramid. Like the original LSTM, ConvLSTM uses four "gates" to control data flowing and self-updating including input gate i_t , forget gate f_t , cell gate c_t and output gate o_t . It takes 2D feature maps as input and performs convolution operation between them. The overall operation can be formulated as:

$$i_{t} = \sigma(W_{xi} * X_{t} + W_{hi} * H_{t-1} + W_{ci} \circ c_{t-1} + b_{i})$$

$$f_{t} = \sigma(W_{xf} * X_{t} + W_{hf} * H_{t-1} + W_{cf} \circ c_{t-1} + b_{f})$$

$$c_{t} = f_{t} \circ c_{t-1} + i_{t} \circ tanh(W_{xc} * X_{t} + W_{hc} * H_{t-1} + b_{c})$$

$$o_{t} = \sigma(W_{xo} * X_{t} + W_{ho} * H_{t-1} + W_{co} \circ c_{t} + b_{0})$$

$$H_{t} = o_{t} \circ tanh(c_{t})$$
(1)

where * denotes convolution operation, \circ denotes Hadamard product and σ denotes *sigmoid* operation.

We apply a ConvLSTM layer to each output layer of the feature extraction CNN. Suppose that the length of each input clip is l. Then the output hidden state of each ConvLSTM layer has the shape of $l \times c_i \times h_i \times w_i$, where c_i, h_i, w_i is the output channel, height and width of the corresponding i^{th} layer respectively. We take the latter l - 1 hidden states as the learned motion expression among these l frames. After that, we use several convolution layers to refine the learned hidden features and pass them to the next layer. Finally, to capture the motion information on different scales, we apply Spatial Pyramid Pooling [12] to the output of all layers to generate fixed-length low-dimension motion features.

3.2. Optical Flow Reconstruction Module

To constrain the model to learn motion dynamics, we reconstruct optical flows among adjacent frames of each input clip from the learned motion features. Since in most cases, the groundtruth optical flow is not available for realistic tasks, inspired by [6, 7], we formulate the optical flow estimation problem as an image reconstruction problem.

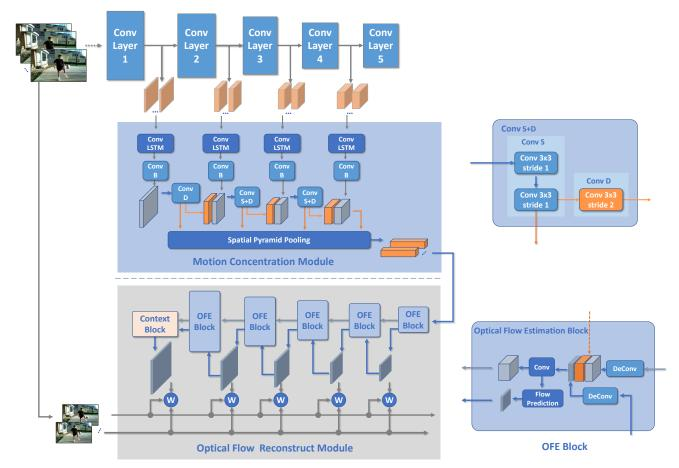


Fig. 1: Our proposed framework, mainly including three modules. Feature Extraction Head (top): generic CNNs; Motion Concentration Module (middle): learns motion features by pyramidal ConvLSTMs and then encodes the hidden states into low dimension motion features. Optical Flow Reconstruction Module (bottom): reconstructs optical flows from the learned motion features. Note that here "W" denotes "inverse warp" operation. The "OFE Block" means "Optical Flow Estimation Block" (bottom right), and the orange dotted bordered cube in it only exists in PCLNetC (Section 4.3) and is removed in PCLNet.

Let $I = \{I_1, I_2\}$ be two adjacent frames as input, and then the transformation from I_1 to I_2 can be formulated as $I_2 = W(I_1, F)$, where F is the optical flow from I_1 to I_2 , and W means warping operation that maps each point of I_1 to I_2 according to the flow F. Conversely, given the estimated flow \hat{F} , we can reconstruct I_1 as $\hat{I}_1 = W^{-1}(I_2, \hat{F})$ using the inverse warping operation W^{-1} [13]. To obtain the estimated optical flow \hat{F} , we minimize the similarity error between \hat{I}_1 and I_1 , which can be formulated as

$$\hat{F} = \min L_{sim}(\hat{I}_1, I_1), \tag{2}$$

where L_{sim} is similarity loss function. Here, we use three kinds of similarity loss function as follows.

Pixelwise Similarity Loss. It directly computes the pixelwise error between two frames using the generalized Charbonnier penalty function to alleviate the effects of outliers:

$$L_{diff} = \frac{1}{N} \sum_{i,j}^{N} ((\hat{I}_1(i,j) - I_1(i,j))^2 + \epsilon)^{\alpha}, \qquad (3)$$

where α is the Charbonnier penalty factor.

Modified Peak Signal-to-Noise Ratio (PSNR) Loss. PSNR measures the peak error between two images. It is a common pixel difference-based measure of picture degradation. Here, we modified the original PSNR to be greater than 0 :

$$L_{prsn} = -10 \cdot \log_{10} \left(\frac{1}{1 + MSE(\hat{I}_1, I_1)} \right), \quad (4)$$

where MSE denotes the mean square error measure.

Mean Structural Similarity (MSSIM) Loss. Structural Similarity (SSIM) [14] considers image degradation as perceived change of three aspects: luminance, contrast and structure information. It is based on the assumption that closer regions in space have stronger inter-dependencies and provide structure information of image appearance. Overall similarity error is computed by first splitting the reference and target images into small windows and then computing the mean SSIM (MSSIM) error over all windows:

$$L_{ssim} = 1 - \frac{1}{M} \sum_{m}^{M} SSIM(\hat{I}_{1m}, I_{1m}),$$
 (5)

where SSIM(.) is the standard Structural Similarity function and M denotes the number of windows we split.

Finally, we take the weighted sum of these three similarity loss functions as the final reconstruction loss:

$$L_{rec} = \beta_1 \cdot L_{diff} + \beta_2 \cdot L_{prsn} + \beta_3 \cdot L_{ssim} \tag{6}$$

Here, β_1 , β_2 and β_3 are the balanced weights of these three similarity loss, respectively.

To reconstruct optical flow in higher resolution, we upscale the predicted flow by stacking five Optical Flow Estimation (OFE) blocks (bottom right in Figure 1) from bottom to top. Here, the "Flow Prediction" in OFE blocks is a simple convolution layer that shrinks the feature channel to 2 without changing the height and width. We compute the reconstruction loss at each layer and add up to the final unsupervised reconstruction losses. Besides, to capture spatial context for finer flow representation, we apply a "Context Block" consisting of 7 dilated convolution layers on the top as described in [5]. Note that we refine the optical flows merely from the low dimension motion features without utilizing auxiliary short-cut connections from high-level features.

4. EXPERIMENTS

4.1. Datasets

Datasets without groundtruth. We investigate the performance of optical flow estimation on two real-world action recogniton datasets: UCF101 [15] and HMDB51 [16]. UCF101 consists of 101 action categories and 13,320 videos. HMDB51 contains 6766 videos clips from 51 action classes. **Datasets with groundtruth.** We perform experiments on two synthetic optical flow datasets: FlyingChairs [3] and MPI-Sintel [17]. FlyingChairs consists of 22,872 frame pairs and is split into 22,232 training examples and 640 testing examples. MPI-Sintel consists of 1628 frames with higher resolution and diverse motion patterns. It is split into training set and testing set. Both of them are divided into three "passes": Albedo, Clean and Final. To supervise our training, we further split the training set into training split and validation split as [10].

4.2. Training Details

We first pretrain our network on FlyingChairs and MPI-Sintel dataset. Specifically, We initialize the feature extraction network (ResNet18 in our experiments) with the weights pretrained from ImageNet. In this stage, we use the average endpoint-error (EPE) as the training loss. Here, we use single GPU and set batch size as 32 for training. We start training with an initial learning rate of 1e-4 and then decay the learning by 0.5 at step 60K, 80K, 100K and 120K. For data augmentation, we apply random crop, random scale, horizontal flipping and vertical flipping in the optical flow estimation task. Note that, we perform augmentation jointly for each input clip to keep the optical flows coherent.

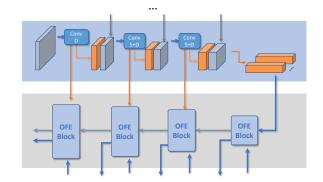


Fig. 2: Illustration of the "couple connection" in PCLNetC (denoted as orange arrows from top to bottom). Note that except the coupled connections, others are exactly the same as in PCLNet (see Figure 1).

 Table 1: Comparison of the EPE (End-point-error) and runtime between PCLNetC and PCLNet on MPI-Sintel dataset (training set).

Models	Clean	Final	Clean(ft)	Final (ft)	Time (s)
PCLNetC	5.71	7.58	4.15	5.37	0.056
PCLNet	5.52	6.87	3.69	4.39	0.052

Next, we train our model on HMDB51 and UCF101 dataset without groundtruth optical flow supervision. We also apply data augmentation as in the pretraining stage. We split each video into multiple clips. The size of each input clip is set to $6 \times 224 \times 224$. Note that in this stage, we only use reconstruction loss for training and set the α as 0.4 (Eq. 3), M = 7 (Eq. 5), and $\beta_1 = 1.0, \beta_2 = 0.2, \beta_3 = 0.5$ (Eq. 6) based on validation. Here, we set batch size as 48 and start training with a learning rate as 1e-3, and then decay the learning by 0.1 when the training loss plateaus. All of the above experiments were conducted on NVIDIA Titan V GPUs.

4.3. Ablation Study

To investigate the impact on our "decouple" design and compare with those methods using short-cut connections, we design another U-net like PCLNet, which is illustrated in Figure 2. We denote this network as "PCLNetC" in the following section. In this model, we add a couple connection between each layer in motion concentration module and the corresponding layer in the optical flow reconstruction module. The remaining part of this model is the same as in PCLNet.

We evaluate these two kinds of models on the training set of MPI-Sintel dataset. The result is shown in Table 1. Surprisingly, even using lighter framework, the PCLNet without "couple connections" achieves better result than the coupled one. We own this improvement to the employment of spatial pyramid pooling: by integrating multi-scale information into low-dimension features before decoding as optical flows, it gains even better performance without using auxiliary information from high-level semantic layers. Moreover, this decoupled design reduces time consumption to a small degree.

Method	Training		Test		Time
Method	Clean	Final	Clean	Final	(s)
TV-L1 [1]	-	-	9.471	10.462	0.068
FlowNetC [3]	4.31	5.87	7.28	8.81	0.150
FlowNetC-ft	3.78	5.28	6.85	8.51	0.150
FlowNetS [3]	4.50	5.45	7.42	8.43	0.080
FlowNetS-ft	3.66	4.44	6.96	7.76	0.080
FlowNet2.0 [4]	2.02	3.14	3.96	6.02	0.123
FlowNet2.0-ft	1.45	2.01	4.16	5.74	0.123
SpyNet [10]	4.12	5.57	6.69	8.43	0.069
SpyNet-ft	3.17	4.32	6.64	8.36	0.069
PCLNet	5.52	6.87	8.79	9.63	0.052
PCLNet-ft	3.69	4.39	7.92	8.58	0.052

Table 2: EPE and time consumption of different optical flow estimation methods evaluated on MPI-Sintel dataset. Here, "ft" denotes that the method has been finetuned on the training split.

4.4. Comparison Results

Obviously, our framework can be extended for entirely supervised learning by simply replacing the reconstruction loss (Eq. 6) to EPE loss. For comparison, we first conduct an experiment to perform optical flow estimation on MPI-Sintel dataset with merely EPE loss. The results are shown in Table 2. As shown, our method achieves better performance than traditional TVL-1 on both accuracy and efficiency. As for CNN based optical flow estimation methods, even though our model gains slightly worse accuracy, it achieves promising runtime performance comparing with other methods. It shows that although we estimate optical flow from the lowdimension motion features without high-level short-cut connections, our method still achieves a good trade-off between accuracy and efficiency. The visualized results of the estimated optical flows on both PCLNet and PCLNetC are shown in Figure 4. We can see that both of these two kinds of models are able to estimate clear optical flows while the PCLNet is slightly better on capturing details.

As for unsupervised learning on videos without groundtruth, we evaluate our method on HMDB51 and UCF101 using PCLNet. The estimated optical flows are visualized in Figure 3. As shown, our framework is able to estimate crisp optical flow merely using the reconstruction constraint. To quantitatively verify our method for optical flow estimation on real-world videos, we further perform an experiment on action recognition task on these datasets compared with other optical flow estimation methods including TVL-1 [1], DIS-Fast [18], Deepflow [19], FlowNet [3] and FlowNet2.0 [4]. Specifically, we first pre-compute the optical flows on these two datasets, and then we take them as input and use a ResNet50 network to perform action recognition. The result is shown in Table 3. Although our result is slightly worse than the results of TV-L1, we enjoy higher accuracy than other specialized motion descriptors.

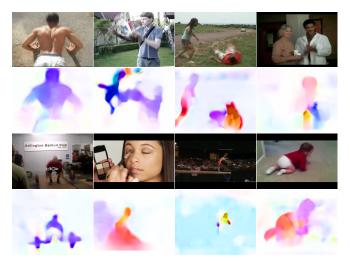


Fig. 3: Visualization of the reconstructed optical flows from PCLNet on HMDB and UCF101 dataset. The top two rows are the frames overlays and corresponding estimated flow. The bottom two rows are examples from UCF101 respectively.

 Table 3: Comparison of the classification accuracy of different motion descriptors on HMDB51(split 1) and UCF101 (split 1) datasets.

Method	HMDB51	UCF101	
TV-L1 [1]	56.0	83.9	
DIS-Fast [18]	40.4	71.2	
Deepflow [19]	50.4	82.1	
FlowNet [3]	38.6	55.3	
FlowNet2.0 [4]	52.3	80.1	
Ours	53.5	82.8	

5. CONCLUSIONS

In this paper, we present a novel end-to-end trainable framework for optical flow estimation. By utilizing reconstruction constraint as supervision, our framework is able to efficiently learn optical flow on real-world videos without groundtruth. In addition, we decouple motion feature learning and optical flow reconstruction by applying ConvLSTMs on multi-scale to capture motion dynamics and then decode the learned motion features into optical flows. In this way, our method simultaneously estimates multi-frame optical flow without complex short-cut connections. Furthermore, this framework is compatible with generic CNNs and thus can be easily embedded in CNN based Networks for other video analysis tasks. Experiments verified that our approach achieves promising results for optical flow estimation on both synthetic and realworld video data.

Acknowledgement This work was supported partially by the National Key Research and Development Program of China (2018YFB1004903), NSFC (61522115,U1811461), Guangdong Province Science and Technology Innovation Leading Talents (2016TX03X157), and the Royal Society Newton Advanced Fellowship (NA150459).

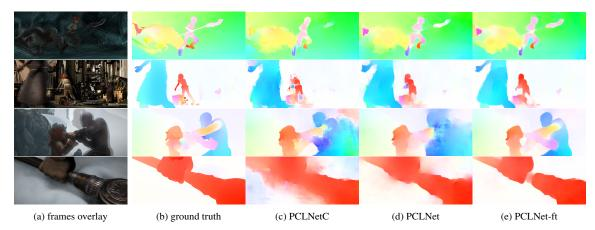


Fig. 4: Visual results for optical flow estimation on MPI-Sintel dataset. Top two rows: results evaluated on Clean pass. Bottom two rows: results on Final pass. "-ft" means that the model has been finetuned on the dataset.

6. REFERENCES

- C. Zach, T. Pock, and H. Bischof, "A duality based approach for realtime tv-11 optical flow," in *Pattern Recognition*. 2007, pp. 214–223, Springer Berlin Heidelberg.
- [2] B.K Horn and B.G. Schunck, "Determining optical flow," *Artificial intelligence*, pp. 185–203, 1981.
- [3] A. Dosovitskiy, P. Fischer, E. Ilg, P. Hausser, C. Hazirbas, V. Golkov, P. Van Der Smagt, D. Cremers, and T. Brox, "Flownet: Learning optical flow with convolutional networks," in *Proceedings of the IEEE international conference on computer vision*, 2015.
- [4] E. Ilg, N. Mayer, T. Saikia, M. Keuper, A. Dosovitskiy, and T. Brox, "Flownet 2.0: Evolution of optical flow estimation with deep networks," in *Proceedings of the IEEE Conference on Computer Vision and Pattern Recognition*, 2017.
- [5] D. Sun, X. Yang, M.Y. Liu, and J. Kautz, "PWC-Net: CNNs for optical flow using pyramid, warping, and cost volume," in *Proceedings of the IEEE Conference on Computer Vision and Pattern Recognition*, 2018.
- [6] J.Y. Jason, A.W. Harley, and K.G. Derpanis, "Back to basics: Unsupervised learning of optical flow via brightness constancy and motion smoothness," in *ECCV 2016 Workshops, Part 3*, 2016.
- [7] Y. Zhu, Z. Lan, S. Newsam, and A.G. Hauptmann, "Hidden Two-Stream Convolutional Networks for Action Recognition," *arXiv preprint arXiv:1704.00389*, 2017.
- [8] M.J. Black and P. Anandan, "The robust estimation of multiple motions: Parametric and piecewise-smooth flow fields," *Computer vision and image understanding*, vol. 63, no. 1, pp. 75–104, 1996.
- [9] O. Ronneberger, P. Fischer, and T. Brox, "U-net: Convolutional networks for biomedical image segmentation," in *MICCAI*. Springer, 2015, pp. 234–241.
- [10] A. Ranjan and M.J. Black, "Optical flow estimation

using a spatial pyramid network," in *Proceedings of* the IEEE Conference on Computer Vision and Pattern Recognition, 2017.

- [11] K. He, X. Zhang, S. Ren, and J. Sun, "Deep residual learning for image recognition," in *Proceedings of the IEEE Conference on Computer Vision and Pattern Recognition*, 2016.
- [12] K. He, X. Zhang, S. Ren, and J. Sun, "Spatial pyramid pooling in deep convolutional networks for visual recognition," in *IEEE transactions on pattern analysis* and machine intelligence, 2014.
- [13] M. Jaderberg, K. Simonyan, and A. Zisserman, "Spatial transformer networks," in *Advances in neural information processing systems*, 2015, pp. 2017–2025.
- [14] Zhou Wang, Alan C Bovik, Hamid R Sheikh, and Eero P Simoncelli, "Image quality assessment: from error visibility to structural similarity," *IEEE transactions on image processing*, vol. 13, no. 4, pp. 600–612, 2004.
- [15] K. Soomro, A.R. Zamir, and M. Shah, "Ucf101: A dataset of 101 human actions classes from videos in the wild," arXiv preprint arXiv:1212.0402, 2012.
- [16] H. Kuehne, H. Jhuang, E. Garrote, T. Poggio, and T. Serre, "Hmdb: a large video database for human motion recognition," in *Proceedings of the IEEE international conference on computer vision*, 2011.
- [17] D.J. Butler, J. Wulff, G.B. Stanley, and M.J. J Black, "A naturalistic open source movie for optical flow evaluation," in *European Conf. on Computer Vision*, 2012.
- [18] T. Kroeger, R. Timofte, D. Dai, and L. Van Gool, "Fast optical flow using dense inverse search," in *European Conference on Computer Vision*, 2016.
- [19] P. Weinzaepfel, J. Revaud, Z. Harchaoui, and C. Schmid, "Deepflow: Large displacement optical flow with deep matching," in *Proceedings of the IEEE Conference on Computer Vision and Pattern Recognition*, 2013.