Investigating Value of Information in Future Vehicular Communications

Marco Giordani[°], Andrea Zanella[°], Takamasa Higuchi[†], Onur Altintas[†], Michele Zorzi[°] [°]Department of Information Engineering (DEI), University of Padova, Italy

[†]InfoTech Labs, Toyota Motor North America, Inc.

Email: {giordani,zanella,zorzi}@dei.unipd.it, {takamasa.higuchi,onur.altintas}@toyota.com

Abstract—The next generations of vehicles are expected to be equipped with sophisticated sensors to support advanced automotive services. The large volume of data generated by such applications will likely put a strain on the vehicular communication technologies, which may be unable to guarantee the required quality of service. In this scenario, it is fundamental to assess the *value of information* (VoI) provided by each data source, to prioritize the transmissions that have greatest importance for the target applications. In this paper, we characterize VoI in future vehicular networks, and investigate efficient data dissemination methods to tackle capacity issues. Through a simulation study, we show how analytic hierarchy multicriteria decision processes can be exploited to determine the value of sensory observations as a function of space, time, and quality criteria.

Index Terms—Vehicular networking (V2X); value of information (VoI); data dissemination; analytic hierarchy process (AHP)

I. INTRODUCTION

In recent years, the automotive industry has evolved towards Cooperative and Intelligent Transportation Systems (C-ITSs) to offer safer traveling and improved traffic management. Connectivity among vehicles, i.e., V2X, has also emerged as a means to enable advanced automated driving applications whose unprecedentedly stringent demands, e.g., in terms of data rate, reliability and latency [1], may however saturate the capacity of traditional technologies for vehicular communications [2], [3]. The scientific community is working towards the development of new radio systems, e.g., operating at millimeter waves (mmWaves), that may cope with these challenges. This potential is however hindered by the harsh propagation characteristics of the above-6 GHz bands [4], [5].

We argue that even a significant increase in the channel capacity may not be sufficient to satisfy the boldest Quality of Service (QoS) requirements of future automotive applications, in particular in scenarios with multiple active services requiring different degrees of automation. In this context, it becomes fundamental to limit the amount of information that can be broadcast over bandwidth-constrained communication channels. One approach is to set a bound on the *age of information (AoI)* [6], by making vehicles broadcast awareness messages that are never older than the inter-transmission period. Another approach is to discriminate the *value of information (VoI)* [7], to use the limited transmission resources in a way that maximizes the utility for the target applications.

Traditionally, VoI has been studied under an economic perspective to support data management and decision making [8]. These strategies, however, typically assume that information is consumed by humans, therefore they might not be applicable in the context of C-ITSs.

The VoI theory has also been applied to underwater systems to decide how much information to transmit through resourceconstrained networks [9]. Such techniques, however, present many limitations in a V2X context, due to the completely different characteristics of acoustic propagation compared to the higher-frequency higher-bandwidth vehicular channel.

VoI has also been investigated in a military context to prioritize the information to be disseminated to or gathered from soldiers in a battlefield environment [10]. These strategies, however, do not account for cases where the information sources are not directly under the users' control (e.g., for data automatically generated by a vehicle's sensors).

Recently, VoI-aware methods have been proposed for sensor network applications to provide data that fulfills the needs of users under resource, monetary and latency constraints [11]. Sensor network optimization, however, has been mostly associated to traditional QoS paradigms, e.g., to minimize power consumption [12]. In the vehicular context, instead, sensory information should be valued based on the utility provided to the final receiver in a specific scenario. Moreover, VoI is expected to change much more significantly than considering static sensors deployed, e.g., in smart cities.

Most existing value assessment approaches are based on the so-called urgency-aware prioritization mechanisms, which balance delivery of non-critical information and timely dissemination of high-priority data. On the other hand, considering the transient nature of V2X topology, the VoI tends to decrease in time and may become outdated quite rapidly, thereby requiring a dynamic adjustment of the value which should account for specific attributes, e.g., *quality, consistency, timeliness*. Following this rationale, in this paper we characterize VoI in vehicular networks, and investigate its applicability to promote efficient information distribution, preventing the overload of transmission links.

Among the original contributions of this work, in Sec. II we provide a taxonomy of information sources in vehicular networks and identify the attribute categories that should be accounted for in the VoI assessment process. Then, in Sec. III we list the benefits and the limitations of some of the most relevant methods proposed in the literature to assess the VoI, which help enable information dissemination when considering the requirements of future vehicular communication systems. In Sec. IV we finally show, through an illustrative example, how to exploit analytic hierarchy multicriteria decision processes to qualitatively assign VoI and rank each piece of information in order to best support the needs of users in resource-constrained networks. The results prove that the value of information may increase or decrease significantly according to spatial, temporal and accuracy criteria.

II. VOI ASSIGNMENT: PRELIMINARIES FOR V2X

This section provides an overview of the requirements of some automotive applications, the types of information they

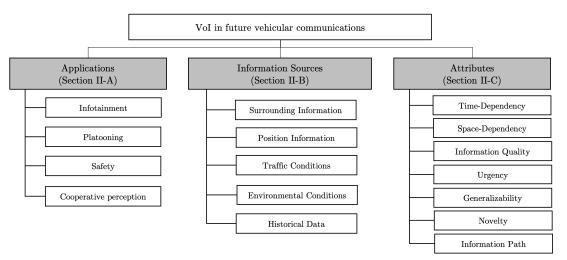


Fig. 1: Classifications of elements taking part in the definition of VoI in future vehicular communications.

can use, and the attributes to be considered to assess their value, as schematically represented in Fig. 1.

A. Applications Taxonomy

We focus on four representative application domains whose requirements have been outlined by the 3GPP in [1].

a) Infotainment refers to a set of services that deliver a combination of information and entertainment, e.g., video streaming and on-line gaming. These applications have stringent demands in terms of high throughput and low latency, and may require the dynamic maintenance of multicast communication.

b) Safety applications require the exchange of short messages (up to a few hundreds of bytes), but with strict latency (around 10 ms) and reliability (> 99.99%) constraints.

c) Cooperative perception (advanced driving) enables semior fully-automated driving through persistent dissemination of perception data. These operations may require high-throughput connections (up to hundreds of Mbps), due to the detailed nature of the shared contents, while some latency could be tolerated depending on the degree of automation.

d) Platooning refers to the services (e.g., cooperative adaptive cruise control) that make it possible for a group of vehicles that follow the same trajectory to travel in close proximity to one another at highway speeds. A significant amount of information needs to be shared via V2X communications. In addition to the strict latency requirement, the connection reliability and stability are also very critical.

B. Information Sources Taxonomy

Here we list some types of information that can be collected and exchanged by vehicles to support automotive services.

a) Surrounding Information: The awareness of the surrounding environment is the basis of a wide set of services. Such information is typically provided by basic on-board sensors, e.g., radars and sonars, which enable detection and localization of surrounding objects. More sophisticated instrumentation, e.g., cameras and Light Detection and Ranging (LIDAR) sensors, can be used for road signs recognition and classification, and generate high-bitrate raw data flows (from 100 Mbps to 700 Mbps, depending on the image quality) [4].

b) Position Information: Global Positioning System (GPS) offers global time synchronization and absolute (though not always accurate) positioning, although other localization techniques, e.g., based on dead reckoning or image processing, may be required to improve positioning accuracy. Through Basic Safety Messages (BSMs), vehicles can also determine their mutual speeds and accelerations.

c) Traffic Conditions and Prediction: Real-time traffic information can be obtained collecting vehicles' localization measurements and re-broadcasted by network infrastructures. Traffic information may also be complemented with side information, e.g., the presence of sensitive locations (schools, hospitals) or temporary events (city marathons, social/political events), which may have an impact on the traffic in the area.

d) Environmental Conditions: Weather conditions, including rain, snow, fog, dust, ice and black ice, can be provided by national weather-alerting systems and made accessible through network infrastructures. The corresponding information flow is light, with loose reliability and latency constraints.

e) Historical Data: Past observations can be turned into experience. As a vehicle is able to recognize a specific profile (e.g., a driver, a place, a road), it can access its saved historical data and exploit this information, e.g., to adapt its driving decisions. Such historical data may not be available from the vehicles currently on the road, but can be stored in infrastructure or cloud servers and downloaded when required. Data traffic flow is expected to be low, with low latency requirements.

C. Attributes Taxonomy

The value of the information can be assessed based on multiple attributes, categorized in the following.

a) Time Dependency: Typically, the VoI in vehicular networks is affected by obsolescence, so that the value decays over time in a way that is highly application-dependent. For example, safety messages are extremely delay sensitive, while infotainment data is more time-resilient, since buffering and error concealment techniques may maintain good service quality even in the presence of communication gaps.

b) Space Dependency: Analogously, we can define an application-dependent spatial horizon over which a piece of

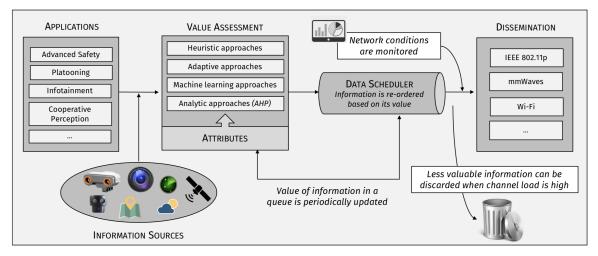


Fig. 2: Block diagram of the VoI assessment process.

information is valuable for the potential receiver(s). For example, for collision-warning applications, sensory data generated by close-by vehicles are more valuable than those coming from farther nodes, while the situation can be the opposite for some perception applications.

c) Information Quality: VoI may depend on the quality of the data, which may be assessed in terms of accuracy (e.g., for GPS coordinates), resolution (e.g., video), and variance. The importance of quality attributes depends on the target application, e.g., high-definition LIDAR images may be of little value for infotainment services, but very precious for safety services instead.

d) Urgency: This attribute discriminates the different pieces of information based on the level of urgency of their target applications, e.g., data used for safety applications have higher urgency than those required for infotainment.

e) Generalizability: This attribute captures the extent of the interest of the information to multiple applications, e.g., GPS can be used by applications ranging from infotainment to safety. Such pieces of information should be awarded higher value than those of interest for a narrower set of services.

f) Novelty: The novelty attribute captures the relative importance of a certain piece of data with respect to the standard flow generated by a source, e.g., a piece of information that can be easily predicted by the receiver, based on the available knowledge and past observations, will have low novelty.

g) Provenance (Information Path): This attribute refers to the entire end-to-end source-to-destination path that the data has followed. If the message has been relayed through multiple hops (e.g., platooned nodes) the carried information may have been more likely accessed or corrupted by malicious attackers, thereby limiting its integrity and, consequently, its value. The VoI assignment may also be based on the *trust* of the destination towards the source providing the information, which may result from past interactions between the endpoints.

III. HOW TO ASSESS THE VALUE OF INFORMATION

Although calculating VoI under unpredictable conditions is not an easy task, still, to date, many literature works have proposed strategies to rate the utility provided by information to specific applications. Along these lines, in Sec. III-A we provide a selection of methods that we believe are the most effective to infer VoI, and in Sec. III-B we discuss how to efficiently disseminate the most valuable pieces of information over wireless networks.

A. Value Assessment

As illustrated in Fig. 2, automotive applications annotate each piece of information they generate with *metadata* to facilitate the value assessment operations. Metadata can include (i) type of information, (ii) timestamp of when the information is generated, (iii) network-level requirements to be satisfied, (iv) importance level of data, (v) accuracy and resolution of data, (vi) source of information. The application streams are then processed by a *value assessment* block which predicts the utility of each information component for potential receiver(s) under the given context. A list of value assessment schemes includes the following proposals, as summarized in Table I.

a) Heuristic Approaches: Heuristic strategies (e.g., greedy methods) are well-known solutions for performing excellent VoI assessment when good empirical functions are available for a specific application domain, and can therefore be used as a benchmark against other solutions. However, they may fail when constrained by runtime limitations or insufficient network resources, and may suffer from significant power consumption and non-negligible delays.

b) Adaptive Approaches: These techniques hierarchically refine value assessment operations by relying on feedback messages which describe how helpful the received information was in relation with the requirements of target applications. Both distributed and edge-assisted approaches are being discussed, and the trade-off involves signal latency, power consumption, system overhead, and cost. In the first case, the endpoints exchange feedback messages through pointto-point transmissions while, in the second case, the feedback is relayed through edge/cloud computing systems. While incurring communication overhead for both data collection and model distribution, edge-assisted solutions leverage a much larger data set for model training than in a distributed strategy, thereby resulting in a more accurate VoI estimation. In turn, distributed methods can process the feedback in real time, thereby yielding more responsive operations, a critical requirement for most safety-related services.

TABLE I: Review of the VoI assessment strategies presented in Sec. III-A.

Value assessment strategy	Challenges
<i>Heuristic</i> : VoI assessment through greedy methods or exhaustive search (it can be considered as a benchmark solution)	Require good empirical functionsPower consumption and runtime limitations
<i>Adaptive</i> : Refine VoI operations through feedback (via point-to-point transmissions or edge-assisted operations)	Latency (for edge-assisted methods)Communication overhead
<i>Machine Learning</i> : VoI depends on the correlation (signals can be estimated from a combination of already available knowledge)	Require database (not publicly available)Computationally inefficient (for limited on-board resources)
<i>Analytic</i> : VoI assessment through mathematical models (e.g., stochastic theory, information theory, empirical evaluations)	Not suitable for real-time VoI estimationsBased on subjective comparative judgments (AHP)

c) Machine Learning (ML) Approaches: Generative Deep Neural Networks can be used to measure the mutual information of different combinations of the sensory readings and dynamically assign them value scores which depend on the degree of correlation. Similarly, autoencoders can be trained in an unsupervised manner to extract features from input vectors and predict the a posteriori probability of a sequence given its entire history. ML can also develop models that link VoI to actions (e.g., settings of link parameters) and effects (e.g., the corresponding performance metrics), in such a way that actions are optimized to the specific operational scenario. Despite some encouraging features, ML approaches require a large amount of sensory observations for training, which are often not publicly available. Furthermore, ML operations can hardly be completed in low latency, especially considering the limited on-board computational resources of budget car models.

d) Analytic Approaches: Analytic approaches achieve VoI estimation through mathematical models. Stochastic methods, i.e., continuous-time Markov chains, recreate network scenarios and estimate the value that the availability of various sensor information might bring to the receiver at different times. Information theory can then be applied to quantify the expected VoI based on its novelty for potential receivers [13]. These approaches provide fine-grained analysis of VoI tuned to the specifics of the modeled scenario but are not suitable for real-time VoI. Analytic Hierarchy Process (AHP) methods [14] can be employed to value information in various application domains based on pairwise comparisons of specific criteria and to ultimately score the different data dissemination alternatives. However, the AHP methodology is not an absolute decision making technique, since relative importance levels are empirically determined based on subjective comparative judgments. For a more detailed description of the AHP method we refer to Sec. IV.

For completeness, we must mention that value assessment operations should be preceded by preliminary on-board processing of sensor observations, to allow the sender to validate the integrity of the acquired information and determine whether it embeds valuable characteristics for receiver(s). This also prevents circulation of redundant or duplicate data [15].

B. Data Scheduler

The *data scheduler* sorts the pieces of information in a descending order of value and sequentially forwards them to the surrounding receivers. The scheduling decision must depend on the type of service that the acquired measurements intend to provide. In particular, a distinction between critical and non-critical services must be made (in the last case, pieces

of data can be aggregated or modified at the application layer before being actually exchanged among the nodes to promote resource consumption minimization).

C. Dissemination

Timely and accurate data dissemination must be guaranteed through any type of wireless interface for V2X communications, including, but not limited to, IEEE 802.11p, LTE, Wi-Fi and the mmWave technology. Generally, IEEE 802.11p and LTE systems offer relatively low-rate connectivity but guarantee very stable and robust transmissions at short/medium distances (thanks to the intrinsic stability of the low-frequency channels and the omnidirectional transmissions). Conversely, mmWave systems support very high-throughput connections but exhibit high instability due to the severe signal propagation characteristics and the need to maintain beam alignment [2], [3]. In this context, dissemination operations can be improved by using multiple radios in parallel (i.e., *hybrid networking*) to complement the limitations of each type of network.

IV. VOI ASSESSMENT: THE AHP APPROACH

In this section we consider an illustrative example that explains how to compute VoI using the AHP technique [14] introduced in Sec. III-A. We chose the AHP strategy for its generality and computational simplicity. In this example, for the ease of the simulations, we focus on a subset of the attributes (i.e., time/space dependency and information quality), information sources (i.e., surrounding and position information) and applications (i.e., safety) described in Sec. II.

Step 1: Determination of the attribute weights. First, AHP derives the relative priorities for the attributes by populating a pairwise comparison matrix M_a (represented in Table II) with comparison scores (ranging from 1/9 to 9 according to the Saaty comparison scale [16]) assessing the value of the attributes in the row relative to those in the column. For instance, we chose to constrain time-dependency to be "moderately more important" than information quality (the Saaty score is set to 3) since, even though the network requires safety-related information to be reliable, it still needs to prioritize timely dissemination. The interdependency of space and quality attributes is finally modeled as a function of γ .

As soon as the comparison scores have been determined, attribute weights w_a are computed by evaluating the normalized principal eigenvector of M_a , i.e., the eigenvector that corresponds to the eigenvalue with the largest magnitude.

TABLE II: Pairwise comparison matrix M_a of VoI attributes for safety applications. Interdependency among attributes is modeled as a function of γ .

Attribute	Application: Safety		
Attribute	Time	Space	Information
	Dependency	Dependency	Quality
Time-Dependency	1	1	3
Space-Dependency	1	1	γ
Information Quality	1/3	$1/\gamma$	1

Step 2: Determination of the conditional information weights. AHP is now used for ranking the different kinds of information to be disseminated. First, the algorithm compares how each piece of information fares against the others for each of the attributes defined in the previous step. For example, we assume that, along the quality attribute, the distribution of high-resolution sensory images (which represent surrounding information) is "strongly more important" than the dissemination of precise position information to support safety-related applications. Second, the conditional weights $w_{d|a}$ for each information source, conditioned to each attribute, are derived by calculating the normalized principal eigenvectors.

Step 3: Vol Determination. AHP assigns value to information by multiplying the attribute weights w_a from Step 1 with the conditional information weights $w_{d|a}$ from Step 2. The result of this procedure is shown in Fig. 3 as a function of γ . Notice that our conclusions have both mathematical validity, as the comparison scores have been derived from a ratio scale, and an empirical interpretation, since AHP assumes that the pairwise comparison process involves domain experts that assess which attributes and information sources are more important than others. As expected, the value of surrounding and position information goes opposite ways since dissemination of one kind of data must be prioritized at the expense of the other. Moreover, we observe that, since in Step 2 we chose to prefer surrounding information over position information along the quality attribute, the overall value of surrounding information drops significantly with the reduction in quality's relative importance as γ increases. This makes intuitive sense as it becomes increasingly less valuable to share inaccurate perception data. Finally, AHP requires that the attribute comparison scores in M_a satisfy a consistency rule, defined in [14], which imposes that their determination be based on some rationality which guarantees that the assigned attribute interdependencies are fully representative of the application under consideration. In Fig. 3 we have marked in gray the range of γ for which the consistency rule is satisfied.

V. CONCLUSIONS AND OPEN CHALLENGES

Assigning VoI is fundamental to discriminate the importance of the different information sources, in order to prevent the overload of transmission links. In this article, we characterized VoI in vehicular networks and investigated data dissemination methods to tackle capacity issues. We showed that the VoI depends on the environment in which the nodes are deployed and evolves as a function of spatial, temporal and quality criteria.

This work opens up some interesting research directions. In particular, intelligent VoI-aware solutions, able to capture the ever evolving characteristics of the vehicular environment and to dynamically adapt the dissemination scheme accordingly (e.g., based on feedback messages from the receivers or

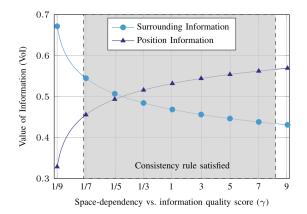


Fig. 3: Value of information for various time-dependency vs. information quality scores. Values within the gray area are derived from pairwise comparison scores γ that satisfy the consistency rule [14].

on learning strategies), should be designed. Moreover, the algorithms should regularly forecast the future VoI of a given data for all the potentially interested destination nodes based on the knowledge that has already been acquired through previous observations. The investigation of these challenges is still an open issue and will be part of our future research.

REFERENCES

- [1] 3GPP, "Enhancement of 3GPP support for V2X scenarios (Release 15)," *TS 22.186*, 2018.
- [2] M. Giordani, A. Zanella, T. Higuchi, O. Altintas, and M. Zorzi, "On the Feasibility of Integrating mmWave and IEEE 802.11p for V2V Communications," *1st IEEE CAVS*, 2018.
- [3] —, "Performance Study of LTE and mmWave in Vehicle-to-Network Communications," *IEEE 17th Annual Mediterranean Ad Hoc Networking Workshop (Med-Hoc-Net)*, 2018.
- [4] J. Choi, V. Va, N. Gonzalez-Prelcic, R. Daniels, C. R. Bhat, and R. W. Heath, "Millimeter-Wave Vehicular Communication to Support Massive Automotive Sensing," *IEEE Communications Magazine*, vol. 54, no. 12, pp. 160–167, December 2016.
- [5] M. Giordani, A. Zanella, and M. Zorzi, "Millimeter wave communication in vehicular networks: Challenges and opportunities," in 6th IEEE MOCAST, May 2017.
- [6] S. Kaul, R. Yates, and M. Gruteser, "Real-time status: How often should one update?" in *IEEE INFOCOM*, March 2012.
- [7] R. A. Howard, "Information value theory," *IEEE Transactions on Systems Science and Cybernetics*, vol. 2, no. 1, pp. 22–26, Aug. 1966.
- [8] R. Y. Wang and D. M. Strong, "Beyond accuracy: What data quality means to data consumers," *Journal of management information systems*, vol. 12, no. 4, pp. 5–33, Dec. 1996.
- [9] S. Basagni, L. Boloni, P. Gjanci, C. Petrioli, C. A. Phillips, and D. Turgut, "Maximizing the value of sensed information in underwater wireless sensor networks via an autonomous underwater vehicle," in *IEEE INFOCOM*, 2014.
- [10] N. Suri, G. Benincasa, R. Lenzi, M. Tortonesi, C. Stefanelli, and L. Sadler, "Exploring value-of-information-based approaches to support effective communications in tactical networks," *IEEE Communications Magazine*, vol. 53, no. 10, pp. 39–45, Oct. 2015.
- [11] C. Bisdikian, L. M. Kaplan, and M. B. Srivastava, "On the quality and value of information in sensor networks," ACM Transactions on Sensor Networks (TOSN), vol. 9, no. 4, p. 48, Jul. 2013.
- [12] E. Fasolo, M. Rossi, J. Widmer, and M. Zorzi, "In-network aggregation techniques for wireless sensor networks: a survey," *IEEE Wireless Communications*, vol. 14, no. 2, May 2007.
- [13] T. Higuchi, M. Giordani, A. Zanella, M. Zorzi, and O. Altintas, "Value-Anticipating V2V Communications for Cooperative Perception," 30th IEEE Intelligent Vehicles Symposium (IV), 2019.
- [14] E. Mu and M. Pereyra-Rojas, "Understanding the Analytic Hierarchy Process," in *Practical Decision Making using Super Decisions*. Springer, 2018, pp. 7–22.
- [15] M. Giordani, T. Higuchi, A. Zanella, O. Altintas, and M. Zorzi, "A Framework to Assess Value of Information in Future Vehicular Networks," 20th ACM MobiHoc Workshops, 2019.
- [16] T. L. Saaty, Decision making for leaders: the analytic hierarchy process for decisions in a complex world. RWS publications, 1990.