A Hardware-Efficient ADMM-Based SVM Training Algorithm for Edge Computing

Shuo-An Huang, Student Member, IEEE and Chia-Hsiang Yang, Senior Member, IEEE

Abstract—This work demonstrates a hardware-efficient support vector machine (SVM) training algorithm via the alternative direction method of multipliers (ADMM) optimizer. Low-rank approximation is exploited to reduce the dimension of the kernel matrix by employing the Nyström method. Verified in four datasets, the proposed ADMM-based training algorithm with rank approximation reduces $32 \times$ of matrix dimension with only 2% drop in inference accuracy. Compared to the conventional sequential minimal optimization (SMO) algorithm, the ADMMbased training algorithm is able to achieve a 9.8×10^7 shorter latency for training 2048 samples. Hardware design techniques, including pre-computation and memory sharing, are proposed to reduce the computational complexity by 62% and the memory usage by 60%. As a proof of concept, an epileptic seizure detector chip is designed to demonstrate the effectiveness of the proposed hardware-efficient training algorithm. The chip achieves a $153,310 \times$ higher energy efficiency and a $364 \times$ higher throughput-to-area ratio for SVM training than a high-end CPU. This work provides a promising solution for edge devices which require low-power and real-time training.

Index Terms—Support vector machine (SVM), on-line training, alternative direction method of multipliers (ADMM), rank approximation, hardware-efficient realization

I. INTRODUCTION

N machine learning, support vector machine (SVM) can solve binary classification problems with a well geometric interpretation [1]. An SVM classifier distinguishes two classes of data by finding a decision boundary from the training samples in the feature space. Among all possible decision boundaries, the SVM seeks the one with the minimum classification error and the maximum decision margin, as shown in Fig. 1. Linear SVM was originally devised for binary classification problems [1]. Later on, non-linear SVM [2] was proposed to achieve a higher classification accuracy with nonlinear decision boundary by applying a kernel transformation. In addition to binary classification, SVM is also utilized to handle multi-class classification problems [3]. Although neural networks with deep structure have demonstrated excellent classification accuracy in many applications, the SVM is believed to be more effective for classification problems with limited training data [4]. Moreover, SVM classifiers feature low computational complexity in inference, which is well suited for edge devices with stringent energy budget. Examples include

-5 -5 -5 -5 -5 -3 -1 Feature A Fig. 1. A linear SVM classifier finds the decision boundary

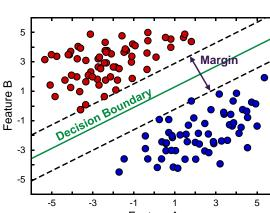
Fig. 1. A linear SVM classifier finds the decision boundary with the largest margin.

epileptic seizure detection [5], motion tracking for autopilot [6], and preliminary object classification and recognition [7].

For inference, the SVM model is pre-trained and loaded in the devices. However, a well-trained model may not be possible when input features vary over time. For instance, seizure patterns change over time, a pre-trained model [5] could become obsolete for accurate long-term detection. Under this situation, model adaptation can be applied for the classification model. In [8], the recorded data are transmitted to an external device wirelessly and the updated model was sent back for model adaptation. However, the off-line model adaptation poses several issues, including potential data loss and privacy leakage [9]. Therefore, SVM model adaptation through on-line training is essential [10].

However, on-line SVM training is challenging for hardware realization. It can be formulated as solving an optimization problem to minimize the cost function associated with the classification error and the magnitude of the margin. Several decomposition techniques, such as sequential minimum optimization (SMO) [11], LIBSVM [12] and cutting-plane methods [13], have been developed to solve the SVM training problem. Among these techniques, the SMO algorithm is widely used because it iteratively solves a two-variable quadratic programming (QP) problem, rather than directly solving a large-scale QP problem. However, the nested structure of the SMO limits potential acceleration through hardware parallelism, which leads to a long computation latency.

A hardware-efficient alternative direction method of multipliers (ADMM) [14] algorithm is exploited in this work to achieve a short training latency. The ADMM-based SVM



This work was supported by Ministry of Science and Technology, Taiwan, under Grant MOST 106-2314-B-002-184. This research was also supported by NOVATEK Fellowship.

S.-A. Huang is with the Graduate Institute of Electronics Engineering, National Taiwan University, Taipei, Taiwan.

C.-H. Yang is with the Department of Electrical Engineering and Graduate Institute of Electronics Engineering, National Taiwan University, Taipei, Taiwan. (e-mail: chyee@ntu.edu.tw).

training algorithm features a less-loop structure, which can be processed in parallel. ADMM has been utilized to solve linear SVM with feature selection [15]. However, applying the ADMM algorithm to non-linear SVM training for hardware implementation is difficult because large-scale matrices are involved for optimization. Low-rank approximation by employing the Nyström method [16] is adopted in this work to greatly reduce the matrix dimension, yielding feasible hardware mapping. Several datasets are used to verify the functionality of the proposed training algorithm. The contributions of this work include

- Applying low-rank approximation to the Nyström method reduces the overall computational complexity and the memory storage reduction by 97% and 87%, respectively for the training algorithm.
- Hardware for eigenvalue decomposition is shared for matrix inversion in Nyström method and solving the linear system in iterative update phase, which achieves 37% of silicon area reduction.
- Pre-computation for matrix matrix achieves computational complexity reduction by 22% for hardware mapping.
- Combining the common terms by employing intermediate variables reduces the computational complexity by 51%.
- Memory sharing for intermediate variables that reduces the memory usage by 60% for storing training samples.
- A seizure detection chip with on-line model adaptation demonstrates the effectiveness of the proposed SVM training algorithm and the hardware-efficient mapping methodology.

The remainder of this paper is organized as follows. Section II briefly reviews inference and training for SVM. Section III describes the ADMM-based training algorithm and rank approximation. Section IV demonstrates the performance of the ADMM-based training algorithm and shows the superiority of the ADMM-based algorithm. Section V shows the proposed design techniques for efficient hardware mapping. An design example for epileptic seizure detection is shown in Section VI. Finally, Section VII concludes this paper.

II. PRELIMINARIES OF SVM CLASSIFIER

An SVM classifier can be linear or non-linear based on the type of the decision boundary. Fig. 2 shows both linear and non-linear SVMs. The decision boundary of the linear SVM classifier is an affine hyperplane that separates the data linearly. However, a linear SVM classifier fails to well classify two classes of data when the data are not linearly separable. In contrast, a non-linear SVM classifier improves the classification performance by applying a kernel that transforms the original features into a higher-dimensional feature space [17]. Generally, the non-linear SVM classifier achieves a better classification performance than the linear one.

A. SVM Inference

Inference is the prediction process for the data that are not in the training dataset. The SVM inference features low computational complexity. Thus, it is suitable for low-power applications.

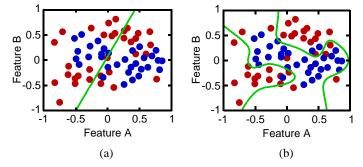


Fig. 2. Binary classification using (a) linear SVM classifier and (b) non-linear SVM classifier.

1) Linear SVM Inference: Considering the original mdimensional data x and a mapping function ϕ that extracts n features from x (i.e., $\phi : \mathbb{R}^m \to \mathbb{R}^n$), the corresponding classification function \tilde{y} can be calculated by

$$\widetilde{y} = \operatorname{sign}\left(\phi(\mathbf{x})^{T}\boldsymbol{\beta} + \beta_{0}\right), \qquad (1)$$

where $\beta \in \mathbb{R}^n$ is denoted as the model weight and $\beta_0 \in \mathbb{R}$ is the bias.

2) Non-linear SVM Inference: A kernel is applied to transform the data from the feature space to a higher-dimensional one where the data can be classified more easily [17]. Considering N training samples $\{(\mathbf{x}_i, y_i)\}_{i=1}^N$, where $\mathbf{x}_i \in \mathbb{R}^m$ with the associated labels, $y_i \in \{-1, +1\}$, and the kernel function $k(\mathbf{x}_i, \mathbf{x}_j)$, the corresponding classification function \tilde{y} for the unlabelled data \mathbf{x} can be determined by

$$\widetilde{y} = \operatorname{sign}\left(\sum_{i=1}^{N} \alpha_i y_i k\left(\mathbf{x}_i, \mathbf{x}\right) + b\right),$$
 (2)

where $\alpha \in \mathbb{R}^N$ and $b \in \mathbb{R}$ are the model weights and the bias, respectively. A commonly used kernel function is the radial basis function (RBF) (the so-called Gaussian kernel), given by

$$k\left(\mathbf{x}_{i}, \mathbf{x}_{j}\right) = \exp\left(\gamma \left\|\mathbf{x}_{i} - \mathbf{x}_{j}\right\|_{2}^{2}\right), \qquad (3)$$

where γ is a negative scaling factor that controls the decay rate of the Gaussian kernel. The RBF demonstrates a nonlinear mapping in the Euclidean distance between each training sample \mathbf{x}_i and unlabelled data \mathbf{x} .

Inference for both linear and non-linear SVM classifiers only require multiplications and additions, except that the exponentiation is needed for non-linear SVM inference. The hardware for the exponentiation can be efficiently realized by Coordinate Rotation DIgital Computer (CORDIC) [18], [19]. Additionally, only the non-zero model weights and the corresponding features need to be stored, thus SVM classifiers are suitable for edge devices.

B. SVM Training

The objective of the SVM training is to learn a decision boundary that can separates two classes of data. The SVM model weights associate with a minimized cost that is related to the misclassified error and the model regularization cost. 1) Linear SVM training: Given the training samples x_i and their corresponding labels y_i , SVM training can be formulated as a minimization problem given by

$$\min_{\boldsymbol{\beta} \in \mathbb{R}^{n}, \beta_{0} \in \mathbb{R}} \sum_{i=1}^{N} \left(1 - y_{i} \left(\beta_{0} + \phi(\mathbf{x}_{i})^{T} \boldsymbol{\beta} \right) \right)_{+} + \frac{\lambda}{2} ||\boldsymbol{\beta}||_{2}^{2}, \quad (4)$$

where $(f(\mathbf{x}))_+ = \max (1 - f(\mathbf{x}), \mathbf{0})$ is a Hinge loss function which quantifies the error of mis-classified data [20]. The regularization term is weighted by a parameter λ to control the sparsity of the SVM model weights. The solutions β and β_0 in (4) are the model weights and the bias, respectively, for the linear SVM classifier.

2) Non-linear SVM training: Based on the Karush-Kuhn-Tucker (KKT) condition [21], the model weights β of linear SVM classifier can be expressed as a linear combination of the features and their corresponding weights α , as represented by

$$\boldsymbol{\beta} = \sum_{i=1}^{N} \alpha_i y_i \phi\left(\mathbf{x}_i\right),\tag{5}$$

which builds the connection to transform linear SVM training to non-linear SVM training. Substituting β in (5) for (4) and defining the kernel function $k(\mathbf{x}_i, \mathbf{x}_j) = \phi(\mathbf{x}_i)^T \phi(\mathbf{x}_j)$, nonlinear SVM training can be reformulated by

$$\min_{\boldsymbol{\alpha} \in \mathbb{R}^{N}, b \in \mathbb{R}} \sum_{i=1}^{N} \left(1 - \left(\boldsymbol{\Psi}_{i} \cdot \boldsymbol{\alpha} + y_{i} b \right) \right)_{+} + \frac{\lambda}{2} \boldsymbol{\alpha}^{T} \boldsymbol{\Psi} \boldsymbol{\alpha}, \quad (6)$$

where $\Psi \in \mathbb{R}^{N \times N}$ is the kernel matrix which measures the similarities among all the training samples, and each element in Ψ is defined by

$$\Psi_{ij} := y_i y_j k\left(\mathbf{x}_i, \mathbf{x}_j\right), i, j = 1, 2, 3, ..., N.$$
(7)

For both linear and non-linear SVM classifiers, the computational complexity for the training is much higher than that for inference. A training algorithm that can be efficiently mapped on hardware is required for edge devices.

III. ADMM-BASED TRAINING ALGORITHM

A hardware-friendly ADMM algorithm is considered in this work. It partitions a large optimization problem into several smaller sub-problems that are easier to solve [14]. The ADMM-based SVM training algorithm allows for parallel processing in each iteration, reducing the processing latency.

A. ADMM-Based Training Algorithm for Linear SVM

....

ADMM is exploited to perform variable selection efficiently for SVM training [15]. A similar formulation and optimization procedure are adopted in this work. SVM training in (4) can be re-written in an equivalent constrained minimization problem in vector form by introducing an auxiliary variable $\mathbf{a} \in \mathbb{R}^N$:

$$\min_{\boldsymbol{\beta},\beta_0} \sum_{i=1}^{N} (a_i)_+ + \frac{\lambda}{2} ||\boldsymbol{\beta}||_2^2, \quad s.t. \quad \mathbf{a} = \mathbf{1} - \mathbf{Y} \left(\mathbf{X} \boldsymbol{\beta} + \beta_0 \mathbf{1} \right),$$
(8)

where \mathbf{Y} is the diagonal matrix with training labels, and \mathbf{X} is the matrix with training samples, each row of which is a

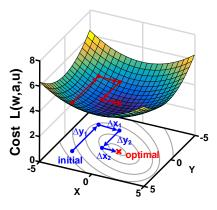


Fig. 3. The optimization process of ADMM for a twodimensional convex optimization problem.

feature vector of a training sample. The augmented Lagrangian function transforms the original problem into an unconstrained convex optimization problem with additional ℓ_2 -norm penalty [15]:

$$L(\boldsymbol{\beta}, \beta_0, \mathbf{a}, \mathbf{u}) = \sum_{i=1}^{N} (a_i)_+ + \frac{\lambda}{2} ||\boldsymbol{\beta}||_2^2 + \langle \mathbf{u}, \mathbf{1} - \mathbf{Y} (\mathbf{X}\boldsymbol{\beta} + \beta_0 \mathbf{1}) - \mathbf{a} \rangle + \frac{u_1}{2} ||\mathbf{1} - \mathbf{Y} (\mathbf{X}\boldsymbol{\beta} + \beta_0 \mathbf{1}) - \mathbf{a}||_2^2,$$
⁽⁹⁾

where **u** is the Lagrange multiplier and u_1 is the parameter for the penalty term. The ADMM optimizer solves the convex problem in (9) by splitting it into three sub-problems with respect to variables β , **a**, and **u**:

$$\begin{pmatrix} \boldsymbol{\beta}^{(k+1)}, \beta_0^{(k+1)} \end{pmatrix} = \arg\min_{\boldsymbol{\beta}, \beta_0} L\left(\boldsymbol{\beta}^{(k)}, \beta_0^{(k)}, \mathbf{a}^{(k)}, \mathbf{u}^{(k)}\right), \\ \mathbf{a}^{(k+1)} = \arg\min_{\mathbf{a}} L\left(\boldsymbol{\beta}^{(k+1)}, \beta_0^{(k+1)}, \mathbf{a}^{(k)}, \mathbf{u}^{(k)}\right), \\ \mathbf{u}^{(k+1)} = \arg\min_{\mathbf{u}} L\left(\boldsymbol{\beta}^{(k+1)}, \beta_0^{(k+1)}, \mathbf{a}^{(k+1)}, \mathbf{u}^{(k)}\right),$$
(10)

where k denotes the iteration. In each variable update step, the Lagrangian function L is minimized with respect to a single variable while the other variables remain fixed. Fig. 3 illustrates the conceptualization of optimization process for a two-dimensional convex problem. The $\beta^{(k)}$ is used to update $\beta^{(k+1)}$, and $\beta^{(k+1)}$ is then utilized to update $\alpha^{(k)}$, as shown in (10). Similarly, the new updated variables $\beta^{(k+1)}$ and $\alpha^{(k+1)}$ are used for the update of $\mathbf{u}^{(k)}$. A variable is updated and the updated variable is then used in the next iteration with respect to another variable.

Algorithm 1 shows the ADMM-based linear SVM training algorithm. The derivative of L with respect to each target variable is set to 0 to find the closed-form solution for each sub-problem in (10). A gradient descent method is exploited to minimize the Lagrange function along the negative-gradient direction. The variables are iteratively updated in Steps 3 to 5. The algorithm terminates when the model weight β and the bias β_0 both converge.

Input: $\mathbf{X} \in \mathbb{R}^{N \times p}$: training samples matrix; $\mathbf{Y} \in \mathbb{R}^{N \times N}$: diagonal matrix with labels; Output: $\boldsymbol{\beta} \in \mathbb{R}^{p \times 1}$: model weight; $\boldsymbol{\beta}_0 \in \mathbb{R}$: bias; 1: initialize: $\boldsymbol{\beta}^{(0)}, \boldsymbol{\beta}_0^{(0)}$ 2: repeat 3: Solve linear equation system $\begin{pmatrix} \lambda \mathbf{I} + \mu_1 \mathbf{X}^T \mathbf{X} & \mu_1 \mathbf{X}^T \mathbf{1} \\ \mu_1 \mathbf{1}^T \mathbf{X} & \mu_1 n \end{pmatrix} \begin{pmatrix} \boldsymbol{\beta}^{(k+1)} \\ \boldsymbol{\beta}_0^{(k+1)} \end{pmatrix} = \begin{pmatrix} \mathbf{X}^T \mathbf{Y} \mathbf{u}^{(k)} - \mu_1 \mathbf{X}^T \mathbf{Y} \left(\mathbf{a}^{(k)} - \mathbf{1} \right) \\ \mathbf{1}^T \mathbf{Y} \mathbf{u}^{(k)} - \mu_1 \mathbf{1}^T \mathbf{Y} \left(\mathbf{a}^{(k)} - \mathbf{1} \right) \end{pmatrix}$ 4: $\mathbf{a}^{(k+1)} = S_{\frac{1}{\mu_1}} \left(\mathbf{1} + \frac{\mathbf{u}^{(k)}}{\mu_1} - \mathbf{Y} \left(\mathbf{X} \boldsymbol{\beta}^{(k+1)} + \boldsymbol{\beta}_0^{(k+1)} \mathbf{1} \right) \right)$ 5: $\mathbf{u}^{(k+1)} = \mathbf{u}^{(k)} + \mu_1 \left(\mathbf{1} - \mathbf{Y} \left(\mathbf{X} \boldsymbol{\beta}^{(k+1)} + \boldsymbol{\beta}_0^{(k+1)} \mathbf{1} \right) - \mathbf{a}^{(k+1)} \right)$ 6: $\mathbf{until} \left\| \begin{pmatrix} \boldsymbol{\beta}^{(k+1)} \\ \boldsymbol{\beta}_0^{(k+1)} \end{pmatrix} - \begin{pmatrix} \boldsymbol{\beta}^{(k)} \\ \boldsymbol{\beta}_0^{(k)} \end{pmatrix} \right\|_2^2 \leq \varepsilon$

Updating $\mathbf{a}^{(k)}$, which involves the Hinge loss function, can be solved efficiently. By manipulating the terms in (9), updating $\mathbf{a}^{(k)}$ is reformulated as

...

$$\mathbf{a}^{(k+1)} = \arg\min_{\mathbf{a}} \frac{1}{u_1} \sum_{i=1}^{N} \left(a_i^{(k)} \right)_+ \\ + \frac{1}{2} \left\| \mathbf{1} + \frac{\mathbf{u}^{(k)}}{\mu_1} - \mathbf{Y} \left(\mathbf{X} \boldsymbol{\beta}^{(k+1)} + \beta_0^{(k+1)} \mathbf{1} \right) - \mathbf{a}^{(k)} \right\|_2^2.$$
(11)

The scalar form, which can be applied to vector form elementwisely, is given by

Let
$$S_{\delta}(\theta) = \arg\min_{x} \delta \cdot x_{+} + \frac{1}{2} \|x - \theta\|_{2}^{2}$$
,
Then $S_{\delta}(\theta) = \begin{cases} \theta - \delta, \quad \theta > \delta \\ 0, \quad 0 \le \theta \le \delta \\ \theta, \quad \theta < 0 \end{cases}$ (12)

where δ is a scalar and θ is a term that excludes the target variable x (see [22] for details). The variable $\mathbf{a}^{(k+1)}$ can be computed efficiently, as described in Step 4 in **Algorithm 1**.

In Step 3, solving the linear equation dominates the overall computational complexity. To solve a linear system $A\mathbf{x} = \mathbf{b}$, a conjugate gradient method [23] or a matrix inversion method (i.e., $\mathbf{x} = A^{-1}\mathbf{b}$) can be applied. Although the conjugate gradient method avoids matrix inversion and guarantees to solve the linear system within finite iterations, a long latency is usually needed for convergence. By contrary, the matrix inversion method achieves a shorter latency, which is more suitable for real-time applications. Additionally, the system matrix in Step 3 is fixed since the training sample matrix \mathbf{X} is fixed during the entire training process. Given a fixed system matrix, the inverse of the system matrix can be computed only once and reused for each iteration. This significantly reduces the computational complexity for SVM training.

B. ADMM-Based Training Algorithm for Non-Linear SVM

The original formulation for non-linear SVM training in (6) can be solved by the ADMM algorithm and the kernel matrix Ψ can be decomposed into several matrices. This transforms a

non-linear SVM training problem into a linear SVM training problem with a similar structure [24]. The approximate kernel matrix $\tilde{\Psi}$ can be decomposed by

$$\Psi \approx \tilde{\Psi} = \mathbf{V}\mathbf{V}^T,\tag{13}$$

where $\mathbf{V} \in \mathbb{R}^{\mathbf{N} \times \mathbf{r}}$ is a rank-*r* matrix. By substituting $\mathbf{V}\mathbf{V}^{T}$ for $\boldsymbol{\Psi}$, (6) can be reformulated as

$$\min_{\boldsymbol{\alpha} \in \mathbb{R}^{N}, b \in \mathbb{R}} \sum_{i=1}^{N} \left(1 - \left(\mathbf{v}_{i}^{T} \mathbf{V}^{T} \boldsymbol{\alpha} + y_{i} b \right) \right)_{+} + \frac{\lambda}{2} \boldsymbol{\alpha}^{T} \mathbf{V} \mathbf{V}^{T} \boldsymbol{\alpha},$$
(14)

where \mathbf{v}_i denotes $\mathbf{V}_i^{\mathrm{T}}$, which is defined as the *i*-th row of **V**. By replacing $\mathbf{V}^T \boldsymbol{\alpha}$ with $\boldsymbol{\eta}$ and **YV** with $\widetilde{\mathbf{X}}$, (14) can be rewritten as

$$\min_{\boldsymbol{\eta} \in \mathbb{R}^r, b \in \mathbb{R}} \sum_{i=1}^N \left(1 - y_i \left(\widetilde{\mathbf{x}}_i^T \boldsymbol{\eta} + b \right) \right)_+ + \frac{\lambda}{2} \boldsymbol{\eta}^T \boldsymbol{\eta}.$$
(15)

Compared with (4), (15) is exactly the form of the original problem for a linear SVM training problem. Thus, (15) can be solved by **Algorithm 1** and the temporary weight coefficient η and bias b can be obtained. The original weight coefficient α for the non-linear SVM classifier in (6) can be recovered from an overdetermined linear system with N unknown variables and r linear equations, given by

$$\boldsymbol{\eta} = \mathbf{V}^T \boldsymbol{\alpha}. \tag{16}$$

The overdetermined linear system requires at most r non-zero elements for valid solutions. That is, α is a sparse solution, which is an $N \times 1$ vector with r non-zero elements.

C. Low-rank Approximation

Apparently, the sparsity of the ADMM-based SVM model is related to the rank r in (13), and a dense solution occurs when Ψ is a rank-N matrix. However, a rank-N matrix \mathbf{V} associated with inversion of an $N \times N$ matrix is infeasible for dedicated hardware mapping when hundreds to thousands of training samples are considered. To reduce the matrix dimension, Nyström method [16] is exploited in this work to reduce the rank of \mathbf{V} for approximating the matrix Ψ $\begin{array}{l} \hline \mathbf{Input:} \ \mathbf{X} \in \mathbb{R}^{N \times p} \text{: training samples matrix; } \mathbf{Y} \in \mathbb{R}^{N \times N} \text{:} \\ \text{diagonal matrix with labels;} \\ \hline \mathbf{Output:} \ \boldsymbol{\alpha} \in \mathbb{R}^{N \times 1} \text{: weight vector; } b \in \mathbb{R} \text{: bias;} \\ \text{i:} \ \boldsymbol{\Psi}_{G} = \left[y_{i}y_{j}k(x_{i},x_{j})\right]_{i,j=1,\cdots N} \\ \text{2: Perform EVD } \left[\boldsymbol{\Psi}_{G}\right]_{MM} = \mathbf{QDQ}^{T} \\ \text{3:} \ \mathbf{V} = \left[\boldsymbol{\Psi}_{G}\right]_{.,M}\mathbf{Q}_{.,r}\mathbf{D}_{r,r}^{-1/2} \\ \text{4:} \ \mathbf{X}' = \mathbf{YV} \\ \text{5:} \ [\mathbf{w}, b] = \text{LinearADMMSolver} \left(\mathbf{X}', \mathbf{Y}\right) \\ \text{6:} \ \alpha_{i} = \left\{ \begin{array}{c} \left[\mathbf{Q}_{.,r}\mathbf{D}_{r,r}^{-1/2}\mathbf{w}\right]_{i} , & i \in M \\ 0 & , & i \notin M \end{array} \right. \end{cases}$

[24]. Such approximation reduces the dimension for matrix inversion from $N \times N$ to $r \times r$.

The Nyström method finds the rank-r matrix V for approximating an $N \times N$ symmetric matrix, as given in (13). The procedure is illustrated as follows.

- Step 1: Specify an integer c with $r \leq c \leq N$.
- Step 2: Randomly choose c elements in set $\{1, 2, 3, ..., N\}$ to generate a subset M.
- Step 3: Perform eigenvalue decomposition (EVD) on matrix $\Psi_{MM} = \mathbf{Q}\mathbf{D}\mathbf{Q}^T$, where Ψ_{MM} is a sub-matrix of Ψ with corresponding row and column indices in subset M, $\mathbf{Q} \in \mathbb{R}^{c \times c}$ is an orthogonal matrix, and $\mathbf{D} \in \mathbb{R}^{c \times c}$ is a diagonal matrix with decreasing non-negative eigenvalues.
- Step 4: Retain the first r entries of D as an approximation to produce W_{c,r} = Q_{⋅,r}D_{r,r}Q_{⋅,r}^T ∈ ℝ^{c×c}.
 Step 5: Perform matrix inversion on W_{c,r} to produce W⁺_{c,r} =
- Step 5: Perform matrix inversion on $\mathbf{W}_{c,r}$ to produce $\mathbf{W}_{c,r}^+ = \mathbf{Q}_{\cdot,r} \mathbf{D}_{r,r}^{-1} \mathbf{Q}_{\cdot,r}^{T}$.
- Step 6: Approximated matrix $\widetilde{\Psi} = \Psi_{\cdot,M} \mathbf{W}_{c,r}^+ \Psi_{\cdot,M}^{T}$.

From (13), Step 4, and Step 6, the matrix \mathbf{V} can be generated as

$$\mathbf{V} = \mathbf{\Psi}_{\cdot,M} \mathbf{Q}_{\cdot,r} \mathbf{D}_{r,r}^{-\frac{1}{2}}, \quad \mathbf{V} \in \mathbb{R}^{N \times r}.$$
 (17)

In the Nyström method, the parameters c and r determine the approximation performance and the succeeding classification accuracy. The overall ADMM-based algorithm with rank approximation for non-linear SVM training is summarized in **Algorithm 2**.

Low-rank approximation reduces the computational complexity for both matrix inversion and variable update. Assume that the rank of the kernel matrix is reduced from N to r by applying the low-rank approximation, the dimension of the input matrix **X** in **Algorithm 1** reduces from $N \times N$ to $N \times r$. Compared to the design without low-rank approximation (i.e., **X** is full-rank matrix), the computational complexity is approximately reduced by a factor of N/r for each iteration.

IV. PERFORMANCE EVALUATION

Four datasets: CHB-MIT Scalp Epilepsy [27], [28], Wisconsin Breast Cancer [29], Pima Indians Diabetes [29], and

TABLE I. Verification Dataset

Dataset		Epilepsy	Breast Cancer	Diabetes	MNIST*
Feature Size		112	10	8	784
Overall Samples	Class 1	449	444	496	9824
	Class 2	1375	239	263	6313
	Total	1824	683	759	16137
Training Samples	Class 1	400	350	400	5842
	Class 2	1024	200	200	5421
	Total	1424	550	600	11263
Testing Samples	Class 1	49	94	96	982
	Class 2	351	39	63	892
	Total	400	103	153	1874

*Two classes, digit 4 and digit 5, are used for the simulation

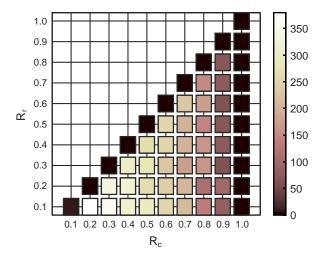


Fig. 4. MSE analysis for the approximated matrix under various configurations of (c, r). $R_c = c/N$ and $R_r = r/c$, where N is the number of total columns.

hand-written digit database MNIST [30] are used to verify the effectiveness of the ADMM-based algorithm with rank-approximation. Table I shows the dataset information, including the number of features and the number of data samples for training and inference. Since this work focuses on the binary classification, two classes (digits 4 and 5) in the MNIST database are selected for performance evaluation. In the experiments, the standard deviation for the RBF kernel function γ is set to be in the range of [-10, -0.1]. The regularization parameter λ and penalty coefficient u_1 are set to 10 and 1, respectively.

A. Settings for Approximated Kernel Matrix

In this work, a design methodology is proposed to decide parameters c and r for the Nyström method. The value of c affects both memory storage and computational complexity for implementing the Nyström method and the overall rank reduction is determined by the value of r. As an example, the kernel matrix for the MNIST dataset which selects 2048 training samples with 1024 training samples per class is considered. Fig. 4 shows the mean square error (MSE) between the original kernel matrix Ψ and the approximated matrix $\tilde{\Psi}$ with respect to parameter pairs (c, r). As can be seen, the

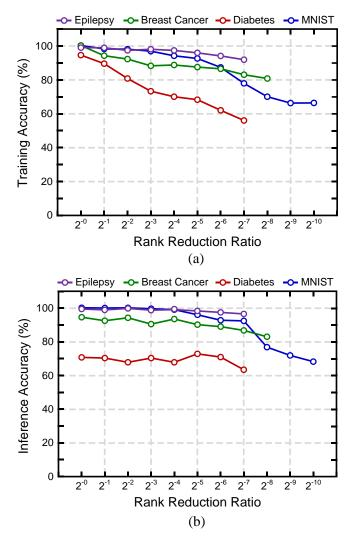


Fig. 5. The classification accuracy for (a) training and (b) inference, where the rank reduction ratio R = r/N.

approximation error is small for a large value of c because more matrix information is preserved. Additionally, the error can be minimized by setting c to be identical to r. Therefore, the design strategy is to choose a small r and to set c = r.

B. Classification Accuracy

Fig. 5 shows the classification accuracy for four datasets for training and inference with respect to the rank reduction ratio R. For the MNIST dataset, the training accuracy is higher than 95% even when the rank is reduced to only 2^{-5} of the original rank. A $32 \times$ rank reduction is achieved with only a 2% accuracy drop in inference, which demonstrates the effectiveness of the proposed algorithm. Given the same rank reduction ratio of 2^{-5} , only 2.3% training accuracy and 1.2% inference accuracy are dropped for the Epilepsy dataset. For the Breast Cancer dataset, a 10.1% training accuracy drop with 3.2% inference accuracy drop is achieved. For the Diabetes dataset, the training accuracy decreases significantly, but the inference accuracy remains the same without significant degradation. It is noted that the best classification accuracy for this Diabetes

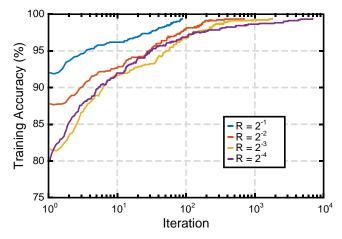


Fig. 6. The training accuracy of the ADMM-based algorithm versus the iterations with respect to rank reduction ratios R.

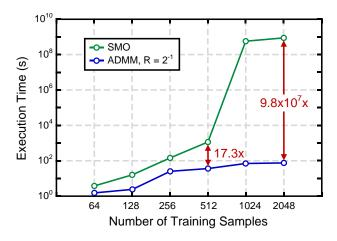


Fig. 7. The convergence time for the ADMM and SMO algorithms.

dataset is in the range of 70% to 76% [31]. In our experiments, the inference accuracy without rank reduction is 70.1%. By applying the rank approximation, the inference accuracy for Diabetes fluctuates is nearly 70% and even higher in some cases.

C. Performance Comparison for Rank Approximation

Fig. 6 shows the training accuracy versus the iterations with respect to the rank reduction ratio R. The training procedure is terminated when a training accuracy of 99% is achieved. As the number of rank increases, the SVM model initially achieves a better training accuracy and improve its accuracy with less iterations. However, its computational complexity in each iteration also becomes larger than the one of the model with a lower rank. The computational complexity of matrix inversion also increases with number of training samples. Although the model with a smaller rank has a lower initial training accuracy, the training accuracy is improved rapidly to roughly 98% after similar iterations, and reaches to 99% gradually. The computational complexity of matrix inversion in each iteration also becomes smaller.

D. Superiority over the SMO Algorithm

Fig. 7 shows the time for convergence to reach a training accuracy of 95% with respect to the number of training samples in the MNIST dataset [30]. The rank reduction ratio R is associated with the model complexity and determines the reduced rank r for rank approximation. The ADMM-based algorithm achieves a $17.3 \times$ faster convergent speed than the SMO algorithm under the case of 512 training samples when simulated on an Intel i7-6700 CPU. The speed improvement becomes larger when the number of training samples increases. The ADMM-based algorithm even overwhelms the SMO algorithm in speed by 9.8×10^7 times for the case of 2048 training samples. This is because the SMO algorithm only optimizes two scalar weight coefficients in each iteration. The SMO algorithm fails to update the critical coefficients associated with support vectors since its nested-loop structure. The convergence speed of the ADMM-based algorithm can be further improved through dedicated hardware design.

V. EFFICIENT HARDWARE REALIZATION

Hardware complexity of the ADMM-based algorithm can be further reduced since many operations in **Algorithm 1** can be shared and pre-computed. In this work, several design techniques are proposed for efficient hardware realization.

A. EVD Hardware Sharing

Since eigenvalue decomposition (EVD) is required in the Nyström method, the matrix inversion in the iterative update step in **Algorithm 1** can be computed by the same EVD hardware. The EVD can be efficiently realized by QR decomposition [25] or cyclic Jacobi method [26]. The cyclic Jacobi method can be realized by regular rotation operations, which is preferable in hardware implementation. The cyclic Jacobi method performs the EVD by nullifying the off-diagonal elements of the target matrix through a sequence of Givens rotations. It can be greatly accelerated by processing the disjointed rows and columns in parallel.

B. Pre-computed Inverse System Matrix

In Step 3 of **Algorithm 1**, since the training samples are fixed in a single training process, the system matrix **A** is also fixed. The inverse of the system matrix can therefore be pre-computed and the precomputed inverse system matrix A^{-1} can be reused in each iteration. The matrix inversion is computed only once, which greatly reduces the hardware complexity. The matrix inversion, as shown in **Algorithm 3**, is realized by EVD, which can be realized by a shared EVD hardware for the Nyström method, as shown in Step 2 of **Algorithm 2**.

C. Common Term Combination

Redundant computations in *Algorithm 1* should be avoided to enhance the hardware utilization. The update equations in Step 3 to Step 5 of *Algorithm 1* can be re-written as **Input:** $\mathbf{X} \in \mathbb{R}^{N \times p}$: training samples matrix; $\mathbf{Y} \in \mathbb{R}^{N \times N}$: diagonal matrix with training labels;

Output: $\beta \in \mathbb{R}^{p \times 1}$: weight vector; $\beta_0 \in \mathbb{R}$: bias; 1: Compute $\mathbf{A} = \begin{pmatrix} \lambda \mathbf{I} + \mu_1 \mathbf{X}^T \mathbf{X} & \mu_1 \mathbf{X}^T \mathbf{I} \\ \mu_1 \mathbf{1}^T \mathbf{X} & \mu_1 n \end{pmatrix}$ 2: Perform EVD $\mathbf{A} = \mathbf{Q}\mathbf{D}\mathbf{Q}^T$ 3: $\mathbf{Z} = \mathbf{Y} \widetilde{\mathbf{X}} \mathbf{Q} \mathbf{D}^{-\frac{1}{2}}$, where $\widetilde{\mathbf{X}} = \begin{bmatrix} \mathbf{X} & \mathbf{1} \end{bmatrix}$ 4: **initialize**: $a^{(0)}, u^{(0)}$ 5: repeat $\mathbf{B} = \mathbf{u}^{(k)} + u_1 \mathbf{1} - \mathbf{\hat{a}}^{(k)}$ 6: $\mathbf{S} = \mathbf{Z}^T \mathbf{B}$ 7: $\boldsymbol{\hat{\theta}} = u_1 \mathbf{1} + \mathbf{u}^{(k)} - u_1 \mathbf{ZS}$ $\mathbf{\hat{a}}^{(k+1)} = S_1 \left(\boldsymbol{\theta} \right)$ 8: 9: $\mathbf{u}^{(k+1)} = \boldsymbol{\theta} - \hat{\mathbf{a}}^{(k+1)}$ 10: 11: **until** $\|\mathbf{u}^{(k+1)} - \mathbf{u}^{(k)}\| \leq \varepsilon$ 12: $\begin{bmatrix} \boldsymbol{\beta} & \boldsymbol{\beta}_0 \end{bmatrix}^T = \mathbf{Q}\mathbf{D}^{-\frac{1}{2}}\mathbf{S}$

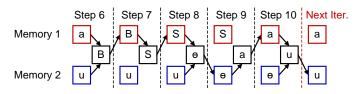


Fig. 8. Scheduling of memory storage for intermediate variables.

$$\widetilde{\boldsymbol{\beta}}^{(k+1)} = \mathbf{A}^{-1} \widetilde{\mathbf{X}}^T \mathbf{Y} \left(\mathbf{u}^{(k)} + u_1 \mathbf{1} - u_1 \mathbf{a}^{(k)} \right), \tag{18}$$

$$\mathbf{a}^{(k+1)} = S_{\frac{1}{\mu_1}} \left(\frac{1}{u_1} \left(u_1 \mathbf{1} + \mathbf{u}^{(k)} - u_1 \mathbf{Y} \widetilde{\mathbf{X}} \widetilde{\boldsymbol{\beta}}^{(k+1)} \right) \right), \quad (19)$$
$$\mathbf{u}^{(k+1)} = \left(u_1 \mathbf{1} + \mathbf{u}^{(k)} - u_1 \mathbf{Y} \widetilde{\mathbf{X}} \widetilde{\boldsymbol{\beta}}^{(k+1)} \right) = u_1 \mathbf{u}^{(k+1)} \quad (20)$$

$$\mathbf{u}^{(k+1)} = \left(u_1 \mathbf{1} + \mathbf{u}^{(k)} - u_1 \mathbf{Y} \mathbf{X} \boldsymbol{\beta}^{(n+1)}\right) - u_1 \mathbf{a}^{(k+1)}, \quad (20)$$

where $\tilde{\boldsymbol{\beta}}$ denotes $\begin{bmatrix} \boldsymbol{\beta} & \beta_0 \end{bmatrix}^T$. By defining a new variable $\boldsymbol{\theta}$, given by

$$\boldsymbol{\theta} = u_1 \mathbf{1} + \mathbf{u}^{(k)} - u_1 \mathbf{Y} \widetilde{\mathbf{X}} \widetilde{\boldsymbol{\beta}}^{(k+1)}, \qquad (21)$$

(19) and (20) can be further simplified as:

$$\mathbf{a}^{(k+1)} = S_{\frac{1}{\mu_1}} \left(\frac{1}{u_1} \boldsymbol{\theta} \right) = \frac{1}{u_1} S_1 \left(\boldsymbol{\theta} \right) = \frac{1}{u_1} \mathbf{\hat{a}}^{(k+1)}, \quad (22)$$

$$\mathbf{u}^{(k+1)} = \boldsymbol{\theta} - u_1 \mathbf{a}^{(k+1)} = \boldsymbol{\theta} - \hat{\mathbf{a}}^{(k+1)}, \qquad (23)$$

as shown in Step 9 and Step 10 of **Algorithm 3**. Note that θ is computed in Step 8 and can be reused in Step 9 and Step 10, which reduces the computational complexity. The minimization solution S, which involves Hinge loss function, is reformulated through variable transformation so that the multiplications of $1/u_1$ in (22) and u_1 in (23) are mutually cancelled out, greatly reducing the hardware complexity.

D. Memory Sharing for Intermediate Variables

The matrix A^{-1} remains constant throughout the entire training process. It requires an extra memory with a size

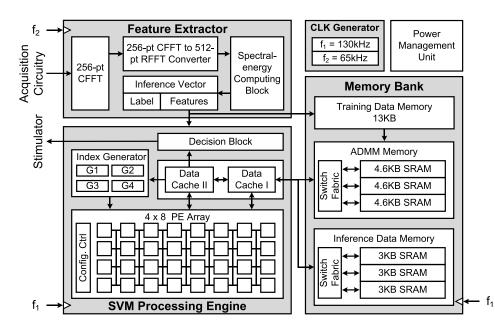


Fig. 9. Architecture of the ADMM-based SVM processor with on-chip learning for epileptic seizure detection [10].

of $(p + 1) \times (p + 1)$ to store \mathbf{A}^{-1} . Instead of introducing extra memory, a memory reuse strategy is proposed to achieve efficient hardware mapping. By substituting $\tilde{\boldsymbol{\beta}}$ in (18) for (21), $\boldsymbol{\theta}$ can be computed as:

$$\boldsymbol{\theta} = u_1 \mathbf{1} + \mathbf{u}^{(k)} - u_1 \mathbf{Y} \widetilde{\mathbf{X}} \mathbf{Q} \mathbf{D}^{-1} \mathbf{Q}^T \widetilde{\mathbf{X}}^T \mathbf{Y}^T \mathbf{B}$$
(24)

$$= u_1 \mathbf{1} + \mathbf{u}^{(k)} - u_1 \mathbf{MB}, \tag{25}$$

where **B** is defined in Step 6 of **Algorithm 3**, and **QDQ**^T is the result of the eigenvalue decomposition of the matrix **A**. The matrix **M**, which combines all the constant terms, is an $N \times N$ matrix. It is impractical to store such a large matrix. By leveraging pre-computation and the memory reuse, a new variable **Z**, which is an $N \times (p + 1)$ matrix, is introduced to store the pre-computed matrix and to reuse the memory space occupied by training sample matrix $\tilde{\mathbf{X}}$, which is also an $N \times (p + 1)$ matrix, as shown in Step 3 in **Algorithm 3**. Therefore, $\tilde{\mathbf{X}}$, which has already merged into **Z**, is no longer needed in the subsequent steps. The proposed technique results in a computational complexity reduction without extra memory overhead.

Scheduling for memory storage is further improved for intermediate variables to achieve high memory utilization. The θ can be computed by

$$\boldsymbol{\theta} = u_1 \mathbf{1} + \mathbf{u}^{(k)} - u_1 \mathbf{Z} \mathbf{Z}^T \mathbf{B}$$
(26)

$$= u_1 \mathbf{1} + \mathbf{u}^{(k)} - u_1 \mathbf{ZS}, \tag{27}$$

where variable **S** is introduced to split the computation into two steps, as shown in Step 7 and Step 8 of the *Algorithm 3*. Fig. 8 shows the memory allocation for intermediate variables over time. The intermediate variables **B**, **S**, θ , \hat{a} , and **u** share two caches and have minimum dependency for few steps. For example, the variable **B** is generated in Step 6, and only be used in Step 7 to compute the variable **S**. After Step 7, the variable **B** is no longer required and therefore the occupied memory can be released for other variables, such as variable S. Only two $(N \times 1)$ memory banks are needed for these intermediate variables.

VI. DESIGN EXAMPLE

An SVM-based seizure detector with on-chip learning for epilepsy neuro-modulation is demonstrated in [10]. It adopts the proposed ADMM-based training algorithm to achieve high efficiency in both energy and area metrics. Fig. 9 shows the system architecture of the ADMM-based seizure detector. The architecture includes a FFT-based feature extractor to extract spectral-energy features, SRAM memory banks to store training samples and intermediate data, and an SVM processing engine to handle all the computations that requires in both SVM training and inference phases.

Low-rank approximation enables a lower matrix dimension for iterative update and the matrix inversion. This greatly reduces the complexity for the hardware mapping. The rank is reduced from 256 to 16, which results in a 97% computational complexity reduction and an 87% memory storage reduction compared to the direct-mapped hardware mapping.

The SVM processing engine includes a CORDIC-based processing element (PE) array, register banks, and an index generator for Jacobi rotation indices. The CORDIC-based PE is exploited to support all the linear and non-linear operations. The PE array can be configured as a multiply-and-accumulate (MAC) or an adder tree to support different vector manipulations in the iterative update step. Additionally, a systolic PE array is designed to perform high-speed EVD. The hardware for EVD is shared for Nyström method in rank approximation and matrix inversion for solving the linear system in the variable update phase, which reduces the silicon area by 37%. The approximate Jacobi method [32] is adopted to reduce the processing latency. Unlike the cyclic Jacobi method, which requires several cycles for vector rotation and angle generation, the approximate Jacobi method only needs one cycle. The

approximate Jacobi method achieves an $8.9 \times$ convergence speed than the conventional cyclic Jacobi method. By rotating the disjointed row and column pairs in parallel, the processing latency is reduced by 8 times. The overall latency reduction for EVD is reduced by 98.6% compared to the direct-mapped design that realizes the cyclic Jacobi method.

By decomposing the matrix A into QDQ^T, Q and D can be combined with \mathbf{Y} and \mathbf{X} to form the matrix \mathbf{Z} . The EVD of A dominates the computational complexity of a single update iteration. By this pre-computation scheme, the EVD of A is computed only once, and 22% of the computational complexity is saved for an iteration compared to the design without pre-computation. The computational complexity can be further reduced by 51% by reusing θ and **Z**. The overall computational complexity is reduced by 62% by exploiting pre-computation and common term combination. Two caches are exploited to store intermediate variables in the iterative update step. Since the variables are alternately used and only active for a short period, the memory banks that store these variables can be shared. The register memory is reduced by 60% through proper scheduling. Furthermore, since the training sample memory \mathbf{X} is dispensable in iterative update step, the SRAMs used for storing X are fully reused for storing **Z**. No extra memory is needed to store the pre-computed **Z**.

The seizure detector chip supports both inference and training. It is the first silicon proof of SVM training on chip. The chip can perform SVM training in 0.78 second and only dissipates 2.9 mW. Compared to an Intel i7-2600 CPU, the chip achieves a $153,310 \times$ higher energy efficiency and a $364 \times$ higher throughput-to-area ratio for SVM training.

VII. CONCLUSIONS

SVM is a powerful classifier for applications that lack sufficient training samples and ask for low power dissipation. It features simple computation in inference but the computational complexity for training is still very high. On-line training has drawn attention for model adaptation at the edge devices. Compared to the conventional SMO algorithm, ADMM-based algorithm features a short convergence latency and sparse weights. Low rank approximation via Nyström method is applied for feasible hardware mapping, which greatly reduces the overall computational complexity for SVM training. Four open datasets are used to demonstrate the effectiveness of the ADMM-based algorithm with low rank approximation. To achieve efficient hardware mapping, several hardware techniques are proposed to further reduce the hardware complexity. Pre-computation for inverse matrix and combining common terms jointly reduce the computational complexity by 62%. Memory sharing for intermediate variables reduces 60% of memory usage. As a proof of concept, a seizure detector chip showcases the high efficiency of the proposed architecture for SVM training. The chip dissipates less than 3 mW and achieves orders of magnitude improvement in energy efficiency when compared to a high-end CPU. The proposed algorithm allows low-power, real-time SVM training on chip, providing a promising solution for smart edge devices.

ACKNOWLEDGMENT

The authors thank the Taiwan Semiconductor Research Institute (TSRI) for technical support on chip design.

REFERENCES

- V. N. Vapnik and A. Ya. Chervonenkis, "On a class of patternrecognition learning algorithms," *Automation and Remote Control*, vol. 25, no. 6, pp. 838-845, 1964.
- [2] B. E. Boser, I. M. Guyon, and V. N. Vapnik, "A training algorithm for optimal margin classifiers," *Proceedings of the fifth annual workshop on Computational Learning Theory*, ACM, pp. 144-152, July. 1992.
- [3] C.-W. Hsu and C.-J. Lin, "A comparison of methods for multiclass support vector machines," *IEEE Transactions on Neural Networks*, vol. 13, no. 2, pp. 415-425, Mar. 2002.
- [4] P. Matykiewicz and J. Pestian, "Effect of small sample size on text categorization with support vector machines," *Proceedings of the 2012 Workshop on Biomedical Natural Language Processing*, pp. 193-201, June 2012.
- [5] M. A. B. Altaf, J. Tillak, Y. Kifle, and J. Yoo, "A 1.83μJ/classification nonlinear support-vector-machine-based patient-specific seizure classification SoC," *Int. Solid-State Circuits Conf. (ISSCC) Digest of Technical Papers*, pp. 100–101, Feb. 2013.
- [6] C. E. Lee, T. Chen, and Z. Zhang, "A 127mW 1.63 TOPS sparse spatiotemporal cognitive SoC for action classification and motion tracking in videos," *Symposia on VLSI Technology and Circuits*, pp. C226-C227, June 2017.
- [7] S. Jeong, Y. Chen, T. Jang, J. Tsai, D. Blaauw, H.-S. Kim, D. Sylvester, "A 12nW always-on acoustic sensing and object recognition microsystem using frequency-domain feature extraction and SVM classification," *IEEE International Solid-State Circuits Conference (ISSCC)*, pp. 362-363, Feb. 2017.
- [8] K. H. Lee, and N. Verma, "A low-power processor with configurable embedded machine-learning accelerators for high-order and adaptive analysis of medical-sensor signals," *IEEE Journal of Solid-State Circuits*, vol. 48, no. 7, pp. 1625–1637, Apr. 2013.
- [9] T. Xu, J. B. Wendt, and M. Potkonjak, "Security of IoT systems: Design challenges and opportunities," *IEEE/ACM International Conference on Computer-Aided Design (ICCAD)*, pp. 417–423, Nov. 2014.
- [10] S.-A. Huang, K.-C. Chang, H.-H. Liou, and C.-H. Yang, "A 1.9mW SVM Processor with On-chip Active Learning for Epileptic Seizure Control," *Proc. Int. Symposium on VLSI Circuits (VLSI)*, pp. 259-260, June 2018.
- [11] J. Platt, "Fast training of support vector machines using sequential minimal optimization," Advances in Kernel Methods Support Vector Learning, MIT Press, pp. 185-208, 1999.
- [12] C.-C. Chang and C.-J. Lin, "LIBSVM: A library for support vector machines," ACM Transactions on Intelligent Systems and Technology, vol. 2, no. 3, pp. 27:1–27:27, Apr. 2011.
- [13] T. Joachims, T. Finley, and C.-N. J. Yu, "Cutting-plane training of structural SVMs," *Machine Learning*, vol. 77, no. 1, pp. 27–59, Oct. 2009.
- [14] S. Boyd, N. Parikh, E. Chu, B. Peleato, and J. Eckstein, "Distributed Optimization and Statistical Learning via the Alternating Direction Method of Multipliers," *Foundations and Trends in Machine Learning*, vol. 3, no. 1, pp. 1–122, Nov. 2011.
- [15] G.-B. Ye, Y. Chen, and X. Xie, "Efficient variable selection in support vector machines via the alternating direction method of multipliers," *Artificial Intelligence and Statistics (AISTATS)*, vol. 15, pp. 832–840, Apr. 2011.
- [16] P. Drineas, and M. W. Mahoney, "On the Nyström method for approximating a gram matrix for improved kernel-based learning, Journal of Machine Learning Research," *Journal of Machine Learning Research*, vol. 6, pp. 2153-2175, Dec. 2005.
- [17] T. Hofmann, B. Schlkopf, and A. J. Smola, "Kernel methods in machine learning," *The Annals of Statistics*, vol. 36, no. 3, pp. 1171-1220, June, 2008.
- [18] J. Volder, "The CORDIC trigonometric computing technique," IRE Trans. Elect. Comp., vol. EC-8, pp. 330–334, Sep. 1959.
- [19] P. K. Meher, J. Valls, T.-B. Juang, K. Sridharan, and K. Maharatna, "50 years of CORDIC: algorithms, architectures, and applications," *IEEE Trans. Circuits Syst.I Reg. Papers*, vol. 56, pp. 1893–1907, Sep. 2009.
- [20] Christopher M. Bishop, Pattern Recognition and Machine Learning (Information Science and Statistics), Springer-Verlag, 2006.

- [21] H. W. Kuhn and A. W. Tucker "Nonlinear programming," Proceedings of 2nd Berkeley Symposium. Berkeley: University of California Press, pp. 481–492, 1951.
- [22] G.B. Ye and X. Xie, "Split Bregman method for large scale fused Lasso," Arxiv preprint, arXiv:1006.5086, 2010.
- [23] M. R. Hestenes and E. Stiefel, "Methods of Conjugate Gradients for Solving Linear Systems," *Journal of Research of the National Bureau of Standards*, vol. 49, no. 6, pp. 409-436, Dec. 1952.
- [24] S. Lee, and S. J. Wright, "Sparse nonlinear support vector machines via stochastic approximation," *Technical Report of Univ. of Wisconsin*, 2010.
- [25] S. Niu, Wang, S., S. Aslan, and J. Saniie, "Hardware and software design for QR Decomposition Recursive Least Square algorithm," *International Midwest Symposium on Circuits and Systems (MWSCAS*, pp. 117–120, Aug. 2013.
- [26] C.-H. Yang, Y.-H. Shih, and H. Chiueh "An 81.6μW FastICA Processor for Epileptic Seizure Detection," *IEEE Transactions on Biomedical Circuits and Systems*, vol. 9, no. 1, pp. 60–71, Feb. 2015.
- [27] A. Shoeb, Application of Machine Learning to Epileptic Seizure Onset Detection and Treatment, Ph. D. Thesis, Massachusetts Institute of Technology, Sep. 2009.
- [28] A. Goldberger et al., "PhysioBank, PhysioToolkit, and PhysioNet: Components of a New Research Resource for Complex Physiologic Signals," *Circulation*, vol. 101, no. 23, pp. 215–220, June 2000.
- [29] D. Dua and E. Karra Taniskidou, UCI Machine Learning Repository [http://archive.ics.uci.edu/ml], University of California, Irvine, School of Information and Computer Sciences, 2017.
- [30] Yann LeCun and Corinna Cortes, MNIST handwritten digit database [http://yann.lecun.com/exdb/mnist/], June, 2010.
- [31] https://github.com/LamaHamadeh/Pima-Indians-Diabetes-DataSet-UCI
- [32] J. Gotze, S. Paul, and M. Sauer, "An efficient Jacobi-like algorithm for parallel eigenvalue computation," *IEEE Trans. Computers*, vol. 42, no. 9, pp. 1058–1065, Sep. 1993.