Distributions.jl: Definition and Modeling of Probability Distributions in the JuliaStats Ecosystem

Mathieu Besançon 💿	Theodore Papamarkou 💿	David Anthoff 💿
Zuse Institute Berlin	The University of Manchester	University of
		California at Berkeley

Alex Arslan Beacon Biosignals, Inc. Simon Byrne
California Institute
of Technology

Dahua Lin Chinese University of Hong Kong John Pearson Duke University Medical Center

Abstract

Random variables and their distributions are a central part in many areas of statistical methods. The **Distributions.jl** package provides Julia users and developers tools for working with probability distributions, leveraging Julia features for their intuitive and flexible manipulation, while remaining highly efficient through zero-cost abstractions.

Keywords: Julia, distributions, modeling, interface, mixture, KDE, sampling, probabilistic programming, inference.

1. Introduction

The **Distributions.jl** package (JuliaStats 2019) defines interfaces for representing probability distributions and other mathematical objects describing the generation of random samples. It is part of the JuliaStats open-source organization hosting packages for core mathematical and statistical functions (StatsFuns.jl, PDMats.jl), model fitting (GLM.jl for generalized linear models, HypothesisTests.jl, MixedModels.jl, KernelDensity.jl, Survival.jl) and utilities (Distances.jl, Rmath.jl).

Distributions.jl defines generic and specific behavior required for distributions and other "sample-able" objects. The package implements a large number of distributions to be directly usable for probabilistic modeling, estimation and simulation problems. It leverages idiomatic features of Julia including multiple dispatch and the type system, both presented in more detail in Bezanson, Edelman, Karpinski, and Shah (2017) and Bezanson *et al.* (2018).

In many applications, including but not limited to physical simulation, mathematical optimization or data analysis, computer programs need to generate random numbers from sample spaces or more specifically from a probability distribution or to infer a probability distribution given prior knowledge and observed samples. **Distributions.jl** unifies these use cases under one set of modeling tools. A core idea of the package is to build an equivalence between mathematical objects and corresponding Julia types. A probability distribution is therefore represented by a type with a given behavior provided through the implementation of a set of methods. This equivalence makes the syntax of programs fit the semantics of the mathematical objects.

Related software

In the $scipy.stats^1$ module of the SciPy project (Virtanen *et al.* 2020), distributions are created and manipulated as objects in the object-oriented programming sense. Methods are defined for a distribution class, then specialized for continuous and discrete distribution classes inheriting from the generic distribution, from which inherit classes representing actual distribution families.

Representations of probability distributions have also been implemented in statically-typed functional programming languages, in Haskell in the **Probabilistic Functional Programming** package (Erwig and Kollmansberger 2006), and in OCaml (Kiselyov and Shan 2009), supporting only discrete distributions as an association between collection elements and probabilities. The work in Ścibior, Ghahramani, and Gordon (2015) presents a generic monad-based representation of probability distributions allowing for both continuous and discrete distributions.

The stats package, which is distributed as part of the R language, includes functions related to probability distributions which use a prefix naming convention: rdist for random sampling, ddist for computing the probability density, pdist for computing the cumulative distribution function, and qdist for computing the quantiles. The **distr** package (Ruckdeschel, Kohl, Stabla, and Camphausen 2006) also allows R users to define their own distribution as a class of the S4 object-oriented system, with four functions r, d, p, q stored by the object. Only one of the four functions has to be provided by the user when creating a distribution object, the other functions are computed in a suitable way. This approach increases flexibility but implies a runtime cost depending on which function has been provided to define a given distribution object. For instance, when only the random generation function is provided, the RtoDPQ function empirically constructs an estimation for the others, which requires drawing samples instead of directly evaluating an analytical density.

In C++, the **boost** library (**Boost** Developers 2018), the maths component includes common distributions and computations upon them. As in **Distributions.jl**, probability distributions are represented by types (classes), as opposed to functions. The underlying numeric types are rendered generic by the use of templates. The parameters of each distribution are accessed through exposed methods, while common operations are defined as non-member functions, thus sharing a similar syntax with single dispatch.² Design and implementation proposals for a multiple dispatch mechanism in C++ have been investigated in Pirkelbauer, Solodkyy, and Stroustrup (2010) and described as a library in Le Goc and Donzé (2015), which would allow for more sophisticated dispatch rules in the **Boost** distribution interface.

This paper is organized as follows. Section 2 presents the main types defined in the package and their hierarchy. In Section 3, the Sampleable type and the associated sampling interface are presented. Section 4 presents the distribution interface, which is the central part of the package. Section 5 presents the available tools for fitting and estimation of distributions

¹https://docs.scipy.org/doc/scipy/reference/stats.html

²https://www.boost.org/doc/libs/1_69_0/libs/math/doc/html/math_toolkit/stat_tut/overview/ generic.html

from data using parametric and non-parametric techniques. Section 6 presents modeling tools and algorithms for mixtures of distributions. Section 7 highlights two applications of **Distributions.jl** in related packages for kernel density estimation and the implementation of Probabilistic Programming Languages in pure Julia. Section 8 concludes on the work presented and on future development of the ecosystem for probability distributions in Julia.

2. Type hierarchy

The Julia language allows the definition of new types and their use for specifying function arguments using the multiple dispatch mechanism (Zappa Nardelli, Belyakova, Pelenitsyn, Chung, Bezanson, and Vitek 2018).

Most common probability distributions can be broadly classified along two facets:

- the dimensionality of the values (e.g., univariate, multivariate, matrix variate)
- whether it has *discrete* or *continuous* support, corresponding to a density with respect to a counting measure or a Lebesgue measure

In the Julia type system semantics, these properties can be captured by adding type parameters characterizing the random variable to the distribution type which represents it. Parametric typing makes these pieces of information on the sample space available to the Julia compiler, allowing dispatch to be performed at compile-time, making the operation a zero-cost abstraction.

Distribution is an abstract type that takes two parameters: a VariateForm type which describes the dimensionality, and ValueSupport type which describes the discreteness or continuity of the support. These "property types" have singleton subtypes which enumerate these properties:

```
julia> abstract type VariateForm end
julia> struct Univariate <: VariateForm end
julia> struct Multivariate <: VariateForm end
julia> struct MatrixVariate <: VariateForm end
julia> abstract type ValueSupport end
julia> struct Discrete <: ValueSupport end
julia> struct Continuous <: ValueSupport end</pre>
```

Various type aliases are then defined for user convenience:

```
julia> DiscreteUnivariateDistribution = Distribution{Univariate, Discrete}
julia> ContinuousUnivariateDistribution = Distribution{Univariate, Continuous}
julia> DiscreteMultivariateDistribution = Distribution{Multivariate, Discrete}
julia> ContinuousMultivariateDistribution = Distribution{Multivariate, Continuous}
```

The Julia <: operator in the definition of a new type specifies the direct supertype. Specific distribution families are then implemented as sub-types of **Distribution**: typically these are defined as composite types ("struct") with fields capturing the parameters of the distribution. Further information on the type system can be found in Appendix B. For example, the univariate uniform distribution on (a, b) is defined as:

julia> struct Uniform{T<:Real} <: ContinuousUnivariateDistribution</pre>

```
a::T
b::T
end
```

Note in this case the Uniform distribution is itself a parametric type, this allows it to make use of different numeric types. By default these are Float64, but they can also be Float32, BigFloat, Rational, the Dual type from ForwardDiff.jl in order to support features like automatic differentiation (Revels, Lubin, and Papamarkou 2016), or user defined number types.

Probabilities are assigned to subsets in a sample space, probabilistic types are qualified based on this sample space from a VariateForm corresponding to ranks of the samples (scalar, vector, matrix, tensor) and a ValueSupport corresponding to the set from which each scalar element is restricted.

Other types of sample spaces can be defined for different use cases by implementing new sub-types. We provide two examples below, one for ValueSupport and one for VariateForm.

There are different possibilities to represent stochastic processes using the tools from **Distri-butions.jl**. One possibility is to define them as a new ValueSupport type.

```
julia> using Distributions
julia> abstract type StochasticProcess <: ValueSupport end
julia> struct ContinuousStochasticProcess <: StochasticProcess end
julia> abstract type ContinuousStochasticSampler{F<:VariateForm}
<: Sampleable{F,ContinuousStochasticProcess}
end
```

More complete examples of representations of stochastic processes can be found in **Bridge.jl** (Schauer 2018). **Distributions.jl** can also be extended to support tensor-variate random variables in a similar fashion:

```
julia> using Distributions
julia> struct TensorVariate <: VariateForm end
julia> abstract type TensorSampleable{S<:ValueSupport}
<: Sampleable{TensorVariate,S}
end
```

This allows other developers to define their own models on top of **Distributions.jl** without requiring the modification of the package, while end-users benefit from the same interface and conventions, regardless of whether one type was defined in **Distributions.jl** or in an external package.

The types describing a probabilistic sampling process then depend on two type parameters inheriting from VariateForm and ValueSupport. The most generic form of such a construct is represented by the Sampleable type, defining something from which random samples can be drawn:

```
julia> abstract type Sampleable{F<:VariateForm,S<:ValueSupport}
end</pre>
```

A Distribution is a sub-type of Sampleable, carrying the same type parameter capturing the sample space:

julia> abstract type Distribution{F<:VariateForm,S<:ValueSupport} <: Sampleable{F,S}
end</pre>

```
4
```

A Distribution is more specific than a Sampleable, it describes the probability law mapping elements of a σ -algebra (subsets of the sample space) to corresponding probabilities of occurrence and is associated with corresponding probability distribution functions (CDF, PDF). As such, it extends the required interface as detailed in Section 4. In Distributions.jl, distribution families are represented as types and particular distributions as instances of these types. One advantage of this structure is the ease of defining a new distribution family by creating a sub-type of Distribution respecting the interface. The behavior of distributions can also be extended by defining new functions over all sub-types of Distribution and using the interface.

3. Sampling interface

Some programs require the generation of random values in a certain fashion without requiring the analytical closed-form probability distribution. The **Sampleable** type and interface serve these use cases.

A random quantity drawn from a sample space with given probability distribution requires a way to sample values. Such construct from which values can be sampled is programmatically defined as an abstract type Sampleable parameterized by F and S. The first type parameter F classifies sampling objects and distribution by their dimension, univariate distributions associated with scalar random variables, multivariate distributions associated with vector random variables and matrix-variate distributions associated with random matrices. The second type parameter S specifies the support, discrete or continuous. New value support and variate form types can also be defined, subtyped from ValueSupport or VariateForm.

Furthermore, probability distributions are mathematical functions to consider as immutable. A Sampleable on the other hand can be a mutable object as shown below.

Example 3.1. Consider the following implementation of a discrete N-state Markov chain as a Sampleable.

```
julia> using Distributions
julia> mutable struct MarkovChain <: Sampleable{Univariate,Discrete}
    s::Int
    m::Matrix{Float64}
end</pre>
```

A type implementation can only be a subtype of an abstract type as Sampleable. With the structure defined, we can implement the required method for a Sampleable, namely rand which is defined in Base Julia.

```
julia> import Base: rand
julia> import Random
julia> function rand(rng, mc::MarkovChain)
    r = rand(rng)
    v = cumsum(mc.m[mc.s,:])
    idx = findfirst(x -> x >= r, v)
    mc.s = idx
    return idx
end
julia> rand(mc::MarkovChain) = rand(Random.GLOBAL_RNG, mc)
```

rng is a random number generator (RNG) object, passing it as an argument makes the rand implementation predictable. If reproducibility is not important to the use case, rand can be called as rand(mc) as implemented in the second method, using the global random number generator Random.GLOBAL_RNG.

Note that the Markov chain implementation could have been defined in an immutable way. This implementations however highlights one possible definition of a Sampleable different from a probability distribution. This flexibility of implementation comes with a homogeneous interface, any item from which random samples can be generated is called in the same fashion. From the user perspective, where a sampler is defined has no impact on its use thanks to Julia multiple dispatch mechanism: the correct method (function implementation) is called depending on the input type.

The rand function is the only required element for defining the sampling with a particular process. Different methods are defined for this function, specifying the pseudo-random number generator (PRNG) to be used. The default RNG uses the Mersenne-Twister algorithm (Matsumoto and Nishimura 1998). The sampling state is kept in a global variable used by default when no RNG is provided. New random number generators can be defined by users, sub-typed from the Random.AbstractRNG type.

4. Distribution interface and types

The core of the package are probability distributions, defined as an abstract type as presented in 2. Any distribution must implement the **rand** method, which means random values following the distribution can be generated. The two other essential methods to implement are **pdf** giving the probability density function at one point for continuous distributions or the probability mass function at one point for discrete distributions and **cdf** evaluating the Cumulated Density Function at one point. The **quantile** method from the standard library **Statistics** module can be implemented for a **Distribution** type, with the form **quantile**(d::Distribution,p::Number) and returning the value corresponding to the corresponding cumulative probability **p**. Given that the method **rand()** without any argument follows a uniform pseudo-random number in the interval [0, 1], a default fall-back method for random number generation can be defined by inverse transform sampling for a univariate distribution as:

```
julia> rand(d::UnivariateDistribution) = quantile(d, rand())
```

The equivalent R functions for the normal distribution can be matched to the **Distributions.jl** way of expressing them as follows:

```
julia> using Distributions
julia> rnorm(n, mu, sig) = rand(Normal(mu, sig), n)
julia> dnorm(x, mu, sig) = pdf(Normal(mu, sig), x)
julia> pnorm(x, mu, sig) = cdf(Normal(mu, sig), x)
julia> qnorm(p, mu, sig) = quantile(Normal(mu, sig), p)
```

The advantage of using multiple dispatch is that supporting a new distribution only requires the package API to grow by one element which is the new distribution type, instead of four new functions. Most common probability distributions are defined by a mathematical form and a set of parameters. All distributions must implement the **params** method from the **StatsBase.jl**, allowing the following example to always work for any given distribution type **Dist** and **d** an instance of the distribution:

```
julia> p = params(d)
julia> new_dist = Dist(p...)
```

Depending on the distribution, sampling a batch of data can be done in a more efficient manner than multiple individual samples. Specialized samplers can be provided for distributions, letting user sample batches of values. Sampling from the Kolmogorov distribution for instance is done by pulling atomic samples using an alternating series method (Devroye 1986, IV.5), while the Poisson distribution lets users use either a counting sampler or Ahrens-Dieter sampler (Ahrens and Dieter 1982).

We will not expand explanations on most trivial functions of the distribution interface, such as minimum, maximum which can be defined in terms of support. Other values are optional to define for distributions, such as mean, median, variance. Not defining these methods as mandatory allows for instance for the Cauchy-Lorentz distribution to be defined.

5. Distribution fitting and estimation

Given a collection of samples and a distribution dependent on a vector of parameters, the distribution fitting task consists in finding an estimation of the distribution parameters $\hat{\theta}$.

5.1. Maximum likelihood estimation

Maximum Likelihood is a common technique for estimating the parameters θ of a distribution given observations (Wilks 1938; Aldrich 1997), with numerous applications in statistics but also in signal processing (Pham and Garat 1997). The **Distributions.jl** interface is defined as one fit_mle function with two methods:

Distributions.fit_mle(D, x)
Distributions.fit_mle(D, x, w)

With D a distribution type to fit, x being either a vector of observations if D is univariate, a matrix of individuals/attributes if D is multivariate, and w weights for the individual data points. The function call returns an instance of D with the parameter adjusted to the observations from x.

Example 5.1. Fitting a normal distribution by maximum likelihood.

```
julia> using Distributions
julia> import Random
julia> Random.seed!(33)
julia> xs = rand(Normal(50.0, 10.0), 1000)
julia> fit_mle(Normal, xs)
Distributions.Normal{Float64}(μ=49.781, σ=10.002)
```

Additional partial information can be provided with distribution-specific keywords. fit_mle(Normal, x) accepts for instance the keyword arguments mu and sigma to specify either a fixed mean or standard deviation.

The maximum likelihood estimation (MLE) function is implemented for specific distribution types, corresponding to the fact that there is no default and efficient MLE algorithm for a generic distribution. The implementations present in **Distributions.jl** only require the computation of sufficient statistics. For a more advanced use cases, section D.3 presents the maximization of the likelihood for a custom distribution over a real dataset with a Cartesian product of univariate distributions. The behavior can be extended to a new distribution type D by implementing **fit_mle** for it:

5.2. Non-parametric estimation

Some distribution estimation tasks have to be carried out without the knowledge of the distribution form or family for various reasons. Non-parametric estimation generally comprises the estimation of the Cumulative Density Function and of the Probability Density Function. **StatsBase.jl** provides the **ecdf** function, a higher order function returning the empirical CDF at any new point. Since the empirical CDF is built as a weighted sum of Heaviside functions, it is discontinuous.

StatsBase.jl also provides a generic fit function, used to build density histograms. Histogram is a type storing the bins and heights, other functions from **Base Julia** are defined on Histogram for convenience. fit for histogram is defined with the following signature:

StatsBase.fit(Histogram, data[, weight][, edges]; closed=:right, nbins)

6. Modeling mixtures of distributions

Mixture models are used for modeling populations which consists of multiple sub-populations; mixture models are often applied to clustering or noise separation tasks.

A mixture distribution consists of several *component distributions*, each of which has a relative *component weight* or *component prior probability*. For a mixture of n components, then the densities can be written as a weighted sum:

$$f_{\min}(x; \pi, \theta) = \sum_{i=1}^{n} \pi_i f(x, \theta_i)$$

where the parameters are the component weights $\pi = (\pi_1, \ldots, \pi_n)$, taking values on the unit simplex, and each θ_i parameterizes the *i*th component distribution.

Sampling from a mixture model consists of first selecting the component according to the relative weight, then sampling from the corresponding component distribution. Therefore a mixture model can also be interpreted as a hierarchical model.

Mixtures are defined as an abstract sub-type of Distribution, parameterized by the same type information on the variate form and value support:

Mathieu Besançon, David Anthoff, Alex Arslan, Simon Byrne, Dahua Lin, Theodore Papamarkou, John Pearson

```
julia> abstract type AbstractMixtureModel{VF<:VariateForm,VS<:ValueSupport}
<: Distribution{VF, VS}
end</pre>
```

Any AbstractMixtureModel is therefore a Distribution and therefore implements specialized the mandatory methods insupport, mean, var, etc. Mixture models also need to implement the following behavior:

- ncomponents(d::AbstractMixtureModel): returns the number of components in the mixture
- component(d::AbstractMixtureModel, k): returns the k-th component
- probs(d): returns the vector of prior probabilities over components

A concrete generic implementation is then defined as:

Once constructed, it can be manipulated as any distribution with the different methods of the interface.

Example 6.1. Figure 1 shows the plot resulting from the following construction of a univariate Gaussian mixture model.

```
julia> using Distributions
julia> import Plots
julia> gmm = MixtureModel(
    Normal.([-1.0, 0.0, 3.0],
        [0.3, 0.5, 1.0]),
    [0.25, 0.25, 0.5],
)
julia> xs = -2.0:0.01:6.0
julia> Plots.plot(xs, pdf.(gmm, xs), legend=nothing)
julia> Plots.ylabel!("\$f_X(x)\$")
julia> Plots.xlabel!("\$x\$")
julia> Plots.xlabel!("\$x\$")
```

The MixtureModel constructor is taking as argument a vector of Normal distributions, defined here from a vector of mean values and a vector of standard deviation values.

Mixture models remain an active area of research and of development within **Distributions.jl**, estimation methods, and improved multivariate and matrix-variate support are planned for future releases. A more advanced example of estimation of a Gaussian mixture by a generic EM algorithm is presented in section D.4.

7. Applications of Distributions.jl

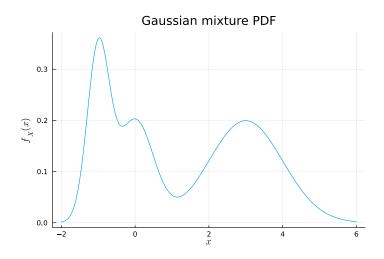


Figure 1: Example PDF of a univariate Gaussian mixture

Distributions.jl has become a foundation for statistical programming in Julia, notably used for economic modeling (Federal Reserve Bank Of New York 2019; Lyon, Sargent, and Stachurski 2017), Markov chain Monte Carlo simulations (Smith 2018) or randomized black-box optimization Feldt (2017)³. We present below two applications of the package for non-parametric continuous density estimation and probabilistic programming.

7.1. Kernel density estimation

Probability density functions can be estimated in a non-parametric fashion using kernel density estimation (KDE, Rosenblatt 1956; Parzen 1962). This is supported through the **KernelDensity.jl** package, defining the kde function to infer an estimate density from data. Both univariate and bivariate density estimates are supported. Most of the algorithms and parameter selection heuristics developed in **KernelDensity.jl** are based on Silverman (2018). **KernelDensity.jl** supports multiple distributions as base kernels, and can be extended to other families. The default kernel used is Gaussian.

Example 7.1. We highlight the estimation of a kernel density on data generated from the mixture of a log-normal and uniform distributions.

```
julia> import Random, Plots, KernelDensity
julia> using Distributions
julia> function generate_point(rng = Random.GLOBAL_RNG)
    thres = rand(rng)
    if thres >= 0.5
        rand(rng, LogNormal())
    else
        rand(rng, Uniform(2.0, 3.0))
    end
end
julia> mt = Random.MersenneTwister(42)
julia> xs = [generate_point(mt) for _ in 1:5000]
```

³Other packages depending on **Distributions.jl** can be found on the Julia General registry: https://github.com/JuliaRegistries/General

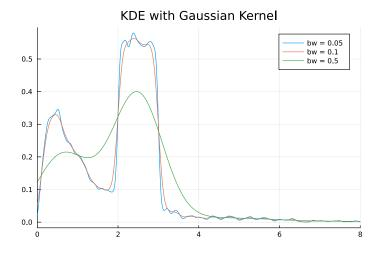


Figure 2: Adjusted KDE with various bandwidths

```
julia> bandwidths = [0.05, 0.1, 0.5]
julia> densities = [KernelDensity.kde(xs, bandwidth = bw) for bw in bandwidths]
julia> p = Plots.plot()
julia> for (b,d) in zip(bandwidths, densities)
    Plots.plot!(p, d.x, d.density, labels = "bw = $b")
end
julia> Plots.xlims!(p, 0.0, 8.0)
julia> Plots.title!("KDE with Gaussian Kernel")
```

The bandwidth bw = 0.1 seems not to overfit isolated data points without smoothing out important components. All examples provided use the **Plots.jl**⁴ package to plot results, which can be used with various plotting engines as back-end. We can compare the kernel density estimate to the real PDF as done in the following script and illustrated Figure 3.

```
julia> xvals = 0.01:0.01:8.0
julia> yvals = map(xvals) do x
    comp1 = pdf(LogNormal(), x)
    comp2 = pdf(Uniform(2.0, 3.0), x)
    0.5 * comp1 + 0.5 * comp2
end
julia> p = Plots.plot(xvals, yvals, labels = "Real distribution")
julia> kde = KernelDensity.kde(xs, bandwidth = 0.1)
julia> Plots.plot!(p, kde.x, kde.density, labels = "KDE")
julia> Plots.plot!(p, xvals, yvals, labels = "Real distribution")
julia> Plots.plot!(p, 0.0, 8.0)
```

The kernel density estimation technique relies on a base distribution (the kernel) which is convoluted against the data. The package uses directly the interface presented in section 4 to accept a Distribution as second parameter. The following script computes the kernel density estimates with a Gaussian and triangular distributions. The result is illustrated Figure 4.

julia> mt = Random.MersenneTwister(42)

⁴http://docs.juliaplots.org

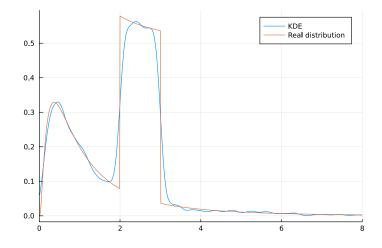


Figure 3: Comparison of the experimental and real PDF

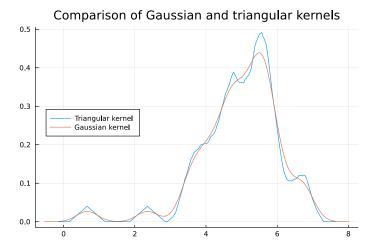


Figure 4: Comparison of different kernels defined as Distribution objects

The density estimator is computed via the Fourier transform: any distribution with a defined characteristic function (via the cf function from **Distributions.jl**) can be used as a kernel. The ability to manipulate distributions as types and objects allows end-users and package developers to compose on top of defined distributions and to define their own to use for kernel density estimations without any additional runtime cost. The kernel estimation of a bi-variate

Mathieu Besançon, David Anthoff, Alex Arslan, Simon Byrne, Dahua Lin, Theodore Papamarkou, JohnsPearson

density is shown in D.2.

7.2. Probabilistic programming languages

Probabilistic programs are computer programs with the added capability of drawing the value of a variable from a probability distribution and conditioning variable values on observations (Gordon, Henzinger, Nori, and Rajamani 2014). They allow for the specification of complex relations between random variables using a set of constructs that go beyond typical graphical models to include flow control (e.g., loops, conditions), recursion, user-defined types and other algorithmic building blocks, differing from explicit graph construction by users, as done for instance in Smith (2018). Probabilistic programming languages (PPL) are programming language or libraries enabling developers to write such a probabilistic program. That is, they are a type of domain-specific language (DSL, Fowler 2010). We refer the interested reader to Van de Meent, Paige, Yang, and Wood (2018) for an overview of PPL design and use, to Ścibior *et al.* (2017) for the analysis of Bayesian inference algorithms as transformations of intermediate representations, and to Vákár, Kammar, and Staton (2019) for representation of recursive types in PPLs. They often fall in two categories.

In the first type, the PPL is its own independent language, including syntax and parsing, though it may rely on another "host" language for its execution engine. For example, Stan (Carpenter *et al.* 2017), uses its own .stan model specification format, though the parser and inference engine are written in C++. This type of approach benefits from defining its own syntax, thus designing it to look similar to the way equivalent statistical models are written. The model is also verified for syntactic correctness at compile-time.⁵

In the second type of PPL, the language is embedded within and makes use of the syntax of the host language, leveraging that language's native constructs. For example, **PyMC** (Patil, Huard, and Fonnesbeck 2010; Kochurov, Carroll, Wiecki, and Lao 2019), Pyro (Bingham *et al.* 2019), and **Edward** (Tran, Kucukelbir, Dieng, Rudolph, Liang, and Blei 2016) all use Python as the host language, leveraging **Theano**, **Torch**, and **TensorFlow**, respectively, to perform many of the underlying inference computations. Here, the key advantage is that these PPLs gain access to the ecosystem of the host language (data structures, libraries, tooling). User documentation and development efforts can also focus on the key aspects of a PPL instead of the full stack.⁶

However, both approaches to PPLs suffer from drawbacks. In the first type of PPLs, users must add new elements to their toolchains for the development and inference of statistical models. That is, they are likely to use a general-purpose programming language for other tasks, then switch to the PPL environment for the sampling and inference task, and then read the result back into the general-purpose programming language. One solution to this problem is to develop APIs in general purpose languages, but full inter-operability between two environments is non-trivial. Developers must then build a whole ecosystem around the PPL, including data structures, input/output, and text editor support, which costs time that might otherwise go toward improving the inference algorithms and optimization procedures.

While the second type of PPL may not require the development of a separate, parallel set of tools, it often runs into "impedance mismatches" of its own. In many cases, the host language has not been designed for a re-use of its constructs for probabilistic programming, resulting

⁵An example model combining **Stan** with R can be found at Gelman (2019).

⁶The same golf putting data were used using PyMC as PPL in PyMC (2019).

in syntax that aligns poorly with users' mathematical intuitions. Moreover, duplication may still occur at the level of classes or libraries, as, for example, Pyro and Edward depend on Torch and TensorFlow, which replicate much of the linear algebra functionality of NumPy for their own array constructs.

By contrast, the design of **Distributions.jl** has enabled the development of embedded probabilistic programming languages such as **Turing.jl** (Ge, Xu, and Ghahramani 2018), **SOSS.jl** (Scherrer 2019), **Omega.jl** (Tavares 2018) or **Poirot.jl** (Innes 2019) with comparatively less overhead or friction with the host language. These PPLs are able to make use of three elements unique to the Julia ecosystem to challenge the dichotomy between embedded and stand-alone PPLs. First, they make use of Julia's rich type system and multiple dispatch, which more easily support modeling mathematical constructs as types. Second, they all utilize **Distributions.jl**'s types and hierarchy for the sampling of random values and representation of their distributions. Finally, they use manipulations and transformations of the user Julia code to create new syntax that matches domain-specific requirements.

These transformations are either performed through macros (for **Soss.jl** and **Turing.jl**) or modifications of the compilation phases through compiler overdubbing (**Omega.jl** and **Poirot.jl** use **Cassette.jl** and **IRTools.jl** respectively to modify the user code or its intermediate representations). As in the Lisp tradition, Julia's macros are written and manipulable in Julia itself and rewrite code during the lowering phase (Bezanson *et al.* 2018). Macros allow PPL designers to keep programs close to standard Julia while introducing package-specific syntax that more closely mimics statistical conventions, all without compromising on performance. For instance, a simple model definition from the **Turing.jl** documentation illustrates a model that is both readable as Julia code while staying close to statistical conventions:

```
julia> @model coinflip(y) = begin
    p ~ Beta(1, 1)
    N = length(y)
    for n in 1:N
        y[n] ~ Bernoulli(p)
    end
end
```

With these syntax manipulation capabilities, along with compiled language performance, the combination of Julia with **Distributions.jl** provides an excellent foundation for further research and development of PPLs. ⁷

8. Conclusion and future work

We presented some of the types, structures and tools for modeling and computing on probability distributions in the **JuliaStats** ecosystem. The **JuliaStats** packages leverage some key constructs of **Julia** such as definition of new composite types, abstract parametric types and sub-typing, along with multiple dispatch. This allows users to express computations involving random number generation and the manipulation of probability distributions. A clear interface allows package developers to build new distributions from their mathematical definition. New algorithms can be developed, using the Distribution interface and as such extending the

⁷The golf putting model was ported to **Turing.jl** in Duncan (2020).

new features to all sub-types. These two features of Julia, namely extension of behavior to new types and definition of behavior over existing type hierarchy, allow different features built around the Distribution type to inter-operate seamlessly without hard coupling nor additional work from the package developers or end-users. Future work on the package will include the implementation of maximum likelihood estimation for other distributions, including mixtures and matrix-variate distributions.

Acknowledgments

The authors thank and acknowledge the work of all contributors and maintainers of packages of the JuliaStats ecosystem and especially Dave Kleinschmidt for his valuable feedback on early versions of this article, Andreas Noack for the overall supervision of the package, including the integration of numerous pull requests from external contributors, Moritz Schauer for discussions on the representability of mathematical objects in the Julia type system and Zenna Tavares for the critical review of early drafts.

Research sponsored by the Laboratory Directed Research and Development Program of Oak Ridge National Laboratory, managed by UT-Battelle, LLC, for the US Department of Energy under contract DE-AC05-00OR22725. This research used resources of the Compute and Data Environment for Science (CADES) at the Oak Ridge National Laboratory, which is supported by the Office of Science of the U.S. Department of Energy under Contract No. DE-AC05-00OR22725. This applies specifically to funding provided by the Oak Ridge National Laboratory to Theodore Papamarkou.

References

- Aeberhard S, Coomans D, De Vel O (1994). "Comparative Analysis of Statistical Pattern Recognition Methods in High Dimensional Settings." *Pattern Recognition*, 27(8), 1065– 1077. doi:10.1016/0031-3203(94)90145-7.
- Ahrens JH, Dieter U (1982). "Computer Generation of Poisson Deviates from Modified Normal Distributions." ACM Transactions on Mathematical Software, 8(2), 163–179. doi: 10.1145/355993.355997.
- Aldrich J (1997). "R.A. Fisher and the Making of Maximum Likelihood 1912–1922." *Statistical Science*, **12**(3), 162–176. doi:10.1214/ss/1030037906.
- Bezanson J, Chen J, Chung B, Karpinski S, Shah VB, Vitek J, Zoubritzky L (2018). "Julia: Dynamism and Performance Reconciled by Design." *Proceedings of the ACM on Programming Languages*, 2(OOPSLA), 120. doi:10.1145/3276490.
- Bezanson J, Edelman A, Karpinski S, Shah V (2017). "Julia: A Fresh Approach to Numerical Computing." SIAM Review, **59**(1), 65–98. doi:10.1137/141000671.
- Bingham E, Chen JP, Jankowiak M, Obermeyer F, Pradhan N, Karaletsos T, Singh R, Szerlip P, Horsfall P, Goodman ND (2019). "Pyro: Deep Universal Probabilistic Programming." The Journal of Machine Learning Research, 20(1), 973–978.

Boost Developers (2018). "Boost C++ Libraries." URL https://www.boost.org/.

- Carpenter B, Gelman A, Hoffman MD, Lee D, Goodrich B, Betancourt M, Brubaker M, Guo J, Li P, Riddell A (2017). "Stan: A Probabilistic Programming Language." Journal of Statistical Software, **76**(1), 1–32. doi:10.18637/jss.v076.i01.
- Devroye L (1986). Non-Uniform Random Variate Generation. Springer-Verlag, New York.
- Duncan J (2020). "Model building of golf putting with Turing.jl." URL https://web.archive.org/web/20210611145623/https://jduncstats.com/posts/ 2019-11-02-golf-turing/.
- Erwig M, Kollmansberger S (2006). "Functional Pearls: Probabilistic Functional Programming in Haskell." Journal of Functional Programming, 16(1), 21–34. doi:10.1017/ s0956796805005721.
- Federal Reserve Bank Of New York (2019). "DSGE.jl: Solve and Estimate Dynamic Stochastic General Equilibrium Models (Including the New York Fed DSGE)." URL https://github.com/FRBNY-DSGE/DSGE.jl.
- Feldt R (2017). "BlackBoxOptim.jl." URL https://github.com/robertfeldt/ BlackBoxOptim.jl.
- Fowler M (2010). Domain-Specific Languages. Pearson Education.
- Ge H, Xu K, Ghahramani Z (2018). "Turing: Composable Inference for Probabilistic Programming." In Proceedings of the Twenty-First International Conference on Artificial Intelligence and Statistics, pp. 1682–1690. URL http://proceedings.mlr.press/v84/ge18b. html.
- Gelman A (2019). "Model Building and Expansion for Golf Putting (accessed June 2021)." URL https://mc-stan.org/users/documentation/case-studies/golf.html.
- Gordon AD, Henzinger TA, Nori AV, Rajamani SK (2014). "Probabilistic Programming." In *Proceedings of the on Future of Software Engineering*, pp. 167–181. ACM.
- Innes M (2019). "Poirot.jl." Version 0.1, URL https://github.com/MikeInnes/Poirot.jl.
- JuliaStats (2019). "Distributions.jl." doi:10.5281/zenodo.2647458.
- Kiselyov O, Shan CC (2009). "Embedded Probabilistic Programming." In WM Taha (ed.), Domain-Specific Languages, pp. 360–384. Springer-Verlag, Berlin.
- Kochurov M, Carroll C, Wiecki T, Lao J (2019). "PyMC4: Exploiting Coroutines for Implementing a Probabilistic Programming Framework." URL https://openreview.net/ forum?id=rkgzj5Za8H.
- Le Goc Y, Donzé A (2015). "EVL: A Framework for Multi-Methods in C++." Science of Computer Programming, 98, 531–550. ISSN 0167-6423. doi:10.1016/j.scico.2014.08. 003.
- Lyon S, Sargent TJ, Stachurski J (2017). "QuantEcon.jl." URL https://github.com/ QuantEcon/QuantEcon.jl.

Mathieu Besançon, David Anthoff, Alex Arslan, Simon Byrne, Dahua Lin, Theodore Papamarkou, John Pearson

- Matsumoto M, Nishimura T (1998). "Mersenne Twister: A 623-Dimensionally Equidistributed Uniform Pseudo-Random Number Generator." ACM Transactions on Modeling and Computer Simulation, 8(1), 3–30. doi:10.1145/272991.272995.
- Mogensen PK, Riseth AN (2018). "Optim: A Mathematical Optimization Package for Julia." Journal of Open Source Software, 3(24), 615. doi:10.21105/joss.00615.
- Orban D, Siqueira AS (2019). "JuliaSmoothOptimizers: Infrastructure and Solvers for Continuous Optimization in Julia." doi:10.5281/zenodo.2655082.
- Parzen E (1962). "On Estimation of a Probability Density Function and Mode." The Annals of Mathematical Statistics, **33**(3), 1065–1076. doi:10.1214/aoms/1177704472.
- Patil A, Huard D, Fonnesbeck C (2010). "PyMC: Bayesian Stochastic Modelling in Python." Journal of Statistical Software, 35(4), 1–81. doi:10.18637/jss.v035.i04.
- Pham DT, Garat P (1997). "Blind Separation of Mixture of Independent Sources through a Quasi-Maximum Likelihood Approach." *IEEE Transactions on Signal Processing*, 45(7), 1712–1725. doi:10.1109/78.599941.
- Pirkelbauer P, Solodkyy Y, Stroustrup B (2010). "Design and Evaluation of C++ Open Multi-Methods." Science of Computer Programming, 75(7), 638–667. doi:10.1016/j.scico.
 2009.06.002. Generative Programming and Component Engineering (GPCE 2007).
- PyMC (2019). "Model building and expansion for golf putting." URL http: //web.archive.org/web/20191210110708/https://nbviewer.jupyter.org/github/ pymc-devs/pymc3/blob/master/docs/source/notebooks/putting_workflow.ipynb.
- Revels J, Lubin M, Papamarkou T (2016). "Forward-Mode Automatic Differentiation in Julia." arXiv 1607.07892, arXiv.org E-Print Archive. URL https://arxiv.org/abs/1607.07892.
- Rosenblatt M (1956). "Remarks on Some Nonparametric Estimates of a Density Function." The Annals of Mathematical Statistics, 27(3), 832–837. doi:10.1214/aoms/1177728190.
- Ruckdeschel P, Kohl M, Stabla T, Camphausen F (2006). "S4 Classes for Distributions." R News, 6(2), 2–6.
- Schauer M (2018). "Bridge.jl: a Statistical Toolbox for Diffusion Processes and Stochastic Differential Equations." doi:10.5281/zenodo.891230. Version 0.9.
- Scherrer C (2019). "Soss.jl: Probabilistic Programming via Source Rewriting." Version 0.1, URL https://github.com/cscherrer/Soss.jl.
- Ścibior A, Ghahramani Z, Gordon AD (2015). "Practical Probabilistic Programming with Monads." ACM SIGPLAN Notices, 50(12), 165–176. doi:10.1145/2887747.2804317.
- Ścibior A, Kammar O, Vákár M, Staton S, Yang H, Cai Y, Ostermann K, Moss SK, Heunen C, Ghahramani Z (2017). "Denotational Validation of Higher-Order Bayesian Inference." Proceedings of the ACM on Programming Languages, 2, 60. doi:10.1145/3158148.

Silverman BW (2018). Density Estimation for Statistics and Data Analysis. Routledge.

- Smith BJ (2018). "Mamba.jl: Markov Chain Monte Carlo (MCMC) for Bayesian Analysis in Julia." Version 0.12, URL https://github.com/brian-j-smith/Mamba.jl.
- Tavares Z (2018). "Omega.jl: Causal, Higher-Order, Probabilistic Programming." Version 0.1, URL https://github.com/zenna/Omega.jl.
- Tran D, Kucukelbir A, Dieng AB, Rudolph M, Liang D, Blei DM (2016). "Edward: A Library for Probabilistic Modeling, Inference, and Criticism." arXiv 1610.09787, arXiv.org E-Print Archive. URL https://arxiv.org/abs/1610.09787.
- Vákár M, Kammar O, Staton S (2019). "A Domain Theory for Statistical Probabilistic Programming." *Proceedings of the ACM on Programming Languages*, **3**(POPL), 36. doi: 10.1145/3290349.
- Van de Meent JW, Paige B, Yang H, Wood F (2018). "An Introduction to Probabilistic Programming." arXiv 1809.10756, arXiv.org E-Print Archive. URL https://arxiv.org/ abs/1809.10756.
- Virtanen P, Gommers R, Oliphant TE, Haberland M, Reddy T, Cournapeau D, Burovski E, Peterson P, Weckesser W, Bright J, van der Walt SJ, Brett M, Wilson J, Millman KJ, Mayorov N, Nelson ARJ, Jones E, Kern R, Larson E, Carey CJ, Polat İ, Feng Y, Moore EW, VanderPlas J, Laxalde D, Perktold J, Cimrman R, Henriksen I, Quintero EA, Harris CR, Archibald AM, Ribeiro AH, Pedregosa F, van Mulbregt P, SciPy 10 Contributors (2020). "SciPy 1.0: Fundamental Algorithms for Scientific Computing in Python." Nature Methods, 17, 261–272. doi:10.1038/s41592-019-0686-2.
- Wilks SS (1938). "The Large-Sample Distribution of the Likelihood Ratio for Testing Composite Hypotheses." The Annals of Mathematical Statistics, 9(1), 60–62. doi: 10.1214/aoms/1177732360.
- Zappa Nardelli F, Belyakova J, Pelenitsyn A, Chung B, Bezanson J, Vitek J (2018). "Julia Subtyping: A Rational Reconstruction." Proceedings of the ACM on Programming Languages, 2(OOPSLA), 113. doi:10.1145/3276483.

Mathieu Besançon, David Anthoff, Alex Arslan, Simon Byrne, Dahua Lin, Theodore Papamarkou, John Pearson

A. Installation of the relevant packages

The recommended installation of the relevant packages is done through the $Pkg.jl^8$ tool available within the Julia distribution standard library. The common way to interact with the tool is within the REPL for Julia 1.0 and above. The closing square bracket "]" starts the pkg mode, in which the REPL stays until a return key is stroke.

julia>] add StatsBase (v1.0) pkg> add Distributions (v1.0) pkg> add KernelDensity

This installation and all code snippets are guaranteed to work on Julia 1.0 and later with the semantic versioning commitment. Once installed, a package can be removed with the command rm PackageName or updated. All package modifications are guaranteed to respect version constraints for their direct and transitive dependencies. The packages StatsBase.jl, Distributions.jl, KernelDensity.jl are all open-source under the MIT license.

B. Julia type system

B.1. Functions and methods

In Julia, a function "is an object that maps a tuple of argument values to a return value".⁹ A special case is an empty tuple as input, as in y = f(), and a function that returns the nothing value.

A function definition creates a top-level identifier with the function name. This can be passed around as any other value, for example to other functions. The function map takes a function and a collection map(f, c), and applies the function to each element of the collection to return the mapped values.

A function might represent a conceptual computation but different specific implementations might exist for this computation. For instance, the addition of two numbers is a common concept, but how it is implemented depends on the number type. The specific implementation of addition for complex numbers is¹⁰

```
julia> +(z::Complex, w::Complex) = Complex(real(z) + real(w), imag(z) + imag(w))
```

This specific implementation is a **method** of the + function. Users can define their own implementation of existing functions, thus creating a new method for this function. Different methods can be implemented by changing the tuple of arguments, either with a different number of arguments or different types.¹¹

Example B.1. In the following example, the function **f** has two methods. The function called depends on the number of arguments.

⁸https://docs.julialang.org/en/v1/stdlib/Pkg/

⁹Julia documentation - Functions: https://docs.julialang.org/en/v1/manual/functions

 $^{^{10}\}mathsf{Julia}\ \mathrm{source\ code,\ base/complex.jl}$

¹¹Julia documentation - Methods: https://docs.julialang.org/en/v1/manual/methods

```
julia> function f(x)
    println(x)
end
julia> function f(x, y)
    println("x: $x & y: $y")
end
```

Example B.2. In the following example, the function g has two methods. The first one is the most specific method and will be called for any type of the argument x that is a Number. Otherwise, the second method, which is less specific, will be called.

```
julia> g(x::T) where {T<:Number} = (3*x, x) julia> g(x) = (x, 3)
```

Note that the order of definitions does not matter here, the least specific could have been defined first, and then the number-specialized implementation.

The method dispatched on by the Julia runtime is always the most specific.

Example B.3. If there is no unique most specific method, Julia will raise a MethodError

```
julia> f(x, b::Float64) = x
f (generic function with 1 method)
julia> f(x::Float64, b) = b
f (generic function with 2 methods)
julia> f(3.0, 2.0)
ERROR: MethodError: f(::Float64, ::Float64) is ambiguous. Candidates:
  f(x::Float64, b) in Main at REPL[2]:1
  f(x, b::Float64) in Main at REPL[1]:1
Possible fix, define
  f(::Float64, ::Float64)
```

B.2. Types

Julia enables users to define their own types including abstract types, mutable and immutable composite types or structures and primitive types (composed of bits). Packages often define abstract types to regroup types under one label and provide default implementation for a group of types. For examples, lots of methods require arguments which are identified as Number, upon which arithmetic operations can be applied, without having to re-define methods for each of the concrete number types. The most common type definition for end-users is composite types with the keyword struct as follows:

```
julia> struct S
   field1::TypeOfField1
   field2::TypeOfField2
   field3 # a field without specified type will take the type 'Any'
end
```

In some cases, a type is defined for the sole purpose of creating a new method and does not require additional data in fields. The following definition is thus valid:

julia> struct S end

```
20
```

Mathieu Besançon, David Anthoff, Alex Arslan, Simon Byrne, Dahua Lin, Theodore Papamarkou, Johan Pearson

An instance of **S** is called a **singleton**, there is only one instance of such type.

Example B.4. One use case is the specification of different algorithms for a procedure. The input of the procedure is always the same, so is the expected output, but different ways to compute the result are available.

```
julia> struct Alg1 end
julia> struct Alg2 end
julia> mul(x::Unsigned, y::Unsigned, ::Alg1) = x * y
julia> mul(x::T, y::Unsigned, ::Alg2) where {T<:Unsigned} = T(sum(x for _ in 1:y))</pre>
```

Note that in the second example, the information of the concrete type T of x is required to convert the sum expression into a number of type T.

C. Comparison of Distributions.jl, Python/SciPy and R

In this section, we develop several comparative examples of how various computation tasks linked with probability distributions are performed using R, Python with SciPy/NumPy and Julia.

C.1. Sampling from various distributions

The following programs draw 100 samples from a Gamma distribution $\Gamma(k = 10, \theta = 2)$, in R:

R> set.seed(42)
R> rgamma(100, shape = 10, scale = 2)

The following Python version uses the **NumPy** & **SciPy** libraries.

```
>>> import numpy as np
>>> import scipy.stats as stats
>>> np.random.seed(42)
>>> stats.gamma.rvs(10, scale = 2, size = 100)
```

The following Julia version is written to stay close to the previous ones, thus setting the global seed and not passing along a new RNG object.

```
julia> import Random
julia> using Distributions
julia> Random.seed(42)
julia> g = Gamma(10, 2)
julia> rand(g, 100)
```

C.2. Representing a distribution with various scale parameters

The following code examples are in the same order as the previous sub-section:

```
R> x <- seq(-3.0,3.0,0.01)
R> y <- dnorm(x, mean = 0.5, sd = 0.75)
R> plot(x, y)
```

The Python example uses NumPy, SciPy and matplotlib.

```
>>> import numpy as np
>>> from scipy import stats
>>> from matplotlib import pyplot as plt
>>> x = np.arange(-3.0,3.0,0.01)
>>> y = stats.norm.pdf(x, loc = 0.5, scale = 0.75)
>>> plt.plot(x,y)
```

The Julia version uses defines a Gaussian random variable object n:

```
julia> using Distributions
julia> using Plots
julia> n = Normal(0.5, 0.75)
julia> x = -3.0:0.01:3.0
julia> y = pdf.(n, x)
julia> plot(x, y)
```

Note that unlike the R and Python examples, x does not need to be represented as an array but as an iterable not storing all intermediate values, saving time and memory. The dot or broadcast operator in pdf. (n, x) applies the function to all elements of x.

D. Wine data analysis

In this section, we show the example of analyses run on the wine dataset Aeberhard, Coomans, and De Vel (1994) obtained on the UCI machine learning repository. The data can be fetched directly over HTTP from within Julia.

```
julia> using Distributions, DelimitedFiles
julia> import Plots
julia> wine_data_url =
    "https://archive.ics.uci.edu/ml/machine-learning-databases/wine/wine.data"
julia> wine_data_file = download(wine_data_url)
julia> raw_wine_data = readdlm(wine_data_file, ',', Float64)
julia> wine_quant = raw_wine_data[:,2:end]
julia> wine_labels = Int.(raw_wine_data[:,1])
```

D.1. Automatic multivariate fitting

We can then fit a multivariate distribution to some variables and observe the result:

Note that fit_mle needs observations as columns, hence the use of permutedims.

D.2. Non-parametric density estimation

22

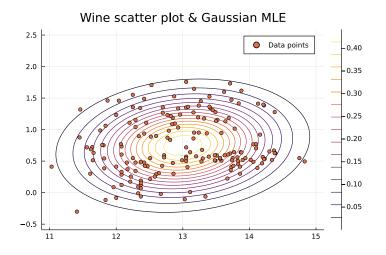
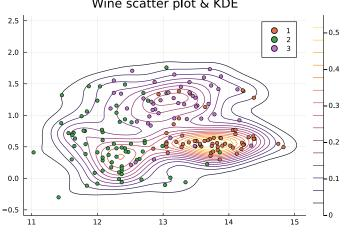


Figure 5: Multivariate Gaussian MLE over (x_1, x_2) of the wine data



Wine scatter plot & KDE

Figure 6: KDE over (x_1, x_2) of the wine data

Assuming a multivariate Gaussian distribution might be considered a too strong assumption, a kernel density estimator can be used on the same data:

```
julia> wine_kde = KernelDensity.kde((alcohol, log_malic_acid))
julia> cont_kde(x1, x2) = pdf(wine_kde, x1, x2)
julia> p = Plots.contour(11.0:0.05:15.0, -0.5:0.05:2.5, cont_kde)
julia> Plots.scatter!(p, alcohol, log_malic_acid, group=wine_labels)
julia> Plots.title!(p, "Wine scatter plot & Kernel Density Estimation")
```

The resulting kernel density estimation is shown Figure 6. The level curves highlight the centers of the three classes of the dataset.

D.3. Product distribution model

Given that a logarithmic transform was used for x_2 , a shifted log-normal distribution can be fitted: $X_2 - 0.73 \sim LogNormal(\mu, \sigma)$. The maximum likelihood estimator could be computed as in section D.1. Instead, we will demonstrate the simplicity of building new constructs and optimize over them. A **Product** distribution is implemented in **Distributions.jl**, defining a Cartesian product of the two variables, thus assuming their independence:

$$X = (X_1, X_2) \tag{1}$$

Assuming X_1 follows a normal distribution, given a vector of 4 parameters $[\mu_1, \sigma_1, \mu_2, \sigma_2]$, the distribution can be constructed:

```
julia> function build_product_distribution(p)
  return product_distribution([
        Normal(p[1], p[2]),
        LogNormal(p[3], p[4]),
])
```

end

Computing the log-likelihood of a product distribution boils down to the sum of the individual log-likelihood. The gradient could be computed analytically but automatic differentiation will be leveraged here using **ForwardDiff.jl** (Revels *et al.* 2016):

Once the gradient obtained, first-order optimization methods can be applied. To keep everything self-contained, a gradient descent with decreasing step will be applied:

$$x_{k+1} = x_k + \rho_k \nabla \mathcal{L}(x_k) \tag{2}$$

$$\rho_{k+1} = \rho_0 / (k+m) \tag{3}$$

With (ρ_0, m) constants.

```
julia> p = [10.0 + 3.0 * rand(), rand()+1, 2.0 + 3.0*rand(), rand()+1]
julia> iter = 1
julia> maxiter = 5000
julia> while iter <= maxiter && sum(abs.(\nabla L(p))) >= 10^-6
    p = p + 0.05 * inv(iter+5) * \nabla L(p)
    p[2] = p[2] < 0 ? -p[2] : p[2]
    p[4] = p[4] < 0 ? -p[4] : p[4]
    iter += 1
end
julia> d = build_product_distribution(p)
```

Without further code or method tuning, the optimization takes about $590\mu s$ and few iterations to converge as shown Figure 8. For more complex use cases, users would look at more sophisticated techniques as developed in **JuliaSmoothOptimizers** (Orban and Siqueira 2019) or **Optim.jl** (Mogensen and Riseth 2018). Figure 7 highlights the resulting marginal and joint distributions.

D.4. Implementation of an Expectation-Maximization algorithm

Mathieu Besançon, David Anthoff, Alex Arslan, Simon Byrne, Dahua Lin, Theodore Papamarkou, Joha Dearson

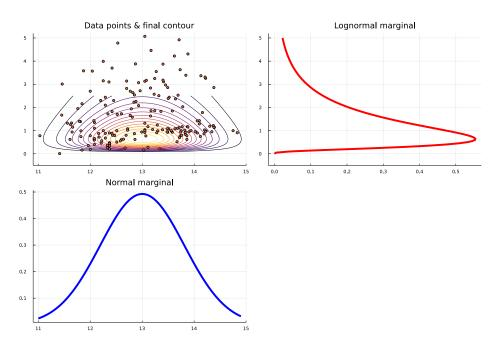


Figure 7: Resulting inferred joint and marginal distribution for (X_1, X_2)

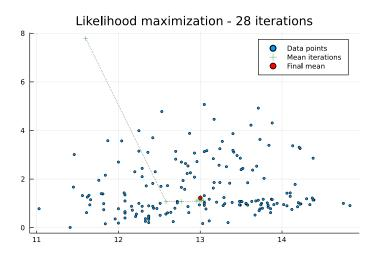


Figure 8: Illustration of the likelihood maximization convergence

In this section, we highlight how Julia dispatch mechanism and **Distributions.jl** type hierarchy can help users define algorithms in a generic fashion, leveraging specific structure but allowing their extension. We know that the observations from the wine data set are split into different classes Z. We will consider only the two first variables, with the second at a log-scale: $X = (x_1, log(x_2))$.

The expectation step computes the probability for each observation i to belong to each label k:

```
julia> function expectation_step(X, dists, prior)
n = size(X, 1)
Z = Matrix{Float64}(undef, n, length(prior))
```

```
for k in eachindex(prior)
   for i in 1:n
        Z[i,k] = prior[k] * pdf(dists[k], X[i,:]) /
            sum(
                prior[j] * pdf(dists[j], X[i,:])
                for j in eachindex(prior)
                )
        end
   end
   return Z
```

end

dists is a vector of distributions, note that no assumption is needed on these distributions, other than the standard interface. The only computation applied is indeed the computation of the pdf for each of these.

The operation for which the specific structure of the distribution is required is the maximization step. For many distributions, a closed-form solution of the maximum-likelihood estimator is known, avoiding expensive optimization schemes as developed in D.3. In the case of the Normal distribution, the maximum likelihood estimator is given by the empirical mean and covariance matrix. We define the function maximization_step to take a distribution type, the data X and current label estimates Z, computing both the prior probabilities of each of the classes π_k and the corresponding conditional distribution D_k , it returns the pair of vectors (D, π) .

```
julia> function maximization_step(::Type{<:MvNormal}, X, Z)
    n = size(X, 1)
    Nk = size(Z, 2)
    \mu = map(1:Nk) do k
        num = sum(Z[i,k] .* X[i,:] for i in 1:n)
        den = sum(Z[i,k] \text{ for } i \text{ in } 1:n)
        num / den
    end
    \Sigma = map(1:Nk) do k
        num = zeros(size(X, 2), size(X, 2))
        for i in 1:n
             r = X[i,:] .- \mu[k]
             num .= num .+ Z[i,k] .* (r * r')
        end
        den = sum(Z[i,k] for i in 1:n)
        num ./ den
    end
    prior = [inv(n) * sum(Z[i,k] for i in 1:n)
             for k in 1:Nk
        ]
    dists = map(1:Nk) do k
        MvNormal(\mu[k], \Sigma[k] + 10e-7I)
    end
    return (dists, prior)
end
```

The final block is a function alternatively computing Z and (D, π) until convergence:

26

```
julia> function expectation_maximization(
        D::Type{<:Distribution},
        X, Nk,
        maxiter = 500,
        loglike_diff = 10e-5)
    # initialize classes
    n = size(X, 1)
    Z = zeros(n, Nk)
    for i in 1:n
        j0 = mod(i,Nk)+1
        j1 = j0 > 1 ? j0-1 : 2
        Z[i,j0] = 0.75
        Z[i,j1] = 0.25
    end
    (dists, prior) = maximization_step(D, X, Z)
    l = loglike_mixture(X, dists, prior)
    lprev = 0.0
    iter = 0
    # EM iterations
    while iter < maxiter && abs(lprev-l) > loglike_diff
        Z = expectation_step(X, dists, prior)
        (dists, prior) = maximization_step(D, X, Z)
        lprev = 1
        l = loglike_mixture(X, dists, prior)
        iter += 1
    end
    return (dists, prior, Z, 1, iter)
end
julia> function loglike_mixture(X, dists, prior)
   l = zero(eltype(X))
   n = size(X, 1)
   for i in 1:n
        1 += log(
            sum(prior[k] * pdf(dists[k], X[i,:]) for k in eachindex(prior))
        )
    end
    return 1
end
```

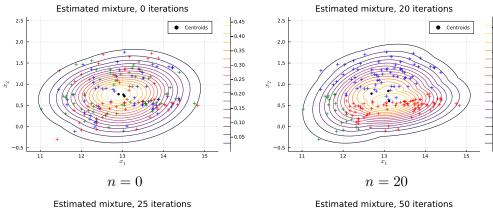
Starting from an alternated affectation of observations to labels, it calls the two methods defined above for the E and M steps.

The strength of this implementation is that extending it to more functions only requires to implement maximization_step(D, X, Z) for the new distribution. The rest of the structure will then work as expected.

E. Benchmarks on mixture PDF evaluations

In this section, we evaluate the computation time for the PDF of mixtures of distributions, on mixture of Gaussian univariate distributions, and then on a mixture of heterogeneous distributions including normal and log-normal distributions.

.0 5



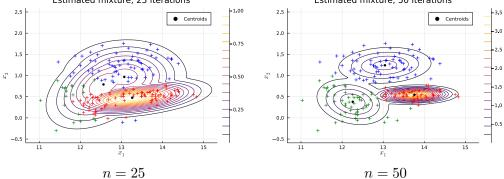


Figure 9: Convergence of the EM algorithm

```
julia> using BenchmarkTools: @btime
julia> distributions = [
    Normal(-1.0, 0.3),
    Normal(0.0, 0.5),
    Normal(3.0, 1.0),
٦
julia> priors = [0.25, 0.25, 0.5]
julia> gmm_normal = MixtureModel(distributions, priors)
julia> x = rand()
julia> @btime pdf($gmm_normal, $x)
julia> large_normals = [Normal(rand(), rand()) for _ in 1:1000]
julia> large_probs = [rand() for _ in 1:1000]
julia> large_probs .= large_probs ./ sum(large_probs)
julia> gmm_large = MixtureModel(large_normals, large_probs)
@btime pdf($gmm_large, $x)
julia> large_h = append!(
    ContinuousUnivariateDistribution[Normal(rand(), rand()) for _ in 1:1000],
    ContinuousUnivariateDistribution[LogNormal(rand(), rand()) for _ in 1:1000],
)
julia> large_h_probs = [rand() for _ in 1:2000]
julia> large_h_probs .= large_h_probs ./ sum(large_h_probs)
julia> gmm_h = MixtureModel(large_h, large_h_probs)
julia> @btime pdf($gmm_h, $x)
```

The PDF computation on the small, large and heterogeneous mixture take on average 332ns, $105\mu s$ and $259\mu s$ respectively. We also compare the computation time with the manual computation of the mixture evaluated as such:

```
julia> function manual_computation(mixture, x)
        v = zero(eltype(mixture))
        p = probs(mixture)
        d = components(mixture)
        for i in 1:ncomponents(mixture)
            if p[i] > 0
                v += p[i] * pdf(d[i], x)
            end
        end
        return v
end
```

The PDF computation currently in the library is faster than the manual one, the sum over weighted PDF of the components being performed without branching. The ratio of manual time over the implementation of **Distributions.jl** being on average 1.24, 5.88 and 1.28 respectively. The greatest acceleration is observed for large mixtures with homogeneous component types. The slow-down for heterogeneous component types is due to the compiler not able to infer the type of each element of the mixture, thus replacing static with dynamic dispatch. The **Distributions.jl** package also contains a **/perf** folder containing experiments on performance to track possible regressions and compare different implementations.

Affiliation:

Mathieu Besançon Zuse Institute Berlin and Department of Applied Mathematics & Industrial Engineering Polytechnique Montréal, Montréal, QC, Canada and École Centrale de Lille, Villeneuve d'Ascq, France and INOCS, INRIA Lille & CRISTAL, Villeneuve d'Ascq, France E-mail: mathieu.besancon@polymtl.ca Theodore Papamarkou Department of Mathematics The University of Manchester and Department of Mathematics University of Tennessee and Computational Sciences & Engineering Division Oak Ridge National Laboratory E-mail: theodore.papamarkou@manchester.ac.uk

David Anthoff Energy and Resources Group University of California at Berkeley E-mail: anthoff@berkeley.edu

Alex Arslan Beacon Biosignals, Inc. E-mail: alex.arslan@beacon.bio

Simon Byrne California Institute of Technology E-mail: simonbyrne@caltech.edu

Dahua Lin The Chinese University of Hong Kong E-mail: dhlin@ie.cuhk.edu.hk

John Pearson Department of Biostatistics and Bioinformatics Duke University Medical Center Durham, NC, United States of America E-mail: john.pearson@duke.edu

30