LARGE AND SMALL DATA BLOW-UP SOLUTIONS IN THE TROJAN Y CHROMOSOME MODEL

RANA D. PARSHAD¹, MATTHEW A. BEAUREGARD², ERIC M. TAKYI¹, THOMAS GRIFFIN¹, LANDREY BOBO³

> Department of Mathematics, Iowa State University, Ames, IA 50011, USA.

 Department of Mathematics, Stephen F. Austin State University, Nacogdoches, TX 75962, USA

> 3) University of Texas, Austin, TX 78712, USA

ABSTRACT. The Trojan Y Chromosome Strategy (TYC) is an extremely well investigated biological control method for controlling invasive populations with an XX-XY sex determinism. In [35, 36] various dynamical properties of the system are analyzed, including well posedness, boundedness of solutions, and conditions for extinction or recovery. These results are derived under the assumption of positive solutions. In the current manuscript, we show that if the introduction rate of trojan fish is zero, under certain large data assumptions, negative solutions are possible for the male population, which in turn can lead to finite time blow-up in the female and male populations. A comparable result is established for any positive initial condition if the introduction rate of trojan fish is large enough. Similar finite time blow-up results are obtained in a spatial temporal TYC model that includes diffusion. Lastly, we investigate improvements to the TYC modeling construct that may dampen the mechanisms to the blow-up phenomenon or remove the negativity of solutions. The results draw into suspect the reliability of current TYC models under certain situations.

1. INTRODUCTION

The detrimental effects of aquatic invasive species is well-documented [1, 2, 3, 6, 15, 18, 19, 30, 33]. Current control methods rely primarily on chemical treatment [27] and are environmentally detrimental. The Trojan Y chromosome strategy (TYC) is a promising eradication strategy which circumvents such detriment [10, 27, 31]. It involves introducing a YY male or YY male and feminised YY male into an invasive population. The off-spring of the YY male or YY feminised male are only wild type males or YY males. This skews the sex ratio of subsequent generations towards all males, and extinction of the population may occur (see Fig. 1).

¹⁹⁹¹ Mathematics Subject Classification. Primary: 34C11, 34D05, 35B44; Secondary: 92D25, 92D40.

Key words and phrases. finite time blow-up, biological invasions, biological control.

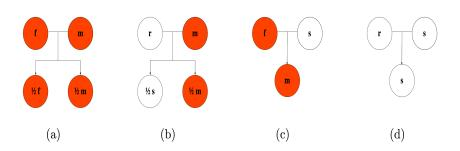


FIGURE 1. The pedigree tree of the TYC model (that demonstrates *Trojan Y-Chromosome* eradication strategy). (a) Mating of a wild-type XX female (f) and a wild-type XY male (m). (b) Mating of a wild-type XY male (m) and a sex-reversed YY female (r). (c) Mating of a wild-type XX female (f) and a YY supermale (s). (d) Mating of a sex-reversed YY trojan female (r) and a YY supermale (s). Red color represents wild types, and white color represents phenotypes.

The classical model of the TYC strategy was first pioneered in [10]. A detailed analysis and spatial effects were developed in [11, 21] and is give below:

(1)
$$\partial_t f = D\Delta f + \frac{1}{2} f m\beta L - \delta f,$$

(2)
$$\partial_t m = D\Delta m + \left(\frac{1}{2}fm + \frac{1}{2}rm + fs\right)\beta L - \delta m,$$

(3)
$$\partial_t s = D\Delta s + \left(\frac{1}{2}rm + rs\right)\beta L - \delta s,$$

(4)
$$\partial_t r = D\Delta r + \mu - \delta r,$$

with appropriate initial and boundary conditions that might be Dirichlet, Neumann or mixed. The functions f, m, s, and r are the population densities of individuals in each associated class: XX females, XY males, YY males, and YY females, respectively. The logistic term, L = (1 - (f + m + s)/K), where K is the carrying capacity of the ecosystem, attempts to penalize or encourage growth of populations when above or below K, respectively. The positive constants β and δ represent the per capita birth and death rates, respectively; nonnegative constant μ denotes the rate at which the YY females r are introduced; The species move by diffusion, with equal diffusivity coefficients D. The TYC strategy is now in current practice and field studies that investigate the survivability and reproductively or introduced have been reported [25]. In recent years, the model has been the subject of intense theoretical investigation [7, 8, 9, 11, 13, 20, 21, 22, 23, 24, 26, 31, 34, 36, 37].

It is clear that an equilibrium solution to TYC model (when $\mu = 0$) is the trivial solution (0, 0, 0, 0), which is called the extinction state. In the absence of super males or females and if $\frac{\delta}{\beta} < \frac{K}{16}$ then the only equilibrium solution is the extinction state, which is locally stable. A key result is established in [21, 36] and paraphrased here:

Theorem 1.1. Let $\frac{\delta}{\beta} < \frac{K}{16}$. If $\mu = 0$, the extinction state, (0,0,0,0) is locally stable. In the presence of supermales/females the equilibrium solution, $(0,0,0,r^*)$,

where $r^* = \mu/\delta$ is locally stable if $\beta \mu^2 - \beta K \delta \mu + K \delta^3 > 0$ and can be made globally stable for large enough μ .

This theorem encapsulates an important theoretical result, that eradication is always possible, if the introduction of supermales, μ , is sufficiently large. This key result relies on the assumption that solutions remain positive for all initial nonnegative conditions. However, to the best of our knowledge, the positivity of solutions has not been proven rigorously. Subsequently, the analytical results are correct if solutions remain positive.

In this paper we show:

- (1) The spatially independent TYC system, (5)-(7), can have negative solutions, in the male population m, in certain situations. This result is given via Lemma 2.2.
- (2) The negativity of male population may lead to finite time blow-up in the female population towards $+\infty$ and the male population towards $-\infty$, for $\mu = 0$ and large enough initial data. This is shown via Theorem 2.3.
- (3) For any positive initial data there exists a critical introduction rate $\mu^* > 0$, such that, $\forall \mu > \mu^*$ finite time blow-up occurs in (5)-(7). This is a consequence of Theorem 2.4.
- (4) Similar results are derived in the spatial-temporal (PDE) model given by (14)-(16). This is shown via Theorems 3.1 and 3.2.

We then discuss the practical relevance of these results to biological control and possible model corrections and restrictions.

2. FINITE TIME BLOW-UP IN DYNAMICAL SYSTEMS MODEL

The classical population model of the TYC strategy relates the populations of the wild-type XX females (f), wild-type XY males (m), and the YY supermale (s) populations over time. However, in current field experiments only the supermale population has been introduced into the wild [13]. Subsequently, in this section we investigate the three species TYC model, that is,

(5)
$$\dot{f} = F(f,m,s) = \frac{1}{2}\beta L f m - \delta f,$$

(6)
$$\dot{m} = G(f,m,s) = \frac{1}{2}\beta Lfm + \beta Lfs - \delta m_s$$

(7)
$$\dot{s} = H(f, m, s) = \mu - \delta s,$$

where the logistic term L and other parameters are as defined earlier. Again, the parameters are assumed to nonnegative. In addition, we assume positive initial conditions (f_0, m_0, s_0) .

2.1. **Negative Solutions.** We recall a result guaranteeing nonnegativity of solutions from [28, 29]:

Lemma 2.1. Consider the following ODE system,

(8)
$$\dot{f} = F(f,m,s),$$

(9)
$$\dot{m} = G(f, m, s)$$

 $\dot{s} = H(f, m, s).$

Nonnegativity of solutions is preserved in time, that is,

$$f_0, m_0, s_0 \ge 0 \implies \forall t \in [0, T_{max}), \ f(t), m(t), s(t) \ge 0.$$

if and only if

$$\forall f(t), m(t), s(t) \ge 0,$$

we have that

$$F(0, m, s), \ G(f, 0, s), \ H(f, m, 0) \ge 0.$$

Notice that by (6) that $G(f, 0, s) = \beta fs (1 - (f + s)/K)$. Hence, if f(t) + s(t) > K at some time t then 1 - (f + s)/K < 0 which gives G(f, 0, s) < 0, which violates the above lemma. This suggests negative solutions are possible with the current model of TYC. This is stated in the following lemma.

Lemma 2.2. Consider the TYC system given by (5)-(7). Then there exists positive initial data (f_0, m_0, s_0) , and a time interval $[T_1, T_2] \in (0, \infty)$, s.t for solutions emanating from this data, the male population m(t) is negative on $[T_1, T_2]$.

Proof. Consider (5)-(7) then clearly we have,

$$F(0,m,s) = 0, \ H(f,m,0) = \mu \ge 0,$$

Thus, $f, s \ge 0$ for all time. However,

$$G(f,0,s) = \beta fs\left(1 - \frac{f+s}{K}\right),$$

and clearly for initial data $f_0, s_0 \gg K$, G(f, 0, s) < 0, violating the necessary requirement for positive solutions from Lemma 2.1, and will yield negative solutions in the male population m.

2.2. Finite Time Blow Up of Solutions. Interestingly, since it is possible to obtain negative solutions in the male population, this then could lead to the possibility of finite time blow up in the female population. Finite time blow-up has a rich history, we refer the interested reader to [29, 28, 15, 17]. In the forthcoming theorems we show that finite blow up is possible for large enough initial data or introduction rate of supermales. The former result is given in the following Theorem.

Theorem 2.3. Consider the TYC system given by (5)-(7), with $\mu = 0$. Then there exists positive initial data (f_0, m_0, s_0) , such that solutions emanating from this data, will blow-up in finite time, that is

$$\limsup_{E \to T^* < \infty} f \to +\infty$$

or

$$\limsup_{t \to T^{**} < \infty} m \to -\infty$$

Proof. Consider the equation for f expanded, namely,

$$\dot{f} = \frac{\beta}{2} fm - \frac{\beta}{2K} f^2 m - \frac{\beta}{2K} fm^2 - \frac{\beta}{2K} fms - \delta f.$$

Now, by Lemma 2.2 we know that for large initial data s_0 and f_0 , say f_0^* , $s_0^* \gg K$, that m(t) < 0 for $t \in [T_1, T_2]$. Let $m = -\tilde{m}$, where $\tilde{m}(t) > 0$ on $t \in [T_1, T_2]$, to yield,

$$\dot{f} = -\frac{\beta}{2}f\tilde{m} + \frac{\beta}{2K}f^2\tilde{m} - \frac{\beta}{2K}f\tilde{m}^2 + \frac{\beta}{2K}f\tilde{m}s - \delta f.$$

Rearranging results in,

$$\dot{f} = \frac{\beta}{2K}f^2\tilde{m} + \frac{\beta}{2K}f\tilde{m}s - \frac{\beta}{2}f\tilde{m} - \frac{\beta}{2K}f\tilde{m}^2 - \delta f.$$

Since m < 0 on $[T_1, T_2]$, we must have $-\delta_2 < m < -\delta_1$. The upper bound is obvious, but we also have a lower bound, else the finite time blow-up of m and subsequently f follows trivially. Thus via standard comparison, we have,

$$\dot{f} \geq \dot{\tilde{f}} = \frac{\beta \delta_1}{2K} f^2 - \frac{\beta \delta_2}{2} f - \frac{\beta (\delta_2)^2}{2K} f - \delta f$$

Clearly a solution to \tilde{f} will blow-up at a finite time T^* for sufficiently large data. That is, if

(11)
$$\tilde{f}_0 > \frac{\frac{\beta \delta_2}{2} + \frac{\beta (\delta_2)^2}{2K} + \delta}{\frac{\beta \delta_1}{2K}}$$

Now we choose the data large enough s.t

$$f_0 = \max(f_0, f_0^*).$$

This ensures that $T^* < T_2$ and since \tilde{f} is a sub-solution to (5), this implies that f blows-up in finite time. This completes the proof of the blow-up of f.

The method of proof for the blow-up of m is similar. Essentially, by Lemma 2.2 we know that for large s_0 and f_0 , that is say f_0^* , $s_0^* \gg K$, m(t) < 0 on $[T_1, T_2]$. Thus if we consider the equation for m(t) on $[T_1, T_2]$, we see

$$\dot{m} = \frac{\beta}{2}fm + \beta fs - \frac{\beta}{2K}f^2m - \frac{\beta}{2K}fm^2 - \frac{\beta}{2K}fms - \frac{\beta}{K}fs^2 - \frac{\beta}{K}sf^2 - \frac{\beta}{K}fms - \delta m$$

We set $m = -\tilde{m}$, where $\tilde{m} > 0$ on $[T_1, T_2]$, to yield,

$$\dot{\tilde{m}} = \frac{\beta}{2}f\tilde{m} - \beta fs - \frac{\beta}{2K}f^2\tilde{m} + \frac{\beta}{2K}f\tilde{m}^2 - \frac{\beta}{2K}f\tilde{m}s + \frac{\beta}{K}fs^2 + \frac{\beta}{K}sf^2 - \frac{\beta}{K}f\tilde{m}s - \delta\tilde{m}s$$

We now assume $0 < \delta_3 < f < \delta_4$, that is, we consider the case where f has not blown up by some intermediate time. The lower bound is obvious by positivity of f. The upper bound is guaranteed if blow up in f has not occurred. Clearly, if f has blown up then m(t) tends toward negative infinity in finite time. We shall assume in the following that, indeed, f has an upper bound and has not blown up. A simple comparison using positivity now yields,

$$\dot{\tilde{m}} \geq -\beta \delta_4 s - \frac{\beta}{2K} (\delta_4)^2 \tilde{m} + \frac{\beta \delta_3}{2K} \tilde{m}^2 - \frac{3\beta}{2K} \delta_4 \tilde{m} s - \delta \tilde{m}$$

$$\geq \frac{\beta \delta_3}{2K} \tilde{m}^2 - C_1 \tilde{m},$$

where C_1 is a constant that depends on the parameters in the problem. Next consider the differential equation

$$\dot{\tilde{m}} = \frac{\beta \delta_3}{2K} \tilde{m}^2 - C_1 \tilde{m}$$

Then the solution to the above differential equation will have a solution that will blow-up at a finite time T^{**} for sufficiently large data, that is, if

(12)
$$\tilde{m}_0 > \frac{C_1}{\frac{\beta \delta_3}{2K}}.$$

By comparison, this implies that m will go to negative infinite in finite time. This completes the proof of the finite time blow-up of m.

Remark 1. From the above proof it is not clear that the blow up time in the female and male population naturally coincide. However, numerical results does show that this can occur.

The previous theorem assumed that there was only an initial introduction of supermales through the initial condition s(0). By choosing large enough initial supermales it is clear now that the male population can be come negative and that the female or male population may blow up in finite time. In the forthcoming theorem we turn our attention to the situation where $\mu \neq 0$, that is, the case of a constant introduction of supermales. It will be shown that for any initial data that there exists a critical introduction rate that will lead to blow in finite time.

Theorem 2.4. Consider the TYC system given by (5)-(7), with $\mu > 0$. For any positive initial data (f_0, m_0, s_0) large or small, there exists a critical $\mu^*(f_0, m_0, s_0)$, such that for any $\mu > \mu^*(f_0, m_0, s_0)$, solutions emanating from this data, will blow-up in finite time, that is

$$\limsup_{t \to T^* < \infty} f \to +\infty$$

or

$$\limsup_{t \to T^{**} < \infty} m \to -\infty$$

Proof. We first choose $\mu > \delta K$. This guarantees that

$$G(f,0,s) = fs\left(1 - \frac{f+s}{K}\right) < 0$$

for any f_0 , and so following the methods of Theorem 2.3 we have negative solutions for m. Following the same estimates as in Theorem 2.3 we arrive at:

$$\dot{f} = \frac{\beta}{2K}f^2\tilde{m} + \frac{\beta}{2K}f\tilde{m}s - \frac{\beta}{2}f\tilde{m} - \frac{\beta}{2K}f\tilde{m}^2 - \delta f.$$

Now using the steady state solution of s, we have that

$$\dot{f} \ge \frac{\beta}{2K} f^2 \delta_2 + \frac{\beta}{2K} f \delta_2 \frac{\mu}{\delta} - \frac{\beta}{2} f \tilde{m} - \frac{\beta}{2K} f \tilde{m}^2 - \delta f.$$

This yields

$$\dot{f} \ge \frac{\beta}{2K} f^2 \delta_2 + \frac{\beta}{2K} \delta_2 \frac{\mu}{\delta} f - \left(\frac{\beta \delta_2}{2} + \frac{\beta (\delta_2)^2 + \delta}{2K}\right) f.$$

Now if

(13)
$$\mu^* = \frac{\left(\frac{\beta\delta_2}{2} + \frac{\beta(\delta_2)^2 + \delta}{2K}\right)}{\left(\frac{\beta\delta_2}{2K\delta}\right)}$$

then for any $\mu > \mu^*$ we obtain

$$\dot{f} \ge \left(\frac{\beta \delta_2}{2K}\right) f^2.$$

This fact leads to the finite time blow-up of f for any positive initial condition. The blow-up of m can be shown similarly.

Remark 2. Note via (13), μ^* depends on the parameters in the problem, as well as δ_2 - which in turn depends on the initial conditions (f_0, m_0, s_0) .

 $\mathbf{6}$

3. FINITE TIME BLOW-UP IN THE PARTIAL DIFFERENTIAL EQUATIONS MODEL

The disadvantageous behavior observed in the previous section may be attenuated in the presence of spatial pressures. Here, we examine the spatially explicit version of the three species TYC model and prove the possibility of finite time blow-up in the female or male population. To this end we use standard techniques [15, 17, 28, 29] Consider the partial differential equations (PDE) model:

(14)
$$\frac{\partial f}{\partial t} = \Delta f + \frac{1}{2}\beta L f m - \delta f,$$

(15)
$$\frac{\partial m}{\partial t} = \Delta m + \frac{1}{2}\beta L f m + \beta L f s - \delta m,$$

(16)
$$\frac{\partial s}{\partial t} = \Delta s + \mu - \delta s,$$

specified over the domain $(x, t) \subset \Omega \times (0, \infty)$ and subject to homogeneous Neumann boundary conditions on the boundary $\partial \Omega$, that is,

$$\nabla f \cdot n = \nabla m \cdot n = \nabla s \cdot n = 0,$$

where L, β , δ , and μ are as defined previously. Again, the parameters, β , δ , and μ are assumed nonnegative. Positive initial data, (f(x,0), m(x,0), s(x,0)), is assumed herein. We first show the possibility of finite time blow in the female or male populations in the situation for large enough initial data where $\mu = 0$. We then show, regardless of the initial condition size, that there exists a critical introduction rate of supermales that leads to finite time blow-up. Hence, even in the case of diffusion, the results of the previous section permeate into the PDE model.

Theorem 3.1. Consider the TYC system given by (14)-(16), with $\mu = 0$. Then there exists positive initial data (f(x,0), m(x,0), s(x,0)), such that solutions emanating from this data, can blow-up in finite time, that is

$$\limsup_{t \to T^* < \infty} ||f||_p \to +\infty$$

and

$$\limsup_{t \to T^{**} < \infty} ||m||_p \to \infty$$

for all $p \geq 1$.

Proof. Consider the equation for the female population expanded:

$$\frac{\partial f}{\partial t} = \Delta f + \frac{\beta}{2} fm - \frac{\beta}{2K} f^2 m - \frac{\beta}{2K} fm^2 - \frac{\beta}{2K} fms - \delta f.$$

Via Lemma 2.2 we know that for large s(x, 0) and f(x, 0), that is $s(x, 0), f(x, 0) \gg K$, that m(x,t) < 0 for $t \in [T_1, T_2]$ and $x \in \Omega$. Let $m = -\tilde{m}$, where $\tilde{m} > 0$ for $t \in [T_1, T_2]$ and $x \in \Omega$. By direct substitution,

$$\frac{\partial f}{\partial t} = \Delta f - \frac{\beta}{2} f \tilde{m} + \frac{\beta}{2K} f^2 \tilde{m} - \frac{\beta}{2K} f \tilde{m}^2 + \frac{\beta}{2K} f \tilde{m}s - \delta f.$$

Integrating over the spatial domain Ω and rearranging yields,

$$\frac{d}{dt} \int_{\Omega} f \, dx = \frac{\beta}{2K} \int_{\Omega} f^2 \tilde{m} \, dx + \frac{\beta}{2K} \int_{\Omega} f \tilde{m} s \, dx - \frac{\beta}{2} \int_{\Omega} f \tilde{m} \, dx \\ - \frac{\beta}{2K} \int_{\Omega} f \tilde{m}^2 \, dx - \delta \int_{\Omega} f \, dx.$$

Since m(x,t) < 0 for $(x,t) \in \Omega \times [T_1,T_2]$ then $-\delta_2 < m(x,t) < -\delta_1$, for positive constants δ_1 and δ_2 . Thus via standard comparison as earlier and Hölder's inequality we have,

$$\frac{d}{dt} \int_{\Omega} f dx \ge \frac{\beta \delta_1}{2K} \left(\int_{\Omega} f dx \right)^2 - \left(\frac{\beta \delta_2}{2} + \frac{\beta (\delta_2)^2 + \delta}{2K} \right) \int_{\Omega} f dx,$$

Define $F(t) = \int_{\Omega} f dx$, then,
$$\frac{d}{dt} F(t) \ge \frac{\beta \delta_1}{2K} \left(F(t) \right)^2 - \left(\frac{\beta \delta_2}{2} + \frac{\beta (\delta_2)^2 + \delta}{2K} \right) F(t)$$

which yields the finite time blow-up of F(t), for large enough initial data. That is for

$$F(0) = \int_{\Omega} f(x,0) dx \ge \frac{\left(\frac{\beta \delta_2}{2} + \frac{\beta (\delta_2)^2 + \delta}{2K}\right)}{\left(\frac{\beta \delta_2}{2K\delta}\right)}$$

Thus the $L^1(\Omega)$ norm of f blows-up in finite time. Since $L^p(\Omega) \hookrightarrow L^1(\Omega)$, for $p \ge 1$, we have that the L^p norm of f blows up for any p, for large enough initial conditions. This completes the proof of the blow-up of f. A similar proof for the blow up in the male population can be established.

The previous theorem proves that the finite time blow up is a possibility even if the only introduction of supermales is through the initial condition. In the following theorem we prove that regardless of the initial condition size that there exists a threshold to the introduction rate, μ , such that rates beyond this value will lead to finite time blow in the female population.

Theorem 3.2. Consider the TYC system given by (14)-(16), with $\mu > 0$. Then for any positive initial data (f(x,0), m(x,0), s(x,0)), there exists a μ^* such that if $\mu > \mu^*$, then solutions emanating from this data, can blow-up in finite time, that is

$$\limsup_{t \to T^* < \infty} ||f||_p \to +\infty$$

and

$$\limsup_{t \to T^{**} < \infty} ||m||_p \to \infty$$

for all $p \geq 1$.

Proof. Let $\mu > \delta K$. Following similar estimates as in the previous theorem yields,

$$\frac{d}{dt} \int_{\Omega} f \, dx = \frac{\beta}{2K} \int_{\Omega} f^2 \tilde{m} \, dx + \frac{\beta}{2K} \int_{\Omega} f \tilde{m} s dx - \frac{\beta}{2} \int_{\Omega} f \tilde{m} dx - \frac{\beta}{2K} \int_{\Omega} f \tilde{m}^2 dx - \delta \int_{\Omega} f dx.$$
 Via Holder's inequality we have.

$$\frac{d}{dt} \int_{\Omega} f dx \ge C_1 \frac{\beta \delta_1}{2K} \left(\int_{\Omega} f dx \right)^2 + \frac{\beta}{2K} \int_{\Omega} f \delta_2 \frac{\mu}{\delta} dx - \left(\frac{\beta \delta_2}{2} + \frac{\beta (\delta_2)^2 + \delta}{2K} \right) \int_{\Omega} f dx$$

The result follows for

(17) $\mu > \frac{\left(\frac{\beta\delta_2}{2} + \frac{\beta(\delta_2)^2 + \delta}{2K}\right)}{\frac{\beta\delta_2}{2K\delta}}$

8

Remark 3. The thresholds provided in the current and present section, namely (11), (12), (13), and (17) are not guaranteed to be sharp. In fact, numerical experiments suggest the critical values of initial condition size or introduction may be much smaller to yield negative solutions or finite time blow-up.

This section's results motivate the following corollaries concerning the classical four species TYC model.

Corollary 1. Consider the TYC system given by (1)-(4), with $\mu = 0$. Then there exists positive initial data (f(x,0), m(x,0), s(x,0), r(x,0)), such that solutions emanating from this data, can blow-up in finite time, that is

$$\limsup_{t \to T^* < \infty} ||f||_p \to +\infty$$

and

$$\limsup_{t \to T^{**} < \infty} ||m||_p \to \infty$$

for all $p \geq 1$.

Corollary 2. Consider the TYC system given by (1)-(4), with $\mu > 0$. Then for any positive initial data (f(x,0), m(x,0), s(x,0), r(x,0)), there exists a μ^* such that if $\mu > \mu^*$, then solutions emanating from this data, can blow-up in finite time, that is

$$\limsup_{t \to T^* < \infty} ||f||_p \to +\infty$$
$$\limsup_{t \to T^* < \infty} ||m||_p \to \infty$$

 $t \rightarrow T^{**} < \infty$

for all p > 1.

and

4. Numerical Experiments

In this section, numerical experiments are given to illustrate that negativity of solutions or finite time blow up is a possibility with the classical three species model. Comparable numerical results can be established for the four species situation. In the numerical simulations, the dynamical system is scaled into dimensionless form. In particular, we let $f \rightarrow \frac{f}{K}$, $m \rightarrow \frac{m}{K}$, $s \rightarrow \frac{s}{K}$, $\tau \rightarrow \delta t$ and $r = \frac{\beta K}{2\delta}$. The dimensionless variables r is a ratio of the two time scales in the TYC model, that is, the birth and death rates. The dimensionless system takes the form:

(18) $\dot{f} = rmfL - f$

(19)
$$\dot{m} = rmfL + 2rsfL - m$$

 $(20) \qquad \qquad \dot{s} = \gamma - s$

where the logistic term is L = 1 - (f + m + s). In [16], population experiments of guppy fish were given and subsequently used to determine the best parameters, in the least squares sense, to the mating model, (18)-(19), with no supermales. The best fit parameters suggested $r \approx 17.8125$. This value of r will be used throughout the numerical simulations. All simulations are computed using a Runge-Kutta-Fehlberg (RK45) and conducted in Matlab®.

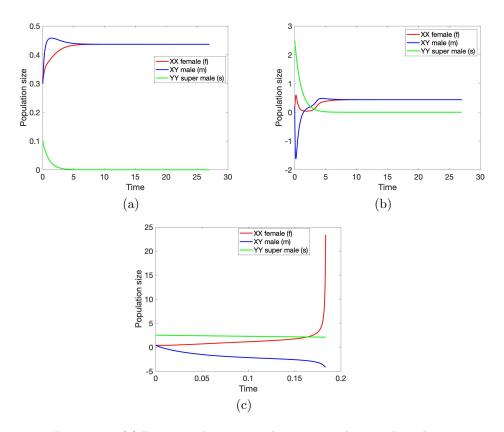


FIGURE 2. (a) Positive solutions are shown given the initial conditions of f(0) = m(0) = .3 and s(0) = .1. (b) The simulation with f(0) = m(0) = .3 and s(0) = 2.5. Notice that the male population is clearly negative for an interval. Hence, $s(0) = 2.5 > s^*$. (c) The population densities given initial conditions of f(0) = m(0) = .4and s(0) = 2.5. The female population is tending towards infinity and we estimate the blow-up time as $T^* \approx 0.18$.

In Fig. 2(a) we show the populations over time for initial conditions f(0) = m(0) = .3 and an initial introduction rate of supermales of s(0) = .1 with $\gamma = 0$. It is clear, that the populations remain nonnegative through the computational domain. However, as we increase the initial supermale population then negative solutions can persist in the male population. This is shown in Fig. 2(b) in the case of f(0) = m(0) = .3 and s(0) = 2.5. Clearly, f(0) + m(0) + s(0) = 3.1 > 1, which leads to L < 0 initially. This causes a large decline in the male population since $\dot{m}(0) \ll 0$. Subsequently, the male population becomes negative.

In turn, we determine the threshold s^* , which may depend on f(0) and m(0), such that $\forall s(0) \geq s^*$ there exists an interval $I \subset (0, \infty)$ for which $\forall t \in I$ we have m(t) < 0. In the situation for f(0) = m(0) = .3 then $s^* \approx 0.9194$. In Fig. 3 we show the critical threshold, s^* , for initial populations $f(0) = m(0) \in [.1, .5]$.

If the initial supermale populations is further increased blow-up is possible. We define s^{**} as the threshold value of initial supermales such that $\forall s(0) \geq s^{**}$ then

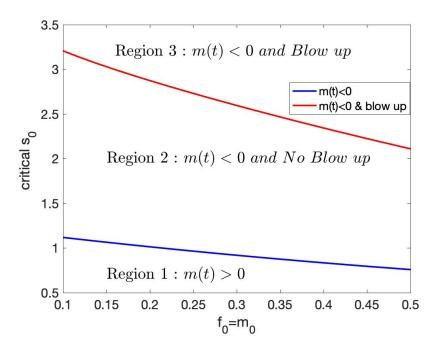


FIGURE 3. Three regions in the phase space are shown. In Region 1, where $s(0) < s^*$, positive solutions are guaranteed. In Region 2, where $s^{**} > s(0) \ge s^*$, negative solutions exist but finite time blow up does not occur in either the female or male populations. In Region 3, for $s(0) \ge s^{**}$ negative solutions exist and blow-up in finite time occurs.

 $\limsup_{t\to T^*<\infty} f\to +\infty$ for finite time T^* , deemed the blow-up time. To illustrate, let f(0) = m(0) = .4 and s(0) = 2.5. Then f(t) blows-up in finite time as shown in Fig. 2(c). The threshold s^{**} is documented in Fig. 3.

Next, consider the situation where s(0) = 0. Let γ^* be the critical introduction rate of supermales such that for all $\gamma \geq \gamma^*$ there exists an interval $I \subset (0, \infty)$ such that m(t) < 0 for all $t \in I$. Further, by Theorem 2.4 it is known that a critical γ^{**} exists such that for all $\gamma \geq \gamma^{**}$ the female or male population will blow up in finite time. Here, we determine the critical introduction rates for initial conditions $f(0) = m(0) \in [.1, .5]$. The results are shown in Fig. 4.

As indicated in Section 3, blow-up is possible in the partial differential equation model. Here, we consider the dimensionless spatial-temporal TYC model,

(21)
$$\frac{\partial f}{\partial t} = D\Delta f + rmfL - f$$

(22)
$$\frac{\partial m}{\partial t} = D\Delta m + rmfL + 2rsfL - m$$

(23)
$$\frac{\partial s}{\partial t} = D\Delta s + \gamma - s$$

 ∂s

specified over the scaled spatial domain $\Omega = (0, 1)$ and $t \in (0, \infty)$. Again, homogenous Neumann boundary conditions are assumed. Clearly, if we assume constant

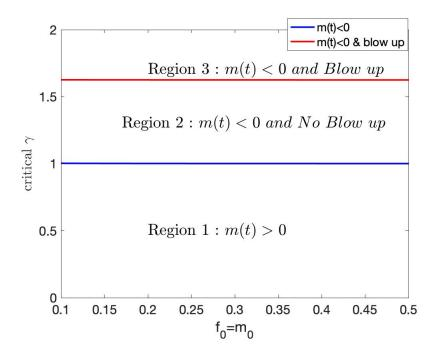


FIGURE 4. Three regions in the phase space are shown. In Region 1, where $\gamma < \gamma^*$, positive solutions are guaranteed. In Region 2, where $\gamma^{**} > \gamma \ge \gamma^*$, negative solutions exist but finite time blow up does not occur in either the female or male populations. In Region 3, for $\gamma \ge \gamma^{**}$ negative solutions exist and blow-up in finite time occurs. In each simulation, s(0) = 0. It is evident that both thresholds are independent of the initial condition size.

initial conditions, then the solution for f(x,t), m(x,t), and s(x,t) are constant for all $x \in \Omega$ for a fixed value of t. Hence, comparable numerical results are expected in such a case. In Fig. 5(a) we show a simulation for which negative solutions exist in the male population but finite time blow-up does not occur for s(x,0) = 2.5. Likewise, by increasing the initial condition of supermales to a value of s(x,0) = 2.75we see finite time blow up at $t \approx t = .1899399$. This is shown in Fig. 5(b).

In the case of homogenous Dirichlet boundary conditions it is clear that the boundaries could prevent blow up unless the initial conditions are large enough in norm such that the reaction terms dominate over the diffusive processes. Indeed, numerical simulations suggest that negativity of solutions and finite time blow-up is possible. Here, we assume homogenous Dirichlet boundary conditions and let the diffusion constant be .01. Assume f(x,0) = m(x,0) = x(1-x) and $s(x,0) = 4s_{max}x(1-x)$. In Fig. 6(a) we show simulations for $s_{max} = 2$ which generates negative solutions in the male population. In Fig. 6(b) finite time blow-up at occurs $t \approx .1901902$ in the female population when s_{max} is increased to 3.

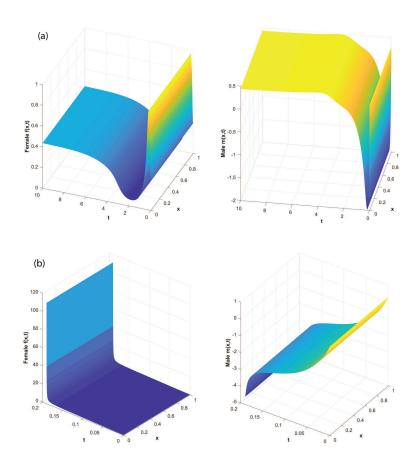


FIGURE 5. (a) Simulation showing negative solutions in the male population for initial conditions f(x,0) = m(x,0) = .3 and s(x,0) = 2.5. (b) Simulation with f(x,0) = m(x,0) = .3 and s(x,0) = 2.75. The increase in the initial amount of supermales results in finite time blow-up in the female population. Simulations were conducted used Matlab®'s pdepe built-in partial differential solver.

5. Discussion and Conclusion

This paper proves and provides numerous numerical experiments indicating negativity of solutions or finite blow up is possible. Therefore, caution and discretion should be taken in choosing the parameter regime and initial condition size when utilizing the classical TYC model for predictions of the efficacy of the TYC strategy.

Of course, revisions to the TYC model may remove this inconsistency with physical reality that the current paradigm displays. A promising revision and modification to the classical TYC model are models that include the Allee effect [4, 34] and intraspecies competition [4] for female mates by the males and supermales. In [4] a new model to the three species TYC strategy given in the same scaled variables

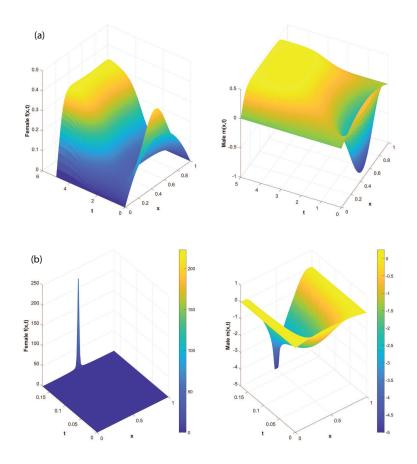


FIGURE 6. (a) Simulation showing negative solutions in the male population for initial conditions f(x, 0) = m(x, 0) = x(1 - x) and $s(x, 0) = 4s_{max}x(1 - x)$, where $s_{max} = 2$. (b) Simulation with the same initial conditions but with $s_{max} = 3$. The increase in the maximum number supermales results in finite time blow-up in the female population. Each simulation uses D = .01.

as in (18)-(20) is:

(24)
$$\dot{f} = rL\left(\frac{f}{a}-1\right)\left(\frac{m}{m+s}\right)fm-f,$$

(25)
$$\dot{m} = r \frac{Lf}{m+s} \left(\frac{f}{a} - 1\right) \left(m^2 + 2s^2\right) - m_s$$

(26)
$$\dot{s} = \gamma - s,$$

where $a \ll 1$, is the Allee threshold. However, numerical experiments indicate that negativity of solutions remains a possibility.

Assume $\gamma = 0$ then for any initial conditions on f(0) and m(0) there exists a critical value of s^* such that male population will become negative for any initial supermale population above or equal to s^* . In In Fig. 7 we show the threshold

in the range of initial values of supermales that leads to negative solutions for $f(0) = m(0) \in [.1, .5]$. Interestingly, finite time blow-up was not observed in any population. It is conjectured that the intraspecies competition terms removes this unrealistic dynamic since large populations will attenuate the growth rates of the female and male populations.

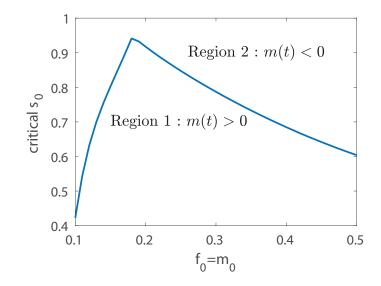


FIGURE 7. Two regions in the phase space are shown. In Region 1, where $s(0) < s^*$, positive solutions are guaranteed. In Region 2, where $s(0) \ge s^*$, negative solutions exist. No simulation rendered finite time blow-up in either the female or male populations.

In contrast, the Allee effect affects the differentiability of the threshold curve since at small populations the Allee effect can dominate the dynamics. To illustrate, we determine the threshold for the model without the Allee effect and see the threshold monotonically decreases as we increase the value of the initial female and male populations. This is shown in Fig. 8. In fact, the intraspecies competition for mates seems to have little effect on the negative solutions, however, blow-up is not observed. This suggests, that the inclusion of intraspecies competition is a crucial modeling feature. However, additional refinement of the TYC model is still required to eliminate the possibility of negative solutions.

The cause of the negativity of solutions is a result of the form of the logistic term, L = 1 - (f + m + s). This term properly stems from consideration of the standard logistic model of population growth, $\dot{P} = \alpha P(1-P/K)$. Hence, the term 1-P/K is the motivation behind L in the model of TYC. However, in the standard population model when P > K we have $\dot{P} < 0$. In the current situation, P = f + m + s and if $\dot{P} < 0$ there is no guarantee that \dot{f}, \dot{m} , or \dot{s} are all simultaneously negative nor the populations all positive or comparable size. Therein, lies the essential modeling flaw.

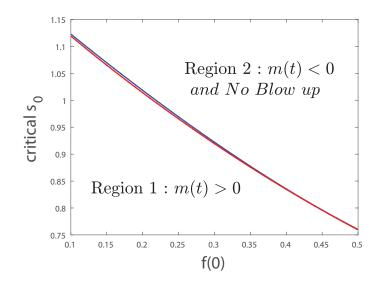


FIGURE 8. Two regions in the phase space are shown. In Region 1, where $s(0) < s^*$, positive solutions are guaranteed. In Region 2, where $s(0) \ge s^*$, negative solutions exist. No simulation rendered finite time blow-up in either the female or male populations. The threshold for (red) Eqs. (18)-(20) and (blue) Eqs. (24)-(26) with no Allee effect are given.

Alternatives to the logistic term are plentiful. For instance, one such alternative is to consider a logistic term of the form $\exp(1 - (f + m + s))$. Hence, a populations are still penalized with a dampened growth rate when populations exceed the carrying capacity. However, preliminary analysis of this type of logistic term have proven difficult for mathematical analysis and moreover can generate stable nontrivial equilibrium solutions such that the total population size asymptotically approaches values above the carrying capacity. Another alternative, is based on the work of mating models (see [5, 12, 32] and references therein), where the female/male and female/supermale mating enter are modeled by mating functions $\phi_1(m, f)$ and $\phi_2(s, f)$ such that $\phi_1(0, f) = \phi_1(m, 0) = \phi_2(0, f) = \phi_2(s, 0) = 0$. Criteria on the mating can then be established to guarantee positivity of solution in the model of the TYC strategy.

In all, this paper indicates it still remains an open problem to determine a complete mathematical model for the TYC strategy that is valid in a full parameter regime and yields realistic solutions.

Acknowledgements

ET and RP would like to acknowledge valuable support from the NSF via DMS-1715377 and DMS-1839993. MB, TG and LB would like to acknowledge valuable support from the NSF via DMS-1715044.

References

- M. Arim, S. Abades, P. Neill, M. Lima and P. Marquet, Spread Dynamics of invasive species, P. Natl. Acad. Sci. USA, Vol. 103, No. 2, pp. 374-378, 2006.
- [2] I. Averill and Y.Lou, On several conjectures from evolution of dispersal, J. Biol. Dynam., Vol. 6, No. 2, pp. 117-130, 2012.
- C.J. Bampfylde and M.A. Lewis, Biological control through intraguild predation:case studies in pest control, invasive species and range expansion, B. Math. Biol., Vol. 69, pp. 1031-1066, 2007
- [4] M.A. Beauregard, R.D. Parshad, S. Boon, H. Conaway, T. Griffin, and J. Lyu, Optimal Control and Analysis of a Modified Trojan Y-Chromosome Strategy, arXiv:1907.03818.
- [5] C. Castillo-Chavez, W. Huang, The Logistic Equation Revisited: The Two-Sex Case Math. Biosci., Vol. 128, pp. 299-316, 1995.
- [6] J.S. Clark, M. Lewis and L. Horvath, Invasion by extremes: Population spread with variation in dispersal and reproduction, Am. Nat., Vol. 157, No. 5, 2001.
- [7] S. Cotton and C. Wedekind Control of introduced species using Trojan sex chromosomes, Trends Ecol. Evol., Vol. 22, pp. 441-443, 2007.
- [8] S. Cotton and C. Wedekind, Introduction of Trojan sex chromosomes to boost population growth, J. Theor. Biol., Vol. 249, pp. 153-161, 2007.
- S. Cotton and C. Wedekind, Population consequences of environmental sex reversal, Conserv. Biol., Vol. 23, pp. 196-206, 2009.
- [10] J.B. Gutierrez and J. Teem A model describing the effect of sex-reversed YY fish in an established wild population: the use of a Trojan Y-Chromosome to cause extinction of an introduced exotic species, J. Theor. Biol, Vol. 241, No. 22, pp. 333-341, 2006.
- [11] J. B. Gutierrez, M. K. Hurdal, R. D. Parshad and J. L. Teem, Analysis of the Trojan Y Chromosome Model for Eradication of Invasive Species in a Dendritic Riverine System, J. Math. Biol., Vol. 64, No. 1-2, pp. 319-340, 2012.
- [12] K.P. Hadeler, Pair Formation in Age-Structured Populations, Acta. Appl. Math., Vol 14, pp 91-102, 1989.
- [13] P.A. Kennedy, K.A. Meyer, D.J. Schill, M. R. Campbell, and N.V. Vue, Survival and reproduction success of hatchery YY male brook trout stocked in Idaho streams, T. Am. Fish. Soc., Vol. 147, pp. 419-430, 2018.
- [14] A.M. Kramer, The evidence for Allee effects, Popul. Ecol., Vol. 51, pp. 341354 (2009).
- [15] Y. Lou and D. Munther, Dynamics of a three species competition model, Discret. Contin. Dyn. S., Vol. 32, pp. 3099-3131, 2012.
- [16] J. Lyu, P.J. Schofield, K. M. Reaver, M.A. Beauregard, R.D. Parshad, A comparison of the Trojan Y Chromosome strategy to harvesting models for eradication of non-native species, arXiv:1810.08279.
- [17] Quittner, P., & Souplet, P. (2007). Superlinear parabolic problems. Blow-up, Global Existence and Steady States, Birkhuser Advanced Texts, Birkhuser, Basel.
- [18] J.H. Myers, D. Simberloff, A.M. Kuris and J.R. Carey, Eradication revisited: dealing with exotic species, Trends Ecol. Evol., Vol. 15, pp. 316-320, 2000.
- [19] A. Okubo, P.K. Maini, M.H. Williamson and J.D. Murray, The spread of the grey squirrel in Britain, P. R. Soc. Lond. B Bio, Vol. 238, pp. 113-125, 1989
- [20] R. D. Parshad, On the long time behavior of a PDE model for invasive species control, Int. J. Mathemat. Anal., Vol. 5, No. 40, pp. 1991-2015, 2011.
- [21] R. D. Parshad and J. B. Gutierrez, On the Global Attractor of the Trojan Y-Chromosome Model, Commun. Pur. Appl. Anal., Vol. 10, pp. 339-359, 2011.
- [22] R. D. Parshad and J. B. Gutierrez, On the well posedness of the Trojan Y Chromosome model, Bound. Value Probl., Vol. 2010, Article ID 405816, pp. 1-29, 2010.
- [23] R. D. Parshad, S. Kouachi and J. B. Gutierrez, Global existence and asymptotic behavior of a model for biological control of invasive species via supermale introduction, Communications in Mathematical Sciences, Vol. 11, No. 4, pp. 951-972, 2013.
- [24] N. Perrin, Sex reversal: a fountain of youth for sex chromosomes? Evolution, vol 63, pp. 3043-3049, 2009.
- [25] D. J. Schill, K.A. Meyer, and M. J. Hansen, Simulated effects of YY-male stocking and manual suppression for eradicating nonnative brook trout populations, N. Am. J. Fish. Manage., 37:10541066, 2017.

- [26] D.J. Schill, J.A. Heindel, M.R. Campbell, K.A. Meyer & E.R. Mamer, Production of a YY Male Brook Trout Broodstock for Potential Eradication of Undesired Brook Trout Populations. N. Am. J. Aquacult., 78(1), pp. 72-83, 2016.
- [27] P. Schofield and W. Loftus, Nonnative fishes in Florida freshwaters: a literature review and synthesis, Rev. Fish Biol. Fisher., Vol. 25, No. 1, pp. 117-145.
- [28] Pierre, M., & Schmitt, D., Blowup in reaction-diffusion systems with dissipation of mass, SIAM Rev, 42(1), pp. 93-106, 2000.
- [29] Pierre, M., Global existence in reaction-diffusion systems with control of mass: a survey, Milan J. Math., 78(2), pp. 417-455, 2010.
- [30] N. Shigesada and K. Kawasaki, "Biological invasions: Theory and practice", Oxford University Press, Oxford, 1997.
- [31] J.L. Teem, J.B. Gutierrez and R.D. Parshad, A comparison of the Trojan Y Chromosome model and daughterless carp eradication strategies, Bio. Invasions, Vol. 16, No. 6, pp. 1217-1230, 2014.
- [32] Z. Tianran, W. Wang, Mathematical models of two-sex population dynamics, Kôkyûroku, Vol. 1432, pp. 96-104, 2005.
- [33] R. Van Driesche and T. Bellows "Biological Control", Kluwer Academic Publishers, Massachusetts, 1996.
- [34] X. Wang, R. D. Parshad and J. Walton, The Stochastic Trojan Y Chromosome model for eradication of an invasive species, J. Biol. Dynam., Vol. 10, Issue 1, pp. 179-199, 2016.
- [35] Gutierrez, J. B., Hurdal, M. K., Parshad, R. D., & Teem, J. L., Analysis of the Trojan Y chromosome model for eradication of invasive species in a dendritic riverine system, J. Math. Biol., 64(1-2), pp. 319-340, 2012.
- [36] X. Wang, J. R. Walton, R. D. Parshad, K. Storey and M. Boggess, Analysis of Trojan Y-Chromosome eradication strategy, J. Math. Biol., 68(7), pp. 1731-1756, 2014.
- [37] X. Zhao, B. Liu and D. Ning, Existence of global attractor for the Trojan Y Chromosome model, Electron. J. Qual. Theo., No. 36, 16, 2012.