Contextual One-Class Classification in Data Streams

Richard Hugh Moulton¹, Herna L. Viktor², Nathalie Japkowicz³, and João Gama⁴

¹Department of Electrical and Computer Engineering, Queen's University ²School of Electrical Engineering and Computer Science, University of Ottawa ³Department of Computer Science, American University ⁴LIAAD – INESC TEC and Faculty of Economics, University of Porto

6 February 2019

Abstract

In machine learning, the one-class classification problem occurs when training instances are only available from one class. It has been observed that making use of this class's structure, or its different contexts, may improve one-class classifier performance. Although this observation has been demonstrated for static data, a rigorous application of the idea within the data stream environment is lacking. To address this gap, we propose the use of context to guide one-class classifier learning in data streams, paying particular attention to the challenges presented by the dynamic learning environment. We present three frameworks that learn contexts and conduct experiments with synthetic and benchmark data streams. We conclude that the paradigm of contexts in data streams can be used to improve the performance of streaming one-class classifiers.

Keywords

Data streams, Supervised learning, One-class classification, Anomaly detection, Context

1 Introduction

One-class classification (OCC), the extreme form of the class imbalance problem, is a well known task in machine learning. OCC allows learning to occur when training instances are only available from one class, which changes the classification task from one of discrimination to one of recognition. Several aspects of OCC have been studied for static data sets, relatively less work has been done regarding the task in the data stream environment. This is not simply a question of theoretical interest. Modern machine learning applications commonly require OCC in data streams, these include network intrusion detection real-time airborne sensors and scientific instruments that record measurements at a high rate. We are specifically interested in data streams where concept drift may be present, resulting in a challenging environment for stream learning algorithms.

One approach that has been successfully applied to OCC in static data sets is "divide and conquer." Recognizing that the majority class may not be the ideal way of framing the problem, several authors have proposed methods of decomposing the problem of recognizing the majority class into more tractable sub-problems. This has largely been done for static data sets, however, while the work in the data stream environment has concentrated on either semi-supervised learning or novelty detection where ground truth for multiple classes is available. No specific work has been done regarding how to effectively decompose a data stream's majority class in order to perform OCC.

In this paper we use the mathematical formulation of context given by Turney [1993] in order to decompose the task of learning a data stream's complex majority class on the basis of contextual information. This approach is similar to that used by Sharma et al. [2018] where majority class structure was used to improve one-class classifier performance in three different scenarios for static data sets. While it is intuitive that this approach should be equally applicable for data streams, this hypothesis has not been tested.

Our research question is "how can contextual knowledge be used to improve one-class classifier performance in data streams?" We adapt both Turney's idea of context and Sharma et al.'s idea of majority class structure for use with data streams, with particular attention paid to the new challenges presented by this learning environment, resulting in three new frameworks. Intermediate results include a theoretical proof regarding the minimum window size required by these frameworks and a novel cluster distance function. We then demonstrate that our three frameworks can be used to improve one-class classifier performance for both synthetic and benchmark data streams.

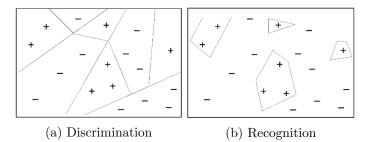
2 Background

We begin with a review of challenges specific to the OCC problem and the data stream environment. The intersection of these two topics is explored and we highlight the particular difficulties faced by streaming one-class classifiers. We then consider "context" in machine learning and a method of formalizing this intuitive notion.

2.1 One-Class Classification

OCC is closely related to the detection of anomalies, outliers and novelties; the terminology used depends on the semantic significance placed on the results by the user [Tax, 2001, Chandola et al., 2009]. In this paper we focus on OCC: the extreme form of class imbalance where training instances are only available from the majority class and no information is available regarding the minority class(es). The significance of this is that instead of learning to discriminate between classes, as in binary or multi-class classification, the classifier must learn to recognize the majority class (Figure 1).

Figure 1: Two approaches to binary classification [from Japkowicz, 2001]



Two challenges posed by imbalanced data sets are the absolute size of the training sets and domain complexity [Japkowicz and Stephen, 2002]. These challenges were investigated by Bellinger et al. [2017], who considered the impact of class imbalance on the performance of both binary and one-class classifiers. Results of their experiments showed that binary classifier performance decreases as class imbalance increases, and that more complex data

distributions lead to sharper decreases, while one-class classifier performance stays the same. They also observed that sampling improved binary classifier performance in both scenarios [Bellinger et al., 2017].

2.1.1 Training Set Size

Domingos [2012] observed that for machine learning, "more data beats a cleverer algorithm". In OCC, the need for more data is embodied by small disjuncts: portions of the majority class that are only represented by rare cases. These may cause the classifier to learn too tight a boundary around this disjunct or to disregard it altogether. Jo and Japkowicz [2004] argued that small disjuncts are, in fact, an underlying source of difficulty in the class imbalance problem and recommended dealing with the problems simultaneously.

One way to correct for absolute rarity is oversampling, as seen in Bellinger et al. [2017]. Oversampling by naïve replication, however, readily leads to overfitting because this encourages classifiers to learn boundaries around very specific areas of the feature space instead of around the likely area occupied by the minority class [Chawla et al., 2002]. Chawla et al. [2002] introduced the synthetic minority over-sampling technique algorithm (SMOTE) to avoid this by creating synthetic instances whose attributes each lie on the line segment between two existing training instances.

2.1.2 Complex Domains

Complex domains are seen throughout machine learning, motivating techniques such as feature engineering to make data sets more suitable for learning [Domingos, 2012]. A common type of complex domain is class overlap, where the ground truth classes themselves are not cleanly distinguishable. In our case, the training examples for the OCC problem are all from one class. This does not mean, however, that this class is easily described or that all its constituent instances are generated by the same process.

One way to address complex domains is to use sub-divisions to improve resampling. Weiss [2013] observed that many resampling techniques address imbalance between classes and not within classes; he suggested using resampling to balance the size of majority class disjuncts in OCC training data. This was demonstrated empirically by Nickerson et al. [2001], who used subcomponent structure to guide resampling and improve oversampling quality, as well as Jo and Japkowicz [2004], who showed that cluster-based oversampling could be used successfully to increase the number of training examples from small disjuncts.

As a way of using context to address complex domains, Sharma et al. [2018] represented the majority class in OCC problems with its internal structure. The authors identified three scenarios (Table 1) and showed experimentally that using the majority class's structure improved the performance of both autoencoders and OCSVMs. Two limitations of these experiments are that they used k-means as the sole clustering algorithm without specific justification and that they only considered static data sets.

Table 1: The scenarios of knowing majority class structure [adapted from Sharma et al., 2018]

Scenario	Description
Complete Knowledge	The structure is known and it is available for both training and testing.
Fuzzy Knowledge	The structure is known, but only available dur- ing training.
No Knowledge	A structure exists, but is unknown.

2.2 Data Streams

In contrast with static data sets, data streams are characterized by three Vs. Stream learning algorithms must compress potentially infinite data into a finite model (*volume*), have limited processing time (*velocity*), and must appropriately forget information (*volatility*) [Krempl et al., 2014].

Webb et al. [2016] described data streams as data sets with a temporal aspect. Viewed this way, a data stream is generated by some underlying process that can be modelled as a random variable and the data stream's instances are objects drawn from this random variable.

An object, o, is a pair $\langle x, y \rangle$ where x is the object's feature vector and y is the object's class label. Each is drawn from a different random variable, X and Y: $x \in \text{dom}(X)$, $y \in \text{dom}(Y)$ and $o \in \text{dom}(X, Y) = \text{dom}(\chi)$ [Webb et al., 2016]. A concept in a data stream is therefore defined as the probability distribution associated with an underlying generative process, as in Definition 1 [Gama et al., 2014, Webb et al., 2016].

Definition 1 (Concept). $Concept = P(X, Y) = P(\chi)$

It is possible that the data stream's concept is not the same at times t and u, this is called *concept drift* (Definition 2). Concept drift is an important

topic, accounting for data stream volatility, and has motivated a lot of study in its own right.

Definition 2 (Concept Drift). $P_t(X, Y) \neq P_u(X, Y)$

2.3 One-Class Classification in Data Streams

OCC is likely to be performed in data streams where normal behaviour constitutes the vast majority of instances, while the instances of interests – i.e. anomalies or outliers – occur infrequently. Scenarios could include real-time analysis of sensor data, screening for medical conditions, or detecting computer network intrusions. The difficulties of OCC in static data sets must be overcome in the data stream environment as well and can even be made more challenging by it. We review these challenges, taking into account both the nature of the data stream and the nature of stream learning algorithms.

2.3.1 Challenges Related to the Data

Complex domains are made more complex by the volatility of data streams. Consider contexts which result in small disjuncts and which were vulnerable to absolute rarity in static data sets. In data streams, while most windows of instances may contain a representative sample of instances, it is possible that some windows will not. In fact, given enough windows (a reasonable assumption due to the data stream's volume) this is guaranteed to occur, even for some disjuncts that are generally not small or rare.

One way to address this is to store instances in context-based buffers. Although tempting, Chen and He [2013] highlighted that this can fall afoul of volatility: using old instances to learn small disjuncts might be inappropriate if concept drift has occurred. This problem also affects any buffers being used for oversampling techniques.

Another way to address small disjuncts is by selecting an adequate window size: the more instances there are in the window the more instances there are likely to be in any disjunct. We provide an in-depth discussion of how to do so in Section 3.6.

Finally, many strategies have been proposed for dealing with concept drift in a data stream as a whole. These can be broken into three kinds: always learning a new model over the most recent batch of instances, which likely leads to unnecessary forgetting; learning a new model only when signalled by a concept drift detection method, which requires explicit concept drift detection; or continuously update the model, which requires the learner to be capable of incremental updating [Chen and He, 2013, Gama et al., 2014].

2.3.2 Challenges Related to the Learner

For all data stream classification, the possibility of concept drift means that a stream classifier's model must be adaptable. Although the performance of an algorithm is certainly an important consideration, a more fundamental limiting factor is that not all of a data stream's instance can be maintained. These requirements have led to the development of stream learners that are *incremental* and *online*. Losing et al. [2018] define incremental learners as those that, given a data stream $\{x^1, x^2, \ldots, x^N\}$, produce a sequence of models h_1, h_2, \ldots, h_N where model h_i depends solely upon model h_{i-1} and a strictly limited number of recent training objects.

More exactingly, online learners are incremental learners that are also restricted in terms of model complexity and run-time. An online learner can learn forever while consuming only limited resources, respecting data stream velocity. An incremental nature ensures that online learners can adapt their models without retraining from scratch and has the added advantage of enabling passive adaptation to concept drift [Losing et al., 2018].

Finally, learners must be trained before testing: decision trees must be grown; neural networks must have their weights converge; and nearest neighbour approaches need a neighbourhood. This training must be accounted for at the beginning of any data stream and can be achieved by initializing the one-class classifiers with instances that are used only for training and not for testing.

2.4 Streaming One-Class Classifiers

Classifiers designed for OCC are called one-class classifiers; Tax [2001] grouped these into three approaches: density-based; reconstruction-based; and boundary-based. This taxonomy also applies to streaming one-class classifiers [Moulton, 2018, pg. 38-41] and we make use of it here.

2.4.1 Density-based

These classifiers define the majority class according to its probability-density. In practice this can be done using any probability density function, but the normal distribution (either singly or in a mixture model) is most commonly used [Tax, 2001, pg. 64-66].

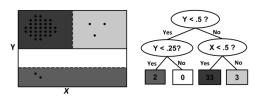
These methods model the majority class for the entire feature space; because of the nature of data streams, this model is often a tree structure. The upside of this approach is that an accurate model provides very complete knowledge. One drawback of probability density functions is that they may result in expressions that are difficult to evaluate or analyze.

One Class Very Fast Decision Tree Li et al. [2009] noted that little work had been done regarding the OCC problem for data streams and developed the OcVFDT as a one-class adaptation of the Very Fast Decision Tree (VFDT) algorithm.

Different OcVFDTs are grown for a variety of levels of class imbalance in the stream, one of which is then selected using a set of validation instances. For test instances, the OcVFDT's leaf nodes are labelled with the label of the majority of instances that have traversed there. Experimental results showed that OcVFDT could nearly match the accuracy and F1 scores of a VFDT classifier, even with up to 80% of the data stream unlabelled [Li et al., 2009].

Streaming Half-Space Trees Tan et al. [2011] introduced Streaming HS-Trees, which is similar to a random forest. Streaming HS-Trees detects anomalies using the relative mass of the leaves in its trees. These masses are updated blindly after every window, providing passive adaptation to concept drift. Uniquely, these trees are not induced based on instances but instead on random perturbations of the data space itself: each node randomly selects an attribute and grows two children leafs to represent either half of the attribute (Fig. 2) [Tan et al., 2011].

Figure 2: A Streaming HS-Tree's partition of the data space (from Tan et al. [2011])



A test instance's anomaly score is generated by having each tree send the instance through its structure until a terminal node, $Node^*$, is reached. That node's mass is calculated as a combination of depth, $Node^*.k$ and the number of instances present, $Node^*.r$, (1). These masses are then summed to provide the instance's final anomaly score (2) [Tan et al., 2011]. Note that normal instances will have higher scores than outliers or anomalies.

$$AnomalyScore_T(x) = Node^* \cdot r \times 2^{Node^* \cdot k}$$
(1)

$$AnomalyScore_{Total}(x) = \sum_{T \in HS-Trees} AnomalyScore_T(x)$$
(2)

2.4.2 Reconstruction-based

Other algorithms take a compressed representation of the majority class and check whether it recognizes the test instance [Tax, 2001, pg. 72-73]. These algorithms have a model that is independent of training set size, making them a natural option for stream learning.

Reconstruction-based methods have the strengths that they produce a compact model of the majority class and that, similar to density-based methods' probabilistic scores, their reconstruction error usefully approximates the likelihood that an instance belongs to the majority class. Drawbacks are that the model may be difficult to interpret and that a representative training set is required.

Streaming Autoencoders Autoencoders are easily applied to data streams as they incrementally adjust their parameters, which led to the streaming autoencoders (SA) described by Dong and Japkowicz [2018].

An SA is initialized with multiple epochs of training over an initial window of instances to reduce the effect of random starting weights. Once initialized, the SA is able to receive test instances while continuing to update its weights incrementally [Dong and Japkowicz, 2018]. This is an advantage in data streams and permits passive adaptation to concept drift. Dong and Japkowicz [2018] found that threaded ensembles of SAs outperformed VFDTs in terms of area under the curve (AUC) on benchmark data streams and that they had faster runtimes than both the VFDTs and Streaming Multilayer Perceptrons.

DETECTNOD Hayat and Hashemi [2010] proposed using the Direct Cosine Transform (DCT) as the basis for detecting novelties and concept drifts in data streams. DETECTNOD compresses the data stream into a few DCT coefficients and then uses these as a model for the stream's "normal" behaviour. A similar process occurs throughout the stream and the distance between the new DCT coefficients and those in memory is computed using Equation 3 [Hayat and Hashemi, 2010].

$$UnExSco(x) = \sqrt{\sum_{i=1}^{NumDCT} (GenerativeModel_i - CurrentModel_i)^2} \quad (3)$$

2.4.3 Boundary-based

These methods offer an intuitive way of modelling and visualizing the majority class. Because boundaries are decided based on local factors only, these methods are capable of producing quality models from limited training data. A major weakness is that boundary tests inherently produce binary scores instead of more informative probabilistic scores [Tax, 2001, pg. 67-78].

Nearest Neighbour Data Description Lazy learners are often used with static data sets because they take no time to train and instead compare instances at classification time only [Han et al., 2011, pg. 423]. This seems to be immediately applicable to data streams and has been exploited in the literature (e.g. Losing et al. [2018]).

Inspired by this, we adapted Tax's Nearest Neighbour Data Description (NN-d) method [Tax, 2001, pg. 69-71] to data streams. This required only one change: tracking a dynamic neighbourhood instead of a static one. This neighbourhood is initialized as a first in-first out (FIFO) list of fixed length and filled with future instances only if the classifier believes they are from the majority class. The decision function, (4), compares the distance between the test instance to its nearest neighbour with the distance between that neighbour and its nearest neighbour.

$$f(x) = I\left(\frac{\|x - NN^{tr}(x)\|}{\|NN^{tr}(x) - NN^{tr}(NN^{tr}(x))\|} \le \tau\right)$$
(4)

Incremental Weighted One Class Support Vector Machine Although One Class Support Vector Machines (OCSVMs) are not inherently incremental – the hyper-plane and support vectors are learned all at once – modified versions do exist, e.g. Weighted OCSVM [Krawczyk and Woźniak, 2013]. At the heart of this method is an incremental calculation of support vectors that weights newer or more outlying instances more heavily. Although Krawczyk and Woźniak [2013] noted that performance seemed to be data set-specific, they did observe that weighting training instances based on their age and gradually decreasing them did produce the best results.

2.4.4 Summary

The taxonomy of density-, reconstruction-, and boundary-based methods, introduced by Tax [2001] for OCC in static data sets is useful for describing the three approaches used by streaming one-class classifiers, each of which has different strengths and weaknesses.

Density-based methods use mathematical techniques to produce inherently probabilistic scores that are useful for understanding the classifier's confidence in an instance's label. Drawbacks include needing training data that present an unskewed sample of the entire feature space and that the resulting model may be difficult to interpret. Another is that the tree structures often used to model the majority class in data streams can be problematic: tree complexity may scale with the number of instances, working against the limited resources available to stream learners; and relearning decision trees after concept drift may be computationally expensive [Dong and Japkowicz, 2018].

Reconstruction-based methods produce compact models whose size is independent of the training set's size. Some models can be updated incrementally, e.g. SAs, which is useful for stream learning. These methods commonly classify instances via reconstruction error, which acts like the probabilistic score produced by density-based methods. Drawbacks include difficulty of interpretation (e.g. the weights of a SA) and the requirement that the training data represent the whole feature space.

Boundary-based methods come with different characteristics, models can be built using any available data and are easily visualized. Unfortunately, model size does depend on the training set size and complexity and the model produces binary scores. Individual classifiers do vary, however: NN-d trains quickly but has a model whose size is directly related to the size of its training set; by contrast the Weighted OCSVM trains slowly but has a model consisting solely of support vectors.

2.5 Divide and Conquer in Data Streams

Constructing ensembles of stream learners makes use of the idea that a problem can be usefully divided into more easily solved sub-problems. Gomes et al. [2017] noted that combining several weak classifiers into a strong ensemble can be easier than learning an equally strong classifier. Krawczyk et al. [2017] highlighted that a strength of ensembles is that they allow different classifiers to concentrate on performing well in their own areas.

Divide and conquer has been successfully applied to a range of stream

learning tasks in recent years including semi-supervised learning [Hosseini et al., 2016, Al-Jarrah et al., 2017], active learning [Abdallah et al., 2016] and novelty detection [de Faria et al., 2015]). None, however, has specifically addressed the problem of OCC in data streams.

2.6 Context in Machine Learning

The idea of context in a machine learning task is intuitive and there is a consensus that it is useful for determining what assumptions a learner can make [e.g. Brezillon and Pomerol, 1999, Dey et al., 2001]. Systems have been successfully designed to track context in data streams [Gomes et al., 2012], identify recurrent concepts [Gama and Kosina, 2014] and perform fault detection [Kalisch, 2016].

In an early paper in the field, Turney [1993] formalized the idea of context mathematically. As in the formalism for data streams, every instance is a pair $\langle x, y \rangle$ where $x = (x_1, x_2, \ldots, x_n)$ is the feature vector and y is the class label. Using these mathematical objects, Turney [1993] described features based on their utility for making predictions about an instance's class label:

Primary Feature A feature x_i is a primary feature for predicting a class value y_i if there exists a value a_i for x_i such that

$$P(y = y_j | x_i = a_i) \neq P(y = y_j).$$
 (5)

Contextual Feature A feature x_i is a contextual feature for predicting a class value y_j if x_i is not a primary feature and there exists a value a for the whole vector x such that

$$P(y = y_j | x = a) \neq P(y = y_j | x_1 = a_1, x_2 = a_2, \dots,$$

$$x_{i-1} = a_{i-1}, x_{i+1} = a_{i+1}, \dots, x_n = a_n)$$
(6)

Context-sensitive Feature The primary feature x_i is a context-sensitive feature with respect to the contextual feature x_j if there exists a class value y_k and values a_i and a_j for features x_i and x_j respectively such that:

$$P(y = y_k | x_i = a_i, x_j = a_j) \neq P(y = y_k | x_i = a_i)$$
(7)

Irrelevant Feature A feature x_i is an irrelevant feature if it is neither a primary feature nor a contextual feature.

The usefulness of this formalization is that once contextual attributes have been identified, they can be used to implement one of five different strategies [Table 2, Turney, 1993]. In later work, Turney [2002] also considered the possibility that context could be implicit. In this case the context must be recovered before it can be used; Turney suggested two methods of doing so: clustering the data or dividing the data into temporal sequences [Turney, 2002]

Table 2: The strategies for using context [adapted from Turney, 1993]

Feature Space Strategies	Description
Contextual normalization Contextual ex- pansion	Normalizes those features that are sensitive to context. Adds additional, contextual, features for a classifier to learn from.
Contextual weighting	Weights features in a context-dependent manner.
Classifier Strategies	Description
0	Description Learns a different classifier for each context and selects the most appropriate one at test time. Makes context-dependent adjustments to the predic-

2.7 Summary

We have reviewed the basic topics of OCC and data streams. The former, the extreme case of class imbalance, was established to have challenges that included small training set sizes and complex domains. The latter, what Webb et al. [2016] called datasets with a temporal aspect, have their own challenges as well, summarized by the three Vs: volume, velocity and volatility.

Of particular interest for this work is the intersection of these two topics. In reviewing OCC in data streams, we noted that the data stream environment exacerbates challenges related to both the data and the learner. There are a number of streaming one-class classifiers in the literature, however, that propose to address these challenges. As is the case for one-class classifiers for static datasets, we noted that the taxonomy of density-, reconstruction-, and boundary-based methods did a good job of capturing the characteristics of streaming one-class classifiers.

Finally, we looked at the ideas of "divide and conquer" and the utility of ensembles. Inspired by the approach taken by Sharma et al. [2018] in decomposing the majority class, we identified Turney's formalization of context as a promising avenue for applying these ideas. In the next section we lay out our proposed frameworks and provide theoretical supports for some of our design decisions.

3 Proposed Frameworks

The central contribution of this paper is to demonstrate how one-class classifier performance can be improved by incorporating contextual information about the majority class's structure. In Table 3 we identify three scenarios in the data stream environment, based on Sharma et al. [2018].

		Context Availability	
Scenario Name	Context Type	Training Phase	Testing Phase
Complete Knowledge	Explicit	Yes	Yes
Fuzzy Knowledge	Explicit	Yes	No
No Knowledge	Implicit	No	No

Table 3: The scenarios of context in data streams

3.1 Problem Formalisms

We name the probabilities associated with a data stream's underlying process its *concept*, in line with Webb et al. [2016], and we name each constituent component that makes up this process a *context*. Once we have an instances' context, either because it was provided explicitly or implicit and recovered, it is used to perform contextual classifier selection.

Drawing on Turney [1993] and Webb et al. [2016], we define a data stream object o as a triple $\langle c, x, y \rangle$ where the context c is drawn from a random variable C, the predictive feature vector x is drawn from a random variable X and the class label y is drawn from a random variable Y. The distribution of X is conditioned on the value of c and the distribution of Y is conditioned on the values of both c and x.

3.2 Scenario 1: Context is Explicit or Easy to Infer

In this scenario the context is either explicit and available as a contextual attribute, or it is implicit and readily available from an "oracle" function. An example is streaming data from airborne sensors: location data providing context for sensor readings is available during training as well as in real-time for test instances that arriving in an online manner.

3.2.1 OCComplete Initialization Phase

The OCComplete framework has access to $\langle c, x, y \rangle$ for the offline initialization phase and one model is trained for each context – value of c:

$$M_i: \operatorname{dom}(X) \to \operatorname{dom}(Y) \quad \forall \ c_i \in \operatorname{dom}(C)$$

$$\tag{8}$$

During initialization, the first *initialPoints* instances from the data stream are buffered by context and then used to train the base classifiers. Of course, sufficient examples may not be available for each of the contexts. In this case, context-based oversampling can be performed before training the oneclass classifiers (Algorithm 1, Step 9). We use SMOTE, which is a wellknown method for oversampling that has been shown to increase the number of minority class instances available for training without leading to overtraining or inappropriately expanding the minority class's region [Chawla et al., 2002]. Further discussion is provided in Section 3.5.

With this in mind, OCC omplete requires the following parameters: *initialPoints*, the number of training instances to use during initialization; *minPoints*, the minimum number of training instances required for each context; j, the number of contexts present – determined by domain knowledge or by inspection; τ , the threshold anomaly score to label a test instance as an outlier; and *Classifier*, the base classifier to use.

3.2.2 OCComplete Online Phase

OCC omplete receives $\langle c, x \rangle$ during the online phase and uses *c* to perform contextual classifier selection. In this way, irrelevant or confusing information from other contexts can be ignored while deciding the nature of the test instance.

Algorithm 1 OCComplete - Initialization Phase

Initialize j instance buffers: Buffer _{1j}
$numInstances \leftarrow 0$
while $(\mathcal{DS} \text{ has more instances}) \land (numInstances < initialPoints) do$
Get next instance from \mathcal{DS} , <i>inst</i> , and add it to its context's buffer
5: $numInstances + +$
end while
for all $c \in [1, j]$ do
while $ \text{Buffer}_c < minPoints$ do
Generate a synthetic instance using SMOTE and add it to Buffer_c
10: end while
Train a $Classifier$ on all of the instances in $Buffer_c$
end for
return j Classifiers, each trained on a different context

Throughout, the base classifiers should be kept up to date in order to cope with concept drift. This is done by training each base classifier on instances from the data stream which belong to its respective context. In the case where a base classifier can only be trained on majority class instances (e.g. Nearest Neighbour Description) this training can occur when a label is received or on the basis of the instance's anomaly score (Algorithm 2, Step 9).

3.3 Scenario 2: Context is Hard to Infer

In this scenario the context is implicit and obtainable from an "oracle" function. This oracle is impractical to use during the online phase, however, so the framework must learn its function as well. This is done by training a multi-class classifier to distinguish between contexts during initialization. This framework uses the temporal sequence of the instances in the data stream to recover context: the models (8) and (9) are updated on the basis of windows, so instances that are close together in the data stream are treated the same way. An example of this scenario is diagnosing a medical condition: a medical professional can determine context membership, but this is an expensive process and can only be done during initialization.

Algorithm 2 OCComplete - Online Phase

while (\mathcal{DS} has more instances) do
Get next instance from \mathcal{DS} , <i>inst</i> , and determine which context it
/ / / / / / / / / / / / / / / / /
belongs to, c
AnomalyScore \leftarrow the anomaly score returned by $Classifier_c$ for inst
$\mathbf{if} \ AnomalyScore > \tau \ \mathbf{then}$
5: Label <i>inst</i> as an OUTLIER
else
Label <i>inst</i> as NORMAL
end if
if Conditions for training are met then
10: Train Classifier _c on $inst$
end if
end while

3.3.1 OCFuzzy Initialization Phase

OCFuzzy has access to $\langle c, x, y \rangle$ for the offline initialization phase, with c provided by an oracle, and trains one model (8) for each context. It also trains another model to predict c on the basis of x:

$$\mathcal{M}: \operatorname{dom}(X) \to \operatorname{dom}(C)$$
 (9)

The parameters *initialPoints*, *minPoints*, *j*, τ , and *Classifier* are required, as before. An additional parameter is *ConceptDecider*, the multiclass classifier that will learn the model 9 and assign test instances to a context during the online phase.

3.3.2 OCFuzzy Online Phase

OCFuzzy receives only $\langle x \rangle$ during the online test-and-train phase as consulting the oracle is too expensive, impractical or simply impossible. Instead the model (9) is used to predict the context

$$\hat{c} = \mathcal{M}(x).$$

This prediction, \hat{c} , is used to for contextual classifier selection. As before, only the chosen base classifier provides an anomaly score – ensuring that only relevant knowledge is applied.

Algorithm 3 OCFuzzy - Initialization Phase

```
Initialize j instance buffers: Buffer<sub>1...i</sub>
    numInstances \leftarrow 0
    while \mathcal{DS} has more instances \land numInstances < initialPoints do
      Get next instance from \mathcal{DS}, inst, and add it to its context's buffer
 5:
      numInstances + +
   end while
   for all c \in [1, j] do
      while |Buffer_c| < minPoints do
        Generate a synthetic instances using SMOTE and add it to Buffer.
10:
      end while
      Train a Classifier on all of the instances in Buffer.
    end for
   Train ConceptDecider to discriminate between contexts using all of the
   instances in Buffer_{1...i}
   return ConceptDecider trained to discriminate between contexts; j
    Classifiers, each trained on a different context
```

While the base classifiers can be trained throughout the data stream as described for scenario 1, the multi-class classifier is more challenging. After all, getting the context for a test instance is an expensive process, which is what motivated this framework in the first place. If concept drift is anticipated, then the multi-class classifier could be trained using active learning or a concept drift detection method could trigger a complete reinitialization of the framework (Algorithm 4, Step 13).

3.4 Scenario 3: Context must be Recovered

In this scenario the context is implicit and no "oracle" function is available. The temporal sequence of instances is again used to recover the context, but now unsupervised learning is used as well. This approach has the additional benefit that we will be able to track how these contexts evolve, since data stream clustering algorithms update incrementally and are able to produce clusterings at any time. An example application is network intrusion detection: an intrusion detection system monitoring a computer network would benefit from knowing the context during which a specific packet or system trace occurred, but it is unclear exactly how to best determine these contexts.

Algorithm 4 OCFuzzy - Online Phase

	while \mathcal{DS} has more instances do
	Get next instance from \mathcal{DS} , inst
	$\hat{c} \leftarrow \text{ConceptDecider's classification of } inst$
	AnomalyScore \leftarrow the anomaly score returned by $Classifier_{\hat{c}}$ for $inst$
5:	if $AnomalyScore > \tau$ then
	Label <i>inst</i> as an OUTLIER
	else
	Label <i>inst</i> as NORMAL
	end if
10:	if Conditions for one-class training are met then
	Train Classifier _{\hat{c}} on <i>inst</i>
	end if
	if Conditions for multi-class training are met then
	Train ConceptDecider on <i>inst</i>
15:	end if
	end while

3.4.1 OCCluster Initialization Phase

The framework only has access to $\langle x, y \rangle$ for the offline initialization phase. It begins by clustering the data, C, and treats each cluster $\sigma \in C$ as a separate context. One model (8) is trained for each cluster.

Any cluster whose weight is less than a given threshold is removed in order to ensure that the framework only learns classifiers over instances that are likely to continue occurring (equations 10-11). On the basis of Moulton et al. [2019] we use ClusTree with silhouette k-means [Kranen et al., 2011] as the data stream clustering algorithm in this paper after it was found to produce robust, high-quality clusterings in the presence of concept drift. While context-based oversampling can be performed as in the previous scenarios, it should only be done after clustering.

weight(c) =
$$\frac{\text{num. points in } c}{\text{total points clustered}}$$
 (10)

Threshold =
$$\frac{1}{\|\mathcal{C}\|^2}$$
 where $\|\mathcal{C}\|$ is the number of clusters in \mathcal{C} . (11)

OCCluster's parameters include *initialPoints*, *minPoints*, τ , and *Classifier* as before. Additional parameters are: *ClusterAlgorithm*, the data stream

clustering algorithm with which to cluster the the data stream; w, the number of instances between updates of ClusterAlgorithm's clustering; and T, the cluster distance threshold above which two clusters are considered to be different.

Algorithm 5 OCCluster - Initialization Phase
Initialize one instance buffer: InstBuffer
$numInstances \leftarrow 0$
while $(DS \text{ has more instances}) \land (numInstances < initialPoints)$ do
Get next instance from \mathcal{DS} , <i>inst</i> , and add it to InstBuffer
5: Train <i>Cluster Algorithm</i> on <i>inst</i>
numInstances + +
end while
$\mathcal{C} \leftarrow \text{Clustering produced by } ClusterAlgorithm$
for all clusters σ in \mathcal{C}' do
10: if $(weight(\sigma) > \frac{1.0}{\ \mathcal{C}\ ^2})$ then
Remove σ from \mathcal{C}
end if
end for
$k \leftarrow $ the number of clusters in \mathcal{C}
15: Initialize k instance buffers: Buffer _{1k}
for all Instances $inst$ in InstBuffer do
Determine the cluster, σ_i in \mathcal{C} , to which <i>inst</i> is closest
Add $inst$ to $Buffer_i$
end for
20: for all $c \in [1, k]$ do
while $ \text{Buffer}_c < minPoints$ do
Generate a synthetic instance using SMOTE and add it to Buffer_c
end while
Train a $Classifier$ on $Buffer_c$
25: end for
return A clustering C with k clusters; k Classifiers, each trained on
a different context

3.4.2 OCCluster Online Phase

OCCluster receives only $\langle x \rangle$ during the online phase. It uses the clustering to predict the context by finding the cluster to which the test instance is closest (12). This cluster, σ , is used for contextual classifier selection. The clustering is updated every w instances, where w is chosen to minimize the fluctuations in the number of instances available from each context and to maximize the framework's adaptability to concept drift.

$$\underset{\sigma \in \mathcal{C}}{\arg\min} d(x, \sigma) \tag{12}$$

Algorithm 6 OCCluster - Online Phase

while \mathcal{DS} has more instances do
Get next instance from \mathcal{DS} , <i>inst</i> , and determine which cluster σ_i in
\mathcal{C} it is closest to
AnomalyScore \leftarrow the anomaly score returned by Classifier _i for inst
if $AnomalyScore > \tau$ then
5: Label <i>inst</i> as an OUTLIER
else
Label $inst$ as NORMAL
end if
if Conditions for one-class training are met then
10: Train Classifier _{σ} on <i>inst</i>
end if
Train $ClusterAlgorithm$ on $inst$
if $numInstances \mod w = 0$ then
$\mathcal{C}' \leftarrow \text{Clustering produced by } ClusterAlgorithm$
15: for all clusters σ' in \mathcal{C}' do
if $weight(\sigma') > \frac{1.0}{\ \mathcal{C}\ ^2} \wedge (\arg\min_{\sigma \in \mathcal{C}} CD(\sigma, \sigma') < T)$ then
Assign the $Classifier_{\sigma}$ to σ' .
else
Train new <i>Classifier</i> over instances belonging to σ' .
20: end if
end for
end if
numInstances + +
end while

Throughout the online phase (Algorithm 6, Step 16), clusters are pruned if their weight is below a threshold to avoid learning classifiers over anomalies or noise in a given window. To allow this threshold to dynamically adapt to clusterings with different numbers of clusters, we use the same formulation as in the initialization phase (Equation 11). Updating the clustering/classifier pairing after a new clustering is acquired is a challenging task. To do so, each of the new clusters, σ' in C', is compared to the old clusters, σ in C using a cluster distance function that we define in Section 3.7 (Algorithm 6, Step 16). If the distance from a new cluster to its closest old cluster is below the threshold T then the old cluster's classifier is assigned to the new cluster; otherwise a new classifier is trained over the new cluster. As with the parameter w, T must be chosen to minimize the framework's forgetting of relevant information and to maximize the framework's forgetting of irrelevant information. Ideal values for these parameters are likely data stream-/domain-specific and users should take these conditions into account.

3.5 Context-Based Oversampling

Although synthesizing new instances is more computationally expensive than replication, we use SMOTE's generation process to over-sample those contexts with an insufficient number of training instances. This is to help the base classifier learn the context's whole area in the feature space rather than overly concentrating on the instances that have been seen.

The idea of context-based oversampling has been seen before in the literature [Nickerson et al., 2001, Jo and Japkowicz, 2004, Weiss, 2013] and is related to the strategy of contextual weighting [Turney, 1993]. Instead of features being weighted, however, instances are "weighted" by their use in generating synthetic instances. This has balances the number of instances available between contexts and ensures that a model can be learned for each.

We considered undersampling as well, but noted that a constant challenge during experiments was to ensure that there are enough training instances from each context. Therefore, although we do not specifically undersample, the goal of minimizing unnecessary instances is achieved by selecting the smallest window size that guarantees at least τ instances from each context; this is discussed in the next section.

3.6 An Observation Regarding Window Size

Each framework makes use of sliding windows, which are a technique used by stream learning algorithms to achieve the twin objectives of keeping memory requirements bounded and weighting recent instances more heavily than older instances. Although window sizes can be fixed or variable [Gama et al., 2014], the latter requires a signal to decide what the correct window size is at any given point in the data stream. This would work at cross purposes to our desire that our frameworks learn as passively as possible from the data stream, so we would prefer to use fixed size sliding windows.

This decision naturally raises the question of what fixed window size should be chosen. Žliobaitė and Kuncheva [2009] addressed a related problem for dynamic windows in small sample size classification. They, however, solved the distinct problem of using labelled instances to find the optimal window size for classifier training after concept drift. In our case, we wish to ensure, to a desired degree of confidence, that there will be enough instances from each context within our windows throughout the data stream and we formalize this approach in Theorem 1).

Theorem 1 (Window Size to Ensure a Minimal Number of Instances). Consider a data stream, \mathcal{DS} , with an underlying concept, χ , in line with Definition 1. The concept χ is composed of j contexts, $c_{1...j}$, and an instance drawn from \mathcal{DS} , $o \in \chi$, belongs to one of these contexts according to their underlying probabilities, p_i for $i \in 1...j$:

$$p_i = P(o \in c_i) \tag{13}$$

The minimal window size required to ensure, with degree of confidence \overline{c} , that at least τ instances from each context are present is n such that:

$$np - (x \times \sqrt{np_i(1-p_i)}) = \tau \tag{14}$$

where $p_{min} = \min_{i \in 1...j} p_i$, x is chosen such that $\Phi(x) - \Phi(-x) = \overline{c}$, and n and p_{min} are such that a normal approximation of the binomial distribution can be used.

Lemma 1 (Normal approximation of the binomial distribution). The binomial distribution B(n,p) can be approximated by the normal distribution $\mathcal{N}(np, np(1-p))$ if:

$$n > 9\frac{1-p}{p} \text{ and } n > 9\frac{p}{1-p}$$
 (15)

Proof. Consider a data stream, \mathcal{DS} , with an underlying concept, χ , which is composed of a series of j contexts, $c_{1...j}$. The probability that a given data stream object belongs to context c_i is p_i .

The number of instances from a given context in such a window is a random variable following the binomial distribution: $B(n, p_i)$. Assuming that our window size is that n is large enough to make use of lemma 1, we can use the approximation

$$B(n, p_i) \sim \mathcal{N}(np_i, np_i(1-p_i)).$$

Using the properties of the normal distribution, we then set the lower bound on the number of instances for each context. In general, using the cumulative density function of the normal distribution, Φ , we determine τ for a specific confidence level, \bar{c} , as follows:

$$\tau = np - (x \times \sqrt{np_i(1-p_i)}) \text{ such that } \Phi(x) - \Phi(-x) = \overline{c} \qquad (16)$$

3.7 Defining a Cluster Distance Function

In the OCCluster framework we want to use knowledge learned from old clusters to bootstrap learning from a new clustering. To do so, we must be able to answer the question 'how close are these two clusters?' In order for OCCluster to be as general as possible, our desire is for this distance function to be general as well.

3.7.1 Cluster Types

Ntoutsi et al. [2009] identified three kinds of clusters based on their definition: type A, which are defined as geometric objects, type B1, which are defined as a set of data records, and type B2, which are defined as a distribution. They note that all clusters can be given a type B1 definition since they are formed on top of a data set [Ntoutsi et al., 2009]. Given that all clusters result in a (hyper-) volume within the feature space, however, they can also be given a type A definition. Even if this is not an easily defined geometric object, this volume can be defined by the inclusion probability (IP) function. For clusters with certain inclusion (as opposed to fuzzy inclusion) this is simply an indicator function (equation 17).

$$IP_{\mathcal{C}}(x) = \begin{cases} 1 & \text{if } x \in \mathcal{C} \\ 0 & \text{if } x \notin \mathcal{C} \end{cases}$$
(17)

3.7.2 Distance Functions

A function to tell us how far apart two clusters are will be, mathematically speaking, a distance function. A more stringent type of distance, which aligns with our experiences with the Euclidean distance, is a metric [Definition 3, from Deza and Deza, 2009, Ch.1].

Definition 3 (Metric). Let X be a set. A function: $d : X \times X \to \mathbb{R}$ is called a **metric** on X if, for all $x, y, z \in X$, there holds:

1. $d(x,y) \ge 0$	[non-negativity]
2. $d(x,y) = 0 \iff x = y$	[identity of indiscernibles]
3. $d(x, y) = d(y, x)$	[symmetry]
4. $d(x, y) \le d(x, z) + d(z, y)$	[triangle inequality]

Many authors have touched on questions that are tangential to ours. Each of their methods has some aspect that makes it difficult to adapt; they either measure the distance between whole clusterings, measure the distance between probability distributions, require all of the underlying points, or are not symmetric [Moulton, 2018, pg. 60-66]. We therefore propose our own Cluster Distance Function that can be used in the data stream environment, takes only two clusters as its arguments, and is provably a metric.

3.7.3 A New Cluster Distance Function

We will consider only clusters with certain inclusion for our cluster distance function and leave the question of measuring distance between fuzzy clusters to future inquiry. Instances will be considered to either belong or not belong to a given cluster, as shown by the IP.

Here we consider only numerical features and with the Euclidean distance between points. Analysis for nominal dimensions would depend on the ordering (if any) of values for that dimension as well as the distance function defined between values. This extension is possible if a distance and an IP can be defined, however this is left to future work.

With these assumptions, we express all clusters as (hyper-) volumes of the feature space, each defined by an IP. We then conceive of the distance between two clusters as the amount that these two (hyper-) volumes do not overlap, inspired by the Hellinger distance. This approach has the additional benefit of provably being a metric.

Definition 4 (Cluster Distance Function). For a given *n*-dimensional feature space, \mathbb{F} , we define the distance between two clusters, the (hyper-) volumes $\mathcal{C} \in \mathbb{F}$ and $\mathcal{C}' \in \mathbb{F}$, as the amount that these two (hyper-) volumes do not overlap:

$$CD(\mathcal{C}, \mathcal{C}') = \int_{\mathbb{F}} |IP_{\mathcal{C}}(x) - IP_{\mathcal{C}'}(x)|$$

The proof that this Cluster Distance Function is a metric is included in the supplemental material.

3.7.4 Summary

The Cluster Distance Function defines the distance between two clusters based on their respective IP functions. As limitations, our proofs have only considered numeric dimensions and we restrict the argument clusters to being certain clusters instead of fuzzy clusters.

We note that the formulation presented is unable to distinguish between multiple cases of disjoint clusters. When considering our desire to transfer classifiers from one cluster to another, however, the precondition of having some overlap between clusters seems reasonable. Therefore, we accept this limitation and leave further development to future work.

4 Experimental Design

Our research question is "how can contextual knowledge be used to improve one-class classifier performance in data streams?" The hypothesis is that guiding a streaming one-class classifier with the contexts that occur within the majority class will result in better classification results than using the streaming one-class classifier alone.

4.1 Software and Hardware Specification

All experiments were done on a laptop with 64-bit Linux Ubuntu 16.04 installed, 15.6 GiB of memory and eight 2.60 GHz processors. All data stream algorithms were implemented in MOA 17.06. MOA is an open source framework with the goal of being a benchmark for data stream mining research; it is implemented in Java and easily extendable [Bifet et al., 2010].

4.2 Framework and Classifier Settings

In applying the frameworks to these data streams it is important to ensure that their parameters, described in Sections 3.2 to 3.4, are set to values that are reasonable and consistent. Given that the potential parameter-space for this experiment is very large, values were chosen by inspection.

4.2.1 Single Classifier

We will use SAs, Streaming HS-Trees, and our streaming adaptation of NNd as base classifiers. These represent the three approaches to OCC and will allow us to assess the generality of our results. Each classifier is able to passively detect concept drift, removing the requirement for a separate concept drift detection method. This results in simpler frameworks as well as simpler experimental design. Each of the base classifiers¹ was implemented for use with MOA 17.06 [Bifet et al., 2010].

Streaming Autoencoder The SA's structure is as described by Dong and Japkowicz [2018]: an input layer with one neuron for each non-class attribute, a hidden layer of two neurons and an output layer with one neuron for each non-class attribute. The logistic function is used as the activation function for the neurons. Since an autoencoder attempts to compress and reconstruct the input, the squared error between input and output is used as the anomaly score (18). The SA's learning rate, which controls the magnitude of weight updates during backpropagation, is set to 0.5.

$$AnomalyScore(x) = \frac{1}{2} \times \|x_{input} - x_{output}\|^2$$
(18)

Streaming Half-Space Trees The Streaming HS-Trees algorithm is implemented as described by Tan et al. [2011] and with parameter values as shown in Table 4.

Symbol	Parameter	Value
ψ	Size of Window	500
\mathbf{t}	Number of Trees	5
h	Maximum Tree Depth	12
-	Size Limit	0.1

Table 4: Values chosen for Streaming HS-Trees' parameters

Nearest Neighbour Data Description The NN-d algorithm is implemented as described in Section 2.4.3 and produces an anomaly score using equation 4. The only parameter for this algorithm is neighbourhood size, which we set at 100 instances.

4.2.2 Frameworks

The main component for each framework is the base classifier to be used, this is one of the independent variables in our experiments. The initialization window is set so that each model receives 2000 training instances and

¹available online: https://doi.org/10.5281/zenodo.1287732

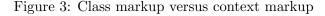
context-based oversampling is applied using SMOTE to ensure that each context has at least 1000 instances. Information about the data stream is used as described in Section 3 and other parameters are set according to Table 5.

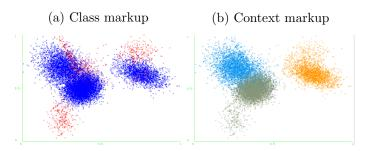
Framework	Parameter	Value
OCComplete	Nil	Nil
OCFuzzy	Concept Decider	Naïve Bayes
OCCluster	Clustering Algorithm Window Size	ClusTree 2000
	Inclusion Threshold for Training Cluster Movement Threshold	$\begin{array}{c} 1.0 \\ 0.2 \end{array}$

Table 5: Parameter values chosen for each framework

4.3 Data Streams

In order for the results of this experiment to answer the research question, it is important that the data streams used be both representative and valid. Data streams were synthesized or selected to represent realistic cases of class imbalance with an underlying context structure. Each instance was therefore marked with both a class (majority/minority) and a context (for example Figure 3). An instance's context label was derived from either the generator's internal model for synthetic data streams or domain knowledge for the benchmark data streams.





4.4 Evaluation

We use performance measures based on two classic paradigms for evaluating classifier performance: the confusion matrix and the ROC curve. Our performance measures are selected to convey useful information about a classifier's discriminating ability with a specific emphasis on imbalanced datasets.

4.4.1 Confusion Matrix

The confusion matrix is a widely used method of analyzing the performance of a classifier [Kubat et al., 1998] and many simple performance measures that can be derived from this confusion matrix (accuracy, recall, precision, etc.). These performance measures aren't appropriate for imbalanced data sets because they don't account for biases in the user's levels of interest and in the data set itself [Branco et al., 2016].

The g-mean (19) is independent of class distribution and its non-linearity scales the cost of misclassification by the number of examples in that class that have been misclassified [Kubat et al., 1998]. Japkowicz [2013] assessed that the g-mean is an appropriate threshold-based measure for assessing classifier performance in imbalanced data sets, noting that it gives gives equal weight to both classes.

$$g - mean = \sqrt{sensitivity} \times specificity \tag{19}$$

4.4.2 Receiver Operating Characteristic Curve

The ROC curve has the advantage of illustrating an algorithm's ability to discriminate for all possible threshold values. Calculating the AUC allows ROC curves to be summarized as a single number: 1 represents the performance of an ideal classifier and 0.5 represents the performance of a random classifier [Japkowicz, 2013].

Prequential Area Under the Curve Prequential AUC makes use of a sliding window to calculate ROC curves for stream learning algorithms [Brzezin-ski and Stefanowski, 2017]. The prequential ("test-then-train") aspect provides as large a test set as possible. The sliding window, where the ROC curve considers only the last number of instances allows classifier performance to be tracked accurately throughout the data stream.

As a result of experiments, Brzezinski and Stefanowski [2017] concluded that prequential AUC is "statistically consistent and comparably discriminant with AUC calculated on stationary data" and that it performed well on a range of synthetic and real world data streams exhibiting varying imbalances and concept drifts. We therefore use Prequential AUC as a performance measure alongside g-mean. Calculation of the Prequential AUC was done using the AUC package² in R [Ballings and Van den Poel, 2013].

4.4.3 Cross-Validation

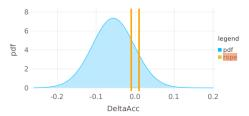
Ten-fold cross validation was also used for all tasks, meaning that ten parallel frameworks were constructed on the data stream. Although all frameworks were tested on all test instances, each framework had one fold of the data stream withheld from its training set throughout the data stream.

4.5 Statistical Significance Testing

Benavoli et al. [2017] recommend using Bayesian analysis for statistical significance testing over the frequentist NHST, which incorrectly assumes both that the *p*-value contains sufficient information about how probable the null hypothesis is and that practical significance follows on from statistical significance. Bayesian analysis more naturally answers the central question of interest: "is method A better than method B?"

Benavoli et al. adopt Kruschke [2011]'s concept that it is possible for differences in performance, μ , to be close enough to the null value as to be equivalent for practical purposes. Mathematically this region of practical equivalence (rope) is an interval [-r, r] centred on zero, as shown in Figure 4. For classifiers, the interval [-0.01, 0.01] is likely appropriate, though this may vary by domain [Benavoli et al., 2017].

Figure 4: An illustration of the rope for the difference in accuracy between two classifiers [from Benavoli et al., 2017]



The Correlated Bayesian t-test (CBTT) analyses cross-validation results for a single data set, accounting for the correlation between data sets and

²available online: https://cran.r-project.org/package=AUC

the rope. Benavoli et al.'s implementation of the $CBTT^3$ was used [Benavoli et al., 2017].

4.6 Summary

The performance of each framework is evaluated using the g-mean and prequential AUC as measures of performance. The g-means for all data streams is calculated by selecting the average optimal threshold for all of the evaluation windows as determined by Informedness. A single threshold value was calculated in this way, which was deemed to be more realistic than calculating the (potentially different) optimal threshold value for each evaluation windows. The CBTT is used to infer the significance of differences in classifier performance or whether their performance is practically equivalent.

5 Synthetic Data Streams

We first test the frameworks on the synthetic data streams in order to to validate our belief that using knowledge of the majority class's contexts will improve classifier performance. We also seek to characterize the performance of each framework.

Name	Atts.	Context	Majority Class	Minority Class
Random RBF	4	Explicit	Multiple Cen- troids	Multiple Centroids
Random RBF with Noise	4	Explicit	Multiple Cen- troids	Multiple Cen- troids plus uni- form noise
Mixture Model	4	Explicit	Multiple MVNDs	Multiple MVNDs

Table 6: Summary of the synthetic data streams

Three families of synthetic data streams were generated using MOA based on either mixture models of multivariate normal distributions (MVNDs) or random radial basis functions (RBFs). These present a range of conditions for both the majority and minority classes; all three incorporate knowledge of contexts. For each data stream the contexts were explicit and assigned according to the data stream generator's internal model–minority class instances were assigned to the context of the nearest majority class instances.

³available in both R and Python at https://github.com/BayesianTestsML/tutorial/

5.1 Results and Discussion

The prequential AUC achieved by each framework throughout the respective data streams is shown in Figures 5-7. Graphs showing the g-mean achieved by each framework are available in Appendix A.

Figure 5: Results for the Mixture Model data stream




Figure 6: Results for the Random RBF data stream




Figure 7: Results for the Random RBF data stream with Noise



Overall, we observed that all three synthetic data streams show consistent results with each of the base classifiers. The performance of both the SA and the NN-d can be improved upon by using contextual knowledge; the case of the Streaming HS-Trees is one where incorporating contexts repeatedly degrades classifier performance. For the SA, the OCComplete and OCFuzzy frameworks, which make explicit use of contexts, both dominate the single classifier throughout all three data streams. Their AUC scores are relatively consistent throughout the data streams, although this is certainly aided by the streams' synthetic nature. Interestingly, the OCFuzzy framework generally outperforms the OCComplete framework. This suggests that, once contexts are defined, it is better to adapt to the data stream's characteristics than to accept the formal definition of the contexts as the best way of identifying the majority class. The OCCluster framework, which assumes implicit context, shows promise throughout the three data streams. Its performance is susceptible to a decline throughout the data stream, however, which leads it to perform worse than the single classifier after a certain point. A possible cause for this is that the clusters representing the contexts are used to screen training instances for the SA. If any of the clusters begin to incorporate the minority class then this would directly impact the SA's ability to discriminate them.

Next, the NN-d method also benefits from contextual knowledge. Although the single NN-d classifier reliably produced poor AUC scores, these were reliably increased by using the OCCluster framework. Interestingly, the OCComplete and OCFuzzy frameworks only occasionally resulted in higher AUC scores while the OCCluster framework produced AUC scores that dominated the single classifier for all three data streams. It is worth noting that the decision boundary produced by the NN-d method depends only on two points, both of which are very close to the test instance. This suggests that the ClusTree algorithm used by OCCluster is able to find "local groupings" of points that are more informative for the NN-d than the formally defined concepts.

The Streaming HS-Trees result in the most disappointing performance. Only the Mixture Model data stream showed any improved performance as a result of using contextual knowledge. Even this is muted by the fact that the single classifier performs very well and the increase in performance from the OCFuzzy framework is of a much smaller magnitude than the decreases in performance seen in the other two data streams. Interestingly, however, when performance using the optimal threshold is considered, the single classifier is generally beaten by OCComplete and occasionally by OCFuzzy as well. For each of the data streams the frameworks see increasing sensitivity (recognition of the minority class) and decreasing specificity (recognition of the majority class) while the single classifier sees both measures stay stable.

Two observations regarding the Streaming HS-Trees are that they embody an ensemble approach and that each HS-Tree's method of recognition involves partitioning the feature space in an "instance-independent" manner. This suggests that the effect of training separate HS-Tree ensembles on each context actually has the effect of reducing the information available to each and results in poorer discriminating power.

6 Benchmark Data Streams

Following our experiments with synthetic data streams, we test the frameworks on benchmark data streams to determine whether our observations can be transferred from laboratory conditions to real-world problems.

Four imbalanced data streams were constructed from benchmark data sets found in the literature. These benchmark data streams present, in some ways, more challenging tasks than the synthetic data streams. The dimensionality of each is higher and there is a high degree of overlap between the majority and minority classes.

Where possible, contexts were determined from domain knowledge. For the Wine Quality data stream,⁴ this was whether the *vinho verde* being considered was a red wine or a white wine [Cortez et al., 2009]. For the Covertype data streams,⁵ this was the geographic area of the terrain – instances belonged to one of the Rawah, Comanche Peak, Neota or Cache la Poudre wilderness areas in the Roosevelt National Forest in northern Colorado [Blackard and Dean, 1999]. For the High Time Resolution Universe Survey (South) data stream (HTRU2),⁶ there are no explicit contexts and they must instead be inferred [Lyon et al., 2016]. These data streams are summarized in Table 7.

6.1 Results and Discussion

Prequential AUC results for the Wine Quality, Covertype 2/5 vs 3/4/6 and HTRU2 data streams are shown in Figures 8-10. G-mean results for each of these data streams as well as full results for the Covertype 1/2/5 vs 3/4/6/7 data stream are available in Appendix A.

The Wine Quality data stream is the only one of the benchmark data stream whose explicitly defined contexts proved useful. Similar results were observed as compared to the synthetic data streams: using context helped both the SA and NN-d classifiers while the single classifier approach to the Streaming HS-Trees performed very well. The most notable aspect of the

 $^{^4}$ available from the UCI Machine https://archive.ics.uci.edu/ml/datasets/Wine+Quality 5 retrieved from the MOA website: https://moa.cms.waikato.ac.nz/datasets/

 $^{^6} available from the UCI Machine https://archive.ics.uci.edu/ml/datasets/HTRU2 or via DOI 10.6084/m9.figshare.3080389.v1$






Figure 9: Results for the Covertype 2/5 vs 3/4/6 data stream





Figure 10: Results for the High Time Resolution Universe survey data stream



Name	Atts.	Context	Minority Class
Wine Quality	11	Explicit (Red wine, white wine)	Highly overlapped
CT $2/5$ vs $3/4/6$	10	Explicit (Wilderness area)	Partially overlapped
$CT \ 1/2/5 \ vs \ 3/4/6/7$	10	Explicit (Wilderness area)	Partially overlapped
HTRU2	8	Implicit (Unknown)	Little overlap

Table 7: Summary of the benchmark data streams

Wine Quality data stream's results is the excellent performance of the OC-Complete framework, which was the best or equal best approach for all three base classifies. Considering this, it seems that the Wine Quality data stream's contexts are hard to discover but very helpful in guiding recognition.

For the Covertype data streams, although OCComplete and OCFuzzy (the two frameworks that use the explicit contexts) do not perform well, OCCluster is able to find useful ways of breaking the majority class down for the SA and NN-d classifiers, resulting in superior performance. The Streaming HS-Trees classifiers, however, saw higher AUC scores as a single classifier than as part of any framework.

For the High Time Resolution Universe survey data stream, no explicit contexts were available. Nonetheless, both the SA and NN-d classifiers were able to improve their AUC scores with the use of the OCCluster framework. This supports the idea that contexts recovered via unsupervised learning can be profitably used by a one-class classifier without needing explicit definition.

For the Streaming HS-Trees, the single classifier approach was again the superior approach. This matches the results obtained on the synthetic data streams and again suggests that the HS-Tree's design is not conducive to additional division by context.

7 Discussion

Beginning with our limitations, the most notable was evident in the performance of the Streaming HS-Trees. This classifier only rarely showed an improvement for the frameworks over the single classifier; more distressingly the frameworks generally performed significantly worse. This was especially true for the OCCluster framework, which was never able to produce useful representations for the HS-Trees to learn from. Also notable is that the Streaming HS-Trees as a single classifier generally outperformed the other two classifiers for both synthetic and benchmark data streams, regardless of context usage. As noted in the earlier discussions, there are a few possible explanations for this.

First, Streaming HS-Trees use a density-based method for OCC. As reviewed in Section 2.4, it is reasonable to believe that density-based methods are more dependent on a global representation of the majority class than either reconstruction-based or boundary-based approaches. Density-based approaches may benefit more from a global picture of the data stream and suffer more from seeing only a sub-space of the data stream's feature space. Second, Streaming HS-Trees is an ensemble method made up of individual HS-Trees. As reviewed in Section 2.1.2, ensembles inherently incorporate the idea of sub-dividing a problem and it possible that there is a limit to which a problem can be usefully sub-divided, limiting the ability of the three frameworks to produce better performance. Finally, it may be that specific contexts are responsible for the difficulties encountered by the SA and NN-d classifiers. If this is the case, then knowledge of the contexts is proving its worth by highlighting which regions of the feature space and which contexts are hardest to properly represent.

Another identified limitation is that the OCCluster framework is susceptible to decreasing AUC scores as the data stream progresses. This obviously limits the usefulness of the technique for data streams, where steady-state behaviour over the long term is important. As discussed earlier in this chapter, the deciding factor for this is likely whether or not the clustering algorithm's clusters are able to track the majority class, whether they track the majority class tightly, and whether they begin to model concentrations of minority class instances as well.

That said, there are positive results as well. The novel Cluster Distance Function and the observation regarding required window sizes are two theoretical contributions that assisted with the development of these frameworks and that can be used by other researchers for their own future work.

In terms of experimental results, both the SA and NN-d classifiers regularly saw improved performance when contextual knowledge was incorporated. In the case of the SA, the explicit contexts used by the OCComplete and OCFuzzy frameworks led to the best performance, though the OCCluster framework generally outperformed the single classifier as well. For the NN-d method we saw a very different trend: the OCCluster framework generally outperformed the other three approaches and did dominate the single classifier for most of the data streams.

Also positive was the demonstration that classifier performance could be improved using contextual knowledge, even if explicit contexts are defined for the data stream. This opens the door to applying these techniques to cases where data exploration suggests that useful contexts exists and does not restrict application to data streams for which domain knowledge can explicitly identify context.

8 Conclusion

In this paper we described how using contextual knowledge in OCC for data streams has not been sufficiently investigated. Although the idea has been demonstrated for static data sets, its application to streaming oneclass classifiers is not a trivial extension. We addressed these challenges by consulting the literature, by proposing new theoretical ideas, and by developing new experimental evidence. What our experimental results show is that contextual knowledge can be used by streaming one-class classifiers to achieve superior performance, though they also highlight a variety of challenges.

In reviewing these challenges, we note clear areas for future research. These include the further development of the Cluster Distance Function to better capture non-overlapped clusters, perhaps by using ideas from the Wasserstein metric (the earth mover's distance), further investigation into the kinds of streaming one-class classifiers that are able to benefit from contextual knowledge, and a method to avoid the degradation in classifier performance that occurs in some data streams for the OCCluster framework. With the caveats acknowledged, however, it is still the case that contextual knowledge can be employed to improve one-class classifier performance in data streams.

Acknowledgements

The authors acknowledge that Queen's University is situated on traditional Anishnaabe and Haudenosaunee Territory and that the University of Ottawa is situated on traditional unceded Algonquin territory. This research was supported by the Natural Sciences and Engineering Research Council of Canada and the Province of Ontario.

A Technical Results

A.1 Proof that the Cluster Distance Function is a metric

This is the proof that the Cluster Distance Function proposed in Section 3.7 is a metric.

Proof. To prove that $CD(\cdot, \cdot)$ is a metric, we must show that it satisfies the four conditions of a metric.

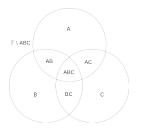
- 1. $|IP_{\mathcal{C}}(x) IP_{\mathcal{C}'}(x)| \ge 0 \ \forall x \in \mathbb{F}$ and the integral of a non-negative function is itself non-negative. $\therefore CD(\mathcal{C}, \mathcal{C}') \ge 0$ and the condition of **non-negativity** is satisfied.
- 2. $|IP_{\mathcal{C}}(x) IP_{\mathcal{C}}(x)| = 0 \ \forall x \in \mathbb{F}$ and the integral of 0 is itself 0 $\therefore \mathcal{C} = \mathcal{C}' \implies CD(\mathcal{C}, \mathcal{C}') = 0$

Because $|IP_{\mathcal{C}}(x) - IP_{\mathcal{C}'}(x)| \ge 0 \ \forall x \in \mathbb{F}$, $CD(\mathcal{C}, \mathcal{C}') = 0 \implies |IP_{\mathcal{C}}(x) - IP_{\mathcal{C}'}(x)| = 0 \ \forall x \in \mathbb{F} \implies IP_{\mathcal{C}}(x) = IP_{\mathcal{C}'}(x) \ \forall x \in \mathbb{F}$, if the IP for two clusters is the same for all $x \in \mathbb{F}$, that means that they are the same (hyper-) volumes. $\therefore CD(\mathcal{C}, \mathcal{C}') = 0 \implies \mathcal{C} = \mathcal{C}'$

 $\mathcal{C} = \mathcal{C}' \implies CD(\mathcal{C}, \mathcal{C}') = 0$ and $CD(\mathcal{C}, \mathcal{C}') = 0 \implies \mathcal{C} = \mathcal{C}' ::$ $CD(\mathcal{C}, \mathcal{C}') = 0 \iff \mathcal{C} = \mathcal{C}'$ and the identity of indiscernibles is satisfied.

- 3. $|IP_{\mathcal{C}}(x) IP_{\mathcal{C}'}(x)| = |IP_{\mathcal{C}'}(x) IP_{\mathcal{C}}(x)| \quad \forall x \in \mathbb{F} \text{ and so } CD(\mathcal{C}, \mathcal{C}') = CD(\mathcal{C}', \mathcal{C}) :$ the condition of **symmetry** is satisfied.
- 4. Consider the feature space, \mathbb{F} , Figure 11. The different areas in the diagram denote the regions of \mathbb{F} that contains instances of the clusters \mathcal{A} , \mathcal{B} , and \mathcal{C} . For the purposes of this proof, the areas are of arbitrary, non-negative size. We calculate the distance between each pair of these arbitrary clusters and show that the triangle inequality holds.

Figure 11: Venn Diagram of clusters \mathcal{A}, \mathcal{B} , and \mathcal{C} in feature space \mathbb{F}



$$CD(\mathcal{A}, \mathcal{B}) = \int_{\mathbb{F}} |IP_{\mathcal{A}}(x) - IP_{\mathcal{B}}(x)|$$

$$= \int_{\mathcal{A}} |IP_{\mathcal{A}\setminus\mathcal{B}}(x) - IP_{\mathcal{B}}(x)| + \int_{\mathcal{B}\setminus\mathcal{A}} |IP_{\mathcal{A}}(x) - IP_{\mathcal{B}}(x)| + \int_{\mathcal{A}\mathcal{B}} |IP_{\mathcal{A}}(x) - IP_{\mathcal{B}}(x)| + \int_{\mathbb{F}\setminus\mathcal{A}\mathcal{B}} |IP_{\mathcal{A}}(x) - IP_{\mathcal{B}}(x)|$$

$$= \int_{\mathcal{A}\cup\mathcal{A}C} 1 + \int_{\mathcal{B}\cup\mathcal{B}C} 1 + \int_{\mathcal{A}\mathcal{B}\cup\mathcal{A}\mathcal{B}C} 0 + \int_{\mathbb{F}\setminus\mathcal{A}\mathcal{B}} 0$$

$$= |\mathcal{A}| + |\mathcal{A}C| + |\mathcal{B}| + |\mathcal{B}C|$$

Similarly, $CD(\mathcal{A}, \mathcal{C}) = |\mathcal{A}| + |\mathcal{A}B| + |\mathcal{C}| + |\mathcal{B}C|$ and $CD(\mathcal{B}, \mathcal{C}) = |\mathcal{B}| + |\mathcal{A}B| + |\mathcal{C}| + |\mathcal{A}C|$.

$$CD(\mathcal{A}, \mathcal{C}) \le CD(\mathcal{A}, \mathcal{B}) + CD(\mathcal{B}, \mathcal{C})$$
$$|A| + |AB| + |C| + |BC| \le |A| + |AC| + |B| + |BC| + |B| + |AB| + |C| + |AC|$$
$$|AB| + |C| + |AC|$$
$$0 \le 2|B| + 2|AC|$$

A, B, and C are all non-negative, therefore $0 \le 2|B| + 2|AC|$ is true and the **triangle inequality** is satisfied.

 $CD(\cdot, \cdot)$ satisfies all four conditions of a metric \therefore $CD(\cdot, \cdot)$ is a metric. $\ \ \Box$

B Experimental Results

B.1 Synthetic Data Streams

Figure 12: Results for the Mixture Model data stream




Figure 13: Results for the Random RBF data stream





Figure 14: Results for the Random RBF data stream with Noise



B.2 Benchmark Data Streams

Figure 15: Results for the Wine Quality data stream





Figure 16: Results for the Covertype 2/5 vs 3/4/6 data stream



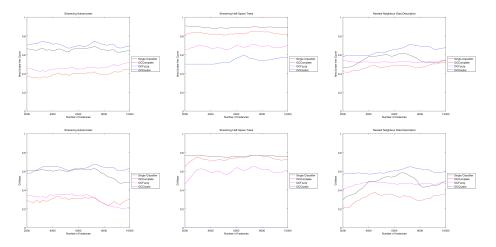



Figure 17: Results for the Covertype 1/2/5 vs 3/4/6/7 data stream

Figure 18: Results for the High Time Resolution Universe survey data stream



References

- Zahraa S. Abdallah, Mohamed Medhat Gaber, Bala Srinivasan, and Shonali Krishnaswamy. AnyNovel: detection of novel concepts in evolving data streams. *Evolving Systems*, 7(2):73–93, Jun 2016. ISSN 1868-6478. doi: 10.1007/s12530-016-9147-7.
- Omar Y. Al-Jarrah, Yousof Al-Hammdi, Paul D. Yoo, Sami Muhaidat, and Mahmoud Al-Qutayri. Semi-Supervised Multi-Layered Clustering Model for Intrusion Detection. *Digital Communications and Networks*, (September):1–10, Sep 2017. ISSN 23528648. doi: 10.1016/j.dcan.2017. 09.009.
- Michel Ballings and Dirk Van den Poel. AUC: Threshold independent performance measures for probabilistic classifiers., 2013.
- Colin Bellinger, Shiven Sharma, Osmar R Zaïane, and Nathalie Japkowicz. Sampling a Longer Life: Binary versus One-class classification Revisited. *Proceedings of Machine Learning Research*, 74:64–78, 2017.
- Alessio Benavoli, Giorgio Corani, Janez Demšar, and Marco Zaffalon. Time for a change: a tutorial for comparing multiple classifiers through Bayesian analysis. *Journal of Machine Learning Research*, 18(1):2653–2688, Jun 2017. ISSN 15337928.
- Albert Bifet, Geoff Holmes, Richard Kirkby, and Bernhard Pfahringer. Moa: Massive online analysis. *Journal of Machine Learning Research*, 11(May): 1601–1604, 2010.
- Jock A. Blackard and Denis J. Dean. Comparative accuracies of artificial neural networks and discriminant analysis in predicting forest cover types from cartographic variables. *Computers and Electronics in Agriculture*, 24 (3):131–151, 1999. ISSN 01681699. doi: 10.1016/S0168-1699(99)00046-0.
- Paula Branco, Luís Torgo, and Rita P. Ribeiro. A Survey of Predictive Modeling on Imbalanced Domains. ACM Computing Surveys, 49(2):1–50, Aug 2016. ISSN 03600300. doi: 10.1145/2907070.
- P. Brezillon and J. Pomerol. Contextual Knowledge Sharing and Cooperation in Intelligent Assistant Systems. Le Travail Humain, 62(3):223–246, 1999. ISSN 00411868. doi: 10.2307/40660305.

- Dariusz Brzezinski and Jerzy Stefanowski. Prequential AUC: properties of the area under the ROC curve for data streams with concept drift. *Knowledge and Information Systems*, 52(2):531–562, 2017. ISSN 02193116. doi: 10.1007/s10115-017-1022-8.
- Varun Chandola, Arindam Banerjee, and Vipin Kumar. Anomaly detection: A survey. ACM computing surveys (CSUR), 41(3):15, 2009. doi: 10.1145/ 1541880.1541882.
- Nitesh V. Chawla, Kevin W. Bowyer, Lawrence O. Hall, and W. Philip Kegelmeyer. SMOTE: Synthetic minority over-sampling technique. *Jour*nal of Artificial Intelligence Research, 16:321–357, 2002. ISSN 10769757. doi: 10.1613/jair.953.
- Sheng Chen and Haibo He. Nonstationary Stream Data Learning with Imbalanced Class Distribution. In Haibo He and Yunqian Ma, editors, Imbalanced Learning: Foundations, Algorithms, and Applications, chapter 7, pages 151–186. John Wiley & Sons, Inc., first edition, 2013. ISBN 9781118646106. doi: 10.1002/9781118646106.ch7.
- Paulo Cortez, António Cerdeira, Fernando Almeida, Telmo Matos, and José Reis. Modeling wine preferences by data mining from physicochemical properties. *Decision Support Systems*, 47(4):547–553, Nov 2009. ISSN 01679236. doi: 10.1016/j.dss.2009.05.016.
- Elaine Ribeiro de Faria, André Carlos Ponce de Leon Ferreira Carvalho, and João Gama. MINAS: multiclass learning algorithm for novelty detection in data streams. *Data Mining and Knowledge Discovery*, 30(3):640–680, 2015. ISSN 1573-756X. doi: 10.1007/s10618-015-0433-y.
- Anind K. Dey, Gregory D. Abowd, and Daniel Salber. A Conceptual Framework and a Toolkit for Supporting the Rapid Prototyping of Context-Aware Applications. *HumanComputer Interaction*, 16(2-4):97–166, Dec 2001. ISSN 0737-0024. doi: 10.1207/S15327051HCI16234_02.
- Michel Marie Deza and Elena Deza. *Encyclopedia of Distances*. Springer Berlin Heidelberg, Berlin, Heidelberg, 2009. ISBN 978-3-642-00233-5. doi: 10.1007/978-3-642-00234-2.
- Pedro Domingos. A few useful things to know about machine learning. Communications of the ACM, 55(10):78–87, Oct 2012. ISSN 00010782. doi: 10.1145/2347736.2347755.

- Yue Dong and Nathalie Japkowicz. Threaded ensembles of autoencoders for stream learning. *Computational Intelligence*, 34(1):261–281, 2018. ISSN 14678640. doi: 10.1111/coin.12146.
- João Gama and Petr Kosina. Recurrent concepts in data streams classification. *Knowledge and Information Systems*, 40(3):489–507, Sep 2014. ISSN 0219-1377. doi: 10.1007/s10115-013-0654-6.
- João Gama, Indré Žliobaitė, Albert Bifet, Mykola Pechenizkiy, and Abdelhamid Bouchachia. A survey on concept drift adaptation. ACM Computing Surveys, 46(4):1–37, Mar 2014. ISSN 03600300. doi: 10.1145/2523813.
- Heitor Murilo Gomes, Jean Paul Barddal, Fabrício Enembreck, and Albert Bifet. A Survey on Ensemble Learning for Data Stream Classification. ACM Computing Surveys, 50(2):1–36, 2017. ISSN 03600300. doi: 10. 1145/3054925.
- João Bártolo Gomes, Pedro A.C. C Sousa, and Ernestina Menasalvas. Tracking recurrent concepts using context. *Intelligent Data Analysis*, 16(5): 803–825, 2012. ISSN 1088467X. doi: 10.3233/IDA-2012-0552.
- Jiawei Han, Jian Pei, and Micheline Kamber. Data mining: concepts and techniques. Morgan Kaufmann Publishers, third edition, 2011. ISBN 978-0-12-381479-1.
- Morteza Zi Hayat and Mahmoud Reza Hashemi. A DCT based approach for detecting novelty and concept drift in data streams. Proceedings of the 2010 International Conference of Soft Computing and Pattern Recognition, SoCPaR 2010, pages 373–378, 2010. doi: 10.1109/SOCPAR.2010. 5686734.
- Mohammad Javad Hosseini, Ameneh Gholipour, and Hamid Beigy. An ensemble of cluster-based classifiers for semi-supervised classification of non-stationary data streams. *Knowledge and Information Systems*, 46(3): 567–597, 2016. ISSN 02193116. doi: 10.1007/s10115-015-0837-4.
- Nathalie Japkowicz. Supervised versus unsupervised binary-learning by feedforward neural networks. *Machine Learning*, 42(1-2):97–122, 2001. ISSN 08856125. doi: 10.1023/A:1007660820062.
- Nathalie Japkowicz. Assessment Metrics for Imbalanced Learning. In Haibo He and Yunqian Ma, editors, *Imbalanced Learning: Founda*tions, Algorithms, and Applications, chapter 8, pages 187–206. John

Wiley & Sons, Inc., first edition, 2013. ISBN 9781118646106. doi: 10.1002/9781118646106.

- Nathalie Japkowicz and Shaju Stephen. The class imbalance problem: A systematic study. *Intelligent Data Analysis*, 6(5):429 449, 2002.
- Taeho Jo and Nathalie Japkowicz. Class Imbalances versus Small Disjuncts. SIGKDD Explorations, 6(1):40–49, 2004.
- Mateusz Kalisch. Fault Detection Method Using Context-Based Approach. In Advanced and Intelligent Computations in Diagnosis and Control, pages 383–395. 2016. ISBN 9783319231808. doi: 10.1007/ 978-3-319-23180-8_28.
- Philipp Kranen, Ira Assent, Corinna Baldauf, and Thomas Seidl. The Clus-Tree: indexing micro-clusters for anytime stream mining. *Knowledge and Information Systems*, 29(2):249–272, Nov 2011. ISSN 0219-1377. doi: 10.1007/s10115-010-0342-8.
- Bartosz Krawczyk and Michał Woźniak. Incremental Learning and Forgetting in One-Class Classifiers for Data Streams. In Advances in Intelligent Systems and Computing, pages 319–328. 2013. ISBN 9783319009681. doi: 10.1007/978-3-319-00969-8_31.
- Bartosz Krawczyk, Leandro L. Minku, João Gama, Jerzy Stefanowski, and Michał Woźniak. Ensemble learning for data stream analysis: A survey. *Information Fusion*, 37:132–156, Sep 2017. ISSN 15662535. doi: 10.1016/ j.inffus.2017.02.004.
- Georg Krempl, Myra Spiliopoulou, Jerzy Stefanowski, Indrė Zliobaitė, Dariusz Brzeziński, Eyke Hüllermeier, Mark Last, Vincent Lemaire, Tino Noack, Ammar Shaker, and Sonja Sievi. Open challenges for data stream mining research. ACM SIGKDD Explorations Newsletter, 16(1):1–10, Sep 2014. ISSN 19310145. doi: 10.1145/2674026.2674028.
- John K. Kruschke. Bayesian assessment of null values via parameter estimation and model comparison. *Perspectives on Psychological Science*, 6 (3):299–312, 2011. ISSN 17456916. doi: 10.1177/1745691611406925.
- Miroslav Kubat, Robert C. Holte, and Stan Matwin. Machine learning for the detection of oil spills in satellite radar images. *Machine Learning*, 30 (2-3):195–215, 1998. ISSN 08856125. doi: 10.1023/A:1007452223027.

- Chen Li, Yang Zhang, and Xue Li. OcVFDT: One-class Very Fast Decision Tree for One-class Classification of Data Streams. Proceedings of the Third International Workshop on Knowledge Discovery from Sensor Data SensorKDD '09, pages 79–86, 2009. doi: 10.1145/1601966.1601981.
- Viktor Losing, Barbara Hammer, and Heiko Wersing. Tackling heterogeneous concept drift with the Self-Adjusting Memory (SAM). *Knowledge* and Information Systems, 54(1):171–201, Jan 2018. ISSN 0219-1377. doi: 10.1007/s10115-017-1137-y.
- R. J. Lyon, B. W. Stappers, S. Cooper, J. M. Brooke, and J. D. Knowles. Fifty years of pulsar candidate selection: from simple filters to a new principled real-time classification approach. *Monthly Notices of the Royal Astronomical Society*, 459(1):1104–1123, Jun 2016. ISSN 0035-8711. doi: 10.1093/mnras/stw656.
- Richard Hugh Moulton. Clustering to Improve One-Class Classifier Performance in Data Streams. Master's, University of Ottawa, 2018.
- Richard Hugh Moulton, Herna L. Viktor, Nathalie Japkowicz, and João Gama. Clustering in the Presence of Concept Drift. In Michele Berlingerio, Francesco Bonchi, Thomas Gärtner, Neil Hurley, and Georgiana Ifrim, editors, Machine Learning and Knowledge Discovery in Databases. ECML PKDD 2018. Lecture Notes in Computer Science, vol 11051, pages 339– 355. Springer, Cham, Dublin, Ireland, 2019. ISBN 978-3-030-10924-0. doi: 10.1007/978-3-030-10925-7_21.
- Adam Nickerson, Nathalie Japkowicz, and Evangelos E. Milios. Using Unsupervised Learning to Guide Resampling in Imbalanced Data Sets. In AISTATS, 2001.
- Irene Ntoutsi, Myra Spiliopoulou, and Yannis Theodoridis. Tracing cluster transitions for different cluster types. *Control and Cybernetics*, 38(1): 239–259, 2009. ISSN 03248569.
- Shiven Sharma, Anil Somayaji, and Nathalie Japkowicz. Learning over subconcepts: Strategies for 1-class classification. *Computational Intelligence*, 34(2):440–467, 2018. ISSN 08247935. doi: 10.1111/coin.12128.
- Swee Chuan Tan, Kai Ming Ting, and Tony Fei Liu. Fast anomaly detection for streaming data. In *Proceedings of the Twenty Second International Joint Conference on Artificial Intelligence*, volume 2, pages

1511–1516, 2011. ISBN 9781577355120. doi: 10.5591/978-1-57735-516-8/IJCAI11-254.

- David Martinus Johannes Tax. One-Class Classification: Concept-learning in the absence of counter-examples. Doctoral, Delft University of Technology, 2001.
- Peter D. Turney. Exploiting context when learning to classify. In Pavel B. Brazdil, editor, *Machine Learning: ECML-93*, pages 402–407, Vienna, Austria, 1993. Springer Berlin Heidelberg. ISBN 9783540566021. doi: 10.1007/3-540-56602-3_158.
- Peter D. Turney. The Management of Context-Sensitive Features: A Review of Strategies. 2002.
- Geoffrey I. Webb, Roy Hyde, Hong Cao, Hai Long Nguyen, and François Petitjean. Characterizing concept drift. *Data Mining and Knowledge Discovery*, 30(4):964–994, Jul 2016. ISSN 1384-5810. doi: 10.1007/ s10618-015-0448-4.
- Gary M. Weiss. Foundations of Imbalanced Learning. In Haibo He and Yunqian Ma, editors, *Imbalanced Learning: Foundations, Algorithms, and Applications*, chapter 2, pages 13–41. John Wiley & Sons, Inc., first edition, 2013.
- Indrė Żliobaitė and Ludmila I. Kuncheva. Determining the Training Window for Small Sample Size Classification with Concept Drift. In 2009 IEEE International Conference on Data Mining Workshops, pages 447–452. IEEE, Dec 2009. ISBN 978-1-4244-5384-9. doi: 10.1109/ICDMW.2009.20.