Technical Report

Paderborn University tr-ri-19-359 July 8, 2019 UNIVERSITÄT PADERBORN Die Universität der Informationsgesellschaft

HEINZ NIXDORF INSTITUT UNIVERSITÄT PADERBORN

Fraunhofer

Integration of the Static Analysis Results Interchange Format (SARIF) in CogniCrypt



Authors: Sriteja Kummita (Paderborn University) Goran Piskachev (Fraunhofer IEM)

Integration of the Static Analysis Results Interchange Format in CogniCrypt

Sriteja Kummita sritejak@campus.uni-paderborn.de Paderborn University Germany

ABSTRACT

Background - Software companies increasingly rely on static analysis tools to detect potential bugs and security vulnerabilities in their software products. In the past decade, more and more commercial and open-source static analysis tools have been developed and are maintained. Each tool comes with its own reporting format, preventing an easy integration of multiple analysis tools in a single interface, such as the Static Analysis Server Protocol (SASP). In 2017, a collaborative effort in industry, including Microsoft and GrammaTech, has proposed the Static Analysis Results Interchange Format (SARIF) to address this issue. SARIF is a standardized format in which static analysis warnings can be encoded, to allow the import and export of analysis reports between different tools.

Purpose - This paper explains the SARIF format through examples and presents a proof of concept of the connector that allows the static analysis tool COGNICRYPT to generate and export its results in SARIF format.

Design/Approach - We conduct a cross-sectional study between the SARIF format and COGNICRYPT's output format before detailing the implementation of the connector. The study aims to find the components of interest in COGNICRYPT that the SARIF export module can complete.

Originality/Value - The integration of SARIF into COGNICRYPT described in this paper can be reused to integrate SARIF into other static analysis tools.

Conclusion - After detailing the SARIF format, we present an initial implementation to integrate SARIF into COGNICRYPT. After taking advantage of all the features provided by SARIF, COGNICRYPT will be able to support SASP.

CCS CONCEPTS

• Security and privacy \rightarrow Software security engineering; Cryptography; • Software and its engineering \rightarrow Source code generation; Parsers; Software maintenance tools.

KEYWORDS

Static Analysis, Static Analysis Results Interchange Format, SARIF, Static Analysis Server Protocol, SASP

1 INTRODUCTION

In order to detect errors in their programs, software companies and individual developers use static analysis tools to analyze their software. From the correctness of the program, to security vulnerabilities, to compliance with given standards, to performance, static analysis is widely used in practice. Current tools typically generate reports in their own format for their own interface, or Goran Piskachev goran.piskachev@iem.fraunhofer.de Fraunhofer IEM Germany

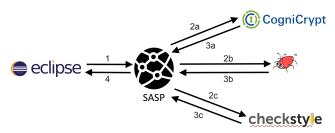


Figure 1: An illustration of SASP integrated with static analysis clients. When a client (e.g., Eclipse), requests static analysis results from SASP (1), SASP requests results from all other clients (2a-c). It receives them (3a-c), and sends the aggregated report back to Eclipse (4).

provide means to export general reports in XML or PDF format for example. As a result, software developers often experience a significant overhead parsing and aggregating the reports generated by different analysis tools in order to obtain one complete report. To address this problem, CA Technologies [14], Cryptsoft [9], Fire-Eye [2], GrammaTech [5], Hewlett Packard Enterprise (HPE) [6], Micro Focus [3], Microsoft [7], Semmle [13], and others, proposed a common reporting format for all static analysis tools, the Static Analysis Results Interchange Format, abbreviated as SARIF.

SARIF is a standard developed under OASIS [4]. The technical committee of SARIF includes members from several static analysis tool vendors, including GrammaTech and other large-scale users [4]. SARIF is a JSON-based format designed to not only report the results of an analysis but also its metadata, including schema, URI, and version. It has been created with the goal of unifying the output format of different static analysis tools, making it easy to integrate the reports into a single interface, which is the main objective of Static Analysis Server Protocol (SASP) [4].

SASP acts as a service where clients, such as the Eclipse Integrated Development Environment (IDE)¹, IntelliJ IDEA², or Visual Studio Code³ can request static analysis results obtained from other analysis tools for a given program to analyze, as illustrated in Figure 1. For such a service to respond to a query quickly, it is necessary to enforce a common output standard to aggregate all analysis warnings results efficiently. SASP achieves this by leveraging SARIF.

We explore how to make an analysis tool support SARIF, in order to eventually incorporate it in the SASP system, thus enabling interoperability and potential integration with other static analysis tools.

¹https://www.eclipse.org/ide/

²https://www.jetbrains.com/idea/

³https://code.visualstudio.com/

```
public class Crypto {
1
2
      public void getKey(int keySize) throws
           ← NoSuchAlgorithmException{
3
        KeyGenerator c = KeyGenerator.getInstance("AES");
4
        if (keySize > 0)
          c.init(512):
5
6
        else
          c.generateKev():
7
        c.generateKey();
8
9
      }
   }
10
```

Listing 1: Code example containing a ConstraintError and a TypestateError

In particular, we focus on COGNICRYPT [12], a static analysis tool that detects misuses of cryptographic APIs in Java programs. The current version of COGNICRYPT returns its results in its own format, which is used to display warning traces in Eclipse. COGNICRYPT is implemented as an Eclipse plugin, and provides software developers with two main functionalities:

- generating secure implementations of common cryptographic programming tasks,
- and analyzing developer code in the IDE and reporting existing misuses of cryptographic libraries.

In this paper, we first present COGNICRYPT's original reporting format in Section 2. We then detail the SARIF format and explain its structure and syntax in Section 3. Then, Section 4 describes our implementation of the connector that exports COGNICRYPT results in SARIF format. Finally, Section 5 summarizes the outcomes of this paper and presents future work.

2 THE COGNICRYPT REPORT FORMAT

Cryptography is used for many different purposes. From hashing to encrypting, complex cryptographic libraries are used in many applications. However, using those libraries is not straightforward. Recent studies indicate that software developers have limited to no knowledge on the usage of APIs of cryptographic libraries. Lazar et al. [15] carried out an investigation on 269 cryptography related vulnerabilities and found that 83% of them resulted from software application developers misusing the cryptographic libraries. Nadi et al. [11] show that most cryptographic misuses are due to the insufficient knowledge on the library usage by the developer, and that developers require debugging tools in their development environments to support them.

In order to detect cryptographic API misuses, COGNICRYPT uses a set of cryptographic rules encoded in the CRYSL format, a definition language that allows cryptographic experts to encode the secure usage of cryptographic libraries in a light-weighted syntax. COGNICRYPT automatically converts those rules into an efficient flow-sensitive and context-sensitive static data-flow analysis that it then runs to detect the API misuses described by the rules. In its current state, COGNICRYPT contains a complete ruleset for the APIs of the Java Cryptography Architecture (JCA).

In COGNICRYPT, each CRYSL rule defines the correct use of a specific Java class of a cryptography library, by encoding constraints on usage order of API calls and parameter types. Error types and reporting are also encoded in CRYSL. When COGNICRYPT analyses a

```
Findings in Java Class: Example.Crypto
11
12
      in Method: void getKey(int)
13
14
       ConstraintError violating CrySL rule for
            ← javax.crypto.KeyGenerator (on Object
            ➡ #bfd7ff31836bf8643830e32ce26e9ef95
            ↔ 4d0522793ed0e9722ce44f0b255d4ef)
         First parameter (with value 512) should be any
15
              ← of {128, 192, 256}
16
         at statement: virtualinvoke
              ← r1.<javax.crypto.KeyGenerator: void
              → init(int)>(varReplacer29)
17
         at line: 5
18
19
       TypestateError violating CrySL rule for
            ← javax.crypto.KeyGenerator (on Object
            ←→ #bfd7ff31836bf8643830e32ce26e9ef95
            20
         Unexpected call to method generateKey on
              ← object of type
              ← javax.crypto.KeyGenerator.
21
         at statement: virtualinvoke
              ← r1.<javax.crypto.KeyGenerator:
              → javax.crypto.SecretKey generateKey()>()
22
         at line: 7
```

Listing 2: COGNICRYPT console output for Listing 1

Java program, a listener waits for the generation of analysis results and outputs them in the command-line as they are returned. A developer can change the reporting format by implementing their own custom reporting listener and using it in place of the default command-line listener. COGNICRYPT supports seven types of errors:

- **ConstraintError:** This type of error refers to the wrong parameters being supplied to particular method calls. For example, calling Cipher.getInstance("AES") instead of the secure version Cipher.getInstance("AES/ECB/PKCS5Padding").
- NeverTypeOfError: This error is reported when a variable is of an insecure type, such as a password contained in a string instead of a char array.
- ForbiddenMethodError: This error is raised when a deprecated or insecure method is called, such as the constructor PBEKeySpec(char[] password).
- **TypestateError**: When a call to a method is issued when it shouldn't be, COGNICRYPT raises a TypestateError. For example, calling Cipher.doFinal() when no call to Cipher.init() has been issued before.
- **RequiredPredicateError:** This error refers to a second-degree ConstraintError: when an object requires another object to be used in a specific way, and this was not the case. For example, a Cipher object receiving a hardcoded key will raise an error, since such keys should not be hardcoded.
- ImpreciseValueExtractionError: This error is used when the analysis could not retrieve the parameter passed to a cryptographic method, for example when a key size is supplied in a configuration file instead of in the code. Since the parameter could be faulty, an error of lesser importance is raised.
- **IncompleteOperationError:** This error relates to the TypestateError, but instead of referring to a wrong method call, it is raised when a missing call is detected. An example is never calling Cipher.doFinal() on a cipher object.

Listing 3: Root key-value pairs of SARIF

```
"runs": [{
28
      "tool": {..},
29
      "invocations": [{..}],
30
      "files": {..},
31
      "logicalLocations": {..},
32
33
      "results": [{..}],
      "resources": {..}
34
35
   31
```

Listing 4: Subkeys of the key runs in SARIF

We illustrate a ConstraintError and a TypestateError in Listing 1, with COGNICRYPT's corresponding report shown in Listing 2. Listing 1 presents a Java method which generates a cryptographic key using an instance of KeyGenerator. Two errors are made here: first, init() of KeyGenerator is called using an incorrect parameter: 512 instead of the secure 128, 192, or 256 values. Second, along the *else* path, the key generator object is never initialized before generateKey() is called. Using the CRYSL rules that describe the usage of KeyGenerator, COGNICRYPT thus detects the two errors as a ConstraintError and a TypestateError. We show the corresponding CRYSL rules in Appendix A.1.

When reporting an error, COGNICRYPT provides:

- The error type.
- The error location, as a line number and file name.
- A customized error message. For example, for the ConstraintError in Listing 2, the error message contains the erroneous first parameter of getKey(), and provides other parameters that should be used instead.

3 THE SARIF FORMAT

We now detail the SARIF specification, with respect to reporting warnings. The complete SARIF documentation is found online [4].

SARIF is a JSON format standard [10]. Its three main root keysshown in Listing 3-are: *version* which specifies the version of the SARIF format, *\$schema* which specifies the URI of the predefined JSON schema corresponding to the version, and *runs* an array containing the results of the analysis runs. The six main subkeys of an individual run are shown in Listing 4.

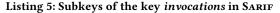
The syntax of the *runs* key can be separated into two categories:

- reporting analysis results (*invocations, files, results,* and *logicalLocations* keys), which we detail in Section 3.1,
- analysis metadata (*tool* and *resource* keys), which we explore in Section 3.2.

3.1 Reporting Analysis Results

In this section, we detail the *invocations*, *files*, *results*, and *logicalLocations* keys and their subkeys.

```
"invocations": {
36
     "commandLine": "java -cp
37
          ← CryptoAnalysis-1.0.0-jar-with-
          ← dependencies.jar
          ← crypto.HeadlessCryptoScanner
          ← --rulesDir=src/test/resources/
          ← --applicationCp=CogniCryptDemoExample/
          ← Examples.jar --sarifReport
          38
39
     "responseFiles": [{
             "uri": "CryptoAnalysis/build/
40
                  ← CryptoAnalysis-jar-with-dependencies.jar",
41
             }, {
42
             "uri":
                  43
             }, {
             "uri": "CryptoAnalysisTargets/
44
                  ← CogniCryptDemoExample/
                  ← Examples.jar"
             31.
45
     "startTime": "2016-07-16T14:18:25Z",
46
     "endTime": "2016-07-16T14:19:01Z",
47
     "fileName": "CryptoAnalysis/build/
48
          "workingDirectory": "/home/CryptoAnalysis/",
49
50
     "environmentVariables": {
51
       "PATH": "...",
       "HOME": "...",
52
53
     },
      'configurationNotifications": [{
54
       "level": "error",
55
56
       "message": {
         "text": "ERROR StatusLogger No Log4j 2
57
              ← configuration file found. Using
              ← default configuration (logging only
              \hookrightarrow errors to the console)."
58
       }
59
     }],
     "toolNotifications": [{
60
       "level": "note",
61
        "message": {
62
         "text": "Finished initializing soot."
63
64
       }
65
     }, {
       "level": "warning",
66
       "message": {
67
68
         "text": "Couldn't find any method for
             ← CryptSLMethod: keyMaterial =
              ← javax.crypto.SecretKey. getEncoded();"
       },
69
70
     }, {
       "level": "note",
71
       "message": {
72
         "text": "Static Analysis took 1 seconds!."
73
74
       }
75
     }]
76
   }
```



invocations. The *invocations* key describes the invocation information of the static analysis tool that was run. Invocation information mainly includes the start time of the analysis, the end time of the analysis, the environmental variables that are used to run the analysis, the command that is used to invoke the analysis, and the notifications displayed during the analysis. Those notifications are

```
"files": {
77
78
      "collections/list.cpp": {
        "mimeType": "text/x-c",
79
        "length": 980,
80
81
      Ъ.
       "app.zip#/docs/intro.docx": {
82
83
        "uri": "/docs/intro.docx",
        "mimeType":"wordprocessingml.document",
84
      "parentKey": "app.zip",
85
86
      "length": 4050
87
      }
88
   }
```

Listing 6: Subkeys of the key files in SARIF

```
"logicalLocations": {
89
90
       "namespaceA::namespaceB::classC": {
         "name": "classC",
91
         "kind": "type",
92
         "parentKey": "namespaceA::namespaceB"
93
94
      },
95
       "namespaceA::namespaceB": {
96
         "name": "namespaceB",
         "kind": "namespace"
97
98
         "parentKey": "namespaceA"
99
      }.
       "namespaceA": {
100
101
         "name": "namespaceA",
         "kind": "namespace"
102
103
      }
    }
104
```

Listing 7: Subkeys of the key logicalLocations in SARIF

categorized into configuration notifications and tool notifications. The former contain notification objects describing the conditions relevant to the tool configuration, while the latter describe the runtime environment after the static analysis is invoked. A snippet of a COGNICRYPT invocation object is shown in Listing 5.

files. The *files* key contains the information of all the files relevant to the run: the files in which analysis results were detected, or all files examined by the analysis tool. In some cases, a file might be nested inside another file (for example, in a compressed container), which is then referred to as its *parent*. In the case of nested files, the parent's name is separated from nested fragment with the character, "#". The nested fragment then starts with "/". An example where the file "intro.docx" is located in the file "app.zip" is shown in Listing 6.

logicalLocations. The optional key *logicalLocations* is used in case the analysis tool yields results that include physical location information, (e.g., source file name, the line and column numbers) and logical location information (e.g., namespace, type, and method name). In some cases, a logical location might be nested in another logical location referred to as its *parent*. In such cases, *logicalLocations* should contain properties describing each of its parents, up to the top-level logical location. An example of a warning detected in the C++ class *namespaceA::namespaceB::classC* is shown in Listing 7. The corresponding *logicalLocations* object contains the properties describing the class along with its containing namespaces.

results. Each run object contains an array of result objects, under the key results. Each result represents a warning reported by the

```
"results": [{
105
106
       "ruleId": "C2001",
       "ruleMessageId": "default",
107
       "richMessageId": "richText"
108
109
       "message": {
          "text": "Deleting member 'x' of variable 'y' may
110
               \hookrightarrow compromise performance on subsequent
               \hookrightarrow accesses of 'y'.'
111
112
       "suppressionStates": [ "suppressedExternally" ],
       "baselineState": "existing",
113
114
       "level": "error",
       "analysisTarget": {
115
          "uri": "collections/list.cpp",
116
117
       },
       "locations": [{..}],
118
119
       "codeFlows": [{..}],
       "stacks": [{..}],
120
       "fixes": [{..}],
121
122
       "workItemUris": [
          "https://github.com/example/project/issues/42".
123
124
          "https://github.com/example/project/issues/54"
125
       ٦
126
    }]
```

Listing 8: Subkeys of the key results in SARIF

```
"locations":[{
127
128
       'physicalLocation": {
129
         "fileLocation": {
           "uri": "collections/list.h",
130
131
         }.
       "region": {
132
         "startLine": 15,
133
         "startColumn": 9,
134
         "endLine": 15.
135
136
         "endColumn": 10
         "charLength": 1,
137
         "charOffset": 254,
138
139
         "snippet": {
           "text": "add_core(ptr, offset, val);\n
140
                → return;"
141
          }
142
         }
143
       }.
       "fullyQualifiedLogicalName":
144
            145
    3]
```

Listing 9: Subkeys of the key locations in SARIF

analysis, an example of which is shown in Listing 8. We now detail the subkeys of a run object.

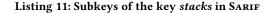
- *ruleId* is the unique identifier of the analysis rule that was evaluated to produce the result.
- ruleMessageId refers to a message in the metadata.
- *richMessageId* refers to a more descriptive message in the metadata.
- *message* describes the warning. If the message is not specified, the *ruleMessageId* is used instead.
- *baselineState* describes the state of the result with respect to a previous baseline run (i.e., new, existing, or absent).
- level indicates the severity of the result (e.g., error, warning).

"codeFlows": [{ 146 147 "message": { "text": "Path from declaration to usage" 148 149 }, 150 "threadFlows": [151 "id": "thread-52", 152 "locations": [153 154 { "step": 1, 155 "importance": "essential", 156 157 "message": { "text": "Variable \"ptr\" declared.", 158 159 }. 160 "location": {... "region": { 161 "startLine": 15, 162 "snippet": { 163 "text": "int *ptr;" 164 165 }. } 166 167 }, 168 }, "module": "platform" 169 170 }, 171 "step": 2, 172 173 "importance": "essential", "message": { 174 "text": "Uninitialized variable 175 \hookrightarrow \"ptr\" passed to method $\"add_core \"."$ 176 "richText": "Uninitialized variable 177 → `ptr` passed to method `add_core`." 178 179 3. 180 "location": { 181 "physicalLocation": {... 182 "region": { "startLine": 25, 183 "snippet": { 184 "text": "add_core(ptr, offset, 185 → val)" 186 187 } }, 188 189 }, 190 } п 191 192 3 193 ٦ 194 }], 195

Listing 10: Subkeys of the key codeFlow in SARIF

- *locations* contains one or more unique location objects marking the exact location of warning, as shown in Listing 9. It contains the physical location (e.g., file name, line and column) or the logical location (such as namespace, type, and method name) and the region in the file where the result is found. If the physical location information is absent, the *fullyQualifiedLogicalName* property is used instead.
- *codeFlows* is an array of individual code flows, which describe the execution path of the warning step by step. An example is shown in Listing 10.

```
"stacks": [{
196
197
          "message": {
            "text": "Call stack resulting from usage of
198
                 ← uninitialized variable.'
199
          },
          "frames"· [
200
201
              "message": {
202
                "text": "Exception thrown."
203
204
              "location": {
205
206
                "physicalLocation": {...
                   "region": {
207
                     "startLine": 110,
208
209
                     "startColumn": 15
                  }
210
211
                },
212
              }.
              "threadId": 52,
213
214
              "address": 10092852,
              "parameters": [ "null", "0", "14" ]
215
216
            },
217
            {
              "location": {
218
219
                "physicalLocation": {...
                   "region": {
220
221
                     "startLine": 43,
                     "startColumn": 15
222
223
                  }
224
                },
225
              },
              "threadId": 52,
226
227
              "address": 10092176,
              "parameters": [ "14" ]
228
229
            }.
230
            {
              "location": {
231
232
                "physicalLocation": {...
233
                   "region": {
                     "startLine": 28,
234
                     "startColumn": 9
235
236
                  }
237
                },
238
              },
              "threadId": 52,
239
240
              "address": 10091200,
241
            }
242
         ٦
243
       }
    ],
244
```



- stacks is an array of call-stack frames created by the analysis tool. Each stack frame contains location information to the call-stack object, a thread id, parameter values, memory addresses, etc. This is illustrated in Listing 11.
- *fixes* is an array of fix suggestions. For each file in a fix object, the format describes regions that can be removed and new contents to be added. An example is found in Listing 12.
- *workItemUris* is an array of URIs to existing work items associated with the warning. Work items can be GitHub issues or JIRA tickets for example.

```
"fixes": [{
245
246
       "description": {
         "text": "Initialize the variable to null"
247
248
         3.
249
       "fileChanges": [{
          "fileLocation": {
250
251
            "uri": "collections/list.h",
252
            3.
          'replacements": [{
253
254
            "deletedRegion": {
              "startLine": 42
255
256
            "insertedContent": {
257
              "text": "A different line\n"
258
259
260
         }]
261
       }]
     3]
262
```

Listing 12: Subkeys of the key fixes in SARIF

3.2 Metadata

We now detail the *tool* and *resources* keys and their subkeys, which are used in SARIF to store analysis metadata.

tool. The key *tool* contains information regarding the static analysis tool that performed the analysis and produced the report. Its self-descriptive keys are shown in Listing 13.

resources. The *resources* key contains resource objects such as localized items such as rule metadata and message strings associated with the rules. This prevents data duplication if, for example, multiple warnings refer to the same rule. Each rule object contains rule information such as rule id, rule description, and message strings. This is illustrated in Listing 14. Note that the subkeys *messageStrings* and *richMessageStrings* contain all of the *messageStrings* and *richMessageStrings* of the result objects (Listing 14).

4 FROM THE COGNICRYPT REPORTING FORMAT TO SARIF

In this section, we detail our approach for converting COGNICRYPT results to the SARIF format, following the requirements of Section I.2 of the SARIF documentation⁴ [10]. To illustrate our implementation, we use the example COGNICRYPT report in Listing 15 obtained after analysing an example file from COGNICRYPT: *Examples.jar*⁵. The listing contains two warnings: a ConstraintError (lines 297-299) and a TypestateError (lines 303-305). Listings 16–17 are snippets of the same report in SARIF format, with the latter describing the warnings, and the former containing all of the remaining data and metadata.

4.1 Mapping COGNICRYPT Data to SARIF Keys

To write a SARIF exporter for COGNICRYPT, it is important to first identify which information to export from the COGNICRYPT error format. We detail this information in this section.

⁵https://github.com/CROSSINGTUD/CryptoAnalysis/blob/master/ CryptoAnalysisTargets/CogniCryptDemoExample/Examples.jar

```
"tool": {
263
       "name": "CodeScanner",
264
       "fullName": "CodeScanner 1.1 for Unix (en-US)",
265
       "version": "2.1",
266
267
       "semanticVersion": "2.1.0",
       "language": "en-US",
268
       "properties": {
269
          copyright": "Copyright (c) 2017 by Example
270
              ← Corporation.
271
         All rights reserved."
272
         3
273
    },
```

Listing 13: Subkeys of the key tools in SARIF

```
"resources":
274
275
       "rules": {
276
         "C2001": {
277
           "id": "C2001",
278
           "shortDescription": {
279
280
             "text": "A variable was used without being

→ initialized."

281
282
           "fullDescription": {
              "text": "A variable was used without being
283
                   ← initialized. This can result in
                   ← runtime errors such as null
                   \hookrightarrow reference exceptions."
284
           },
285
            "messageStrings": {
286
             "default": "Variable \"{0}\" was used
                   ← without being initialized.'
287
288
           "richMessageStrings": {
              "richText": "Variable `{0}` was used without
289
                   ← being initialized."
           }
290
291
         }
292
       3
293
    3
    Listing 14: Subkeys of the key resources in SARIF
```

The first level of the SARIF JSON hierarchy contains the *version* and *\$schema* information. In our implementation, this data is populated based on the current SARIF version: 2.0.0 (Listing 16 line 307), and its respective schema reference (Listing 16 line 308). This information is hardcoded in our converter.

To fill the *runs* information (Listing 16 line 309), we map the following data found in the COGNICRYPT error format to the keys of the SARIF format:

- tool contains static information on COGNICRYPT. The information to this key, such as *semanticVersion*, *version*, *fullName*, and *language* (Listing 16 lines 311-314) is fetched from a hard-coded configuration file in our converter: SARIFConfig⁶.
- *files* data is available from the existing COGNICRYPT reporter: CommandLineReporter⁷. The value for the key is fetched from the fully qualified name reported in line 294,

⁴http://docs.oasis-open.org/sarif/sarif/v2.0/csprd01/sarif-v2.0-csprd01.html# _Toc517436281

 $^{^6}$ https://github.com/CROSSINGTUD/CryptoAnalysis/blob/develop/CryptoAnalysis/src/main/java/crypto/reporting/SARIFConfig.java

 $^{^7} https://github.com/CROSSINGTUD/CryptoAnalysis/blob/master/CryptoAnalysis/src/main/java/crypto/reporting/CommandLineReporter.java$

```
294
    Findings in Java Class:
         ← example.TypestateErrorExample
295
296
       in Method: getPrivateKey
297
        ConstraintError violating CrySL rule for
             ← KevPairGenerator (on Object
             ←→ #9367df75558b10b537d558f11cb 7
             → a523f082e7e256ab7ba827a36db283cf940e)
          First parameter (with value 1024) should be
298
               ↔ any of {2048, 4096}
          at line: 29
299
300
301
302
       in Method: main
303
        TypestateError violating CrySL rule for
             ← Signature (on Object
             ← #9c822ffdf2268ba2e0ff61f394b200
             ↔ a7510d25a3d4a558ae811e624191c3583b)
          Unexpected call to method sign on object of
304
                → type java.security.Signature. Expect a
               ← call to one of the following methods
               ← initSign,update
          at line: 24
305
```

Listing 15: Example COGNICRYPT output

and can be seen in line 317. Since COGNICRYPT only supports Java projects, *mimeType* is hardcoded to a default value: text/java, as shown in line 318.

- *results* is populated from the information available from the current COGNICRYPT report format. An example is shown in Listing 17. For the ConstraintError reported in line 297, *locations.physicalLocation.fileLocation.uri* and *fullyQualifiedName* are fetched from lines 294 and 296; *locations.physicalLocation.fileLocation.region.startLine* is obtained from line 299; *ruleId, message.text* and *message.richText* are populated from lines 297 and 298.
- *resources* are illustrated shown in Listing 16 from line 322. The different types of rules reported by COGNICRYPT are located in the package crypto.analysis.errors⁸. For each of those errors, a *fullDescription* is retrieved from the configuration file SARIFConfig⁹.
- *logicalLocations* are not available in COGNICRYPT. Currently, COGNICRYPT only reports an error at the line where it was detected and not the complete witness path of the warning. The information could be generated in the class ErrorMarkerListener¹⁰, and then, exported in SARIF.
- *invocations* is not implemented in our connector, but can be retrieved from CogniCrypt. The *commandLine*, *work-ingDirectory*, *startTime*, and *endTime* are stored in the class HeadlessCryptoScanner¹¹, and the *toolNotifications* are generated in the class CommandLineReporter¹².

```
\label{eq:linear} $$^{12}https://github.com/CROSSINGTUD/CryptoAnalysis/blob/develop/CryptoAnalysis/src/main/java/crypto/reporting/CommandLineReporter.java
```

```
306
     {
       "version": "2.0.0",
307
       "$schema":
308
            \hookrightarrow "http://json.schemastore.org/sarif-2.0.0",
        runs": [{
309
          "tool" · {
310
311
            "semanticVersion": "1.0.0",
            "fullName": "CogniCrypt (en-US)",
312
            "language": "en-US",
313
            "version": "1.0.0"
314
315
          }.
316
          "files": {
            "example/TypestateErrorExample.java": {
317
318
              "mimeType": "text/java"
319
            }
         },
320
321
          "results": [...],
          "resources": {
322
323
            "rules": {
324
              "TypestateError": {
                 'id": "TypestateError",
325
                "fullDescription": {
326
                   "text": "The ORDER block of CrySL is
327
                        \hookrightarrow violated, i.e., the expected
                        ← method sequence call to be made
                        \hookrightarrow is incorrect. For example, a
                        ← Signature object expects a call
                        ↔ to initSign(key) prior to
                        → update(data).'
328
                }
329
               'ConstraintError": {
330
331
                "id": "ConstraintError",
                "fullDescription": {
332
                   "text": "A constraint of a CrySL rule is
333
                        ← violated, e.g., a key is
                        \hookrightarrow generated with the wrong key
                        → size."
334
                }
335
              }.
336
            3
337
          },
338
       }]
339
    }
```

Listing 16: SARIF output example for Listing 15 (1/2)

4.2 Implementation Details

Our implementation of the COGNICRYPT-SARIF converter is integrated in the COGNICRYPT repository [8] and can be enabled by using the --sarifReport option and specifying a directory to store the generated report using --reportDir option. An example is shown at line 37 of Listing 5.

The results of COGNICRYPT are available through the class crypto.reporting.ErrorMarkerListener. Each object of this class contains an errorMarkers field containing all warnings. The main class of our converter is crypto.reporting.SARIFReporter, which extends ErrorMarkerListener. In this class, we have overridden the method afterAnalysis(), in which we iterate through the COGNICRYPT warnings and convert them into SARIF. Since COG-NICRYPT stores its results in a Google Guava Table, the complexity of our connector is linear with respect to the number of findings.

 $^{^{9}} https://github.com/CROSSINGTUD/CryptoAnalysis/blob/develop/CryptoAnalysis/src/main/java/crypto/reporting/SARIFConfig.java$

 $[\]label{eq:linear} {}^{10} https://github.com/CROSSINGTUD/CryptoAnalysis/blob/develop/CryptoAnalysis/src/main/java/crypto/reporting/ErrorMarkerListener.java$

```
340
341
       "results": [
342
         "locations": [{
343
344
           "physicalLocation": {
              'fileLocation": {
345
346
             "uri": "example/TypestateErrorExample.java"
347
             3.
348
              "region": {
349
               "startLine": 29
             3
350
351
           "fullyQualifiedLogicalName":
352
                ← "example::TypestateErrorExample::
                353
         }],
354
         "ruleId": "ConstraintError",
          'message": {
355
          'text": "First parameter (with value 1024)
356
              \hookrightarrow should be any of {2048, 4096}."
          richText": "ConstraintError violating CrySL
357
              ← rule for KeyPairGenerator."
358
         }
359
      },
         {
360
        locations": [{
           "physicalLocation": {
361
              "fileLocation": {
362
             "uri": "example/TypestateErrorExample.java"
363
364
365
             "region": {
                "startLine": 24
366
367
             }
368
            'fullyQualifiedLogicalName":
369
                 → "example::TypestateErrorExample::main"
370
           31.
           "ruleId": "TypestateError",
371
           "message": {
372
            "text": "Unexpected call to method sign on
373
                ← object of type
                ← java.security.Signature. Expect a call
                ↔ to one of the following methods

→ initSign,update.",

           "richText": "TypestateError violating CrySL
374
                → rule for Signature."
           3
375
376
         31
```

Listing 17: SARIF output example for Listing 15 (2/2)

4.3 Evaluation

We verified the implementation of our COGNICRYPT converter using an online SARIF validator¹³ [1]. The validator takes the generated SARIF file as the input, scans over it, and communicates the format issues when the generated SARIF report does not follow the standard specified in [10]. We generated the SARIF files for all of the COGNICRYPT test cases¹⁴, including the one used in this report (Listings 16 and 17). The validation of the SARIF format passed.

A threat to validity is that the validator was in beta-testing phase at the time. Thus, in addition, we manually verified the JSON format of our reports according to the SARIF standard. All of our SARIF reports were correct.

13 http://sarifweb.azurewebsites.net

5 CONCLUSION AND FUTURE WORK

In this paper, we explored how to convert the COGNICRYPT error format into the more general SARIF format. After detailing the two formats, we detailed our implementation. In our evaluation, we confirmed the correctness of our converter on the COGNICRYPT test cases. The current implementation of our connector is available online as part of the official COGNICRYPT implementation on GitHub [8]. Since this is an initial prototype, there is still room for improvement. One such improvements is to finish the implementation of the converter to include invocation and logical location information. Another improvement concerns the COGNICRYPT error format, which does not encode as many details as it could. For example call-graph information is available in the analysis and could be encoded in SARIF, but the data is lost through the COGNICRYPT report. The connector can be improved to retrieve the information directly from the analysis. As a follow-up to this work, COGNICRYPT also needs a full support for SASP, since it is now able to export its results in SARIF.

ACKNOWLEDGMENTS

This research was conducted under the supervision of Eric Bodden as part of the Secure Systems Engineering seminar at Paderborn University, organized by Lisa Nguyen Quang Do. It was partially funded by the Heinz Nixdorf Foundation and by the NRW Research Training Group on Human Centered Systems Security (nerd.nrw).

REFERENCES

- [1] [n. d.]. http://sarifweb.azurewebsites.net
- [2] Inc. FireEye. [n. d.]. https://www.fireeye.com/ online, 12. April 2019.
- 3] Micro Focus. [n. d.]. https://www.microfocus.com online, 12. April 2019.
- [4] GrammaTech. 2018. Static Analysis Results: A Format and a Protocol: SARIF & SASP. https://blogs.grammatech.com/ static-analysis-results-a-format-and-a-protocol-sarif-sasp
- [5] Inc. GrammaTech. [n. d.]. https://www.grammatech.com online, 12. April 2019.
 [6] Hewlett Packard Enterprise (HPE). [n. d.]. https://www.hpe.com online, 12. April 2019.
- [7] https://www.microsoft.com. [n. d.]. https://semmle.com online, 12. April 2019.
- [8] Sriteja Kummita. [n. d.]. https://github.com/CROSSINGTUD/CryptoAnalysis/ pull/106 online, 25. January 2019.
- [9] Cryptsoft Pty Ltd. [n. d.]. https://www.cryptsoft.com online, 12. April 2019.
- [10] OASIS. 2018. Static Analysis Results Interchange Format (SARIF) Version 2.0. http://docs.oasis-open.org/sarif/v2.0/csprd01/sarif-v2.0-csprd01.html
- [11] Stefan Krüger, Sarah Nadi, Michael Reif, Karim Ali, Mira Mezini, Eric Bodden, Florian Göpfert, Felix Günther, Christian Weinert, Daniel Demmler, Ram Kamath. 2016. Jumping Through Hoops: Why do Java Developers Struggle With Cryptography APIs? In International Conference for Software Engineering (2016), 935–946.
- [12] Stefan Krüger, Sarah Nadi, Michael Reif, Karim Ali, Mira Mezini, Eric Bodden, Florian Göpfert, Felix Günther, Christian Weinert, Daniel Demmler, Ram Kamath. 2017. CogniCrypt: Supporting Developers in using Cryptography. In International Conference on Automated Software Engineering (2017).
- [13] Semmle. [n. d.]. https://semmle.com online, 12. April 2019.
- [14] CA Technologies. [n. d.]. https://www.ca.com online, 12. April 2019.
- [15] D. Lazar, H. Chen, X. Wang and N. Zeldovich. [n. d.]. Why does cryptographic software fail?: a case study and open problems. *In ACM Asia-Pacific Workshop* on Systems ([n. d.]).

¹⁴ https://github.com/CROSSINGTUD/CryptoAnalysis

A CRYSL RULES

A.1 KeyGenerator

395 i5: init(ranGen); Inits := i1 | i2 | i3 | i4 | i5; 396 397 SPEC javax.crypto.KeyGenerator 378 398 gk: key = generateKey(); 379 OBJECTS 399 int keySize; 380 400 ORDER java.security.spec.AlgorithmParameterSpec params; 381 Gets, Inits?, gk 401 javax.crypto.SecretKey key; 382 402 383 java.lang.String alg; CONSTRAINTS 403 384 java.security.SecureRandom ranGen; alg in {"AES", "HmacSHA224", "HmacSHA256", 404 385 \hookrightarrow "HmacSHA384", "HmacSHA512"}; EVENTS 386 alg in {"AES"} => keySize in {128, 192, 256}; 405 g1: getInstance(alg); 387 406 388 g2: getInstance(alg, _); 407 REQUIRES 389 Gets := g1 | g2; randomized[ranGen]; 408 390 409 i1: init(keySize); 391 410 ENSURES 392 i2: init(keySize, ranGen); generatedKey[key, alg]; 411 i3: init(params); 393

394

i4: init(params, ranGen);