Pressure-induced superconductivity in SnSb₂Te₄

Peng Song^{a,b}, Ryo Matsumoto^{a,b}, Zhufeng Hou^c, Shintaro Adachi^a, Hiroshi Hara^{a,b}, Yoshito Saito^{a,b}, P. B. Castro^{a,b}, Hiroyuki Takeva^a, and Yoshihiko Takano^{a,b}

^aInternational Center for Materials Nanoarchitectonics (MANA),

National Institute for Materials Science, 1-2-1 Sengen, Tsukuba, Ibaraki 305-0047, Japan

^bUniversity of Tsukuba, 1-1-1 Tennodai, Tsukuba, Ibaraki 305-8577, Japan

^cFujian Institute of Research on the Structure of Matter (FJIRSM), Chinese Academy of Sciences,

Fuzhou, 350002 Fujian, People's Republic of China

Abstract

We report the discovery of a new superconductor from phase change materials $SnSb_2Te_4$. Single crystals of $SnSb_2Te_4$ were grown using a conventional melting-growth method. The sample resistance under pressure was measured using an originally designed diamond anvil cell with boron-doped diamond electrodes. The pressure dependence of the resistance has been measured up to 32.6 GPa. The superconducting transition of $SnSb_2Te_4$ appeared at 2.1 K(T_c^{onset}) under 8.1 GPa, which was further increased with applied pressure to a maximum onset transition temperature 7.4K under 32.6 GPa.

Phase change materials (PCMs) are distinguished by their excellent optical and electrical properties and the fast switching between amorphous and crystalline phase and thus are widely used in optics and data storage.^{[11][2]} Most PCMs are composed of group IV, V and VI elements, such as GeSb₂Te₄ and GeSb₂Te₅, and the Fermi level of these compounds at ground states is often located inside the band gap, exhibiting semiconducting properties.^[3] Recently, superconducting properties of these binary or ternary PCMs, such as SnTe^[4], Sb₂Te₃^[5], GeSb₂Te₄^[6] have been found whenever pressure is applied or carriers are introduced. First-principles calculations have shown that the high-pressure phase (Pm-3m) of SnTe is metallic and has a very flat band near the Fermi level^[7], which is favorable to the formation of the cooper pairs.^[8] The superconductivity in Sb₂Te₃ indicates that the crystal structure of the compound remains stable at lower pressure and its superconductivity is topologically related.^[9] Here we focus on the PCM SnSb₂Te₄, which can be considered a mixture of SnTe and Sb₂Te₃, so it is of great interest to check whether this ternary compound would exhibit superconductivity under applied pressure or not. Herein we focus on the pressure-dependent structure and electronic properties under pressure of SnSb₂Te₄.

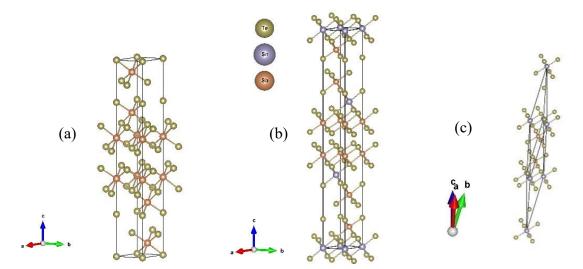


Figure 1(a) parent compound of Sb₂Te₃, (b) crystal structure of SnSb₂Te₄. (c) Primitive cell of SnSb₂Te₄

Figure 1 shows crystal structure of (a) parent compound Sb₂Te₃, (b) of SnSb₂Te₄, (c) of its primitive cell. The figures were drawn using VESTA^[10]. Brown, green yellow, and gray balls represents Sb, Te, and Sn, respectively. SnSb₂Te₄ has a trigonal structure with space group R-3m(lattice constants of a = b = 4.3158 Å and c = 41.6574 Å) at ambient pressure.^{[11][12]} The intermediate layers of Sb₂Te₃ and SnSb₂Te₄ are almost identical, and each Sb atom is coordinated with four Te atoms. The structure difference between SnSb₂Te₄ and Sb₂Te₃ is that the central Te₂ layer in Sb₂Te₃ is replaced by the Te₂-Sn-Te₂ layer in SnSb₂Te₄. This ternary compound is weakly bonded by van der Waals interaction between Te layers.^{[13][14]} By a certain heat treatment, the SnSb₂Te₄ also transform into a NaCl-type FCC structure^[15].

The atomic structure and electronic structure of SnSb₂Te₄ were calculated using the projector augmented wave (PAW) method, as implemented in the Quantum ESPRESSO software package.^{[16][17]} The generalized gradient approximation(GGA) of Perdew-Burke-Erzerhof (PBE)^[18] was used to describe the exchange-correlation functional. The inner 4d-electrons in Sn and Sb are treated as valence electrons. A 10 x 10 x 10 k-grid was employed for the k-point sampling in the first Brillouin zone and the kinetic energy cutoffs for the expansion of electronic wave function was set to 74 Ry. The atomic positions and lattice parameters were relaxed using the Broyden-Fletcher-Goldfard-Shanno(BFGS) algorithm. In the density of states (DOS), a k-mesh size of 20 x 20 x 20 was used. The Crystal Orbital Hamiltonian Population (COHP)^[19] and its energy integral (ICOHP) were used for bonding state analysis, implemented in LOBSTER.^[20]

Figure 2 shows the calculated band structure, density of states (DOS), and COHP of SnSb₂Te₄ at ambient pressure. We also present the band structure of SnSb₂Te₄ (Fig.2(d)) under high pressure of 10 GPa for a comparison. We can see that this compound is a semiconductor with a narrow band-gap

(-0.26 eV obtained by the present GGA-PBE calculations) at the Z point. The energy bands near the top of valence bands and the bottom of conduction bands are both flat, and thus the valence and conduction band edges have high DOS. The orbital-decomposed DOS reveals that the conduction band of SnSb₂Te₄ is mainly composed of Sn-5p, Sb-5p and Te-5p states, and there is also an additional contribution from Te-5s states. The valence bands from -5 eV to -1 eV are mainly contributed by the hybridization between the Sn-(and Sb-) 5p and Te-5p orbitals, while the bands from -1 eV to the valence band maximum (VBM) are contributed by the hybridization between the Sn-(and Sb-) 5p and Te-5p orbitals, while the sn-(and Sb-) 5s states between the Te 5p orbitals. Figure 2(c) shows the calculated -pCOHP for the nearest-neighboring atom pairs of Sn-Te and Sb-Te, in which the positive (negative) of -pCOHP values correspond to the bonding (anti-bonding) characteristics. Therefore, we can see that the Sn-5p (and Sb-5p) and Te-5p orbitals form the bonding states in the energy range from -1 eV to the VBM. The anti-bonding states, which come from the hybridization between the Sn-5p (Sb-5p) and Te-5p, appear in the vicinity of conduction band bottom (CBM).

Compared with the Sb-Te bond length in Sb₂Te₃, the Sn-Te and Sb-Te bond lengths in SnSb₂Te₄ have negligible change (0.02 Å at most). The characteristics of chemical bonding between Sb-Te in two compounds are very similar. It is noted that the energy levels of Sn 5s (5p) are shallower than those of Sb. Therefore, SnSb₂Te₄ has a smaller energy gap than Sb₂Te₃. Figure 2(d) shows the band structure of SnSb₂Te₄ under pressure of 10 GPa. It can be seen that the Fermi level crosses the top valence bands, indicating the pressure-induced a decrease of the band gap of SnSb₂Te₄ and a transition to metallic behavior. As mentioned above, the anti-bonding characteristic appears both in the vicinity of VBM and CBM of SnSb₂Te₄. If the crystal structure does not transform into a different phase under

high pressure, the applied pressure will usually lead to a decrease of bond lengths between atoms. For SnSb₂Te₄, the applied pressure results in the shrinking of Sn-Te and Sb-Te bond lengths and thus the anti-bonding states near the VBM and CBM would both shift toward high energy. This might be the reason why the band gap of SnSb₂Te₄ decreases as the applied high pressure. The similar trend was also found in our previous studies for SnBi₂Se₄^[21], PbBi₂Te₄^[22], and AgIn₅Se₈^[23].

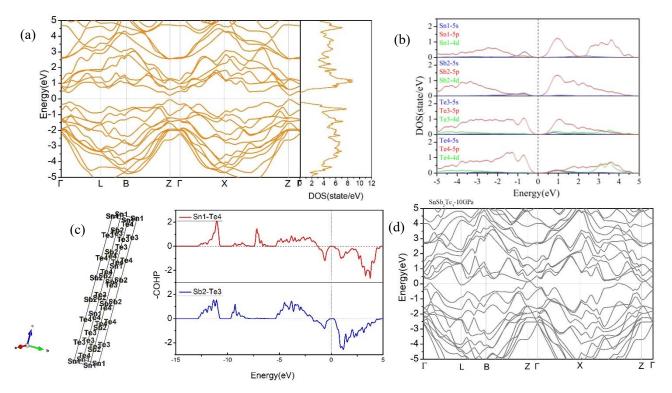
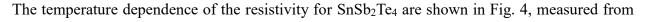


Fig 2. (a) band structure of SnSb₂Te₄ and electron density of state (DOS) of SnSb₂Te₄ (b) projected density of state(PDOS) (c) the calculated crystal orbital Hamilton population for the SnSb₂Te₄ at zero pressure (d) the comparative band structure at 10 GPa

Single crystals of SnSb₂Te₄ were grown using a conventional melting method. Sn (99.9%, powder), Sb (99.99%, powder), Te (99.9%, grain), combined in stoichiometric ratios in an evacuated silica tube. Afterward, the tube was put into a furnace and heated up to 1010K for 10h. The samples were then slowly cooled to 873K at a rate of 9.1 K h⁻¹ and held for 24h. Powder X-ray diffraction was conducted by Mini Flex 600 (Rigaku). Pressure effect was measured by Boron-doped diamond anvil cells (DAC)^[24]. Figure 3 shows the powder XRD pattern of SnSb₂Te₄. The peaks were corresponding to a

R-3m(H) structure of SnSb₂Te₄, with a lattice constant of a=b=4.304(1) Å and c = 41.739(3) Å. Sn Sb and Te are very uniformly distributed in this material. Using EDS to analyze its composition, the ratio of the material was shown as Sn_{1.01}Sb_{1.98}Te₄, which shows good agreements with nominal composition.



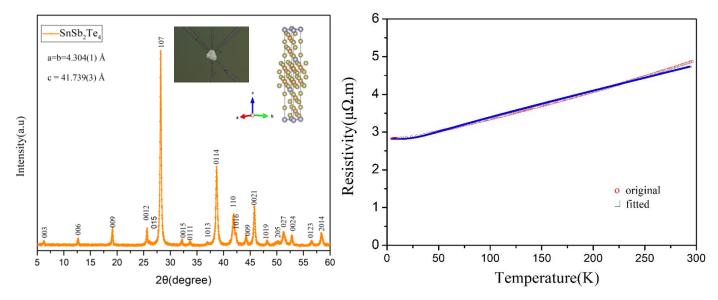


Fig. 3. Room temperature X-ray diffraction patterns Fig. 4. Temperature dependent resistivity of SnSb₂Te₄ of SnSb₂Te₄

4.5K to 296K. Fig. 4 shows the resistivity of SnSb₂Te₄ decreases with decreasing temperature which is in good agreement with metallic behavior. In non-magnetic metals, the temperature dependence of resistivity is mainly derived from electron-phonon interactions ^[25] and can be expressed by Bloch-Gruneissen formula.^[26]

$$\rho(T) = \rho(0) + \alpha_{el-ph} (\frac{T}{\Theta_R})^5 \int_0^{\frac{\Theta_R}{T}} \frac{x^5}{(e^x - 1)(1 - e^{-x})} dx$$

Where $\rho(0)$ is the residual resistivity due to defect scattering and is independent of temperature. Θ_R is the Debye temperature. α_{el-ph} is a constant associated with the electron-phonon coupling constant λ . The blue line of Fig4(a) is the fitted equation from 6K to 200K and the Debye temperature can be obtained close to 320K, which is much larger the Sb₂Te₃($\Theta_R = 200$ K)^[27] and SnTe ($\Theta_R = 165$ K)^[28]. It is known from the BCS theory that the Debye temperature is positively correlated to the critical temperature T_{e} .^[27] Therefore, we have reason to believe that SnSb₂Te₄ can exhibit superconducting properties under pressurized conditions.

Figure 5, shows the transport measurements at low temperature at pressures between 6.3GPa to 32.6GPa. Under these pressures, the relationship between resistance and temperature reveals significant metallic behavior. It is also apparent that superconductivity begins to occur at 8.1 GPa with $T_c^{onset} \sim 2K$ and the zero resistivity was observed at 10.2 GPa with $Tc^{zero} \sim 2.2K$. At a further increase of pressure, in the range between 10.2 and 23 GPa, the superconducting transition temperature increases with increasing pressure, and T_c^{zero} maintains a linear relationship with pressure. Figure 5(c) shows the superconducting phase diagram of the SnSb₂Te₄ single crystal. The resistance begins to drop sharply at 10.2 GPa. Moreover, starting from 10.2 GPa, there is also a linear relationship between resistance and pressure. At 32.6 GPa, the highest critical temperature Tc^{onset} reaches 7.4K.

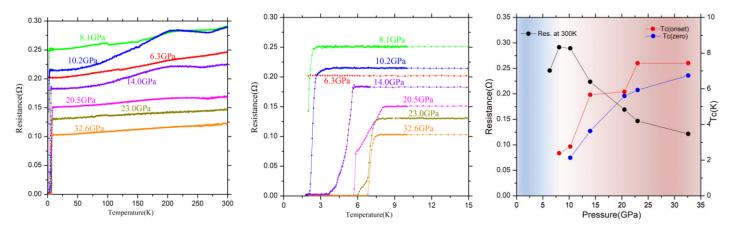


Figure 5(a) temperature dependence of resistance from 2K to 300K (b) temperature dependence of resistance from 2K to 15K (c) superconducting phase diagram

According the context of weaking-coupling Bardeen-Cooper-Schrieffer (BCS) superconductivity theory, $\kappa T_c = \hbar \omega_{ph} e^{-1/\lambda N(Ef)}$, where κ is the Boltzmann constant, $\hbar \omega_{ph}$ is a phonon energy, λ is the electron-phonon coupling constant, and $N(E_f)$ is the density of state at the Fermi level. Therefore, increasing the density of states of the Fermi level contributes to the transition from a normal conductor to a superconductor. We have found that in the case of anti-bonded substances, the energy gap tends to decrease with increasing pressure when the pressure is not large. Since SnSb2Te4 is generally flat near the Fermi level, and an anti-bond state occurs in the bonding region. Therefore, under pressurized conditions, electron-phonon coupling is likely to occur, resulting in superconductivity. Since we did not obtain the XRD data under high pressure, the specific superconducting mechanism of SnSb2Te4 is still unknown.

Conclusion

We study the structure information of $SnSb_2Te_4$ via first-principles calculation. We found that $SnSb_2Te_4$ has anti-bond state at the valence and conduction band edges. We have noticed that many pressure-induced superconductor in our previous studies have this similar characteristics. The $SnSb_2Te_4$ undergoes a superconducting transition with $T_c^{onset} \sim 2K$ when a pressure of 8.1 GPa is applied. With further increase of pressure, the systems reaches a maximum of $T_c^{onset} \sim 7.4$ K, around 32.6 GPa. And the relationship between pressure and Tc did not appear saturated.

Acknowledgements

This work was partly supported by JST CREST Grant No. JPMJCR16Q6, JST-Mirai Program Grant Number JPMJMI17A2, JSPS KAKENHI Grant Number JP17J05926, 19H02177, and the "Materials research by Information Integration" Initiative (MI2I) project of the Support Program for Starting Up Innovation Hub from JST. The computation in this study was performed on Numerical Materials Simulator at NIMS.

Reference

[1] Wuttig, M.; Yamada, N. Phase-Change Materials for Rewriteable Data Storage. Nat. Mater. 2007,

6,824-832.

[2] Raoux, S.; Wełnic, W.; Ielmini, D. Phase Change Materials and Their Application to Nonvolatile Memories. Chem. Rev. 2010, 110, 240–267.

[3] Matsunaga, T.; Kojima, R.; Yamada, N.; Kifune, K.; Kubota, Y.; Tabata, Y.; Takata, M. Single Structure Widely Distributed in a GeTeSb₂Te₃ Pseudobinary System: A Rock Salt Structure is Retained by Intrinsically Containing an Enormous Number of Vacancies within its Crystal. Inorg. Chem. 2006, 45, 2235–2241.

[4] Timofeev, Y.A., Vinogradov, B.V., Yakovlev, E.N., Kapitanov, E.V., & Kuzyan, R.O. (1982).
Superconductivity of stannous telluride at high pressure. Soviet Physics - Solid State, 24(10), 17801781.

[5] Jinggeng Zhao, Haozhe Liu, Lars Ehm, Zhiqiang Chen, Stanislav Sinogeikin, Yusheng Zhao, and
 Genda Gu, Pressure-Induced Disordered Substitution Alloy in Sb₂Te₃ Inorganic Chemistry 2011 50
 (22), 11291-11293

[6] Bar Hen, Samar Layek, Moshe Goldstein, Victor Shelukhin, Mark Shulman, Michael Karpovski, Eran Greenberg, Eran Sterer, Yoram Dagan, Gregory Kh. Rozenberg, and Alexander Palevski Phys. Rev. B 97, 024513

 [7] Dan Zhou, Quan Li, Yanming Ma, Qiliang Cui, and Changfeng Chen, Pressure-Induced Superconductivity in SnTe: A First-Principles Study, The Journal of Physical Chemistry C 2013 117
 (23), 12266-12271

[8] S. Deng, A. Simon and J. Köhler, a "flat/steep band" model for superconductivity, International Journal of Modern Physics B VOL. 19, NO. 01n03

[9] Zhu, J. et al. Superconductivity in topological insulator Sb₂Te₃ induced by pressure. Sci. Rep. 3,

2016 (2013).

[10] K. Momma and F. Izumi, "VESTA 3 for three-dimensional visualization of crystal, volumetric and morphology data," J. Appl. Crystallogr., 44, 1272-1276 (2011).

[11] G. Goncas, T.M. de Pescale, L. Garbato, F. Ledda, F. Meloni, A. Rucci, M. Serra, Electronic and structural properties of the layered SnSb₂Te₄ semiconductor: Ab initio total-energy and Mössbauer spectroscopy study, Journal of Physics and Chemistry of Solids, Volume 53, Issue 6, June 1992, Pages 791-796

[12] T. V. Menshchikova, S. V. Eremeev, and E. V. Chulkov, Electronic structure of SnSb₂Te₄ and PbSb₂Te₄ topological insulators, Applied Surface Science, Volume 267, 15 February 2013, Pages 1-3.
[13] J. L. F. Da Silva, A. Walsh and H. Lee. "Insights into the structure of the stable and metastable (GeTe)m(Sb₂Te₃)n compounds". Phys. Rev. B, vol. 78(22) 224111 (2008).

[14] B. M. Axilrod and E. Teller, Interaction of the van der Waals Type Between Three Atoms, J. Chem.Phys. 11, 299(1943).

[15] Tobias Schäfer, Philipp M. Konze, Jonas D. Huyeng, Volker L. Deringer, Thibault Lesieur, Paul Müller, Markus Morgenstern, Richard Dronskowski, and Matthias Wuttig, Chemistry of Materials 2017 29 (16), 6749-6757

[16] P Giannozzi et al., QUANTUM ESPRESSO: a modular and open-source software project for quantum simulations of materials, J. Phys.: Condens.Matter 21, 395502 (2009)

[17] P. Giannozzi et al., Advanced capabilities for materials modelling with QUANTUM ESPRESSO,

J. Phys.: Condens. Matter 29 465901 (2017)

[18] Perdew J. P. et al., Atoms, molecules, solids, and surfaces: Applications of the generalized gradient approximation for exchange and correlation. Phys. Rev. B: Condens. Matter Mater. Phys. 1992, 46 (11),

6671-6687.

[19] Dronskowski, R.; Bloechl, P. E. Crystal orbital Hamilton populations (COHP): energy-resolved visualization of chemical bonding in solids based on density-functional calculations. J. Phys. Chem. 1993, 97 (33), 8617–8624.

[20] Maintz, S.; Deringer, V. L.; Tchougreeff, A. L.; Dronskowski, R. LOBSTER: A tool to extract chemical bonding from plane-wave based DFT. J. Comput. Chem. 2016, 37 (11), 1030.

[21] R. Matsumoto et al., Two pressure-induced superconducting transitions in SnBi₂Se₄ explored by data-driven materials search: new approach to developing novel functional materials including thermoelectric and superconducting materials, Appl Phys Express. 2018;11:093101.

[22] R. Matsumoto et al., Data-driven exploration of new pressure-induced superconductivity in PbBi₂Te₄, Science and Technology of Advanced Materials, 19:1, 909-916 (2018)

[23] R. Matsumoto et al., Data-driven Exploration of Pressure-Induced Superconductivity in AgIn₅Se₈, arXiv:1902.09770

[24] R. Matsumoto et al., Note: Novel diamond anvil cell for electrical measurements using borondoped metallic diamond electrodes, Rev. Sci. Instrum. 87, 076103 (2016)

[25] J.M.Ziman, Electrons and Phonons, Clarendon Press, Oxford, (1960).

[26] E. H. Sondheimer Alan Herries Wilson, The theory of the transport phenomena in metals203,Proceedings of the Royal Society of London. Series A. Mathematical and Physical Sciences

[27] X. Chen, H. D. Zhou, A. Kiswandhi, I. Miotkowski, Y. P. Chen, P. A. Sharma, A. L. Lima Sharma,

M. A. Hekmaty, D. Smirnov, and Z. Jiang, Thermal expansion coefficients of Bi₂Se₃ and Sb₂Te₃ crystals from 10 K to 270 K. Applied Physics Letters 2011 99:26

[28] Paula Bauer Pereira, Ilya Sergueev, Stéphane Gorsse, Jayaram Dadda, Eckhard Müller, Raphaël

P. Hermann, Lattice dynamics and structure of GeTe, SnTe and PbTe, physica status solidi (b) Volume250Issue 7pp. 1245-1455

[29] Fujita, S., Godoy, S, Theory of High Temperature Superconductivity, Springer Netherlands(2001)