The Entropic Dynamics Approach to the Paradigmatic Quantum Mechanical Phenomena

by

Susan DiFranzo

A dissertation submitted to

the University at Albany, State University of New York in partial fulfillment of the requirements for the degree of Doctor of Philosophy

College of Arts and Sciences
Department of Physics

2018

Abstract

Standard Quantum Mechanics, although successful in terms of calculating and predicting results, is inherently difficult to understand and can suffer from misinterpretation. Entropic Dynamics is an epistemic approach to quantum mechanics based on logical inference. It incorporates the probabilities that naturally arise in situations in which there is missing information. It is the author's opinion that an advantage of this approach is that it provides a clearer mental image with which to picture quantum mechanics. This may provide an alternate means of presenting quantum mechanics to students. After a theory is presented to students, an instructor will then work through the paradigmatic examples that demonstrate the theory. In this thesis, we will be applying Entropic Dynamics to some of those paradigmatic examples. We begin by reviewing probability theory and Bayesian statistics as tools necessary for the development of Entropic Dynamics. We then review the topic of entropy, building from an early thermodynamic interpretation to the informational interpretation used here. The development of Entropic Dynamics involves describing a particle in terms of a probability density, and then following the time evolution of the probability density based on diffusion-like motion and the maximization of entropy. At this point, the review portion of the thesis is complete.

We then move on to applying Entropic Dynamics to several of the paradigmatic examples used to explain quantum mechanics. The first of these is wave packet expansion. The second is interference, which is the basis behind many of the important phenomena in quantum mechanics. The third is the double slit experiment, which provides some interesting insight into the subject of interference. In particular, we look at the way in which minima can occur without a mechanism for destructive interference, since probabilities only add. The idea of probability flow is very apparent at this point in the discussion. The next example is that of the harmonic oscillator. This leads to an interesting insight concerning rotation and angular momentum as it corresponds to the flow of probability. The last example explored is that of entanglement. The discussion begins with a review of EPR, but then comes to the interesting conclusion that many of the problems inherent in the traditional approach to entanglement do not exist in Entropic Dynamics. The last topic covered in this thesis consists of some remarks concerning the state of education research as it pertains to quantum mechanics and the ways in which Entropic Dynamics might address them.

Acknowledgements

I would like to acknowledge the contributions of the faculty and staff of the Physics Department at the University at Albany. Their actions, both academic and administrative, have helped me immensely over the years. I would also like to thank the students with whom I've worked, particularly those in my research group, for conversations, support, and camaraderie. I would also like to thank the members of my research committee for their patience, support, and attention to detail. In particular, I would like to thank Professor Kevin Knuth for the classes that made this work possible. I'd also like to thank Professor Oleg Lunin and Professor Carlo Cafaro for agreeing to be on my committee and for their excellent comments and encouragement. I'd like to especially thank Professor Daniel Robbins for joining the committee at the last minute in my time of need. It is difficult to express my gratitude to my advisor, Professor Ariel Caticha, for the impact he has had on me during my time here. Countless hours of friendly encouragement, patience, and advice from Professor Caticha have made this work possible. And finally, I would like to thank my friends and family for their encouragement and support. I'd like to particularly thank my husband Guy and my sons Dominic and Anthony for their patience and encouragement over the last many years. Without them I would not have been able to make it to this point.

Contents

1	Intr	oducti	on	1
	1.1	Motiva	tion	1
	1.2	The In	formation Approach	3
	1.3	Models	3	4
		1.3.1	Why do we need a model?	4
		1.3.2	Why do we need multiple models?	5
		1.3.3	Why do we need a new model?	7
	1.4	Overvi	ew	8
2	Pro	babilit	y	11
	2.1	Probal	bility theory	12
		2.1.1	Notation	13
		2.1.2	Relations between probabilities	14
		2.1.3	Quantum Probability	17
	2.2	Bayesi	an Statistics	20
		2.2.1	Bayes Theorem	21
		2.2.2	Elementary Examples	21
	2.3	Entrop	y	23
	2.4		ve Entropy	29

3	Ent	ropic I	Dynamics	32
	3.1	The S [*]	tatistical Model	32
		3.1.1	The Microstates	33
		3.1.2	The Motion	33
		3.1.3	The Prior Probability	34
		3.1.4	The Constraints	34
	3.2	Transi	tion Probability	35
	3.3	Entrop	pic Time	37
		3.3.1	The Instant	38
		3.3.2	The Interval	39
		3.3.3	The Direction of Time	39
	3.4	Accum	nulating Changes	41
		3.4.1	The Fokker-Planck Equation	41
		3.4.2	The current and osmotic velocities	45
	3.5	Non-d	issipative diffusion	47
		3.5.1	The Hamiltonian $\widetilde{H}[\rho,\Phi]$	48
		3.5.2	The Functional $F[\rho]$	50
		3.5.3	The Schrödinger Equation	51
		3.5.4	Returning to α'	52
	3.6	Mome	ntum	52
	3.7	Many	Particles	55
		3.7.1	The Microstates	55
		3.7.2	The Constraints	55
		3.7.3	The Transition Probability	56
		3.7.4	The Metric of Configuration Space	57
		3.7.5	The Dynamics	59

4	Wave	Packet	Expansion
---	------	--------	-----------

5	Inte	erferen	ce	67
	5.1	Classi	cal Interference	67
	5.2	Quant	um Interference	68
		5.2.1	The wave function	68
		5.2.2	The measurement problem	69
	5.3	Super	position in Entropic Dynamics	70
		5.3.1	The general case: two wave functions with arbitrary complex amplitudes	71
		5.3.2	Two equally weighted wave functions with complex amplitude $\ . \ . \ .$	74
		5.3.3	Two equally weighted wave functions with real amplitudes \ldots .	75
6	Doι	ıble-Sl	it Interference	77
	6.1	Motiv	ation	77
	6.2	Interp	retations	79
		6.2.1	Copenhagen Interpretation	79
		6.2.2	DeBroglie-Bohm Pilot Wave	79
		6.2.3	Stochastic Mechanics	80
	6.3	The E	Intropic Dynamics Approach	80
		6.3.1	Setup	80
		6.3.2	The one-dimensional wave function	81
		6.3.3	Dynamics	83
		6.3.4	Unequally Weighted Probabilities	88
7	The	e Harn	nonic Oscillator	92
	7.1	The 1	-D Quantum Harmonic Oscillator	92
		7.1.1	The 1-D wave function	92
		7.1.2	Superposition of two 1-D wave functions	94
	7.2	2-D Q	uantum Harmonic Oscillator	98
		7.2.1	The 2-D wave function	98

		7.2.2	Linear superposition of two 2-D wave functions	99
8	Ent	tanglement 10		
	8.1	EPR I	Paradox	107
	8.2	Entan	glement	113
	8.3	Entrop	pic Dynamics	114
9	Ren	narks (on Quantum Physics Education	117
	9.1	Why i	s there so little research on teaching quantum physics?	118
	9.2	Why i	s teaching quantum physics more difficult than other areas of physics?	119
	9.3	Curren	nt Research	120
		9.3.1	University of Sydney, Australia	120
		9.3.2	University of Colorado in Boulder	122
		9.3.3	Kiel University, Germany	124
		9.3.4	University of Maryland	125
		9.3.5	Aarhus University, Denmark	127
	9.4	The C	onsensus	129
		9.4.1	Solutions?	130
		9.4.2	Entropic Dynamics Approach	131
10	0 Conclusion 13		135	

List of Figures

2.1	Possible particle paths for the double slit experiment	18
4.1	Time evolution of the probability density of a single particle in multiples of	
	the characteristic time T (black) shown with the corresponding osmotic flux	
	(red) and the drift flux (green).	65
6.1	The evolution of a double slit probability density as multiples of the charac-	
	teristic time T	83
6.2	The time evolution of a double slit probability density in multiples of the	
	characteristic time T (black) along with the osmotic flux (red) and drift flux	
	(green)	85
6.3	The current flux (blue) and the probability density (black) for the double slit	
	experiment with one minimum isolated	87
6.4	The time evolution of the probability density of an unequally weighted double	
	slit (black) with the current flux (blue)	89
6.5	The time evolution of the probability density (black) with the current flux	
	(blue) of an extremely weighted double slit experiment	90
7.1	The time evolution of the probability density of a one-dimensional harmonic	
	oscillator in terms of the period T.	97

	The probability density for the two dimensional harmonic oscillator described	7.2
	in example 1 as seen from above. The arrows indicate the current flux. The	
101	figure on the right is a view directly down from above	

- 7.3 The probability density of the two dimensional harmonic oscillator described in example 1 as seen from below. The arrows indicate the current flux. The figure on the right is a view directly up from below. 102
- 7.4 The time evolution of the probability density for a two-dimensional harmonic oscillator from example 2. The series of images represent one complete cycle.The arrows represent the current flux superimposed on the probability density. 105

Dedication

To my husband Guy for his patience and support all these years and for his encouragement that helped me believe I could do it.

Chapter 1

Introduction

Physics is to be regarded not so much as the study of something a priori given, but as the development of methods for ordering and surveying human experience. –Niels Bohr

1.1 Motivation

There are two approaches to the study of physics. One states that the laws of physics actually describe nature itself, an ontic interpretation. The other states that the laws of physics are simply tools for processing information about nature, an epistemic interpretation. Most often, it is assumed that physics gives the ontic interpretation. This is often how it is taught and almost always how it is received. The motivation of this work is to examine the way in which well-known phenomena in quantum mechanics can be described using an epistemic approach referred to as Entropic Dynamics (ED). Specifically, we will discuss some of the elementary examples from the point of view of ED. An additional aspect is to discuss the possibility that ED could be a useful pedagogical tool in the instruction of quantum mechanics.

When a subject is taught, we generally start with a presentation of the theory, usually as

a list of rules, laws, theorems, etc. that describe the theory exactly. Except that it doesn't describe it completely. If we stop at that point, the students still have very little, if any, understanding of how the theory is used. At that point, we proceed to work through examples that demonstrate what that theory means. For example, when we introduce linear momentum, we present the definition of momentum in terms of the mathematical expression p = mv and proceed to introduce impulse as the change in momentum, its relationship to force and Newton's 2nd Law, and then to the statement of the conservation of linear momentum including the topic of collisions. The board has been filled with statements that lead to derivations explaining each aspect of the topic of linear momentum. However, if a student was then asked to solve a problem or explain an observed result, few could even get started. Which is why at this point we work through several common examples. While the details of these examples will vary from instructor to instructor, the types of problems do not. A common example problem is that of an object colliding with a surface and the impulse, average force, and time of contact are given or determined using the definition of impulse. Another common problem is the collision. Two objects with known initial velocities collide. Using information about conservation of kinetic energy and momentum, final velocities can be determined. After working through several of these problems, students establish a framework from which they can build an understanding of the subject. This gives them the tools with which to approach new problems. So in essence, these common example problems become part of the theory as it is taught. Likewise, when teaching quantum mechanics, a very similar approach is used. After presenting the wave function, the probability density, superposition, interference, etc. the students are left with a lot of information and definitions, but almost no understanding of the subject. It is then that we work through the common examples: the double-slit experiment for electrons, the quantum harmonic oscillator, the infinite square well, the finite square well and so on. With each example, the definitions and theorems are established in the students' minds in such a way as to build an understanding of the subject of quantum mechanics that can then be applied to new and more difficult situations.

One of the goals here is to demonstrate that the ED approach is useful in presenting quantum mechanics in a way that results in a deeper understanding of the subject. To achieve this, some of the paradigmatic examples, such as wave packet expansion, the double slit experiment, the harmonic oscillator and entanglement, will be revisited using the ED approach.

1.2 The Information Approach

The idea of an information approach to quantum mechanics is not new. In fact, in the early years of development, this was proposed by several of the pioneers in the field. Heisenberg, for example, stated that physics "no longer describes the behavior of elementary particles, but only of our knowledge of their behavior". [Heisenberg (1957)]

In addition to Heisenberg, other early proponents held similar views at times such as Pauli and Bohr. Although they had the idea of describing a quantum mechanical system in terms of information, they did not have the tools necessary to carry it forward; these tools being Bayesian statistics and the method of maximum entropy.

A more recent proponent of this kind of model, Fuchs, states:

The point is that a theory need make no direct reference to reality in order to be successful or to be accurate in some of its predictions. Probability theory is a prime example of that because it is a theory of how to reason best in light of the information we have, regardless of the origin of that information. Quantum theory shares more of this flavor than any other physical theory. Significant pieces of its structure could just as well be called 'laws of thought' as 'laws of physics'. [Fuchs (2002)]

1.3 Models

1.3.1 Why do we need a model?

In order to make an unfamiliar or complex concept easier to grasp, analogies are often employed to convey important aspects in terms of the familiar. Instructors in all fields of study, from the sciences to language and philosophy, employ this kind of an approach. For example, a history professor might describe the relationship between an imperialistic country and it's colonies by likening it to a parent-child relationship. This conveys a somewhat abstract idea into terms that the student can picture by using an everyday example.

In the sciences, models serve a similar purpose. They provide a framework of ideas and equations that allow us to organize our thoughts and observations and enable us to make predictions. However, we should be careful not to confuse a particular model with nature itself. [Schrödinger (1935b)]

One simple example of this is the water pipe model in teaching the subject of electric current. Current, the flow of charge through a conductor, can be pictured as similar to the flow of water through a pipe. If the pipe has one end higher than the other, or if there is a water pump attached, the water will be pushed through the water pipe as a result. This is analogous to voltage across a conductor that supplies the 'push' on the electrons. And likewise, from experience, we know that a longer pipe makes it more difficult for water to flow through. Playing with drinking straws as a child teaches us this. Also, we know from experience that a wider pipe allows more water to flow through. These correspond well to resistance in a conductor.

In addition to using the familiar, we can also have a model that employs a mental picture that is simple to describe a concept that is abstract. An example of this is the electric field. We usually describe the electric field as something that fills the space around a charged particle. This does not mean something is actually there. This is a simple construct that allows us to describe what we observe and make predictions about the behavior of charged particles. Even the idea of charge is a construct to differentiate between objects that behave in two different ways, either attraction or repulsion. There is nothing particularly 'positive' about a proton any more than there is anything 'negative' about an electron. They simply behave oppositely from each other in certain situations. The terms were chosen arbitrarily. But by assigning these properties to charges, we develop a means by which we can picture and describe what is happening when two charges interact.

Another example is the Bohr model. Since the early 1800's, the spectral lines of elements have been useful in determining chemical composition. However, those early scientists in the field had no idea why the spectral lines appeared. Balmer went so far as to propose an equation, based solely on observation, that correctly determined the wavelengths of the visible lines of hydrogen. However, it wasn't until the Bohr model was proposed that Balmer's equation made sense. Picturing the atom as consisting of a nucleus being orbited by electrons in stationary energy states, characterized by orbits, provided a more useful way of thinking about the atom. As the electrons transitioned from one energy state to another, they either absorbed or emitted photons with energies exactly those necessary to make the transition. In the case of hydrogen, the visible lines result from transitions from higher energy levels into the second energy level. As a result, the non-visible lines of hydrogen were correctly predicted. Although the Bohr model is no longer how the atom is envisioned, it is still a very useful model. This is why it continues to be taught in our universities. It's not just for the historical insight, but because it does allow an initial means of wrapping our brains around a complicated idea.

1.3.2 Why do we need multiple models?

In physics there are often multiple models that can be used to describe the same phenomenon. This in itself suggests that the laws of physics deal with information, not with reality. But the fact that we use multiple models is a strength. They provide different insights and different ways of thinking about the world around us. It does not necessarily mean that one of the models is true. It just means that it is useful, much like a map is useful even when not an accurate representation. It is often the case that a particular model does not work in all possible situations.

A good example of this is the study of gravity. Newton's Universal Law of Gravitation is useful for describing the motion of objects falling toward the surface of Earth or planets orbiting the Sun. For nearly all situations we encounter in our daily lives it gives very accurate results. In this theory, gravity is described as a force that acts between objects with mass. The origin of the force is not addressed, but then it doesn't need to be. The equations accomplish their intended use; allowing us to make predictions of future behavior. However, it does not work well for objects in more extreme situations, such as in close proximity to a star or black hole. General Relativity is, however, useful in these situations. In this theory, there are no forces. There is a construct called space-time, and mass and energy can warp this space-time. As objects travel through space, they follow the curvature of space-time, resulting in curved paths as they pass near large masses, such as planets and stars. Therefore, an object traveling toward the sun doesn't fall in to it because of a gravitational force, but rather the sun has warped space-time resulting in the object simply following the curvature down in to the star. The problem is that General Relativity is much more difficult mathematically. Both models have their applications. General Relativity would not be used to calculate the trajectory of a soccer ball kicked down a playing field, it would be unnecessarily complicated. Likewise, Newtonian gravity would not be used to plot the path of an object as it passes near a black hole, the result would be wildly incorrect. An additional benefit is that the two theories provide a different way of looking at the same phenomenon. In Newtonian gravity, we use the idea that there is a property inherent in mass that results in a force between masses. We picture a gravitational field that is generated by any body with mass that then affects other masses. General Relativity on the other hand eliminates the need for a gravitational force or field. It is usually visualized (in twodimensions) by picturing a rubber sheet with a bowling ball sitting in the middle. If we then roll a marble across the sheet, it rolls around the curve and, depending on its speed, may roll to the bottom of the indentation and reach the bowling ball. This is a flawed model, but it does provide a useful mental picture for something that is difficult to visualize. Therefore, we have two different mental pictures of the gravitational effect.

The point is this; any model will have its strong points and weak points. When given a choice, it is important to choose the model that is most appropriate and useful for the purpose for which it is being used. But more importantly, each model allows us another viewpoint from which to view the universe around us and in so doing provides a deeper understanding. The success of a model depends on several pragmatic aspects including empirical adequacy, computability, visualizability, explanatory power and generalizability. These are the very reasons we use models.

1.3.3 Why do we need a new model?

Quantum theory is one of the most successful and useful theories that has been developed. It allows for the description of many phenomena that classical physics fails to explain. However, its development was based not on earlier classical foundations, but rather on empirical results. Unlike most areas of classical physics before this, which started with established theories which then were built upon and tested, quantum theory arose from trying to quantify the results of experiments. As a result, the underlying interpretation of what it means is still open for debate. There are many competing interpretations that have been proposed and explored. A short list of some of the more prominent include the Copenhagen Interpretation, Bohm's Pilot Wave Theory, Many Worlds, and Nelson's Stochastic Mechanics. All have at their core the basic tenets that allow it to be used for calculations. The way that they differ is in defining what those calculations mean. When a measurement is made, are we creating the value or are we simply uncovering what was already there? Is an electron delocalized, or does it have a particular position? Does the electron interfere with itself? These and many more questions are at the heart of the debate over interpretation. The Copenhagen Interpretation (CI) is the most accepted interpretation and is the theory referred to here as standard quantum mechanics (SQM). As we shall see later, ED is not intended to replace SQM as a means of making calculations. The primary goal is to develop a theory that allows a simpler and clearer means of understanding quantum mechanical phenomena.

The hope is that clarifying the basic conceptual issues will allow progress in basic research and will also make the subject easier to teach. This approach has already demonstrated its usefulness in describing the uncertainty principle, the measurement problem, momentum, spin, as well as other topics in both classical and quantum mechanics.

[Bartolomeo and Caticha (2015), Caticha (2014), Caticha (2015b),

Caticha and Cafaro (2007), Nawaz and Caticha (2012), Cafaro *et al.* (2006), Ipek and Caticha (2015), Nawaz *et al.* (2016), Vanslette and Caticha (2017), Vanslette (2017), Carrara and Caticha (2017)]

1.4 Overview

It is the opinion of the author that ED provides clearer insight into the inferential processes taking place. To explore this, we will first present the theory and then look at some of the well known quantum mechanical phenomena and examine the way in which this theory addresses them.

Before discussing ED itself, we want to first lay the groundwork. Many of the topics necessary for this background might be considered to be elementary, but in actuality many of these concepts remain controversial. Caticha (2015a) Therefore, in chapter 2, a description of Bayesian statistics and the concepts of probability and probability theory are presented as a prelude to the theory itself. This includes a look at the historic development of entropy and relative entropy as preparation for the development of ED in the following chapter.

In chapter 3, the development continues with a basic description of Entropic Dynamics. It begins with establishing a statistical manifold on which a single particle resides. Assuming that the particle moves, a transition probability is determined that describes the paths the particle is likely to follow based on diffusion-like motion and the maximization of entropy. Key components of this chapter are the derivation of Schrodinger's equation and the derivation of Hamilton's equations for the probability density and phase that appear in the wave function. The theory will then be extended to the more general many particles case.

In chapter 4 we will apply the concepts developed in the previous chapter to the free particle. Starting with a simple Gaussian distribution, the dynamics of the system will be determined and the time evolution will be described. This will allow a comparison to the results of wave packet expansion as addressed in standard quantum mechanics. Although the results are consistent, the interpretation of the results are quite different from standard quantum mechanics.

In chapter 5, we examine the phenomenon of quantum interference, which is integral to many quantum phenomena, some of which will reappear in subsequent chapters. In ED the explanation is quite different. Conventional interference is due to the addition and subtraction of the amplitudes of the component waves. In ED, rather than waves, we are describing probabilities and their time evolution. However, there is neither addition nor subtraction of probabilities. The results, which are consistent with standard quantum mechanics, lead to an interesting explanation in terms of the 'flow' of probability from one region to another.

In chapter 6, the general ideas developed in chapter 5 are applied to the specific case of the double slit experiment. The chapter begins with defining the set-up of the experiment, which consists of two slits described by Gaussian distributions. The system, which consists of the superposition of the two wave functions, is then time-evolved to observe the way in which the probability distribution changes with time. The result is that ED produces the same interference pattern as standard quantum mechanics.

In chapter 7, the harmonic oscillator is addressed. We begin with the known wave functions for the ground state and the first excited state of the harmonic oscillator. The superposition of two states based on those wave functions and the resulting dynamics of the system are observed and compared to the corresponding results from standard quantum mechanics. Specific examples for one-dimensional and two-dimensional cases are explored.

In chapter 8, the phenomenon of entanglement is discussed. The chapter begins with a presentation of the EPR paper and the way it is addressed in standard quantum mechanics. The ED approach to an entangled system and its answer to the questions raised by EPR is then presented.

In chapter 9, the pedagogical aspects of ED will be discussed. The chapter begins with a discussion of the difficulties and challenges in carrying out research on the teaching of quantum mechanics. Next, some of the current research concerning the teaching of quantum mechanics at the university level will be discussed. It is the hope that many of the common difficulties inherent in teaching quantum mechanics can be addressed using an approach based on ED.

Finally, in chapter 10, these topics will be summarized and conclusions presented concerning the effectiveness of using ED to convey a clearer and more thorough understanding of quantum phenomena.

Chapter 2

Probability

Probability theory is nothing but Common Sense reduced to calculation.

-Pierre-Simon LaPlace

Inference is the process of drawing conclusions from available information. If we do not have enough information to reach a definite conclusion we use inductive inference. A basic fact of life is that we have limited information about the world around us. Therefore the best that we can do, as long as we are being honest, is to express the results in terms of probability.

Picture it as if we are looking at the world through a clouded glass and trying to reconstruct what is on the other side based on the limited information that passes through the glass. Not all of the light gets through, and what does is distorted. But over time we can develop a model that describes what we see. We can do something to the system, such as apply some kind of a stimulus, and observe what happens. Through repeated trials, we can come to predict what will be observed. This does not mean that we know what is actually on the other side, nor is it necessary. The goal has been accomplished. We have developed a model that allows us to make predictions and describe that world as we *can* see it.

Like this analogy, our observations about the world around us are limited to things that we can measure, and we are limited in what we can measure. It can be argued that the only measurement that can be made is position ¹ and all other quantities are derived from these position measurements. Regardless, we will always be lacking information, and what information we do gather always has some uncertainty associated with it. Therefore, the tools used must be those of probability theory and entropic inference. [Caticha (2015a), Cox (1961), Jaynes (2003)]

2.1 Probability theory

To begin, it is important to establish what is meant by the term probability. It is a word often used in every day language. But a look at many statements that we come across daily, that are supposedly based on probability, indicate a poor understanding of its meaning and its use. The following material in this chapter is based largely on [Cox (1946), Cox (1961), Caticha (2015a), and Jaynes (2003)].

The type of probability that people are most familiar with is the frequentist definition. This interpretation of probability has to do with measurements performed on a large number of identical systems or a large number of repeated trials on a single system. This method works well for rolling dice or tossing coins. But the most interesting and useful problems rarely behave like this. Either it is a unique event and cannot be repeated numerous times, or it is not possible to produce multiple identical systems.² We need a different type of probability to solve the types of problems we are most interested in exploring.

Like the frequentist view, this type of probability serves as a way to assign a likelihood that a particular statement is true. However, in the absence of multiple trials, we rely on information that is known about the situation. In essence, we are making a statement about the extent to which we should believe a statement is true based on the information we have. Probability can then be described as the degree of rational belief or the degree of confidence.

An important distinction needs to be stated here. A common complaint about this

 $^{^{1}}$ Or at least detection within a small region determined by the limiting precision of the detector.

²And what is meant by identical systems? What is meant by random trials? And how many trials are necessary? There are problems inherent in this approach even from the frequentist viewpoint.

statement comes from an unfortunate association between the word 'belief' and the idea of putting faith in something without evidence. The stipulation here is that this is a 'rational' belief. It must be the result of a consistent application of a set of principles. In other words, it is a conclusion based purely on an objective and logical evaluation of the given information. And unlike faith-based belief, rational beliefs are meant to be updated and revised.

2.1.1 Notation

Before moving forward, it is useful to review the notation and axioms for defining and manipulating probabilities. This will allow a clear and concise means of expressing and quantifying the probabilities under consideration.

We define a proposition a as a statement that can be either true or false. This proposition has a negation: \tilde{a} (not a). If a is true, then \tilde{a} is false and vice versa. We can also connect two statements, a and b for example, using the Boolean logic arguments AND and OR. The conjunction $a \wedge b$, read "a and b", is only true if both a is true and b is true. Likewise, the disjunction $a \vee b$, read "a or b", is true if either a is true or b is true or both are true. The disjunction is only false if both a is false and b is false.

For the purposes of this work, we are concerned with conditional probabilities. These probabilities will be indicated by the notation p(a|b). This is read "the probability that ais true given that b is true". In this way we attempt to quantify the degree of belief in a statement. To make this assessment more convenient, we will adopt the convention that a true statement has a probability of 1, and a false statement has a probability of 0. The higher the value, the greater the confidence that the statement is true. The determined probability of the statement will be somewhere between these two extremes. The probabilities of different statements can then be ranked, which allows the probabilities to be useful in calculations.[Cox (1961)]

2.1.2 Relations between probabilities

Of importance to this discussion is the way in which belief about the truth of individual statements affects the belief about an overall statement. Cox proposed two axioms that allow us to describe relationships between probabilities. [Baierlein (1971), Cox (1946)].

The first axiom has to do with a statement a and its negation \tilde{a} . It makes intuitive sense that the more I believe statement a to be true, the less I believe its negation \tilde{a} to be true. If further information results in a decrease in the probability that a is true, the probability that \tilde{a} is true should increase correspondingly. As a simple example, suppose that a parent is concerned about a baseball game being cancelled the following afternoon due to rain. After checking the weather forecast and seeing that no rain is expected, the parent would assign a high probability to the game occurring and a low probability to the game being cancelled. However, waking up to storm clouds the next morning might result in the parent changing those probabilities, decreasing that of the game going on and increasing that of the game being rained out. If it were to then start raining around noon, the parent would most likely adjust again, changing the probability of the game occurring to a low value and changing the probability of the game being cancelled to a high value. Therefore, the two statements are intimately linked. This is expressed by

$$p(\tilde{a}|b) = f[p(a|b)] \tag{2.1}$$

where f is a function that describes this relationship. To determine the specific function f, we turn to the relation $\tilde{\tilde{a}} = a$, which corresponds to saying that the negation of \tilde{a} is equivalent to a. This allows us to write

$$p(\widetilde{\widetilde{a}}|b) = f[p(\widetilde{a}|b)] = f[f[p(a|b)]]$$

which requires that

$$p(a|b) = f[f[p(a|b)]]$$

in order to be consistent. This provides a constraint on the function f.

Cox's second axiom pertains to the relationship between statements that appear in the conjunction. Suppose that we are given information that a statement c is true. We want to determine if the conjunction of a and b is true based on the given information. This would be written $p(a \wedge b|c)$ and would be read "the probability that 'a and b' is true, given that c is true". As a simple example, let us return to the baseball game. It turns out that the game is not cancelled and the parent is now watching the game. Being the gambling sort, he decides to make a bet with another parent that his child's team will win and that they will win by at least 6 points. To calculate the probability, the first step is to calculate the probability that the team scores at least 6 more runs than the other team. In terms of our notation, the first step in determining the truth value of the total statement is to determine if a is true. If it is false, then we need go no further. The statement is already false and any further information about b is moot. If instead we determine that a is true, then we need to determine if b is also true. This axiom can be expressed as

$$p(a \wedge b|c) = p(ab|c) = g[p(a|c)p(b|ac)]$$

$$(2.2)$$

where $a \wedge b$ can be written as the product ab and g is a function that describes the relationship between the total probability and the component probabilities. The function g can be determined by maintaining that relations between probabilities are consistent with relations between statements and by applying the convenient numerical scale given earlier. The result of this is the Product Rule [Cox (1946)]

$$p(ab|c) = p(a|c)p(b|ac).$$
(2.3)

In other words, the probability of a and b being true given c is equal to the probability of a being true given c times the probability of b being true given that a and c are true. [Cox (1946), Baierlein (1971)]

These two axioms are all that is required to build a probability theory. The rest of the theory arises as the result of these two statements. The remaining relationship of interest is that of the disjunction of a and b; $p(a \vee b|c)$. This would read, "the probability that a or b are true given that c is true". Again, the first step is to determine if a is true. If a is true we need go no further. The disjunction is already true. If a is false, we must then determine the truth value of b. The disjunction will be true if either or both statements a and b are true. This relationship can be written using the Sum Rule:

$$p(a \lor b|c) = p(a+b|c) = p(a|c) + p(b|c) - p(ab|c)$$
(2.4)

where $a \lor b$ can be written as the sum a + b. In other words, the probability of a or b being true given that c is true is equal to the probability of a being true plus the probability of bbeing true minus the probability that they are both true. The subtracted term is necessary to avoid over-counting. [Cox (1946)]

Using this, the relationship between a statement and its negation can be expressed [Cox (1946)] as

$$p(a \vee \widetilde{a}|b) = p(a + \widetilde{a}|b) = p(a|b) + p(\widetilde{a}|b) - p(a\widetilde{a}|b).$$

Since a statement and its negation can not be simultaneously true, and using the scale that a false statement has a value of 0 and a true statement has a value of 1, the relationship can be expressed as

$$p(a|b) + p(\tilde{a}|b) = 1.$$
 (2.5)

2.1.3 Quantum Probability

Probabilities are ubiquitous throughout quantum mechanics. They are an essential aspect of any calculations. However, it has been argued that classical probability theory is not consistent with quantum mechanics, therefore a new type of probability theory is required. This is not necessary. It has been shown that classical probabilities are appropriate to apply to quantum mechanics. [Koopman (1955), Caticha (2015a)] Below is the discussion as it appears in [Caticha (2015a)]

To demonstrate this, we will apply the notation described above to a well known effect, the double slit experiment. This topic will be addressed in much more detail at a later point, but a brief look at it here is useful as an example.

First, it is important to define the situation and establish our definitions. There are two slits, A and B, in a barrier. A particle is emitted at some point s, goes through one of the slits, and is then detected at some point x on a screen. The definitions used are:

- $s \implies$ particle is emitted
- $A \Longrightarrow$ slit A is open
- $\widetilde{A} \Longrightarrow$ slit A is not open
- $B \Longrightarrow$ slit B is open
- $\widetilde{B} \Longrightarrow$ slit B is not open
- $\alpha \implies$ particle passes through slit A
- $\beta \implies$ particle passes through slit B
- $x \implies$ particle is detected at x

In Figure 2.1, some of the possible paths for the particle are illustrated. The particle leaves the point s at which it is emitted and continues until it encounters the barrier containing the slits. Some paths that the particle can take will result in it hitting the barrier and some paths will result in the particle passing through slit A or slit B. Once the particle has passed through one of the slits, there are many possible paths it can take. Some of these paths will result in the particle being detected at x. The probability of the particle passing through

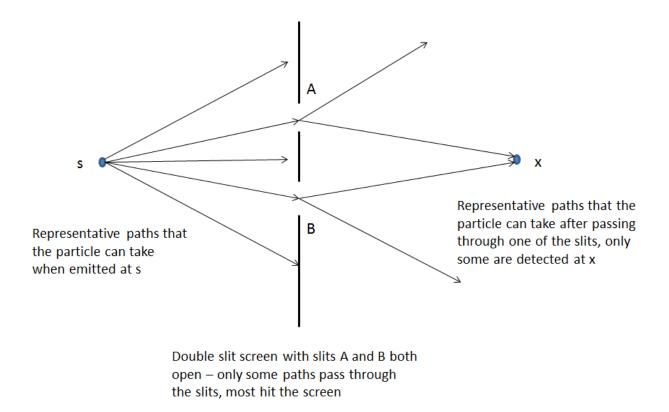


Figure 2.1: Possible particle paths for the double slit experiment.

one of the slits (assuming both slits are open) and then being detected at x can be expressed using the sum rule, eq. 2.4.

$$p((\alpha \lor \beta) \land x | s \land A \land B)$$

= $p(\alpha \land x | s \land A \land B) + p(\beta \land x | s \land A \land B) - p(\alpha \land \beta \land x | s \land A \land B)$ (2.6)

In other words, it is the probability of passing through slit A and reaching x, plus the probability of passing through slit B and reaching x, minus the probability of passing through both slits and reaching x. However, the last term expresses the probability that the particle goes through both slits, which is not possible. We are describing a particle that has a definite, though unknown, position, and therefore it cannot be in two places simultaneously. We can express this as

$$p(\alpha \land \beta \land x | s \land A \land B) = 0$$

and thus eliminate it from the equation. Therefore, eq. 2.6 can then be written as

$$p((\alpha \lor \beta) \land x | s \land A \land B) = p(\alpha \land x | s \land A \land B) + p(\beta \land x | s \land A \land B).$$

Using the product rule, eq. 2.3, we can express the left side of eq. 2.6 as

$$p((\alpha \lor \beta) \land x | s \land A \land B) = p(x | s \land A \land B) \ p(\alpha \lor \beta | x \land s \land A \land B).$$

$$(2.7)$$

In other words, it is the product of the probability of reaching x and the probability of it passing through one of the slits given that it reached x. However, in order for the particle to have been emitted and reach x, it must have gone through one of the slits to get there. Therefore, we can state that

$$p(\alpha \lor \beta | x \land s \land A \land B) = 1.$$

Therefore, eq 2.7 can be written

$$p(x|s \wedge A \wedge B) = p(\alpha \wedge x|s \wedge A \wedge B) + p(\beta \wedge x|s \wedge A \wedge B).$$
(2.8)

This result simply consists of the application of probability theory.

To compare this result with standard quantum mechanics, we start with

$$|\psi_{ab}|^2 = |\psi_a + \psi_b|^2 \neq |\psi_a|^2 + |\psi_b|^2$$

which can be written in terms of probabilities as

$$p_{ab} \neq p_a + p_b. \tag{2.9}$$

A more explicit way to express eq. 2.9 is

$$p(x|s \land A \land B) \neq p(\alpha \land x|s \land A \land B) + p(\beta \land x|s \land A \land B)$$
(2.10)

which is clearly not equivalent to eq. 2.8. However, they are not in contradiction. The two equations, 2.8 and 2.9, describe different probabilities.

According to classical mechanics,

$$p(x|s \wedge A \wedge B \wedge \alpha) = p(x|s \wedge A \wedge B \wedge \alpha).$$

If the particle passes through slit A and is detected at x, then it doesn't matter whether or not slit B was open. However, this is not a true statement in quantum mechanics. The probability when slit B is closed is not the same as the probability when slit B is open and the particle goes through slit A.

The reason that these probability statements differ is not the result of wrong probability theory. It is due to the non-local effects characteristic of quantum mechanics. We are stating that changes elsewhere will have an effect on the particle's behavior. This in itself demonstrates a deviation from classical physics. The probabilities in quantum mechanics can be counterintuitive since they reflect non-local effects, but they are consistent with the rules of classical probability theory.

2.2 Bayesian Statistics

In order to be useful, the statistical tool we use must allow two things. First, it must provide a way to describe a system in which we have only partial information. This is accomplished through the introduction of probabilities. Second, it must allow a means by which we can update our description when new information is obtained. This is accomplished through the use of relative entropy. [Caticha (2015a)]

2.2.1 Bayes Theorem

In entropic dynamics we will use Bayesian probabilities. Bayesian statistics is based on a theory first proposed by the Reverend Thomas Bayes in the mid-1700's during a time of great interest in probability problems, particularly inverse probability problems. It was later stated formally by Laplace. The most common statement of Bayes' Theorem is

$$P(A|B) = P(A)\frac{P(B|A)}{P(B)}$$

where:

P(A|B) is the posterior probability, or the probability of A being true given that B is true.

P(B|A) is the likelihood, or the degree of belief in B given that A is true.

P(A) is the prior probability, or the initial degree of belief in A.

P(B) is the probability of B being true without any consideration of A.

2.2.2 Elementary Examples

Let us look at a couple of simple examples to demonstrate the strengths of this approach.

Suppose you are given a picture of someone, somewhere in the world, that has blue eyes and you want to determine the chance that the person is German. This is a relatively easy calculation to make using Bayes Theorem. We will use the symbol B for the occurrence of blue eyes and G the occurrence of being German.

P(B|G) is the probability of having blue eyes if you are German. A simple search into national statistics for Germany places this at 53%.

P(G) is the probability of being German. A search of world statistics gives this to be about 1.14%.

P(B) is the probability of having blue eyes. Again, statistics for eye color distribution

give this value to be about 8%. Plugging these quantities into Bayes theorem:

$$P(G|B) = P(G)\frac{P(B|G)}{P(B)} = (0.0114)\frac{(0.53)}{0.08} = 0.075 = 7.5\%$$

If the person has blue eyes, then there is an 7.5% chance that they are also German.

Notice that in this example the quantities on the right side were simple values to find; in this case just a quick search of population statistics. The quantity on the left is difficult to determine directly. This is one way in which this can be a powerful tool. However, it does rely on making appropriate choices for the prior probabilities and the likelihoods. For example, if we had been told that the person was somewhere in Europe, that is an additional piece of information that might change our selection of the prior.

Note that the two quantities P(G|B) and P(B|G) are not the same thing. This is one of the most common mistakes people make when discussing statistics. The probability of being German if you have blue eyes is not the same as the probability of having blue eyes if you're German. In this particular example, the difference is obvious. In many cases, however, it is more difficult to make the distinction. For example, a particular medical test may state that it is 99% accurate. This statement means that if the condition is present, then the test will give a positive result 99% of the time. This is not the same as the statement that if the test gives a positive result, then there is a 99% chance that the condition is present. That, however, is the mistaken assumption that most people make.

The actual result can be found by carrying out the appropriate calculation. Let us suppose that the test is to determine the presence of a rare disease that afflicts 1 out of every 2000 people. We can write our probabilities using the symbols D for the occurrence of the disease, ND for not having the disease, and T for a positive test result. The probabilities would then be written:

P(T|D) is the probability of testing positive if you have the disease, which is 99%.

P(D) is the probability of having the disease, which is 1/2000 or 0.05%.

P(T) is the probability of having a positive test result. This will be the sum of two groups; the positive tests for people with the disease and positive tests for people without the disease.

 $P\left(T\right)=P\left(T|D\right)P\left(D\right)+P\left(T|ND\right)P\left(ND\right)=(0.99)(0.0005)+(0.01)(0.9995)=0.0105$ or 1.05 %

Plugging these probabilities into Bayes' Theorem

$$P(D|T) = \frac{P(T|D) P(D)}{P(T)} = \frac{(0.99) (0.0005)}{0.0105} = 0.047 = 4.7\%.$$

This means that if you receive a positive test result in this instance, you only have a 4.7% chance of actually having the disease. This is a very counterintuitive result. The reason for the confusion is that people don't take into account the large number of false positives due to the large population of people without the disease. This is the reason that doctors generally do not admister diagnostic tests just because a patient wants one, but rather look for additional information that might indicate a problem first.

These examples demonstrate the usefulness of Bayes Theorem when working with situations in which we are missing information. However, we need a means of quantifying missing information. The means to do this lies in the use of entropy. Before exploring its role in the dynamics of the probability distribution, we will examine the development of the subject of entropy and its evolution as a tool for handling probabilities.

2.3 Entropy

Entropy is a term originally introduced through the study of thermodynamics in the mid-19th century largely through the work of Carnot, Kelvin, and Clausius. It was used to describe the loss of 'useful energy' in thermodynamic processes and is the basis of the 2nd Law of Thermodynamics.

A statistical definition of entropy was then developed through the work of Maxwell,

Gibbs, and Boltzmann. Based on the kinetic theory of gases, it was reasonable to describe macroscopic properties, such as temperature and pressure, in terms of the motions of the constituent particles. However, it would be impractical (if not impossible) to measure the position and momentum of each particle to perform a purely mechanical analysis. It was found to be useful to describe the macroscopic properties in terms of distributions over large populations of particles.

The particle velocities in a large sample of gas, for example, will form a distribution that depends on the temperature of the sample. This distribution determines the macrostate of the system, the properties that can be measured at the macroscopic scale, such as pressure. However, there are many configurations of particles that can result in the same macrostate. These are referred to as the microstates of the system. The quantity of interest from a probabilistic viewpoint is the frequency of each macrostate, or the number of microstates in each macrostate. This allows a statement about the likelihood that a particular macrostate will occur. The more configurations that result in that same macrostate, the more likely it is to occur. This then allows a description of entropy in terms of probabilities, as seen in Boltzmann's equation for entropy:

$$S = k \log W \tag{2.11}$$

where S is the symbol for entropy, W is the frequency of the macrostate, and k is a proportionality constant known as Boltzmann's constant. It is here that the connection between entropy and information becomes apparent. If we know the exact configuration of the system, the position and momentum of each particle, then there is no missing information and the entropy, as calculated by eq. 2.11, is zero. Likewise, the more ways in which the macrostate can be generated, and therefore the less information we have about the actual configuration, the greater the entropy.

However, Entropic Dynamics is not thermodynamics. This is not a sample of particles in an ideal gas. The system under consideration is a particle (or particles) about which we have some information, either known or assumed, but about which we are missing information. Therefore, a definition of entropy is needed that specifically addresses information.

An information approach to entropy was first proposed by Shannon in the 1940s and later expanded upon by Jaynes. The original development was not an attempt to describe entropy, but rather a means of describing information transmission and loss. Similarities between thermodynamic entropy and information entropy were noticed, but generally dismissed as coincidental. Jaynes made the connection that both types of entropy involve systems characterized by missing information. They were not only mathematically similar but conceptually the same. [Shannon (1948), Jaynes (1957), Jaynes (2003)]

To determine an information description of entropy, let us propose a discrete set of states that are mutually exclusive and that completely describe the system of interest. The associated, and unknown, probabilities for the states are designated as p_i . These probabilities can be assigned based on available information. It may be that quite a lot of information is known about the system, therefore the probability distribution would be highly peaked and the missing information small. If there is little available information concerning the probability of each state, then the probability distribution would consist of a broad peak, corresponding to a large amount of missing information. Likewise if there is no available information that would lead us to believe that one state is favored over any other, we would assign the uniform distribution. In order to quantify the amount of missing information, we need a function that depends on the probabilities p_i , and is large when the amount of missing information is large, and small when the amount of missing information is small.

According to Shannon, the amount of missing information S must satisfy three axioms. [Shannon (1948)]

Axiom 1:

S is a real continuous function depending only on the probabilities p_i ,

$$S[p] = S(p_1, \dots p_n).$$
(2.12)

This assumption is reasonable based on what we know of probabilities.

Axiom 2:

If all p_i 's are equal, $p_i = 1/n$

$$S[p] = S(1/n, 1/n...1/n) = F(n).$$
(2.13)

The missing information can be expressed as a function F(n) that is monotonically increasing in n. It is reasonable that the amount of missing information is greater when there are a lot of possible states rather than a few.

Axiom 3:

S[p] is the amount of missing information. This means it is the amount of additional information needed to know the actual state of the system. This information can be gained all at once, or in smaller groups. Additionally, the order the information is gained should have no effect on the result. Let us state that the missing information is divided into Ngroups labeled by g=1...N. The probability that the system is found in group g is

$$P_g = \sum_{i \in g} p_i.$$

The probability that the system is in state i, given that it is in group g, can be written

$$p_{i|g} = p_i / P_g.$$

The information gained can be found by determining the information gained when the group g is determined $S_G[P]$, where $P = \{P_g\}$, plus the expected information gained when the particular i within the group g is determined $\sum_{g} P_g S_g[p_{i|g}]$. This can be expressed as

$$S[p] = S_G[P] + \sum_g P_g S_g[p_{i|g}].$$
(2.14)

To find a solution that satisfies all three axioms, we can take advantage of the fact that the results do not depend on n or N, so we can choose convenient values. We will assume that all states i are equally likely, $p_i = 1/n$ and that all groups g have the same number of states m = n/N. This gives $P_g = 1/N$ and $p_{i|g} = 1/m$. From axiom 2 then

$$S[p_i] = S(1/n, ...1/n) = F(n)$$

$$S_G[P_G] = S(1/N, ...1/N) = F(N)$$

$$S_g[p_{i|g}] = S(1/m, ...1/m) = F(m)$$

From axiom 3

$$F(mN) = F(N) + F(m).$$

One solution of this relationship is

$$F(m) = k \log m \tag{2.15}$$

where k is a positive constant.³

To obtain the corresponding expression of S[p], we relax the requirement that the size of the groups are the same and propose that they have size m_g . The new expressions would be $P_g = m_g/n$ and $p_{i|g} = 1/m_g$. Using these quantities, eq. 2.14 can be written

$$F(n) = S_G[P] + \sum_g P_g F(m_g).$$

³For a proof that this is the unique solution, see [Caticha, 2015a].

Rearranging

$$S_G[P] = F(n) - \sum_g P_g F(m_g)$$
$$= \sum_g P_g [F(n) - F(m_g)]$$

and substituting into eq. 2.15 we get

$$S_G[P] = \sum_g P_g k \log \frac{n}{m_g} = -k \sum_g P_g \log P_g$$

Therefore, the measure of the amount of missing information for the probability distribution $p = (p_1, ..., p_n)$ is

$$S[p] = -k \sum_{i=1}^{n} p_i \log p_i.$$
(2.16)

To understand this better, let us parse the equation. First, the sum of the probabilities must be equal to 1. If the system is known to be in a particular state, the probability of that state is 1. In that case, the logarithm would go to zero and the entropy would be zero. This is consistent with the situation in which there is no missing information. Otherwise, the values p_i are necessarily less than 1, and therefore the logarithms would be negative. The negative sign is therefore necessary to guarantee that the entropy, the amount of missing information, is positive. It is not possible to have less than zero missing information. Additionally, it is important that the equation reflects that the total amount of missing information must be the sum of information missing for each possible state. Therefore the logarithm was chosen to quantify information in such a way as to ensure this.

The interpretation of entropy as the amount of missing information restricts the assignment of appropriate probabilities. It is essential that the assigned probability distribution does not imply more information than is actually available. Therefore, the appropriate probability distribution to choose would be the one that not only agrees with what is known, but implies the least information about anything else. The least information, and therefore the most missing information, corresponds to the maximum entropy. This approach is referred to as the Method of Maximum Entropy (MaxEnt) and is a reflection of intellectual honesty. Whenever probability densities are discussed in this work, it will be assumed that this method was used in their determination. They are the result of an objective, logical, and honest evaluation of the given information. Jaynes (1957) Jaynes (2003)

As a result, it is quite possible that different observers would have different information about the system. Therefore, they would assign different probabilities, and therefore calculate different entropies. This means that there is not a unique entropy that can be calculated for the system.

2.4 Relative Entropy

In order to update our probabilities when new information is gained, we need to develop a means by carrying out this update. The first step is to distinguish between the two probability distributions. It is necessary to measure the 'distance' between them. This measure is the relative entropy, or the entropy of p relative to q,

$$K[p,q] = \sum_{i} p_i \log\left(\frac{p_i}{q_i}\right) \tag{2.17}$$

where p_i and q_i are components of the two probability distributions p and q.

[Kullback and Leibler (1951)]

In this situation, q is the distribution based on the earlier information, and p is the updated distribution after new information has become available. In this respect, you could state that the relative entropy is the information gained when you thought the distribution was q, and then find that it is actually p. Caticha (2010) So to update from a prior distribution q to a posterior distribution p when new information is available, we need to use the tool of relative entropy.

Before we can carry out an update, it is necessary to establish the means by which we

will carry it out. That includes determining if something should be changed and, if so, how it should be changed. To do this, we establish a set of rules, or criteria, to guide us in choosing the method used to update.

The first criterion is that of universality. The method must be applicable to all possible situations. It is of little use to have a collection of different methods that depend on the situation.

An important principle for updating reflects our belief that what we learned in the past is valuable. The second criterion states that we should start with the system of beliefs that we already have and modify it only to the extent justified by the new information. In other words, don't change anything unless absolutely necessary. Our new system of beliefs should resemble the previous one as closely as possible.

The third criterion is that of independence. We assume that when discussing the system of interest most of the rest of the universe can be ignored. This also means that if our system of interest can be broken down into independent subsystems, then we can treat them separately from each other as well. [Caticha (2015a)]

The next step is to determine the new system of beliefs, in other words the posterior distribution. The simplest means to do this is to rank the allowed probability distributions and select the distribution ranked highest. This is where relative entropy is used. The ranking that we choose is based on the maximization of entropy. For example, probability distribution P_1 is preferred over P_2 if $S[P_1] > S[P_2]$. [Skilling (1988), Caticha and Giffin (2006), Caticha (2015a)]

As will be seen in the next chapter, a key component of ED is the transition from one continuous probability distribution $\rho(x)$ to another distribution $\rho(x')$. To do this, it's necessary to determine the transition probability density P(x'|x) for a small step from an initial position x to an unknown position x'. This requires the maximization of the relative entropy between P(x'|x) and the prior probability density Q(x'|x), subject to a set of constraints. As the probability distributions are continuous, the appropriate tool is the relative entropy for continuous distributions

$$S[P,Q] = -\int d^3x' \ P(x'|x) \log \frac{P(x'|x)}{Q(x'|x)}.$$
(2.18)

The physically relevant information about the system is introduced through the choice of prior and the constraints. It is through the constraints that the physics is introduced into the problem. It is this process that is described in detail in the next chapter.

Chapter 3

Entropic Dynamics

The goal here is to derive non-relativistic quantum mechanics through an approach that employs entropy-based inference. This theory is referred to as Entropic Dynamics (ED). In the previous chapter, we discussed the tools that will be used to explore this approach to quantum mechanics. Entropic inference is used because quantum mechanics involves probabilities, which means we are necessarily looking at situations where there is insufficient information.

In order to use the methods of entropic inference, we need to identify the microstates, the prior probabilities, and the appropriate constraints on the system that will lead to a dynamics that is consistent with quantum mechanics. The development here is based on [Caticha (2014), Caticha (2015a), and references therein].

This approach is quite different from standard quantum mechanics. To begin, let us establish the basic structure of the theory that will be used for the simple applications that will be examined later.

3.1 The Statistical Model

The model used here is that of a moving particle. Initially, we will examine the situation of a single particle. This allows a mathematically simpler presentation. Afterward, we will expand the theory to that of many particles and discuss the interesting aspects that arise.

3.1.1 The Microstates

As stated, the system under consideration consists of a single particle in 3-d Euclidean space X with metric δ_{ab} . The particle has definite, but unknown, positions x^a where the superscripts a = 1, 2, 3 refer to the three spatial coordinates. The notation used here is that x represents (x^1, x^2, x^3) .

The idea that the particle has a definite position is a significant deviation from standard quantum mechanics. Rather than stating, as in the Copenhagen Interpretation (CI), that a particle only has a position when it is measured, ED states that it has a definite position at all times whether measured or not. One advantage is that this is intuitively how our minds tend to picture particles. If the aim is to find an alternate model that allows a simpler mental picture, this is a good starting point.

3.1.2 The Motion

The assumption is that this particle will move and that it follows a continuous trajectory. The trajectory can be described as a series of infinitesimal steps from x to x' where

$$x^{a\prime} = x^a + \Delta x^a.$$

In order to describe the motion, it is necessary to determine the transition probability P(x'|x)for a step from x to x'. To find the transition probability, it is necessary to maximize the relative entropy

$$S[P,Q] = -\int d^{3}x' P(x'|x) \log \frac{P(x'|x)}{Q(x'|x)}$$

subject to the appropriate constraints.

3.1.3 The Prior Probability

We must first define a prior transition probability Q(x'|x) that reflects the initial knowledge we have about the transition from x to x'. Initially, we don't have any information about the type of transition that is expected. That is the purpose of the constraints that will be introduced later. Therefore, since there is no reason to prefer one transition over another, we will assume a uniform prior transition probability. This is expressed by stating that $Q(x'|x)d^3x$ is proportional to the volume element d^3x . Since Q(x'|x) is uniform, and the value of the proportionality constant does not affect the entropy maximization, we can set Q(x'|x) = 1.

3.1.4 The Constraints

If the system is not constrained, then the posterior transition probability P(x'|x) would be the same as the prior probability Q(x'|x). All transitions would be equally likely. In order to have dynamics, we must specify some constraints. It is by this means that we provide the physically relevant information that results in some transitions being more favorable than others.

Since the motion is continuous, it can be analyzed as the accumulation of very small steps. Therefore, the first constraint on the system is that the steps are infinitesimally small. The particle does not suddenly jump to a position far from its previous point but rather takes very small steps starting at the previous position. This narrows down the possible transitions greatly. In order to express the restriction that the steps are small, we impose the condition that the expectation value for the squared displacement

$$\delta_{ab} \left\langle \Delta x^a \Delta x^b \right\rangle = \kappa \tag{3.1}$$

be some small value κ that will eventually tend to zero. We assume that κ is independent of x in order to reflect the translational symmetry of space, therefore the size of the steps doesn't depend on location x.

A second constraint on the system is necessary to indicate that there is a preferred direction for the motion rather than simply isotropic motion about a point. To do this, a 'drift potential' $\phi(x)$ is introduced. It is the gradient of this potential that influences the motion of the system. This constraint is expressed as

$$\left\langle \Delta x^a \right\rangle \frac{\partial}{\partial x^a} \phi = \kappa' \tag{3.2}$$

where κ' is another small but unspecified constant.

Now that we have established constraints on the motion, we can determine the transition probability P(x'|x).

3.2 Transition Probability

Returning once again to the equation for the relative entropy (2.18).

$$S[P,Q] = -\int dx' P(x'|x) \log \frac{P(x'|x)}{Q(x'|x)}$$
(3.3)

The goal is to find the transition probability P(x'|x) for which the relative entropy is greatest. Maximizing eq. 3.3 subject to equations 3.1 and 3.2 produces

$$P(x'|x) = \frac{1}{\zeta} \exp\left[-\left(\frac{1}{2}\alpha\Delta x^a\Delta x^b\delta_{ab} - \alpha'\Delta x^a\frac{\partial\phi}{\partial x^a}\right)\right]$$
(3.4)

where ζ is a normalization constant and where α and α' are the Lagrange multipliers that can be determined by using

$$\frac{\partial \log \zeta}{\partial \alpha} = -\frac{\kappa}{2}$$
$$\frac{\partial \log \zeta}{\partial \alpha'} = -\kappa'$$

Since the distribution is Gaussian, the transition probability can be written as

$$P(x'|x) = \frac{1}{Z} \exp\left[-\frac{1}{2}\alpha\delta_{ab}\left(\Delta x^a - \langle\Delta x^a\rangle\right)\left(\Delta x^b - \langle\Delta x^b\rangle\right)\right]$$
(3.5)

where Z is a new normalization factor and

$$\langle \Delta x^a \rangle = \frac{\alpha'}{\alpha} \delta^{ab} \frac{\partial \phi}{\partial x^b}.$$
(3.6)

This form is particularly helpful for developing insight into the dynamics of the system. Let us look at some interesting features here concerning the Lagrange multipliers α and α' and the displacement Δx^a . Returning to the original constraints, we see that there are two mechanisms at play here. First, there is a tendency, as described by the uniform prior, for the probability distribution to spread out. This means that the 'peaks' will tend to flatten. Second, there is a tendency to move along the gradient of the drift potential. Our expression for a displacement Δx^a should reflect this. The displacement then can be expressed as

$$\Delta x^a = \langle \Delta x^a \rangle + \Delta w^a \tag{3.7}$$

where the expected displacement term $\langle \Delta x^a \rangle$ represents the drift in the direction of the gradient of the potential and the term Δw^a represents random fluctuations described by

$$\langle \Delta w^a \rangle = 0 \tag{3.8}$$

and

$$\left\langle \Delta w^a \Delta w^b \right\rangle = \frac{1}{\alpha} \delta^{ab}. \tag{3.9}$$

Eq. 3.8 ensures that the fluctuations are in purely random directions. Averaging over many steps should result in zero displacement due to fluctuations. Eq. 3.9 ensures that the magnitude of the fluctuation is small. This leads to an important property of the Lagrange multiplier α , its relationship to the step size. It was specified earlier that the transition is constrained to very small steps. This is accomplished by setting the value of α to very large value. In the limit as $\alpha \to \infty$, the step size becomes infinitesimally small. In eq. 3.7, the two terms don't scale the same with respect to α . The drift $\langle \Delta x^a \rangle$ is proportional to α^{-1} whereas the fluctuation Δw is proportional to $\alpha^{-1/2}$. This means that as α increases the fluctuations tend to dominate the motion.

Turning to the multiplier α' , we can see that it affects the proportionality between the drift and the fluctuations. Since it is a constant, it can be absorbed into the potential $\alpha'\phi \rightarrow \phi$ for the time being without affecting the development of the dynamics here. We will return to a discussion of α' later. [Bartolomeo and Caticha (2015), Bartolomeo and Caticha (2016)]

The picture we get here is one that is similar to Brownian motion. The particle moves in very small steps in random directions, with a slight bias in a particular direction. Therefore the motion is continuous, but not differentiable. It does not follow a smooth path. So now we have motion that has the characteristics of a diffusion process. We'll return to this shortly and explore the inherent implications.

3.3 Entropic Time

As stated at the beginning of this chapter, the theory being developed here is one in which the dynamics of the system is determined by entropic inference. The term dynamics refers to motion, or more generally, changes with respect to time. Since inference methods don't inherently include a concept of time, a theory of time needs to be developed to keep track of the changes.

3.3.1 The Instant

Returning to the product rule for the joint probability P(x', x), we can write

$$P(x') = \int dx \ P(x',x) = \int dx \ P(x'|x)P(x). \tag{3.10}$$

The first step in devising a theory of entropic time is to define what we mean by an instant. These equations contain no assumptions about time, but are simply statements concerning the change from one distribution P(x) to the 'next' distribution P(x') after a single step. This suggests that if P(x) is the distribution at one instant t then P(x') is the distribution at the 'next' instant $t' = t + \Delta t$. The time dependence of the probability distributions can be expressed by using the notation $P(x) = \rho(x,t)$ and $P(x') = \rho(x',t + \Delta t)$. We can then rewrite eq. 3.10 as

$$\rho(x',t') = \int dx P(x'|x)\rho(x,t) \tag{3.11}$$

which, in form, is identical to the Chapman-Kolmogorov equation. However, the Chapman-Kolmogorov equation describes the evolution when there is already a description of time. In this case, we are constructing time from the evolution of the system.

Notice that, given ϕ , the next probability distribution $\rho(x', t')$ depends only on the present distribution $\rho(x, t)$. Another way of stating this is that given $\rho(x, t)$ (the present distribution) and P(x'|x) (a statement that contains the constraints and necessary information about a transition), the next distribution $\rho(x', t')$ can be determined. No further information from the times before t is necessary. In this way, the system progresses step by step and entropic time is built up as a succession of instants. The dynamics is the result of this step-by-step progression from one instant to the next.

3.3.2 The Interval

Next, a time interval Δt needs to be established. Since we are defining what is meant by time in ED, it is to our advantage to define it so that motion looks simple. In a non-relativistic setting, time is defined such that it flows the same at all times and at all positions. Therefore, the length of a time interval cannot depend on position. It is also desirable that each time interval is the same length in order to reflect uniformity in time translations. We saw that the motion is dominated by the fluctuations Δw . This corresponds to small step sizes, and therefore large values of α according to eq. 3.9. In order to ensure that each step is the same length, the value of α must be set to a constant

$$\alpha = \frac{m}{\eta} \frac{1}{\Delta t}.$$
(3.12)

It is reasonable to assume that different particles may experience different fluctuations. A particle with smaller fluctuations indicates a greater resistance to a change in motion and vice versa. This resistance to change in motion is the property known as inertia. In this equation, m is a proportionality constant related to inertia that will later be identified with mass. Thus, ED describes mass as an inverse measure of fluctuations. The other constant in the equation, η , is a constant that guarantees that Δt has units of time.

3.3.3 The Direction of Time

Interestingly, there is a natural ordering of instants that arises here. The constraints on the system impose the condition that $\rho(x,t)$ occurs before $\rho(x',t')$. Suppose we wanted to reverse the process and determine the previous step based on the present. The time-reversed transition probability P(x|x') cannot be obtained by just switching the x and x'. The correct method would be to return to Bayes Theorem and write:

$$P(x|x') = \frac{P(x'|x) P(x)}{P(x')}$$

or

$$P(x|x') = \frac{P(x'|x)\rho(x,t)}{\rho(x',t')}$$
(3.13)

However, if P(x'|x) is given by the maximum entropy distribution, eq. 3.4, then P(x|x') is not. The directionality of time arises naturally. The steps, and therefore time, can only move in one direction. Here the question concerning the asymmetry of time has an answer. If time is considered as arising from laws of physics that are symmetric, then it seems unsatisfactory that time is not symmetric. However, entropic time does not arise from any underlying assumptions about nature but rather is the result of the maximization of entropy. The direction that time flows is the direction in which entropy is maximized.

An important result of this asymmetry of time concerns a quantity that we will call the drift velocity b. The mean velocity to the future, or future drift, is represented by the equation

$$b^{a}(x) = \lim_{\Delta t \to 0+} \frac{\langle x^{a} (t + \Delta t) \rangle_{x(t)} - x^{a} (t)}{\Delta t}$$

$$= \lim_{\Delta t \to 0+} \frac{1}{\Delta t} \int dx' P(x'|x) \Delta x^{a}$$
(3.14)

where x = x(t), $x' = x(t + \Delta t)$, and $\Delta x^a = x'^a - x^a$. Notice that the future drift depends on the earlier position x. This represents the relationship between the present and the future. From a particular present position x, there are many possible future positions x'.

Likewise, the mean velocity from the past, or past drift, can be defined as

$$b_*^a(x) = \lim_{\Delta t \to 0^+} \frac{x^a(t) - \langle x^a(t - \Delta t) \rangle_{x(t)}}{\Delta t}.$$

Here we can see that the result depends on the later position x = x(t). Shifting the time by

 Δt allows us to write this equation as

$$b_*^a(x) = \lim_{\Delta t \to 0^+} \frac{x^a \left(t + \Delta t\right) - \langle x^a \left(t\right) \rangle_{x(t+\Delta t)}}{\Delta t}$$
$$= \lim_{\Delta t \to 0^+} \frac{1}{\Delta t} \int dx P\left(x|x'\right) \Delta x^a.$$

This allows us to more clearly see the relationship between the past and the present. For a particular position x', there are many possible past positions x that could have led to it.

The two mean velocities do not coincide. The future drift allows a set of possible positions to which the particle can move. Once a step has been made forward (from x to x'), you can not then determine the original position x. All that you can determine is the possible positions from which it came.

3.4 Accumulating Changes

Now that we have a concept of entropic time, we return to the eq. 3.11 that describes the way in which a system moves from some initial distribution $\rho(x_0, t_0)$ to the next distribution $\rho(x, t)$. It's useful to rewrite this equation in differential form.

3.4.1 The Fokker-Planck Equation

In order to simplify the derivation, we will look at the one-dimensional problem only. Following the derivation found in [Reif (1965)] we consider a time t_1 such $t_0 < t_1 < t$ and call the position of the particle at that time x_1 . We are looking at a very general process that starts at some point (x_0, t_0) and at a later time reaches the point (x, t). Since we have constrained the motion to be continuous, in order for the system to have moved from (x_0, t_0) to (x, t), the particle must have moved through any of the possible values of x_1 at the intermediate time t_1 such that

$$\rho(x_0, t_0) \Rightarrow \rho(x_1, t_1) \Rightarrow \rho(x, t).$$

The probability that the particle starting at x_0, t_0 ends up with a position between x_1 and $x_1 + dx_1$ at time t_1 can be expressed as

$$P(x_1, t_1 | x_0, t_0) dx_1$$

and the probability that the particle starting at x_1, t_1 ends up with a position between x and x + dx at time t can be expressed as

$$P(x,t|x_1,t_1)dx.$$

From eq. 3.11, the probability of the transition from x_0, t_0 to x, t can then be written

$$P(x,t|x_0,t_0) = \int_{-\infty}^{\infty} P(x,t|x_1,t_1)P(x_1,t_1|x_0,t_0)dx_1$$
(3.15)

where the integration is over all possible values of x_1 .

Since only the time intervals are of interest, the starting time is arbitrary. Therefore we can set $t_0 = 0$ for convenience. Next, we can define two time intervals; $s = t_1 - t_0$ and $\tau = t - t_1$. This then means that $t = t_1 + \tau$. and therefore we can write

$$P(x, t | x_1, t_1) = P(x, \tau | x_1)$$

and

$$P(x_1, t_1 | x_0, t_0) = P(x_1, s | x_0)$$

which allows us to rewrite eq. 3.15 as

$$P(x, s + \tau | x_0) = \int_{-\infty}^{\infty} P(x, \tau | x_1) P(x_1, s | x_0) dx_1.$$
(3.16)

We can also define a displacement ξ that the particle moves through during the infinitesimal

time interval τ such that $x = x_1 + \xi$. This allows us to rewrite eq. 3.16 as

$$P(x,s|x_0) + \tau \frac{\partial}{\partial s} P(x,s|x_0) = \int_{-\infty}^{\infty} d\xi P(x,\tau|x-\xi) P(x-\xi,s|x_0).$$
(3.17)

The position can only change by a small amount during a small time interval τ , therefore the probability $P(x,\tau|x-\xi)$ is only appreciable when ξ is small. Therefore all we need to evaluate the integral is knowledge about how the integrand, $P(x,\tau|x-\xi)P(x-\xi,s|x_0)$, behaves for small values of ξ . A useful tool to determine the behavior of a function in this situation is the Taylor series expansion. However, $P(x,\tau|x-\xi)$ is sharply peaked in that region and therefore the expansion is not appropriate. However, $P(x-\xi,s|x_0)$ is smooth over the entire region, allowing us to perform the series expansion for that function. Therefore, we will expand $P(x-\xi,s|x_0)$ in a Taylor series about x giving

$$P(x-\xi,s|x_0) = \sum_{n=0}^{\infty} \frac{(-\xi)^n}{n!} \frac{\partial^n}{\partial x^n} \left[P(x,s|x_0) \right].$$

Substituting this into eq. 3.17 we obtain

$$P(x,s|x_0) + \tau \frac{\partial}{\partial s} P(x,s|x_0) = \sum_{n=0}^{\infty} \frac{(-1)^n}{n!} \left[\int_{-\infty}^{\infty} \xi^n P(x,\tau|x-\xi) d\xi \right] \frac{\partial^n}{\partial x^n} P(x,s|x_0).$$

The n = 0 term in the expansion is $P(x, s|x_0)$, so this can be rewritten as

$$\frac{\partial}{\partial s}P(x,s|x_0) = \frac{1}{\tau}\sum_{n=1}^{\infty} \frac{(-1)^n}{n!} \left[\int_{-\infty}^{\infty} \xi^n P(x,\tau|x-\xi)d\xi\right] \frac{\partial^n}{\partial x^n} P(x,s|x_0).$$
(3.18)

The integral that appears in eq. 3.18 can be expressed as

$$M_n \equiv \frac{1}{\tau} \int_{-\infty}^{\infty} \xi^n P(x, \tau | x - \xi) d\xi$$
(3.19)

where M_n is the *n*th moment of the displacement in time τ . This allows us to rewrite eq.

3.18 as

$$\frac{\partial}{\partial s}P(x,s|x_0) = \sum_{n=1}^{\infty} \frac{(-1)^n}{n!} M_n \frac{\partial^n}{\partial x^n} \left[P(x,s|x_0) \right].$$
(3.20)

Since $P(x, \tau | x - \xi)$ is a Gaussian distribution from eq. 3.5, we can express the moment in terms of the expected value of x^n .

$$M_n = \frac{\langle [\Delta x(\tau)]^n \rangle}{\tau} = \frac{\langle [x(\tau) - x(0)]^n \rangle}{\tau}$$
(3.21)

We can then take the small time interval τ down to a macroscopically infinitesimal quantity. As $\tau \to 0$, $\frac{\langle [\Delta x(\tau)]^n \rangle}{\tau} \to 0$ at a faster rate for n > 2.

$$M_{1} = \frac{\langle \Delta x(\tau) \rangle}{\tau} = b$$
$$M_{2} = \frac{\langle \Delta x(\tau) \Delta x(\tau) \rangle}{\tau} = \frac{\eta}{2m}$$

Since $\langle \Delta x(\tau) \rangle$ is proportional to τ , M_1 and M_2 are independent of τ and M_3 is proportional to $\tau^{1/2}$. Therefore, the terms with n > 2 vanish. Additionally, as $\tau \to 0$, $s \to t - t_0 = t$. Therefore, eq. 3.20 can be expressed in one-dimension as

$$\frac{\partial}{\partial t}P(x,t|x_0) = -\frac{\partial}{\partial x}\left(\frac{\langle \Delta x(\tau) \rangle}{\tau}P(x,t|x_0)\right) + \frac{1}{2}\frac{\partial^2}{\partial x^2}\left(\frac{\langle \Delta x(\tau)^2 \rangle}{\tau}P(x,t|x_0)\right).$$
(3.22)

Using the definitions of α (3.12) and the drift velocity b (3.14), this equation can be written

$$\frac{\partial}{\partial t}P(x,t|x_0) = -\frac{\partial}{\partial x}\left(bP(x,t|x_0)\right) + \frac{\eta}{2m}\frac{\partial^2}{\partial x^2}P(x,t|x_0).$$

This is the Fokker-Planck equation for the transition probability. We would like the corresponding equation for the probability density ρ . By differentiating eq. 3.11 we obtain

$$\frac{\partial}{\partial t}\rho(x,t) = \int dx \frac{\partial}{\partial t} \left[P(x,t|x_0,t_0) \right] \rho(x_0,t_0).$$

Substituting in eq. 3.22

$$\frac{\partial}{\partial t}\rho(x,t) = \int dx \left[-\frac{\partial}{\partial x} \left(bP\left(x,t|x_0,t_0\right) \right) + \frac{\eta}{2m} \frac{\partial^2}{\partial x^2} P\left(x,t|x_0,t_0\right) \right] \rho(x_0,t_0)$$

and integrating we have

$$\frac{\partial}{\partial t}\rho = -\frac{\partial}{\partial x}\left(b\rho\right) + \frac{\eta}{2m}\frac{\partial^2}{\partial x^2}\rho \tag{3.23}$$

for the one-dimensional case and

$$\frac{\partial}{\partial t}\rho = -\frac{\partial}{\partial x^a} \left(b^a \rho\right) + \frac{\eta \delta^{ab}}{2m} \frac{\partial^2}{\partial x^a \partial x^b}\rho \tag{3.24}$$

for the more general three-dimensional case. This is the Fokker-Planck equation for the probability density ρ .

3.4.2 The current and osmotic velocities

The second term in eq. 3.24, can be simplified

$$\frac{\eta \delta^{ab}}{2m} \frac{\partial^2}{\partial x^a \partial x^b} \rho = \frac{\partial}{\partial x^a} \left(\frac{\eta \rho \delta^{ab}}{m} \frac{1}{2\rho} \frac{\partial}{\partial x^a} \rho \right)$$
$$= \frac{\partial}{\partial x^a} \left(\frac{\eta \rho \delta^{ab}}{m} \frac{\partial}{\partial x^a} \log \rho^{1/2} \right)$$

which allows eq. 3.24 to be written

$$\frac{\partial}{\partial t}\rho = -\frac{\partial}{\partial x^a} \left[b^a \rho - \left(\frac{\eta \rho \delta^{ab}}{m} \frac{\partial}{\partial x^a} \log \rho^{1/2} \right) \right].$$

This equation can also be expressed in the form of a continuity equation

$$\frac{\partial}{\partial t}\rho = -\frac{\partial}{\partial x^a}(\rho v^a) \tag{3.25}$$

where v is the current velocity, or the velocity of the probability flow, and is defined as

$$v^{a} = b^{a} - \frac{\eta}{m} \frac{\partial}{\partial x^{a}} \log \rho^{1/2}.$$
(3.26)

The first term in the velocity equation, the drift velocity b described earlier, expresses the tendency of the particle to flow up the gradient of the drift potential.

$$b^a = \frac{\eta}{m} \frac{\partial}{\partial x^a} \phi \tag{3.27}$$

The second term in the velocity equation, which we will call the osmotic velocity u^a , expresses the tendency of the particle to flow down the density gradient.

$$u^{a} = \frac{-\eta}{m} \frac{\partial}{\partial x^{a}} \log \rho^{1/2}$$
(3.28)

This is referred to as the osmotic velocity due to its similarity to the osmotic process in diffusion. This is apparent by examing the formula for osmotic flux using equation 3.28.

$$\rho u^{a} = \frac{-\eta \rho}{m} \frac{\partial}{\partial x^{a}} \log \rho^{1/2}$$
$$= \frac{-\eta}{2m} \frac{\partial}{\partial x^{a}} \rho$$

This equation is of the form of Fick's Law for diffusion where $\frac{\eta}{2m}$ plays the role of the diffusion coefficient. To illustrate the analogy, if the concentration of particles in a solution is higher in one area than in others, the particles will tend to move such that the concentration becomes the same throughout. Similarly, in ED if the probability density is higher in one region than another, it will tend to spread out towards a uniform distribution.

The current velocity is then the sum of the drift and osmotic velocities.

$$v^a = b^a + u^a$$

Since both terms in the equation for current velocity are gradients, the current velocity can also be written as a gradient.

$$v^{a} = \frac{\eta}{m} \partial^{a} \phi - \frac{\eta}{m} \partial^{a} \log \rho^{1/2}$$
$$= \frac{1}{m} \partial^{a} \Phi$$
(3.29)

where

$$\Phi = \eta \left(\phi - \log \rho^{1/2} \right). \tag{3.30}$$

Our choice of the constraints has led to a dynamics that describes standard diffusion. However, it is not diffusion that is the goal but rather a description of quantum mechanics. Therefore, in addition to the probability density ρ , we need an additional degree of freedom. To accomplish this, the constraint that the potential ϕ is externally fixed is removed and therefore ϕ will now be allowed to participate in the dynamics of the probability density ρ .

3.5 Non-dissipative diffusion

The first step in developing the dynamics is to determine the equations for the coupled evolution of the two degrees of freedom: ρ and Φ . To do this, we require that as time progresses, ρ and Φ evolve in such a way that a certain quantity, which we will call 'energy', remains constant. From this additional assumption, we will derive Hamilton's equations and the associated action principle.

It may seem natural to impose energy conservation based on our experience with classical mechanics. However, we have been modeling the system much like stochastic motion. The mental picture here is that of Brownian motion where the particle bounces around in an erratic but continuous path. Yet we are also stating that energy is conserved. This is a significant deviation from classical theory. This again highlights the fact that ED is not an attempt to develop a classical approach to quantum theory. There is nothing 'classical' about it.

3.5.1 The Hamiltonian $\widetilde{H}[\rho, \Phi]$

Using eq. 3.29, the Fokker-Planck eq. 3.25 can be written

$$\partial_t \rho = -\partial_a \left(\frac{\rho}{m} \partial^a \Phi\right)$$

which can be conveniently expressed as

$$\partial_t \rho = \frac{\delta \widetilde{H}}{\delta \Phi} \tag{3.31}$$

for a suitably chosen functional $\widetilde{H}[\rho, \Phi]$ related to the energy. To find \widetilde{H} , we can write this relationship as

$$\frac{\delta H}{\delta \Phi} = -\partial_a \left(\frac{\rho}{m} \partial_b \Phi\right) \delta^{ab}$$

which can be integrated, giving the energy functional to be

$$\widetilde{H}\left[\rho,\Phi\right] = \int dx \frac{\rho}{2m} \delta^{ab} \partial_a \Phi \partial_b \Phi + F\left[\rho\right]$$
(3.32)

where the integration constant $F\left[\rho\right]$ is an arbitrary functional of $\rho.$

The constraint that energy is conserved gives

$$\frac{d\widetilde{H}}{dt} = \int dx \left[\frac{\delta \widetilde{H}}{\delta \Phi} \partial_t \Phi + \frac{\delta \widetilde{H}}{\delta \rho} \partial_t \rho \right] = 0.$$

Applying eq. 3.31 then produces

$$\frac{d\widetilde{H}}{dt} = \int dx \left[\partial_t \Phi + \frac{\delta \widetilde{H}}{\delta \rho} \right] \partial_t \rho = 0.$$

The result should be independent of the initial conditions, and therefore independent of any specific $\partial_t \rho$. Therefore, the statement that energy be conserved requires that

$$\partial_t \Phi = -\frac{\delta \tilde{H}}{\delta \rho}.\tag{3.33}$$

Notice that equations 3.31 and 3.33 have the form of Hamilton's equations where ρ and Φ are the conjugate variables and \tilde{H} is the corresponding Hamiltonian. This is a remarkable result. Rather than imposing Hamiltonian dynamics on the system, it has been derived from entropic inference and imposing energy conservation . Using these equations, we obtain a generalized Hamilton-Jacobi equation

$$\partial_t \Phi = -\frac{1}{2m} \delta^{ab} \partial_a \Phi \partial_b \Phi - \frac{\delta F}{\delta \rho}.$$
(3.34)

Now that we have Hamilton's equations, we can construct an action principle. Notice this is the reverse of the typical approach where the action is used to derive Hamilton's equations. First, we can define the differential

$$\delta A = \int dt \int dx \left[\left(\partial_t \rho - \frac{\delta \widetilde{H}}{\delta \Phi} \right) \delta \Phi - \left(\partial_t \Phi + \frac{\delta \widetilde{H}}{\delta \rho} \right) \delta \rho \right]$$

and then integrate leading to

$$A = \int dt \left(\int dx \Phi \partial_t \rho - \widetilde{H} \right).$$

Requiring that $\delta A = 0$ leads to equations 3.33 and 3.31 as expected.

The Poisson bracket can be used to determine the time evolution of an arbitrary functional $f[\rho, \Phi]$.

$$\frac{d}{dt}f[\rho,\Phi] = \int dx \left[\frac{\delta f}{\delta\rho}\frac{\delta\widetilde{H}}{\delta\Phi} - \frac{\delta f}{\delta\Phi}\frac{\delta\widetilde{H}}{\delta\rho}\right] = \left\{f,\widetilde{H}\right\}.$$

This demonstrates that the Hamiltonian \widetilde{H} is the generator of time evolution. Likewise, for

a spatial displacement ε^a the change in $f[\rho,\Phi]$ can be expressed as

$$\delta_{\varepsilon} f[\rho, \Phi] = \{ f, p_a \varepsilon^a \}$$

where

$$p_a = \int d^3x \rho \frac{\partial \Phi}{\partial x^a}$$

is the a^{th} component of the momentum of the particle and x^a are the coordinates of the particle.

The wave function for this system can conveniently be expressed in terms of ρ and Φ in the form

$$\Psi_k = \rho^{1/2} \exp(ik\Phi) \tag{3.35}$$

where k is an arbitrary positive constant to be identified later. Taking the derivative of the wave function

$$\partial_t \Psi_k = \left(\frac{1}{2\rho}\partial_t \rho + ik\partial_t \Phi\right)\Psi_k$$

and using the two coupled equations 3.31 and 3.33 to calculate $\partial_t \Psi_k$, we obtain an equation that resembles the Schrödinger equation.

$$\frac{i}{k}\partial_t\Psi_k = -\frac{1}{2mk^2}\nabla^2\Psi_k + \frac{1}{2mk^2}\frac{\nabla^2|\Psi_k|}{|\Psi_k|}\Psi_k + \frac{\delta F}{\delta\rho}\Psi_k$$
(3.36)

3.5.2 The Functional $F[\rho]$

We now return to the functional $F[\rho]$ that appears in equations 3.32 and 3.36. The choice of $F[\rho]$ determines the dynamics. The desired functional for our purposes is that which leads to quantum theory. The simplest form to use is a linear function of the probability density ρ multiplied by the scalar potential V. Additionally, in Caticha *et al.* (2015) it was suggested that in an inference theory it is natural to include terms that are of an informational nature.

The simplest equation that satisfies these requirements for the functional $F[\rho]$ is

$$F[\rho] = \frac{\xi}{m} \delta^{ab} I_{ab}[\rho] + \int dx \rho V \tag{3.37}$$

where $I_{ab}[\rho]$ is the Fisher information matrix

$$I_{ab}[\rho] = \int d^3x \frac{1}{\rho} \partial_a \rho \partial_b \rho$$

and ξ is a positive constant that determines the relative magnitude of the two contributions.

3.5.3 The Schrödinger Equation

Substituting this choice of the functional into eq. 3.36, we obtain a non-linear Schrödinger equation

$$\frac{i}{k}\partial_t\Psi_k = -\frac{\delta^{ab}}{2mk^2}\partial_a\partial_b\Psi_k + \frac{1}{m}\left(\frac{1}{2k^2} - 4\xi\right)\frac{\partial_a\partial_b|\Psi_k|}{|\Psi_k|}\Psi_k + V\Psi_k.$$
(3.38)

Since the dynamics can be described solely by the quantities ρ and Φ , the choice of k in equation 3.38 is completely arbitrary. This allows us to choose a value that is convenient for our purposes. In this case, it would be useful to choose a value of k that eliminates the non-linear term in eq. 3.40. The choice

$$\frac{1}{k} = (8\xi)^{1/2} = \hbar \tag{3.39}$$

equates 1/k with \hbar and produces the conventional form of the Schrödinger equation.

$$i\hbar\partial_t\Psi = -\frac{\hbar^2}{2m}\nabla^2\Psi + V\Psi \tag{3.40}$$

where the wave function is $\Psi = \rho^{1/2} e^{i\Phi/\hbar}$. The constant $\xi = \hbar^2/8$ is of particular interest. It defines the value of Planck's constant and therefore sets the scale that separates the classical from the quantum.

3.5.4 Returning to α'

Now, let us return to our discussion of α' . Using the expression for α (eq. 3.12), equations 3.6 and 3.9 can be written

$$\langle \Delta x^a \rangle = \frac{\eta \alpha'}{m} \delta^{ab} \frac{\partial \phi}{\partial x^b} \Delta t$$

and

$$\left\langle \Delta w^a \Delta w^b \right\rangle = \frac{\eta}{m} \delta^{ab} \Delta t.$$

To explore the effect of α' , we can rescale η by setting $\tilde{\eta} = \eta \alpha'$ which allows eq. 3.30 to be written

$$\Phi = \widetilde{\eta}\phi - \frac{\widetilde{\eta}}{\alpha'}\log\rho^{1/2}.$$

Originally, the α' dependence was in the drift term. Notice that with this rescaling, the α' dependence is now in the osmotic term. The role of α' then is to control the relative contribution of the drift and fluctuations to the dynamics. However, the changes apparent in α' do not affect the current velocity, eq. 3.29. As a result, the probability flow remains the same regardless of the choice of α' . Bartolomeo and Caticha (2016) Therefore, for the sake of convenience, we can set $\alpha' = 1$.

3.6 Momentum

As standard quantum mechanics was being developed, it was important to determine a quantity that would correspond to classical momentum. The same is true in ED. The classical definition of momentum $p = m \frac{dx}{dt}$ is not appropriate for our purposes since the particle does not follow a differentiable path. There are other definitions of momentum that might be useful for our purposes to serve as generators of translations.

The translation operator is denoted \hat{T}_{ε} where ε is the length of translation. The transla-

tion operator acting on a wave function results in

$$\widehat{T}_{\varepsilon}\psi(x) = \psi(x+\varepsilon)$$

where the right side of the equation can be expanded to

$$\psi(x+\varepsilon) = \psi(x) + \frac{\partial \psi(x)}{\partial x}\varepsilon.$$

For infinitesimal values of ε , the translation operator can be expressed as

$$\begin{split} \widehat{T}_{\varepsilon} &= 1 + \varepsilon \frac{\partial}{\partial x} \\ &= 1 + \frac{i\varepsilon}{\hbar} (-i\hbar \frac{\partial}{\partial x}) \\ &= 1 + \frac{i\varepsilon}{\hbar} \widehat{p} \end{split}$$

which gives the standard quantum mechanical definition of momentum

$$\widehat{p} = -i\hbar \frac{\partial}{\partial x} \tag{3.41}$$

where \hat{p} is the generator of infinitesimal space translations. The values produced by operating on the momentum eigenfunction with the operator \hat{p} are the eigenvalues, or the momentum values that would be obtained from measurements. From equation 3.41, it is clear that this momentum depends on the wave function alone and is therefore epistemic rather than ontic. This momentum will be referred to as the quantum mechanical momentum p_q .

Momentum can also be calculated for each of the velocities u, b, and v from eqs. 3.28,

3.27, and 3.29.

$$p_d = mb = \hbar \nabla \phi \tag{3.42}$$

$$p_o = mu = -\hbar\nabla\log\rho^{1/2} \tag{3.43}$$

$$p_c = mv = \hbar \nabla \left(\phi - \log \rho^{1/2} \right) \tag{3.44}$$

where p_d is the drift momentum, p_o is the osmotic momentum and p_c is the current momentum. The relationship between these three momenta is the same as that between the velocities.

$$p_c = p_d + p_o$$

Since ρ vanishes at infinity, $\langle p_o \rangle = 0$ and therefore

$$\langle p_d \rangle = \langle p_c \rangle$$
.

To determine the relationship between the quantum and current/drift momenta, the expectation values for the quantum momentum can be calculated using $\psi = \rho^{1/2} \exp(i\Phi)$ where $\Phi = \phi - \log \rho^{1/2}$.

$$\langle p_q \rangle = \int d^3 x \psi^* (-i\hbar \partial^a) \psi$$

$$\begin{aligned} \langle p_q \rangle &= -i\hbar \int d^3 x \rho (\partial^a \log \rho^{1/2} + i\partial^a \phi - i\partial^a \log \rho^{1/2}) \\ &= \hbar \left\langle \partial^a (\phi - \log \rho^{1/2}) \right\rangle \\ &= \langle p_c \rangle \end{aligned}$$

Therefore, the expectation values for the current momentum, drift momentum, and quantum momentum coincide. Caticha (2015a) The result is a definition of momentum that is non-local, epistemic, and provides definite values for momentum. The momentum, therefore, is not a property of the particle itself, but rather the probability distribution. The subject of

momentum will be discussed in more detail in a later chapter.

3.7 Many Particles

Up to this point, the discussion has focused on the special situation of a single particle in order to simplify the development of the theory. We now want to move on to the more general situation of many particles that are not identical. To do this, we need to revisit some of the components of ED that have been previously discussed. Much of what has already been covered is not affected by the change to multiple particles, so we will not discuss these in great detail but rather concentrate on those topics that demonstrate the important differences.

3.7.1 The Microstates

Before continuing, we need to define the space in which the particles reside. At the beginning of this chapter, we stated that the particle existed in a flat 3-d Euclidean space X with metric δ_{ab} . The N-particle configuration space $X_N = X \times ... \times X$ can also be assumed to be flat. As before, we can assume that each particle has a definite position $x_n^a \in X_N$ where n = 1, ..., Ncorresponds to the particle and a = 1, 2, 3 corresponds to the spatial coordinates. The question that arises is whether or not each particle participates equally in the dynamics. To answer this, let us look at the dynamics of the system.

3.7.2 The Constraints

The constraint that restricts the motion of a particle to small steps, eq. 3.1, can be expressed for the many particle situation as

$$\left\langle \Delta x_n^a \Delta x_n^b \right\rangle \delta_{ab} = \kappa_n.$$

We have moved from the picture of a single particle taking small steps to many particles, each taking small steps. The step size is described by κ_n , a small constant for each particle that is independent of position.

As before, each particle's motion is influenced by a 'drift' potential $\phi = \phi(x_1, x_2, ..., x_N)$. The constraint that each particle's motion is influenced by this potential can be expressed as

$$\sum_{n=1}^{N} \left\langle \Delta x_n^a \right\rangle \frac{\partial \phi}{\partial x_n^a} = \kappa'$$

where κ' is another small constant that is also position independent. Notice that this equation states that a particle's motion depends on the position of every other particle in the system.

3.7.3 The Transition Probability

These constraints lead to the transition probability

$$P(x'|x) = \frac{1}{\zeta} \exp \sum_{n} \left[-\frac{1}{2} \alpha_n \Delta x_n^a \Delta x_n^b \delta_{ab} + \Delta x_n^a \frac{\partial \phi}{\partial x_n^a} \right]$$

where $\zeta = \zeta(x, \alpha_n, \alpha')$ is a normalization constant and the Lagrange multiplier α_n is determined from

$$\frac{\partial \log \zeta}{\partial \alpha_n} = -\frac{\kappa_n}{2}.$$

The transition probability is Gaussian and can be expressed as

$$P(x'|x) = \frac{1}{Z} \exp\left[-\frac{1}{2}\sum_{n} \alpha_n \delta_{ab} \left(\Delta x_n^a - \langle \Delta x_n^a \rangle\right) \left(\Delta x_n^b - \langle \Delta x_n^b \rangle\right)\right]$$
(3.45)

where Z is another normalization factor and

$$\Delta x_n^a = \langle \Delta x_n^a \rangle + \Delta w_n^a$$

where

$$\langle \Delta x_n^a \rangle = \frac{1}{\alpha_n} \delta_{ab} \frac{\partial \phi}{\partial x_n^b} \tag{3.46}$$

and

$$\begin{split} \langle \Delta w_n^a \rangle &= 0 \eqno(3.47) \\ \langle \Delta w_n^a \Delta w_n^b \rangle &= \frac{1}{\alpha_n} \delta_{ab}. \end{split}$$

From these equations, it is clear that each particle is following a dynamics that is similar to that of the single particle. Each particle is undergoing small steps consisting of random fluctuations with a slight bias due to the potential ϕ . But we still have the question concerning each particle's contribution to the dynamics. To answer this question, we turn to information geometry.

3.7.4 The Metric of Configuration Space

For the single particle, the metric of the configuration space is obvious, $g_{ab} = \delta_{ab}$. For more particles, the metric of the configuration space is not so obvious. Just as for the single particle, each point $x_n^a \in X_N$ has a corresponding transition probability distribution P(x'|x). Therefore, the space X_N is a statistical manifold described by the information metric

$$\gamma_{AB} = C \int dx' P(x'|x) \frac{\partial \log P(x'|x)}{\partial x^A} \frac{\partial \log P(x'|x)}{\partial x^B}$$

where C is an arbitrary positive constant and $x^A = x_n^a$ will be used as an abbreviated means of expressing the a^{th} coordinate of the n^{th} particle. Returning to the description of the Lagrange multiplier α in terms of the time interval Δt , eq. 3.12 can be written for multiple particles as

$$\alpha_n = \frac{m_n}{\eta} \frac{1}{\Delta t}.$$
(3.48)

As before, α_n is related to the size of the fluctuations. A particle with less inertia should experience larger fluctuations and vice versa. The m_n terms then describe the inertia, and therefore the mass, of each particle.

By using equations 3.45 and 3.48 the information metric can be expressed as

$$\gamma_{AB} = C \frac{m_n}{\eta \Delta t} \delta_{AB}$$

which diverges as the time interval approaches zero. This is reasonable. If we look at two probability distributions, P(x'|x) and $P(x'|x + \Delta x)$, we know that if the Gaussians are wide they overlap and it is difficult to tell them apart. If they are narrow, they are more easily distinguished which corresponds to a greater information difference. So as $\Delta t \to 0$, $\gamma_{AB} \to \infty$. However, we would like a distance that is useful regardless of the value of Δt that we choose. To accomplish this, we can set $C \propto \Delta t$.

Since γ_{AB} will always appear in the combination $\frac{\eta \Delta t}{C} \gamma_{AB}$, it is convenient to introduce the 'mass' tensor

$$m_{AB} = \frac{\eta \Delta t}{C} \gamma_{AB} = m_n \delta_{AB}$$

as well as its inverse, the 'diffusion' tensor

$$m^{AB} = \frac{C}{\eta \Delta t} \gamma^{AB} = \frac{1}{m_n} \delta^{AB}.$$

Therefore, the metric of the configuration space is proportional to the mass tensor. This is consistent with our earlier statement that the size of fluctuations is inversely dependent on the mass of the particle. In this case, we have many particles and the mass tensor is a means of describing the contribution of each particle to the overall dynamics. [Caticha *et al.* (2015)]

3.7.5 The Dynamics

The Fokker-Planck equation equation for the many particle case can be written

$$\partial_t \rho = -\partial_A \left(b^A \rho \right) + \frac{\eta m^{AB}}{2} \partial_A \partial_B \rho$$

or, as in eq. 3.25, a continuity equation

$$\partial_t \rho = -\partial_A(\rho v^A)$$

where v is once again the current velocity

$$v^A = b^A + u^A$$

and the osmotic velocity is

$$u^A = -\eta m^{AB} \partial_B \log \rho^{1/2}.$$

The ensemble Hamiltonian, determined by the same process as the single particle, takes the form

$$H\left[\rho,\Phi\right] = \int dx \frac{1}{2} \rho m^{AB} \partial_A \Phi \partial_B \Phi + F\left[\rho\right].$$

An interesting result from the Hamiltonian for an ensemble of particles is seen when looking at the displacement of an arbitrary functional $f[\rho, \Phi]$. For a spatial displacement ε^a , the change in $f[\rho, \Phi]$ can be expressed as

$$\delta_{\varepsilon} f[\rho, \Phi] = \{ f, P_a \varepsilon^a \}$$

where

$$P_a = \int d^{3N} x \rho \sum_n \frac{\partial \Phi}{\partial x_n^a} = \int d^{3N} x \rho \frac{\partial \Phi}{\partial X^a}$$
(3.49)

is the a^{th} component of the total momentum and X^a are the coordinates of the center of

mass.

$$X^a = \frac{1}{M} \sum_n m_n x_n^a$$

Returning to the choice of the functional $F[\rho]$, again it determines the dynamics of the system. We now need an expression for the functional that depends on the mass tensor, and therefore describes the dynamics of the entire system. Because of the informational nature of the development of the dynamics, it should depend on the mass tensor m_{AB} and the information tensor $I_{AB}[\rho]$. This allows the construction of the functional

$$F[\rho] = \xi m^{AB} I_{AB}[\rho] + \int dx \rho V$$

where the trace $m^{AB}I_{AB}$ is also known as the 'quantum' or 'osmotic' potential. The connection between the Fisher information metric and the quantum potential is discussed in Caticha *et al.* (2015). This quantum potential is particularly important for the dynamics of the system.

With this choice of $F[\rho]$, the generalized Hamilton-Jacobi equation 3.34 takes the form

$$-\partial_t \Phi = \frac{1}{2} m^{AB} \partial_A \Phi \partial_B \Phi + V - 4\xi m^{AB} \frac{\partial_A \partial_B \rho^{1/2}}{\rho^{1/2}}.$$

This equation, along with the coupled equations 3.31 and 3.33, produce the Schrodinger equation

$$i\hbar\partial_t\Psi = -\frac{\hbar^2 m^{AB}}{2}\partial_A\partial_B\Psi + V\Psi$$
$$= \sum_n \frac{-\hbar^2}{2m_n} \nabla_n^2\Psi + V\Psi.$$

From this, we can see that the dynamics of a system of many particles is the result of each particle behaving much as a single particle, except that the potential driving that motion is dependent on the position of every other particle in the system. This is the mechanism behind entanglement of particles. You cannot describe the motion of a single particle without taking into account all of the other particles in the system.

Chapter 4

Wave Packet Expansion

Now that the dynamics has been developed, we can examine the simplest example, that of the free particle. The development here consists primarily of unpublished work by the author.

We start with the specific case of a wave packet in one-dimension with zero initial momentum. For simplicity, the following notation will be used for the wave function.

$$\psi = \rho^{1/2} e^{i\Phi} = \exp(R + i\Phi)$$

For the sake of convenience, we start with the usual Gaussian wave packet centered at x = 0.

$$\psi(x,0) = \frac{1}{\left(2\pi\sigma_0^2\right)^{1/4}} \exp\left(-\frac{x^2}{4\sigma_0^2}\right) = \exp[R(x,0) + i\Phi(x,0)]$$

The initial probability distribution is

$$\rho(x,0) = \psi^*(x,0)\psi(x,0) = \frac{1}{\left(2\pi\sigma_0^2\right)^{1/2}}\exp\left(-\frac{x^2}{2\sigma_0^2}\right).$$

The time-evolved probability density can be written as

$$\rho(x,t) = \frac{1}{\left(2\pi\sigma_t^2\right)^{1/2}} \exp\left(-\frac{x^2}{2\sigma_t^2}\right)$$

with variance

$$\sigma_t^2 = \sigma_0^2 \left[1 + \left(\frac{\hbar t}{2m\sigma_0^2} \right)^2 \right].$$

This variance can be expressed more simply by the introduction of a characteristic time T defined by

$$\frac{\hbar T}{2m\sigma_0^2} = 1$$

producing

$$\sigma_t^2 = \sigma_0^2 \left[1 + \left(\frac{t}{T}\right)^2 \right]. \tag{4.1}$$

This allows the corresponding time evolved wave function to be expressed as

$$\psi(x,t) = \frac{1}{\left(2\pi\sigma_0^2\right)^{1/4} \left(1 + i\frac{t}{T}\right)^{1/2}} \exp\left(-\frac{x^2}{4\sigma_0^2 (1 + i\frac{t}{T})}\right).$$
(4.2)

In order to put the wave function in a form that will make later calculations easier, we use the relationship:

$$1 + i\frac{t}{T} = \left[1 + \frac{t^2}{T^2}\right]^{1/2} \exp(i\alpha_t)$$

where $\alpha_t = \arctan(t/T)$.

The wave function is now

$$\psi(x,t) = \frac{1}{\left(2\pi\sigma_0^2\right)^{1/4} \left(1 + \frac{t^2}{T^2}\right)^{1/4}} \exp\left(-\frac{x^2}{4\sigma_0^2 \left(1 + \frac{t^2}{T^2}\right)} \left(1 - i\frac{t}{T}\right) - i\frac{\alpha_t}{2}\right)$$

or in terms of the time dependent variance

$$\psi(x,t) = \frac{1}{(2\pi\sigma_t^2)^{1/4}} \exp\left(-\frac{x^2}{4\sigma_t^2}\left(1-i\frac{t}{T}\right) - i\frac{\alpha_t}{2}\right).$$
(4.3)

This shows that the wave packet expands with time. A closer look at the expansion can be accomplished by examining the dynamics of the system.

From eq. 4.3, the expression for R can be written

$$R(x,t) = -\frac{x^2}{4\sigma_t^2} - \frac{1}{4}\log(2\pi\sigma_t^2)$$

and the phase Φ can be written

$$\Phi(x,t) = \frac{x^2}{4\sigma_t^2} \frac{t}{T} - \frac{\alpha_t}{2}.$$
(4.4)

For the single particle, the dynamics of the probability distribution can be described by the following. From equations 3.27, 3.28, and 3.29 we can calculate the velocities.

The current velocity is

$$v(x,t) = \frac{\hbar}{m} \bigtriangledown \Phi(x,t)$$

= $\frac{\hbar}{m} \left(\frac{x}{2\sigma_t^2} \frac{t}{T} \right)$
= $x \frac{t}{t^2 + T^2}.$ (4.5)

The osmotic velocity, or the tendency for the probability to flow down the density gradient is

$$u(x,t) = -\frac{\hbar}{m} \nabla R$$

= $\frac{\hbar}{m} \left(\frac{x}{2\sigma_t^2}\right)$
= $x \frac{T}{t^2 + T^2}$ (4.6)

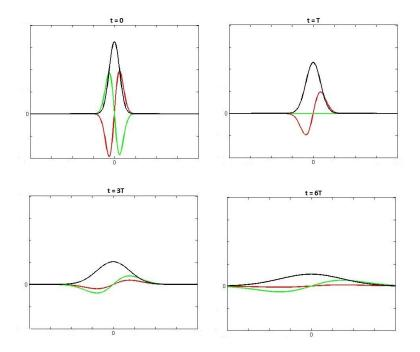


Figure 4.1: Time evolution of the probability density of a single particle in multiples of the characteristic time T (black) shown with the corresponding osmotic flux (red) and the drift flux (green).

and the drift velocity, the tendency to flow up the gradient of the drift potential, is

$$b(x,t) = v(x,t) - u(x,t)$$

= $x \frac{t-T}{t^2 + T^2}$. (4.7)

The probability density ρ (black) is plotted vs. position in figure 4.1 along with osmotic flux ρu (red) and the drift flux ρb (green) in order to illustrate their effects on the probability density.

Looking at the drift flux (green) it is apparent that for times less than T, the drift velocity drives the probability distribution inward, thus concentrating ρ . At time T, the drift flux is zero momentarily, and then for times greater than T the drift drives the probability density away outward. For times much larger than T, equation 4.7 approaches b = x/t which is simply the conventional velocity. Therefore at large times the drift is the dominant motion. By looking at the osmotic flux (red) it is apparent that this effect drives the probability density outward at all times. Although it dominates the motion at very small times, its influence decreases as time progresses. At large times, the osmotic flux approaches zero. This is consistent with what we would expect. The osmotic velocity is related to the gradient of the probability distribution. As the probability distribution approaches a uniform distribution the gradient, and therefore the osmotic velocity, will approach zero.

This chapter explored the simplest of the elementary examples that are the subject of this work. Before moving on, we are going to apply the tools developed in the previous chapter to the subject of interference.

Chapter 5

Interference

At the heart of many of the most important phenomena in quantum mechanics is interference. In this chapter, we are going to look at the basic ideas and calculations that arise from interference before we move on to its application in subsequent chapters. The approach in this chapter is based on unpublished work of the author.

5.1 Classical Interference

The conventional viewpoint of quantum interference dates back to the earlier topic of classical wave interference. When two waves interact, or meet at the same point in space, the displacement of the resulting wave form at any point is the sum of the displacements of the component waves at that point. The first example used to demonstrate this is usually the traveling wave on a stretched string. Although a one-dimensional problem, this establishes the concepts necessary to understand the phenomenon. Other examples include water waves in ripple tanks where a two-dimensional image is generated as the two-dimensional waves interact. It is also easily observed in the double slit experiment with light. In each of these situations the wave forms, in terms of particle displacements or field strength variations, are combined to produce an overall displacement function. This equation allows a description of the wave form at any position and time.

5.2 Quantum Interference

5.2.1 The wave function

The quantum mechanical wave function, like the classical wave equation, also involves amplitudes. However, these amplitudes don't correspond to displacements in position or variations in fields, but rather probabilities. The wave functions are used to determine the probabilities of the outcomes of measurements.

For the discrete case, we will look at a state vector of the form

$$|\alpha\rangle = \sum_{i} a_{i} |\alpha_{i}\rangle \tag{5.1}$$

where the $|\alpha_i\rangle$ are the basis states and the coefficients a_i are the amplitudes. The probability of a particular state being occupied can be found using the Born Rule, which states that the square of the amplitude is the probability. So, the probability of $|\alpha_i\rangle$ being occupied is $|a_i|^2$.

The interpretation of these results according to standard quantum mechanics (SQM) is that the particle exists in all of its available states simultaneously with the distribution given by the probability of the state being occupied. This is one of those areas in which students have a great deal of difficulty. The thought of a particle being in different positions (for example) at the same time is quite counterintuitive.

Erwin Schrödinger Schrödinger (1935b) illustrated this through his famous thought experiment. A cat is placed in a box along with a device that has a 50% chance of releasing poison and killing the cat at some time within the next hour. The box is closed and an hour passes. At this point, without looking into the box, it is not known whether the cat is alive or dead. According to quantum mechanics, the wave function for the cat should consist of equally weighted terms representing the alive state and the dead state. In this hypothetical situation, according to SQM, the cat exists in both the alive state and dead state at the same time. Opening the box and looking inside is the measurement that collapses the wave function to either the alive state or the dead state. Schrodinger intended this thought experiment as a means of demonstrating that the Copenhagen Interpretation, taken to its extreme, gives nonsensical results. However, this is exactly what SQM states. In fact, it takes it even further. It states that the particle has no inherent properties until a measurement occurs. Until I measure the spin along the x-direction, for example, it has no value. It is the act of measurement that brings about the value. In classical physics, an object has particular properties such as mass, position, temperature, speed, etc. that can be measured. The object has these particular values at every instant in time independent of the property I choose to measure, or if I measure it at all. A quantum object, according to SQM, does not have any definite properties until one is measured.

5.2.2 The measurement problem

Herein lies one of the most puzzling problems in quantum mechanics; the measurement problem. As shown in eq. 5.1, the wave function can be expressed as a linear superposition of all possible states corresponding to a particular quantity, such as position. This wave function then evolves deterministically according to Schrodinger's equation. However, when a measurement is made of the quantity corresponding to that particular operator, the value determined is the eigenvalue of one of those states. In other words, the wave function has instantly changed from the superposition containing multiple possible states to a definite one with a single determined state. Schrodinger's equation is not consistent with this discontinuous evolution of the wave function. The Copenhagen Interpretation deals with the problem through the use of the projection postulate which states that the interaction with the measuring device somehow causes the collapse of the wave function and doesn't concern itself with any explanation or justification past that. There have been many attempts to justify or explain this occurrence by proponents of alternate theories of quantum mechanics. In fact, many of these alternate interpretations were developed in response to the measurement problem. This is one of the topics that clearly delineates the differences between the various interpretations of quantum mechanics. In the ED approach, there is no problem. Although there are multiple measurements that can be carried out, they essentially come down to a measurement of position. The measurement corresponds to obtaining more information about the system, at which point the probability density is updated to reflect the new information. [Johnson and Caticha (2012), Vanslette and Caticha (2017)]

5.3 Superposition in Entropic Dynamics

In the previous chapter we explored the dynamics of a particle described by a single Gaussian distribution. Now we are going to look at the same particle described by two Gaussian distributions. Essentially, we are going to look at the way in which two probability distributions interact.

The individual functions can be expressed as:

$$\psi_1 = \rho_1^{1/2} e^{i\varphi_1} = e^{R_1 + i\varphi_1}$$

and

$$\psi_2 = \rho_2^{1/2} e^{i\varphi_2} = e^{R_2 + i\varphi_2}$$

where $R = \log(\rho^{1/2})$ and φ is the phase of the wave function.

We can combine these two wave functions in any linear combination. We will explore a few useful cases that will be used in the following chapters.

5.3.1 The general case: two wave functions with arbitrary complex amplitudes

The two wave functions can be superposed according to

$$\Psi(x,t) = \widehat{\alpha}\psi_1 + \widehat{\beta}\psi_2$$

= $\widehat{\alpha}\rho_1^{1/2}e^{i\varphi_1} + \widehat{\beta}\rho_2^{1/2}e^{i\varphi_2}$ (5.2)

where $\hat{\alpha}$ and $\hat{\beta}$ refer to complex numbers. These complex numbers can be expressed as

$$\widehat{\alpha} = \alpha e^{i\varphi_{\alpha}}$$
$$\widehat{\beta} = \beta e^{i\varphi_{\beta}}$$

allowing eq. 5.2 to be written

$$\Psi(x,t) = \alpha \rho_1^{1/2} e^{i\varphi_1'} + \beta \rho_2^{1/2} e^{i\varphi_2'}$$

$$e^{R+i\varphi} = \alpha e^{R_1 + i\varphi_1'} + \beta e^{R_2 + i\varphi_2'}$$
(5.3)

where

$$\varphi_1' = \varphi_1 + \varphi_\alpha$$
$$\varphi_2' = \varphi_2 + \varphi_\beta.$$

The corresponding probability density is

$$\rho(x,t) = \Psi^*(x,t)\Psi(x,t) = \alpha^2 e^{2R_1} + \beta^2 e^{2R_2} + 2\alpha\beta e^{R_1+R_2}\cos(\varphi_1' - \varphi_2').$$

To calculate the ED velocities, we start by differentiating eq. 5.3

$$\Psi (\nabla R + i\nabla \varphi) = \alpha \psi_1 (\nabla R_1 + i\nabla \varphi'_1) + \beta \psi_2 (\nabla R_2 + i\nabla \varphi'_2)$$

(\alpha \psi_1 + \beta \psi_2)(u - iv) = \alpha \psi_1(u_1 - iv_1) + \beta \psi_2(u_2 - iv_2)
= \frac{1}{2}(u_1 + u_2 - iv_1 - iv_2)(\alpha \psi_1 + \beta \psi_2) + \frac{1}{2}(u_1 - u_2 - iv_1 + iv_2)(\alpha \psi_1 - \beta \psi_2)

and dividing by $(\alpha \psi_1 + \beta \psi_2)$

$$(u - iv) = \frac{1}{2}(u_1 + u_2 - iv_1 - iv_2) + \frac{1}{2}(u_1 - u_2 - iv_1 + iv_2)\frac{(\alpha\psi_1 - \beta\psi_2)}{(\alpha\psi_1 + \beta\psi_2)}.$$
 (5.4)

Using

$$\frac{(\alpha\psi_1 - \beta\psi_2)}{(\alpha\psi_1 + \beta\psi_2)} = \frac{(\alpha\psi_1 - \beta\psi_2)(\alpha\psi_1^* + \beta\psi_2^*)}{|(\alpha\psi_1 + \beta\psi_2)|^2} = \frac{\alpha^2\psi_1\psi_1^* - \beta^2\psi_2\psi_2^* + \alpha\beta\psi_1\psi_2^* - \alpha\beta\psi_2\psi_1^*}{|(\alpha\psi_1 + \beta\psi_2)|^2}$$
(5.5)

the numerator can be expressed as

$$\begin{aligned} \alpha^{2}\psi_{1}\psi_{1}^{*} &-\beta^{2}\psi_{2}\psi_{2}^{*} + \alpha\beta\psi_{1}\psi_{2}^{*} - \alpha\beta\psi_{2}\psi_{1}^{*} \\ &= \alpha^{2}e^{(R_{1}+i\varphi_{1}')}e^{(R_{1}-i\varphi_{1}')} - \beta^{2}e^{(R_{2}+i\varphi_{2}')}e^{(R_{2}-i\varphi_{2}')} + \alpha\beta e^{(R_{1}+i\varphi_{1}')}e^{(R_{2}-i\varphi_{2}')} \\ &- \alpha\beta e^{(R_{2}+i\varphi_{2}')}e^{(R_{1}-i\varphi_{1}')} \\ &= \alpha^{2}e^{2R_{1}} - \beta^{2}e^{2R_{2}} + \alpha\beta e^{(R_{1}+R_{2}+i(\varphi_{1}'-\varphi_{2}'))} - \alpha\beta e^{(R_{1}+R_{2}-i(\varphi_{1}'-\varphi_{2}'))} \\ &= \alpha^{2}e^{2R_{1}} - \beta^{2}e^{2R_{2}} - 2i\alpha\beta e^{(R_{1}+R_{2})}\sin(\varphi_{1}'-\varphi_{2}'). \end{aligned}$$
(5.6)

Likewise, the denominator of eq. 5.5 can be expressed as

$$\begin{aligned} |(\alpha\psi_{1} + \beta\psi_{2})|^{2} \\ &= \alpha^{2}e^{(R_{1} + i\varphi'_{1})}e^{(R_{1} - i\varphi'_{1})} + \beta^{2}e^{(R_{2} + i\varphi'_{2})}e^{(R_{2} - i\varphi'_{2})} + \alpha\beta e^{(R_{1} + i\varphi'_{1})}e^{(R_{2} - i\varphi'_{2})} \\ &+ \alpha\beta e^{(R_{2} + i\varphi'_{2})}e^{(R_{1} - i\varphi'_{1})} \\ &= \alpha^{2}e^{2R_{1}} + \beta^{2}e^{2R_{2}} + 2\alpha\beta e^{(R_{1} + R_{2})}\cos(\varphi'_{1} - \varphi'_{2}). \end{aligned}$$
(5.7)

Plugging those back in to eq. 5.4 we obtain

$$(u - iv) = \frac{1}{2}(u_1 + u_2 - iv_1 - iv_2) + \frac{1}{2}(u_1 - u_2 - iv_1 + iv_2)\frac{\alpha^2 e^{2R_1} - \beta^2 e^{2R_2} - 2i\alpha\beta e^{(R_1 + R_2)}\sin(\varphi'_1 - \varphi'_2)}{\alpha^2 e^{2R_1} + \beta^2 e^{2R_2} + 2\alpha\beta e^{(R_1 + R_2)}\cos(\varphi'_1 - \varphi'_2)}.$$
(5.8)

We now can break this equation into real and imaginary parts and obtain expressions for the osmotic velocity u and the current velocity v

$$u = \frac{1}{2}(u_1 + u_2)$$

$$+ \frac{1}{2}\frac{(u_1 - u_2)(\alpha^2 e^{2R_1} - \beta^2 e^{2R_2}) + (v_1 - v_2)(2\alpha\beta e^{(R_1 + R_2)}\sin(\varphi'_1 - \varphi'_2))}{\alpha^2 e^{2R_1} + \beta^2 e^{2R_2} + 2\alpha\beta e^{(R_1 + R_2)}\cos(\varphi'_1 - \varphi'_2)}$$
(5.9)

$$v = \frac{1}{2}(v_1 + v_2)$$

$$+ \frac{1}{2}\frac{(v_1 - v_2)(\alpha^2 e^{2R_1} - \beta^2 e^{2R_2}) - (u_1 - u_2)(2\alpha\beta e^{(R_1 + R_2)}\sin(\varphi'_1 - \varphi'_2))}{\alpha^2 e^{2R_1} + \beta^2 e^{2R_2} + 2\alpha\beta e^{(R_1 + R_2)}\cos(\varphi'_1 - \varphi'_2)}.$$
(5.10)

Notice that these equations are true regardless of the form of the probability distribution that we choose. They depend only on the probability densities, phases, and calculated velocities of the original two wave functions. One of the most surprising aspects of this approach is the fact that nothing is actually interfering here in the usual sense of the word. We are strictly looking at probabilities and the rates at which those probabilities are changing.

For $\alpha \gg \beta$, the terms containing β^2 and $\alpha\beta$ can be neglected, producing

$$v(x,t) = \frac{1}{2}(v_1 + v_2) + \frac{1}{2}\frac{(v_1 - v_2)(\alpha^2 e^{2R_1})}{\alpha^2 e^{2R_1}}$$
$$= v_1.$$

Therefore, for situations where one wave function is highly favored, it will dominate the dynamics of the system as expected. The importance of this result will be seen in the next chapter on the Double Slit phenomenon.

To further explore this phenomenon, we can look at some special cases that will be of use later.

5.3.2 Two equally weighted wave functions with complex amplitude

Let us look at the more specific example of two wave functions that are equally weighted and where one of the functions has an imaginary amplitude.

$$\Psi(x,t) = \frac{1}{\sqrt{2}}(\psi_1 + i\psi_2)$$

$$e^{R+i\varphi} = \frac{1}{\sqrt{2}} \left(e^{R_1 + i\varphi_1} + ie^{R_2 + i\varphi_2} \right)$$
(5.11)

By following a similar process as the previous example, the probability density is

$$\rho = e^{R_1 + R_2} [\cosh(R_1 - R_2) + \sin(\varphi_1 - \varphi_2)]$$
(5.12)

and the osmotic and current velocities are

$$u = \frac{1}{2}(u_1 + u_2) + \frac{1}{2}(u_1 - u_2)\frac{\sinh(R_1 - R_2) + \sin(\varphi_1 - \varphi_2)}{\cosh(R_1 - R_2) + \cos(\varphi_1 - \varphi_2)}$$
(5.13)

$$v = \frac{1}{2}(v_1 + v_2) + \frac{1}{2}(v_1 - v_2)\frac{\sinh(R_1 - R_2) + \sin(\varphi_1 - \varphi_2)}{\cosh(R_1 - R_2) + \cos(\varphi_1 - \varphi_2)}$$
(5.14)

giving the drift velocity

$$b = v - u$$

= $\frac{1}{2}(b_1 + b_2) + \frac{1}{2}(b_1 - b_2) \frac{\sinh(R_1 - R_2) + \sin(\varphi_1 - \varphi_2)}{\cosh(R_1 - R_2) + \cos(\varphi_1 - \varphi_2)}.$ (5.15)

The results here are quite similar to the previous case. Again, the velocities can be expressed in terms of the probability densities, phases, and velocities of the component wave functions.

5.3.3 Two equally weighted wave functions with real amplitudes

The simplest combination is

$$\Psi(x,t) = \frac{1}{\sqrt{2}}(\psi_1 + \psi_2)$$
$$e^{R+i\varphi} = \frac{1}{\sqrt{2}} \left(e^{R_1 + i\varphi_1} + e^{R_2 + i\varphi_2} \right)$$

Following a similar process as the general example, the probability density is

$$\rho = e^{R_1 + R_2} [\cosh(R_1 - R_2) + \cos(\varphi_1 - \varphi_2)]$$
(5.16)

and the osmotic and current velocities are

$$u = \frac{1}{2}(u_1 + u_2) + \frac{1}{2}\frac{(u_1 - u_2)\sinh(R_1 - R_2) + (v_1 - v_2)\sin(\varphi_1 - \varphi_2)}{\cosh(R_1 - R_2) + \cos(\varphi_1 - \varphi_2)}$$
(5.17)

$$v = \frac{1}{2}(v_1 + v_2) + \frac{1}{2}\frac{(v_1 - v_2)\sinh(R_1 - R_2) - (u_1 - u_2)\sin(\varphi_1 - \varphi_2)}{\cosh(R_1 - R_2) + \cos(\varphi_1 - \varphi_2)}$$
(5.18)

giving the drift velocity

$$b = v - u$$

$$= \frac{1}{2}(b_1 + b_2) + \frac{1}{2}\frac{(b_1 - b_2)\sinh(R_1 - R_2) + (v_1 - v_2 + u_1 - u_2)\sin(\varphi_1 - \varphi_2)}{\cosh(R_1 - R_2) + \cos(\varphi_1 - \varphi_2)}.$$
(5.19)
(5.20)

Again, these results are similar to the general case and depend only on the probability densities, phases and velocities of the component wave functions. These equations will be instrumental in the next chapter on the double slit experiment.

Chapter 6

Double-Slit Interference

All of quantum mechanics can be gleaned from carefully thinking through the implications of this single experiment, so it's well worth discussing. Richard Feynman

We now return to a subject mentioned earlier in chapter 2, the double slit experiment. It was mentioned briefly to illustrate the topic of quantum probability. The subject will be expanded here using the tools developed in chapter 5 and is the work of the author.

6.1 Motivation

The double-slit interference experiment is of particular importance in physics. A careful analysis of this phenomenon illustrates many of the fundamental ideas in quantum mechanics. In fact, one of the strengths of this experiment is that it demonstrates clearly many of the central puzzles encountered in this field. According to Feynman, it contains the "only mystery" of quantum mechanics.

An additional reason that this phenomenon is important is that it is often a student's first exposure to quantum mechanics. Typically, textbooks start the topic with the presentation of the quantization of energy. Through the discussion of the blackbody radiation problem and the photoelectric effect, the quantization of light is introduced. This quantum of light energy is defined as the photon, and the wave-particle duality of light presented. Most students up to this point have no problem. They may be a little suspicious of the idea of light being both a wave and a particle, but they generally accept it. The next step in the traditional presentation is to posit that if things that have been considered waves can have particle properties, then perhaps things that we consider particles can have wave properties. This is the reasoning behind deBroglie's theory of matter waves. A test of this idea is to see if particles, such as electrons, demonstrate a wave property. One way to determine this is to see if a beam of electrons produces an interference pattern when passed through two slits. When the experiment is performed, the interference pattern is observed. The conclusion here is that electrons do have wave properties. Students at this point are usually still following along. Once they accept that photons have wave and particle properties it is not a huge stretch to think that electrons might behave the same way, though perhaps it is a little more unsettling. The surprise comes when the intensity of the beam is decreased until only one electron at a time is passing through. The reasonable prediction is that interference will not be observed since there needs to be something going through both slits in order to interfere. When the experiment is carried out, the same interference pattern emerges. The creation of an interference pattern at this point implies some ideas that are quite disturbing. It is here that many students (at least those paying attention) will respond with disbelief as this makes no sense from a purely classical viewpoint. From this point on, quantum mechanics becomes 'magic' to many students, which is unfortunate. For those that continue on in the study of physics, this view doesn't change. It is simply that they become accustomed to it and no longer let it deter them from carrying out the calculations. One of the goals of the Entropic Dynamics (ED) approach is to give an alternate way of thinking about quantum mechanics. It is still not classical by any means, but it does involve concepts that are more familiar and therefore easier to picture.

6.2 Interpretations

Before moving forward, let us look at the way that some interpretations of quantum mechanics approach the double slit experiment. It is in the discussion of the double-slit experiment that many of the differences between the various interpretations are most evident.

6.2.1 Copenhagen Interpretation

The quantum description of the double slit experiment most often presented is that of the Copenhagen Interpretation (CI). Although there are many variations of this interpretation, one explanation that is often used is that, due to the wave nature of the electron, its position is undefined. The particle effectively passes through both slits simultaneously, interfering with itself. This idea that the particle can pass through both slits simultaneously is one of the more troublesome ideas for students. This is consistent with the viewpoint that the particle has no inherent properties, such as position, until measured (detected at the screen). According to CI, there is no reference to a trajectory or discussion of the motion of the particle between emission and detection. [Bohr (1934), Stapp (1972)]

6.2.2 DeBroglie-Bohm Pilot Wave

In this theory, the electron has a well defined trajectory that is determined by a guiding wave function. Therefore, the electron does go through just one of the slits. It is the wave function that interferes with itself and establishes a probability density based on the set up. The particle tends to follow the paths determined by the probability density established by the pilot wave. While there are similarities between this interpretation and ED, they differ in that in the DeBroglie-Bohm approach the wave function is real. It is an attempt to describe the actual motion of the particle. ED, on the other hand, only addresses the dynamics of the probability density. [Bohm and Hiley (1982)]

6.2.3 Stochastic Mechanics

In this theory, the electron is modeled as a particle with physically real trajectories whose motion is described by the equations for stochastic motion. This theory is similar to the DeBroglie-Bohm theory except the trajectories are not smooth, but are those of a particle undergoing real stochastic forces. ED has some similarities to this approach in that the mathematics used to describe the evolution of the probability density are those of stochastic motion. But unlike Stochastic Mechanics, the particles in ED are not subject to these stochastic forces. [Nelson (1985)]

6.3 The Entropic Dynamics Approach

The most important difference between standard quantum mechanics (SQM) and ED is in the conceptual description of what is occurring. In ED, the particle has a definite position at all times, therefore it can only pass through one slit or the other. It is not known which slit it passes through, which is why probabilities are necessary, but it can only pass through one.

6.3.1 Setup

The setup for this simulation is the following:

There is a beam (in this case a single particle) moving in the y-direction that is incident on a screen extending in the x-direction at the position y = 0. The particle can be described by

$$\Psi(x, y, t) = \Psi(x, t)e^{i(ky-\omega t)}.$$

The screen contains two Gaussian (semi-transparent) slits with width σ_0 . The slits are symmetrically spaced with respect to the source at $x = \pm l$. The frame of reference is comoving with the beam, and therefore one-dimensional. Essentially, this means that the probability density after the slits is being evaluated at $y = \frac{\omega}{k}t$.

6.3.2 The one-dimensional wave function

As stated previously, the ED theory is consistent with Schrodinger's equation, so we can use the known wave functions derived from Schrodinger's equation. In this instance, the two slits are equivalent to two Gaussian distributions centered at $x = \pm l$. The combined wave function

$$\Psi(x,t) = \frac{1}{\sqrt{2}} \left(\psi_1 + \psi_2 \right)$$

consists of the superposition of the individual wave functions

$$\psi_1 = \frac{1}{(2\pi\sigma_t^2)^{1/4}} \exp\left(-\frac{(x+l)^2}{4\sigma_t^2}\right)$$
$$\psi_2 = \frac{1}{(2\pi\sigma_t^2)^{1/4}} \exp\left(-\frac{(x-l)^2}{4\sigma_t^2}\right).$$

Expressing these wave functions in terms of the characteristic time T from eq. 4.3

$$\psi_1 = \frac{1}{(2\pi\sigma_t^2)^{1/4}} \exp\left[-\frac{(x+l)^2}{4\sigma_t^2} \left(1-i\frac{t}{T}\right) - i\frac{\alpha_t}{2}\right] = \exp(R_1 + i\Phi_1)$$

$$\psi_2 = \frac{1}{(2\pi\sigma_t^2)^{1/4}} \exp\left[-\frac{(x-l)^2}{4\sigma_t^2} \left(1-i\frac{t}{T}\right) - i\frac{\alpha_t}{2}\right] = \exp(R_2 + i\Phi_2)$$

allows the quantities necessary to determine the dynamics to be written

$$R_{1} = -\frac{(x+l)^{2}}{4\sigma_{t}^{2}} - \frac{1}{4}\log(2\pi\sigma_{t}^{2})$$
$$\varphi_{1} = \frac{(x+l)^{2}}{4\sigma_{t}^{2}}\frac{t}{T} - \frac{\alpha_{t}}{2}$$

$$R_{2} = -\frac{(x-l)^{2}}{4\sigma_{t}^{2}} - \frac{1}{4}\log(2\pi\sigma_{t}^{2})$$
$$\varphi_{2} = \frac{(x-l)^{2}}{4\sigma_{t}^{2}}\frac{t}{T} - \frac{\alpha_{t}}{2}.$$

Using the equation derived for interference in the previous chapter, eq. 5.16, the probability density associated with the combined wave function $\Psi(x,t)$ is

$$\rho(x,t) = \frac{1}{(8\pi\sigma_t^2)^{1/2}} \exp\left(-\frac{(x^2+l^2)}{2\sigma_0^2} \frac{T^2}{(t^2+T^2)}\right) \\ \cdot \left[\cosh\left(\frac{xl}{\sigma_0^2} \frac{T^2}{(t^2+T^2)}\right) + \cos\left(\frac{xl}{\sigma_0^2} \frac{Tt}{(t^2+T^2)}\right)\right].$$
(6.1)

Plotting this probability density as it evolves through time in figure 6.1, we can see that initially the pattern is that of two separate Gaussian distributions as expected. As time progresses, the patterns spread and start to overlap.

Very quickly we see the minima and maxima appear that are characteristic of the double slit interference pattern. By t=12T, the well known interference pattern from experiment is evident. The interesting aspect is that nothing is interfering here. The usual definition of an interference pattern relies on the concepts of constructive and destructive interference. However, we have only calculated probabilities, and probabilities are only additive. Negative probabilities have no meaning. This leads to a question concerning the formation of minima. It appears that we are adding probabilities and getting a result of zero at those points.

To answer this, we return to the origins of this approach. The dynamics of the system is the result of two driving influences. The osmotic velocity is a result of the tendency for the gradient of the probability density to decrease; in other words for the peaks to flatten as time passes. The drift velocity is a result of the tendency for the probability density to follow the gradient of the drift potential, resulting in the peaks being pushed outward. The

and

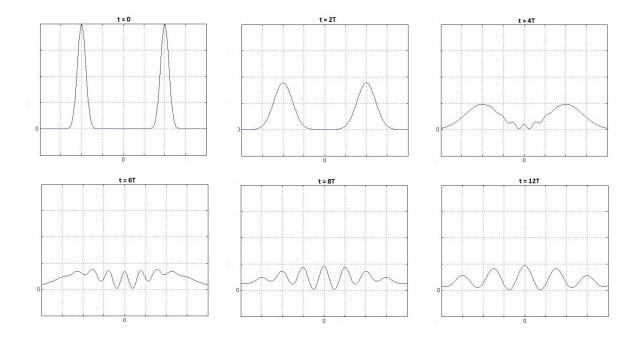


Figure 6.1: The evolution of a double slit probability density as multiples of the characteristic time T.

result of the two effects together is that probability is continually flowing from one point to another. As it flows, some positions become more probable as probability flows into them and other areas become less probable as probability flows out of them. To observe this, we turn now to an analysis of the dynamics of the system.

6.3.3 Dynamics

In the previous chapter on interference, it was found possible to describe the dynamics of a linear superposition of two wave function in terms of the components of the individual wave functions. These components include the respective probability densities, their phases, and the osmotic velocity, drift velocity, and current velocity for each individual wave function.

To determine the component velocities, we use equations 4.7 and 4.6.

$$u_{1} = (x+l)\frac{T}{t^{2}+T^{2}} \qquad u_{2} = (x-l)\frac{T}{t^{2}+T^{2}}$$

$$b_{1} = (x+l)\frac{t-T}{t^{2}+T^{2}} \qquad b_{2} = (x-l)\frac{t-T}{t^{2}+T^{2}}$$

$$v_1 = (x+l)\frac{t}{t^2+T^2}$$
 $v_2 = (x-l)\frac{t}{t^2+T^2}$

Plugging these into equations 5.17 and 5.19 generates the velocities for the combined wave function:

$$u = \frac{1}{2}(u_1 + u_2) + \frac{1}{2}\frac{(u_1 - u_2)\sinh(R_1 - R_2) + (v_1 - v_2)\sin(\varphi_1 - \varphi_2)}{\cosh(R_1 - R_2) + \cos(\varphi_1 - \varphi_2)}$$
$$= \frac{xT}{t^2 + T^2} + \frac{l}{t^2 + T^2} \left[\frac{T\sinh\left(\frac{-lx}{\sigma_0^2}\right) + t\sin\left(\frac{lxt}{\sigma_0^2T}\right)}{\cosh\left(\frac{-lx}{\sigma_0^2}\right) + \cos\left(\frac{lxt}{\sigma_0^2T}\right)} \right]$$
(6.2)

$$b = \frac{1}{2}(b_1 + b_2) + \frac{1}{2}\frac{(b_1 - b_2)\sinh(R_1 - R_2) + (v_1 - v_2 + u_1 - u_2)\sin(\varphi_1 - \varphi_2)}{\cosh(R_1 - R_2) + \cos(\varphi_1 - \varphi_2)}$$
$$= \frac{x(t - T)}{t^2 + T^2} + \frac{l}{t^2 + T^2} \left[\frac{(t - T)\sinh\left(\frac{-lx}{\sigma_0^2}\right) + (t + T)\sin\left(\frac{lxt}{\sigma_0^2T}\right)}{\cosh\left(\frac{-lx}{\sigma_0^2}\right) + \cos\left(\frac{lxt}{\sigma_0^2T}\right)} \right]$$
(6.3)

which then give

$$v = \frac{1}{2}(v_1 + v_2) + \frac{1}{2}\frac{(v_1 - v_2)\sinh(R_1 - R_2) - (v_1 - v_2)\sin(\varphi_1 - \varphi_2)}{\cosh(R_1 - R_2) + \cos(\varphi_1 - \varphi_2)}$$
$$= \frac{xt}{t^2 + T^2} + \frac{lt}{t^2 + T^2} \left[\frac{\sinh\left(\frac{lx}{\sigma_0^2}\frac{T}{(t^2 + T^2)}\right) - \frac{T}{t}\sin\left(\frac{lx}{\sigma_0^2}\frac{Tt}{(t^2 + T^2)}\right)}{\cosh\left(\frac{lx}{\sigma_0^2}\frac{T^2}{(t^2 + T^2)}\right) + \cos\left(\frac{lx}{\sigma_0^2}\frac{Tt}{(t^2 + T^2)}\right)} \right].$$
(6.4)

Rather than the velocities themselves, it is the velocity fluxes, ρb and ρu , that provide a better picture of what is occurring in the model. The fluxes represent the rate at which the probability at that point is changing due to each effect. In figure 6.2, the osmotic flux ρu (red) and the drift flux ρb (green) are displayed with the probability density (black) shown previously in figure 6.1.

Initially, the osmotic flux is slightly larger than the drift flux. If we look at one of the peaks of the probability density for t = 0, the osmotic flux is positive on the right,

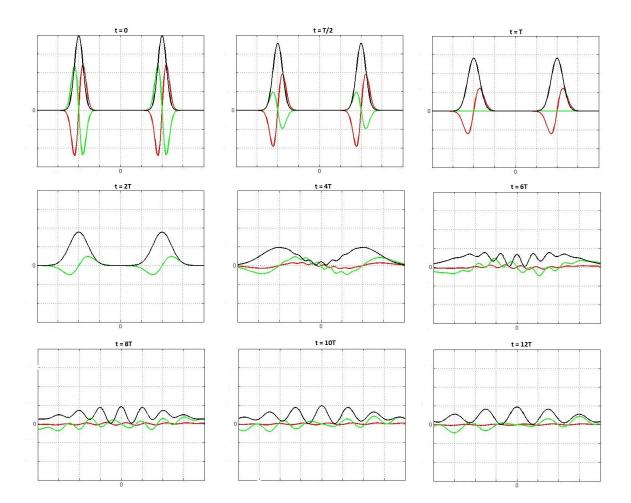


Figure 6.2: The time evolution of a double slit probability density in multiples of the characteristic time T (black) along with the osmotic flux (red) and drift flux (green).

corresponding to the probability flowing from the peak to the right, and negative on the left, corresponding to the probability flowing from the peak to the left. This is consistent with the osmotic effect 'flattening' the peaks. But its effect decreases as time progresses. By t = 12T it is barely noticeable. This is what would be expected though. The osmotic flux depends on the gradient of the probability density. Initially, the probability density is sharply peaked, so its gradient will be large. But as the peaks flatten, the gradient decreases so the osmotic flux would also decrease.

The drift flux, on the other hand, starts slightly smaller than the osmotic flux but opposite

in influence. Its effect initially is to keep the peaks from flattening. At the characteristic time T, the drift flux is zero as it changes direction and starts to push the pattern outward. Rather than decreasing with time, the drift flux comes to dominate the total flux of the system. Once we see the interference fringes, it is clear that the drift flux is pushing the fringes outward from the center. The peaks for the drift flux coincide with the peaks of the probability density. They are positive on the right, corresponding to the probability peaks moving to the right. And they are negative on the left, corresponding to the probability peaks moving to the left.

It is particularly useful to observe the minima. To make it a little clearer, the current flux (blue), the sum of the drift and osmotic fluxes, is displayed with the probability density in figure 6.3. A minimum has been isolated in order to better demonstrate an interesting effect.

It can be seen that the current flux is greater at the right side of the well than the left. So even though the osmotic flux is trying to 'fill' the well, the drift flux, which is dominant at this point, is continually pushing outward. The rate of probability flow out on the right is greater than the rate of probability flow in from the left. That area is 'drained' of probability and a minimum occurs. Also, notice that the minimum does not correspond to a point of zero probability; it corresponds to a point of low probability. As time passes it approaches zero.

From eq. 6.1, it is apparent that there are no true nodes since the cosh term is always greater than 1 for time greater than zero. Minima occur when

$$\cos\left(\frac{xl}{\sigma_0^2}\frac{Tt}{(t^2+T^2)}\right) = -1$$

giving

$$\frac{xl}{\sigma_0^2} \frac{Tt}{(t^2 + T^2)} = (2n+1)\pi$$
$$x_n = (2n+1)\pi \frac{\sigma_0^2 (t^2 + T^2)}{Ttl}.$$

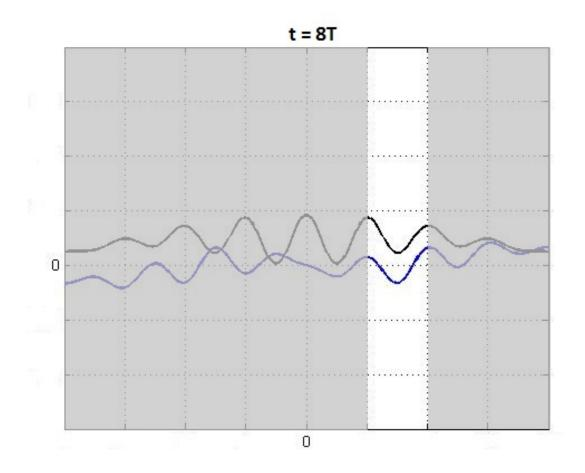


Figure 6.3: The current flux (blue) and the probability density (black) for the double slit experiment with one minimum isolated.

For large values of t, the positions for the minima can be expressed as

$$x_n = (2n+1) \pi \frac{\sigma_0^2}{Tl} t.$$
 (6.5)

At these large times, the cosh term in eq. 6.1 becomes

$$\cosh\left(\frac{xl}{\sigma_0^2}\frac{T^2}{(t^2+T^2)}\right) \approx \cosh\left(\frac{xl}{\sigma_0^2}\frac{T^2}{t^2}\right) \to 1$$

so the minima asymptotically approach zero at the positions from eq. 6.5.

6.3.4 Unequally Weighted Probabilities

Some interesting insight is gained if we instead start with one slit weighted more than the other, an unbalanced initial distribution. By this we mean that the slits are still the same size, but the source may be centered closer to one of the slits such that most of the particles pass through one slit and less pass through the other. To do this, we will give the two different slits different weight factors α and β . The wave equation therefore is:

$$\Psi(x,t) = \alpha \psi_1 + \beta \psi_2$$

= $\alpha e^{R_1 + i\varphi_1} + \beta e^{R_2 + i\varphi_2}$ (6.6)

and the corresponding probability density

$$\rho(x,t) = \Psi^*(x,t)\Psi(x,t)$$

= $\alpha^2 e^{2R_1} + \beta^2 e^{2R_2} + 2\alpha\beta e^{R_1+R_2}\cos(\varphi_1 - \varphi_2).$ (6.7)

This is the same situation as that developed in the previous chapter, therefore eq. 5.10 can be used to calculate the current velocity.

$$v(x,t) = \frac{1}{2}(v_1 + v_2) + \frac{1}{2}\frac{(v_1 - v_2)(\alpha^2 e^{2R_1} - \beta^2 e^{2R_2}) - (u_1 - u_2)(2\alpha\beta e^{(R_1 + R_2)}\sin(\varphi_1 - \varphi_2))}{\alpha^2 e^{2R_1} + \beta^2 e^{2R_2} + 2\alpha\beta e^{(R_1 + R_2)}\cos(\varphi_1 - \varphi_2)}$$

By calculating the current flux ρv , it is possible to observe the way in which the probability density changes as time passes. Figure 6.4 shows the progression of the probability density (black) and the current flux (blue) in increments of the characteristic time T. In this case, $\alpha = \sqrt{\frac{1}{4}}$ and $\beta = \sqrt{\frac{3}{4}}$.

As can be seen in the snapshots, the initial combined probability density still consists of two Gaussian distributions, with the second peak starting higher than the other as expected.

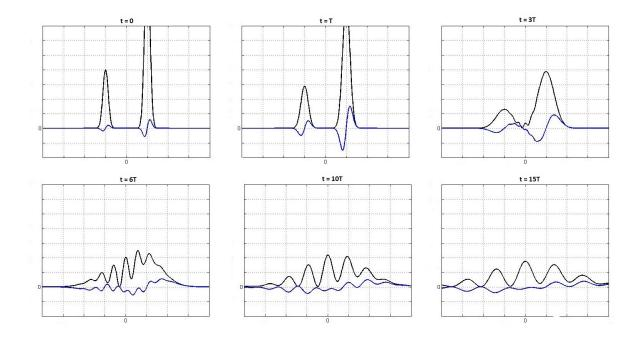


Figure 6.4: The time evolution of the probability density of an unequally weighted double slit (black) with the current flux (blue).

As time continues, the interference effects can be seen appearing in between the two peaks. Eventually, the graph comes to strongly resemble the previous situation for the equally weighted slits except that the minima and maxima from the second peak are consistently higher than the first. Again, this is what would be expected since the weight factors are associated with the probability densities of the component wave functions but not their phases. The positions of the minima and maxima, however, are identical to that of the equally weighted case. This is consistent with expectations for the same reason. The positions of the nodes depend only on the phases and not on the values carried along with the probability densities. At a much later time, the side with the higher initial probability retains the advantage, but only slightly compared to the initial situation.

An interesting result can be seen when the probability of one slit is allowed to be very very small. In figure 6.5, $\alpha = \sqrt{\frac{1}{1000}}$ and $\beta = \sqrt{\frac{999}{1000}}$.

Notice that initially the peak on the left is practically nonexistent. In fact, at this scale

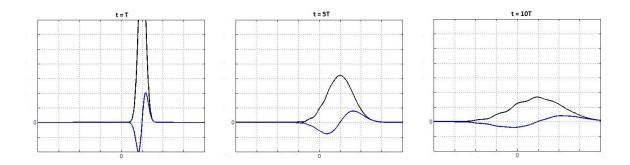


Figure 6.5: The time evolution of the probability density (black) with the current flux (blue) of an extremely weighted double slit experiment.

it appears that the probability in that region is zero initially whereas the probability of the right peak is exactly that of a single slit. As time progresses, the Gaussian peak on the right spreads and appears unaffected until it nears the left slit where ripples start to appear in the pattern. This can be explained by looking at the equation.

$$\rho(x,t) = \Psi^*(x,t)\Psi(x,t) = \alpha^2 e^{2R_1} + \beta^2 e^{2R_2} + 2\alpha\beta e^{R_1+R_2}\cos(\varphi_1 - \varphi_2).$$
(6.8)

If α is very small, then α^2 is even smaller. As α^2 approaches zero, the probability density ρ then will approach

$$\rho(x,t) \cong \beta^2 e^{2R_2} + 2\alpha\beta e^{R_2}\cos(\varphi_1 - \varphi_2).$$
(6.9)

The height of the α peak is effectively zero, but the interference term is still significant. In the example above, $\alpha^2 = 1/1000$ and $\beta^2 = 999/1000$.

$$\rho(x,t) = \frac{1}{1000}e^{2R_1} + \frac{999}{1000}e^{2R_2} + 0.063e^{R_1 + R_2}\cos(\varphi_1 - \varphi_2)$$

This is much like the statement in chapter 2 that the presence of an open slit results in a different probability density than if the slit was closed. If slit A were closed, the time evolution of the pattern for slit A would simply show the expansion of a Gaussian distribution. The presence of the open slit results in an interference term that affects the overall probability density. This idea is consistent with assigning all characteristics, except position, with the probability distribution rather than the particle itself.

As seen here, this approach does reproduce the observed result for the Double Slit experiment. The same interference pattern is generated. But its development is quite different. There has been no statement concerning wave particle duality. There is also no statement about a particle passing through two slits simultaneously. In fact, it is explicitly stated that the particle's position is definite and therefore passes through only one of the slits. Rather, the approach is to look at the two driving influences to the system and the corresponding velocities that describe the dynamics. The development is strictly a careful application of the rules for probabilities and inference.

Chapter 7

The Harmonic Oscillator

The harmonic oscillator is a particularly important example in quantum mechanics. It provides a useful model since it can be used to describe small oscillations about equilibrium for a wide variety of potentials. It is also one of the few problems in quantum mechanics that can be solved exactly. Additionally, from a pedagogical point of view, it can be used as an example in demonstrating many of the basic concepts of quantum mechanics. It is often one of the first examples students study when learning to use Schrodinger's equation since the potential is familiar and the classical harmonic oscillator is well known by students at that point in their studies. The material presented in this chapter is based on unpublished work done by the author.

7.1 The 1-D Quantum Harmonic Oscillator

7.1.1 The 1-D wave function

To begin, let us revisit the theory for the harmonic oscillator according to standard quantum mechanics. The potential can be described by the expression

$$V(x) = \frac{1}{2}m\omega^2 x^2$$

From this we can obtain the Hamiltonian and the corresponding Schrodinger equation:

$$H = \frac{p^2}{2m} + \frac{m\omega^2 x^2}{2}$$
$$-\frac{\hbar^2}{2m}\frac{d^2\psi(x)}{dx^2} + \frac{1}{2}m\omega^2 x^2\psi(x) = E\psi(x)$$

where the energy levels are: $E_n = \hbar \omega (n + \frac{1}{2})$.

Since ED has been shown to lead to the Schrodinger equation Caticha (2015a), we can use the wave function for the harmonic oscillator as our starting point. The normalized solutions to this equation are

$$\psi_n(x) = \frac{1}{\sqrt{2^n n!}} \left(\frac{m\omega}{\pi\hbar}\right)^{1/4} \exp\left(\frac{-m\omega x^2}{2\hbar}\right) H_n\left(\sqrt{\frac{m\omega}{\hbar}}x\right)$$
(7.1)

where H_n are the Hermite polynomials

$$H_n(x) = (-1)^n e^{x^2} \frac{\partial^n}{\partial x^n} e^{-x^2}$$

As an example, the first two allowed energy eigenstates can be written

$$\psi_0(x) = \left(\frac{m\omega}{\pi\hbar}\right)^{1/4} \exp\left(\frac{-m\omega x^2}{2\hbar}\right) \exp\left(\frac{-i\omega t}{2}\right)$$
(7.2)

$$\psi_1(x) = \frac{\sqrt{2}m\omega x}{\hbar} \left(\frac{m\omega}{\pi\hbar}\right)^{1/4} \exp\left(\frac{-m\omega x^2}{2\hbar}\right) \exp\left(\frac{-3i\omega t}{2}\right).$$
(7.3)

In order to carry out the calculations of interest for entropic dynamics, these wave functions can be expressed in terms of the probability density and phase in the form

$$\psi_n(x) = \rho_n^{1/2} \exp(i\varphi_n).$$

From the wave functions above, the probability densities and phases for the first two states

$$\rho_0 = \left(\frac{m\omega}{\pi\hbar}\right)^{1/2} \exp\left(\frac{-m\omega x^2}{\hbar}\right)$$

$$-\omega t$$
(7.4)

$$\varphi_{0} = \frac{1}{2}$$

$$\rho_{1} = \frac{2m^{2}\omega^{2}x^{2}}{\hbar^{2}} \left(\frac{m\omega}{\pi\hbar}\right)^{1/2} \exp\left(\frac{-m\omega x^{2}}{\hbar}\right)$$

$$\varphi_{1} = \frac{-3\omega t}{2}.$$
(7.5)

Since the energy at a particular point $\epsilon(x)$ is proportional to the time derivative of the phase, and the phases above are independent of position, we can state that the energy is also independent of position. Therefore, these are energy eigenstates with eigenvalues ϵ . Since the probability densities are independent of time these are stationary states, the current velocity of each must be zero. However, it is apparent that the osmotic velocity, which depends upon the gradient of the probability distribution, cannot be zero. This implies that the drift velocity must be equal and opposite to the osmotic velocity, thereby cancelling it out. This osmotic effect is essentially trying to flatten the 'peaks' and the drift effect is trying to keep the peaks from changing.

7.1.2 Superposition of two 1-D wave functions

Since Schrodinger's equation is linear, any linear superposition of solutions will also satisfy the Schrodinger equation.

$$\Psi(x) = c_a \psi_a + c_b \psi_b + \dots$$

As a simple example, a wave function can be constructed by superposing the first two allowed energy levels for the 1-D quantum harmonic oscillator. One possible wave function could be

are

expressed as

$$\Psi(x) = \frac{1}{\sqrt{2}}\psi_0 + \frac{1}{\sqrt{2}}\psi_1$$

= $\frac{1}{\sqrt{2}}\left(\frac{m\omega}{\pi\hbar}\right)^{1/4}\exp\left(\frac{-m\omega x^2}{2\hbar}\right)$.
$$\left[\exp\left(\frac{-i\omega t}{2}\right) + \frac{\sqrt{2}m\omega x}{\hbar}\exp\left(\frac{-3i\omega t}{2}\right)\right].$$
 (7.6)

To simplify, we set $\frac{\sqrt{2}m\omega x}{\hbar} = ax$ and express the wave function as

$$\Psi(x) = \frac{1}{\sqrt{2}} \left(\frac{m\omega}{\pi\hbar}\right)^{1/4} \exp\left(\frac{-m\omega x^2}{2\hbar}\right) \cdot \left[\cos\left(\frac{\omega t}{2}\right) - i\sin\left(\frac{\omega t}{2}\right) + ax\cos\left(\frac{3\omega t}{2}\right) - iax\sin\left(\frac{3\omega t}{2}\right)\right].$$

Separating out the real and imaginary parts of the wave function

$$\operatorname{Re}\Psi = \frac{1}{\sqrt{2}} \left(\frac{m\omega}{\pi\hbar}\right)^{1/4} \exp\left(\frac{-m\omega x^2}{2\hbar}\right) \left[\cos\left(\frac{\omega t}{2}\right) + ax\cos\left(\frac{3\omega t}{2}\right)\right]$$
$$\operatorname{Im}\Psi = -\frac{1}{\sqrt{2}} \left(\frac{m\omega}{\pi\hbar}\right)^{1/4} \exp\left(\frac{-m\omega x^2}{2\hbar}\right) \left[\sin\left(\frac{\omega t}{2}\right) + ax\sin\left(\frac{3\omega t}{2}\right)\right]$$

gives the probability density

$$\rho = (\operatorname{Re}\Psi)^{2} + (\operatorname{Im}\Psi)^{2}$$
$$= \frac{1}{2} \left(\frac{m\omega}{\pi\hbar}\right)^{1/2} \exp\left(\frac{-m\omega x^{2}}{\hbar}\right) \left[1 + (ax)^{2} + 2ax\cos(\omega t)\right]$$
(7.7)

and the phase

$$\tan \Phi = \frac{\operatorname{Im} \Psi}{\operatorname{Re} \Psi}$$
$$= -\frac{\sin\left(\frac{\omega t}{2}\right) + ax \sin\left(\frac{3\omega t}{2}\right)}{\cos\left(\frac{\omega t}{2}\right) + ax \cos\left(\frac{3\omega t}{2}\right)}.$$
(7.8)

Since we are superposing two eigenfunctions that do not have the same eigenvalues, the linear sum is not an eigenfunction. Therefore, we expect the probability density to be time-dependent, as is seen in eq. 7.7.

To observe what this superposed state looks like, the velocities from entropic dynamics are determined by using equations 3.27, 3.28, and 3.29.

$$u = -\frac{\hbar}{m} \frac{\partial}{\partial x} \log \rho^{1/2} \tag{7.9}$$

$$b = \frac{\hbar}{m} \frac{\partial}{\partial x} \phi \tag{7.10}$$

$$v = u + b \tag{7.11}$$

The resulting current fluxes are used to generate figure 7.1. These snapshots show the probability density and current flux through one complete cycle in fractions of the period T.

Since the graphs are simply representations of the relationships being described, the calculations for demonstration purposes are performed with arbitrary units. The current flux (blue) is shown with the plot of the probability density (black) to convey its effect.

As expected, the peak of the probability density oscillates back and forth between one side and the other. This is consistent with a superposition of the first two energy states. The flux, based on the current velocity, is consistent with the observed behavior of the probability distribution. The probability 'flows' from one side to the other according to the flux. When the flux is negative, the probability can be seen to flow into the left side of the graph, moving

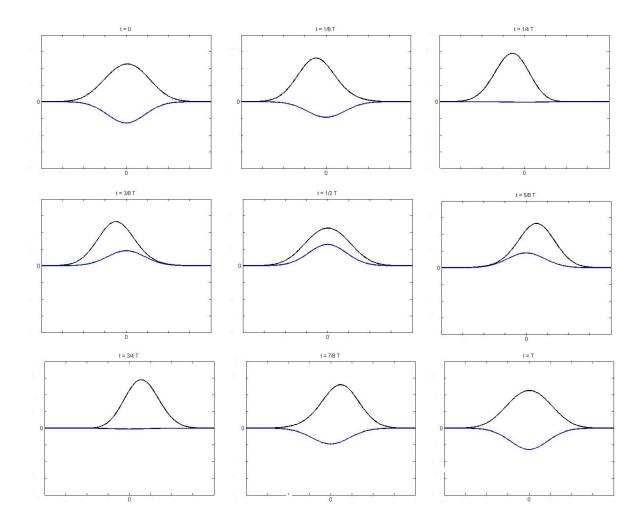


Figure 7.1: The time evolution of the probability density of a one-dimensional harmonic oscillator in terms of the period T.

the peak in that direction. This can be seen in the plots up to one quarter of the period When the flux is positive, the probability can be seen to flow into the right side of the graph, moving the peak in that direction. This can be seen in the plots for one quarter of the period to three quarters of the period. Therefore, the results are exactly those of standard quantum mechanics, but the mechanism used to obtain the velocities and the interpretation are quite different. Again, probabilities are only positive. There is no 'subtraction' of probabilities. Rather, there is a flow of probability from one area to another. As the probability of one region increases, the probability elsewhere decreases.

7.2 2-D Quantum Harmonic Oscillator

7.2.1 The 2-D wave function

We again turn to the wave functions derived from standard quantum mechanics to explore the two-dimensional case. We will define the two-dimensional space of interest as the x-y plane. The energy levels associated with the oscillator in this case are

$$E = E^x + E^y$$
$$E = (n + m + 1)\hbar\omega$$

where n is the energy level for the wave function in the x-direction and m is the energy level for the wave function in the y-direction. The wave function for the combined state can be expressed as

$$\psi_{nm}(x, y, t) = \psi_n(x, t)\psi_m(y, t).$$

There are a few simple two-dimensional wave functions that will be used in the following examples. These wave functions include the system oscillating in the ground state in both the x- and y-direction,

$$\psi_{00}(x,y,t) = \psi_0(x,t)\psi_0(y,t)$$
$$= \left(\frac{m\omega}{\pi\hbar}\right)^{1/2} \exp\left(\frac{-m\omega}{2\hbar}(x^2+y^2)\right) \exp\left(-i\omega t\right)$$
(7.12)

the system oscillating in the ground state in the x-direction and in the first excited state in the y-direction,

$$\psi_{01}(x, y, t) = \psi_0(x, t)\psi_1(y, t)$$
$$= \frac{\sqrt{2m\omega x}}{\hbar} \left(\frac{m\omega}{\pi\hbar}\right)^{1/2} \exp\left(\frac{-m\omega}{2\hbar}(x^2 + y^2)\right) \exp\left(-2i\omega t\right)$$
(7.13)

the nearly identical wave function for the system oscillating in the ground state in the ydirection and the first excited state in the x-direction,

$$\psi_{10}(x,y,t) = \psi_1(x,t)\psi_0(y,t)$$
$$= \frac{\sqrt{2}m\omega y}{\hbar} \left(\frac{m\omega}{\pi\hbar}\right)^{1/2} \exp\left(\frac{-m\omega}{2\hbar}(x^2+y^2)\right) \exp\left(-2i\omega t\right)$$
(7.14)

and lastly, the system oscillating in the first excited state in both the x and y directions

$$\psi_{11}(x,y,t) = \psi_1(x,t)\psi_1(y,t)$$
$$= \frac{2m^2\omega^2 xy}{\hbar^2} \left(\frac{m\omega}{\pi\hbar}\right)^{1/2} \exp\left(\frac{-m\omega}{2\hbar}(x^2+y^2)\right) \exp\left(-3i\omega t\right).$$
(7.15)

Now that some wave functions of interest have been defined, we can examine the results obtained by superposing these wave functions.

7.2.2 Linear superposition of two 2-D wave functions

As stated previously, any linear superposition of two wave functions is a wave function itself. In these examples, we will look at various superpositions involving the states just described.

Example 1

The first case we will examine is a superposition of ψ_{10} and ψ_{01} . There are multiple combinations that can be explored, but we will concentrate on the particularly simple yet instructive situation given by

$$\Psi(x, y, t) = \frac{1}{\sqrt{2}}\psi_{01} + \frac{i}{\sqrt{2}}\psi_{10}$$
$$= \left(\frac{m\omega}{\pi\hbar}\right)^{1/2} \exp\left(\frac{-m\omega}{2\hbar}(x^2 + y^2)\right) \exp(-2i\omega t) \left[\frac{m\omega}{\hbar}(y + ix)\right].$$
(7.16)

Calculating the probability density and phase gives

$$\rho = \frac{m^3 \omega^3}{\pi \hbar^3} \exp\left(\frac{-m\omega}{\hbar} (x^2 + y^2)\right) (x^2 + y^2)$$
(7.17)

$$\Phi = -2\omega t + \frac{i}{2}\log\left(\frac{y-ix}{y+ix}\right).$$
(7.18)

In this instance, both wave functions are energy eigenfunctions with energy $E = 2\hbar\omega$. Since both wave functions have the same eigenvalues, the linear sum is also an eigenfunction corresponding to a stationary state. Now that we have the necessary quantities, we can calculate the drift velocity, the osmotic velocity and the current velocity by using equations 3.27, 3.28, and 3.29

$$b = \frac{\hbar}{m} \nabla \left(\Phi + \log \rho^{1/2} \right)$$
$$b_x = \frac{\hbar}{m} \left[\frac{y + x}{x^2 + y^2} - \frac{m\omega x}{\hbar} \right]$$
$$b_y = \frac{\hbar}{m} \left[\frac{y - x}{x^2 + y^2} - \frac{m\omega y}{\hbar} \right]$$

$$u = -\frac{\hbar}{m} \nabla \log \rho^{1/2}$$
$$u_x = \frac{\hbar}{m} \left[\frac{m\omega x}{\hbar} - \frac{x}{x^2 + y^2} \right]$$
$$u_y = \frac{\hbar}{m} \left[\frac{m\omega y}{\hbar} - \frac{y}{x^2 + y^2} \right]$$

$$v = b + u$$
$$v_x = \frac{\hbar}{m} \frac{y}{x^2 + y^2}$$
$$v_y = -\frac{\hbar}{m} \frac{x}{x^2 + y^2}$$

which can be expressed as

$$\overrightarrow{v} = v_x \hat{\imath} + v_y \hat{\jmath} = \frac{\hbar}{m} \left[\frac{y}{x^2 + y^2} \hat{\imath} - \frac{x}{x^2 + y^2} \hat{\jmath} \right] = -\frac{\hbar}{mr} \widehat{\theta}.$$
(7.19)

From these results we see something interesting. As expected, the equation for the probability density is not time-dependent. However, the current velocity is not zero. Equation 7.19 states that the probability density is flowing in a circle with a constant speed of $\frac{\hbar}{mr}$. Figures 7.2 and 7.3 illustrate these results. The shape of the well is constant. The arrows in the diagram indicate the direction of the probability density flow. Figure 7.2 are views from the top of the well. The second in particular is looking straight down from above and shows the angular motion clearly. Figure 7.3 are views from the underside of the well. The second of these is a view straight up from below and also shows the angular motion clearly.

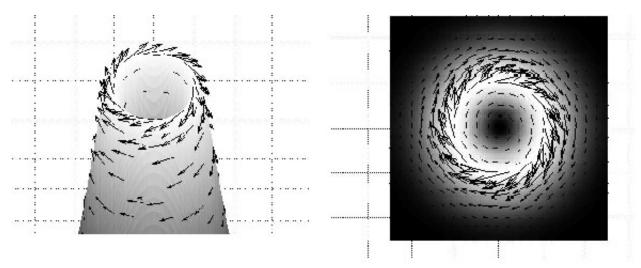


Figure 7.2: The probability density for the two dimensional harmonic oscillator described in example 1 as seen from above. The arrows indicate the current flux. The figure on the right is a view directly down from above.

Angular Momentum

The rotational motion exhibited by the probability distribution in example 1 brings to mind angular momentum. In chapter 3, we saw that we could associate a linear momentum to the




Figure 7.3: The probability density of the two dimensional harmonic oscillator described in example 1 as seen from below. The arrows indicate the current flux. The figure on the right is a view directly up from below.

current velocity. Likewise, the current velocity also corresponds to an angular momentum. We also explored the relationship between the current momentum and the quantum momentum. Likewise, the current angular momentum is related to quantum mechanical angular momentum. Nawaz (2012) The current angular momentum can be expressed as

$$\overrightarrow{L}_c = \overrightarrow{r} \times \overrightarrow{p}_c$$

where $\overrightarrow{p_c}$ is the current momentum. For the specific situation described by eq. 7.17, the current velocity has been calculated to be $-\frac{\hbar}{mr}\hat{\theta}$ which gives

$$\overrightarrow{p}_{c} = -\frac{\hbar}{r}\widehat{\theta}$$

$$\overrightarrow{L}_{c} = -\hbar\widehat{z}.$$
(7.20)

In general, \overrightarrow{L}_c is a function of position. If \overrightarrow{L}_c is independent of position, then we have an eigenstate of \overrightarrow{L}_q where L_c is the eigenvalue.

The orbital angular momentum operator from quantum mechanics

$$\overrightarrow{L}_q = -i\hbar\overrightarrow{r}\times\overrightarrow{\nabla}$$

serves as a generator of rotations. In the case of example 1, the symmetry indicates that it is L_z , the z-component of the orbital angular momentum operator, that is useful. The eigenfunctions of L_z are proportional to $\exp(-im_l\phi)$ where m_l is referred to as the magnetic quantum number. The resulting eigenvalues are $m_l\hbar$. This is consistent with eq. 7.20 where $m_l = -1$. Therefore, careful application of the equations for current velocity and the corresponding angular momentum produces a result consistent with standard quantum mechanics.

Example 2

In this example, we look at a superposition of the two states described by equations 7.12 and 7.15 according to the equation below.

$$\Psi(x, y, t) = \frac{1}{\sqrt{2}}\psi_{00} + \frac{1}{\sqrt{2}}\psi_{11}$$

$$= \frac{1}{\sqrt{2}} \left(\frac{m\omega}{\pi\hbar}\right)^{1/2} \exp\left(\frac{-m\omega}{2\hbar}(x^2 + y^2)\right) \left[\exp(-i\omega t) + \frac{2m^2\omega^2 xy}{\hbar^2}\exp(-3i\omega t)\right]$$
(7.21)

The probability density for the superposed state and its phase is

$$\rho = \frac{1}{2} \left(\frac{m\omega}{\pi\hbar}\right) \exp\left(\frac{-m\omega}{\hbar}(x^2 + y^2)\right) \left[1 + \frac{4m^2\omega^2 xy}{\hbar^2}\cos(2\omega t) + \frac{4m^4\omega^4 x^2 y^2}{\hbar^4}\right]$$

$$\tan \Phi = \frac{\operatorname{Im} \Psi}{\operatorname{Re} \Psi}$$
$$= -\frac{\sin\left(\omega t\right) + \frac{2m^2\omega^2 xy}{\hbar^2} \sin\left(3\omega t\right)}{\cos\left(\omega t\right) + \frac{2m^2\omega^2 xy}{\hbar^2} \cos\left(3\omega t\right)}.$$
(7.22)

The probability density and phase then allow the calculation of the osmotic, drift and

current velocities. To better demonstrate the probability flow, in figure 7.4 the current flux (arrows) is shown on the probability density plot and observed from above. This allows us to see the direction of probability flow through one complete cycle.

In the first image in figure 7.4, the probability density consists of two peaks, areas of high probability. The probability can be seen flowing out of the two peaks and into the areas of low probability. As it continues, the height of the peaks can be seen to decrease and the corresponding areas of low probability are increasing, until they are now the peaks once it has moved through half of a cycle. Of particular interest is the transition in plots f, g, and h. In plot f, the current flux is pushing outward. Then momentarily it stops in plot g, and then in plot h the flux is pointing in the opposite direction as the probability moves back through the process again. Although the probability density is the same as standard quantum mechanics, as is required for this approach to be valid, the insight gained here is the behavior of the probability flow.

It is apparent that the ED approach, which addresses the probabilities and the changes in probabilities, provides an interesting insight into the dynamics of the system. A plot of the probability density, just using standard quantum mechanics, is instructive in and of itself. However, an examination of the osmotic, drift and current velocities from ED provides an alternate way of picturing the system that conveys further insight as well as an an alternate means of picturing the phenomenon.




Figure 7.4: The time evolution of the probability density for a two-dimensional harmonic oscillator from example 2. The series of images represent one complete cycle. The arrows represent the current flux superimposed on the probability density.

Chapter 8

Entanglement

I consider [entanglement] not as one, but as the characteristic trait of quantum mechanics, the one that enforces its entire departure from classical lines of thought. Erwin Schrödinger Schrödinger (1935a)

Another topic in quantum mechanics that is connected to the superposition principle is entanglement. Entangled particles have quantum states that cannot be described independently but can only be described by a wave function for the system as a whole. Because of this dependency, there are non-local correlations between measured observables on each particle.[Schrödinger (1935b)]

Einstein was one of the early scientists to propose an epistemic approach to QM, though at times his statements deviated fom this. Fuchs summarizes this

Albert Einstein was the master of clear thought...he was the first person to say in absolutely unambiguous terms why the quantum state should be viewed as information (or, to say the same thing, as a representation of one's beliefs and gambling commitments, credit or otherwise). Whatever these things called quantums be, they cannot be 'real states of affairs' for a single [EPR system] alone. His argument was simply that a quantum-state assignment for a system can be forced to go one way or the other by interacting with a part of the world that should have no causal connection with the system of interest.[Fuchs (2002)]

8.1 EPR Paradox

Although initially enthusiastic about the new field of quantum mechanics, by 1935 Einstein had become disillusioned by the aspects inherent in the theory as it was developing. His goal had always been to provide insight into nature and its characteristics independent of observers or measurements. However, the interpretation of quantum mechanics that was coming to the forefront at that time, the Copenhagen Interpretation (CI), only concerned itself with the probable results of measurements, and not on what a particle is doing when it is not being observed. A key concept was that a particle did not have inherent properties such as spin, position, etc., but rather those quantities came into being when a measurement was made.[Bohr (1934)] This tied the new theory to irrealism (anti-realism) and indeterminism, leading Einstein to the conclusion that the theory was not complete.

In 1935 Einstein, along with Boris Podolsky and Nathan Rosen, published a paper on this very topic that has become known as EPR. In this paper, they present the idea of entanglement as an argument against the completeness of standard quantum mechanics. The following section is a summarization of EPR. [Einstein *et al.* (1935)]

The authors make two assertions of which they state that only one or the other is correct. The first assertion is that quantum mechanics is incomplete. They defined a theory to be 'complete' when every element of the physical reality has a counterpart in the physical theory. The sufficient condition for something to be an element of reality is referred to as the EPR Criterion of Reality. It states that if a physical quantity can be predicted with certainty, without in any way disturbing the system, then there exists an element of reality corresponding to that quantity.

The second assertion is that quantities associated with non-commuting operators cannot

have simultaneous reality. The first conclusion based on these assertions is that if quantum theory is complete, then the second assertion must be true, incompatible quantities cannot have simultaneous reality. The second conclusion based on these assertions is that if incompatible quantities can be shown to have simultaneous reality, then the theory is incomplete. The reasoning behind the statement is that if both quantities had simultaneous reality, and therefore definite values, then those values would be part of the complete description according to the condition for completeness.

The authors posit the situation of two particles, with known states, that are allowed to interact and then move apart. After the interaction, the particles are left in a combined state such that it is impossible to factor the wave function into terms for just particle 1 or particle 2. In the example constructed by EPR, the relative position is a constant and the total momentum is zero. Although the position x_n and momentum p_n of a particle are associated with non-commuting operators, the relative position $x = x_1 - x_2$ and the total momentum $P = p_1 + p_2$ do commute, so the fact that both are known exactly is not problematic.

At this point in the paper, two critical assumptions are made. The first is separability. The two particles are assumed to have independent realities even when correlated. This implies that physical quantities have definite values before a measurement is taken. The second assumption is that of locality. It is assumed that a measurement on one particle can have no effect on the other particle since at the time of the measurement, the two systems no longer interact.

To begin, EPR establish the notation and equations that will be used in the example to be explored. They define two systems, I and II. A quantity A of system I is described as having eigenvalues $a_{1,}a_{2,}a_{3}$...and eigenfunctions $u_{1}(x_{1}), u_{2}(x_{1}), u_{3}(x_{1})$...where x_{1} are the variables corresponding to system I. The wave function describing the combined system can be written

$$\Psi(x_1, x_2) = \sum_{n=1}^{\infty} \psi_n(x_2) u_n(x_1)$$

where $\psi_n(x_2)$ are the coefficients of expansion of Ψ into the series of orthogonal functions

 $u_n(x_1)$ and x_2 are the variables corresponding to system II. If a measurement of A gives the value a_k , then it can be said that system I is in the state u_k and system II is in the state ψ_k .

Likewise, another quantity B of system I can also be described as having eigenvalues $b_1, b_2, b_3...$ and eigenfunctions $v_1(x_1), v_2(x_1), v_3(x_1)...$ again in terms of the variables corresponding to system I. The wave function can then be expressed as

$$\Psi(x_1, x_2) = \sum_{s=1}^{\infty} \varphi_s(x_2) v_s(x_1)$$

where $\varphi_s(x_2)$ are the coefficients of expansion of Ψ into the series of orthogonal functions $v_s(x_1)$. If a measurement of B gives the value b_r then system I is in the state v_r and system II is in the state φ_r . The conclusion, according to EPR, is that depending on the measurement made on system I, system II can be described by two different wave functions ψ_k and φ_r .

To demonstrate the problem that arises, the authors then explored the situation concerning the momentum and position of two particles where A is defined as the momentum of particle 1 and B is the coordinate of particle 1. Looking first at momentum, a wave function can be written

$$\Psi(x_1, x_2) = \int_{-\infty}^{\infty} \exp\left(\frac{i}{\hbar}p(x_1 - x_2 + x_0)\right) dp$$
(8.1)

where x_0 is a constant. The eigenfunctions with definite momentum p are written

$$u_p(x_1) = \frac{1}{\sqrt{2\pi\hbar}} \exp\left(\frac{i}{\hbar}px_1\right).$$

This allows equation 8.1 to be written as

$$\Psi(x_1, x_2) = \int_{-\infty}^{\infty} \psi_p(x_2) u_p(x_1) dp$$
(8.2)

where

$$\psi_p(x_2) = \exp\left(\frac{i}{\hbar}p(x_2 - x_0)\right)$$

are the expansion coefficients. However, $\psi_p(x_2)$ are the eigenfunctions of the momentum operator

$$\widehat{P}_2 = -i\hbar \frac{\partial}{\partial x_2}$$

corresponding to the eigenvalue -p of particle 2.

The same approach can be applied for the coordinate of particle 1. The eigenfunctions that correspond to the eigenvalues x are written

$$v_x(x_1) = \delta(x_1 - x)$$

so the wave function can be written as

$$\Psi(x_1, x_2) = \int_{-\infty}^{\infty} \varphi_x(x_2) v_x(x_1) dx$$
(8.3)

where

$$\varphi_x(x_2) = \int_{-\infty}^{\infty} \exp\left(\frac{i}{\hbar}p(x-x_2+x_0)\right) dp$$
$$= 2\pi\hbar\delta(x-x_2+x_0).$$

However, $\varphi_x(x_2)$ are the eigenfunctions of the position operator

$$Q = x_2$$

corresponding to the eigenvalues $x + x_0$ of particle 2.

Both equations 8.3 and 8.2 describe the same system and should contain the same information. If a measurement of position is then performed on the first particle, and an eigenvalue of $v_x(x_1)$ is obtained, then by wave function reduction the corresponding eigenvalue of $\varphi_x(x_2)$ can also be inferred. Therefore it satisfies the requirement for an element of reality. On the other hand, if a measurement of momentum is performed on the first particle, and an eigenvalue of $u_p(x_1)$ is obtained, then the corresponding eigenvalue of $\psi_p(x_2)$ can be inferred. This too satisfies the requirement for an element of reality.

Here is the crux of the argument. There are now two different wave functions, $\psi_p(x_2)$ and $\varphi_x(x_2)$, describing a single particle which assigns real values to both position and momentum simultaneously. Both the position and momentum of particle 2 are elements of reality. But this is in violation of the Uncertainty Principle. Non-commuting variables, such as position and momentum, can not have well defined values simultaneously. Therefore, since it was known that position and momentum cannot be known exactly simultaneously, then the conclusion of the authors is that, assuming that interacting systems satisfy separability and locality, then the description of reality provided by the wave functions in standard quantum mechanics is not complete. There is more information about the particles that could be known, but that information is unavailable. This is the basis of the hidden variable interpretation implied by EPR.

According to CI, observables do not have specific values before measurement. If this is the case, how does the other particle know what value it should have? This is at the very heart of the problem that EPR had with entanglement. According to the assumptions of EPR, if a theory is complete, then either reality or locality holds true. Either the value of the measurement on the second particle exists before the measurement on the first particle (realism), or the first particle sends a signal to the second informing it of the value it should have (locality).

The EPR paper was written by Podolsky based on conversations with Einstein and Rosen. Einstein, on reading the paper for the first time after it was already published, felt the point was obscured by the formalism that Podolsky used. In a paper published a year later, Einstein realized that there was no need to refer to non-commuting variables after all. The problem is apparent even in the measurement of a single variable, such as position. In his 1936 paper [Einstein (1936)], he revisits the premise of the EPR paper without the Criterion of Reality and without referring to non-commuting variables. As in EPR, two particles are allowed to interact and then are sent away from each other. If a measurement of position is made of one particle, the position of the other can be inferred since the relative position is unchanged. Adhering to separability and locality, this implies that the second particle already had a definite position before the measurement of the first particle. However, the wave function before the measurement describes the whole system. There is no state function that describes just the second particle. Therefore, the wave function could not possibly predict a position eigenvalue for the second particle. Einstein then states that this proves that the wave function is not something physically real, but that it represents an incomplete state of knowledge.

EPR brought about two interesting results. The first relates to the Heisenberg Uncertainy Principle. In early versions of quantum mechanics, the argument for the Uncertainty Principle was that any measurement involves an interaction of the measuring device with the particle, and therefore would disturb the system and change its state. This is still a pervasive belief and can even be found in some texts. But as a result of EPR, it was apparent that the uncertainty existed even in situations where the measurement was done without a disturbance. For example, when measuring the position of particle 1, the position of particle 2 could be inferred. The quantity was known without disturbing particle 2 at all. However, the fact that the system still demonstrates uncertainty shows that the principle is inherent in the system and not the result of an interaction with a measuring device. Non-commuting quantities obey the Heisenberg Uncertainty Relationship regardless of how the values are determined.

The second result has to do with the reality of a physical quantity. During this time period, Bohr and his colleagues refined the idea of the Copenhagen Interpretation greatly. One of those refinements, that showed a substantial deviation from classical mechanics, was the idea that observables have no definite values before a measurement. Classically, a particle has a value for position and momentum, as well as other quantities, even if they aren't measured. Early versions of quantum mechanics retained that idea. Partially as a result of this paper, as well as numerous discussions, Bohr moved away from this concept and in doing so irreparably separated quantum physics from classical physics.[Bohr (1949)]

8.2 Entanglement

Entanglement is the phenomenon in which two or more particles are correlated in some way such that the wave function of one of the particles cannot be written independently of the others. Although EPR did not use the word 'entanglement', this paper was the first introduction of the phenomenon. It was Schrödinger, shortly after the EPR paper was published, that introduced the term and emphasized its importance, as expressed by the quote at the beginning of this chapter. Schrödinger (1935a) Like Einstein, Schrödinger was also disturbed by the implications of this effect. This introduced a period of intense discussion in the scientific community, but no clear consensus was achieved. Einstein, as well others, continued to support the idea that quantum mechanics was incomplete and to appeal to a hidden variables description. They believed that the complete theory would have a component for each physical observable, and would therefore be deterministic. An early example of a hidden variable theory was the pilot wave theory initially proposed by deBroglie and later revised by Bohm. According to this approach, the system's evolution is constrained by a guiding wave function referred to as a pilot wave. It was this theory that prompted Bell to publish a paper on what became known as the Bell inequalities. These inequalities allowed a comparison of the results that would be expected of any local hidden variable theory and the results of experiments. The conclusion was that any hidden variable theory based on local realism was not consistent with the predictions of quantum mechanics. It did, however, leave open the possibility of a non-local hidden variable theory. [Bell (1964)] This was a strong indication that a determinist local classical theory was not possible.

A particular strength of Bell's argument was that it is experimentally testable. Experi-

ments have been carried out by Freedman and Clauser [Freedman and Clauser (1972)] and Aspect [Aspect *et al.* (1982)] that have supported the predictions of quantum mechanics over the predictions from local realism. It has also been experimentally verified that when a measurement is made on one particle, the other particle is found in the corresponding state earlier than a signal could have reached it. It has been demonstrated that the second particle collapses to the corresponding state when the time is less than 100th of the time for light to travel the distance. [Yin (2012)]

There are several areas of current research that have proceeded from the phenomenon of quantum entanglement. These include quantum teleportation (entanglement swapping) [Bennett *et al.* (1993)], quantum cryptography [Bennett and Brassard (1987)], and superdense coding [Bennett and Wiesner (1992)].

Additionally, there is a suggestion that time itself may be an emergent property of quantum entanglement. In a paper published in 1983, Page and Wootters proposed the idea that a static entangled state, consisting of a clock and the rest of the universe, can be used to model time evolution. [Page and Wootters (1983)]

8.3 Entropic Dynamics

This is a particular area in which ED seems to be very helpful. The problems presented in entanglement, namely realism and locality, are clarified when viewed through the ED approach. The following conclusions are those of the author based on work described in earlier chapters and the references therein.

The realism problem is the question of whether or not a particle has inherent properties (such as spin, momentum, etc.) that are waiting to be uncovered when a measurement is taken. As stated in earlier chapters, the particle has a definite position in ED. The position may not be known exactly, which is expressed by a probability distribution, but it does have a definite value. We can also look at other quantities such as momentum. In ED, there are two definitions of momentum useful for our purposes as discussed in chapter 3, the quantum mechanical definition of momentum and the current momentum.

The current momentum associated with the current velocity $v^A = m^{AB} \partial_B \Phi$ can be written as

$$p_A(x) = m_{AB} v^B(x) = \partial_A \Phi(x).$$
(8.4)

The values of current momentum obtained here are defined locally at each x and have definite values. Bartolomeo and Caticha (2016)

From equation 3.49, the expectation of the total momentum can be written as

$$P_a = \int d^{3N} x \rho \sum_n \frac{\partial \Phi}{\partial x_n^a} = \int d^{3N} x \rho \frac{\partial \Phi}{\partial X^a}$$
(8.5)

where X^a are the coordinates of the center of mass. This is the generator of space translations and was derived through the use of Poisson brackets on the functional $f(\rho, \Phi)$. It is apparent from the equation that the momentum depends solely on ρ and Φ , and therefore is a property of the wave function. The concern about whether or not the particle has some inherent momentum that is waiting to be measured or not is meaningless. The same can be said of any quantity other than position. Such quantities, being properties of the wave function, cannot be measured directly but rather inferred from measurements of position.

In EPR, it appears that the first particle is communicating information to the second particle about which measurement was performed. But it appears to be sending the message faster than the information should be able to travel between the particles. This is the origin of the locality problem. A more appropriate way to approach this is to use ED and think of it as an inference problem. The probability distribution contains the information for both particles simultaneously. The acquisition of data does not propagate information outward from the point of measurement, but rather the entire distribution is updated instantly when new information is gained. It is an instananeous process because it is not physical, it does not happen in space. So there is no reason to appeal to a 'time of flight' argument since nothing physical is propagating. What is traveling faster than light is the logical inference. A measurement of one particle does not affect the physical situation of the other particle. It simply changes our state of knowledge about the other particle. [Jaynes (1989)].

The problems with entanglement as presented by EPR concern the correlations due to entanglement. These correlations are counterintuitive from a classical mechanics perspective. However, ED is not concerned with an appeal to classical intuition. Rather, it simply follows the rules of probabilistic inference rigorously. So these EPR correlations are simply probabilistic correlations, and therefore do not lead to 'problems' that need to be explained.

Chapter 9

Remarks on Quantum Physics Education

Most instructors would agree that teaching quantum mechanics in the classroom is inherently more difficult than teaching other areas of introductory physics. One of the greatest challenges comes from the fact that it often deviates significantly from intuition gained from earlier study of classical physics. Students have spent years studying the classical approach to the world, both in the classroom and in observations made throughout their lifetimes. Everytime someone catches a ball, they are incorporating ideas of permanence, determinism, kinematics, etc. into their minds. This is a difficult obstacle to overcome. So when they are presented with the idea that an electron effectively passes through two slits simultaneously, their mind pushes back. In this chapter, some of the challenges inherent in teaching quantum mechanics are drawn from the work of those active in the field of physics education research. The eventual goal is to examine the way in which the entropic dynamics approach may ameliorate some of these difficulties.

9.1 Why is there so little research on teaching quantum physics?

Physics education is an active and well-researched field. The primary emphasis of most of this research, however, is on teaching introductory classes such as mechanics and electricity & magnetism. The subject of teaching quantum mechanics, on the other hand, is studied to a much smaller extent. [Duit *et al.* (2014)] There are a few reasons for this.

First, the subject is not one that most introductory physics students will take. In most colleges, the subject isn't taught until the third semester of study or later. As a result, there are far fewer students studying this subject.

Second, the methods typically used to assess the effectiveness of a pedagogical method do not work well with this subject. It is fairly easy to compare pedagogical methods in mechanics by employing entrance and exit exams. One of the most well known examples is the Force Concept Inventory which was designed as a means of determining how well a student understands the concepts of Newtonian mechanics at the end of the first semester of physics. Hestenes *et al.* (1992) Quantum mechanics does not lend itself well to such a test. The concepts that would be of interest do not work well for multiple choice questions, which are common in these tests, but rather require explanation to probe a student's understanding. This then means that the answers need to be read and evaluated by the investigators, which means a level of subjectivity is involved. A score is not as meaningful in this context. [Cataloglu and Robinett (2002)]

Which leads to the third reason that there is little work in quantum physics education. There is no clear consensus on what quantum mechanics means.[Johnston *et al.* (1998)] There are several interpretations of quantum mechanics that primarily differ in the way in which certain phenomena are described and explained. Although the mathematics is the same, the interpretation may vary greatly. So not only does the pedagogical approach differ from instructor to instructor, but even the subject itself may differ from instructor to instructor.

9.2 Why is teaching quantum physics more difficult than other areas of physics?

Teaching physics has many interesting challenges to begin with, but teaching quantum mechanics presents even more challenges. There are a few reasons for this.

First, students always enter a class with preconceptions that need to be unlearned before they can learn the correct information. In introductory mechanics, for example, students tend to think there is a forward force acting on a ball undergoing projectile motion. This is a misconception that can be difficult for students to unlearn. In quantum mechanics, however, it is made more difficult in that many of the pre-conceptions that give students problems are the actual theories we have instilled in them during previous classes. For example, in studying electricity & magnetism the electron has been presented in a particular manner with specific characteristics. Now they are required to change their mental picture of the electron. In fact, they are asked to make some very startling changes in the way they see the electron. Students, whether they realize it or not, tend to group unfamiliar concepts into ontological categories based on the analogies used, the terminology employed, etc. This then results in the student assigning characteristics to the concept that are false. For example, current is often taught using the analogy of fluid flow. Many students then apply the concepts from the study of fluids and make connections that are not appropriate. [Baily (2011)]

Another source of faulty preconceptions specific to quantum physics is due to public fascination with the field. It is seen as 'weird' and 'mysterious' and as a result there is a vast collection of books and videos aimed at the general public conveying someone's idea of what it all means and how it impacts the world. Although some are helpful, much is misleading or not consistent with any established approach, and some is just nonsense.

Second, the subject doesn't build on previous courses and topics. In studying the electric force, connections can be made to the gravitational force learned in a previous course since both represent inverse square relationships. And the electric force behaves just as any other force previously seen; it causes acceleration, it deflects paths, it pushes and pulls, all concepts with which they are familiar. So while the topic is new, the concepts are already present to build upon. In quantum mechanics, there are no earlier concepts to build upon. In fact, many of the earlier concepts they have learned will lead them astray if applied here.

And finally, as stated previously, quantum mechanics can be interpreted many different ways. Textbooks generally do a good job of presenting the mathematics involved. But often it is the instructor that provides a conceptual explanation based on the interpretation they favor. There are bound to be differences when describing and discussing these topics. As an instructor, I find myself questioning the amount of time I should give to competing interpretations and alternate explanations. One the one hand, it is important that they recognize that these are simply models to explain what is observed. On the other hand, they need to be fluent in the theory that they will be required to understand in later courses.

9.3 Current Research

Even with these challenges, some interesting research has been done in this field. Below, a few of these studies are discussed in detail. These represent a fair cross-section of much of the work that has been done in quantum physics education.

9.3.1 University of Sydney, Australia

One particular study of interest was carried out by a group at the University of Sydney. This study specifically addressed the means to convey the underlying concepts of quantum mechanics. The authors in this study make the case that, in earlier courses, the emphasis is on learning the 'correct' material and being able to reproduce facts and ideas in exams and apply physical models to solve problems. According to them, this approach favors encoding and reproduction, not reflection and review and construction of meaning. In quantum mechanics, students need to move past models based on sensory experience and move toward models that are more abstract. The goal of this study was to determine a means by which students could gain a deeper understanding of the concepts rather than seeing it as a collection of isolated facts.

The study involved 231 students in a third year quantum physics course. These students had been briefly introduced to quantum mechanics in a first year class, then had studied it in more detail during a 2nd year class over several weeks. Surveys that probed their understanding of the underlying concepts were given to the students before and after the semester long course. As an example of the types of questions in the survey, students were asked to give their definition of a particle and their definition of a wave. The evaluation of the answers involved a few different criteria. First, the extent of the explanation. Some students gave brief statements, whereas others extended their answer by going into more detail. Also, the appropriateness of the answer was examined. This included whether or not the explanation was correct, if it was complete, and if it contained irrelevant statements.

What they determined was that very few students had a solid conceptual understanding. Their internal models tended to be incomplete and fragmented. Even those students who performed well in class, and therefore would be considered successful students, did poorly on explaining the concepts. It appears that students have started with fragmented models established in their earlier courses and their models change little due to a lack of emphasis on the concepts. Since many of these students are leaving the courses with high grades, there may be a problem with the educational goals of our classes. A quote from the paper summarizes the conclusion well.

"..the mental models they are working with are tenuous constructs, extended far beyond the point where they are buttressed by perceived relationships with other, better understood concepts. This is probably true of many areas of university study, but it is even more so in quantum mechanics where many elements of the construct are nothing but isolated mathematical deductions balancing precariously on one another. It is little wonder that students lack confidence in performing assessment tasks required of them and hence judge the subject to be 'difficult' .[Johnston *et al.* (1998)]

However, the assessment tools implemented in this study seem vague and too subjective in nature. What is considered a 'correct' answer? What is considered too brief or too long? What is meant by 'appropriate'?

9.3.2 University of Colorado in Boulder

Another group that has carried out work in the area of quantum physics education is at the University of Colorado in Boulder. The goal of this study was to observe the effect that the instructor's stance on interpretation in quantum physics has on the outcome of a modern physics course. To accomplish this, they examined two different quantum mechanics classes taught by different instructors. The views and presentation styles of the instructors were examined carefully by recording the amount of time spent on a particular topic, the slides used to present the topic, and the emphasis on interpretation given by the instructor. One example involved the topic of the nature of light. The slides used by the instructors were examined and tallied according to how many discussed the wave nature, how many discussed the particle nature, and how many presented contrasting perspectives. The instructors, designated A and B, were significantly different in their personal beliefs and in those presented to the classes. An example of how the instructors differed is evident in their presentation of the double slit experiment. Instructor A favored the idea that the electron can be modeled as a delocalized wave packet that moves through both slits simultaneously, interferes with itself, and then localizes when it interacts with the detector. So this instructor follows a very standard view, which the researchers designated as the quantum view. Instructor B, on the other hand, was reluctant to assign a particular interpretation but focused instead on simply calculating results and not worrying about what any of it meant. His statements to the class indicated that no one knows why these phenomena are the way they are and advised them not worry about it. This view was labeled by the researchers as an agnostic view. An additional viewpoint, labeled the realist view, was that the particle had classical and deterministic properties.

At the end of the course, a survey was given to the students in each class asking about the different topics that had been covered. An example of a question based on the double slit experiment involved reading statements given by three hypothetical students concerning what is happening to the electron as it passes through the slits. The student then selected the statement that best matched his view. The responses were classified into categories of realist, quantum, and agnostic. The realist view stated that the electron had a determined position at all times, the quantum view stated that the electron consisted of a delocalized wave packet, and the agnostic view stated that we don't know and don't care what the electron is doing. Since the double-slit problem was the first instance of the wave/particle duality being discussed, this was when each instructor interjected their own views. In the exit survey, students of Instructor A tended to favor the answers that the researchers considered the quantum answer. On the other hand, students of Instructor B showed a wide variability in their answers, with a slight bias toward the realist answer.

Rather than looking at the correctness of their answer (what does correctness even mean here?) the results were analyzed to see if the students were self-consistent when asked about another related topic, such as the electron in an atom. The two instructors had presented the topic similarly. However, neither re-emphasized the earlier concepts concerning the properties of the electron. They covered the wave function and calculations, but assumed that the students would carry the concept about the properties of an electron over from the double slit discussion. The result was that students in both courses, when taking the exit survey, tended to move toward a more realist interpretation. This indicated that learning the idea in one context didn't necessarily carry over to another.

An additional aspect of this study involved the presentation of the material as an interpretation. Both instructors presented the material in their own particular way, but failed to emphasize that it was an interpretation of quantum mechanics. Not only that, the fact that other interpretations exist was not discussed at all in either course. They did not frame their presentation of the subject matter in terms of a model, but rather implied that their explanation reflected the nature of quantum mechanics.

One weakness in this study is that the researchers determined particular answers to be the 'correct' or 'quantum' answers while designating the others as 'incorrect'. Considering the variability in interpretations, including variations in standard quantum mechanics itself, this seems overly restricting and could prevent further insight from the analysis. [Baily and Finkelstein (2010b), Baily and Finkelstein (2010a), Baily (2011)]

9.3.3 Kiel University, Germany

This study involved 13 students at the University of Kiel in Germany. The group consisted of students planning to teach physics at the secondary level and all had either just taken or were in the process of taking an introductory course in quantum physics. The entire group was given a pre-test that consisted of open-ended questions so that the investigators could probe the level of their understanding. Examples of questions asked were "describe in as much detail as possible your concept of a hydrogen atom" and "explain the meaning of the Heisenberg Uncertainty Principle (no equations)". The students were then randomly split into two groups; a control group and a study group. The study group attended a series of workshops concentrating on concepts and models in quantum physics. Afterwards, the groups were recombined and given a post-test consisting of statements that the students ranked on a five-point Likert scale. Examples of questions asked were "the Heisenberg Uncertainty Principle can be explained by a disturbance of the measurement process" and "probability data in quantum mechanics reflects a pure lack of information, in other words position and momentum have determined values but we can't measure them". The results were determined both by counting 'correct' answers and by determining the deviation from the 'right' answer. The determination of the correct answer was achieved by having the four authors take the test and compiling the results. In order for an answer to be considered correct, at least three of them had to agree. Any questions in which they didn't agree were eliminated from the exam. According to the authors, the results showed overwhelming evidence that concentrating on the conceptual and modeling aspect helped the students understand the subject more fully. However, there are several problems inherent in the study. For example, how is an amount of 'deviation' from a 'correct' answer quantified? Given the very small sample size and the ambiguity of the questions, not to mention the fact that the experts didn't completely agree on the answers to the questions themselves, these conclusions carry little weight. [Euler *et al.* (1999)]

9.3.4 University of Maryland

This investigation into conceptual understanding of quantum physics involved a series of multiple-choice surveys, oral interviews, and classroom observations. The focus was on exploring how previous study in classical physics impacts the study of quantum physics. In this paper, it was proposed that a major problem that students have upon entering a quantum mechanics course has to do with misconceptions they have about classical physics. For example, it is common to lead into the study of quantum mechanics with the topic of waves. This is an understandable progression since many of the topics in quantum mechanics depend on an understanding of waves and superposition. However, when studying waves in classical physics, many students misunderstand what is meant by the terms amplitude and displacement. Generally, the first time that they encounter the wave equation is a wave on a string. The displacement is defined as the distance between the position of a point on the string and its equilibrium position. This is an idea that is easy to demonstrate and easy for the student to picture. Here is where the problem often lies, however. The instructor moves on to other types of waves that may not have anything to do with something physically changing its position as the wave passes through. The displacement does not have to refer to a change in position. It can be a change in pressure or field strength for example. But students carry that original definition in their head and picture all waves as the result of something moving up and down. It doesn't help that nearly all the diagrams in an introductory level textbook show waves like this. At first, this misconception may not be noticeable as they tend to be skilled at solving problems without really understanding the concepts involved. But as the student moves through later topics, these misconceptions start to add up and become increasingly troublesome. For example, in this particular study several students described the double slit experiment as the result of the electric field having a vertical height that was affected by the size of the slits. Then, when the idea of a matter wave is presented and the double slit experiment for electrons is discussed, the students tend to just pin the new information on to bad physics. Along the same line, questions concerning the photon revealed that many of the students picture the photon as a small particle that moves up and down along a sinusoidal path.

The study itself involved a senior level modern physics/quantum physics course that primarily consisted of electrical engineering students. The researchers restricted themselves to the subject of conductivity through the presentation of three different but useful models for conduction. The first is the macroscopic model that describes conduction in terms of variables such as current and voltage. The second model is the microscopic model that describes conduction as electrons flowing through an atomic lattice. And the third model is the quantum model that describes conduction in terms of electronic band structure. All three models are important for students at this level to understand and use in the appropriate situations.

The preliminary step was to carry out interviews for guidance in curriculum development. Thirteen students were interviewed, nine before instruction and 4 after traditional instruction. The students were interviewed and asked to explain various topics concerning conduction. In all cases, students had difficulty using any of the models correctly and frequently mixed concepts from the different models. For example, students commonly stated that holes in the band structure were individual atoms and that electrons were physically moving from one atom to another. The group then developed a program to improve student understanding of the topic. In all, three courses in consecutive semesters were studied. One course received a traditional lecture format. The two others received modified formats. The first of those employed a series of tutorials in addition to the typical lecture format. The second modified course used conceptual homework assignments and essay questions in addition to the tutorials. Additionally, it was stressed in this course that these were different models and were repeatedly told that different models were appropriate in different situations. At the end of the semester, all three courses were given the same exam. They not only had to correctly identify an answer, but select reasons (multiple-choice) to indicate the reasoning behind their answer. The analysis of the results concentrated on the students' ability to use the microscopic model and the quantum model.

The first modified course actually had slightly lower overall scores compared to the traditional course and students generally only answered the microscopic questions correctly or the band structure questions correctly. Very few were able to use both models effectively. The second modified course had slightly higher overall scores compared to the traditional course. However, the students were more successful in using both models correctly.

It is not clear whether it was the tutorials and additional material that had the positive result, or the emphasis on the fact that these were separate models.[Steinberg *et al.* (1999), Wittmann *et al.* (2002), Redish and Steinberg (1999)]

9.3.5 Aarhus University, Denmark

Researchers in this group explored the use of virtual learning environments (VLE) to teach upper division and graduate classes in quantum mechanics. The VLE that they developed, StudentResearcher, incorporates simulations, quizzes, video lectures, and gamification to teach advanced quantum mechanics topics. The goal is to change the instruction methodology from a passive approach to an active learning approach where students participate in the process. StudentResearcher was built along lines similar to a game called Quantum Moves. Quantum Moves is a citizen science simulation video game developed by a group at Aarhus University that is trying to develop a scalable quantum computer. In the game, players complete challenges that correspond to moving atoms with lasers. The possible solutions generated by people playing the game are then used to guide the algorithm in its exploration of the search space. In StudentResearcher, a similar approach was used for the simulations aspect of the program. For example, one of the simulations was that of a Stern-Gerlach experiment. At first, students were provided with one set of magnets that could be reoriented in order to generate a specific result. A screen provided a histogram of the results. Subsequent trials provided multiple sets of magnets and more complicated scenarios.

StudentResearcher retains some aspects of the game format in that scores are assigned and a leaderboard maintained to allow students to see their ranking. Additionally, a program called Peerwise was incorporated into the course that allows students to write multiple choice exam questions for each other. This encourages students to come up with questions that their classmates might have difficulty with and to determine the possible answers based on the most common mistakes their classmates would make. The goal was to encourage the students to reflect on the material.

The study involved a class of 47 students in a graduate level quantum mechanics course. The class was taught in the same manner as previous semesters except that students were encouraged (but not required) to participate in the additional activities offered by the new program. Students were made aware that the activities would not be incorporated into their grade and were given the option of not appearing on the leaderboard. Student use of the additional activities was tracked in order to investigate the relationship between use of the program and assessment results. At the end of the semester, an oral exam was given in addition to the typical written exam normally given. The results showed that students who participated the most were significantly better at explaining the concepts of the topics covered. The average course grade also improved. There is some level of subjectivity in the assessment process. But a more significant source of concern is that it was an optional activity, so some students used it a lot and some infrequently. This introduces some self-selection bias to the results. It could be that students who are naturally stronger in the course would be more likely to play the game. So the increase may be due, at least partially, to natural ability as opposed to increased play time. Additionally, the sample size was rather small. It would be interesting to see the results of this methodology across multiple classes to compare. [Pedersen (2016)]

9.4 The Consensus

In these studies, as well as others not mentioned here, there were three primary difficulties uncovered in traditional quantum mechanics education.

First, students were able to carry out calculations but showed deficiencies understanding the concepts involved. Specifically, students tended to incorporate new ideas into faulty or inappropriate models. This is most often seen in students using classical models to describe quantum phenomena. [Johnston *et al.* (1998), Kohnle and et al (2013), Singh *et al.* (2006), Baily and Finkelstein (2015), Redish and Steinberg (1999)] This was also noticeable in those surveys that asked the same question in different ways. Students frequently would give one answer when the question was worded one way, and another when it was asked a different way. This indicates a disconnect between what the student thinks is the 'correct' answer and what he actually believes.[Adams *et al.* (2006), Johnston *et al.* (1998), Steinberg *et al.* (1999), Mashhadi and Woolnough (1999)]

Second, students had difficulty connecting concepts learned in one topic to others. Learning about the electron's properties in studying the double slit experiment didn't mean that the properties were carried over to the study of the hydrogen atom for example. This indicated an incomplete incorporation of the concept into the student's internal model.

[Baily and Finkelstein (2010b)]

And third, the instructor's view concerning interpretation and pedagogical style had an influence on the students' understanding of the material. [Adams *et al.* (2006)] This is understandable. A student will tend to follow the lead of the instructor, particularly concerning new and unfamiliar ideas. The interesting aspect, though, was that instructors that were unclear in terms of an interpretation, or chose not to indicate one at all, tended to produce students who reverted back to a more intuitive classical viewpoint.

9.4.1 Solutions?

Many of these studies, as well as others, have proposed solutions to these difficulties. One approach, put forward by a group of scientists representing several different universities in the UK, involves changing the order of topics presented. Traditionally, quantum mechanics is taught by starting with the wave mechanics approach, introducing Schrodinger's equation and working through finding appropriate wave functions for various situations. One of the problems with this is its similarity to classical mechanics. It is easy for students to have misunderstandings based on false analogies with classical physics. Also, starting with complicated integrals to solve can sour the student in their initial approach. It has been shown that students often lose their interest in the subject early on as a result. Instead, it is suggested to jump right into the topics that are very non-classical to serve as a break from classical physics. [Kohnle and et al (2013), Ireson (2000)]

Another similar approach that was proposed was to completely rearrange the order of introductory physics topics. The proposal was to teach a semester of modern physics in between mechanics and electricity & magnetism. And the order of the modern physics course would differ from the traditional one. In this case, the course would start with thermodynamics, move on to quantization of energy and energy distribution, and then transition into probabilities and wave functions. [Anwar (2013)]

A common solution proposed by many of the studies was to place a greater emphasis on the conceptual foundations and appropriate models in addition to the math. One important aspect of this is to continually return to the same conceptual models with each new topic in order to reinforce them. This also allows the student to see what the concept looks like in multiple representations.

An additional aspect was revealed concerning the interpretation used. In one study [Baily and Finkelstein (2015)], classes were compared across different instructors. In this instance, one of the instructors did discuss different interpretations. The result from the exit survey showed that those students were more likely to give what the researchers called the quantum answer across the board. Although anecdotal, this result would indicate that a discussion of different interpretations does have a beneficial effect. At the very least, the 'agnostic' approach, or the famous "shut up and calculate" approach, should be avoided since it seemed to result in the most confusion in student understanding.

A similar solution that was addressed was the use of multiple models. Students, when specifically told that there were multiple models that were useful in different situations, performed significantly better in using the models correctly.[Redish and Steinberg (1999)]

An additional, and promising, approach is that of Aarhus University. It seemed, at least in an initial test, that using an active learning methodology as opposed to a passive approach increased the students' conceptual understanding of the material. Of particular use seemed to be the use of simulations to allow students to experiment with the ideas, and in so doing build a stronger base of understanding.

In the following section, we discuss the ways in which the entropic dynamics approach may be a tool to accomplish these goals.

9.4.2 Entropic Dynamics Approach

An idea proposed here by the author is an exploration of whether an ED approach to quantum mechanics would be beneficial as a pedagogical tool. As such, it must be able to address the difficulties presented. To be clear, the same mathematics developed in standard quantum mechanics would be used. There is no reason to reinvent the wheel. It is just the conceptual construct that would be different.

One advantage of ED is its emphasis on the concepts of probability. This is a method that is easier to understand and follow. It is simpler to picture the probability distribution and make sense of its meaning. Also, the time evolution is easier to follow. In the examples that have been discussed here, the position of the particle is described as a region of higher probability. As time progresses, the probability distribution changes to represent the possible positions of the particle at later points in time. This has the advantage of following a more intuitive approach.

Another aspect that helps is the simplicity of the theory. Rather than resort to abstract ideas that are often opposite to those from intuition, ED eliminates the more troublesome concepts for students by making them an unnecessary distraction. There is no reason to discuss the 'spread' of an electron or particles without trajectories. The driving features are diffusion, which they have been exposed to in chemistry courses, and the presence of a potential, which they have been exposed to in earlier physics courses. Although the exposure to these topics might not be to the level necessary for this theory, it takes less to bring the students up to this level than starting with a completely new and foreign approach.

An important feature of ED is that it does not rely on classical features. The particle is not given any classical characteristics other than position. So from the beginning there is no connection to a classical viewpoint that would cause a misunderstanding due to the application of a faulty classical model. Standard quantum mechanics starts with a wave function that is constructed to represent something physical and the probabilities are just added in. Entropic dynamics starts with probabilities and the wave function is simply a convenient tool.

One of the solutions mentioned in the previous section was the use of multiple models. ED is an excellent example of this. Instruction using standard quantum mechanics, useful in learning the mathematics, could be supplemented by looking at the same phenomena from the viewpoint of ED.

Another solution was the need to reemphasize the concepts with each new phenomenon. This is how physics is most effectively taught. We don't just present an idea to students and assume they now understand it. Rather, we present the idea and then work out the traditional problems to demonstrate it. For example, when presenting conservation of momentum we work through some of the typical examples such a moving cart hitting a cart at rest, two moving carts bouncing off each other, two carts sticking together, a mass dropping from above onto a moving cart, and billiard balls moving off at angles. At the end of these examples, the student will be more likely to really understand conservation of momentum. The same is true in quantum mechanics. In a traditional class, the instructor does not just present the wave function and then move on. Rather, the instructor then works through the problem of finding the wave function for the infinite well, the finite well, the harmonic oscillator, the potential barrier, etc. After working through these typical examples, the students are much more likely to be able to work out a problem on their own. In fact, it is reasonable to state that these common examples are part of the theory. They are the practical applications necessary to impart the theory. That has been modeled in this paper. As we have worked through some of the common phenomena in quantum mechanics, we see the same approach repeated over and over.

And finally, the ability to experiment with simulations demonstrated an improvement in the incorporation of concepts into the students' internal model. ED allows this methodology easily. As seen in earlier chapters, the probability densities and osmotic, drift and current fluxes are easily plotted to observe the results as the system progresses through time. It is a simple process to change the wave function to explore, allowing the student to observe the results of these changes.

The ED approach is still a work in progress. It is yet to be seen whether it will succeed where other pedagogical methods have failed. It would be interesting to do further work in incorporating ED into the traditional classroom and observing the results. Exploration along these lines would help to emphasize a major source of difficulty and confusion in the instruction of quantum mechanics, an insufficient appreciation of the subtle nature of probability and entropy as tools for reasoning with insufficient information.

Chapter 10

Conclusion

As stated in the introduction, the goal here is to explore the application of the entropic dynamics approach to some of the simple examples in quantum mechanics. The first few chapters lay the groundwork for the theory.

In chapter 4, the application of ED to the topic of wave packet expansion was presented. A general wave function, expressed as a Gaussian distribution, was allowed to time-evolve according to the methods of ED presented in the earlier chapters. The results provide a means of carrying out the calculations for the subsequent chapters.

In chapter 5, the methods were applied to a very basic phenomenon, that of interference. This is an important application in that many important effects, arguably most important effects, in quantum mechanics have to do with a combination of two or more wave functions. In this chapter, we started with Gaussian wave functions such as the one presented in the previous chapter. The initial probability density associated with the combination was determined and allowed to evolve with time. To accomplish this, the osmotic, drift, and current velocities were calculated. This provided a tool with which to explore the next topic, that of the Double Slit Experiment.

In chapter 6, the Double Slit experiment was examined in detail. We started with the general equations for the combination of two wave functions from chapter 5 and applied them

to a set of slits with a particular slit width and distance. Interestingly, without imposing any concept of interference from standard quantum mechanics, we obtained the same interference pattern as that seen in the traditional approach. As the probability density evolves in time, interference fringes are observed that are consistent with those produced experimentally. Furthermore, plotting the current flux allowed us to observe the changes that were taking place. This leads to the view of interference as a dynamical effect of the accumulation and depletion of probability in certain regions. Essentially, probability flows out of some regions and into others.

Standard quantum mechanics starts with the wave characteristics of an electron and then applies the well known equations associated with the Double Slit experiment. The ED approach simply proposes a mathematical representation of two slits and the corresponding probability density and then allows the probability density to change according to mechanics rooted in entropy based inference. There isn't anything actually interfering in this approach. The fact that this replicates the standard quantum mechanics results is an indication that ED is consistent.

In chapter 7, this approach was extended to the harmonic oscillator. Rather than a Gaussian wave function, as used in the previous two chapters, here we applied the ED methods to the harmonic oscillator wave function. First, the ED methods were applied to the one-dimensional superposition of two wave functions. In the example explored, we superposed the first and second energy states. The observed time evolution corresponded well to that predicted by standard quantum mechanics. Next, the analysis was extended to the two-dimensional case. Here once again, the observed resulting probability density evolution exactly matched the predicted result. In the first example, a stationary state was seen to arise as a dynamical equilibrium between osmotic and drift fluxes. The second example provided interesting insight into the probability flow of a time-dependent situation.

In chapter 8, the topic of entanglement was addressed. After a presentation of the EPR problem as understood by standard quantum mechanics, we discussed the way in which

ED addressed the problem. The gist of the discussion was that the problems disappear in ED. The Measurement Problem is simply an update of a probability distribution by the incorporation of new information. The theory is non-local from the beginning. There is no need for a signal to violate the velocity limit in order to convey information. When the probability distribution is updated, the entire distribution is updated simultaneously. The update doesn't travel outward from one position.

Now that there is evidence that ED is consistent with standard quantum mechanics, we would like to explore one of the goals of ED; the question of whether or not it provides an easier and cleaner means of picturing quantum effects. In chapter 9 we started with a discussion of the present state of physics education research as it pertains to instruction in quantum mechanics. This includes the problems inherent in the subject as well as recommendations derived from the limited research that has been done. The conclusion from this section is that there are benefits to the use of ED, both in teaching the subject as well as forming a useful mental picture with which to work. It is the hope and expectation that this could be explored further through the observation of students in the classroom.

The overall conclusion of this work is that ED is consistent with standard quantum mechanics and is a valuable means by which the subject can be understood at a deeper level. Rather than appealing to a list of postulates that are generally accepted without concern for comprehension, ED provides an approach that is consistent with standard quantum mechanics and yet can be understood as the outgrowth of probability theory and inference.

Bibliography

- W. Adams, K. Perkins, N. Podolefsky, M. Dubson, N. Finkelstein, and C. Wieman. New instrument for measuring student beliefs about physics and learning physics: The Colorado Learning Attitudes about Science Survey. *Phys. Rev. ST Phys. Educ. Res.*, 2:010101, 2006.
- M. Anwar. Employing real experiments and modern viewpoints in the teaching of modern physics. 2013.
- A. Aspect, P. Grangier, and G. Roger. Experimental realization of Einstein-Podolsky-Rosen-Bohm gedankenexperiment: a new violation of Bell's inequalities. *Physical review letters*, 49(2):91, 1982.
- R. Baierlein. Atoms and information theory: an introduction to statistical mechanics. WH Freeman San Francisco, 1971.
- C. Baily and N.D. Finkelstein. Refined characterization of student perspectives on quantum physics. *Physical Review Special Topics-Physics Education Research*, 6(2):020113, 2010.
- C. Baily and N.D. Finkelstein. Teaching and understanding of quantum interpretations in modern physics courses. *Physical Review Special Topics-Physics Education Research*, 6(1):010101, 2010.
- C. Baily and N.D. Finkelstein. Teaching quantum interpretations: Revisiting the goals and practices of introductory quantum physics courses. *Physical Review Special Topics-Physics Education Research*, 11(2):020124, 2015.

- C. Baily. Perspectives in Quantum Physics: Epistemological, Ontological and Pedagogical.PhD thesis, University of Colorado, 2011.
- D. Bartolomeo and A. Caticha. Entropic dynamics: The Schrödinger equation and its Bohmian limit. 2015.
- D. Bartolomeo and A. Caticha. Trading drift and fluctuations in entropic dynamics: quantum dynamics as an emergent universality class. J. Phys., 701:012009, 2016.
- J.S. Bell. On the Einstein Podolsky Rosen paradox, 1964.
- C. Bennett and G. Brassard. Quantum public key distribution reinvented. *SIGACT News*, 18(4):51, 1987.
- C. Bennett and S. Wiesner. Communication via one- and two-particle operators on Einstein-Podolsky-Rosen states. *Phys. Rev. Lett.*, 69:2881, 1992.
- C. Bennett, G Brassard, C. Cr?peau, R. Jozsa, A. Peres, and W. Wootters. Teleporting an unknown quantum state via dual classical and EPR channels, 1993.
- D.J. Bohm and B.J. Hiley. The deBroglie pilot wave theory and the further development of new insights arising out of it. *Foundations of Physics*, 12(10):1001, 1982.
- N. Bohr. Atomic theory and the description of nature, volume 1. CUP Archive, 1934.
- N. Bohr. Discussion with Einstein on epistemological problems in atomic physics. University of Copenhagen, 1949.
- C. Cafaro, S Ali, and A. Giffin. An application of reversible entropic dynamics on curved statistical manifolds. In A. Mohammad-Djafari, editor, *Bayesian Inference and Maximum Entropy Methods in Science and Engineering*, volume 872, page 243. AIP, 2006.
- N. Carrara and A. Caticha. Quantum phases in Entropic Dynamics. 2017.

- E. Cataloglu and R. Robinett. Testing the development of student conceptual and visualization understanding in quantum mechanics through the undergraduate career. American Journal of Physics, 70(3):238, 2002.
- A. Caticha and C. Cafaro. From information geometry to Newtonian dynamics. In K. et al Knuth, editor, *Bayesian Inference and Maximum Entropy Methods in Science and Engineering*, volume 954, page 165. AIP, 2007.
- A. Caticha and A. Giffin. Updating probabilities. In A. Mohammad-Djafari, editor, Bayesian Inference and Maximum Entropy Methods in Science and Engineering, volume 872, page 31. AIP, 2006.
- A. Caticha, D. Bartolomeo, and M. Reginatto. Entropic Dynamics: from entropy and information geometry to Hamiltonians and quantum mechanics. In A. Mohammad-Djafari and F. Barbaresco, editors, *Bayesian Inference and Maximum Entropy Methods in Science and Engineering*, volume 1641, page 155. AIP, 2015.
- A. Caticha. Entropic inference. In A. Mohammad-Djafari, editor, Bayesian Inference and Maximum Entropy Methods in Science and Engineering, volume 1305. AIP, 2010.
- A. Caticha. Entropic Dynamics: An inference approach to time and quantum theory. J. Phys: Conf Series, 504:012009, 2014.
- A. Caticha. Entropic Physics: Probability, Entropy and the Foundations of Physics. 2015.
- A. Caticha. Geometry from information geometry. In A. Giffin and K. Knuth, editors, Bayesian Inference and Maximum Entropy Methods in Science and Engineering. AIP, 2015.
- R.T. Cox. Probability, frequency and reasonable expectation. Am. J. Phys, 14:1, 1946.
- R.T. Cox. The Algebra of Probable Inference. The Johns Hopkins Press, 1961.

- R. Duit, H. Schecker, D. Hottecke, and H. Niedderer. Handbook of Research on Science Education. Routledge, 2014.
- A. Einstein, B. Podolsky, and N. Rosen. Can quantum-mechanical description of physical reality be considered complete? *Physical Review*, 47:777, 1935.
- A. Einstein. Physik und realitat. Journal of the Franklin Institute, 221:313, 1936.
- M. Euler, M. Hanselmann, A. Müller, and D. Zollman. Students'views of models and concepts in modern physics. In *Papers presented at the annual meeting National Association for Research in Science Teaching March*, 1999, page 15, 1999.
- S. Freedman and J. Clauser. Experimental test of local hidden-variable theories. *Physical Review Letters*, 28(14):938, 1972.
- C. Fuchs. Quantum mechanics as quantum information (and only a little more). In A. Khrennikov, editor, *Quantum Theory: Reconstruction of Foundations*. 2002.
- W. Heisenberg. Quantum theory of fields and elementary particles. Reviews of Modern Physics, 29(3):269, 1957.
- D. Hestenes, M. Wells, and G. Swackhamer. Force Concept Inventory. *The Physics Teacher*, 30:141–158, 1992.
- S. Ipek and A. Caticha. Entropic quantization of scalar fields. In A. Mohammad-Djafari and F. Barbaresco, editors, *Bayesian Inference and Maximum Entropy Methods in Science* and Engineering, volume 1641, pages 345–352. AIP, 2015.
- G. Ireson. The quantum understanding of pre-university physics students. *Physics Education*, 35:15, 2000.
- E.T. Jaynes. Information theory and statistical mechanics. *Physical Review*, 106:620, 1957.

- E.T. Jaynes. Clearing up mysteries, the original goal. In J. Skilling, editor, Maximum Entropy and Bayesian Methods, page 1. Kluwer, Dordrecht, 1989.
- E.T. Jaynes. Probability Theory: the Logic of Science. Cambridge UP, 2003.
- D. Johnson and A. Caticha. Entropic dynamics and the quantum measurement problem. In K. Knuth and et al, editors, *Bayesian Inference and Maximum Entropy Methods in Science and Engineering*, volume 1443, page 104. AIP, 2012.
- I. Johnston, K. Crawford, and P. Fletcher. Student difficulties in learning quantum mechanics. *International Journal of Science Education*, 20(4):427, 1998.
- A. Kohnle and et al. A new introductory quantum mechanics curriculum. European Journal of Physics, 35(1):015001, 2013.
- B. Koopman. Quantum theory and the foundations of probability. In Proc. Symp. Appl. Math, volume VII, page 97, 1955.
- Solomon Kullback and Richard A Leibler. On information and sufficiency. The annals of mathematical statistics, 22(1):79, 1951.
- A. Mashhadi and B. Woolnough. Insights into students' understanding of quantum physics: visualizing quantum entities. *European Journal of Physics*, 20(6):511, 1999.
- S. Nawaz and A. Caticha. Momentum and uncertainty relations in the entropic approach to quantum theory. In Kevin Knuth and et al, editors, *Bayesian Inference and Maximum Entropy Methods in Science and Engineering*, volume 1443, page 112. AIP, 2012.
- S. Nawaz, M. Abedi, and A. Caticha. Entropic Dynamics on curved spaces. In A. Giffin and K. Knuth, editors, *Bayesian Inference and Maximum Entropy Methods in Science and Engineering*, volume 1757, page 030004. AIP Publishing, 2016.
- S. Nawaz. Momentum and Spin in Entropic Quantum Dynamics. PhD thesis, State University of New York at Albany, 2012.

- E. Nelson. Quantum Fluctuations. Princeton University Press Princeton, 1985.
- D. Page and W. Wootters. Evolution without evolution: Dynamics described by stationary observables. *Phys. Rev. D*, 27:2885, 1983.
- M. et al. Pedersen. Virtual learning environment for interactive engagement with advanced quantum mechanics. *Phys Rev PER*, 12:013102, 2016.
- E. Redish and R. Steinberg. Teaching physics: figured out what works. *Physics Today*, 52:24, 1999.
- F. Reif. Fundamentals of statistical and thermal physics. McGraw-Hill series in fundamentals of physics. McGraw-Hill, 1965.
- E. Schrödinger. Discussion of probability relations between separated systems. In Mathematical Proceedings of the Cambridge Philosophical Society, volume 31, page 555. Cambridge Univ Press, 1935.
- E. Schrödinger. The present status of quantum mechanics. Die Naturwissenschaften, 23(48):1, 1935.
- C. Shannon. A note on the concept of entropy. Bell System Tech. J, 27:379, 1948.
- C. Singh, M. Belloni, and W. Christian. Improving students' understanding of quantum mechanics. *Physics Today*, 59(8):43, 2006.
- J. Skilling. The axioms of maximum entropy. In Maximum Entropy and Bayesian Methods in Science and Engineering. Kluwer, Dordrecht, 1988.
- H. Stapp. The Copenhagen Interpretation. American Journal of Physics, 40, 1972.
- R. Steinberg, M. Wittmann, L. Bao, and E. Redish. The influence of student understanding of classical physics when learning quantum mechanics. *Research on teaching and learning quantum mechanics*, page 41, 1999.

- K. Vanslette and A. Caticha. Quantum measurement and weak values in Entropic Dynamics. In G. Verdoolaege, editor, *Bayesian Inference and Maximum Entropy Methods in Science and Engineering*. AIP, 2017.
- K. Vanslette. Entropic Dynamics: A hybrid-contextual theory of quantum mechanics. 2017.
- M. Wittmann, R. Steinberg, and E. Redish. Investigating student understanding of quantum physics: Spontaneous models of conductivity. *American Journal of Physics*, 70(3):218, 2002.
- J. et al. Yin. Quantum teleportation and entanglement distribution over 100-kilometre freespace channels. *Nature*, 488(7410):185–188, 2012.