The Generalization-Stability Tradeoff in Neural Network Pruning

Brian Bartoldson¹ Ari S. Morcos² Adrian Barbu¹ Gordon Erlebacher¹

Abstract

Pruning neural network parameters is often viewed as a means to compress models, but pruning has also been motivated by the desire to prevent overfitting. This motivation is particularly relevant given the perhaps surprising observation that a wide variety of pruning approaches increase test accuracy despite sometimes massive reductions in parameter counts. To better understand this phenomenon, we analyze the behavior of pruning over the course of training, finding that pruning's effect on generalization relies more on the instability it generates (defined as the drops in test accuracy immediately following pruning) than on the final size of the pruned model. We demonstrate that even the pruning of unimportant parameters can lead to such instability, and show similarities between pruning and regularizing by injecting noise, suggesting a mechanism for pruning-based generalization improvements that is compatible with the strong generalization recently observed in over-parameterized networks.

1. Introduction

Pruning weights and/or convolutional filters from deep neural networks (DNNs) can substantially shrink parameter counts with minimal loss in accuracy (LeCun et al., 1990; Han et al., 2015a; Li et al., 2016; Molchanov et al., 2017; Louizos et al., 2017; Liu et al., 2017; Ye et al., 2018), enabling broader application of DNNs via reductions in memory-footprint and inference-FLOPs requirements. Moreover, many pruning methods have been found to actually improve generalization (measured by model accuracy on previously unobserved inputs) (Narang et al., 2017; Frankle & Carbin, 2018; You et al., 2019). Consistent with this, pruning was originally motivated as a means to prevent overparameterized networks from overfitting to comparatively small datasets (LeCun et al., 1990).

Concern about over-parameterizing models has weakened, however, as many recent studies have found that adding parameters can actually reduce a DNN's generalization-gap (the drop in performance when moving from previously seen to previously unseen inputs), even though it has been shown that the same networks have enough parameters to fit large datasets of randomized data (Neyshabur et al., 2014; Zhang et al., 2016). Potential explanations for this unintuitive phenomenon have come via experiments (Keskar et al., 2016; Morcos et al., 2018; Yao et al., 2018; Belkin et al., 2018; Nagarajan & Kolter, 2019), and the derivation of bounds on DNN generalization-gaps that suggest less overfitting might occur as parameter counts increase (Neyshabur et al., 2018). This research has implications for neural network pruning, where a puzzling question has arisen: if larger parameter counts don't increase overfitting, how does pruning parameters throughout training improve generalization?

To address this question we first introduce the notion of pruning instability, which we define to be the size of the drop in network accuracy caused by a pruning iteration (see Figure 1 for further details). We then empirically analyze the instability and generalization associated with various magnitude-pruning (Han et al., 2015b) algorithms in different settings, making the following contributions:

- 1. We identify and study properties of pruning algorithms that influence stability and generalization.
- 2. We find a tradeoff between the stability and potential generalization benefits of pruning, and establish a relation between pruning *instability* and the amount of noise injected by pruning—a factor unrelated to parameter counts through which pruning appears to affect generalization.
- 3. We derive a batch-normalized-parameter pruning algorithm to better control pruning stability.

2. Related Work

We focus on a popular type of pruning known as magnitude pruning (Han et al., 2015b). Commonly, such pruning removes parameters that have the smallest magnitudes

¹Florida State University, Tallahassee, FL ²Facebook AI Research, Menlo Park, CA. Correspondence to: Brian Bartoldson <bbartoldson@fsu.edu>.

Preliminary work. Under review by the International Conference on Machine Learning (ICML). Do not distribute.

The Generalization-Stability Tradeoff in Neural Network Pruning

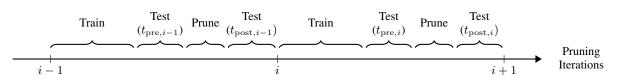


Figure 1. Let t be a DNN's top-1 test accuracy, the fraction of test data examples correctly classified multiplied by 100. Let $t_{\text{pre},i}$ and $t_{\text{post},i}$ be t measured immediately before and immediately after (respectively) pruning iteration i. A pruning algorithm's *instability* on pruning iteration i is instability_i = $t_{\text{pre},i} - t_{\text{post},i}$. In other words, the instability is the size of the accuracy drop caused by a particular pruning event. Pruning instability is related to the pruned weights' importance (sometimes referred to as "saliency"; LeCun et al. (1990); Hassibi & Stork (1993)) to the test accuracy, in that less stable pruning algorithms target more important sets of weights (all else equal).

such that pruning has minimal impact on the network (Zhu & Gupta, 2017; Frankle & Carbin, 2018; Gale et al., 2019). Pruning these parameters is a well-performing and computationally-efficient substitute (Gale et al., 2019) for pruning the parameters least important to the loss (LeCun et al., 1990; Ye et al., 2018; Yu et al., 2018). Here, we investigate pruning targets from across the importance spectrum, however, including large weights, which are rarely pruned (Li et al. (2016) is the only notable example we know of).

While we analyze post-hoc pruning (Han et al., 2015b), our experiments primarily involve iteratively pruning the model throughout training (Hochreiter & Schmidhuber, 1997; Narang et al., 2017; Zhu & Gupta, 2017). Thus, our focus is on variants of iterative magnitude pruning, which removes weights according to some magnitude-based rule, retrains the resulting smaller network to recover from the pruning, and repeats until the desired size reduction is met.

Many pruning studies have shown that the pruned model has heightened generalization (Narang et al., 2017; Molchanov et al., 2017; Frankle & Carbin, 2018; You et al., 2019), and this is consistent with the fact that pruning may be framed as a regularization (rather than compression) approach. For example, variational Bayesian approaches to pruning via sparsity-inducing priors (Molchanov et al., 2017; Louizos et al., 2017) can describe weight removal as a process that improves generalization by reducing model description length (Rissanen, 1978). Similarly, the idea that models may be described more succinctly at flat minima has motivated pruning as a means to help find flat minima (Hochreiter & Schmidhuber, 1997). Notably, though, flatness can be arbitrarily modified by reparameterizing the function, and sharp minima can generalize well (Dinh et al., 2017).

The use of pruning to improve generalization has also been inspired by analyses of VC dimension, a measure of model capacity (LeCun et al., 1990; Hassibi & Stork, 1993). Overfitting can be bounded above by an increasing function of VC dimension, which itself often increases with parameter counts, so fewer parameters can lead to a guarantee of less overfitting (Shalev-Shwartz & Ben-David, 2014). Unfortunately, such bounds can be so loose in practice that tightening them by reducing parameter counts need not translate to better generalization (Dziugaite & Roy, 2017).

Rather than support parameter-count-based arguments for generalization in DNNs, our results suggest iterative DNN pruning may improve generalization by creating various noisy versions of the internal representation of the data. which unpruned parameters try to fit to, as in noise-injection regularization (Srivastava et al., 2014; Poole et al., 2014). Dropout creates particularly similar noise, as it temporarily sets random subsets of layer outputs to zero (likely changing an input's internal representation every epoch). Indeed, applying dropout-like zeroing noise to a subset of features during training can encourage robustness to a post-hoc pruning of that subset (Leclerc et al., 2018; Gomez et al., 2018). Iterative DNN pruning noise ultimately differs, however, as it is: applied less frequently, permanent (except in algorithms allowing reentry of pruned weights), usually not random, and less well studied.

When DNN pruning noise is strong enough to alter network predictions, accuracy will likely move closer to chance-level, in which case the pruning algorithm will have positive *instability* (formally defined in Figure 1). Frankle et al. (2019) introduced two measurements that also reflect how pruning affects a network, the most related of which measures how much pruning affects the values of the weights in the resulting subnetwork (the unpruned weights) via the Euclidean distance between two subnetwork copies trained with and without pruning. Instead of describing the ultimate change in the weights caused by pruning, our instability definition characterizes the immediate change in accuracy caused by pruning, allowing us to test our main hypotheses.

3. Approach

In Section 4, we study how pruning algorithm instability (i.e., the drop in test accuracy immediately following pruning; see Figure 1) during training affects the generalization of pruned networks at convergence. Here, we describe the facets of our experiments pertaining to pruning instability, and in doing so we find a need for a novel pruning target for batch-normalized networks, which we derive.

3.1. Pruning Target

In our experiments, we denote pruning algorithms that target the smallest-magnitude parameters with an "S" subscript (e.g. $prune_S$), random parameters with an "R" subscript, and the largest-magnitude parameters with an "L" subscript.

3.1.1. IDENTIFYING IMPORTANT BATCH-NORMALIZED PARAMETERS

The aforementioned correlation between a parameter's magnitude and its importance-to-the-loss weakens in the presence of batch normalization (BN) (Ioffe & Szegedy, 2015). Without batch normalization, a convolutional filter with weights W will produce feature map activations with half the magnitude of a filter with weights 2W: filter magnitude clearly scales the output. With batch normalization, however, the feature maps are normalized to have zero mean and unit variance, and their ultimate magnitudes depend on the BN affine-transformation parameters γ and β . As a result, in batch normalized networks, filter magnitude does not scale the output, and equating small magnitude and unimportance may therefore be particularly flawed. This has motivated approaches to use the scale parameter γ 's magnitude to find the convolutional filters that are important to the network's output (Ye et al., 2018; You et al., 2019). Here, we derive a novel approach to determining filter importance/magnitude that incorporates both γ and β .

To approximate the expected value/magnitude of a batchnormalized, post-ReLU feature map activation, we first define the 2D feature map produced by convolution with BN:

$$M = \gamma BN(W * x) + \beta.$$

We approximate the activations within this feature map as $M_{ij} \sim \mathcal{N}(\beta, \gamma)$. This approximation is justified by the central limit theorem when the products in W * x are i.i.d. and sufficiently numerous; empirically, we show in Figure A.1 that this approximation is highly accurate early in training but becomes less accurate as training progresses. Given this approximation, the post-ReLU feature map

$$R = \max\{0, M\}$$

has elements R_{ij} that are either 0 or samples from a truncated normal distribution with left truncation point l = 0, right truncation point $r = \infty$, and mean μ where

$$\mu = \gamma \frac{\phi(\lambda) - \phi(\rho)}{Z} + \beta,$$
$$\lambda = \frac{l - \beta}{\gamma}, \rho = \frac{r - \beta}{\gamma}, Z = \Phi(\rho) - \Phi(\lambda)$$

and $\phi(x)$ and $\Phi(x)$ are the standard normal distribution's PDF and CDF (respectively) evaluated at x. Thus, an approximation to the expected value of R_{ij} is given by

$$\mathbb{E}[R_{ij}] \approx \Phi(\lambda)0 + (1 - \Phi(\lambda))\mu.$$

We use the phrase "E[BN] pruning" to denote magnitude pruning that computes filter magnitude using this derived estimate of $\mathbb{E}[R_{ij}]$. E[BN] pruning has two advantages. First, this approach avoids the problematic assumption that filter importance is tied to filter ℓ_2 norm in a batch-normalized network. Accordingly, we hypothesize that E[BN] pruning can grant better control of the stability of the neural network's output than pruning based on filters' ℓ_2 norms. Second, the complexity of the calculation is negligible as it requires (per filter) just a few arithmetic operations on scalars, and two PDF and CDF evaluations, making it cheaper than approximating the expected value via the sample mean of feature map activations for a batch of feature maps.

3.2. Models and Optimization

We consider three basic model classes: a simple network with convolutions (2x32, pool, 2x64, pool) and fully connected layers (512, 10) that we denote Conv4, VGG11 (Simonyan & Zisserman, 2014) with its fully-connected layers replaced by a single fully-connected layer, and ResNet18 (He et al., 2016). We trained these models using Adam (Kingma & Ba, 2014) with initial learning rate lr = 0.001, as we found Adam more helpful than SGD for recovering from unstable pruning (which is perhaps related to the observation in Zhu & Gupta (2017) that recovery from pruning is more difficult when learning rates are low).

3.3. Iterative Pruning Rate and Pruning Schedule

For each layer of a model, our pruning algorithms have a schedule specifying the epochs on which pruning iterations will be run. On each pruning iteration, the amount of the layer to be pruned is the layer's iterative pruning rate (given as a fraction of the layer's original size), and we hold this amount constant across pruning iterations. A layer's total pruning percentage is its iterative pruning rate multiplied by the number of scheduled pruning iterations.

We used lower total pruning percentages for earlier layers because doing so appeared to aid network recovery from pruning, as also observed in Li et al. (2016) and You et al. (2019), which requires iterative pruning rate and/or schedule to vary across layers. The largest iterative pruning rate used by a given algorithm is noted in our plot legends next to the pruning target (see Appendix A.5 for additional details).

Given a model, a layer's total pruning percentage is constant across all of our pruning algorithms, and therefore each model's total pruning percentage is also constant across all algorithms. The total pruning percentages for each model are: 42% of VGG11, 46% of ResNet18, and 10% of Conv4. The exception is we prune 85% of Conv4 in Appendix A.4.

The Generalization-Stability Tradeoff in Neural Network Pruning

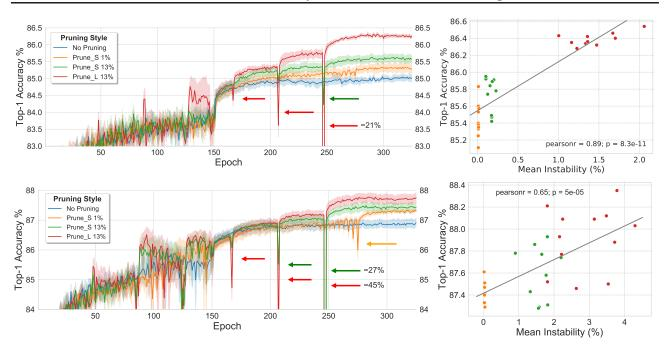


Figure 2. Pruning instability improves generalization of (Top) VGG11 and (Bottom) ResNet18 when training on CIFAR-10 (10 runs per configuration). (Left) Test accuracy during training of several models illustrates how adaptation to more unstable pruning leads to better generalization. (Right) Means reduce along the epoch dimension (creating one point per run-configuration combination).

4. Experiments

Pruning studies often aim to compress pre-trained models that generalize well, and consequently, much work has focused on metrics to identify parameter importance: if you can find the parameters that matter the least to the function computed by the DNN, then you can prune more parameters without significantly harming accuracy. As a bonus, such pruning methods can sometimes even *increase* generalization (Narang et al., 2017; Molchanov et al., 2017; Frankle & Carbin, 2018; You et al., 2019). However, the mechanism by which pruning induces higher generalization remains unclear. Here, rather than investigate how to best maintain accuracy when pruning the network, we instead focus on understanding the mechanisms underlying these generalization improvements.

4.1. The Generalization-Stability Tradeoff

Can improved generalization in pruned DNNs be explained by parameter-count reduction alone, or rather, do the properties of the pruning algorithm play an important role in generalization? As removing parameters from a DNN via pruning may make the DNN less capable of fitting to the noise in the training data, as originally suggested in Le-Cun et al. (1990); Hassibi & Stork (1993), we might expect that the generalization improvements observed in pruned DNNs are entirely explained by the number of parameters removed. In which case, methods that prune equal amounts of parameters would generalize similarly.

Alternatively, since the reported generalization benefits of pruning vary widely across studies, we might expect that the type of pruning algorithm used affects generalization. A key differentiator of pruning algorithms is their stability: more stable approaches include those that compute a very close approximation to the way the loss changes with respect to each parameter and prune a single parameter at a time (Hassibi & Stork, 1993), while less stable approaches include those that assume parameter magnitude and importance are roughly similar and prune many weights all at once (Han et al., 2015b). Therefore, to the extent that differences in pruning algorithms explain differences in pruning-based generalization improvements, we might expect to observe a relationship between generalization and pruning stability.

To determine whether pruning algorithm stability affects generalization, we compared the instability and final top-1 test accuracy of several pruning algorithms with varying pruning targets and iterative pruning rates (Figure 2). Consistent with the nature of the pruning algorithm playing a role in generalization, we observed that more unstable pruning algorithms created *higher* final test accuracies than those which were stable (Figure 2, right; VGG11: Pearson's correlation r = .89, p-value = 8.3e-11; ResNet18: r = .65, p-value = 5e-5). While many pruning approaches have aimed to induce as little instability as possible, these results suggest that pruning techniques may actually facilitate

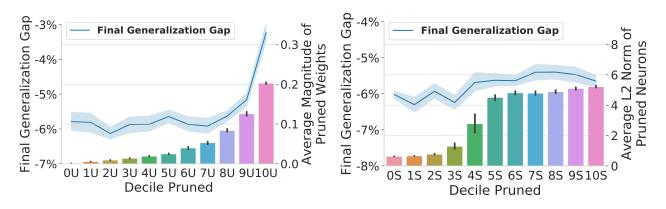


Figure 3. When pruning 10% of Conv4's largest dense layer, the final generalization gap depends on the magnitude of the weights that were pruned during training. This is particularly true when using unstructured pruning (left) rather than structured pruning (right).

better generalization when they induce *more* instability. Furthermore, these results suggest that parameter-count based arguments may not be sufficient to explain generalization in pruned DNNs, and suggest that the precise pruning method plays a critical role in this process.

Figure 2 also demonstrates that pruning events for prune_L with a high iterative pruning rate (red curve, pruning as much as 13% of a given convolutional layer per pruning iteration) are substantially more destabilizing than other pruning events, but despite the dramatic pruning-induced drops in performance, the network recovers to higher performance within a few epochs. Several of these pruning events are highlighted with red arrows. Please see Appendix A.2 for a plot of the per-iteration instabilities of each method applied to VGG11, and Appendix A.3 for an ℓ_2 -norm pruning version of Figure 2.

Interestingly, we initially observed that ResNet18 adapted to pruning events more quickly than VGG11 (accuracy rebounded after pruning then flattened soon after instead of climbing steadily). Thinking that shortcut connections were allowing the network to adapt to pruning events too easily, we tried pruning a larger amount of the penultimate block's output layer: this reduced the number of shortcut connections to the final block's output layer, lengthened the adaptation period, and improved generalization. This simple improvement of pruning algorithm hyperparameters suggests there is potential for further optimization of the results shown. Please see Appendix A.5.1 for all hyperparameters/details of these experiments.

4.2. The Relationship between Pruning Target and the Regularization Effect of Pruning

We have demonstrated that, perhaps surprisingly, pruning larger magnitude weights via the E[BN] algorithm can result in *larger* test accuracy improvements (Figure 2). This suggests a positive correlation between pruning target magnitude and pruning's regularization effect. However, it's not clear whether this relationship holds more generally; i.e., perhaps it was caused by a feature of our E[BN] algorithm or the networks examined. Alternatively, this effect may be dependent on whether nodes/filters (structured pruning) or individual parameters (unstructured pruning) are pruned.

As such, we tested whether target weight magnitude correlates with pruning's regularizing effect when using both unstructured and structured magnitude pruning on the penultimate *linear* layer of a small network without batch normalization (Conv4), and thus without our E[BN] algorithm. Specifically, we constructed a pruning target for each weightmagnitude decile (magnitude calculated via absolute value for weights and ℓ_2 norm for neurons), used each target to prune eleven separate networks as they trained (see Appendix A.5.2 for details), and compared the generalization gaps (test-train accuracy) of the pruned networks to the target/decile that was pruned (Figure 3).

For both unstructured and structured pruning (Figure 3 left and right, respectively), we found that pruning larger weights led to better generalization gaps, though, interestingly, this effect was much more dramatic in the context of unstructured pruning than structured pruning. One possible explanation for this is that, in structured pruning, the ℓ_2 norm of pruned neurons did not vary dramatically past the fifth decile, whereas the unstructured deciles were approximately distributed exponentially. As a result, the top 50% of filters for the structured case were not clearly distinguished, making magnitude pruning much more susceptible to small sources of noise (which itself may reduce the instability attainable by targeting any particular decile). These results suggest that, when weight magnitudes vary considerably, pruning large magnitude weights may help generalization.

When pruning *convolutional* layers in ResNet18, structured prune_L (red line) actually outperformed unstructured prune_L (green line) (Figure 4). The worse performance of unstructured prune_L (

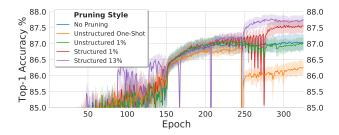


Figure 4. How various approaches to pruning 46% of ResNet18 via prune_L affect generalization. Please see Appendix A.5.3 for experimental details.

tured $prune_L$ in this context may stem from its harming the helpful inductive bias provided by convolutional filters (i.e., perhaps removing the most important connections in all convolutional filters degrades performance more than pruning the same number of connections via removal of several entire filters), or its lower instability.

4.3. The Role of Iterative Pruning Rate in Pruning Instability and Pruned-Model Generalization

Pruning target apparently plays a role in pruning's effect on generalization, but algorithms in the pruning literature generate a broad spectrum of generalization effects while having the same basic target (small-magnitude/unimportant weights). This suggests that the pruning target may not be the only characteristic of a pruning algorithm that's relevant to generalization. One possibility is that, given a pruning target, pruning more parameters per pruning iteration (while holding constant the total pruning percentage) may lead to greater instability. If this is the case, the generalizationstability tradeoff suggests that the increase in instability from raising the iterative pruning rate would coincide with improved generalization performance. Alternatively, if the pruning target or total pruning percentage is all that matters, we may expect that changing the iterative pruning rate (while keeping the pruning target and total pruning percentage fixed) would not affect generalization.

To test this, we plotted mean instability and test accuracy as a function of different iterative pruning rates for both ℓ_2 -norm and E[BN] pruning (Figure 5). Consistent with iterative pruning rate playing a role in instability, we find that (given a pruning target) more instability is induced by using larger iterative pruning rates (Figure 5 left). Moreover, pruning random or small magnitude parameters performs best at the largest iterative rate (30%), supporting the idea that these methods require a source of instability to boost generalization. Note this suggests that, when targeting less important weights, higher iterative pruning rates during training can be an effective way to induce additional instability and generalization. (See Appendix A.5.4 for experiment details.)

Interestingly, the positive correlation between instability and generalization disappeared when targeting the largest magnitude filters (prune_L) with ℓ_2 -norm pruning. Potentially, the cause for this relates to the fact that raising the iterative pruning rate has opposing effects on the total instability experienced by the network being pruned: a larger iterative pruning rate tends to raise per-iteration instability, but it reduces the *number* of pruning iterations (recall that we designed this to be the case to keep total pruning percentage constant across experiments). As such, it's possible that ℓ_2 -norm prune_L did not raise per-pruning-iteration instability enough to offset the effect of experiencing instability less often. If this is the case, then we would expect that a method that generates more instability per iteration than ℓ_2 -norm prune_L would better overcome the downside of having fewer iterations, and generalize better. Alternatively, if generalization doesn't benefit from a combination of both frequent and unstable pruning, then injecting extra per-iteration instability should not necessarily lead to better generalization than ℓ_2 -norm prune_L. At the same time, we would not expect to see worse generalization when pruning less frequently in other experiments/contexts.

E[BN] prune_L provides us with an opportunity to test this hypothesis, as, when the iterative pruning rate is high, it creates clearly more instability than ℓ_2 -norm prune_L (due to the E[BN] algorithm's ability to better identify important parameters; Figure 5). Supporting the notion that generalization improvements require both frequent and unstable pruning, E[BN] prune_L generalizes better than ℓ_2 -norm prune_L. Also, in Figure 4, using one-shot/single-iteration pruning led to worse generalization than pruning more frequently. Notably, such results are consistent with and provide a potential explanation for the observation that pruning methods that prune iteratively can generalize better (Han et al., 2015b).

The emerging notion that pruning improves generalization through frequent, salient network modifications suggests a view of pruning that we explore in our next experiment.

4.4. Iterative Pruning as Noise Injection

Our results thus far suggest that pruning improves generalization by creating instability throughout training. However, these results involved damaging model capacity simply by the nature of pruning, which decreases the number of model parameters. It therefore remains possible that the generalization benefits we've seen rely upon the reduction in capacity conferred by pruning. Here, we examine this critical question.

We first note that iterative pruning can be viewed as noise injection (Srivastava et al., 2014; Poole et al., 2014), with the peculiarity that the noise permanently zeroes a subset of weights. Removing the permanence of this zeroing by allowing weight reentry can mitigate some of the capacity

The Generalization-Stability Tradeoff in Neural Network Pruning

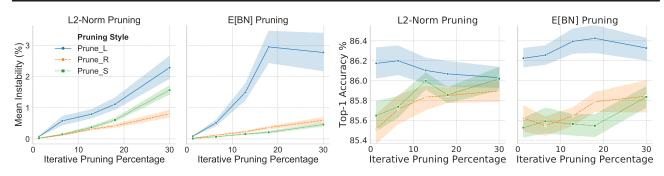


Figure 5. In VGG11, increasing the iterative pruning rate (and decreasing the number of pruning events in order to hold total pruning percentage constant) leads to more instability, and can allow methods that target less important parameters to generalize better. Additionally, E[BN] magnitude better approximates parameter importance than ℓ_2 -norm magnitude (see Section A.2 for another example and discussion of this phenomenon). An unpruned baseline model had 85.21% average accuracy.

effect of pruning¹ and, therefore, help us isolate and study how iterative pruning regularizes through noise injection.

As a baseline, we consider prune_L applied to VGG11, judging filter magnitude via the ℓ_2 -norm (additional experimental details are in Appendix A.5.5). We then modify this algorithm to, rather than permanently prune filters, simply set the filter weights to zero, then allow the zeroed weights to immediately resume training in the network ("Zeroing 0" in Figure 6, left). However, by allowing pruned weights to immediately recover, Zeroing 0 differs from pruning noise, which causes the unpruned features to be trained in the absence of the pruned feature maps. To retain this potentially regularizing aspect of pruning noise, we held weights to zero for 50 and 1500 consecutive batches, as well². As a related experiment, we measured the impact of adding Gaussian noise to the weights either once (Gaussian 0) or repeatedly over a series of training batches (Gaussian 50/1500).

If the capacity reduction associated with having fewer parameters is not necessary to explain pruning's effect on generalization, then we would expect that the generalization behavior of temporary pruning noise injection algorithms could mimic the generalization behavior of prune_L. Alternatively, if having fewer weights is a necessary component of pruning-based generalization improvements, then we would not expect close similarities between the generalization phenomena of prune_L and temporary pruning noise injection.

Consistent with the idea that the noise injected by prun-

ing leads to the generalization benefits observed in pruned DNNs, applying zeroing noise for 50 batches to filters (rather than pruning them completely) generates strikingly similar final generalization performance to $prune_L$ (Figure 6, left). In fact, throughout training, both methods have similar levels of instability and test accuracy. This result suggests that pruning-based generalization improvements in overparameterized DNNs do not relate to capacity deficits caused by the final model's reduced parameter count.

Importantly, we found that applying zeroing noise to weights on only a single batch such that the zeroed weights can begin adapting immediately (Zeroing 0; green) does not improve performance. This shows that generalization improvements from pruning noise do not stem from simply corrupting features; rather, they rely on training unpruned features in the presence of consistently noised/zeroed feature maps. At the same time, applying Gaussian noise could increase generalization if applied for long enough (Gaussian 1500; purple line), but it did not match the performance or instability of prune_L. This shows that multiplicative zeroing noise is more effective than additive Gaussian noise at the variance/scale used. Together, these findings suggest that more pruning noise (long vs. short duration; harmful vs. harmless to accuracy) enhances generalization benefits; thus, they provide a possible mechanism for our main result: pruning instability correlates with generalization because instability reflects the amount of noise injected by pruning.

5. Discussion

In this study, we defined the notion of pruning algorithm instability, and applied several pruning approaches³ to multiple neural networks, assessing the approaches' effects on instability and generalization. Throughout these experiments, we observed that pruning algorithms that generated

¹Such an approach would still effectively remove any weights that do not learn after reentering the model. However, we observed (see Figure 6) that pruning all reentered weights at convergence resulted in a marked drop in performance (for all noise schemes except "Zeroing 1500"), showing that the reentered weights had typically learned after reentry, and that temporary zeroing is therefore less harmful to capacity than permanent pruning.

²The pruning noise we apply affects a particular weight for no more than one segment of training time (where a segment is a series of N consecutive batches).

³Including our own novel pruning approach, described in Section 3.1.1, which was designed to better control pruning stability.

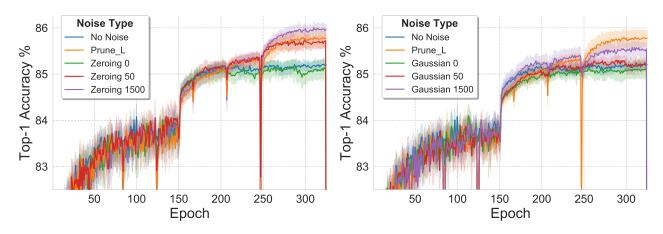


Figure 6. Generalization improvements from pruning bear resemblance to those obtained by using temporary (Left) multiplicative zeroing noise, and (Right) additive Gaussian noise, as long as the noise is applied for enough batches/steps.

more instability led to better generalization (as measured by test accuracy). For a given pruning target and total pruning percentage, instability and generalization could be fueled by raising iterative pruning rates (Figure 5, Section 4.3). Additionally, targeting more important weights led to more instability and higher generalization than targeting less important weights (Figure 2, Section 4.1).

These results support the idea that the generalization benefits of pruning cannot be explained solely by pruning's effect on parameter counts—the properties of the pruning algorithm must be taken into account. Our analysis also suggests that the capacity effects of weight-removal may not even be *necessary* to explain how pruning improves generalization. Indeed, we provide an interpretation of iterative pruning as noise injection, a popular approach to regularizing DNNs, and find that making pruning noise temporary provides pruning-like generalization benefits while not removing as much capacity as permanent pruning (Figure 6, Section 4.4).

5.1. Caveats and Future Work

While not highlighted by our prior analysis, pruning algorithm *stability* can be a desirable property, as recovery from pruning damage is not guaranteed. Indeed, pruning too many large/important weights can lead to worse final generalization (Li et al., 2016). Recovery appears to be a function of several factors, including: learning rate (Zhu & Gupta, 2017)); presence of an ongoing regularization effect (e.g., Figure 4, Section 4.2); preservation of helpful inductive biases (e.g., Figure 4, Section 4.2); and degree of underfitting (which could be caused by pruning too much of a layer).

A better understanding of the factors that aid recovery from pruning instability could aid the design of novel pruning algorithms with heightened regularizing effects. For example, pruning methods that allow weights to reenter the network (Narang et al., 2017) could perhaps prune *important* weights occasionally to enhance generalization improvements without risking permanent damage to the pruned networks.

In describing how pruning affects a model, we touched on similarities between pruning and dropout-like noise injection. Our results, however, are consistent with other approaches to obtaining generalization in neural networks, such as limiting the information stored in the network's weights (Hinton & Van Camp, 1993), and making the network more distributed (Morcos et al., 2018; Dettmers & Zettlemoyer, 2019). Thus, while pruning noise can apparently engender helpful properties in DNNs, it remains unclear how similar such properties are to those achieved with other regularization and noise injection schemes. Further exploration will be necessary to better understand the relationship between these approaches.

One important caveat of our results is that they were generated with CIFAR-10, a relatively small dataset, so future work will be required to evaluate whether the presented phenomena hold in larger datasets. Relatedly, we only studied pruning's regularizing effect in isolation and did not include commonly used regularizers (e.g., weight decay) in our setups. In future work, it would be interesting to examine whether pruning complements the generalization improvements of other commonly used regularization techniques.

Finally, we observed that the generalization benefits of a pruning event could fade if the learning rate was too high; i.e., heightened generalization was typically preserved only if the pruning event had occurred after the learning rate had been reduced (e.g., see Figure 2). This suggests that the generalization benefits of pruning may stem from refining, rather than significantly changing or forgetting, the features learned by the full model. We leave a rigorous investigation of the interplay between learning rate and pruning-based generalization improvements to future work.

References

- Belkin, M., Hsu, D., Ma, S., and Mandal, S. Reconciling modern machine learning and the bias-variance trade-off. arXiv preprint arXiv:1812.11118, 2018.
- Dettmers, T. and Zettlemoyer, L. Sparse networks from scratch: Faster training without losing performance. *arXiv preprint arXiv:1907.04840*, 2019.
- Dinh, L., Pascanu, R., Bengio, S., and Bengio, Y. Sharp minima can generalize for deep nets. arXiv preprint arXiv:1703.04933, 2017.
- Dziugaite, G. K. and Roy, D. M. Computing nonvacuous generalization bounds for deep (stochastic) neural networks with many more parameters than training data. *arXiv preprint arXiv:1703.11008*, 2017.
- Frankle, J. and Carbin, M. The lottery ticket hypothesis: Finding sparse, trainable neural networks. *arXiv preprint arXiv:1803.03635*, 2018.
- Frankle, J., Dziugaite, G. K., Roy, D. M., and Carbin, M. The lottery ticket hypothesis at scale. *arXiv preprint arXiv:1903.01611*, 2019.
- Gale, T., Elsen, E., and Hooker, S. The state of sparsity in deep neural networks. *CoRR*, abs/1902.09574, 2019. URL http://arxiv.org/abs/1902.09574.
- Gomez, A. N., Zhang, I., Swersky, K., Gal, Y., and Hinton, G. E. Targeted dropout. 2018.
- Han, S., Mao, H., and Dally, W. J. Deep compression: Compressing deep neural networks with pruning, trained quantization and huffman coding. *arXiv preprint arXiv:1510.00149*, 2015a.
- Han, S., Pool, J., Tran, J., and Dally, W. Learning both weights and connections for efficient neural network. In *Advances in neural information processing systems*, pp. 1135–1143, 2015b.
- Hassibi, B. and Stork, D. G. Second order derivatives for network pruning: Optimal brain surgeon. In Advances in neural information processing systems, pp. 164–171, 1993.
- He, K., Zhang, X., Ren, S., and Sun, J. Deep residual learning for image recognition. In *Proceedings of the IEEE conference on computer vision and pattern recognition*, pp. 770–778, 2016.
- Hinton, G. E. and Van Camp, D. Keeping the neural networks simple by minimizing the description length of the weights. In *Proceedings of the sixth annual conference on Computational learning theory*, pp. 5–13. ACM, 1993.

- Hochreiter, S. and Schmidhuber, J. Flat minima. *Neural Computation*, 9(1):1–42, 1997.
- Ioffe, S. and Szegedy, C. Batch normalization: Accelerating deep network training by reducing internal covariate shift. *arXiv preprint arXiv:1502.03167*, 2015.
- Keskar, N. S., Mudigere, D., Nocedal, J., Smelyanskiy, M., and Tang, P. T. P. On large-batch training for deep learning: Generalization gap and sharp minima. *arXiv* preprint arXiv:1609.04836, 2016.
- Kingma, D. P. and Ba, J. Adam: A method for stochastic optimization. arXiv preprint arXiv:1412.6980, 2014.
- Krizhevsky, A. and Hinton, G. Learning multiple layers of features from tiny images. Technical report, Citeseer, 2009.
- Leclerc, G., Vartak, M., Fernandez, R. C., Kraska, T., and Madden, S. Smallify: Learning network size while training. arXiv preprint arXiv:1806.03723, 2018.
- LeCun, Y., Denker, J. S., and Solla, S. A. Optimal brain damage. In Advances in neural information processing systems, pp. 598–605, 1990.
- Li, H., Kadav, A., Durdanovic, I., Samet, H., and Graf, H. P. Pruning filters for efficient convnets. *arXiv preprint arXiv:1608.08710*, 2016.
- Liu, Z., Li, J., Shen, Z., Huang, G., Yan, S., and Zhang, C. Learning efficient convolutional networks through network slimming. In *Computer Vision (ICCV)*, 2017 *IEEE International Conference on*, pp. 2755–2763. IEEE, 2017.
- Louizos, C., Ullrich, K., and Welling, M. Bayesian compression for deep learning. In Advances in Neural Information Processing Systems, pp. 3290–3300, 2017.
- Molchanov, D., Ashukha, A., and Vetrov, D. Variational dropout sparsifies deep neural networks. *arXiv preprint arXiv:1701.05369*, 2017.
- Morcos, A., Barrett, D. G., Rabinowitz, N. C., and Botvinick, M. On the importance of single directions for generalization. In *Proceeding of the International Conference on Learning Representations*, 2018.
- Nagarajan, V. and Kolter, J. Z. Generalization in deep networks: The role of distance from initialization. *arXiv preprint arXiv:1901.01672*, 2019.
- Narang, S., Diamos, G., Sengupta, S., and Elsen, E. Exploring sparsity in recurrent neural networks. arXiv preprint arXiv:1704.05119, 2017.

- Neyshabur, B., Tomioka, R., and Srebro, N. In search of the real inductive bias: On the role of implicit regularization in deep learning. *arXiv preprint arXiv:1412.6614*, 2014.
- Neyshabur, B., Li, Z., Bhojanapalli, S., LeCun, Y., and Srebro, N. Towards understanding the role of overparametrization in generalization of neural networks. *arXiv preprint arXiv:1805.12076*, 2018.
- Paszke, A., Gross, S., Chintala, S., Chanan, G., Yang, E., DeVito, Z., Lin, Z., Desmaison, A., Antiga, L., and Lerer, A. Automatic differentiation in pytorch. 2017.
- Poole, B., Sohl-Dickstein, J., and Ganguli, S. Analyzing noise in autoencoders and deep networks. arXiv preprint arXiv:1406.1831, 2014.
- Rissanen, J. Modeling by shortest data description. *Automatica*, 14(5):465–471, 1978.
- Shalev-Shwartz, S. and Ben-David, S. Understanding machine learning: From theory to algorithms. Cambridge university press, 2014.
- Simonyan, K. and Zisserman, A. Very deep convolutional networks for large-scale image recognition. *arXiv preprint arXiv:1409.1556*, 2014.
- Srivastava, N., Hinton, G., Krizhevsky, A., Sutskever, I., and Salakhutdinov, R. Dropout: A simple way to prevent neural networks from overfitting. *The Journal of Machine Learning Research*, 15(1):1929–1958, 2014.
- Yao, Z., Gholami, A., Lei, Q., Keutzer, K., and Mahoney, M. W. Hessian-based analysis of large batch training and robustness to adversaries. In *Advances in Neural Information Processing Systems*, pp. 4949–4959, 2018.
- Ye, J., Lu, X., Lin, Z., and Wang, J. Z. Rethinking the smaller-norm-less-informative assumption in channel pruning of convolution layers. *arXiv preprint arXiv:1802.00124*, 2018.
- You, Z., Yan, Kun; Ye, J., Ma, M., and Wang, P. Gate decorator: Global filter pruning method for accelerating deep convolutional neural networks. In *Advances in Neural Information Processing Systems*, 2019.
- Yu, R., Li, A., Chen, C.-F., Lai, J.-H., Morariu, V. I., Han, X., Gao, M., Lin, C.-Y., and Davis, L. S. Nisp: Pruning networks using neuron importance score propagation. In *Proceedings of the IEEE Conference on Computer Vision* and Pattern Recognition, pp. 9194–9203, 2018.
- Zhang, C., Bengio, S., Hardt, M., Recht, B., and Vinyals, O. Understanding deep learning requires rethinking generalization. arXiv preprint arXiv:1611.03530, 2016.

Zhu, M. and Gupta, S. To prune, or not to prune: exploring the efficacy of pruning for model compression. *arXiv* preprint arXiv:1710.01878, 2017.

A. Appendix

A.1. Quality of Normality Approximation by Layer and Training Time

The main drawback to the E[BN] approach (Section 3.1.1) is the sometimes poor approximation $M_{ij} \sim N(\beta, \gamma)$. In Figure A.1, the approximation's quality depends on layer and training epoch. A less serious drawback is that this approach does not account for the strength of connections to the post-BN feature map, which could have activations with a large expected value but low importance if relatively small-magnitude weights connected the map to the following layer.

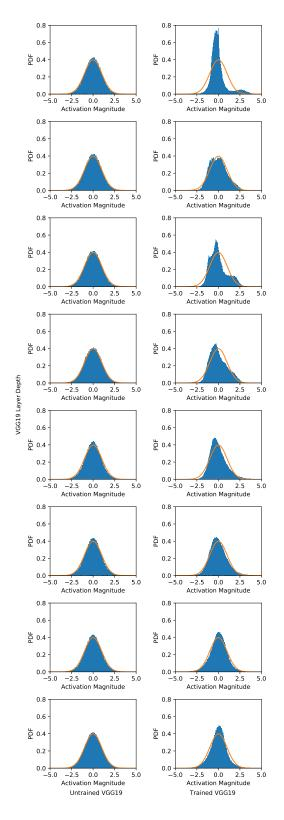


Figure A1. We examined the normalized activations (shown in blue histograms) of feature maps in the final eight convolutional layers of VGG19 before (left) and after (right) training to convergence. We found that the approximation to standard normality (shown in orange) of these activations is reasonable early on but degrades with training (particularly in layers near the output).

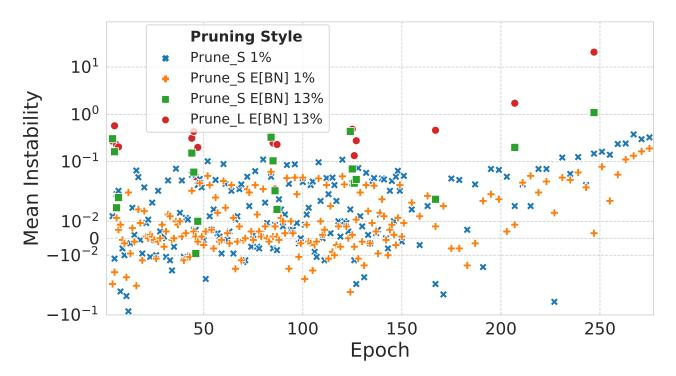


Figure A2. In VGG11, prune_S E[BN] is more stable than prune_S, which uses filter- ℓ_2 -norm to compare parameter magnitudes. Methods with higher iterative pruning rates create more instability on a given iteration. Means reduce along the run dimension (10 runs per configuration).

A.2. Per-Iteration Instabilities

Note that this graph shows a method (prune_S) that was not displayed in Figure 2, but does appear in Section A.3. Additional experimental details are in Section A.5.1.

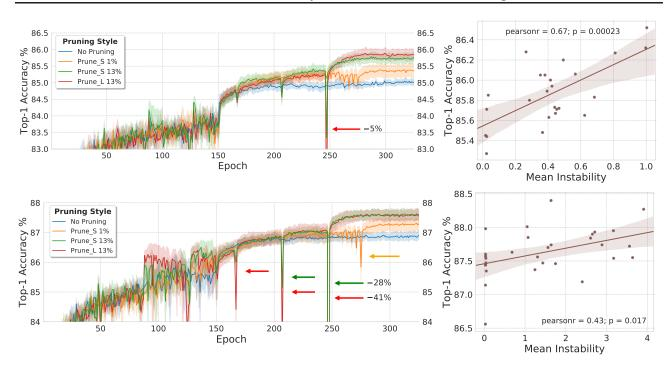


Figure A3. Pruning instability improves generalization of (Top) VGG11 and (Bottom) ResNet18 when training on CIFAR-10 (10 runs per configuration). (Left) Test accuracy during training of several models illustrates how adaptation to more unstable pruning leads to better generalization. (Right) Means reduce along the epoch dimension (creating one point per run-configuration).

A.3. ℓ_2 -Norm-Pruning Version of Figure 2

Here we use the same training and pruning configurations that were used for Figure 2, but we replace E[BN] pruning with ℓ_2 -norm pruning. Qualitatively, the two figures' results are similar. Interestingly, though, the correlation between instability and generalization is somewhat weaker with ℓ_2 -norm pruning. This may be explained by the fact that ℓ_2 -norm pruning generates a narrower spectrum of instabilities, which is perhaps due to ℓ_2 -norm scorings inability to accurately assess parameter importance (illustrated in Figure 5).

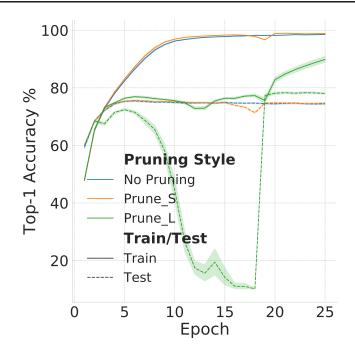


Figure A4. When training Conv4 on CIFAR-10, unstable pruning can significantly improve the baseline's generalization. The training accuracies and test accuracies (the latter were calculated immediately after pruning) illustrate how much each pruning algorithm disturbs the neural network's output during training.

A.4. The Generalization-Stability Tradeoff at 85% Sparsity in Conv4

While it's unclear how much unstable pruning, which is particularly damaging to capacity, can be sustained at high sparsity levels, prune_L can lead to generalization several percentage points above the baseline/prune_S when pruning 85% of Conv4. Please see Section A.5.6 for experimental setup details.

A.5. Experimental Details

All models were trained with the Ubuntu OS, PyTorch version $\geq 1.0.0$ (Paszke et al., 2017), a GTX 1080 GPU, CUDA version ≥ 10 , and either a Intel(R) Xeon(R) E5-2603 v3 or a Intel(R) Xeon(R) Silver 4112 CPU.

For Conv4, we apply pruning to its first linear layer (which contains 94% of Conv4's 1,250,858 parameters). For VGG/ResNet, pruning targets the final four convolutional layers (which contain 90% of VGG11's 9,231,114 parameters, and 74% of ResNet18's 11,173,962 parameters).

Unstructured magnitude pruning entails removing individual weights (subsets of filters/neurons), which are selected for pruning based on their magnitude. Our unstructured pruning approach does not allow previously pruned weights to reenter the network (Narang et al., 2017; Zhu & Gupta, 2017; Gale et al., 2019). Structured magnitude pruning removes entire filters/neurons, which are selected based on their ℓ_2 -norms or via the E[BN] calculation. Except where noted, we use structured pruning for VGG11 and ResNet18.

We denote the pruning of n layers of a network by specifying a series of epochs at which pruning starts $s = (s_1, ..., s_n)$, a series of epochs at which pruning ends $e = (e_1, ..., e_n)$, a series of fractions of parameters to remove $p = (p_1, ..., p_n)$, and an inter-pruning-iteration retrain period $r \in \mathbb{N}$. For a given layer l, the retrain period r and fraction p_l jointly determine the iterative pruning percentage i_l . Our experiments prune the same number of parameters $i_l \times \text{size}(layer_l)$ per pruning iteration, ultimately removing $p_l \times 100\%$ of the parameters by the end of epoch e_l .

Our approach is designed to study the effects of changing factors such as the iterative pruning rate and lacks some practically helpful features, e.g. hyperparameters indicating how many parameters can be safely pruned (Liu et al., 2017; Molchanov et al., 2017). When layerwise iterative pruning percentages differ (i.e., when there exists an a and b such that i_a and i_b are unequal), our figures state the largest iterative pruning rate that was used in any of the layers.

For ResNet, our pruning algorithms did not account for the magnitude of incoming shortcut connections when judging filter magnitude/importance. Though we did prune the incoming and outgoing shortcut connections associated with any pruned feature maps.

Our experiments used the CIFAR-10 (Krizhevsky & Hinton, 2009) dataset from the PyTorch torchvision package, with the default training and testing splits. We used batch size 128, and only used data augmentation in the decile experiment (Figure 3). For some experiments, we give multi-step learning rate schedules $lr_s = (x, y)$, which means we shrink the learning rate by a factor of 10 at epochs x and y.

A.5.1. FIGURE 2

We used E[BN] pruning in all models that were pruned.

The models were trained on CIFAR-10 with Adam for 325 epochs with $lr_s = (150, 300)$. The error bars are 95% confidence intervals for the mean, bootstrapped from 10 distinct runs of each experiment.

Since the layerwise pruning percentages varied, pruning required multiple iterative pruning percentages, the largest of which is denoted in the legend (rounded to the nearest integer).

VGG11 Pruning targeted the final four convolutional layers during training with (layerwise) starting epochs s = (3, 4, 5, 6), ending epochs e = (150, 150, 150, 275), and pruning fractions p = (0.3, 0.3, 0.3, 0.9). To allow for the same amount of pruning among models with differing iterative pruning percentages, we adjusted the number of inter-pruning retraining epochs. The models with the maximum iterative pruning percentage of 1% had r = 4, while the models with the maximum iterative pruning percentage of 13% had r = 40. The model pruned with ℓ_2 -norm magnitude pruning, which only appeared in Figure 2 right, had r = 4 as well.

ResNet18 Pruning targeted the final four convolutional layers of ResNet18 during training with (layerwise) starting epochs s = (3, 4, 5, 6), ending epochs e = (150, 150, 170, 275), and pruning fractions p = (0.25, 0.4, 0.25, 0.95). As noted in Section 4.1, we increased the pruning rate of the output layer of the penultimate block to remove shortcut connections to the last layer, thinking that it should increase the duration of adaptation to pruning. The models with the maximum iterative pruning percentage of 1% had r = 4, while the models with the maximum iterative pruning percentage of 13% had r = 40.

A.5.2. FIGURE 3

Each experiment in Figure 3 targeted one of ten weightmagnitude deciles in the post-convolutional linear layer of the Conv4 network during training on CIFAR-10 with data augmentation.

While there are just ten deciles, the iterative nature of our pruning algorithms required the creation of eleven different pruning targets: ten methods pruned from the bottom of the decile upward (one experiment for each decile's starting point: 0th percentile, 10th percentile, etc.), and one (D10) pruned from the last decile's ending point downward (pruning the very largest collection of weights each iteration). In other words, D9 and D10 targeted the same decile (90th percentile to maximum value), but only D10 actually removed the largest weights on a given iteration (weights in

the 100th-99th percentiles, for example). The D9 experiment would target weights starting from the 90th percentile (e.g. it may prune the 90th-91st percentiles on a particular iteration).

The training/pruning setup used the Adam optimizer, s = (4), e = (52), p = (0.1), r = 3, and $lr_s = (30, 60)$. We calculated the generalization gap on epoch 54 and sampled average pruned magnitudes on epoch 35. We obtained qualitatively similar results regardless of whether we used fewer training epochs or data augmentation. The error bars are 95% confidence intervals for the means, bootstrapped from 10 distinct runs of each configuration.

A.5.3. FIGURE 4

In Figure 4, prune_L was applied to the final four convolutional layers of ResNet18 during training with (layerwise) starting epochs s = (3, 4, 5, 6), ending epochs e = (150, 150, 170, 275), and pruning fractions p = (0.25, 0.4, 0.25, 0.95). Since the layerwise pruning percentages varied, pruning required multiple iterative pruning percentages, the largest of which is denoted in the legend (rounded to the nearest integer). The models with the maximum iterative pruning percentage of 1% had r = 4, the models with the maximum iterative pruning percentage of 13% had r = 40, and the "One Shot" model pruned all its targeted parameters at once on epoch 246.

When performing unstructured pruning, we pruned individual weights from filters based on their magnitude. The structured pruning experiments used E[BN] pruning.

The models were trained on CIFAR-10 with Adam for 325 epochs with $lr_s = (150, 300)$. The error bars are 95% confidence intervals for the means, bootstrapped from 10 distinct runs of each experiment.

A.5.4. FIGURE 5

In Figure 5, pruning targeted the final four convolutional layers of VGG11 during training with (layerwise) starting epochs s = (3, 4, 5, 6), ending epochs e = (150, 150, 150, 275), and pruning fractions p = (0.3, 0.3, 0.3, 0.9). To create the different iterative pruning rates, we used models with inter-pruning retrain periods r = 4, r = 20, r = 40, r = 60, and r = 100. Since the layerwise pruning percentages varied, pruning required multiple iterative pruning percentages, the largest of which is denoted on the horizontal axis. An unpruned baseline model average (10 runs) is plotted on the dotted line.

The models were trained on CIFAR-10 with Adam for 325 epochs with $lr_s = (150, 300)$. The error bars are 95% confidence intervals for the means, bootstrapped from 10 distinct runs of each experiment.

A.5.5. FIGURE 6

In Figure 6, pruning targeted the final four convolutional layers of VGG11 during training with (layerwise) starting epochs s = (3, 4, 5, 6), ending epochs e = (150, 150, 150, 275), pruning fractions p = (0.3, 0.3, 0.3, 0.9), and inter-pruning-iteration retrain period r = 40. When injecting pruning noise, we used the same pruning schedule and percentages, but applied noise to the parameters instead of removing them. The Gaussian noise had mean 0 and standard deviation equal to the empirical standard deviation of a noiseless filter from the same layer. Prune_L used ℓ_2 -norm pruning.

The models were trained on CIFAR-10 with Adam for 325 epochs with $lr_s = (150, 300)$. The error bars are 95% confidence intervals for the means, bootstrapped from 10 distinct runs of each experiment.

A.5.6. APPENDIX A.4

Each experiment in Appendix A.4 targeted the postconvolutional linear layer of the Conv4 network during training on CIFAR-10 with the Adam optimizer. The pruning algorithms start on epoch s = (3), end on epoch e = (18), prune the percentage p = (0.9), and prune every epoch via retrain period r = 1. These relatively simple experiments were conducted to show that, at higher sparsity (pruning 85% of the model's parameters), unstable pruning can improve the generalization of the baseline. The error bars are 95% confidence intervals for the means, bootstrapped from 20 distinct runs of each configuration.