DEEP UNSUPERVISED DRUM TRANSCRIPTION

Keunwoo ChoiSpotify

keunwooc@spotify.com

Kyunghyun Cho

New York University

kyunghyun.cho@nyu.edu

ABSTRACT

We introduce DrummerNet, a drum transcription system that is trained in an unsupervised manner. DrummerNet does not require any ground-truth transcription, and with the data-scalability of deep neural networks, it learns from a large unlabelled dataset. In DrummerNet, the target drum signal is first passed to a (trainable) transcriber, and a (fixed) synthesizer reconstructs the input signal from the transcription estimate. By training the system to minimize the distance between the input and the output audio signals, the transcriber learns to transcribe without ground truth transcription. In the experiments, DrummerNet performs favorably compared to many recent drum transcription systems, both supervised and unsupervised.

1 Introduction

Transcription is a music information retrieval task where the goal is to estimate the score y when input audio x is given. The majority of the recent transcription systems is based on supervised learning, where the transcriber is an analysis system $\hat{y} = F_a(x)$ that is trained with annotated pairs, $\{(x_m, y_m)\}_{m=1}^M$ to minimize the distance between y and \hat{y} [6,7,27,31,33,34,37,38].

The trend is similar in drum transcription on which we focus in this paper. Among supervised learning approaches, a model can be based on frame-based feature extraction and classification [15], non-negative matrix factorization (NMF) for pattern matching [10], and hidden-Markov model as a prediction model [25]. More attention has been given recently deep learning based models such as convolutional neural networks (CNNs, [13, 34]) and recurrent neural networks (RNNs, [33, 37, 38]), all of which have greatly improved transcription systems.

However, the lack of a large-scale annotated dataset is one of the most frequently mentioned obstacles to further improvement. In practice, as will be discussed in Section 4, this limits the generalizeability of supervised learning systems. Using synthetic data is a way to address this data issue [7, 39]. There have been also proposals to use unlabelled data [42, 43], but they still rely on supervised learning combined with teacher-student learning [16]. In par-

© Keunwoo Choi, Kyunghyun Cho. Licensed under a Creative Commons Attribution 4.0 International License (CC BY 4.0). Attribution: Keunwoo Choi, Kyunghyun Cho. "Deep Unsupervised Drum Transcription", 20th International Society for Music Information Retrieval Conference, Delft, The Netherlands, 2019.

allel with those approaches, an annotation-free, therefore more scalable and generalizable alternative would be unsupervised learning.

Unsurprisingly, one of human's music learning procedures, self-taught by trial-and-error, is close to unsupervised learning. For example, musicians learn to transcribe by (a) listening, (b) playing an instrument, (c) identifying the difference, and (d) making an adjustment. *Can this be done without any supervision? Yes*, if a person can notice the pitch difference (e.g., the pitch should be higher or lower). Applying this analogy, developing a transcription system based on unsupervised learning would be feasible if the system can test the estimation, measure the error, and corrects itself accordingly.

To realize such an unsupervised transcription system, we need a synthesis system, $\hat{x} = F_s(\hat{y})$, making the overall system $\hat{x} = F_s(F_a(x))$. During its training, the system is given $\{x\}_{m=1}^{M}$ and trained to minimize the distance between x and \hat{x} . There have been a few systems relying on unsupervised learning as explained. In MIR, the system in [1] utilized sparse coding to learn a dictionary of time-frequency templates of piano and harpsicord, assuming a (matrix-)multiplication model with additive noise, $F_s(\mathbf{y}) = \mathbf{A}\mathbf{y} + \mathbf{e}$. Yoshii et al. proposed to use sparse coding in a jointly-learned chord recognition and transcription system [44]. Berg et al. designed a probabilistic graphical model that parameterizes the spectral and temporal envelopes, note events, and note activations, in order to transcribe piano by inferring the parameters [2]. For drum transcription, many systems have used NMF to decompose a drum track spectrum into spectral templates and temporal activations (or transcription) of them [26, 41]. To address the limit of the fixed spectrum template of NMF, variants of NMF were proposed [19, 20, 29]. Lastly, a similar system can be found in computer vision, where the parameters of input images are estimated by reconstruction using an image renderer [18].

In this paper, we introduce DrummerNet, a deep neural network based drum transcription system that is trained by unsupervised learning. With a more end-to-end approach, DrummerNet is distinguished from previous research, [1, 2, 44], which have strong priors on the target sounds. In §2, we present the system design principle behind DrummerNet, followed by the details of DrummerNet in §3. In §4, the evaluation results are discussed along with ablation study. We present our conclusion, the problems of our system and accordingly, future directions towards fully unsupervised learning in transcription/MIR in §5.

Name	Description	Note
n, N	The temporal index/length of audio input	
k, K	The index/total number of drum components	K=11
x, y	Mixture and transcription	$\in \mathbb{R}^N$
\hat{x}, \hat{y}	Estimations of mixture/transcription	$\in \mathbb{R}^N$

Table 1: Symbols used in this paper

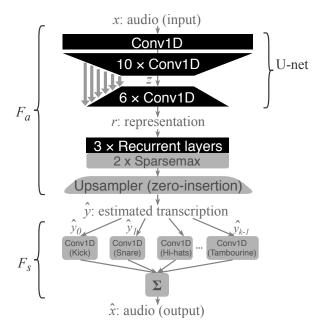


Figure 1: Block diagrams of DrummerNet structure. Trainable modules are illustrated as block boxes and fixed modules are as rounded grey boxes.

2 System Design Principles

Training the proposed DrummerNet is similar to the previous unsupervised learning approaches for music [1,2,44], each of which trains a system to output \hat{x} that reconstructs the original signal x. The difference between \hat{x} and x works as a proxy of that between \hat{y} to y.

There are three conditions under which unsupervised learning of a transcriber can be done successfully. First, the output of the analysis module F_a must be in a form of transcription – a set of discrete events representing the timings and intensities of notes. Second, the synthesis module F_s must synthesize the audio signal given transcription input \hat{y} . Third, all the components in the network must be differentiable as we rely on backpropagation to train it.

3 DrummerNet

In this section, we introduce the proposed system structure. We specify the number of channels, kernel size, and stride as (channel, kernel, stride). All the convolutional and recurrent layers use an exponential linear unit as an activation function [9].

3.1 Analysis module F_a

The analysis module F_a , as illustrated in the top half of Figure 1, takes the audio signal x as an input and processes it through a series of U-net variant [30], recurrent layers, and gated Sparsemax activation [21]. After training, this module is used as a transcriber (with peak-picking).

U-net The U-net consists of 1D convolutional layers, max-pooling layers, and concatenations between the encoder and the decoder. In the encoding part, there are a convolutional layer (128, 3, 1), and 10 convolutional layers (50, 3, 1) interleaved with max-pooling of size 2. As a result, the encoder outputs $z \in \mathbb{R}^{N/1024}$ which has a receptive field size of 3,072 time steps.

In the decoder, there are only 6 convolutional layers (50, 3, 1), interleaved with i) a concatenation with the feature map at the same depth in the encoder and ii) $\times 2$ bi-linear interpolation. We call the output of decoder $r \in \mathbb{R}^{N/16}$, the representation based on which the transcription is estimated. The asymmetry between the encoder and the decoder makes the length r to be shorter by the factor of $4^2 = 16$ compared to the input x. Assuming the input audio is sampled at 16 kHz, r has a sampling rate of 1,000 Hz.

Recurrent layers We use three recurrent layers (GRUs [8]) {along time-axis, bi-directional, 100-channel}, {along time-axis, uni-directional, 50-channel}, and {along channel-axis, uni-directional, K-channel} respectively. These three recurrent layers have properties of, respectively, i) being bi-directional so that the onset at n can be determined by the vicinity of n, both the past and the future, ii) enforcing temporal dependency, and iii) enforcing component-wise dependency. The width (or the hidden vector size) of the third recurrent layer is equal to K, the number of drum components in the synthesizer, in order to map each channel to each drum component respectively.

Sparsemax In an ideal case of transcription, there would be a local sparsity along both time- and channel-axes because the drum events would not repeat with a rate of 1,000 Hz (which is faster than 16-beat on 240 BPM) nor all the K drum components would be activated simultaneously. Although sparsity is one of the properties that can be achieved by the auto-regressive nature of the recurrent layers, we add Sparsemax [21] activation to explicitly encourage it. Sparsemax has two important properties -i) its output always sum to 1 (same as Softmax), ii) the output is highly likely to be sparse with actual zeros (unlike Softmax). In DrummerNet, two Sparsemax layers are applied in parallel, one along channel-axis (=instrument-axis) and the other time-axis within a non-overlapping window size of 64. This design choice is based on an assumption that there is mostly only a few onsets among notes (channelaxis sparsity) and within 64 samples at \hat{y} , or 64 ms (temporal sparsity). The outputs from these two Sparsemax layers are then multiplied element-wise.

¹ The implementation of DrummerNet is available on https://
github.com/keunwoochoi/DrummerNet

² This is the sampling rate of input audio in our experiment.

Class	Subclass	Description	
KD	KD	Kick drum	
SD	SD	Snare drum	
HH	СНН, РНН	Closed/pedalled hi-hat	
	OHH	Open hi-hat	
TT	HIT, MHT,	High/high-mid/ high-floor/low-floor tom	
	HFT, LFT*		
CY	RDC, RDB*	Ride cymbal, ride cymbal bell	
	CRC, CHC*,	Crash/china cymbal	
	SPC*	splash cymbal	
OT	SST*, TMB	side stick, tambourine	

Table 2: A drum component hierarchy [36]. The synthesizer F_s consists of 11 classes, following the 'Subclass' of the table with omitting ones with asterisks *.

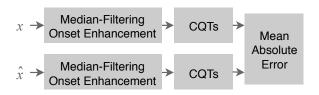


Figure 2: The block diagrams of loss calculation

Upsampler Finally, the low temporal resolution of the Sparsemax output is addressed by zero-insertion upsampling by the factor of 16. By this, we modify the temporal quantization rate of events, unlike upsampling of a digital signal.

3.2 Synthesis module F_s

The synthesis module F_s consists of K parallel 1D convolutional layers and a channel-wise summing operator. The kernel of each layer is not trained but fixed to the known waveform of each drum component to convert a transcription of a component \hat{y}_k into a track \hat{x}_k . The tracks are summed to generate the final output $\hat{x} \ (= \sum_{k=1}^K \hat{x}_k)$, the synthesized audio signal. This module is only used during training.

In the implementation, we use K=11, using 'Subclass' in Table 2, following [36]. Ones with asterisks are excluded due to their scarcities in the source of isolated drum recordings we use, which are, 12 virtual drum instruments provided with Logic Pro X. The multiple drum kits we use include kits for rock, pop, funk, and soul ³ to avoid the network from overfitting to a specific drum kit. During training, a drum kit is randomly chosen every batch.

3.3 Learning

Because we cannot compute the loss at the transcription directly in unsupervised learning, we should carefully design a loss function at the audio level, $L_x(x,\hat{x})$, so that minimizing it would lead to minimize $L_y(y,\hat{y})$, the transcription loss. To do so, L_x should be able to differentiate KD/SD/HH (kick drum, snare drum, and hi-hat respec-

Module	Input (size)	Output (size)
U-net encoder		
Conv1D	x:(1,N)	(C*,N)
$10 \times \text{Conv1D}$	(C*,N)	(C*, N/1024)
U-net decoder		
$6 \times \text{Conv1D}$	(C*, N/1024)	r:(C*, N/16)
Recurrent layers	(C*, N/16)	(K, N/16)
Sparsemax	(K, N/16)	(K, N/16)
Upsampler	(K, N/16)	\hat{y} : (K, N)
Synthesis module		
Channel splitter	\hat{y} : (K, N)	$K \times \hat{y}_k:(1,N)$
Each Conv1D	\hat{y}_k : $(1,N)$	\hat{x}_k :(1, N)
Sum (mixer)	$K \times \hat{x}_k:(1,N)$	\hat{x} : (K, N)

Table 3: The shapes of inputs/outputs of the module in DrummerNet. C* indicates the number of channels but unspecified.




Figure 3: The effect of drum extraction for kick, snare, close hi-hat, open hi-hat, and pedalled hi-hat, from top to bottom. Columns are from left to right: original waveform, original spectrum, and onset-enhanced spectrum

tively) while being invariant to varying drum kits. Perceptually, there are clear differences among KD, SD, and HH – KD is in the low-frequency band and impulsive while SD is in the mid-frequency band, relatively tonal, impulsive but with a relatively longer envelope. HH is more complicated to describe due to its variation from the playing technique: Closed- and pedalled-HH's are in the high-frequency band, impulsive, with a relatively low energy, and open-HH is similar but with a longer, noisy envelope and louder.

We thus define and use *onset spectrum similarity* which is designed to represent the similarity based on the onset part of sounds in the spectrum domain. As illustrated in 2, it is measured by i) applying median-filtering based drum extraction [12] which enhances onsets (with a FFT size of 1024 and median filter length of 31 on both axes), ii) converting to multi-resolution CQTs (constant-Q transform) for both x and \hat{x} , and then iii) calculating the mean absolute difference between them.

Among many spectral magnitude representations, we use (log-magnitude) CQT since the logarithmic frequency scale is known to match well to human auditory perception [23]. We follow the implementation of 'pseudo-CQT', 4 which multiplies linear-to-octave filterbanks to an STFT. As a result, the CQT covers nearly 8 octave bands from

³ Brooklyn, Heavy, Liverpool, Neo Soul, Detroit Garage, Motown Revisited, Portland, Sunset, Speakeasy, SoCal, Smash, and Slow Jam. All with velocity=98.

⁴ http://librosa.github.io/librosa/

32.07 Hz (C1) to 8 kHz (the Nyquist frequency of our experiment) with a 12-band/octave resolution. This implementation is differentiable.

Figure 3 shows the effect of onset enhancement. it preserves the characteristics of the drum components in the transient part, removing after-onset components. This process makes L_x and L_y more similar, as the non-transient parts vary more among drum kits due to their random and noisy nature. In a preliminary experiment, for example, the network tried to reconstruct all the non-transient components of SD using tom-toms and HHs, resulting in non-sparse and severe false-positive detection of onsets.

4 Experiments and Analysis

4.1 Setup

For the training of DrummerNet, we use an in-house dataset of drum stems that are crawled from many websites. This dataset consists of 3,940 unique tracks, 225 seconds on average, 249 hours in total. Since the dataset was crawled from various web sites, some of the details such as the distribution of drum components are hard to identify. The tracks are however mostly well-known western rock/pop music. As an alternative to this in-house dataset, there are other drum datasets such as one in [7] (3,758 drum sample recordings (×8 second = over 8 hours) and 60,000 synthesized drum loops (×8 second = over 133 hours)) and [39] (4,197 drum tracks, 259 hours). We use the in-house one because it's not synthesized, hence provides more diversity.

Each audio file is resampled to 16 kHz and downmixed to mono. The training batch size is 16 and for each audio file, we randomly select a 2-second segment. On average, there are 112.5 segments in a track, therefore training with 443,250 (=3,940 \times 112.5) items would be approximately one epoch. With a Nvidia Tesla P100 and a batch size of 32, it took about 9 hours to a single epoch. We implement the proposed DrummerNet using Pytorch 1.0 [24]. We use Librosa 0.6.3 [22] and Madmom 0.16 [4] for audio processing and peak-picking.

We use a heuristic peak-picking method introduced in [5]. This method selects a peak $\hat{y}[n]$ at n if it satisfies the three conditions in Eq. (1),

$$\hat{y}[n] = \max(x[n-w_m], ..., x[n+w_m])$$

$$\hat{y}[n] \ge \operatorname{average}(x[n-w_a], ..., x[n+w_a]) + \delta \quad (1)$$

$$n > n_m + w_m$$

where the max window w_m =50 ms, average window w_a =100 ms, threshold δ =0.2, waiting window w_w =50 ms, and n_{lp} is the last detected peak. We mainly use F1 score along with Precision and Recall using mir_eval [28]. The tolerance window is 50 ms.

After training, we test the system on three public datasets; IDMT-SMT-Drums ('SMT', 104 drum tracks, total 130 minutes [10]), Medley-DB Drums ('MDB', 23 tracks, total 20 minutes [36]), and ENST-drums ('ENST',

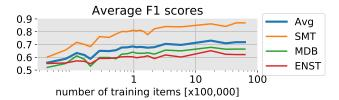


Figure 4: The (three-component averaged) F1 scores of DrummerNet over training items on each dataset (SMT, MDB, ENST). 'AVG' indicates the overall average F1 scores of three datasets.

61 minutes [14], drum-only tracks as known as 'wet-mix' of 'minus-one' subset). According to [40], a task is DTD ⁵ if tracks are drum-only, more precisely KD/SD/HH-only, and the system annotates KD/SD/HH. This is the case of SMT dataset. A task with the system annotating KD/SD/HH but with drum tracks consisting of more than those three components, e.g., tom-toms and cymbals, is named DTP ⁶ in [40]. Following this convention, we evaluate DTD with SMT (Section 4.3), and DTP with MDB/ENST. We do not fine-tune for any dataset in any experiment and use the whole datasets for evaluation only.

4.2 Trend of Performance over Training

We do not employ a stopping strategy but train the network for 6×10^6 items (about 13 epochs). As illustrated in Figure 4, the overall performance gradually increases as the training proceeds and is approaching a converging at the end of training. This indicates that the proposed loss function works as a good proxy of the transcription loss. After the initial phase of training, the performance differences among datasets remain consistent. This is probably due to the different characteristics of drum tracks in each dataset, as will be discussed in Section 4.4.

4.3 Relative Performance against Baselines

In this experiment, we train our system on the in-house training set without any annotation and evaluate it on separate test sets (as known as 'eval-cross (trained on DTP)', [40]), which is a stronger condition than a usual train/test split scenario in supervised learning ('eval-subset', [40]). In this setup, we can measure the generalization capabilities across datasets. Specifically, our experiment is equivalent to DTD, 'eval-cross (trained on DTP)' experiment in [40]. 7, which is only available on SMT. Therefore, only the performances on SMT are compared in this Section. Overall, the performance of DrummerNet is favorable to those of recent drum transcription systems. With average F1 score of 0.869 on SMT, the proposed unsupervised DrummerNet outperformed 9 out of 10 systems. The 9 systems include ones with deep neural networks and supervised approach, 'ReLUts', 'RNN', 'lstmpB', 'tanhB', and 'GRUts' [33, 34, 37, 38], as well as ones with NMF and

⁵ DTD: drum transcription of drum-only recordings

⁶ DTP: drum transcription in the presence of percussion

⁷ Numbers are omitted in the paper but are available online: https://www.audiolabs-erlangen.de/resources/MIR/2017-DrumTranscription-Survey.

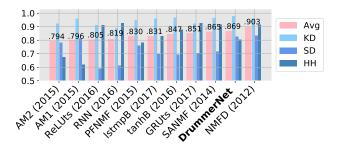


Figure 5: The F1 scores of DrummerNet and other systems on SMT with 'eval-cross' setup, sorted by the ascending order of the overall average. The system names follow [40].

unsupervised approach, 'AM1', 'AM2', 'PFNMF', and 'SANMF' [10, 41]. It did not outperform 'NMFD' [20], a system based on the convolutive NMF.

The comparison between DrummerNet and the NMF/unsupervised learning-based systems [10, 41] implies that the proposed deep neural network structure effectively learns relevant representations. Furthermore, DrummerNet allows constant-time inference unlike NMF and other factorization-based approaches which require iterative optimization in the test time.

What is more interesting is its generalizability. All the deep learning based systems ⁸ present deteriorating performance in the transfer learning scenario (eval-cross) compared to the dataset split scenario (eval-subset). 9 However, less data-driven approaches 10 present similar or even increased performances in eval-cross. This implies i) the distributions of datasets are fairly different and biased to certain types of drum tracks, and ii) therefore, a transcription system trained with those datasets is also biased accordingly. We conjecture that this is due to the small sizes of those datasets. Theoretically, supervised deep learning systems may generalize well if trained on very large datasets. Practically though, that has not happened due to annotation cost. In contrast, it is relatively easy to unbias DrummerNet. One only needs to control the distribution of drum tracks by their style/genre/sounds without annotating every note.

4.4 Qualitative Analysis

In this section, we analyze the performance and the behavior of DrummerNet by components, datasets, and metrics, as illustrated in Figure 6. We notice two clear trends; First, across all the three datasets and the metrics, detecting KD was the easiest, followed by SD and HH (except the precision on SMT). Second, SMT seems the easiest, followed by MDB and ENST. What would be the reasons?

The first trend is strongly related the proposed loss function. KD has the least within-class variability while being the most distinguishable component (the largest mutualclass variability) due to its solitary frequency range. SD

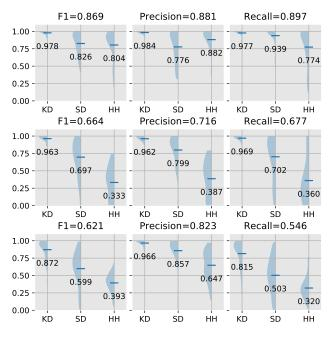


Figure 6: Evaluation of DrummerNet on SMT (top), MDB (middle), and ENST (bottom) datasets.

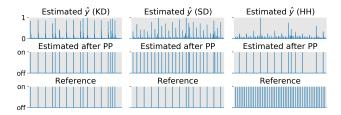


Figure 7: A transcription example of DrummerNet, 'Real Drum 01-12' in SMT - the output of analysis module (top), after peak-picking (middle), and ground truth (bottom); KD, SD, HH (left to right).

and HH share mid- and high-frequency ranges while their sounds can vary significantly across drum kits – i.e., larger within-class variability and smaller mutual-class variability. A common pattern, as a result, is the false positive of HH due to SD and vice versa. This is presented in Figure 7, where SD has many false positives due to HH.

The second trend is caused by the mixed use of the probability and the onset velocity in the DrummerNet. Although its transcription \hat{y} is the estimated amplitude of drum components, the peak-picking method treats \hat{y} as if it were a probability. This mismatch becomes problematic when the velocities of drum events in a track vary drastically as in the case of MDB and ENST. A failure case is demonstrated in Figure 7, where the HH with strong accents on several occasion caused DrummerNet to miss many of the other HH peaks.

4.5 Ablation Study

We conduct ablation study where the performance of DrummerNet is compared with its variants. We report F1 scores averaged over datasets and components, as shown in Figure 8. Please refer to the caption in Figure 8 for the definitions of the system names.

⁸ RNN, tanhB, ReLUts, lstmpB, GRUts - RNN-based systems

 $^{^9\,\}mathrm{See}$ Figure 10 (b) of [40]. Note that most of the reported scores in papers also follow eval-subset setup.

¹⁰ SANMF, NMF, PFNMF, AM1, AM2 - NMF-based systems

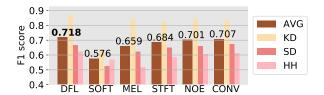


Figure 8: The ablation study results, F1 scores averaged over three datasets per component (KD, SD, HH) and their overall average (AVG). The label indicates as follow: DFL (default DrummerNet as introduced), SOFT (two Softmax layers instead of Sparsemax), MEL (use 128-band melspectrogram instead of CQTs), STFT (use 1024-point STFT instead of CQTs), NOE (not onset enhancement in loss), CONV (3-layer convolutional layers instead of recurrent layers).

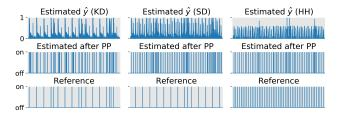


Figure 9: A transcription example of SOFT (DrummerNet with Softmax), 'Real Drum 01-12' in SMT - the output of analysis module (top), after peak-picking (middle), and ground truth (bottom); KD, SD, HH (left to right).

Sparsemax (DFL vs. SOFT) Among all the variants in this experiment, we observe the most dramatic change in the performance when we replaced Sparsemax with Softmax ('SOFT'), mostly in a negative way. In 'SOFT', the two Softmax layers were applied in sequence instead of in-parallel and multiplied, which we tested, but the training was unstable. The transcription \hat{y} of 'SOFT' tends to be much noisier with many false positives as presented in Figure 9. We conclude that the sparsity induced by Sparsemax is a crucial factor behind the success of the proposed unsupervised transcription.

Figure 9 provides a good example of the performance degradation pattern for each component. As in Figure 8, although the scores of all the three components decrease in SOFT, the degradation is not as critical for HH as the case of KD/SD. This observation reflects the underlying properties of different components. KD and SD are sparser than HH, and thus benefit more from the introduction of Sparsemax.

CQT (DFL vs. MEL vs. STFT) Replacing CQTs with either melspectrograms (MEL) and short-time Fourier transform magnitudes (STFT) results in decreased performances. Unlike CQTs, where different numbers of FFT were used for each octave range, melspectrograms are computed based on single-resolution STFT. This implies that the proposed DrummerNet benefits from CQTs which consider multiple temporal and spectral resolutions.

Comparing MEL and STFT, the melfrequency compression helps better detection of KD but not SD nor HH. This

is explained by the different frequency band weighting of STFT and melspectrogram. Since melfrequency is linear below 1 kHz and logarithmic above 1 kHz [32], melspectrogram allocates relatively more bins below 1 kHz. This means that the loss function in MEL is biased towards the low-frequency range, resulting in the training favoring KD over the others.

Onset Enhancement (DFL vs. NOE) The onset enhancement is shown to be boosting the performance, but not significantly (0.017). From the learning curve, we observe that removing the onset enhancement in the loss function results in large performance degradation during the initial phase of training. This is mainly due to false-positives in the non-transient part.

Recurrent layers (DFL vs. CONV) Overall, replacing three recurrent layers with three convolutional layers does not make significant differences (0.011). This may means i) a long-term relationship might not provide additional information, probably because the transcription largely depends on local information, and ii) the mutual conditioning in the last recurrent layer is not effective in our experiment. In an informal analysis, we observed that with recurrent layers, \hat{y} still has some local temporal correlation, e.g., the activation is smeared over time, probably because that is better to reconstruct the input audio.

5 Conclusion

We introduced DrummerNet, a deep neural network that is trained to transcribe drum tracks without a labelled dataset. In the experiment, DrummerNet achieved a strong performance compared to existing systems that are trained with supervised learning, showing its generalizability towards a real-world drum transcription scenario. Ablation study showed that Sparsemax and CQT played an important role for a successful training of DrummerNet.

The experiment also showed rooms for further improvements. Considering the discreteness of musical notes, a reinforcement learning approach may be more suitable [35], making the prediction more sparse and replacing the peak-picking with some trainable action. The onsetenhancement on audio similarity is a carefully-chosen function in order to approximate L_y when x and \hat{x} are given, but the approximation is limited. This is because the exact drum sounds in x are not given, therefore a perfect reconstruct of (onsets of) the input audio $(L_x(x,\hat{x}) = 0)$ does not mean a perfect transcription $(L_y(y, \hat{y}) = 0)$. An alternative way would be measuring a similarity on a (perceptual) representation domain instead of the audio, for example, by learning a loss using forward-backward consistency (as known as cyclic loss [17]) or known audio features. Lastly, the current synthesizer module is limited to drums as it does not handle the duration of notes. A trainable synthesizer can be used to expand DrummerNet to the other instruments [3,11], eventually leading to an unsupervised universal transcription system combined with instrument recognition.

6 Acknowledgement

We thank Tristan Jehan and Sebastian Ewert for valuable comments and discussion. We would also like to show our gratitude to Chie-Wei Wu for sharing his insight with us.

7 References

- [1] Samer A Abdallah and Mark D Plumbley. Unsupervised analysis of polyphonic music by sparse coding. *IEEE Transactions on neural Networks*, 17(1):179–196, 2006.
- [2] Taylor Berg-Kirkpatrick, Jacob Andreas, and Dan Klein. Unsupervised transcription of piano music. In *Advances in neural information processing systems*, pages 1538–1546, 2014.
- [3] Merlijn Blaauw and Jordi Bonada. A neural parametric singing synthesizer. *arXiv preprint arXiv:1704.03809*, 2017.
- [4] Sebastian Böck, Filip Korzeniowski, Jan Schlüter, Florian Krebs, and Gerhard Widmer. madmom: a new Python Audio and Music Signal Processing Library. In *Proceedings of the 24th ACM International Conference on Multimedia*, pages 1174–1178, Amsterdam, The Netherlands, 10 2016.
- [5] Sebastian Böck, Florian Krebs, and Markus Schedl. Evaluating the online capabilities of onset detection methods. In *Proceedings of the International Society for Music Information Retrieval Conference (ISMIR)*, pages 49–54, 2012.
- [6] Sebastian Böck and Markus Schedl. Polyphonic piano note transcription with recurrent neural networks. In *IEEE international conference on acoustics, speech* and signal processing (ICASSP), pages 121–124. IEEE, 2012.
- [7] Mark Cartwright and Juan Pablo Bello. Increasing drum transcription vocabulary using data synthesis. *Proc. of the 21st Int. Conference on Digital Audio Effects (DAFx-18). Aveiro, Portugal*, 2018.
- [8] Junyoung Chung, Caglar Gulcehre, Kyunghyun Cho, and Yoshua Bengio. Empirical evaluation of gated recurrent neural networks on sequence modeling. In NeurIPS - Workshop on Deep Learning, December 2014, 2014.
- [9] Djork-Arné Clevert, Thomas Unterthiner, and Sepp Hochreiter. Fast and accurate deep network learning by exponential linear units (elus). arXiv preprint arXiv:1511.07289, 2015.
- [10] Christian Dittmar and Daniel G\u00e4rtner. Real-time transcription and separation of drum recordings based on nmf decomposition. In *Proceedings of the conference on Digital Audio Effects (DAFx)*, pages 187–194, 2014.

- [11] Jesse Engel, Cinjon Resnick, Adam Roberts, Sander Dieleman, Mohammad Norouzi, Douglas Eck, and Karen Simonyan. Neural audio synthesis of musical notes with wavenet autoencoders. In *Proceedings of the 34th International Conference on Machine Learning-Volume 70*, pages 1068–1077. JMLR. org, 2017.
- [12] Derry Fitzgerald. Harmonic percussive separation using median filtering. *Proceedings of the conference on Digital Audio Effects (DAFx), Graz, Austria, 2010,* 2010.
- [13] Nicolai Gajhede, Oliver Beck, and Hendrik Purwins. Convolutional neural networks with batch normalization for classifying hi-hat, snare, and bass percussion sound samples. In *Proceedings of the Audio Mostly* 2016, pages 111–115. ACM, 2016.
- [14] Olivier Gillet and Gaël Richard. Enst-drums: an extensive audio-visual database for drum signals processing. In *Proceedings of the International Society for Music Information Retrieval Conference (ISMIR)*, pages 156–159, 2006.
- [15] Fabien Gouyon, François Pachet, Olivier Delerue, et al. On the use of zero-crossing rate for an application of classification of percussive sounds. In *Proceedings of the conference on Digital Audio Effects (DAFx-00), Verona, Italy*, 2000.
- [16] Geoffrey Hinton, Oriol Vinyals, and Jeff Dean. Distilling the knowledge in a neural network. *arXiv preprint arXiv:1503.02531*, 2015.
- [17] Zdenek Kalal, Krystian Mikolajczyk, and Jiri Matas. Forward-backward error: Automatic detection of tracking failures. In 20th International Conference on Pattern Recognition, pages 2756–2759. IEEE, 2010.
- [18] Angjoo Kanazawa, Shubham Tulsiani, Alexei A Efros, and Jitendra Malik. Learning category-specific mesh reconstruction from image collections. In *Proceedings of the European Conference on Computer Vision* (ECCV), pages 371–386, 2018.
- [19] Clément Laroche, Hélène Papadopoulos, Matthieu Kowalski, and Gaël Richard. Drum extraction in single channel audio signals using multi-layer non negative matrix factor deconvolution. In 2017 IEEE International Conference on Acoustics, Speech and Signal Processing (ICASSP), pages 46–50. IEEE, 2017.
- [20] Henry Lindsay-Smith, Skot McDonald, and Mark Sandler. Drumkit transcription via convolutive nmf. In *International Conference on Digital Audio Effects* (DAFx), York, UK, 2012.
- [21] Andre Martins and Ramon Astudillo. From softmax to sparsemax: A sparse model of attention and multi-label classification. In *International Conference on Machine Learning*, pages 1614–1623, 2016.

- [22] Brian McFee, Matt McVicar, Stefan Balke, Vincent Lostanlen, Carl Thom, Colin Raffel, Dana Lee, Kyungyun Lee, Oriol Nieto, Frank Zalkow, Dan Ellis, Eric Battenberg, Ryuichi Yamamoto, Josh Moore, Ziyao Wei, Rachel Bittner, Keunwoo Choi, nullmightybofo, Pius Friesch, Fabian-Robert Stter, Thassilo, Matt Vollrath, Siddhartha Kumar Golu, nehz, Simon Waloschek, Seth, Rimvydas Naktinis, Douglas Repetto, Curtis "Fjord" Hawthorne, and CJ Carr. librosa/librosa: 0.6.3, February 2019.
- [23] Brian CJ Moore. *An introduction to the psychology of hearing*. Brill, 2012.
- [24] Adam Paszke, Sam Gross, Soumith Chintala, Gregory Chanan, Edward Yang, Zachary DeVito, Zeming Lin, Alban Desmaison, Luca Antiga, and Adam Lerer. Automatic differentiation in pytorch. In Advances in neural information processing systems 2017 Workshop, 2017
- [25] Jouni Paulus and Anssi Klapuri. Drum sound detection in polyphonic music with hidden markov models. EURASIP Journal on Audio, Speech, and Music Processing, 2009:14, 2009.
- [26] Jouni Paulus and Tuomas Virtanen. Drum transcription with non-negative spectrogram factorisation. In *Signal Processing Conference*, 2005 13th European, pages 1–4. IEEE, 2005.
- [27] Graham E Poliner and Daniel PW Ellis. A discriminative model for polyphonic piano transcription. *EURASIP Journal on Advances in Signal Processing*, page 048317, 2006.
- [28] Colin Raffel, Brian Mcfee, Eric J. Humphrey, Justin Salamon, Oriol Nieto, Dawen Liang, Daniel P. W. Ellis, C Colin Raffel, and Eric J. Humphrey. mir_eval: a transparent implementation of common mir metrics. In *In Proceedings of the 15th International Society for Music Information Retrieval Conference, ISMIR*, 2014.
- [29] Axel Roebel, Jordi Pons, Marco Liuni, and Mathieu Lagrangey. On automatic drum transcription using non-negative matrix deconvolution and itakura saito divergence. In *IEEE International Conference on Acoustics, Speech and Signal Processing (ICASSP)*, pages 414–418. IEEE, 2015.
- [30] Olaf Ronneberger, Philipp Fischer, and Thomas Brox. U-net: Convolutional networks for biomedical image segmentation. In *International Conference on Medical image computing and computer-assisted intervention*, pages 234–241. Springer, 2015.
- [31] Siddharth Sigtia, Emmanouil Benetos, and Simon Dixon. An end-to-end neural network for polyphonic piano music transcription. *IEEE/ACM Transactions on Audio, Speech, and Language Processing*, 24(5):927–939, 2016.

- [32] Malcolm Slaney. Auditory toolbox. *Interval Research Corporation, Tech. Rep*, 10(1998), 1998.
- [33] Carl Southall, Ryan Stables, and Jason Hockman. Automatic drum transcription using bi-directional recurrent neural networks. In *Proceedings of the International Society for Music Information Retrieval Conference (ISMIR)*, pages 591–597, 2016.
- [34] Carl Southall, Ryan Stables, and Jason Hockman. Automatic drum transcription for polyphonic recordings using soft attention mechanisms and convolutional neural networks. In *Proceedings of the International Society for Music Information Retrieval Conference (ISMIR)*, pages 606–612, 2017.
- [35] Carl Southall, Ryan Stables, and Jason Hockman. Player vs transcriber: A game approach to data manipulation for automatic drum transcription. In *Proceedings of the 19th International Society for Music Information Retrieval Conference (ISMIR), Paris, France*, 2018.
- [36] Carl Southall, Chih-Wei Wu, Alexander Lerch, and Jason Hockman. MDB drums—an annotated subset of medleydb for automatic drum transcription. In *International Society for Music Information Retrieval Conference (ISMIR) Late-breaking/demo session*, 2017.
- [37] Richard Vogl, Matthias Dorfer, and Peter Knees. Recurrent neural networks for drum transcription. In Proceedings of the International Society for Music Information Retrieval Conference (ISMIR), pages 730–736, 2016.
- [38] Richard Vogl, Matthias Dorfer, and Peter Knees. Drum transcription from polyphonic music with recurrent neural networks. In *IEEE International Conference on Acoustics, Speech and Signal Processing (ICASSP)*, pages 201–205. IEEE, 2017.
- [39] Richard Vogl, Gerhard Widmer, and Peter Knees. Towards multi-instrument drum transcription. *Proc. of the 21st Int. Conference on Digital Audio Effects (DAFx-18). Aveiro, Portugal*, 2018.
- [40] Chih-Wei Wu, Christian Dittmar, Carl Southall, Richard Vogl, Gerhard Widmer, Jason Hockman, Meinard Muller, and Alexander Lerch. A review of automatic drum transcription. *IEEE/ACM Transactions* on Audio, Speech and Language Processing (TASLP), 26(9):1457–1483, 2018.
- [41] Chih-Wei Wu and Alexander Lerch. Drum transcription using partially fixed non-negative matrix factorization with template adaptation. *Proceedings of the International Society for Music Information Retrieval Conference (ISMIR)*, pages 257–263, 2015.
- [42] Chih-Wei Wu and Alexander Lerch. Automatic drum transcription using the student-teacher learning paradigm with unlabeled music data. In *Proc. Int. Soc. Music Inf. Retrieval Conf.*, pages 613–620, 2017.

- [43] Chih-Wei Wu and Alexander Lerch. From labeled to unlabeled data—on the data challenge in automatic drum transcription. *Proceedings of the International Society for Music Information Retrieval Conference (ISMIR)*, 2018.
- [44] Kazuyoshi Yoshii and Masataka Goto. Unsupervised music understanding based on nonparametric bayesian models. In *IEEE International Conference on Acoustics, Speech and Signal Processing (ICASSP)*, pages 5353–5356, 2012.