State-independent quantum tomography of a single-photon state by photon-number-resolving measurements^{*}

Rajveer Nehra, $^{1,\,\dagger}$ Aye Win, $^{1,\,\ddagger}$ Miller Eaton, 1 Niranjan Sridhar, $^{1,\,\$}$ Reihaneh

Shahrokhshahi,^{1,¶} Thomas Gerrits,² Adriana Lita,² Sae Woo Nam,² and Olivier Pfister¹

¹Department of Physics, University of Virginia, 382 McCormick Rd, Charlottesville, VA 22904-4714, USA

²National Institute of Standards and Technology, 325 Broadway, Boulder, CO 80303, USA

The Wigner quasiprobability distribution of a narrowband single-photon state was reconstructed by quantum state tomography using photon-number-resolving measurements with transition-edge sensors (TES) at system efficiency 58(2)%. This method makes no assumptions on the nature of the measured state, save for the limitation on photon flux imposed by the TES. Negativity of the Wigner function was observed in the raw data without any inference or correction for decoherence.

INTRODUCTION

Single and multiphoton sources prepared in Fock states are of fundamental importance: not only do they enable experiments that epitomize the wave-particle "duality" of quantum mechanics, they also can only be described by quantum theory due to the non-positivity of their Wigner quasi-probability distribution. [1, 2]

Eugene Wigner originally defined the continuous phasespace quasiprobability distribution function to study quantum corrections to classical statistical systems [3]. For a quantum state of density operator $\hat{\rho}$, the Wigner function is given by

$$W(q,p) = \frac{1}{\pi} \int_{-\infty}^{\infty} e^{2ipy} \langle q - y \,|\, \hat{\rho} \,|\, q + y \,\rangle \, dy, \qquad (1)$$

where q and p are the respective eigenvalues of the position and momentum operators or, in our case, of the amplitude-quadrature, $Q = (\hat{a} + \hat{a}^{\dagger})/\sqrt{2}$, and phasequadrature, $P = i(\hat{a}^{\dagger} - \hat{a})/\sqrt{2}$, of the quantized electromagnetic field, \hat{a} and \hat{a}^{\dagger} being the photon annihilation and creation operators, respectively. The Wigner function is uniquely defined and contains all the information about the quantum system. It is normalized over phase space and its marginal distributions correspond to the probability density distributions of the quadratures

$$\int_{-\infty}^{\infty} dp \, W(p,q) = |\psi(q)|^2 \tag{2}$$

$$\int_{-\infty}^{\infty} dq W(p,q) = |\psi(p)|^2.$$
(3)

However, unlike classical distributions, the quantum Wigner distribution W(q, p) can't always be interpreted as a joint probability distribution because it can be non-positive (hence non-Gaussian for pure states [4]), e.g. for Fock states with n > 0. This acquires major significance in the context of quantum information and quantum computing over continuous variables (CVQC) [5, 6] as it is well known that all-Gaussian- (gates and states)

CV quantum information suffers from no-go theorems for Bell inequality violation [7], entanglement distillation [8], and quantum error correction [9]. However, none of these no-go theorems apply to CVQC when including non-Gaussian states or gates [10-12]. Non-Gaussian resources are therefore essential to CVQC and can be implemented, for example, by Fock-state generation or detection [13]. It is therefore important to be able to characterize Fock states fully and efficiently, possibly in real time. One standard method of state tomography is Wigner function reconstruction. Quantum state tomography in phase space [14] can be performed by reconstructing the Wigner function from the measurement statistics of the generalized quadrature $Q\cos\phi + P\sin\phi$, measured by balanced homodyne detection (BHD) where phase ϕ is the tomographic angle. This was first done for heralded single photon states in 2001 [15] and recently improved [16].

An issue with BHD-based tomography is that the reconstruction process is computationally intensive, using the inverse Radon transform, or maximum likelihood algorithms [17]. A more direct approach to reconstruct the Wigner function was proposed by Wallentowitz and Vogel [18] and by Banaszek and Wodkiewicz [19]. It is based on the following expression of the Wigner function [20]

$$W_{\hat{\rho}}(\alpha) = \frac{1}{\pi} Tr[\hat{\rho}\hat{D}(\alpha)(-1)^{\hat{N}}\hat{D}^{\dagger}(\alpha)], \qquad (4)$$

where $\alpha = (q + ip)/\sqrt{2}$, $\hat{D}(\alpha) = \exp(\alpha \hat{a}^{\dagger} - \alpha^* \hat{a})$ is the displacement operator, and $\hat{N} = \hat{a}^{\dagger} \hat{a}$ is the number operator. Equation (4) reveals that the Wigner function at a particular phase space point α is the expectation value of the displaced parity operator $\hat{D}(-1)^{\hat{N}}\hat{D}^{\dagger}$ over $\hat{\rho}$ or, equivalently, the expectation value of the parity operator $(-1)^N$ over the displaced density operator $\hat{D}^{\dagger}\hat{\rho}\hat{D}$. This provides a direct measurement method given that one has access to photon-number-resolving (PNR) measurements. In particular, the value of the Wigner function at the origin is the expectation value of the photon number parity operator

$$W(0) = \frac{1}{\pi} \sum_{n}^{\infty} (-1)^n \rho_{nn}.$$
 (5)

Hence, the PNR detection statistics of a quantum system of density operator $\hat{\rho}$ yield a direct determination of the Wigner function at the origin. In order to recover the Wigner function at all points, one can simply displace $\hat{\rho}$ by a raster scan of complex number α . This can be done by interference at a highly unbalanced beamsplitter [21] of transmission to reflection coefficient ratio $t/r \ll 1$, as depicted in Fig.1. This technique is common-

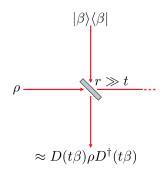


FIG. 1. Implementation of a displacement by a beamsplitter. The initial coherent state amplitude is β with $|\beta| \gg 1$, so that we can have $t \ll 1$ in order to preserve the purity of the quantum signal $\hat{\rho}$, while still retaining a large enough value of $|\alpha| = t|\beta|$, as needed for the raster scan of the Wigner function in phase space.

place in quantum optics and was used, for example, to implement Bob's CV unitary in the first unconditional quantum teleportation experiment [22]. In all rigor, the resulting Wigner function is a more general one, the sordered Wigner function, $W(s\alpha; s)$, which tends toward $W(\alpha)$ when $s = -t/r \rightarrow 0$ [23]. This method was implemented for quantum state tomography of phonon Fock states of a vibrating ion [24], as well as microwave photon states in cavity QED [25, 26]. For quantum states of light, it has been experimentally realized for the positive Wigner functions of vacuum and coherent states, as well as phase-diffused coherent-state mixtures, initially detecting no more than one photon [27] and subsequently detecting several photons [28, 29]. The nonpositive Wigner function of a single-photon state was reconstructed using PNR measurements by time-multiplexing non-PNR, low efficiency avalanche photodiodes, albeit with the use of *a priori* knowledge of the input state in order to deconvolve the effect of losses [30].

Our work is the first demonstration of state-independent photon-counting quantum state tomography of a nonpositive Wigner function. The only assumption made here is that the initial quantum state consists of low photon numbers to avoid the saturation limit of the detector, which is less than five photons per microseconds for the superconducting Transition Edge Sensor (TES) used in our experiment. Since no other prior knowledge is assumed about the state to be measured, this technique is equally applicable to any arbitrary quantum state with low photon flux. We directly observe negativity of the Wigner function with no correction for detector inefficiency.

EXPERIMENTAL SETUP AND METHODS

Cavity-enhanced narrowband heralded single-photon source

General model

Our single photon source is based on type-II spontaneous parametric downconversion (SPDC) in a periodically poled KTiOPO₄ (PPKTP) crystal. A pump photon at ω_p is downconverted into a cross-polarized signal-idler photon pair at $\omega_{s,i}$, such that $\omega_p = \omega_s + \omega_i$, and the presence of the signal photon is heralded by detecting the idler photon [15]. All tomographic measurements were therefore conditioned to the detection of an idler photon. The SPDC Hamiltonian is given by [31, 32]

$$H \propto i\hbar\chi^{(2)} \int d^3\vec{r} \ E_p^{(-)}(\vec{r},t) E_i^{(+)}(\vec{r},t) E_s^{(+)}(\vec{r},t) + H.c.$$
(6)

where $\chi^{(2)}$ is the crystal's nonlinearity and the fields in the Heisenberg picture take the form,

$$E_{j=p,s,i}^{(-)}(\vec{r},t) = E^{(+)}(\vec{r},t)^{\dagger} = \int d\omega_j \ A(\vec{r},\omega_j) \,\hat{a}_j \, e^{i[k_j(\omega_j)r - \omega_j t]}, \quad (7)$$

where $A(\vec{r}, \omega_j)$ is an approximately slowly varying amplitude and \hat{a}_j is the annihilation operator for the mode of frequency ω_j . Solving for the state under the evolution of the Hamiltonian in Eq. (6) for low parametric gain regime and a non-depleted classical pump yields the output quantum state

$$|\psi\rangle = \int d^3 \vec{k}_{s,i} \, d\omega_{s,i} \, \phi(\vec{k}_s, \omega_s, \vec{k}_i, \omega_i) \, \hat{a}_s^{\dagger} \hat{a}_i^{\dagger} \, |\, 0\,\rangle_s \, |\, 0\,\rangle_i \quad (8)$$

where $\phi(\vec{k}_s, \omega_s, \vec{k}_i, \omega_i)$ determines the spectral and spatial properties of the SPDC, depending on the pump field and the non-linear crystal (phase matching bandwidth around $\vec{k}_p = \vec{k}_s + \vec{k}_i$). We can see from Eq. (8) that the signal and idler photon pairs are emitted in a multitude of spatial and spectral modes. Therefore, any measurement on a particular idler mode will collapse the quantum state given by Eq. (8) to a mixture of signalmode states. As a result, the heralded signal state will not be a pure quantum state, which limits its applications in quantum information processing [33, 34]. This is because a nonzero vector phase-mismatch can lead to a detected, heralding idler photon with a "twin" signal photon completely out of alignment and therefore undetectable, even in the absence of losses, which greatly diminishes the experimentally accessible quantum correlations. One therefore needs to emit photon pairs in the well defined spatial and spectral modes which are optimally coupled to the detectors. This involves spectral and spatial filtering and has been widely studied both theoretically and experimentally [35–40]. Our spectral and spatial filtering steps are discussed in the next section.

Spectral and spatial filtering

Spectral and spatial filtering was achieved by using optical resonators: both actively, by placing the nonlinear crystal in a resonant cavity — thereby building an optical parametric oscillator (OPO) — and passively, by using a filtering cavity (FC) and an interference filter (IF) after the OPO. The OPO was used in the well-below-threshold optical parametric amplifier (OPA) regime. The OPO cavity enhanced the SPDC at doubly resonant (signal and idler) frequencies by a factor of the square of the cavity finesse [41]. However, this enhancement was still masked by the "sea" of nonresonant SPDC photons until we filtered the idler with a short FC, which selected only one OPO mode, and with an IF, which selected only one of the FC modes. After filtering, we are allowed to consider the simpler OPA Hamiltonian

$$H = i\hbar\kappa \,\hat{a}_s^{\dagger}\hat{a}_i^{\dagger} + H.c.,\tag{9}$$

where κ is the product of the pump amplitude and $\chi^{(2)}$. This yields the well-known two-mode squeezed state

$$|\psi\rangle = (1-\zeta^2)^{\frac{1}{2}} \sum_{n=0}^{\infty} \zeta^n |n\rangle_s |n\rangle_i, \qquad (10)$$

where $\zeta = \tanh(\kappa t)$. In the weak pump regime, both κt and $\zeta \ll 1$, and Eq. (10) can be approximated by

$$|\psi\rangle \simeq |0\rangle_s |0\rangle_i + \zeta |1\rangle_s |1\rangle_i + \mathcal{O}(\zeta^2)$$
(11)

A detection of a single photon in the idler mode thus projects the signal mode into a single-photon state.

Note that, since the heralding process consists in postselection of the idler channel, filtering losses in this channel are unimportant. Indeed, if the pump power is kept low enough that practically no pairs from different modes ever overlap in time, one can then reasonably claim that the detected, the heralded signal photon will be the twin of the filtered, heralding idler photon, as per Eq. (11). It is important to also note that the situation will change if one seeks to herald a multi-photon state by using PNR detection for heralding, as per Eq. (10). In that case, losses in the heralding channel cannot be tolerated as they will lead to errors.

A significant contribution to photon loss is any mode mismatch between the OPO and the FC, which must also be locked on resonance simultaneously, as detailed in the next section. By careful modematching of a seed OPO beam to the FC, we were able to achieve 83% transmission of the OPO mode through the FC.

Experimental setup for quantum tomography

Setup description

The experiment, depicted in Fig.2, built upon our previous demonstration of coherent-state tomography [29] with the addition of the heralded single-photon source. The OPO was pumped by a stable frequency-doubled 532 nm Nd:YAG nonplanar ring oscillator laser (1 kHz FWHM). A type-II (YZY) quasi-phasematched PPKTP crystal, of period 450 μ m, was used in the doubly resonant OPO. The two-mirror OPO cavity, as mentioned above, was one-ended, with a finesse of $F \simeq 300$, an FSR of 1.5 GHz and a FWHM of 5 MHz. One mirror's inside facet was 99.995% reflective for the signal and idler fields near 1064 nm and 98% transmissive for the pump field at 532 nm (the outside mirror facet was uncoated): the other mirror's inside facet was 98% reflective at 1064 nm and 99.95% reflective at 532 nm (its outside facet was antireflection coated at 1064 nm). The cavity was near-concentric with a super-Invar structure, the mirrors' radius of curvature being 5 cm and the mirrors $\simeq 10$ cm apart. The FC was made of two 5 cm-curvature, 99% reflective mirrors placed $\simeq 0.5$ mm apart. The OPO mode was aligned and mode-matched to all parts of the experiment (FC, TES fibers) by using a seed beam which was injected into the OPO through its highly (99.995%) reflecting mirror and exited through its output coupler. The seed beam was carefully mode-matched to the OPO so as to be a pure TEM_{00} mode before being sent to the rest of the setup. It was also used for interference visibility optimization with the displacement field.

Stabilization procedure

Both the OPO and the FC cavities were Pound-Drever-Hall (PDH) locked [42] to a reference laser beam provided by the undoubled output of the pump laser. This was achieved by way of an "on/off" locking system, effected

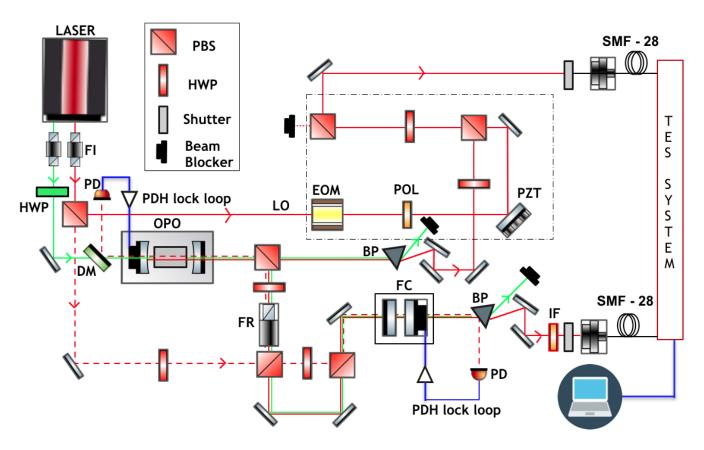


FIG. 2. Experimental setup. The red dotted lines denote the locking beam paths for the on/off Pound-Drever-Hall (PDH) servo loops of the OPO and the FC. The displacement operation is contained in the black dash-dotted box at the top. BP: Brewster prism. DM: Dichroic Mirror. EOM: Electro-optic modulator. FI : Faraday Isolator. FR: Faraday Rotator. HWP: Half-wave plate. IF : Interference Filter. LO: Local Oscillator input to the displacement field. PBS: Polarizing Beamsplitter. PD: Photodiode. POL: Polarizer. PZT: Piezoelectric transducer.

by a system of computer-controlled diaphragm shutters. In the "on" locking phase, the input to the single-photon sensitive PNR detectors was closed and the reference laser was unblocked and sent into both the OPO and the FC (dotted lines in Fig.2) whose PDH lock loops were closed for a few seconds. Because of its super-Invar structure, the OPO drift was low and the PDH loops could then be open, in the "off" phase, with their correction signals held constant. The shutter of the reference laser was closed and the paths between the OPO and the PNR detectors were open for data acquisition, for as long as 3 seconds, see Fig.3. This procedure allowed us to lock the OPO to its doubly resonant, frequency degenerate mode at $\omega_s = \omega_i = \omega_p/2$. This was essential as the displacement field, also provided by the undoubled output of the pump laser, had to be at the same frequency as the OPO's quantum signal beam and phase-coherent with it. Note that finding this frequency degenerate, doubly resonant OPO mode is nontrivial since the double resonance

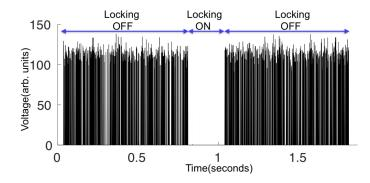


FIG. 3. On/off cycles of alternated active locking and data acquisition. Data collection begins for a period of 800ms while the auxiliary locking beam is blocked, followed by a period of 200ms where the auxiliary locking (broken red line in the experiment schematic) is enabled for active locking and the signal channel is blocked. This process occurs cyclically during data collection to prevent excess photon flux from damaging the TES while ensuring a stable OPO cavity mode.

condition

$$\omega_s = \omega_i \tag{12}$$

$$\Rightarrow \frac{m_s}{L + n_s(T)\ell} = \frac{m_i}{L + n_i(T)\ell} \tag{13}$$

features two different indices of refraction $n_s \neq n_i$ (*L* is the cavity length in air only, ℓ the crystal length and $m_{s,i} \in \mathbb{N}$ are the mode numbers). It is, however, possible to temperature-tune the OPO crystal to achieve stable frequency degeneracy [43–45]. This required temperature control of the PPKTP crystal to the level a few millidegrees, around 27.810° C, using a commercial temperature controller.

PNR detection

Our PNR detection system is comprised of two transistion edge sensors (TES), consisting of tungsten chips in a cryostat, coupled through standard telecom fiber. A detailed description of the TES system can be found in Refs. 29, 46. The TESs are cooled using an adiabatic demagnetization fridge at a stable temperature of 100 mK, at the bottom edge of the steep superconducting transition slope (resistance versus temperature). When one photon is detected, its energy is absorbed by the tungsten chip, yielding a sharp increase in its resistance which is detected by a SQUID over a rise time on the order of 100 ns. The heat is then dissipated through a weak thermal link, over a time on the order of 1 μ s. During this time, the TES is still active (as opposed to, say, of nanowire detectors or avalanche photodiodes). Due to the finiteness of its superconducting transition slope, the TES can resolve up to 5 photons. The absolute maximum photon flux sustainable by the TES without the tungsten driven into the normal conductive regime is therefore 5 photons/ μ s in the continuous-wave regime, i.e., a power of 1 pW. The OPO's average power was kept at 100 fW by setting the pump power to 200 μ W (the OPO threshold was 200 mW). We observed that the background counts were negligible when the TES signal was suppressed by rotating the pump's linear polarization by 90° , thereby completely phase-mismatching the nonlinear interaction in PPKTP.

Displacement calibration

The displacement operator was implemented by interfering the OPO signal mode with a phase- and amplitudeshifted coherent-state displacement field at a highly unbalanced beamsplitter with a reflectivity $r^2 = 0.97$. The interference visibility between the seed OPO beam and the displacement field was 90%. The amplitude shift $|\alpha|$ was effected by a homemade, temperature-stabilized electro-optic modulator consisting in an X-cut, 20 mmlong rubidium titanyl arsenate (RbTiOAsO₄) crystal; the phase shift arg(α) was effected by a piezoelectric transducer- (PZT) actuated mirror. Both the EOM and the PZT mirror were driven by homemade, low-noise, high voltage drivers, fed by computer-controlled lock-in amplifiers.

The amplitude displacement was varied in 20 steps from $|\alpha| = 0$ to $|\alpha_{\text{max}}| = 0.796(7)$, fixed by the TES' photon flux limit of 5 photons/ μ s. The phase displacement was varied in 10 steps from 0 to 2π . The amplitude steps $|\alpha| = \sqrt{\eta} |\beta|$, where η is the overall detection efficiency, were directly calibrated by comparing the TES photon statistics to that of a Poisson distribution

$$P(n) = e^{-|\alpha|^2} \frac{|\alpha|^{2n}}{n!},$$
(14)

with the OPO beam blocked. This allowed us to determine the displacement amplitude

$$|\alpha| = \left[\frac{2P(2)}{P(1)}\right]^{\frac{1}{2}}.$$
 (15)

Note that this method requires the presence of 2-photon detection events, i.e., $|\alpha_{\min}| \simeq 0.15$ for the very first displacement amplitude, besides the zero displacement for which we blocked the displacement beam. Photon number statistics were averaged over 2 seconds to ensure an average calibration accuracy

$$\Delta |\alpha| = 3 \times 10^{-3} \tag{16}$$

of the displacement amplitude. However, the error on the maximum displacement was somewhat larger

$$\Delta |\alpha_{\max}| = 7 \times 10^{-3},\tag{17}$$

due to the photon pileups occurring at higher flux which make the continuous-wave TES signals harder to analyze. We observed the long-term power stability of the laser to be on the order of 1% over an hour. The laser's short-term intensity noise was much lower as ensured by a built-in "noise eater" intensity servo. Moreover, the temperature stability of the EOM was on the order of 1 mK. Because of all this, we consider the error $\Delta |\alpha|$ on the displacement calibration to be valid over the course of our data acquisition time of several minutes.

The phase steps were calibrated by scanning the interference fringe between the OPO seed beam and the displacement field, which provided a set of 10 voltage values for the PZT mirror. Experimental data runs were conducted by scanning the amplitude at fixed phases, with the phase PZT voltage being refreshed at every amplitude EOM voltage step. For each point of the quantum phase space, a continuous stream of data was acquired at 5 MS/s, digitized using an PCI board, and stored for subsequent photon statistical analysis. A detailed discussion of our data analysis of continuous-wave photon counting can be found in our previous paper on coherent state tomography using PNR measurements [29].

EXPERIMENTAL RESULTS

Heralding ratio

The heralding ratio determines the quality of the singlephoton source. It is the probability of seeing one photon in the OPO signal (heralded) beam with no displacement field, provided one photon was detected in the filtered idler (heralding) beam. The pump power was kept low enough so as to suppress two-photon events in the OPO signal in the absence of a displacement field. Results are displayed in Table I. We can see that the heralded

	N_s	N_i	N_c
Single-photon events	54320 ± 90	1556 ± 30	903 ± 17

TABLE I. Experimentally measured number of single-photon counts on both channels. N_s : number of photons in the (heralded) signal channel, N_i : number of photons on the (heralding) idler channel, N_c : number of coincident counts.

channel has a lot more counts than the heralding channel, as expected since the latter is filtered by the FC and the IF. The heralding efficiency was

$$\eta_h = \frac{N_c}{N_i} \tag{18}$$

$$= 0.58 \pm 0.02 \tag{19}$$

and can also be considered the overall detection efficiency of the heralded channel, i.e., of the quantum signal.

Photon probability distributions versus displacement amplitude

Figure 4 displays the measured photon number distributions for a heralded single-photon input when $|\alpha| = 0$ (left) and 0.25 (right). For no displacement, the histogram reflects the exact same measurement as in Table I and Eq. (18), and the result yields a compatible value of 0.58(2). The two-photon counts are essentially absent, which results in a very low second-order coherence $g^2(0) = 0.07(5)$. For $|\alpha| = 0.25$, the two-photon peak grows from the presence of the displacement field. In both cases, the observations agree with the theoretical distribution, calculated with $\eta = 0.58$. As expected,

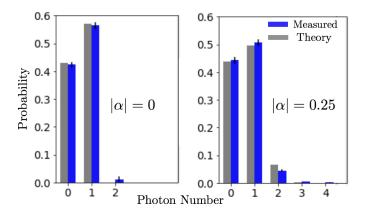


FIG. 4. Measured photon-number distributions, left: $\alpha = 0$ and right : $|\alpha| = 0.25$. Error bars (1σ) are calculated from the statistics of the measurements.

the single-photon component decreased while the vacuum and higher photon components increased. It can be thought of as follows: If we displace a pure single-photon state, then we obtain

$$D(\alpha)|1\rangle = D(\alpha)a^{\dagger}D^{\dagger}(\alpha)|\alpha\rangle$$
$$= a^{\dagger}|\alpha\rangle - \alpha^{*}|\alpha\rangle.$$

Clearly, the first term has no vacuum component, as does the initial state $|1\rangle$, but the second term does have a vacuum component. Therefore, the displacement of a single-photon state increases its vacuum component probability amplitude, somewhat unintuitively. In the case where our initial state is a mixture of vacuum and single-photon, then it can be seen that for low enough displacement amplitudes, the vacuum component still increases from its previous value. As the displacement becomes large, the vacuum component will eventually decrease.

Model Wigner function and loss analysis

Before we turn to the tomography results, we outline the Wigner function model that accounts for the aforementioned nonideal system detection efficiency. There are several sources of losses in our experiment: photon absorption and general scattering out of the mode due to mismatch. As mentioned above, losses in the heralding channel can be factored out in the generation of a heralded single-photon state provided that the OPO output never contains more than one photon per mode during the detection window, which was the case in this work.

It is also important to note that the TES fiber is singlemode at telecom wavelengths but not at our operating wavelength of 1064 nm. Hence we need to address the possibility of multimode coupling into the TES fiber. A simple reasoning shows that this is not a matter of concern if there are no losses in the fiber. Indeed, the coupling of the input field into each of the different, orthogonal propagation modes of the fiber can be accurately described by as many beamsplitting operations into distinguishable outputs. While each of these beamsplitting operations does bring in vacuum fluctuations, all beamsplitter outputs are still detected and the final TES detection is simply that of the total photon number of all the fiber modes. In the absence of losses, the multimode fiber is a passive optical element which conserves the total photon number and the final total photon number measurement must therefore give the same exact result as the initial one, before the quantum light is coupled into the fiber. An argument could be made that fiber losses could be mode dependent, with higher-order modes being more likely to leak out of the fiber; we assume that this is negligible in our case because the operating wavelength was close enough to the specified single-mode wavelength that the mode order should not be that high.

We measured the coupling efficiency, η_{OFC} , into the TES fiber on the optical table by cleaving the fiber to insert a power meter and re-fusing it to the TES thereafter. To minimize the coupling to higher modes, we optimized our fiber coupling to as high as 90% with the seed beam (discussed in the "spectral and spatial filtering" section above) and we also measured the intensity variations of about one percent at the output of the fiber. This ensures that most of the fiber coupling was to the fundamental mode of the fiber. However, we didn't measure the overall fiber transmission into the TES cryostat. This was bundled with the TES quantum efficiency in η_{TES} , which was inferred from all other measured efficiencies, as summarized in Table II. We modeled losses by considering a

η_{TES}	$\eta_{\rm OT}$	η_{BS}	$\eta_{ m OFC}$	η
0.71(3)	0.93(1)	0.97(1)	0.90(2)	0.58(2)

TABLE II. η_{TES} : TES quantum efficiency (including fiber transmissivity); η_{OT} : optical transmission of single-photon signal field from the OPO to the displacement operation; η_{OFC} : optical fiber coupling. The overall efficiency $\eta = \eta_{\text{TES}} \times \eta_{\text{OT}} \times \eta_{\text{BS}} \times \eta_{\text{OFC}}$.

fictitious beamsplitter of transmissivity η and reflectivity $(1 - \eta)$, placed between the displacement and a detector of unity efficiency as shown in Fig.5. The input state of this system is

$$\hat{\rho}_{\rm in} = |1\rangle_a \,_a \langle 1| \otimes |0\rangle_b \,_b \langle 0|. \tag{20}$$

After applying the displacement $\hat{D}_a(\beta)$ and beamsplitter \hat{U}_{ab} operators we obtain the reduced, detected density

7

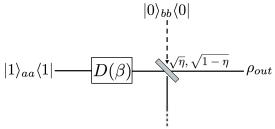


FIG. 5. Loss model. The beamsplitter transmission and reflection coefficients are $\sqrt{\eta}$ and $\sqrt{1-\eta}$ respectively.

operator by tracing out the vacuum mode

$$\hat{\rho}_{\text{out}} = \text{Tr}_{b} \left[\hat{U}_{ab} \hat{D}(\beta) |1\rangle_{a} _{a} \langle 1| \otimes |0\rangle_{b} _{b} \langle 0| \hat{D}^{\dagger}(\beta) \hat{U}_{ab}^{\dagger} \right] \quad (21)$$
$$= \hat{D}(\sqrt{\eta}\beta) \left[\eta |1\rangle_{a} _{a} \langle 1| + (1-\eta) |0\rangle_{a} _{a} \langle 0| \right] \hat{D}(\sqrt{\eta}\beta)^{\dagger}. \quad (22)$$

From Eq. (22) we can see that displacement by β followed by losses η is essentially the same as introducing losses first by mixing the pure single-photon state with vacuum, and then applying a displacement by the reduced amount $\sqrt{\eta}\beta$. Due to the linearity of the Wigner function, Eq. (22) shows that the experimentally reconstructed Wigner function will in fact be

$$W(p,q) = \eta W_{|1\rangle\langle 1|}(p,q) + (1-\eta) W_{|0\rangle\langle 0|}(p,q).$$
(23)

As expected, losses $(1-\eta)$ add a Gaussian vacuum function to the original nonpositive Wigner function of the single-photon state. In particular, the undisplaced photon-number distribution will yield the overall transmissivity of the whole experiment η , as in Fig.4, left.

Quantum tomography of a single-photon state

We now turn to the state tomography results. Figure 6 shows the reconstructed Wigner function along with a fit with Wigner function Eq. (23), of free parameter η . The Wigner function is plotted for experimentally measured values of $|\alpha|$ where phase space coordinates are $(q, p) = (\sqrt{2}|\alpha|\cos\phi, \sqrt{2}|\alpha|\sin\phi)$, where ϕ is the tomographic angle. We can clearly see the negativity around the origin of the phase space,

$$W(0,0) = -0.035 \pm 0.005. \tag{24}$$

Errors in the displacement amplitudes were considered to be negligible due to the long-term amplitude stability of the laser producing the displacement field and the high-accuracy of the calibration as mentioned in the "displacement calibration" section. The Wigner function error bars (1σ) at zero-displacement were obtained from

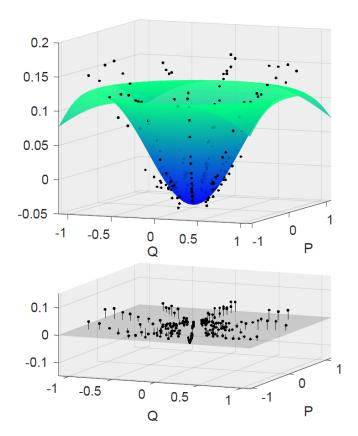


FIG. 6. Top, reconstructed Wigner function. Black points: reconstructed values from raw data. Solid surface: leastsquare Wigner-function fit, Eq. (23). Bottom, fit residuals.

the statistics of multiple data sets with the displacement field blocked. At non-zero displacement, in order to speed up the measurement process and minimize experimental drifts, we decided to use the statistics of the measurement results at 10 different phases for the same displacement amplitude. This procedure yields a conservative estimate of the Wigner function error bars (1σ) , in the particular case of a single-photon Fock state, because it assumes that the measured Wigner function has the required cylindrical symmetry about the origin of phase space. The results are plotted on Fig.7. Note that the fact that Wigner function isn't significantly altered by this averaging — in fact, both the 2D fit in Fig.6 and the 1D fit in Fig.7 yield $\eta = 0.57(3)$ — speaks to the high quality of the phase-space rotational symmetry of our data. One can notice that the fit residuals are reasonably small around the origin of phase space but grow larger in the outskirts of the function, near our maximum displacement values. These correspond to larger detected photon numbers on the TES, for which photon pileups during the TES' cooling time make data analysis more arduous [29].

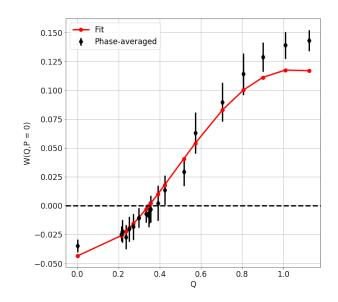


FIG. 7. Phase-averaged Wigner function. The Wigner function fit yielded $\eta = 0.57(3)$, which is consistent with the heralding efficiency 0.58(2). Error bars are discussed in the text.

CONCLUSION

We have demonstrated state-independent photoncounting quantum state tomography with PNR measurements using a superconducting TES system and evidenced clear negativity in the single-photon Fock Wigner function with no correction for photon loss. This work has been limited by two factors: when working with continuous-wave detection, photon fluxes become overwhelming to the TES when $|\alpha| \rightarrow 1$. Moreover, photon pileups, in particular during the TES cooling time, greatly complicate data analysis [29]. In the future, we will multiplex several TES channels in order to access larger displacement amplitudes, i.e., larger regions of phase space. This will also reduce the photon pileup effect. Finally, owing to the intrinsic simplicity of photoncounting quantum tomography, we believe it is possible to herald and visualize Fock state Wigner functions in real time for quantum information applications.

FUNDING INFORMATION

This work was supported by NSF grants PHY-1521083 and PHY-1708023.

ACKNOWLEDGMENTS

The authors thank Rafael Alexander, Carlos Andreas Gonzalez Arciniegas, Xu Yi, Avi Pe'er, Chun-Hung Chang, Jacob Higgins, Chaitali Joshi, and Xuan Zhu for helpful discussions. We would also like to thank Scott Glancy and Arik Avagyan for valuable comments and feedback during the revision process.

- * Contribution of NIST, an agency of the U.S. government, not subject to copyright.
- [†] rn2hs@virginia.edu
- [‡] Now at: Department of Physics, University of Oklahoma, 440 W. Brooks St., Norman, OK 73019, USA
- [§] Now at: Google, Inc., 1600 Amphitheatre Parkway, Mountain View, CA, USA
- I Now at: Xanadu, 372 Richmond Street West, Toronto, Ontario M5V1X6, Canada
- U. Leonhardt, Measuring the Quantum State of Light (Cambridge University Press, Cambridge, U.K., 1997).
- [2] D. F. Walls and G. J. Milburn, *Quantum Optics* (Springer, Berlin, 1994).
- [3] E. Wigner, "On the Quantum Correction For Thermodynamic Equilibrium," Phys. Rev. 40, 749 (1932).
- [4] R. L. Hudson, "When is the Wigner quasi-probability density non-negative?," Rep. Math. Phys. 6, 249 (1974).
- [5] S. Lloyd and S. L. Braunstein, "Quantum computation over continuous variables," Phys. Rev. Lett. 82, 1784 (1999).
- [6] S. D. Bartlett, B. C. Sanders, S. L. Braunstein, and K. Nemoto, "Efficient classical simulation of continuous variable quantum information processes," Phys. Rev. Lett. 88, 097904 (2002).
- J. S. Bell, in Speakable and unspeakable in quantum mechanics (Cambridge University Press, 1987), Chap. 21, "EPR correlations and EPW distributions", pp. 196– 200.
- [8] J. Eisert, S. Scheel, and M. B. Plenio, "Distilling Gaussian States with Gaussian Operations is Impossible," Phys. Rev. Lett. 89, 137903 (2002).
- [9] J. Niset, J. Fiurášek, and N. J. Cerf, "No-go theorem for Gaussian quantum error correction," Phys. Rev. Lett. 102, 120501 (2009).
- [10] D. Gottesman, A. Kitaev, and J. Preskill, "Encoding a Qubit in an Oscillator," Phys. Rev. A 64, 012310 (2001).
- [11] N. C. Menicucci, P. van Loock, M. Gu, C. Weedbrook, T. C. Ralph, and M. A. Nielsen, "Universal quantum computation with continuous-variable cluster states," Phys. Rev. Lett. 97, 110501 (2006).
- [12] N. C. Menicucci, "Fault-tolerant measurement-based quantum computing with continuous-variable cluster states," Phys. Rev. Lett. **112**, 120504 (2014).
- [13] S. Ghose and B. C. Sanders, "Non-Gaussian ancilla states for continuous variable quantum computation via Gaussian maps," J. Mod. Opt. 54, 855 (2007).
- [14] D. T. Smithey, M. Beck, M. G. Raymer, and A. Faridani, "Measurement of the Wigner distribution and the density matrix of a light mode using optical homodyne tomog-

raphy: Application to squeezed states and the vacuum," Phys. Rev. Lett. **70**, 1244 (1993).

- [15] A. I. Lvovsky, H. Hansen, T. Aichele, O. Benson, J. Mlynek, and S. Schiller, "Quantum state reconstruction of the single-photon Fock state," Phys. Rev. Lett. 87, 050402 (2001).
- [16] O. Morin, V. D'Auria, C. Fabre, and J. Laurat, "High-fidelity single-photon source based on a Type II optical parametric oscillator," Opt. Lett. 37, 3738 (2012).
- [17] A. I. Lvovsky and M. G. Raymer, "Continuous-variable optical quantum-state tomography," Rev. Mod. Phys. 81, 299 (2009).
- [18] S. Wallentowitz and W. Vogel, "Unbalanced homodyning for quantum state measurements," Phys. Rev. A 53, 4528 (1996).
- [19] K. Banaszek and K. Wódkiewicz, "Direct Probing of Quantum Phase Space by Photon Counting," Phys. Rev. Lett. 76, 4344 (1996).
- [20] A. Royer, "Wigner function as the expectation value of a parity operator," Phys. Rev. A 15, 449 (1977).
- [21] M. G. A. Paris, "Displacement operator by beam splitter," Phys. Lett. A 217, 78 (1996).
- [22] A. Furusawa, J. L. Sørensen, S. L. Braunstein, C. A. Fuchs, H. J. Kimble, and E. S. Polzik, "Unconditional quantum teleportation," Science 282, 706 (1998).
- [23] K. E. Cahill and R. J. Glauber, "Density Operators and Quasiprobability Distributions," Phys. Rev. 177, 1882 (1969).
- [24] D. Leibfried, D. M. Meekhof, B. E. King, C. Monroe, W. M. Itano, and D. J. Wineland, "Experimental Determination of the Motional Quantum State of a Trapped Atom," Phys. Rev. Lett. 77, 4281 (1996).
- [25] P. Bertet, A. Auffeves, P. Maioli, S. Osnaghi, T. Meunier, M. Brune, J. M. Raimond, and S. Haroche, "Direct Measurement of the Wigner Function of a One-Photon Fock State in a Cavity," Phys. Rev. Lett. 89, 200402 (2002).
- [26] B. Vlastakis, G. Kirchmair, Z. Leghtas, S. E. Nigg, L. Frunzio, S. M. Girvin, M. Mirrahimi, M. H. Devoret, and R. J. Schoelkopf, "Deterministically Encoding Quantum Information Using 100-Photon Schrödinger Cat States," Science **342**, 607 (2013).
- [27] K. Banaszek, C. Radzewicz, K. Wódkiewicz, and J. S. Krasiński, "Direct measurement of the Wigner function by photon counting," Phys. Rev. A 60, 674 (1999).
- [28] M. Bondani, A. Allevi, and A. Andreoni, "Wigner function of pulsed fields by direct detection," Opt. Lett. 34, 1444 (2009).
- [29] N. Sridhar, R. Shahrokhshahi, A. J. Miller, B. Calkins, T. Gerrits, A. Lita, S. W. Nam, and O. Pfister, "Direct measurement of the Wigner function by photon-numberresolving detection," J. Opt. Soc. Am. B **31**, B34 (2014).
- [30] K. Laiho, K. N. Cassemiro, D. Gross, and C. Silberhorn, "Probing the Negative Wigner Function of a Pulsed Single Photon Point by Point," Phys. Rev. Lett. 105, 253603 (2010).
- [31] W. P. Grice and I. A. Walmsley, "Spectral information and distinguishability in type-II down-conversion with a broadband pump," Phys. Rev. A 56, 1627 (1997).
- [32] A. Christ and C. Silberhorn, "Limits on the deterministic creation of pure single-photon states using parametric down-conversion," Phys. Rev. A 85, 023829 (2012).
- [33] N. Gisin and R. Thew, "Quantum communication," Nature Photonics 1, 165 (2007).

- [34] J. F. Clauser and A. Shimony, "Bell's theorem. Experimental tests and implications," Rep. Prog. Phys. 41, 1881 (1978).
- [35] Z. Y. Ou and Y. J. Lu, "Cavity Enhanced Spontaneous Parametric Down-Conversion for the Prolongation of Correlation Time between Conjugate Photons," Phys. Rev. Lett. 83, 2556 (1999).
- [36] Y. Jeronimo-Moreno, S. Rodriguez-Benavides, and A. B. U'Ren, "Theory of cavity-enhanced spontaneous parametric downconversion," Laser Physics 20, 1221 (2010).
- [37] S. Virally, S. Lacroix, and N. Godbout, "Limits of heralded single-photon sources based on parametric photonpair generation," Phys. Rev. A 81, 013808 (2010).
- [38] M. Scholz, L. Koch, R. Ullmann, and O. Benson, "Singlemode operation of a high-brightness narrow-band singlephoton source," Appl. Phys. Lett. 94, 201105 (2009).
- [39] D. Höckel, L. Koch, and O. Benson, "Direct measurement of heralded single-photon statistics from a parametric down-conversion source," Phys. Rev. A 83, 013802 (2011).
- [40] X.-H. Bao, Y. Qian, J. Yang, H. Zhang, Z.-B. Chen, T. Yang, and J.-W. Pan, "Generation of Narrow-Band Polarization-Entangled Photon Pairs for Atomic Quantum Memories," Phys. Rev. Lett. 101, 190501 (2008).
- [41] C. E. Kuklewicz, E. Keskiner, F. N. C. Wong, and J. H. Shapiro, "A high-flux entanglement source based on a doubly resonant optical parametric amplifier," J. Opt. B: Quantum Semiclass. Opt. 4, S162 (2002).
- [42] R. W. P. Drever, J. L. Hall, F. V. Kowalski, J. Hough, G. M. Ford, A. J. Munley, and H. Ward, "Laser phase and frequency stabilization using an optical resonator," Appl. Phys. B **31**, 97 (1983).
- [43] S. Feng and O. Pfister, "Stable nondegenerate optical parametric oscillation at degenerate frequencies in Na:KTP," J. Opt. B: Quantum Semiclass. Opt. 5, 262 (2003).
- [44] S. Feng and O. Pfister, "Quantum interference of ultrastable twin optical beams," Phys. Rev. Lett. 92, 203601 (2004).
- [45] S. Feng and O. Pfister, "Realization of an ultrastable twin-beam source for continuous-variable entanglement of bright beams," in *Quantum Communication and Quantum Imaging*, SPIE Proceedings **5161**, 109 (SPIE, Washington, D.C., 2004).
- [46] A. E. Lita, A. J. Miller, and S. W. Nam, "Counting nearinfrared single-photons with 95% efficiency," Opt. Expr. 16, 3032 (2008).