Unsupervised Emergence of Egocentric Spatial Structure from Sensorimotor Prediction

Alban Laflaquière

AI Lab, SoftBank Robotics Europe Paris, France alaflaquiere@softbankrobotics.com

Michael Garcia Ortiz

AI Lab, SoftBank Robotics Europe Paris, France mgarciaortiz@softbankrobotics.com

Abstract

Despite its omnipresence in robotics application, the nature of spatial knowledge and the mechanisms that underlie its emergence in autonomous agents are still poorly understood. Recent theoretical works suggest that the Euclidean structure of space induces invariants in an agent's raw sensorimotor experience. We hypothesize that capturing these invariants is beneficial for sensorimotor prediction and that, under certain exploratory conditions, a motor representation capturing the structure of the external space should emerge as a byproduct of learning to predict future sensory experiences. We propose a simple sensorimotor predictive scheme, apply it to different agents and types of exploration, and evaluate the pertinence of these hypotheses. We show that a naive agent can capture the topology and metric regularity of its sensor's position in an egocentric spatial frame without any a priori knowledge, nor extraneous supervision.

1 Introduction

Current model-free Reinforcement Learning (RL) approaches have proven to be very successful at solving difficult problems, but seem to lack the ability to extrapolate and transfer already acquired knowledge to new circumstances [7, 33]. One way to overcome this limitation would be for learning agents to abstract from the data a model of the world that could support such extrapolation. For agents acting in the world, such an acquired model should include a concept of *space*, such that the spatial properties of the data they collect could be disentangled and extrapolated upon.

This problem naturally raises the question of the nature of space and how this abstract concept can be acquired. This question has already been addressed philosophically by great minds of the past [18, 36, 31], among which the approach proposed by H.Poincaré is of particular interest, as it naturally lends itself to a mathematical formulation and concrete experimentation. He was interested in understanding why we perceive ourselves as being immersed in a 3D and isotropic (Euclidean) space when our actual sensory experiences live in a multidimensional space of a different nature and structure (for instance, when the environment is projected on the flat heterogeneous surface of our retina). He suggested that the concept of space emerges via the discovery of compensable sensory changes that are generated by a change in the environment but can be canceled-out by a motor change. This *compensability* property applies specifically to *displacements* of objects in the environment and of the sensor, but not to non-spatial changes (object changing color, agent changing its camera aperture...). For instance, one can compensate the sensory change due to an object moving 1 meter away by moving 1 meter toward the object. Moreover, this compensability property is invariant to the content of the environment, as the displacement of an object can be compensated by the same motor change regardless of the type of the object. One can thus theoretically derive from the structure underlying these compensatory motor changes a notion of space abstracted from the specific sensory inputs that any given environment's content induces.

This philosophical stance has inspired recent theoretical works on the perception of space, and has in particular been coupled with the SensoriMotor Contingencies Theory (SMCT), a groundbreaking theory of perception that gives prominence to the role of motor information in the emergence of perceptive capabilities [32]. It led to theoretical results regarding the extraction of the dimension of space [23], the characterization of displacements as compensable sensory variations [38], the grounding of the concept of *point of view* in the motor space [24, 25], as well as the characterization of the metric structure of space via sensorimotor invariants [26]. These theoretical works suggest that an egocentric concept of space should emerge first, and that it could be grounded in the motor space as a way to economically capture the sensorimotor invariants that space induces. Our goal is thus to study how an unsupervised agent can build an internal representation of its sensor's egocentric spatial configuration akin to the (x, y, z) Euclidean description that would otherwise be provided by a hand-designed model. This implies capturing the topology and regular metric structure of the external space in which the sensor moves in a way that does not depend on the content of the environment. This basic egocentric representation would be a solid foundation for the development of richer spatial knowledge and reasoning (ex: navigation, localization...).

In this work, we cast the previous theoretical works in an unsupervised (self-supervised) Machine Learning frame. We further develop the formalization of space-induced sensorimotor invariants, and show that a representation capturing the topological and metric structure of space can emerge as a by-product of sensorimotor prediction. These results shed new light on the fundamental nature of spatial perception, and give some insight on the autonomous grounding of spatial knowledge in a naive agent's sensorimotor experience.

2 Related work

Only a quick overview of the large literature related to spatial representation learning is given here, leaving aside approaches where the spatial structure of the problem is largely hard-coded [6].

The problem is often conceptualized as the learning of grid or place cells, inspired by neuroscience [4]. Place cells have been built as a way to compress sensory information [2], or to improve sensorimotor and reward predictability [42, 37, 11]. Grid cells have been built as an intermediary representations in recurrent networks trained to predict an agent's position [3, 8]. Both place and grid cells have also been extracted by processing the internal state of a reservoir [1]. Representations akin to place cells and displacements have also been built from low-level sensorimotor interaction [21].

In RL, state representation learning is often used to solve spatial tasks (ex: navigation). Some noteworthy works build states based on physical priors [16], system controllability [40], action sequencing [5], or disentanglement of controllable factors in the data [39]. Many end-to-end approaches are also applied to spatial problems without explicitly building spatial representations [29, 17], although auxiliary tasks are sometimes used to induce spatial constraints during training [28].

A forward sensorimotor predictive model, or "world model", is learned in many methods to compress sensory inputs, improve policy optimization, or derive a curiosity-like reward [12, 9, 41, 34]. Such a model is also at the core of body schema learning approaches [15, 22]. Closer to this work, an explicit representation of displacements has been built in [10] by integrating motor sequences for sensory prediction.

Different flavors of Variational Auto-Encoders have been used to encode spatial factors of variation in a latent representation [13]; a work that more recently led to the definition of disentanglement of spatial factors as *invariants* in an agent's experience [14].

Finally, this work is in line with the theoretical developments of [35, 23–25, 38, 26, 27], which address the fundamental problem of space perception in the framework of the SMCT.

3 Problem setup

Let's consider an agent and an environment immersed in space. The agent has a fixed base, and is equipped with a sensor that it can move to explore its environment. It has only access to raw sensorimotor experiences, and has no a priori knowledge about the world and the external space.

Let $\mathbf{m} \in \mathbb{R}^{N_m}$ be the static configuration of its motors¹, referred to as *motor state*. Let $\mathbf{s} \in \mathbb{R}^{N_s}$ be the reading of its exteroceptive sensor, referred to as *sensory state*. Let $\epsilon \in \mathbb{R}^{N_\epsilon}$ be the state of the environment defining both its spatial and non-spatial properties. Finally, let $\mathbf{p} \in \mathbb{R}^{N_p}$ be the external position of the sensor in an egocentric frame of reference centered on the agent's base. This space of positions is assumed to be a typical Euclidean space with a regular topology and metric. Our goal is to build, from raw sensorimotor experiences (\mathbf{m}, \mathbf{s}) , an internal representation $\mathbf{h} \in \mathbb{R}^{N_h}$ which captures the topological and metric structure of \mathbb{R}^{N_p} .

Inspired by Poincaré's original insight and borrowing from the formalism of [35], we assume that the agent's sensorimotor experience can be modeled as a continuous mapping parametrized by the state of the environment: $\mathbf{s} = \phi_{\epsilon}(\mathbf{m})$. The mapping ϕ represents all the constraints that the unknown structure of the world imposes on the agent's experience. In particular, it incorporates the structure of the space in which the agent and the environment are immersed. It has been shown that this structure manifests itself as invariants in the sensorimotor experience [26]. We reformulate here these invariants in a more compact way, taking advantage of the continuity of the sensorimotor mapping ϕ . An intuitive description of them is given below, with a more complete mathematical derivation in Appendix A.

Topological invariants: The topology (and in particular the dimensionality) of \mathbb{R}^{N_p} is a priori different from the one of \mathbb{R}^{N_m} and \mathbb{R}^{N_s} . Yet, assuming no consistent sensory ambiguity between different sensor positions in the environments the agent explores, the sensory space experienced by the agent in each environment is a manifold, embedded in \mathbb{R}^{N_s} , which is homeomorphic to the space \mathbb{R}^{N_p} . Intuitively, this means that small displacements of the sensor are associated with small sensory changes, and vice versa, for any environmental state ϵ . From a motor perspective, this implies that motor changes associated with small sensory changes correspond to small external displacements:

$$\forall \epsilon, |\phi_{\epsilon}(\mathbf{m}_{t}) - \phi_{\epsilon}(\mathbf{m}_{t+1})| \ll \mu \Leftrightarrow |\mathbf{s}_{t} - \mathbf{s}_{t+1}| \ll \mu \Leftrightarrow |\mathbf{p}_{t} - \mathbf{p}_{t+1}| \ll \mu, \tag{1}$$

where |.| denotes a norm, and μ is a small value. The topology of \mathbb{R}^{N_p} is thus accessible via sensorimotor experiences, and constrains how different motor states get mapped to similar sensory states. In the particular case of a redundant motor system, the multiple \mathbf{m} which lead to the same sensor position \mathbf{p} all generate the same sensory states \mathbf{s} for any environmental state $\mathbf{\epsilon}$. The agent has thus access to the fact that the manifold of sensory states, and thus the space of sensor positions, is of lower dimension than the one of its motor space. Note that these relations are invariant to the environmental state $\mathbf{\epsilon}$.

We hypothesize that these *topological invariants* should be accessible to the agent under **condition I**: when exploring the world, the agent should experience *consistent* sensorimotor transitions $(\mathbf{m}_t, \mathbf{s}_t) \to (\mathbf{m}_{t+1}, \mathbf{s}_{t+1})$ such that the state of the environment ϵ stays unchanged during the transition.

Metric invariants: The metric of \mathbb{R}^{N_p} is a priori different from the metric of \mathbb{R}^{N_m} and \mathbb{R}^{N_s} . Yet, the metric regularity of the external space is accessible in the sensorimotor experience if the environment also undergoes displacements [26]. Indeed, let's consider two different sensory states \mathbf{s}_t and \mathbf{s}_{t+1} associated with two motor states \mathbf{m}_t and \mathbf{m}_{t+1} when the environment is in a first position ϵ . The same sensory states can be re-experienced with two different motor states $\mathbf{m}_{t'}$ and $\mathbf{m}_{t'+1}$ after the environment moved rigidly to a new position ϵ' . This is the *compensability* property of displacements coined by H.Poincaré. Thus, the consequence of the environment moving rigidly relatively to the agent's base is that equivalent displacements of the sensor in the external Euclidean space $\overrightarrow{\mathbf{p}_t\mathbf{p}_{t+1}} = \overrightarrow{\mathbf{p}_{t'}\mathbf{p}_{t'+1}}$ can generate the same sensory change $\mathbf{s}_t \to \mathbf{s}_{t+1}$ for different positions of the environment. In turn, the different motor changes $\mathbf{m}_t \to \mathbf{m}_{t+1}$ generating equivalent sensor displacements are associated with the same sensory changes for different positions of the environment. It ensues that (see Appendix A for the complete development):

$$\forall \epsilon, \epsilon', \begin{cases} |\phi_{\epsilon}(\mathbf{m}_{t}) - \phi_{\epsilon'}(\mathbf{m}_{t'})| \ll \mu \\ |\phi_{\epsilon}(\mathbf{m}_{t+1}) - \phi_{\epsilon'}(\mathbf{m}_{t'+1})| \ll \mu \end{cases} \Leftrightarrow |\mathbf{p}_{i'} - \mathbf{p}_{i} - \mathbf{p}_{j'} + \mathbf{p}_{j}| \ll \mu.$$
 (2)

These relations are once again invariant to the states ϵ and ϵ' , as long as $\epsilon \to \epsilon'$ corresponds to a global rigid displacement of the environment. The metric regularity of \mathbb{R}^{N_p} is thus accessible via sensorimotor experiences, and constrains how different motor changes get mapped to similar sensory changes, for different positions of the environment.

We hypothesize that these *metric invariants* should be accessible to the agent under **condition II**: the

 $^{^{1}}$ If the body is not controlled in position, m can be a proprioceptive reading of the body configuration.

agent should experience displacements of the environment $\epsilon \to \epsilon'$ in-between consistent sensorimotor transitions $(\mathbf{m}_t, \mathbf{s}_t) \to (\mathbf{m}_{t+1}, \mathbf{s}_{t+1})$ and $(\mathbf{m}_{t'}, \mathbf{s}_{t'}) \to (\mathbf{m}_{t'+1}, \mathbf{s}_{t'+1})$.

Space thus induces an underlying structure in the way motor states map to sensory states. Interestingly, the sensory component of this structure varies for different environments, but not the motor one: a single \mathbf{m} is always associated with the same egocentric position \mathbf{p} , regardless of the environmental state ϵ , while the associated \mathbf{s} changes with ϵ . A stable representation of \mathbf{p} can then be grounded in the motor space (as already argued in [25]), and shaped by sensory experiences which reveal this structure.

In this work, we hypothesize that capturing space-induced invariants is beneficial for sensorimotor prediction, as they can act as acquired priors over sensorimotor transitions no yet experienced. For instance, imagine two motor states \mathbf{m}_a and \mathbf{m}_b have always been associated with identical sensory states in the past. Then encoding them with the same representation $\mathbf{h}_a = \mathbf{h}_b$ can later help the agent extrapolate that if \mathbf{m}_a is associated with a previously unseen sensory state \mathbf{s}_a , then \mathbf{m}_b will also be. Therefore, we propose to train a neural network to perform sensorimotor prediction, and to analyze how it learns to encode motor states depending on the type of exploration that generates the sensorimotor data. We expect this learned representation to capture the topology of \mathbb{R}^{N_p} when condition I is fulfilled, and to capture its metric regularity when condition II is fulfilled, without extraneous constraint or supervision.

4 Experiments

Sensorimotor predictive network: We propose a simple neural network architecture to perform sensorimotor prediction. The network's objective is to predict the sensory outcome \mathbf{s}_{t+1} of a future motor state \mathbf{m}_{t+1} , given a current motor state \mathbf{m}_t and sensory state \mathbf{s}_t . Additionally, we want both motor states \mathbf{m}_t and \mathbf{m}_{t+1} to be encoded in the same representational space. As illustrated in Fig. 1, the network is thus made of two types of modules: i) Net_{enc}, a Multi-Layer Perceptron (MLP) taking a motor state \mathbf{m}_t as input, and outputting a motor representation \mathbf{h}_t of dimension N_h , and ii) Net_{pred}, a MLP taking as input the concatenation of a current representation \mathbf{h}_t , a future representation \mathbf{h}_{t+1} , and a current sensory state \mathbf{s}_t , and outputting a prediction for the future sensory state $\tilde{\mathbf{s}}_{t+1}$. The overall network connects a predictive module Net_{pred} to two siamese copies of a Net_{enc} module, ensuring that both \mathbf{m}_t and \mathbf{m}_{t+1} are encoded the same way. The loss function to minimize is the Mean Squared Error (MSE) between the sensory prediction and the ground truth:

Loss =
$$\frac{1}{K} \sum_{k=1}^{K} |\tilde{\mathbf{s}}_{t+1}^{(k)} - \mathbf{s}_{t+1}^{(k)}|^2,$$
 (3)

where K is the number of sensorimotor transitions collected by the agent. No extra component is added to the loss regarding the structure of the representation \mathbf{h} . Unless stated otherwise, the dimension N_h is arbitrarily set to 3 for the sake of visualization. A more thorough description of the network and training procedure is available in Appendix \mathbf{B} .

Analysis of the motor representation: We use two measures D_{topo} and D_{metric} to assess how much the structure of the representation h built by the network differs from the one of the sensor position p. The first corresponds to an estimation of the topological dissimilarity between a set in \mathbb{R}^{N_p} and the corresponding set in \mathbb{R}^{N_h} :

$$D_{topo} = \frac{1}{N^2} \sum_{i,j}^{N} \frac{\left| \mathbf{h}_i - \mathbf{h}_j \right|}{\max_{kl} \left(\left| \mathbf{h}_k - \mathbf{h}_l \right| \right)} \cdot \exp\left(\frac{-\alpha \cdot \left| \mathbf{p}_i - \mathbf{p}_j \right|}{\max_{kl} \left(\left| \mathbf{p}_k - \mathbf{p}_l \right| \right)} \right), \tag{4}$$

where |.| denotes the Euclidean norm, N is the number of samples in each set, and α is arbitrarily set to 50. This measure is large when close sensor positions $\mathbf p$ are encoded by distant motor representations $\mathbf h$, and small otherwise.

The second measure corresponds to an estimation of the metric dissimilarity between those same two sets. At this point, it is important to notice that the metric invariants described in Sec. 3 only imply relative distance constraints (see also [26]). Consequently, any representation $\bf h$ related to $\bf p$ via an affine transformation would respect these constraints². In order to properly assess if the two sets share

²An affine transformation preserves topology and distance ratios.

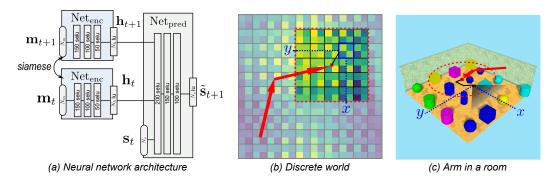


Figure 1: (a) The neural network architecture featuring two siamese instances of the Net_{enc} module, and a Net_{pred} module. (b-c) Illustrations of the Discrete world and Arm in a room simulations. The fixed base of the agent is represented by a red square. The working space reachable by the sensor is framed in dotted red. The current egocentric sensor position $\mathbf{p} = [x, y]$ in this frame is displayed in blue. The environment can translate relatively to the agent's base. It is equivalent to a displacement of the agent's base in a static environment, as illustrated by red arrows. (Best seen in color)

the same metric regularity, we first perform a linear regression of $\mathbf p$ on $\mathbf h$ to cancel out the potential affine transformation between the two. We denote $\mathbf h^{(p)}=A.\mathbf h+b$ the resulting projection of $\mathbf h$ in $\mathbb R^{N_p}$, where A and b are the optimal parameters of the linear regression. The second dissimilarity D_{metric} is then defined as:

$$D_{metric} = \frac{1}{N^2} \sum_{i,j}^{N} \frac{\left| \left| \mathbf{h}_i^{(p)} - \mathbf{h}_j^{(p)} \right| - \left| \mathbf{p}_i - \mathbf{p}_j \right| \right|}{\max_{kl} \left(\left| \mathbf{p}_k - \mathbf{p}_l \right| \right)}.$$
 (5)

This measure is large when the distance between two sensor positions \mathbf{p} differs from the distance between the two corresponding motor representations \mathbf{h} (after affine projection), and is small otherwise. It is equal to zero when there exists a perfect affine mapping between \mathbf{h} and \mathbf{p} ; in which case the two sets have equivalent metric regularities.

Note that in (4) and (5), distances are normalized by the largest distance in the corresponding space in order to avoid undesired scaling effects. In the following, the dissimilarities are computed on sets of **p** and corresponding **h** generated by sampling the motor space in a fixed and regular fashion (see Fig. 3). This ensures a rigorous comparison of their values between epochs and between runs.

Types of exploration: Three types of exploration of the environment are considered to test the hypotheses laid out in Sec. 3. They correspond to different ways to generate the sensorimotor transitions $(\mathbf{m}_t, \mathbf{s}_t) \to (\mathbf{m}_{t+1}, \mathbf{s}_{t+1})$ fed to the network during training:

Inconsistent transitions in a moving environment: The motor space is randomly sampled, and the environment randomly moves between t and t+1. Both conditions I and II are broken, as the agent explores a constantly moving environment, such that its sensorimotor transitions have no spatiotemporal consistency³. We refer to this type of exploration as **MEM** (Motor-Environment-Motor), in agreement with the order of changes for each transition.

Consistent transitions in a static environment: The motor space is sampled randomly, and the environment stays static. Condition I is fulfilled, as the agent experiences spatiotemporally consistent transitions in a static environment, but not condition II, as the environment does not move between transitions. We refer to this type of exploration as **MM** (Motor-Motor).

Consistent transitions in a moving environment: The motor space is randomly sampled, and the environment randomly moves after each transition (after t+1). Both conditions I and II are fulfilled, as the agent experiences spatiotemporally consistent transitions, and the environment moves between transitions. We refer to this type of exploration as **MME** (Motor-Motor-Environment).

Additional details on the sampling procedure are available in Appendix B. According to Sec. 3, we expect the sensorimotor data to contain no spatial invariants in the MEM case, topological invariants in the MM case, and both topological and metric invariants in the MME case.

³It is akin to the kind of data a passive and non-situated agent receives in typical machine learning settings.

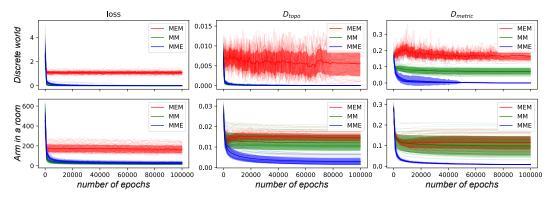


Figure 2: Evolution of the loss and the dissimilarity measures D_{topo} and D_{metric} during training for both setups, and for the three types of exploration. The displayed means and standard deviations are computed over 50 independent runs. (Best seen in color)

Agent-Environment setups: We simulate two different agent-environment setups: *Discrete world* and *Arm in a room*. The first one is a minimalist artificial setup designed to test our hypotheses in optimal conditions. It corresponds to a 2D grid-world environment that the agent can explore by generating 3D motor states which map, in a non-linear and redundant way, to 2D positions of the sensor in the grid (see Fig. 1(b)). For each position the agent receives a 4D sensory input that is designed to vary smoothly over the grid and to have no sensory ambiguity between different positions. The whole grid can translate with respect to the agent's base and acts as a torus to avoid any border effect

The second one is a more complex and realistic setup in which an three-segment arm equipped with a camera explores a 3D room filled with random objects (see Fig. 1(c)). The agent can move its camera in a horizontal plane (with a fixed orientation) by generating 3D motor states, and receives sensory inputs of size $768~(16\times16~\text{RGB pixels})$. The whole room can translate in 2D with respect to the agent's base, and the arm cannot move outside of the room.

A more complete description of the simulations is available in Appendix C.

5 Results

We evaluate the three types of exploration on the two experimental setups. Each simulation is run 50 times, with all random parameters drawn independently on each trial. During training, the measures D_{topo} and D_{metric} are evaluated on a fixed regular sampling of the motor space. Their evolution, as well as the evolution of the loss, are displayed in Fig. 2. Additionally, Fig. 3 shows the final representations $\bf h$ of the regular motor sampling, for one randomly selected trial of each simulation. The corresponding positions $\bf p$ and the projection $\bf h^{(p)}$ are displayed in the same space in order to visualize how much their metric structures differ.

Discrete world results: The results clearly show an impact of the type of exploration on the motor encoding built by the network. First of all, as expected, the loss is high in the MEM case because the constant movement of the environment prevents any accurate sensorimotor prediction. On the contrary, it is low in the MM and MME cases, as the consistency of transitions enables accurate sensorimotor prediction (upper-bounded by the expressivity power of the Net_{pred} module).

More interestingly, the topological dissimilarity D_{topo} has a significantly smaller value and variance in the MM and MME cases than in the MEM case. This seems to indicate that the MEM exploration leads to arbitrary representations, while the topologies of \mathbf{h} and \mathbf{p} are more similar when the agent can experience consistent sensorimotor transitions $(\mathbf{m}_t, \mathbf{s}_t) \to (\mathbf{m}_{t+1}, \mathbf{s}_{t+1})$ during which the environment does not move.

Similarly, the metric dissimilarity D_{metric} is high in the MEM case, average in the MM case, and low in the MME case. This intermediate value in the MM case is due to the fact that capturing the topology of $\bf p$ also indirectly reduces the metric dissimilarity. However, the very low value in the MME case seems to indicate that the metric of $\bf h$ displays a regularity which is similar to the one of $\bf p$. This regularity is thus captured only when the agent can experience movements of the environment

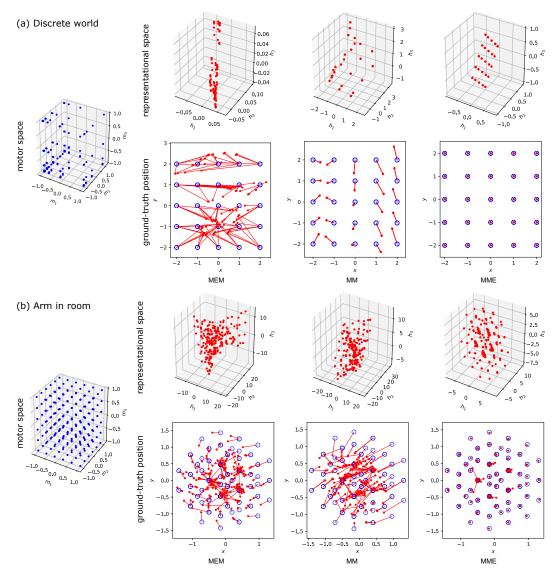


Figure 3: Visualization of the normalized regular motor sampling \mathbf{m} (blue dots), its representation \mathbf{h} in the representational space (red dots), and the corresponding ground truth position \mathbf{p} (blue circles) for the three types of exploration, and for both the Discrete world (a) and Arm in a room (b) setups. The linear regression $\mathbf{h}^{(p)}$ of the representations are also displayed in the space of positions. Lines have been added to visualize the distances between each $\mathbf{h}^{(p)}$ and its ground truth counterpart \mathbf{p} . In (a), the regular (but non-linear) 3D motor sampling generates a regular 2D grid of positions, where each position corresponds to 5 redundant motor states. In (b), the regular 3D motor sampling generates a star-shaped set of positions, where some positions, like the inner corners of the star, correspond to multiple motor states. (Best seen in color)

between consistent sensorimotor transitions.

This analysis is confirmed in Fig. 3 where \mathbf{h} and its affine projection $\mathbf{h}^{(p)}$ in \mathbb{R}^{N_p} display an arbitrary structure in the MEM case, a structure topologically equivalent to the one of \mathbf{p} in the MM case, and a structure topologically and metrically equivalent to the one of \mathbf{p} in the MME case.

Arm in a room results: The results in this more complex and realistic setup are globally similar to the previous one, which shows a consistency in the phenomenons we just described. However, two important differences can be pointed out.

The first is that, in the MEM case, D_{topo} and D_{metric} seem to decrease more than what would

be expected for an arbitrarily random representation \mathbf{h} . We argue that this phenomenon is due to a "border effect" induced by the walls of the room. Indeed, as the sensor's and environment's displacements are limited, each motor state \mathbf{m} is statistically associated with a different distribution of sensory states over the whole course of the exploration. For instance, a motor state corresponding to the arm extended to the right will never experience the sensory states corresponding to the sensor being at the far-left of the room, and inversely. As the sensory distribution associated with \mathbf{m} varies smoothly with \mathbf{p} , the agent can indirectly infer the topology of \mathbb{R}^{N_p} from it. We can indeed see in Fig. 3 that \mathbf{h} (or even better \mathbf{h}^p) tends to capture the topology of \mathbf{p} in the MEM case, although with less accuracy than in the MM and MEM cases. Note that this was not the case in the previous torus-like grid world as any motor state could be associated with any square of the grid over the course of the exploration.

The second difference is that D_{topo} is higher in the MM case than in the previous setup. After an empirical visualization of the environments and associated learned representations ${\bf h}$, we argue that this is due to potential sensory ambiguity. Indeed, the random room the agent explores can present ambiguities, such that very different positions of the sensor can be associated with very similar sensory inputs. When this happens, the representation ${\bf h}$ built by the network can arbitrarily encode the same way different motor states associated with these different positions. This leads to a representation manifold that is non-trivially twisted in \mathbb{R}^{N_h} (see Fig. 3(b)), and degrades the measure D_{topo} . Note that this sensory ambiguity is not an issue in the MME case anymore, as the movements of the environment help disambiguate these different motor states.

The same experiments have been run with a representational space of dimension $N_h=25$ and led to qualitatively similar results. This seems to indicate that the capture of the topological and metric invariants is insensitive to the dimension of h. A more detailed analysis of the different simulations results is available in Appendix D and E.

6 Conclusion

We addressed the problem of the unsupervised grounding of the concept of space in a naive agent's sensorimotor experience. Inspired by previous philosophical and theoretical work, we argue that such a notion should first emerge as a basic representation of the egocentric position of a sensor moving in space. We showed that the structure of the Euclidean space, in which the agent is immersed alongside its environment, induces sensorimotor invariants. They constrain the way motor states gets mapped to sensory inputs, independently from the actual content of the environment, and carry information about the topology and metric of the external space. This structure can potentially be extracted from the sensorimotor flow to build an internal representation of the sensor egocentric position, grounded in the motor space, and abstracted from the content of the environment and the specific sensory states it induces. We hypothesized that capturing space-induced invariants is beneficial for sensorimotor prediction. As a consequence, topological and metric invariants should naturally be captured by a network learning to perform sensorimotor prediction. We proposed such a network architecture, and designed different types of exploration of the environment such that topological and metric invariants were present or not in the resulting sensorimotor transitions fed to the network. We tested two different simulated agent-environment setups, and showed that when topological and metric invariants are present in the sensorimotor data, they get naturally captured in the internal motor representation built by the agent. So, when the agent can experience consistent sensorimotor transitions during which the environment does not change, the internal motor representation captures the topology of the external space in which its sensor is moving. Even more interestingly, when the agent can also experience displacements of the environment between its consistent sensorimotor transitions, the internal motor representation captures the metric regularity of this external space. These results thus suggest that the concept of an external Euclidean space, although still in its most basic form here, could emerge in a situated agent as a by-product of learning to predict its sensorimotor experience.

We hope this work can be a stepping stone for further extensions of the approach and the unsupervised acquisition of richer spatial knowledge. A first obvious step will be to extend the exploration to 3 translations and 3 rotations of the sensor in space. A second very important step will be to derive, from the current basic egocentric spatial representation, an allocentric representation in which the spatial configurations of external objects could also be characterized; a problem for which H.Poincaré also had some interesting intuitions.

References

- [1] Eric Antonelo and Benjamin Schrauwen. Towards autonomous self-localization of small mobile robots using reservoir computing and slow feature analysis. In *2009 IEEE International Conference on Systems, Man and Cybernetics*, pages 3818–3823. IEEE, 2009.
- [2] Angelo Arleo, Fabrizio Smeraldi, Stéphane Hug, and Wulfram Gerstner. Place cells and spatial navigation based on 2d visual feature extraction, path integration, and reinforcement learning. In *Advances in neural information processing systems*, pages 89–95, 2001.
- [3] Andrea Banino, Caswell Barry, Benigno Uria, Charles Blundell, Timothy Lillicrap, Piotr Mirowski, Alexander Pritzel, Martin J Chadwick, Thomas Degris, Joseph Modayil, et al. Vectorbased navigation using grid-like representations in artificial agents. *Nature*, 557(7705):429, 2018.
- [4] Phillip J Best, Aaron M White, and Ali Minai. Spatial processing in the brain: the activity of hippocampal place cells. *Annual review of neuroscience*, 24(1):459–486, 2001.
- [5] Michael Bowling, Ali Ghodsi, and Dana Wilkinson. Action respecting embedding. In *Proceedings of the 22nd international conference on Machine learning*, pages 65–72. ACM, 2005.
- [6] Cesar Cadena, Luca Carlone, Henry Carrillo, Yasir Latif, Davide Scaramuzza, José Neira, Ian Reid, and John J Leonard. Past, present, and future of simultaneous localization and mapping: Toward the robust-perception age. *IEEE Transactions on Robotics*, 32(6):1309–1332, 2016.
- [7] Karl Cobbe, Oleg Klimov, Chris Hesse, Taehoon Kim, and John Schulman. Quantifying generalization in reinforcement learning. *arXiv preprint arXiv:1812.02341*, 2018.
- [8] Christopher J Cueva and Xue-Xin Wei. Emergence of grid-like representations by training recurrent neural networks to perform spatial localization. arXiv preprint arXiv:1803.07770, 2018.
- [9] SM Ali Eslami, Danilo Jimenez Rezende, Frederic Besse, Fabio Viola, Ari S Morcos, Marta Garnelo, Avraham Ruderman, Andrei A Rusu, Ivo Danihelka, Karol Gregor, et al. Neural scene representation and rendering. *Science*, 360(6394):1204–1210, 2018.
- [10] Michael Garcia Ortiz and Alban Laflaquière. Learning representations of spatial displacement through sensorimotor prediction. *arXiv preprint arXiv:1805.06250*, 2018.
- [11] Nicholas J Gustafson and Nathaniel D Daw. Grid cells, place cells, and geodesic generalization for spatial reinforcement learning. *PLoS computational biology*, 7(10):e1002235, 2011.
- [12] David Ha and Jürgen Schmidhuber. World models. arXiv preprint arXiv:1803.10122, 2018.
- [13] Irina Higgins, Loic Matthey, Arka Pal, Christopher Burgess, Xavier Glorot, Matthew Botvinick, Shakir Mohamed, and Alexander Lerchner. beta-vae: Learning basic visual concepts with a constrained variational framework. 2016.
- [14] Irina Higgins, David Amos, David Pfau, Sebastien Racaniere, Loic Matthey, Danilo Rezende, and Alexander Lerchner. Towards a definition of disentangled representations. arXiv preprint arXiv:1812.02230, 2018.
- [15] Matej Hoffmann, Hugo Marques, Alejandro Arieta, Hidenobu Sumioka, Max Lungarella, and Rolf Pfeifer. Body schema in robotics: a review. *IEEE Transactions on Autonomous Mental Development*, 2(4):304–324, 2010.
- [16] Rico Jonschkowski and Oliver Brock. Learning state representations with robotic priors. *Autonomous Robots*, 39(3):407–428, 2015.
- [17] Gregory Kahn, Adam Villaflor, Bosen Ding, Pieter Abbeel, and Sergey Levine. Self-supervised deep reinforcement learning with generalized computation graphs for robot navigation. *arXiv* preprint arXiv:1709.10489, 2017.
- [18] Immanuel Kant. Kritik der reinen Vernunft. PUF, 1781.

- [19] Diederik P Kingma and Jimmy Ba. Adam: A method for stochastic optimization. arXiv preprint arXiv:1412.6980, 2014.
- [20] Günter Klambauer, Thomas Unterthiner, Andreas Mayr, and Sepp Hochreiter. Self-normalizing neural networks. In *Advances in Neural Information Processing Systems*, pages 971–980, 2017.
- [21] Benjamin Kuipers. The spatial semantic hierarchy. Artificial intelligence, 119(1-2):191–233, 2000.
- [22] Robert Kwiatkowski and Hod Lipson. Task-agnostic self-modeling machines. *Sci. Robot.*, 4: eaau9354, 2019.
- [23] Alban Laflaquiere, Sylvain Argentieri, Olivia Breysse, Stéphane Genet, and Bruno Gas. A non-linear approach to space dimension perception by a naive agent. In *Intelligent Robots and Systems (IROS)*, 2012 IEEE/RSJ International Conference on, pages 3253–3259. IEEE, 2012.
- [24] Alban Laflaquiere, Alexander V Terekhov, Bruno Gas, and J Kevin O'Regan. Learning an internal representation of the end-effector configuration space. In *Intelligent Robots and Systems* (IROS), 2013 IEEE/RSJ International Conference on, pages 1230–1235. IEEE, 2013.
- [25] Alban Laflaquière, J Kevin O'Regan, Sylvain Argentieri, Bruno Gas, and Alexander V Terekhov. Learning agent's spatial configuration from sensorimotor invariants. *Robotics and Autonomous Systems*, 71:49–59, 2015.
- [26] Alban Laflaquière, J Kevin O'Regan, Bruno Gas, and Alexander Terekhov. Discovering space-grounding spatial topology and metric regularity in a naive agent's sensorimotor experience. Neural Networks, 2018.
- [27] Valentin Marcel, Sylvain Argentieri, and Bruno Gas. Where do i move my sensors? emergence of an internal representation from the sensorimotor flow.
- [28] Piotr Mirowski, Razvan Pascanu, Fabio Viola, Hubert Soyer, Andrew J Ballard, Andrea Banino, Misha Denil, Ross Goroshin, Laurent Sifre, Koray Kavukcuoglu, et al. Learning to navigate in complex environments. *arXiv preprint arXiv:1611.03673*, 2016.
- [29] Volodymyr Mnih, Koray Kavukcuoglu, David Silver, Alex Graves, Ioannis Antonoglou, Daan Wierstra, and Martin Riedmiller. Playing atari with deep reinforcement learning. *arXiv preprint arXiv:1312.5602*, 2013.
- [30] Vinod Nair and Geoffrey E Hinton. Rectified linear units improve restricted boltzmann machines. In *Proceedings of the 27th international conference on machine learning (ICML-10)*, pages 807–814, 2010.
- [31] Jean Nicod. La géométrie dans le monde sensible. Presses universitaires de France, 1924.
- [32] J Kevin O'Regan and Alva Noë. A sensorimotor account of vision and visual consciousness. *Behavioral and brain sciences*, 24(5):939–973, 2001.
- [33] Charles Packer, Katelyn Gao, Jernej Kos, Philipp Krähenbühl, Vladlen Koltun, and Dawn Song. Assessing generalization in deep reinforcement learning. arXiv preprint arXiv:1810.12282, 2018.
- [34] Deepak Pathak, Pulkit Agrawal, Alexei A Efros, and Trevor Darrell. Curiosity-driven exploration by self-supervised prediction. In *International Conference on Machine Learning (ICML)*, volume 2017, 2017.
- [35] David Philipona, J Kevin O'Regan, and J-P Nadal. Is there something out there? inferring space from sensorimotor dependencies. *Neural computation*, 15(9):2029–2049, 2003.
- [36] Henri Poincaré. L'espace et la géométrie. Revue de métaphysique et de morale, 3(6):631–646, 1895.
- [37] Kimberly L Stachenfeld, Matthew M Botvinick, and Samuel J Gershman. The hippocampus as a predictive map. *Nature neuroscience*, 20(11):1643, 2017.

- [38] Alexander V Terekhov and J Kevin O'Regan. Space as an invention of active agents. *Frontiers in Robotics and AI*, 3:4, 2016.
- [39] Valentin Thomas, Jules Pondard, Emmanuel Bengio, Marc Sarfati, Philippe Beaudoin, Marie-Jean Meurs, Joelle Pineau, Doina Precup, and Yoshua Bengio. Independently controllable features. *arXiv preprint arXiv:1708.01289*, 2017.
- [40] Manuel Watter, Jost Springenberg, Joschka Boedecker, and Martin Riedmiller. Embed to control: A locally linear latent dynamics model for control from raw images. In *Advances in neural information processing systems*, pages 2746–2754, 2015.
- [41] Greg Wayne, Chia-Chun Hung, David Amos, Mehdi Mirza, Arun Ahuja, Agnieszka Grabska-Barwinska, Jack Rae, Piotr Mirowski, Joel Z Leibo, Adam Santoro, et al. Unsupervised predictive memory in a goal-directed agent. *arXiv preprint arXiv:1803.10760*, 2018.
- [42] Daniel Weiller, Robert Märtin, Sven Dähne, Andreas K Engel, and Peter König. Involving motor capabilities in the formation of sensory space representations. *PloS one*, 5(4):e10377, 2010.

A Mathematical formalism

A.1 Sensorimotor interaction

We consider the sensorimotor interaction between an agent and its environment immersed in an Euclidean space. The agent has a base with a fixed position in space, and is equipped with an exteroceptive sensor that it can move in space thanks to its motors. These motors are supposed to be controlled in position, which means that each motor state corresponds to a fixed posture of the agent, and thus to a fixed position of the sensor in space. The environment itself can move in a rigid fashion, independently from the agent.

Note that, from a sensorimotor perspective, a displacement of the environment relative to the (fixed) agent's base is equivalent to a movement of the agent's base relative to the (fixed) environment. This equivalence is behind the concept of *compensability* introduced by Poincaré to characterize spatial interactions [36]. Considering that the agent moves its base relative to a static environment sounds like a more natural description, as we rarely experience rigid displacements of the whole environment around us. However we favor the first description in this work, as a way to follow Poincaré's original insight and to better emphasize the interaction between motor changes and environmental changes in the mathematical formalism.

A.2 Variables and mappings

We denote \mathbf{m} the agent's motor state, which corresponds to a static posture of its body, and \mathcal{M} the set of all \mathbf{m} . We denote \mathbf{p} the egocentric position of the sensor relative to the agent's base, and \mathcal{P} the set of all \mathbf{p} . We denote ϵ the state of the environment, which describes both its spatial and non-spatial properties, and \mathcal{E} the set of all ϵ . Finally, we denote \mathbf{s} the agent's sensory state, which corresponds to an instantaneous reading of the sensor's output without transient phase, and \mathcal{E} the set of all \mathbf{s} .

The different relations between these variables are illustrated in Fig.4. Each motor state \mathbf{m} is associated with a sensor position \mathbf{p} via a forward mapping denoted f:

$$f: \mathcal{M} \to \mathcal{P}$$

$$\mathbf{m} \mapsto f(\mathbf{m}) = \mathbf{p}.$$
(6)

Similarly, each pair (\mathbf{p}, ϵ) of sensor position and environmental state is associated with a sensory state s via a sensory mapping denoted g:

$$g: \mathcal{P} \times \mathcal{E} \to \mathcal{S}$$

$$\mathbf{p}, \epsilon \mapsto g(\mathbf{p}, \epsilon) = \mathbf{s}.$$
(7)

Due to the inherent properties of space, the sensory mapping g has the following invariance property:

$$\forall \delta, \mathbf{p}, \epsilon, \ g(\mathbf{p}, \epsilon + \delta) = g(\mathbf{p} - \delta, \epsilon), \tag{8}$$

where δ represents a rigid displacement of either the whole environment or of the sensor. In other words, from a sensory perspective, a displacement of the environment is equivalent to an opposite displacement of the sensor.

In this work, we consider that the agent is naive. It only has direct access to the motor states it produces and to the related sensory states it receives: (\mathbf{m}, \mathbf{s}) . It does not have a priori information about f, g, or ϵ . From a sensorimotor perspective, the overall composite mapping $g \circ f$ can thus be re-expressed as a sensorimotor mapping ϕ_{ϵ} :

$$\mathbf{s} = g(f(\mathbf{m}), \epsilon) = \phi_{\epsilon}(\mathbf{m}), \tag{9}$$

where ϵ is treated as a parameter of the unknown mapping ϕ to emphasize that the agent has no information about both ϕ and ϵ (see Fig. 4).

A.3 Hypotheses

Taking inspiration from the differential geometry-based formalism introduced in [35], we assume that $\mathcal{M} \subset \mathbb{R}^{N_m}$, $\mathcal{S} \subset \mathbb{R}^{N_s}$, $\mathcal{P} \subset \mathbb{R}^{N_p}$, and $\mathcal{E} \subset \mathbb{R}^{N_\epsilon}$ are manifolds embedded in their respective finite vector spaces. The variables \mathbf{m} , \mathbf{s} , \mathbf{p} , ϵ can thus be expressed as real-valued vectors. Additionally, we posit that \mathcal{M} and \mathcal{P} are convex bounded Euclidean subspaces of their respective dimensions, to take

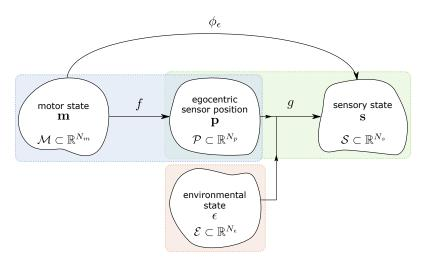


Figure 4: Illustration of the variables and mappings involved in the formalism. (Best seen in color)

into account that the agent has a limited body and thus a limited working space in which it can move its sensor.

Moreover, we make the strong assumption that the mappings f,g (and consequently ϕ) are continuous, which means that an infinitesimally small change in their input leads to an infinitesimally small change in their output. Without any loss of generality, we assume that f is surjective, in order to accommodate for redundant motor systems for which multiple motor states \mathbf{m} can be associated with the same sensor position \mathbf{p} . Finally, for convenience, let g_{ϵ} denote the sensory mapping associated with a fixed environmental state ϵ :

$$\forall \epsilon, g_{\epsilon} : \mathcal{P} \to \mathcal{S}$$

$$\mathbf{p} \mapsto g_{\epsilon}(\mathbf{p}) = g(\mathbf{p}, \epsilon) = \mathbf{s}.$$
(10)

In any environment, we assume that there is no sensory ambiguity between two different sensor positions. Formally, the mapping g_{ϵ} is thus assumed to be bijective⁴ for all ϵ :

$$\forall \epsilon, \mathbf{s}, \exists ! \mathbf{p} \text{ such that: } g_{\epsilon}(\mathbf{p}) = \mathbf{s},$$
 (11)

making it a homeomorphism between \mathcal{P} and \mathcal{S} , as it is also continuous. This means that, for a given state ϵ of the environment, each position of the sensor \mathbf{p} is associated with a unique sensory state \mathbf{s} , and vice versa. This hypothesis is expected to hold if the sensor is rich enough and if the environment does not present symmetries. This apparently strong constraint of the model turns out to be relatively weak in practice. Indeed, thanks to the statistical machine learning approach used in this work, this non-ambiguity assumption has to hold statistically over all environmental states. In other words, it is sufficient that two sensor positions lead to different sensory states for at least *some* environmental states ϵ , but not necessarily all of them. In strongly unfavorable scenarios, one could also consider extending the model by integrating sensorimotor experiences in time to avoid ambiguities.

A.4 Sensorimotor invariants:

The manifold of sensor positions \mathcal{P} has a priori a different topology and metric than the motor manifold \mathcal{M} . For instance, in the case of a redundant motor system, a single sensor position $\mathbf{p} \in \mathcal{P}$ is associated with a subset of dimension greater than 0 in \mathcal{M} . As a consequence, the dimension of \mathcal{P} is lower than the one of \mathcal{M} and their topologies differ. Similarly, the same change (same direction and amplitude) of sensor position in the external space is a priori associated with different motor changes (different directions and amplitudes), depending on the starting sensor position (and vice versa). The metrics of \mathcal{P} and \mathcal{M} thus differ in a non-linear way.

Yet, it has been shown in [26] that the topology and metric of \mathcal{P} induce invariants in the sensorimotor experiences of the agent. Here, we rigorously reformulate these invariants, and extend them to small neighborhood by taking advantage of the assumption of continuity of ϕ .

⁴Note that this assumption would not hold for g, as suggested by Eq. (8).

Given the previously stated properties of the mappings, we can generally write, for any rigid displacement δ , that:

$$\forall \epsilon, \epsilon' = \epsilon + \delta, \quad \mathbf{s}_{i} = \mathbf{s}_{i'}$$

$$(9) \Leftrightarrow \phi_{\epsilon}(\mathbf{m}_{i}) = \phi_{\epsilon'}(\mathbf{m}_{i'})$$

$$(9) \Leftrightarrow g(f(\mathbf{m}_{i}), \epsilon) = g(f(\mathbf{m}_{i'}), \epsilon')$$

$$(6) \Leftrightarrow g(\mathbf{p}_{i}, \epsilon) = g(\mathbf{p}_{i'}, \epsilon + \delta)$$

$$(8) \Leftrightarrow g(\mathbf{p}_{i}, \epsilon) = g(\mathbf{p}_{i'} - \delta, \epsilon)$$

$$(10) \Leftrightarrow g_{\epsilon}(\mathbf{p}_{i}) = g_{\epsilon}(\mathbf{p}_{i'} - \delta)$$

$$(11) \Leftrightarrow \mathbf{p}_{i} = \mathbf{p}_{i'} - \delta.$$

If both sensorimotor experiences $(\mathbf{m_i}, \mathbf{s_i})$ and $(\mathbf{m_{i'}}, \mathbf{s_{i'}})$ are collected in the same environmental state ϵ , then $\delta = 0$ and we have:

$$\forall \epsilon, \ \mathbf{s}_i = \mathbf{s}_{i'} \Leftrightarrow \phi_{\epsilon}(\mathbf{m}_i) = \phi_{\epsilon}(\mathbf{m}_{i'}) \Leftrightarrow \mathbf{p}_i = \mathbf{p}_{i'}. \tag{13}$$

This relation is invariant to the environmental state ϵ . Through the sensory experiences collected when exploring environments, the agent can thus discover that different motor states are associated with the same external sensor position. The necessary condition for such a discovery is that the agent can explore more than one sensorimotor pair $(\mathbf{m_i}, \mathbf{s_i})$ for any environmental state ϵ .

If we now consider not two but four sensorimotor pairs such that two of them $\{(\mathbf{m_i}, \mathbf{s_i}), (\mathbf{m_j}, \mathbf{s_j})\}$ are collected in a first environmental state ϵ , and the two others $\{(\mathbf{m_{i'}}, \mathbf{s_{i'}}), (\mathbf{m_{j'}}, \mathbf{s_{j'}})\}$ are collected in a second environmental state ϵ' , we can write:

$$\forall \epsilon, \epsilon' = \epsilon + \delta, \begin{cases} \mathbf{s}_{i} = \mathbf{s}_{i'} \\ \mathbf{s}_{j} = \mathbf{s}_{j'} \end{cases}$$

$$(9) \Leftrightarrow \begin{cases} \phi_{\epsilon}(\mathbf{m}_{i}) = \phi_{\epsilon'}(\mathbf{m}_{i'}) \\ \phi_{\epsilon}(\mathbf{m}_{j}) = \phi_{\epsilon'}(\mathbf{m}_{j'}) \end{cases}$$

$$(12) \Leftrightarrow \begin{cases} \mathbf{p}_{i} = \mathbf{p}_{i'} - \delta \\ \mathbf{p}_{j} = \mathbf{p}_{j'} - \delta \end{cases}$$

$$\Leftrightarrow \begin{cases} \mathbf{p}_{i'} - \mathbf{p}_{i} = \mathbf{p}_{j'} - \mathbf{p}_{j} \\ \mathbf{p}_{i'} - \mathbf{p}_{j'} = \mathbf{p}_{i} - \mathbf{p}_{j}. \end{cases}$$

$$\Leftrightarrow \mathbf{p}_{i'} - \mathbf{p}_{i} = \mathbf{p}_{j'} - \mathbf{p}_{j}$$

$$\Leftrightarrow \mathbf{p}_{i'} - \mathbf{p}_{i} = \mathbf{p}_{j'} - \mathbf{p}_{j}$$

These relations are once again invariant to the environmental states ϵ and ϵ' , as long as δ corresponds to a rigid displacement in space. Through the sensory experience collected when exploring environments that can move, the agent can thus discover that different motor changes are associated with equivalent external displacements of the sensor. To be precise, $\mathbf{m}_i \to \mathbf{m}_{i'}$ and $\mathbf{m}_j \to \mathbf{m}_{j'}$ are associated with the same external displacement $\overline{\mathbf{p}_j \mathbf{p}_{i'}} = \overline{\mathbf{p}_j \mathbf{p}_{j'}}$, and $\mathbf{m}_j \to \mathbf{m}_i$ and $\mathbf{m}_{j'} \to \mathbf{m}_{i'}$ are associated with the same external displacement $\overline{\mathbf{p}_j \mathbf{p}_i} = \overline{\mathbf{p}_{j'} \mathbf{p}_{i'}}$. The necessary condition for such a discovery is that the agent explores more than one sensorimotor pair $(\mathbf{m}_i, \mathbf{s}_i)$ in more than one environmental state ϵ .

Finally, let's re-express equations (13) and (14) as follows:

$$\forall \epsilon, |\phi_{\epsilon}(\mathbf{m}_{i}) - \phi_{\epsilon}(\mathbf{m}_{i'})| = 0 \Leftrightarrow |\mathbf{p}_{i} - \mathbf{p}_{i'}| = 0, \tag{15}$$

$$\forall \epsilon, \epsilon' = \epsilon + \delta, \begin{cases} |\phi_{\epsilon}(\mathbf{m}_{i}) - \phi_{\epsilon'}(\mathbf{m}_{i'})| = 0\\ |\phi_{\epsilon}(\mathbf{m}_{j}) - \phi_{\epsilon'}(\mathbf{m}_{j'})| = 0 \end{cases}$$

$$\Leftrightarrow |\mathbf{p}_{i'} - \mathbf{p}_{i} - \mathbf{p}_{j'} + \mathbf{p}_{j}| = 0,$$
(16)

where |.| denotes a norm, and let's take advantage of the continuity of the mappings f, g, and ϕ , to generalize them to local neighborhoods:

$$\forall \epsilon, \ |\phi_{\epsilon}(\mathbf{m}_{i}) - \phi_{\epsilon}(\mathbf{m}_{i'})| \ll \mu \Leftrightarrow |\mathbf{p}_{i} - \mathbf{p}_{i'}| \ll \mu, \tag{17}$$

$$\forall \epsilon, \epsilon' = \epsilon + \delta, \begin{cases} |\phi_{\epsilon}(\mathbf{m}_{i}) - \phi_{\epsilon'}(\mathbf{m}_{i'})| \ll \mu \\ |\phi_{\epsilon}(\mathbf{m}_{j}) - \phi_{\epsilon'}(\mathbf{m}_{j'})| \ll \mu \end{cases}$$

$$\Leftrightarrow |\mathbf{p}_{i'} - \mathbf{p}_{i} - \mathbf{p}_{j'} + \mathbf{p}_{j}| \ll \mu,$$
(18)

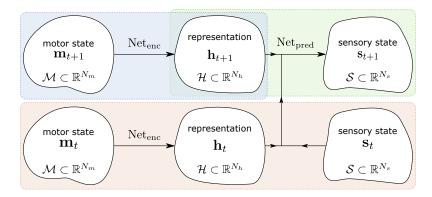


Figure 5: Illustration of the variables processed by the neural architecture. (Best seen in color)

where μ is a small value.

Due to their nature, we refer to the invariants of Equation (17) as *topological invariants*, and the ones of Equation (18) as *metric invariants*.

B Neural network architecture and training

B.1 Neural network

We propose a simple neural network architecture to perform sensorimotor prediction. It is composed of two types of module: Net_{enc} and Net_{pres}.

The Net_{enc} module projects a motor state \mathbf{m}_t onto a representation \mathbf{h}_t of dimension N_h . It consists of a fully connected Multi-Layer Perceptron (MLP) with three hidden layers of respective sizes (150, 100, 50) with SeLu activation functions [20], and a final output layer of size N_h with linear activation functions. This last layer corresponds to the space \mathbb{R}^{N_h} in which the motor representation are analyzed in this work.

The Net_{pred} module takes as input the concatenation $(\mathbf{h}_t, \mathbf{h}_{t+1}, \mathbf{s}_t)$ of a current motor representation, a future motor representation, and a current sensory state, and outputs a prediction $\tilde{\mathbf{s}}_{t+1}$ of the future sensory state \mathbf{s}_{t+1} . It consists of a fully connected MLP with three hidden layers of respective sizes (200, 150, 100) with SeLu activation functions, and a final output layer of size N_s with linear activation functions.

The overall network architecture connects the predictive module Net_{pred} to two siamese copies of the Net_{enc} module, ensuring that both motor states \mathbf{m}_t and \mathbf{m}_{t+1} are consistently encoded using the same mapping. Note that the simulations have also be run with ReLu units [30] in place of the SeLu units and produced qualitatively identical results.

As illustrated in Fig. 5, a parallel can be drawn between the network illustrated in Fig.1 and the sensorimotor mapping illustrated in Fig. 4. Indeed, one can relate Net_{enc} to the forward mapping f, and Net_{pred} to the sensory mapping g. However, as ϵ is not directly accessible to the agent, its counterpart in the network corresponds to the current sensorimotor pair (where \mathbf{m}_t is encoded as \mathbf{h}_t). As we assume the sensorimotor experience to be unambiguous, the sensorimotor experience $(\mathbf{m}_t, \mathbf{s}_t)$ indirectly carries information about the state of the environment ϵ .

Note that in agreement with the hypothesis of Sec. A and the fact that Net_{enc} instantiates a continuous mapping, the set $\mathcal{H} \subset \mathbb{R}^{N_h}$ of all representations \mathbf{h} is also assumed to be a manifold.

B.2 Loss minimization

The unsupervised (or self-supervised) objective of the network is to minimize the MSE loss:

Loss =
$$\frac{1}{K} \sum_{k=1}^{K} |\tilde{\mathbf{s}}_{t+1}^{(k)} - \mathbf{s}_{t+1}^{(k)}|^2$$
,

where k denotes a sample index, K is the number of samples in the training dataset, and |.| denotes the Euclidean norm. No particular component is added to the loss function regarding the structure of

the representation h built by the network. The loss is minimized using the ADAM optimizer [19], with a learning rate linearly decreasing from 10^{-3} to 10^{-5} in 8×10^4 epochs, and a mini-batch size of 100 sensorimotor transitions. The optimization is stopped after 10^5 epochs (a single mini-batch is fed to the network at each epoch).

B.3 Training data

The training data are generated by having the simulated agent explore its environment and collect sensorimotor transitions $(\mathbf{m}_t, \mathbf{s}_t) \to (\mathbf{m}_{t+1}, \mathbf{s}_{t+1})$. A total of 150000 transitions are collected for each simulation by randomly sampling pairs $(\mathbf{m}_t, \mathbf{m}_{t+1})$ in the motor space (uniform distribution) and collecting the corresponding sensory inputs. Depending on the type of exploration, the environment also translates during the data collection, instantaneously changing its position in the horizontal plane relative to the agent's base:

MEM case: for each transition, the environment translates between the collection of $(\mathbf{m}_t, \mathbf{s}_t)$ and $(\mathbf{m}_{t+1}, \mathbf{s}_{t+1})$. This ensures that the sensorimotor experiences collected by the agent do not fulfill condition I, and a fortiori condition II.

MM case: the environment never translates and keeps its initial position during the collection of all sensorimotor transitions. This ensures that the sensorimotor experiences collected by the agent fulfill condition I, but not condition II.

MME case: for reach transition, the environment translates after the collection of both $(\mathbf{m}_t, \mathbf{s}_t)$ and $(\mathbf{m}_{t+1}, \mathbf{s}_{t+1})$. This ensures that the sensorimotor experiences collected by the agent fulfill conditions I and II.

Before being fed to the network, the whole dataset collected this way is normalized such that each motor and sensory component spans [-1,1] over the whole dataset (performed independently for each simulation). For each training epoch, 100 quadruplets $(\mathbf{m}_t, \mathbf{s}_t, \mathbf{m}_{t+1}, \mathbf{s}_{t+1})$ are randomly drawn in the dataset to form a mini-batch.

B.4 Remarks

The overall neural network architecture and training procedure have been kept simple. No particular heuristics have been added to improve convergence, generalization, or any other property of the network such as sparsity. Similarly, the architecture's meta-parameters have not been optimized beyond simply checking that the network was expressive enough to approximate the expected mappings. The same size of Net_{enc} and Net_{pred} have for instance been used in both simulations, even if the sensorimotor mapping is significantly more complex in the Arm in a room simulation than in the Discrete world simulation. Moreover, the network's generalization capacity has not been evaluated. This is because the prime goal of this work is not to optimize a neural network to efficiently solve a task, but rather to study if spatial invariants are captured as a byproduct of sensorimotor prediction, without the need for additional priors.

The code to generate the sensorimotor data, train the neural network, and analyze the motor representation is available at https://github.com/alaflaquiere/learn-spatial-structure.

C Simulations

Two different agent-environment systems are simulated to generate sensorimotor experiences:

Discrete world: This corresponds to an artificial setup designed to optimally evaluate the impact of the experience of sensorimotor invariants on the motor representation built by the network (no sensory ambiguity, continuous sensorimotor mapping, no border effect).

The environment consists in a grid world of size 10×10 . Each square of the grid is associated with a sensory state s of dimension $N_s=4$ that a sensor can capture. This sensory state is set to vary smoothly with the position (r,c) of the square in the grid. To ensure such a smoothness, each component s_i of the sensory state $\mathbf{s}=[s_1,s_2,s_3,s_4]$ is defined as a sum of random periodic functions varying with respect to r or c:

$$s_i = \sum_{k=1}^{3} \frac{1}{\lambda_{1,k}^i} \cos\left(2\pi \left(\lfloor \lambda_{1,k}^i \rfloor \frac{r}{10} + \lambda_{2,k}^i\right)\right) + \frac{1}{\lambda_{3,k}^i} \cos\left(2\pi \left(\lfloor \lambda_{1,k}^i \rfloor \frac{c}{10} + \lambda_{4,k}^i\right)\right), \tag{19}$$




Figure 6: Examples of sensory states receives by the agent in the Arm in a room simulation. The spatial and RGB structure of each image is discarded before being fed to the network by flattening its 16×16 3 values into a simple vector of length 768. (Best seen in color)

where all λ parameters are randomly drawn in [-2, 2], and $\lfloor . \rfloor$ denotes the rounding operation necessary to ensure that the frequency of the function is a multiple of the size of the grid.

The agent's base (invisible for the sensor) can be placed in any square of the grid. The agent has a sensor that it can move in a working space of size 5×5 centered on its base. In each square, the sensor receives the corresponding sensory state s. To change its sensor position, the agent generates motor states $\mathbf{m} = [m_1, m_2, m_3]$ of dimension $N_m = 3$. Each motor state \mathbf{m} is associated with an egocentric position \mathbf{p} of the sensor in the working space in the following way:

$$\mathbf{p} = 4 \times \left[\sqrt[3]{m_1}, \sqrt[3]{m_2}\right] - 2,\tag{20}$$

where each m_i lives in [0, 1]. This arbitrary forward mapping is purposefully made non-linear and redundant, as m_3 does not affect the sensor position. Because of this non-linearity and the discrete nature of the grid world, the agent can only sample its motor space in a non-linear fashion (see Fig. 7). Note that this forward mapping is artificial, and we did not define any actual physical body to instantiate it.

Finally, the environment can translate rigidly with respect to the agent's base, effectively moving the working space in the whole grid. The amplitude of this translation is drawn uniformly in [-10, 10] for both its horizontal and vertical components. The whole grid world is set to act as a torus, which means that the sensor appears on the other side of the grid displayed in Fig. 1 when the working space extends beyond its limits.

Arm in a room: This corresponds to a more complex and realistic setup in which an arm explores a 3D room. The environment is similar to the one proposed in [9]. The room is of size 7×7 units, has walls, and is filled with 16 random simple geometric objects. The textures and colors of the walls/floor and objects is picked randomly at the beginning of the simulation. The objects are distributed along a regular grid, but disturbed with an additional small displacement drawn in $U(-0.3, 0.3)^2$ in order to add some randomness.

The agent is a three-segment arm moving in the horizontal plane at a height of 1.6 units. It is equipped with a RGB camera of resolution 16×16 at its end, orientated with a downward tilt of 0.62 rad, and generating a sensory state s of dimension $N_s=16\times 16\times 3=768$. Note that due to its orientation, the sensor can see the objects in the room but not the arm segments (see Fig. 6). The three arm segments are each of length 0.5 unit. Their respective relative orientation are controlled in $[-\pi,\pi]$ radians by three independent components of the motor state ${\bf m}$ of dimension $N_m=3$. The effective working space of the agent is thus a horizontal disk of diameter 3 units. During the arm movements, the orientation of the sensor is kept fixed.

Finally, the environment can translate rigidly with respect to the arm's base with a maximal horizontal and vertical range of [-1.75, 1.75], where a translation of [0,0] corresponds to the room being centered on the agent's base. The cumulative effect of the agent's movements and the environment's movements is such that the sensor never moves outside the walls of the room.

D Detailed results analysis

The results of Fig. 2 and Fig. 3 are here analyzed in more details.

D.1 Discrete world

MEM exploration: One can see in Fig. 2 that the loss stays relatively high during the whole training. This is due to the fact that it is impossible to accurately predict the future sensory input \mathbf{s}_{t+1}

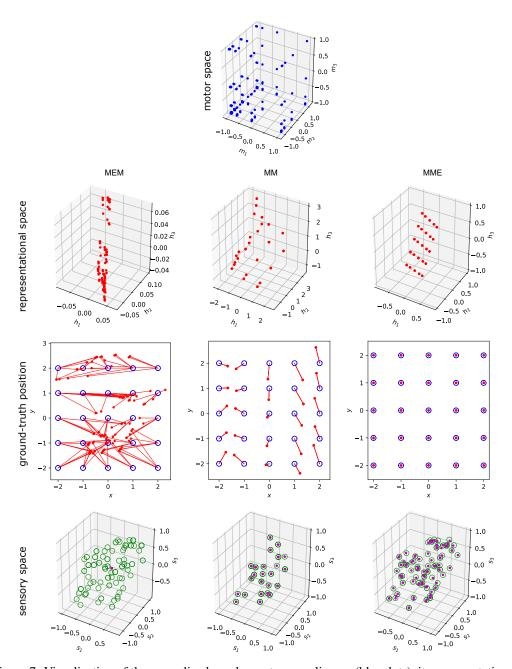


Figure 7: Visualization of the normalized regular motor sampling \mathbf{m} (blue dots), its representation \mathbf{h} in the representational space (red dots), and the corresponding ground truth position \mathbf{p} (blue circles) for the three types of exploration in the Discrete world simulation. The affine projection $\mathbf{h}^{(p)}$ of the representations are also displayed in the space of positions. Lines have been added to visualize the distances between each $\mathbf{h}^{(p)}$ and its ground truth counterpart \mathbf{p} . Finally, the predicted sensory states $\tilde{\mathbf{s}}_{t+1}$ (magenta dots) outputted by the network are displayed in the 3 first dimensions of the sensory space, alongside the ground-truth sensory states (green circles). (Best seen in color)

as the environment is always moving between t and t + 1. As a consequence, the network learns to output the average sensory state which minimizes the MSE (see the sensory space in Fig. 7).

The topological dissimilarity D_{topo} also stays at a relatively high value during training, and displays an important standard deviation. For each run, D_{topo} varies greatly during the whole training, although it tends to stabilize after 8×10^4 epochs, when the learning rate reaches its minimum value.

This behavior seems to indicate that the topology of \mathbf{h} differs from the one of \mathbf{p} , and that the network tends to build an arbitrary motor representation. This is confirmed in Fig. 7, where both \mathbf{h} and its affine projection $\mathbf{h}^{(p)}$ in the space of positions display an arbitrary topology compared to the one of the ground-truth \mathbf{p} .

The metric dissimilarity D_{metric} also stays at a relatively high value during training, and displays an important standard deviation. Once again, D_{metric} varies greatly for each run, but stabilizes a bit after 8×10^4 epochs. Just like for the topology, this seems to indicate that the metric of h differs from the one of p, which is confirmed in Fig. 7.

MM exploration: One can see in Fig. 2 that the loss quickly converges to very small values. It is expected, as a static environment ensures that the network can easily learn to map the motor states to their corresponding sensory states. This is confirmed in Fig. 7 where the future sensory states appear to be accurately predicted.

The topological dissimilarity D_{topo} also quickly converges to very small values. This seems to indicate that the topology of ${\bf h}$ is similar to the one of ${\bf p}$. This is confirmed in Fig. 7, where one can see that all motor states associated with the same sensor position are encoded with the same representation, and that the global topology of the manifold of representations is equivalent to the one of the ground-truth position. The manifold of motor encoding is thus practically of dimension 2, when the motor space is actually of dimension 3.

The metric dissimilarity D_{metric} converges to an average value, between 0 and its value in the MEM case. Its standard deviation is also significant. This seems to indicate that the metric of ${\bf h}$ differs from the one of ${\bf p}$, which is confirmed in Fig. 7. This lower value of D_{metric} compared to the MEM case is however due to the fact that capturing the topology of ${\bf p}$ in ${\bf h}$ necessarily implies that the metric difference between the two will be lower than compared to a random projection.

MME exploration: Just like in the MM case, the loss quickly converges to very small values as the consistency of the sensorimotor transitions ensures that the network can predict the future sensory state based on the current sensorimotor pair. This is once again confirmed in Fig. 7 where the future sensory states are accurately predicted by the network.

The topological dissimilarity D_{topo} also quickly converges to very small values. This seems to indicate that the topology of ${\bf h}$ is similar to the one of ${\bf p}$. This is confirmed in Fig. 7, where one can see that all motor states associated with the same sensor position are encoded with the same representation, and that the global topology of the manifold of representations is equivalent to the one of the ground-truth position.

Finally, the metric dissimilarity D_{metric} converges to a very small value, with a very small standard deviation. This seems to indicate that the metric of \mathbf{h} is similar to the one of \mathbf{p} , which is confirmed in Fig. 7. In particular, we can see that $\mathbf{h}^{(p)}$ perfectly aligns with the grid of ground-truth positions. Thus there exists a simple affine transformation between the motor representation built by the network and the external position of the sensor.

D.2 Arm in a room

The analysis done for the Discrete world also globally applies to the Arm in a room simulation. We thus only focus on the differences here.

Expressivity of Net_{pred}: The sensorimotor mapping to learn is significantly more complex in the Arm in a room simulation, and the sensory space is of significantly higher dimension. As a consequence the neural network, and in particular the Net_{pred} module, is not expressive enough to perfectly predict future sensory states, even in cases when it should be theoretically possible (MM and MME cases). This results in the loss and its standard deviation being of greater amplitude than in the Discrete world simulation. This phenomenon is also illustrated in Fig. 8, as one can see in the sensory space that the predictions outputted by the network do not perfectly match the ground-truth in the MM and MME cases.

Note that this lack of expressivity could be seen as a shortcoming of our evaluation. But on the contrary we consider it as a highlight, as it shows that the motor representation tends to capture

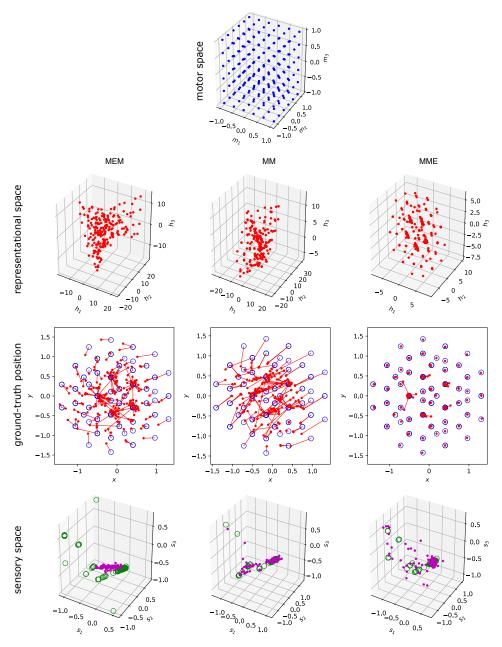


Figure 8: Visualization of the normalized regular motor sampling \mathbf{m} (blue dots), its representation \mathbf{h} in the representational space (red dots), and the corresponding ground truth position \mathbf{p} (blue circles) for the three types of exploration in the Arm in a room simulation. The affine projection $\mathbf{h}^{(p)}$ of the representations are also displayed in the space of positions. Lines have been added to visualize the distances between each $\mathbf{h}^{(p)}$ and its ground truth counterpart \mathbf{p} . Finally, the predicted sensory states $\tilde{\mathbf{s}}_{t+1}$ (magenta dots) outputted by the network are displayed in the 3 first dimensions of the sensory space, alongside the ground-truth sensory states (green circles). (Best seen in color)

topological and metric invariants even when the overall performance of the sensorimotor prediction is limited.

Limited exploration: An important difference between the Discrete world and Arm in a room simulations is that the exploration is limited in the latter. Indeed, in the former, the amplitude of environmental translations coupled with the fact that the grid world acts as a torus ensures that any

motor state can be associated with the sensor being in any square of the grid. As a consequence, all motor states are statistically associated with the same distribution of sensory states over the whole environment. On the contrary, in the Arm in a room simulation, the environment is limited by walls. As a consequence, each motor state only covers a sub-part of the environment when the latter moves. For instance, a motor state corresponding to the arm being extended to the left means that the sensor will never experience the sensory states on the far right of the room. Thus each motor state is associated with a slightly different sensory distribution when the environment moves. It is thus possible for the network to infer an approximation of the topology of p which helps to reduce the MSE. This can be seen in Fig. 8 as the motor representation tends to capture the topology of p in the MEM case. This effect is also visible in the sensory space as one can see that in this simulation, the network does not simply output the same average sensory state for all motor states. Instead, each motor state is associated with the average sensory state over the slightly different sensory distribution is its associated with.

The limited exploration thus impacts the measures D_{topo} and D_{metric} in the MEM case. They are lower than what could be expected if we simply extrapolated from the results of the previous simulation.

Ambiguous environments: The third difference is that the 3D room environments can present some sensory ambiguities: very different sensor positions can be associated with very similar sensory states. As a consequence, the sensory manifold associated with the manifold of positions can be twisted in a non-trivial way in the sensory space. In case of perfect ambiguity between two (or more) positions, the topology of the manifold even changes locally. This perturbs the learning of the motor representation when the environment is static (MM case), and leads to D_{topo} measures greater than what could be expected if we simply extrapolated from the results of the previous simulation. Note however that this sensory ambiguity is not a problem in the MEM case, as the movements of the environment ensure that the different sensor positions which are ambiguous for a given environment position are associated with different sensory distributions over the whole exploration.

Non-flat representations: The final difference is the one that leads to the standard deviation of D_{topo} being more important than expected in the MME case. As can be observed in Fig 9, it sometimes happens in the MME case that the manifold of h appears slightly spread in the 3D representational space instead of approximating a 2D flat manifold. Yet, the affine projection of h in the space of p properly aligns with the ground-truth positions. This phenomenon is due to the way a neural network processes data. Indeed the representation h is fed to a fully connected layer where each neuron performs a linear projection of h before passing it through its activation function. As a consequence, the network has two equivalent options to respect the sensory invariants induced by the MME exploration: i) flatten (to 2D) the manifold in the 3D representational space, or ii) tune the weights to the next fully connected layer such that all neurons perform projections which take into account only two dimensions in the representational space. In both cases, the input received by the predictive module Netenc is equivalent. This also explains why even a non-flat manifold of h still matches the ground-truth position, as the linear regression correspond to a projection of the same nature as the one implemented by the connections to the next layer. The effect of such a phenomenon can also be seen in Fig. 2, as it explains why D_{topo} shows a significant standard deviation in the MME case.

E Additional experiments

E.1 Representational space of higher dimension

The main results were obtained with a representational space \mathbb{R}^{N_h} of dimension $N_h=3$ to facilitate visualization. The same exact experiments were also run with a representational space of dimension $N_h=25$. The results, presented in Fig. 10, are qualitatively equivalent to the ones described previously⁵. This seems to indicate that the dimension of the representational space has no influence on the way space-induced invariants are captured in h.

⁵The higher dimension also implies an even bigger effect of the potential twist of the sensory manifold and of the spread of the representation in more than 2 dimensions (see Sec D.2).

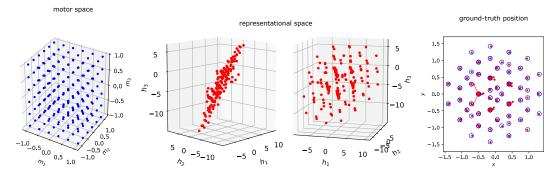


Figure 9: Visualization of the normalized regular motor sampling \mathbf{m} (blue dots), its representation \mathbf{h} in the representational space (red dots), and the corresponding ground truth position \mathbf{p} (blue circles) for an Arm in a room simulation and an MME exploration. The affine projections $\mathbf{h}^{(\mathbf{p})}$ are also displayed in the space of positions. In this trial, the manifold of \mathbf{h} slightly spread along a third dimension in the representational space. (Best seen in color)

E.2 Intrinsic stochasticity of the training

Due to the stochasticity of the training procedure (network initialization, mini-batches selection), the learning curves display some intrinsic variability, even when trained on a fixed dataset. We estimated this variability and display in Fig. 11 the average and standard deviation associated with 50 independent runs trained on the same dataset, for each simulation.

Compared to Fig. 2, one can see that the resulting standard deviations are very similar. This seems to indicate that most of the variability observed in the results is due to the intrinsic variability of the training procedure, rather than to the datasets on which the networks are trained.

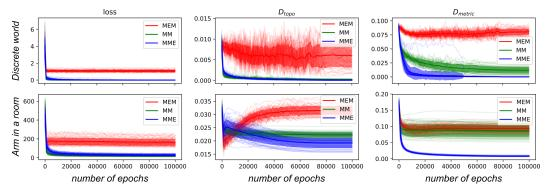


Figure 10: Evolution of the loss and the dissimilarity measures D_{topo} and D_{metric} during training for both setups, for the three types of exploration, and with $N_h=25$ instead of 3. The displayed means and standard deviations are computed over 50 independent runs. (Best seen in color)

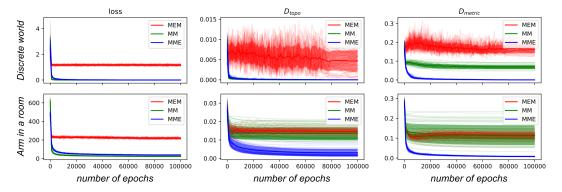


Figure 11: Evolution of the loss and the dissimilarity measures D_{topo} and D_{metric} during training for both setups, for the three types of exploration, and with $N_h=3$. The displayed means and standard deviations are computed over 50 independent runs trained on a single dataset for each simulation. (Best seen in color)