Exploiting Uncertainty of Loss Landscape for Stochastic Optimization

Vineeth S. Bhaskara Department of Computer Science University of Toronto bhaskara@cs.toronto.edu Sneha Desai Department of Computer Science University of Toronto sdesai@cs.toronto.edu

Abstract

We introduce novel variants of momentum by incorporating the variance of the stochastic loss function. The variance characterizes the confidence or uncertainty of the local features of the averaged loss surface across the i.i.d. subsets of the training data defined by the mini-batches. We show two applications of the gradient of the variance of the loss function. First, as a bias to the conventional momentum update to encourage conformity of the local features of the loss function (e.g. local minima) across mini-batches to improve generalization and the cumulative training progress made per epoch. Second, as an alternative direction for "exploration" in the parameter space, especially, for non-convex objectives, that exploits both the optimistic and pessimistic views of the loss function in the face of uncertainty. We also introduce a novel data-driven stochastic regularization technique through the parameter update rule that is model-agnostic and compatible with arbitrary architectures. We further establish connections to probability distributions over loss functions and the REINFORCE policy gradient update with baseline in RL. Finally, we incorporate the new variants of momentum proposed into Adam, and empirically show that our methods improve the rate of convergence of training based on our experiments on the MNIST and CIFAR-10 datasets.

1 Introduction

Training deep neural networks by stochastic gradient descent has been highly successful in solving several important tasks in vision (He et al., 2016), language (Child et al., 2019), and Reinforcement Learning (RL) (Silver et al., 2017). Predominantly, the training procedure for modern deep neural networks involves some variation of vanilla stochastic gradient descent (SGD), where updates to the parameters are based on the gradient computed over the current mini-batch's loss function.

The mini-batch gradient is a noisy unbiased estimator of the full-gradient. A widely used method to stabilize the mini-batch gradient is momentum, where parameter updates are based on an exponentially weighted average of the previous mini-batch gradients, thus "smoothing" out the oscillations in the updates (Goh, 2017). This improves training speed and convergence significantly (Sutskever et al., 2013), and has remained an essential component of modern optimization algorithms such as Adam and AdaMax (Kingma & Ba, 2014). In Section 3, we present an alternative perspective on why momentum (with the bias-correction term) works by showing that it approximates the full-gradient under certain assumptions and an exponential probability distribution.

In this paper, we propose exploiting the gradient of the second moment (or the "variance-gradient") of the stochastic loss function across mini-batches to quantify the uncertainty or error of the gradient

Code for our optimizers and experiments is publicly available at https://github.com/bsvineethiitg/adams.

of the first moment estimate (or the momentum) in approximating the full-gradient. The variancegradient points along directions of the loss surface where the local features either conform or disagree the most across mini-batches.

In Section 4, we introduce *MomentumUCB*, a biased version of the momentum method that encourages updates along regions of the loss surface that locally conform across mini-batches in addition to the objective of minimizing the expected loss. In Section 5, we introduce *MomentumCB* and *MomentumS* that are biased and unbiased versions of the momentum, respectively, and exploit both the optimistic and pessimistic views of the loss surface in the face of uncertainty.

2 Related work

Previous work such as SAG (Roux et al., 2012), SAGA (Defazio et al., 2014) and SVRG (Johnson & Zhang, 2013) propose accelerating SGD through variance reduction of the mini-batch gradient by introducing a baseline for the gradient that is computed every *m* steps.

Unlike the above work, our paper focuses on variance reduction of the underlying stochastic loss function rather than dealing directly with the variance of the gradient. Similar to SAG and SVRG, we introduce *MomentumUCB*, a biased estimator that has an additional variance minimization objective. We also empirically show that instead of maximizing or minimizing the variance of the stochastic loss objective throughout the optimization, exploration in the parameter space by alternating between optimistic and pessimistic views of the loss landscape accelerates training and provides an unbiased estimate of the full-gradient.

Similar to SAGA, we introduce *MomentumS* that is an unbiased estimator. In contrast to SAG, SAGA and SVRG, our variants of momentum introduced in the paper are computationally similar in cost to SGD with conventional momentum.

3 Momentum as an approximation to the full-gradient

Full-gradient Consider the "full-loss" function $\mathcal{L}(\theta)$ under the parameters θ over the entire training dataset. Let the integer index $i \in [0, M - 1]$ denote i^{th} mini-batch out of a total of M mini-batches

of the training dataset. Then one may write the full-batch loss function as $\mathcal{L}(\boldsymbol{\theta}) = \mathbb{E}_{\mathcal{P}(i)} \left[\mathcal{L}^{(i)}(\boldsymbol{\theta}) \right]$

under $\mathcal{P}(i) = \frac{1}{M}$. Therefore, the full-gradient at time step t with parameters θ_{t-1} , may be explicitly written as:

$$\boldsymbol{\nabla}_{\boldsymbol{\theta}} \mathcal{L}(\boldsymbol{\theta}_{t-1}) = \mathbb{E}_{\mathcal{P}(i)} \left[\boldsymbol{\nabla}_{\boldsymbol{\theta}} \mathcal{L}^{(i)}(\boldsymbol{\theta}_{t-1}) \right] = \frac{1}{M} \left[\boldsymbol{\nabla}_{\boldsymbol{\theta}} \mathcal{L}^{(0)}(\boldsymbol{\theta}_{t-1}) + \dots + \boldsymbol{\nabla}_{\boldsymbol{\theta}} \mathcal{L}^{(M-1)}(\boldsymbol{\theta}_{t-1}) \right].$$
(1)

SGD with momentum and bias-correction term Consider stochastic gradient descent with momentum and bias-correction term in Algorithm (1). At time step t (with the current mini-batch labeled by i), one may unroll the recurrence for m_t as

$$\boldsymbol{m}_{t} = (1-\beta) \cdot \boldsymbol{g}_{t} + (1-\beta) \beta \cdot \boldsymbol{g}_{t-1} + (1-\beta) \beta^{2} \cdot \boldsymbol{g}_{t-2} + \dots + (1-\beta) \beta^{t-1} \cdot \boldsymbol{g}_{1}$$
(2)

$$= (1-\beta) \cdot \boldsymbol{\nabla}_{\boldsymbol{\theta}} \mathcal{L}^{(i)}(\boldsymbol{\theta}_{t-1}) + \dots + (1-\beta) \beta^{t-1} \cdot \boldsymbol{\nabla}_{\boldsymbol{\theta}} \mathcal{L}^{(i-t+1)}(\boldsymbol{\theta}_0).$$
(3)

Note that the operations on index *i* are all done in modulo *M* so that the indices still represent one of the *M* mini-batches. In Algorithm (1), m_t corresponds to an *exponentially weighted sum* (at timescale β) of the previous gradients across the mini-batches. The *exponentially weighted average*, \widehat{m}_t , is obtained by dividing m_t by the sum of the exponential weights $\sum_{j=0}^{j=t-1} (1-\beta)\beta^j$, which precisely gives the term $(1-\beta^t)$ that is referred to as the "bias-correction term" in Adam (Kingma & Ba, 2014). Therefore, $\widehat{m}_t = m_t/(1-\beta^t)$ is the exponentially weighted average of the gradients across the mini-batches at time step *t*. Writing \widehat{m}_t explicitly, we have

$$\widehat{\boldsymbol{m}}_{t} = \frac{1}{\{(1-\beta^{t})/(1-\beta)\}} \left[\boldsymbol{\nabla}_{\boldsymbol{\theta}} \mathcal{L}^{(i)}(\boldsymbol{\theta}_{t-1}) + \beta \cdot \boldsymbol{\nabla}_{\boldsymbol{\theta}} \mathcal{L}^{(i-1)}(\boldsymbol{\theta}_{t-2}) + \dots + \beta^{t-1} \cdot \boldsymbol{\nabla}_{\boldsymbol{\theta}} \mathcal{L}^{(i-t+1)}(\boldsymbol{\theta}_{0}) \right]$$
(4)

Compare Eq. (4) with the full-gradient in Eq. (1). Since one may not computationally afford to evaluate the network at the current parameters θ_{t-1} for each mini-batch to get the full-gradient at

Algorithm 1 SGD with Momentum and Bias-Correction term. All operations on vectors are elementwise. Default settings used are $\beta = 0.9$. Vectors are indicated in bold.

Require: α : Stepsize **Require:** $\beta \in [0, 1)$: Exponential decay rate for momentum **Require:** $\mathcal{L}(\theta)$: Stochastic scalar loss objective function with parameters θ **Require:** θ_0 : Initial parameter vector $\mathbf{m}_0 \leftarrow \mathbf{0}$ (Initialize 1st moment vector of the mean loss gradient) $t \leftarrow 0$ (Initialize timestep) while θ_t not converged **do** $t \leftarrow t + 1$ $i \leftarrow (t-1) \mod(M)$ (Mini-batch index $i \in [0, M-1]$) $q_t \leftarrow \nabla_{\theta} \mathcal{L}^{(i)}(\theta_{t-1})$ (Get gradients w.r.t stochastic objective at timestep t and mini-batch i) $\widetilde{\boldsymbol{m}}_t \leftarrow \widetilde{\boldsymbol{\beta}} \cdot \boldsymbol{m}_{t-1} + (1-\beta) \cdot \boldsymbol{g}_t$ $\widehat{\boldsymbol{m}}_t \leftarrow \boldsymbol{m}_t / (1-\beta^t)$ (Bias-correction term) $\boldsymbol{\theta}_t \leftarrow \boldsymbol{\theta}_{t-1} - \alpha \cdot \widehat{\boldsymbol{m}}_t$ (Update parameters) end while return θ_t (Resulting parameters)

time step t, momentum compromises to using an approximation for the full-gradient noting that $\theta_{t-1} \approx \theta_{t-2}$ when the learning rate α is sufficiently small. An exponential decay weight proportional to β^p is considered for the gradient at parameters θ_{t-1-p} as the approximation $\theta_{t-1} \approx \theta_{t-1-p}$ becomes less reasonable as p gets larger. This can be noted by explicitly rewriting Eq. (4) as an expectation under an exponentially weighted probability distribution $\mathcal{P}_{\beta}(p|t)$ at a given time step t (defined below) as follows:

$$\widehat{\boldsymbol{m}}_{t} = \mathbb{E}_{\mathcal{P}_{\beta}(p|t)} \left[\boldsymbol{\nabla}_{\boldsymbol{\theta}} \mathcal{L}^{(i)}(\boldsymbol{\theta}_{t-1-p}) \middle| t, \ p \in [0, \ t-1], \ i \equiv (t-1-p) \ \mathrm{mod}(M) \right], \ \mathrm{where}$$
(5)

Ξ.

$$\mathcal{P}_{\beta}(p|t) = \frac{\beta^p}{\{(1-\beta^t)/(1-\beta)\}}. \text{ (Also note that } \sum_{p=0}^{p-r-1} \mathcal{P}_{\beta}(p|t) = \frac{\sum_{p=0}^{p-r-1} \beta^p}{\{(1-\beta^t)/(1-\beta)\}} = 1.)$$

Thus, \widehat{m}_t can be viewed as an approximation to the full-gradient $\nabla_{\theta} \mathcal{L}(\theta_{t-1})$ at time step t, minibatch index $i = (t-1) \mod(M)$, and parameters θ_{t-1} .

With this analogy in place, we approximate the gradient of the variance of the mini-batch loss function ("variance-gradient") under the exponentially weighted probability distribution defined above to derive an update rule similar to momentum.

4 MomentumUCB: Biasing momentum along low variance regions of the loss landscape

Consider the loss objective that accounts the variance of the loss function to bias the updates along the regions of the landscape that conform across the mini-batches up to an extent determined by the "confidence hyperparameter" η as follows:

$$\mathcal{L}^{UCB}(\boldsymbol{\theta}) = \mathbb{E}_{i} \left[\mathcal{L}^{(i)}(\boldsymbol{\theta}) \right] + \eta \cdot \sqrt{\operatorname{Var}_{i} \left[\mathcal{L}^{(i)}(\boldsymbol{\theta}) \right]}, \tag{6}$$

where the subscript i corresponds to a probability distribution over the mini-batches and $\eta > 0$. The above loss objective is similar in form to the Upper Confidence Bound (UCB) acquisition function in Bayesian optimization that is maximized to balance exploration with exploitation.

The additional variance-minimization objective encourages generalization by providing an incentive for performing equally well on individual i.i.d. subsets of the training data (defined by the minibatches) separately to keep the variance of the loss lower.

Figure (1) illustrates the resultant optimization landscape in 1D, as an example, for the cases of $\eta > 0$ (pessimism) and $\eta > 0$ (optimism) in the face of uncertainty.

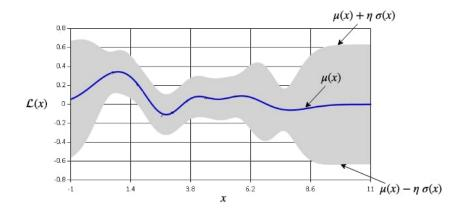


Figure 1: Using uncertainty to either choose an optimistic loss surface that has a lower loss than the mean surface or a pessimistic loss surface that has a higher loss by $|\eta|$ standard deviations.

Considering the gradient of $\mathcal{L}^{UCB}(\boldsymbol{\theta})$ in Eq. (6), one has:

$$\nabla_{\boldsymbol{\theta}} \mathcal{L}^{UCB}(\boldsymbol{\theta}) = \mathbb{E}_{i} \left[\nabla_{\boldsymbol{\theta}} \mathcal{L}^{(i)}(\boldsymbol{\theta}) \right] + \eta \cdot \nabla_{\boldsymbol{\theta}} \sqrt{\operatorname{Var}_{i} \left[\mathcal{L}^{(i)}(\boldsymbol{\theta}) \right]}$$
(7)
$$= \mathbb{E}_{i} \left[\nabla_{\boldsymbol{\theta}} \mathcal{L}^{(i)}(\boldsymbol{\theta}) \right] + \frac{\eta}{\sigma_{l}} \cdot \left\{ \mathbb{E}_{i} \left[\mathcal{L}^{(i)}(\boldsymbol{\theta}) \cdot \nabla_{\boldsymbol{\theta}} \mathcal{L}^{(i)}(\boldsymbol{\theta}) \right] - \mu_{l} \cdot \mathbb{E}_{i} \left[\nabla_{\boldsymbol{\theta}} \mathcal{L}^{(i)}(\boldsymbol{\theta}) \right] \right\}$$
(8)

$$=\mathbb{E}_{i}\left[\left(1+\eta \ \frac{\mathcal{L}^{(i)}(\boldsymbol{\theta})-\mu_{l}}{\sigma_{l}}\right)\cdot\boldsymbol{\nabla}_{\boldsymbol{\theta}}\mathcal{L}^{(i)}(\boldsymbol{\theta})\right],\tag{9}$$

where $\sigma_l^2 = \operatorname{Var}_i[\mathcal{L}^{(i)}(\boldsymbol{\theta})] = \mathbb{E}_i\left[\left(\mathcal{L}^{(i)}(\boldsymbol{\theta})\right)^2\right] - \left(\mathbb{E}_i\left[\mathcal{L}^{(i)}(\boldsymbol{\theta})\right]\right)^2$, and $\mu_l = \mathbb{E}_i\left[\mathcal{L}^{(i)}(\boldsymbol{\theta})\right]$.

We infer the update rule for computing $\nabla_{\theta} \mathcal{L}^{UCB}(\theta)$ by approximating the expectation in Eq. (9) under the exponentially weighted probability distribution $\mathcal{P}_{\beta}(p|t)$. We refer to the resultant update rule as *MomentumUCB* to distinguish it from the conventional momentum update.

AdamUCB: Adam with MomentumUCB Considering the stochastic gradient at time step t to be $g_t = \nabla_{\theta} \mathcal{L}^{(i)}(\theta_{t-1})$, one may write the traditional Adam update concisely as $\delta \theta_{\text{Adam}} = \frac{\langle g_t \rangle_{\beta_1}}{\sqrt{\langle g_t^2 \rangle_{\beta_2}}}$, where β s are the time scales, and $\langle \cdot \rangle_{\beta}$ denotes $\mathbb{E}_{\mathcal{P}_{\beta}}[\cdot]$ under the exponentially decaying probability distribution.

We introduce AdamUCB in Algorithm (2) that implements MomentumUCB (Eq. (9)) in the parameter update rule as follows

$$\delta \boldsymbol{\theta}_{\text{AdamUCB}} = \frac{\left\langle \left(1 + \eta \, \frac{l_t - \mu_l}{\sigma_l}\right) \boldsymbol{g}_t \right\rangle_{\beta_1}}{\sqrt{\left\langle \left(1 + \eta \, \frac{l_t - \mu_l}{\sigma_l}\right)^2 \boldsymbol{g}_t^2 \right\rangle_{\beta_2}}} = \frac{\left\langle \left[\sigma_l + \eta \cdot (l_t - \mu_l)\right] \boldsymbol{g}_t \right\rangle_{\beta_1}}{\sqrt{\left\langle \left[\sigma_l + \eta \cdot (l_t - \mu_l)\right]^2 \boldsymbol{g}_t^2 \right\rangle_{\beta_2}}},\tag{10}$$

where $l_t = \mathcal{L}^{(i)}(\boldsymbol{\theta}_{t-1})$ is the mini-batch loss at the current time step t, $\{\mu_l, \sigma_l\}$ are the mean and the standard deviation of mini-batch losses up to time step t-1, respectively, and η is the confidence hyperparameter.

4.1 Connections to policy gradient with baseline in reinforcement learning

Consider a typical setting of a RL problem with $r(\tau)$ representing the cumulative reward for a roll out τ . The goal is to maximize the expected return, $R = \mathbb{E}_{P(\tau)}[r(\tau)]$, where $P(\tau)$ represents the probability of the roll out τ that depends both on the policy and the dynamics of the environment.

Algorithm 2 AdamUCB: Upper Confidence Bounded Adam, our proposed algorithm for stochastic optimization. All operations on vectors are element-wise. η is the confidence hyperparameter. Defaults for β_1 , β_2 and ϵ are 0.9, 0.999, 10^{-8} respectively (same as Adam). Vectors are indicated in bold. (Using $\eta = 0$ restores the original Adam update.)

Require: α : Stepsize

Require: $\beta_1, \beta_2 \in [0, 1)$: Exponential decay rates for moment estimates **Require:** η : Exploration or the upper confidence parameter ($\eta > 0$) **Require:** $\mathcal{L}(\theta)$: Stochastic scalar loss objective function with parameters θ **Require:** θ_0 : Initial parameter vector $\mathbf{m}_0 \leftarrow \mathbf{0}$ (Initialize UCB weighted 1st moment gradient vector) $v_0 \leftarrow 0$ (Initialize UCB weighted $2^{\rm nd}$ moment gradient vector) $r_0 \leftarrow 0$ (Initialize 1st moment of loss) $s_0 \leftarrow 0$ (Initialize 2nd moment of loss) $t \leftarrow 0$ (Initialize timestep) while θ_t not converged do $t \leftarrow t + 1$ $i \leftarrow (t-1) \mod(M)$ (Mini-batch index $i \in [0, M-1]$) $g_t \leftarrow \nabla_{\theta} \mathcal{L}^{(i)}(\theta_{t-1})$ (Get gradients w.r.t stochastic objective at timestep t and mini-batch i) $l_t \leftarrow \mathcal{L}^{(i)}(\boldsymbol{\theta}_{t-1})$ (Get the stochastic objective evaluated at timestep t and mini-batch i) $\mu_l \leftarrow r_{t-1}/(1-\beta_1^{t-1}+\epsilon)$ (Average loss till t-1 timestep) $\hat{s}_{t-1} \leftarrow \hat{s}_{t-1}/(1-\beta_1^{t-1}+\epsilon)$ (Average squared loss till t-1 timestep) $\begin{aligned} \sigma_l &\leftarrow \sqrt{\widehat{s}_{t-1} - \mu_l^2} \text{ (Standard deviation of loss till } t - 1 \text{ timestep}) \\ \boldsymbol{m}_t &\leftarrow \beta_1 \cdot \boldsymbol{m}_{t-1} + (1 - \beta_1) \cdot [\sigma_l + \eta \ (l_t - \mu_l)] \cdot \boldsymbol{g}_t \\ \boldsymbol{v}_t &\leftarrow \beta_2 \cdot \boldsymbol{v}_{t-1} + (1 - \beta_2) \cdot [\sigma_l + \eta \ (l_t - \mu_l)]^2 \cdot \boldsymbol{g}_t^2 \end{aligned}$ $r_t \leftarrow \beta_1 \cdot r_{t-1} + (1 - \beta_1) \cdot l_t$ $\begin{array}{c} s_t \leftarrow \beta_1 \cdot s_{t-1} + (1 - \beta_1) \cdot l_t^2 \\ \widehat{\boldsymbol{m}}_t \leftarrow \boldsymbol{m}_t / (1 - \beta_1^t) \\ \widehat{\boldsymbol{v}}_t \leftarrow \boldsymbol{v}_t / (1 - \beta_2^t) \end{array}$ $\boldsymbol{\theta}_t \leftarrow \boldsymbol{\theta}_{t-1} - \alpha \cdot \widehat{\boldsymbol{m}}_t / \left(\sqrt{\widehat{\boldsymbol{v}}_t} + \epsilon\right)$ (Update parameters) end while **return** θ_t (Resulting parameters)

The REINFORCE policy gradient update with baseline *b* can be written as $\nabla_{\theta} \mathbb{E}_{P(\tau)}[r(\tau)] = \mathbb{E}_{P(\tau)}[(r(\tau) - b) \cdot \nabla_{\theta} \log P(\tau)]$. A common choice for the baseline is the average return obtained so far, i.e., $b = \mathbb{E}_{P(\tau)}[r(\tau)]$. Substituting into REINFORCE, we have

$$\boldsymbol{\nabla}_{\boldsymbol{\theta}} \mathbb{E}_{P(\tau)}[r(\tau)] = \mathbb{E}_{P(\tau)} \left[(r(\tau) - \mathbb{E}_{P(\tau)}[r(\tau)]) \cdot \boldsymbol{\nabla}_{\boldsymbol{\theta}} \log P(\tau) \right]$$
(11)

$$= \mathbb{E}_{P(\tau)} \left[r(\tau) \cdot \boldsymbol{\nabla}_{\boldsymbol{\theta}} \log P(\tau) \right] - \mathbb{E}_{P(\tau)} [r(\tau)] \cdot \mathbb{E}_{P(\tau)} \left[\boldsymbol{\nabla}_{\boldsymbol{\theta}} \log P(\tau) \right]$$
(12)

$$= \operatorname{Cov}_{P(\tau)} \left[r(\tau), \nabla_{\theta} \log P(\tau) \right].$$
(13)

Consider the MomentumUCB gradient $\nabla_{\theta} \mathcal{L}^{UCB}(\theta)$ from Eq. (9) as follows:

$$\mathbb{E}_{i}\left[\left(1+\eta\frac{\mathcal{L}^{(i)}(\boldsymbol{\theta})-\mu_{l}}{\sigma_{l}}\right)\cdot\boldsymbol{\nabla}_{\boldsymbol{\theta}}\mathcal{L}^{(i)}(\boldsymbol{\theta})\right] = \underbrace{\mathbb{E}_{i}\left[\boldsymbol{\nabla}_{\boldsymbol{\theta}}\mathcal{L}^{(i)}(\boldsymbol{\theta})\right]}_{\text{conventional momentum}} + \frac{\eta}{\sigma_{l}}\cdot\underbrace{\mathbb{E}_{i}\left[\left(\mathcal{L}^{(i)}(\boldsymbol{\theta})-\mu_{l}\right)\cdot\boldsymbol{\nabla}_{\boldsymbol{\theta}}\mathcal{L}^{(i)}(\boldsymbol{\theta})\right]}_{\text{variance-gradient}}$$
(14)

Simplifying the variance-gradient term, we have

=

$$\mathbb{E}_{i}\left[\left(\mathcal{L}^{(i)}(\boldsymbol{\theta})-\mu_{l}\right)\cdot\boldsymbol{\nabla}_{\boldsymbol{\theta}}\mathcal{L}^{(i)}(\boldsymbol{\theta})\right] = \mathbb{E}_{i}\left[\mathcal{L}^{(i)}(\boldsymbol{\theta})\cdot\boldsymbol{\nabla}_{\boldsymbol{\theta}}\mathcal{L}^{(i)}(\boldsymbol{\theta})\right] - \mathbb{E}_{i}\left[\mathcal{L}^{(i)}(\boldsymbol{\theta})\right]\cdot\mathbb{E}_{i}\left[\boldsymbol{\nabla}_{\boldsymbol{\theta}}\mathcal{L}^{(i)}(\boldsymbol{\theta})\right]$$
$$= \operatorname{Cov}_{i}\left[\mathcal{L}^{(i)}(\boldsymbol{\theta}),\,\boldsymbol{\nabla}_{\boldsymbol{\theta}}\mathcal{L}^{(i)}(\boldsymbol{\theta})\right].$$
(15)

Therefore, when $r(\tau)$ and $\log P(\tau)$ in Eq. (13) are chosen to be the negative cross-entropy loss $-L_{CE} = \log P(\text{target}|\text{data})$ in a supervised learning setting, for instance, and the co-variance is instead computed across the mini-batches, then the policy gradient term in Eq. (13) reduces to the variance-gradient in Eq. (15).

5 Exploiting pessimism and optimism in the face of uncertainty

In the previous section, we introduced MomentumUCB justifying the case for $\eta > 0$ as taking a pessimistic view of the loss surface that biases updates along regions that conform across minibatches. An undesirable effect of such a variance-minimization objective is that the parameters might eventually land on a plateau of the loss surface, preventing further progress and slowing down training. In this section we propose incorporating the best of both the cases of $\eta > 0$ (pessimism in the face of uncertainty) and $\eta < 0$ (optimism in the face of uncertainty) where the updates alternate between maximizing and minimizing the variance objective based on a criterion.

5.1 Bounding the relative standard deviation by η on both sides

We propose a simple modification to the MomentumUCB term in Eq. (9) by replacing η with the difference of the current relative standard deviation (defined by $\frac{\sigma_l}{|\mu_l|}$) and the required relative standard deviation (specified by a hyperparameter η that is *different* from the η in MomentumUCB) that must be maintained throughout the optimization. The intuition behind this criterion is that the variance of the loss landscape should not be too low (to avoid undesirable plateaus of the surface) or too high (since a "good" minima likely performs comparably well across the i.i.d. mini-batches).

Replacing $\eta \to -\left(\eta - \frac{\sigma_l}{|\mu_l|}\right)$, we have the following version of Momentum that we call *MomentumCB* or *Confidence bounded Momentum* since the standard deviation is bounded on both the sides (two-sided bound):

$$\underbrace{\frac{1}{\sigma_l} \left\langle \left[\sigma_l + \eta \cdot (l_t - \mu_l)\right] \boldsymbol{g}_t \right\rangle}_{\text{MomentumUCB (one-sided bound)}} \longrightarrow \underbrace{\frac{1}{\sigma_l} \left\langle \left[\sigma_l - \left(\eta - \frac{\sigma_l}{|\mu_l|}\right) \cdot (l_t - \mu_l)\right] \boldsymbol{g}_t \right\rangle}_{\text{MomentumCB (two-sided bound)}}.$$
(16)

When the current relative std. dev. is greater than the specified hyperparameter η , the term $\left[-\left(\eta - \frac{\sigma_l}{|\mu_l|}\right)\right]$ takes a positive sign (with a magnitude proportional to the violation) and updates along directions that reduce the variance (in addition to the usual momentum gradient), and, hence, takes a pessimistic view of the loss surface. Similarly, when the current relative std. dev. is lower than the hyperparameter η , the updates get biased along directions that increase the variance.

AdamCB: Adam with MomentumCB We incorporate MomentumCB into Adam under the exponential probability distribution (similar to Algorithm (2)). The parameter update rule for *AdamCB* is given by

$$\delta\boldsymbol{\theta}_{\text{AdamCB}} = \frac{\left\langle \left[\sigma_{l} - \left(\eta - \frac{\sigma_{l}}{|\mu_{l}|}\right)\left(l_{t} - \mu_{l}\right)\right]\boldsymbol{g}_{t}\right\rangle_{\beta_{1}}}{\sqrt{\left\langle \left[\sigma_{l} - \left(\eta - \frac{\sigma_{l}}{|\mu_{l}|}\right)\left(l_{t} - \mu_{l}\right)\right]^{2}\boldsymbol{g}_{t}^{2}\right\rangle_{\beta_{2}}}} = \frac{\left\langle \left[\sigma_{l} |\mu_{l}| - \left(\eta |\mu_{l}| - \sigma_{l}\right)\left(l_{t} - \mu_{l}\right)\right]\boldsymbol{g}_{t}\right\rangle_{\beta_{1}}}{\sqrt{\left\langle \left[\sigma_{l} |\mu_{l}| - \left(\eta |\mu_{l}| - \sigma_{l}\right)\left(l_{t} - \mu_{l}\right)\right]^{2}\boldsymbol{g}_{t}^{2}\right\rangle_{\beta_{2}}}}$$

5.2 The reparametrization trick and stochastic momentum

In this section we introduce a stochastic regularizer based on the variance-gradient that utilizes both the directions of minimizing and maximizing the variance to randomly "explore" in the parameter space.

By "exploration," especially, in the context of non-convex optimization, we refer to choosing a perturbed parameter based on the variance-gradient after a conventional momentum update step. This acts as an initialization for the subsequent update and allows access to multiple regions of the loss surface over the course of training. Also, unlike dropout (Srivastava et al., 2014), our stochastic regularizer is architecture and model agnostic, and, therefore, is compatible with batch normalization (Li et al., 2018).

If η in the Eq. (6) is promoted to a new random variable \hat{N} such that $\hat{N} \sim \mathcal{N}(0, \eta)$, where $\mathcal{N}(\cdot)$ is a Gaussian distribution and η specifies the variance of the Gaussian (different from η in MomentumUCB), then we have the loss function $\mathcal{L}^{UCB}(\theta)$ also promoted to a random variable $\hat{\mathcal{L}}(\theta)$

in \hat{N} such that

$$\hat{\mathcal{L}}(\boldsymbol{\theta}) = \mathbb{E}_i \bigg[\mathcal{L}^{(i)}(\boldsymbol{\theta}) \bigg] + \hat{N} \cdot \sqrt{\operatorname{Var}_i \bigg[\mathcal{L}^{(i)}(\boldsymbol{\theta}) \bigg]}.$$

Therefore, instead of fixing η in MomentumUCB, if one samples it from a Gaussian distribution centered around zero with a specified standard deviation (given by a new hyperparameter η), then one can exploit both the directions of minimizing and maximizing the variance during the optimization.

By the reparametrization trick (Kingma & Welling, 2013), sampling $\hat{N} \sim \mathcal{N}(0, \eta)$ in the above equation for $\hat{\mathcal{L}}$ is equivalent to sampling a loss function from a Gaussian distribution over mini-batch loss functions, i.e.,

when
$$\hat{N} \sim \mathcal{N}(0, \eta) \implies \hat{\mathcal{L}} \sim \mathcal{N}\left(\mathbb{E}_{i}\left[\mathcal{L}^{(i)}(\boldsymbol{\theta})\right], \ \eta \cdot \sqrt{\operatorname{Var}_{i}\left[\mathcal{L}^{(i)}(\boldsymbol{\theta})\right]}\right)$$

before computing the gradient. We call the approximation of $\nabla_{\theta} \hat{\mathcal{L}}(\theta)$ under the exponential probability distribution $\mathcal{P}_{\beta}(p|t)$ as *Stochastic Momentum* or *MomentumS* since $\hat{\mathcal{L}}(\theta)$ is a stochastic variable in \hat{N} .

Interestingly, since $\hat{\mathcal{L}}$ is a random variable in \hat{N} , its expectation over the Gaussian $\mathcal{N}(\cdot)$ results in an unbiased estimate of the full-gradient. That is,

$$\mathbb{E}_{\mathcal{N}}[\hat{\mathcal{L}}] = \mathbb{E}_i \left[\mathcal{L}^{(i)}(\boldsymbol{\theta}) \right] + \mathbb{E}_{\mathcal{N}}[\hat{N}] \cdot \sqrt{\operatorname{Var}_i \left[\mathcal{L}^{(i)}(\boldsymbol{\theta}) \right]} = \mathbb{E}_i \left[\mathcal{L}^{(i)}(\boldsymbol{\theta}) \right],$$

since $\mathbb{E}_{\mathcal{N}}[\hat{N}] = 0$ when $\mathcal{N} \equiv \mathcal{N}(0, \eta)$. Therefore, *MomentumS* is an unbiased estimate of the full-gradient when \hat{N} is sampled from $\mathcal{N}(0, \eta)$ at each step.

With recent high-capacity deep neural networks such as OpenAI Five (OpenAI, 2018) being trained for several months continuously, "exploration" in the parameter space ensures that the optimization is not wastefully stuck on a plateau or bounded within a local region.

AdamS: Adam with Stochastic Momentum We incorporate *Stochastic Momentum* into Adam by sampling η in AdamUCB (see Algorithm (2)) from a zero-centered Gaussian whose standard deviation is provided as a hyperparameter.

6 Experiments

We empirically evaluate the three variants of Adam, namely, AdamUCB, AdamCB and AdamS and compare their performance with the original Adam optimizer. We train multiple architectures of neural networks such as logistic regression (see Figure 2), MLPs (see Figure 3), CNNs (see Figure 4) on MNIST/CIFAR-10 datasets on a single nVIDIA Tesla P4 GPU. The architectures of the networks are chosen to closely resemble the experiments published by Kingma & Ba (2014).

Since our comparison is only among Adam-like optimizers, we use a fixed learning rate of $\alpha = 0.001$ (without any scheduling) and do not search over different α s. This is because the RMSprop-like denominator in all of our proposed variants ensures the step size to be roughly the same as Adam. We also use a L2 weight-decay of 10^{-4} , batch size of 128, and keep the values of β_1 and β_2 fixed to Adam defaults of 0.9 and 0.999, respectively, across all our experiments. The input images are pre-processed by normalizing with the mean and the standard deviation of the pixel values. Best hyperparameter η obtained by searching over a grid is used for each variant of the optimizer in the comparison. We present detailed results for additional training configurations (such as different batch sizes, etc) in the appendices.

7 Discussion

For the simple case of logistic regression on MNIST, the original Adam algorithm performs the best across the training metrics (Figure 2). Since convex objectives have an unique solution, the advantage of "exploration" along variance-gradient direction diminishes.

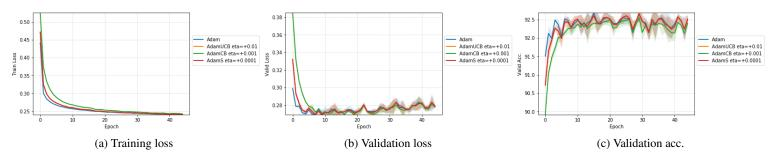


Figure 2: Comparison of optimizers for the LR model trained on MNIST that has a convex objective. No data augmentation was used.

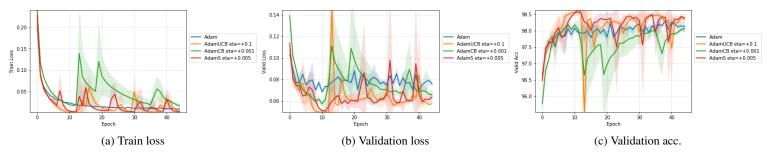
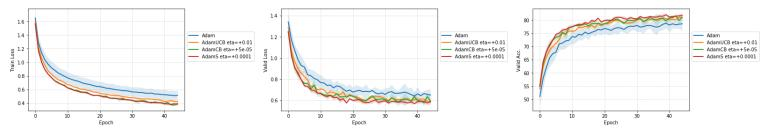
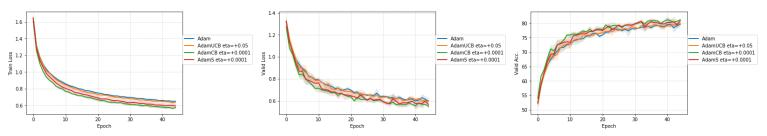


Figure 3: Comparison of optimizers for a 2-hidden layer MLP model with 1000 ReLU units each trained on MNIST. No data augmentations or dropout was used.



(a) Training/Validation loss and Validation accuracy when the CNN is trained without dropout at batch size = 128.



(b) Training/Validation loss and Validation accuracy when the CNN is trained with dropout at batch size = 128.

Figure 4: Comparison of optimizers on a CNN model with c64-c64-c128-1000 architecture trained on CIFAR-10 (a) without dropout, and (b) with dropout ($p_{drop} = 0.5$) on the inputs to the FC-1000 layer. Each conv layer of size 5×5 (stride=1, padding=2) is followed by a ReLU non-linearity and a max pooling layer of size 3×3 (stride=2). Random crops (with 4 padded pixels) and horizontal flips were considered for augmenting the dataset.

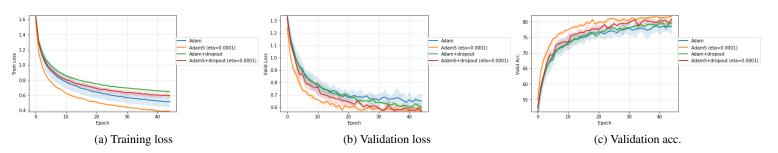


Figure 5: Comparison of Dropout with the stochastic regularization implemented by AdamS for the CNN model c64-c64-c128-1000 trained on CIFAR-10 dataset.

From Figure 3, for the case of MLPs trained on MNIST, AdamS and AdamUCB achieve a lower training and validation loss on average than Adam. For instance, at epoch 20 and 45, AdamS achieves half and one-third of the training error of Adam, respectively.

For CNNs trained on CIFAR-10 (Figure 4), AdamUCB, AdamCB and AdamS perform significantly better the original Adam optimizer when no dropout is used ($\approx 6\%$ improvement in val. acc. at epoch = 3). Not only is the validation loss better for our variants of Adam but also is the rate of convergence of training. We notice that AdamCB and AdamS consistently perform better than AdamUCB in this case. This shows that exploiting both the directions of variance-gradient indeed helps. For the case of CNNs with dropout, AdamCB and AdamS still outperform Adam but with a reduced margin of improvement ($\approx 2\%$ improvement in val. acc. at epoch = 3).

Figure 5 compares the effect of adding dropout to Adam and AdamS for the case of CNNs trained on CIFAR-10 dataset. The stochastic regularization implemented by AdamS leads to faster training convergence and better validation error when compared to dropout regularization.

8 Conclusion and future work

In this paper, we introduced novel ways of incorporating the variance information of the loss landscape across mini-batches for stochastic optimization. Based on our experiments with CIFAR-10, we recommend AdamS for optimizing general non-convex objectives (a good default for η is 0.0001).

Our work opens up directions of incorporating existing research on exploration–exploitation trade-off in Bayesian optimization into gradient-based stochastic optimization algorithms. Interesting directions for future research include exploiting other acquisition functions like Probability of Improvement (PI), Expected Improvement (EI), among others, to design loss objectives that efficiently utilize the uncertainty information of the loss landscape to accelerate training.

Investigating SGD with variations of momentum proposed in this paper could also prove to be interesting as our formulation naturally gives a schedule for the learning rate through the variance of the loss. Finally, analyzing the effect of decay schedules for η , AdaMax-like modifications to the proposed variants of Adam, and incorporating Nesterov's momentum-like update rule (Nesterov, 1983; Dozat, 2016) would be other interesting directions to pursue.

Contributions

V.S.B. contributed to the theory, derivations, and the experiments on CIFAR-10 dataset using CNN architectures. *S.D.* verified the derivations and contributed to the experiments on MNIST using Logistic Regression and MLPs.

Acknowledgments

We greatly acknowledge the supervision of our project by Prof. Jimmy Ba and Prof. Roger Grosse at the University of Toronto. We also acknowledge the Vector Institute Scholarship in Artificial Intelligence (VSAI) for supporting our graduate studies towards MSc in Applied Computing (MScAC).

References

- Rewon Child, Scott Gray, Alec Radford, and Ilya Sutskever. Generating long sequences with sparse transformers. *arXiv e-prints*, art. arXiv:1904.10509, Apr 2019.
- Aaron Defazio, Francis Bach, and Simon Lacoste-Julien. Saga: A fast incremental gradient method with support for non-strongly convex composite objectives. In Advances in Neural Information Processing Systems, pp. 1646–1654, 2014.
- Timothy Dozat. Incorporating nesterov momentum into adam. 2016.
- Gabriel Goh. Why momentum really works. Distill, 2(4):e6, 2017.
- Kaiming He, Xiangyu Zhang, Shaoqing Ren, and Jian Sun. Deep residual learning for image recognition. In Proceedings of the IEEE Conference on Computer Vision and Pattern Recognition, pp. 770–778, 2016.
- Rie Johnson and Tong Zhang. Accelerating stochastic gradient descent using predictive variance reduction. In *Advances in Neural Information Processing Systems*, pp. 315–323, 2013.
- Diederik P Kingma and Jimmy Ba. Adam: A method for stochastic optimization. *arXiv preprint arXiv:1412.6980*, 2014.
- Diederik P Kingma and Max Welling. Auto-encoding variational bayes. *arXiv preprint arXiv:1312.6114*, 2013.
- Xiang Li, Shuo Chen, Xiaolin Hu, and Jian Yang. Understanding the disharmony between dropout and batch normalization by variance shift. *arXiv e-prints*, art. arXiv:1801.05134, Jan 2018.
- Yurii E Nesterov. A method for solving the convex programming problem with convergence rate o (1/k²). In *Dokl. akad. nauk Sssr*, volume 269, pp. 543–547, 1983.
- OpenAI. Openai five. https://blog.openai.com/openai-five/, 2018.
- Nicolas L Roux, Mark Schmidt, and Francis R Bach. A stochastic gradient method with an exponential convergence _rate for finite training sets. In Advances in Neural Information Processing Systems, pp. 2663–2671, 2012.
- David Silver, Julian Schrittwieser, Karen Simonyan, Ioannis Antonoglou, Aja Huang, Arthur Guez, Thomas Hubert, Lucas Baker, Matthew Lai, Adrian Bolton, et al. Mastering the game of go without human knowledge. *Nature*, 550(7676):354, 2017.
- Nitish Srivastava, Geoffrey Hinton, Alex Krizhevsky, Ilya Sutskever, and Ruslan Salakhutdinov. Dropout: a simple way to prevent neural networks from overfitting. *The Journal of Machine Learning Research*, 15(1):1929–1958, 2014.
- Ilya Sutskever, James Martens, George Dahl, and Geoffrey Hinton. On the importance of initialization and momentum in deep learning. In *International Conference on Machine Learning*, pp. 1139– 1147, 2013.

Appendices

A Additional details on our experiments and results

We report the mean and the standard deviation for various performance metrics such as loss and accuracy across three random runs of our experiments. The hyperparameter η is tuned for each variant of the optimizer, and the best values found are listed in Table 1.

Dataset	Model	Batch Size	Dropout	η_{UCB}	η_{CB}	η_S
MNIST	LR	128	NO	0.01	0.001	0.0001
MNIST	MLP	128	NO	0.1	0.001	0.005
			YES	0.1	0.0005	0.005
		16	NO	0.3	0.0001	0.05
CIFAR-10	CNN	128	NO	0.01	5×10^{-5}	0.0001
			YES	0.05	0.0001	0.0001
		16	NO	0.3	1×10^{-5}	0.005

Table 1: Best hyperparameters η obtained for AdamUCB, AdamCB and AdamS algorithms when training MNIST and CIFAR-10 on various architectures.

A.1 Experiment: Logistic Regression

Table 2 summarizes the training and validation scores at different stages of the training under the four optimizers (Adam, AdamUCB, AdamCB and AdamS) for the best values of η given in Table 1.

Table 2: Performance of our optimizers (with the best η s according to Table 1) compared to Adam when training a LR model on MNIST with batch size 128. The values represent $mean \pm std$ computed over three random seeded runs of the training.

Epoch	Optimizer	Train Loss	Val. Loss	Val. Acc. (%)
3	Adam	0.284 ± 0.000	0.279 ± 0.003	91.983 ± 0.172
	AdamUCB	0.298 ± 0.001	0.282 ± 0.003	91.927 ± 0.099
	AdamCB	0.333 ± 0.004	0.307 ± 0.002	91.467 ± 0.115
	AdamS	0.298 ± 0.001	0.282 ± 0.003	91.940 ± 0.090
20	Adam	0.249 ± 0.000	0.273 ± 0.003	92.550 ± 0.149
	AdamUCB	0.250 ± 0.001	0.271 ± 0.003	92.553 ± 0.136
	AdamCB	0.255 ± 0.001	0.270 ± 0.003	92.447 ± 0.106
	AdamS	0.250 ± 0.001	0.271 ± 0.003	92.557 ± 0.142
45	Adam	0.241 ± 0.001	0.279 ± 0.001	92.500 ± 0.114
	AdamUCB	0.241 ± 0.001	0.278 ± 0.002	92.493 ± 0.105
	AdamCB	0.242 ± 0.002	0.278 ± 0.001	92.393 ± 0.086
	AdamS	0.241 ± 0.001	0.278 ± 0.002	92.510 ± 0.131

A.2 Experiment: Multi-layer Neural Networks

We additionally experiment by adding a dropout noise layer ($p_{drop} = 0.5$) over the output activations of the first hidden layer, and study the effect of different batch sizes.

Table 3 and Figure 6 summarize the training, and validation performances for batch sizes 16 and 128 for the best values of η given in Table 1 at different stages of the training.

A.3 Experiment: Convolutional Neural Networks

We include results of our experiments with batch size = 16. Figure 7 shows the improvement in the rate of convergence for the case of batch size = 16. Figure 8 summarizes the results of our experiments without dropout on a mini-batch size of 128 across different η . Table 4 summarize the training, and validation performances for batch sizes 16 and 128 for the best values of η given in Table 1 at different stages of the training.

Batch Size	Dropout	Epoch	Optimizer	Train Loss	Val. Loss	Val. Acc. (%)
		3	Adam	0.062 ± 0.001	0.077 ± 0.008	97.667 ± 0.178
			AdamUCB	0.055 ± 0.004	0.075 ± 0.006	97.573 ± 0.204
	NO		AdamCB	0.084 ± 0.002	0.089 ± 0.002	97.127 ± 0.075
			AdamS	0.059 ± 0.002	0.074 ± 0.003	97.607 ± 0.160
		20	Adam	0.015 ± 0.001	0.077 ± 0.011	98.037 ± 0.156
			AdamUCB	0.016 ± 0.006	0.061 ± 0.004	98.150 ± 0.089
			AdamCB	0.120 ± 0.095	0.109 ± 0.046	96.663 ± 1.425
			AdamS	0.007 ± 0.002	0.061 ± 0.007	98.343 ± 0.139
			Adam	0.009 ± 0.003	0.076 ± 0.003	98.123 ± 0.202
		45	AdamUCB	0.004 ± 0.001	0.057 ± 0.001	98.417 ± 0.095
		45	AdamCB	0.017 ± 0.005	0.066 ± 0.005	98.053 ± 0.085
			AdamS	0.003 ± 0.001	0.063 ± 0.004	98.353 ± 0.038
128			Adam	0.112 ± 0.001	0.082 ± 0.001	97.453 ± 0.045
		3	AdamUCB	0.108 ± 0.003	0.083 ± 0.004	97.333 ± 0.125
			AdamCB	0.123 ± 0.004	0.095 ± 0.003	97.017 ± 0.057
	YES		AdamS	0.108 ± 0.003	0.082 ± 0.006	97.403 ± 0.222
		20	Adam	0.054 ± 0.003	0.060 ± 0.001	98.197 ± 0.040
			AdamUCB	0.065 ± 0.009	0.060 ± 0.001	98.223 ± 0.133
			AdamCB	0.107 ± 0.050	0.068 ± 0.009	98.003 ± 0.237
			AdamS	0.062 ± 0.012	0.065 ± 0.003	98.120 ± 0.090
			Adam	0.046 ± 0.002	0.055 ± 0.002	98.423 ± 0.071
		45	AdamUCB	0.052 ± 0.016	0.052 ± 0.003	98.497 ± 0.119
			AdamCB	0.081 ± 0.045	0.066 ± 0.016	98.060 ± 0.418
			AdamS	0.039 ± 0.009	0.055 ± 0.002	98.470 ± 0.108
16	NO	3	Adam	0.090 ± 0.002	0.098 ± 0.003	97.113 ± 0.168
			AdamUCB	0.093 ± 0.002	0.094 ± 0.007	97.157 ± 0.220
			AdamCB	0.117 ± 0.005	0.109 ± 0.002	96.570 ± 0.056
			AdamS	0.095 ± 0.002	0.084 ± 0.007	97.493 ± 0.233
		20	Adam	0.042 ± 0.001	0.107 ± 0.004	97.373 ± 0.131
			AdamUCB	0.043 ± 0.002	0.108 ± 0.022	97.313 ± 0.500
			AdamCB	0.066 ± 0.004	0.105 ± 0.008	96.983 ± 0.327
			AdamS	0.045 ± 0.002	0.128 ± 0.011	96.910 ± 0.456
		45	Adam	0.035 ± 0.000	0.105 ± 0.020	97.793 ± 0.246
			AdamUCB	0.037 ± 0.003	0.104 ± 0.021	97.690 ± 0.270
			AdamCB	0.050 ± 0.005	0.111 ± 0.030	97.117 ± 0.692

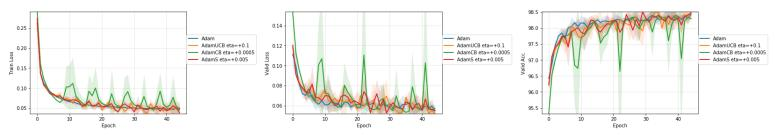
Table 3: Performance of our optimizers (with the best η s according to Table 1) compared to Adam when training a MLP on MNIST under different configurations. The values represent $mean \pm std$ computed over three random seeded runs of the training.

B Discussion

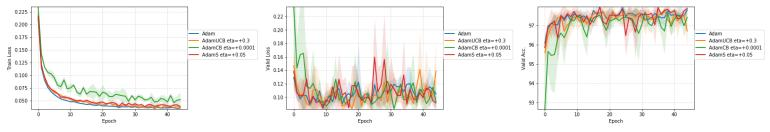
For the case of MLPs with dropout, AdamS outperforms Adam but with a reduced margin of improvement (see Table 3) when compared to the case without dropout. When a batch size of 16 is used instead, AdamS and Adam perform fairly similar.

For the case of CNNs trained on CIFAR-10, clearly, from the Figure 8, AdamUCB, AdamCB and AdamS perform significantly better for appropriate η s than the original Adam optimizer. Figure 7 shows how the proposed versions of Adam accelerate training for batch size = 16. We also notice that the improvement in performance for lower mini-batch sizes is more significant for CIFAR-10.

Table 4 clearly shows how our variants of Adam accelerate training, especially, in the initial few epochs for CIFAR-10 dataset for both the cases of mini-batch sizes 16 and 128. When dropout is used, the improvement in validation accuracy reduces by some margin. \Box



(a) Training/Validation loss and Validation accuracy when the MLP is trained with dropout at batch size = 128.



(b) Training/Validation loss and Validation accuracy when the MLP is trained without dropout at batch size = 16.

Figure 6: Comparison of optimizers for the MLP model trained on MNIST with -(a) batch size=128, with dropout, (b) batch size=16, without dropout.

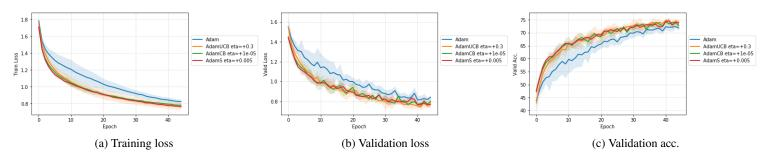
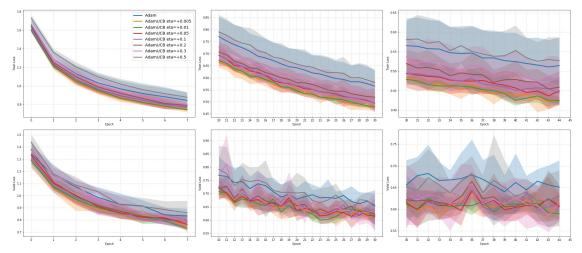


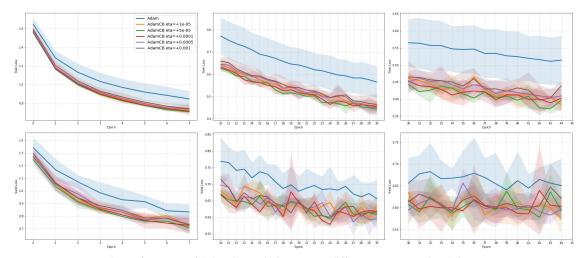
Figure 7: Training/Validation loss and Validation accuracy when the CNN is trained without dropout at batch size = 16.

Batch Size	Dropout	Epoch	Optimizer	Train Loss	Val. Loss	Val. Acc. (%)
128		3	Adam	1.133 ± 0.091	1.072 ± 0.051	62.030 ± 1.884
			AdamUCB	1.055 ± 0.005	0.971 ± 0.028	65.800 ± 1.025
			AdamCB	1.000 ± 0.013	0.912 ± 0.049	67.803 ± 2.104
			AdamS	0.994 ± 0.015	0.903 ± 0.024	68.073 ± 1.395
		20	Adam	0.646 ± 0.078	0.698 ± 0.054	76.253 ± 1.975
	NO		AdamUCB	0.561 ± 0.004	0.655 ± 0.025	77.843 ± 0.939
			AdamCB	0.517 ± 0.004	0.646 ± 0.012	78.370 ± 0.210
			AdamS	0.517 ± 0.006	0.616 ± 0.009	79.220 ± 0.448
			Adam	0.514 ± 0.072	0.651 ± 0.062	78.573 ± 2.584
		45	AdamUCB	0.425 ± 0.009	0.589 ± 0.012	81.073 ± 0.505
		45	AdamCB	0.397 ± 0.028	0.594 ± 0.026	80.987 ± 0.885
			AdamS	0.383 ± 0.006	0.586 ± 0.025	81.803 ± 0.665
			Adam	1.183 ± 0.015	$1.061 \pm \textbf{0.021}$	62.470 ± 0.489
		3	AdamUCB	1.171 ± 0.025	1.060 ± 0.031	62.383 ± 0.957
		5	AdamCB	1.104 ± 0.025	1.020 ± 0.052	64.110 ± 1.187
			AdamS	1.143 ± 0.013	1.035 ± 0.023	63.133 ± 0.740
	YES	20	Adam	0.756 ± 0.013	0.709 ± 0.022	75.500 ± 0.568
			AdamUCB	0.743 ± 0.014	0.686 ± 0.019	76.430 ± 0.661
			AdamCB	0.677 ± 0.006	0.641 ± 0.011	78.063 ± 0.422
			AdamS	0.699 ± 0.039	0.653 ± 0.036	77.727 ± 1.279
			Adam	0.650 ± 0.006	0.599 ± 0.027	79.617 ± 0.950
		45	AdamUCB	0.639 ± 0.008	0.595 ± 0.008	79.947 ± 0.240
			AdamCB	0.573 ± 0.001	0.549 ± 0.014	81.203 ± 0.568
			AdamS	0.593 ± 0.032	0.566 ± 0.025	80.793 ± 0.926
16	NO	3	Adam	1.447 ± 0.059	1.357 ± 0.064	50.920 ± 3.231
			AdamUCB	1.390 ± 0.042	1.283 ± 0.057	54.137 ± 2.479
			AdamCB	1.335 ± 0.019	1.236 ± 0.014	56.003 ± 1.024
			AdamS	1.319 ± 0.031	1.225 ± 0.052	56.763 ± 1.792
		20	Adam	1.050 ± 0.073	1.001 ± 0.057	65.203 ± 1.932
			AdamUCB	0.922 ± 0.054	0.914 ± 0.069	68.520 ± 2.721
			AdamCB	0.923 ± 0.022	0.918 ± 0.018	68.757 ± 0.273
			AdamS	0.918 ± 0.020	0.897 ± 0.015	69.443 ± 0.423
		45	Adam	0.825 ± 0.026	0.841 ± 0.019	71.887 ± 0.870
			AdamUCB	0.766 ± 0.041	0.784 ± 0.040	73.393 ± 1.351
		45	Adamous	0.700 ± 0.041	0.101 ± 0.010	10.000 ± 1.001
		45	AdamCB	0.783 ± 0.009	0.801 ± 0.037	72.793 ± 1.072

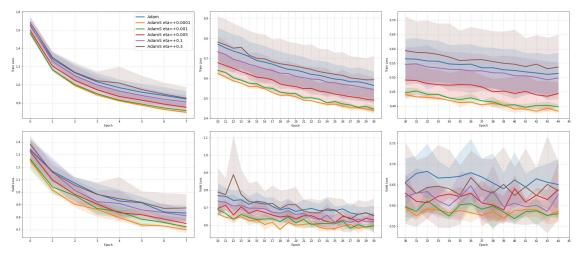
Table 4: Performance of our optimizers (with the best η s according to Table 1) compared to Adam when training a c64-c64-c128-1000 CNN on CIFAR-10 under different configurations. The values represent mean \pm std computed over three random seeded runs of the training.



(a) Performance of AdamUCB optimizer across different η compared to Adam.



(b) Performance of AdamCB optimizer across different η compared to Adam.



(c) Performance of AdamS optimizer across different η compared to Adam.

Figure 8: Training of c64-c64-c128-1000 CNN architecture (without dropout) on CIFAR-10 images with batch size = 128. Performance of (a) AdamUCB, (b) AdamCB and (c) AdamS algorithms compared to the original Adam optimizer across training and validation.