Super Interaction Neural Networks

Yang Yao¹, Xu Zhang¹, Baile Xu¹, Furao Shen¹, Jian Zhao²

¹Department of Computer Science and Technology, Nanjing University, Nanjing, China ²School of Electronic Science and Engineering, Nanjing University, Nanjing, China

> {zhangxu037,yaoyang,bixu}@smail.nju.edu.cn, {frshen,jianzhao}@nju.edu.cn

Abstract

Recent studies have demonstrated that the convolutional networks heavily rely on the quality and quantity of generated features. However, in lightweight networks, there are limited available feature information because these networks tend to be shallower and thinner due to the efficiency consideration. For farther improving the performance and accuracy of lightweight networks, we develop Super Interaction Neural Networks (SINet) model from a novel point of view: enhancing the information interaction in neural networks. In order to achieve information interaction along the width of the deep network, we propose Exchange Shortcut Connection, which can integrate the information from different convolution groups without any extra computation cost. And then, in order to achieve information interaction along the depth of the network, we proposed Dense Funnel Layer and Attention based Hierarchical Joint Decision, which are able to make full use of middle layer features. Our experiments show that the superior performance of SINet over other state-of-the-art lightweight models in ImageNet dataset. Furthermore, we also exhibit the effectiveness and universality of our proposed components by ablation studies.

1 Introduction

Nowadays, Convolutional Neural Networks (CNNs) are widely applied in various computer vision tasks, including image classification [Krizhevsky *et al.*, 2012; Huang *et al.*, 2016], object detection [Ren *et al.*, 2015], and semantic segmentation [Chen *et al.*, 2018], etc. In order to achieve higher accuracy, modern CNNs tend to be equipped with hundreds of hidden layers and numerous training parameters [Chollet, 2017; Huang *et al.*, 2016; Huang *et al.*, 2017], resulting in enormous computation loads at billions of FLOPs (Floating-Point **Op**erations). Therefore, training and deploying deep learning models are still difficult tasks which require plenty of computing resources and expensive hardwares such as GPU or TPU.

Considering the applications in practice, we urgently expect to deploy CNNs on embedded systems such as Internetof-Things (IOT) devices, mobile phones, etc. Those embedded systems suffer from computation resource limitation, therefore the general state-of-the-art large CNN models, like ResNet [He *et al.*, 2016] and VGGNet [Simonyan and Zisserman, 2014], are not applicable to them. For this reason, CNN models with satisfying accuracy and limited computational budgets (tens or hundreds of MFLOPs, i.e. Million Floating-Point Operations) are required for such resource-constrained scenarios.

In recent years, many researches have focused on building lightweight and efficient neural networks, including Xception [Chollet, 2017], MobileNet [Howard *et al.*, 2017], MobileNetV2 [Sandler *et al.*, 2018], ShuffleNet [Zhang *et al.*, 2018], etc. Through comprehensive survey on these studies, we have found that lightweight models tend to be shallower and thinner for efficiency. Therefore the features extracted from these networks are limited. Aiming to achieve satisfying accuracy in such networks, we must make full use of existing feature information. Thus, different from the focus of lightweight networks design in the past, in this paper, we propose *Super Interaction Network (SINet)*, which pays more attention to how to reduce the network scale by enhancing information interaction.

The contributions of our proposed SINet are summarized as follows:

- We propose a novel feature exchange method in group convolution, namely *Exchange Shortcut Connection*. All convolution operations of SINet are divided into multiple groups for computation reduction, and then we use exchange shortcut connections between groups to enhance the information interaction along the width of network.
- We propose *Dense Funnel Layer* to achieve the dense connections like DenseNet [Huang *et al.*, 2017] does, but greatly reduce the computational cost to save memory resources. It improves the information interaction along the depth of network.
- We propose *Attention based Hierarchical Joint Decision*, which comprehensively exploits the usefulness of middle-layer features by means of the attention mechanism. It improves the information interaction along the depth of network.
- We experimentally demonstrate the superiority of SINet

compared with other state-of-the-art lightweight networks and classic networks on the benchmark datasets, including ILSVRC-2012 and CIFAR-100. Specially, we also verify the effectiveness and the universality of our proposed components through elaborate ablation studies.

2 Related Work

2.1 Efficient Model Design

There have been many studies focusing on the lightweight network design in recent years. Two common basic components of these proposed models are *group convolution* and *channel integration*.

Group convolution

Group convolution can save the computational cost by convolving on feature map groups separably, rather than all the feature maps outputted by the preceding layer. Therefore, it actually becomes a standard component of lightweight networks.

Group convolution was first introduced in AlexNet [Krizhevsky *et al.*, 2012] for distributing the model over two GPUs to handle the memory explosion issue because of limited hardware resources. After that, depthwise separable convolution was proposed in Xception [Chollet, 2017] and generalized the ideas of group convolution in Inception series. ResNeXt [Xie *et al.*, 2017] proposed the concept of cardinality which represents the group of channels, and demonstrated the effectiveness of group convolution. MobileNetV1 [Howard *et al.*, 2017] utilized channel-wise convolution, where each group contains only one channel of feature maps, and achieved state-of-the-art results among lightweight models. Based on these studies, our SINet also utilizes group convolution through the network.

Channel Integration

Although group convolution can greatly reduce the computation of the network, it also leads to the information barrier among the groups because each group is independently convoluted.

To deal with this problem, modern CNN library *Cuda-Convnet* supported "random sparse convolution" layer, which implemented random channel shuffle after group convolutional layer. IGCV [Zhang *et al.*, 2017] adapted the permutation operation in order to mix the features of different groups. MobileNet [Howard *et al.*, 2017] leveraged the point-wise convolution after channel-wise convolution to reintegrate the separated channels. ShuffleNet [Zhang *et al.*, 2018] proposed the channel shuffle operation for grouped point-wise convolution. Different from the previous studies, in this paper, we introduce a novel operation, named Exchange Shortcut Connection, which can be used to share the information among different groups. Most importantly, it needs no extra computation at all.

2.2 Network Design and Shortcut Connection

In order to obtain a more effective network, an intuitive method is increasing the depth of neural networks [Simonyan and Zisserman, 2014], such as AlextNet [Krizhevsky *et al.*,

2012] and VGGNet [Simonyan and Zisserman, 2014]. However, as the depth of the network increases, the gradient back propagation becomes more and more difficult, and the gain achieved by simply increasing depth tends to be saturated. ResNet [He et al., 2016] proposed identity shortcut connection to ease this issue of the deep networks. Based on the shortcut connection architecture, various models such as WideResNet [Zagoruyko and Komodakis, 2016], Inception-ResNet [Szegedy et al., 2017], and ResNeXt [Xie et al., 2017] have been developed. Recently, DenseNet [Huang et al., 2017] proposed a new architecture -Dense Connection which iteratively concatenates the input features with the output features so that each convolution unit can receive information from all the preceding units. In this paper, we borrow the idea from the shortcut connection and DenseNet to improve the accuracy and efficiency of our model.

2.3 Attention Mechanism

As introduced in [Hu *et al.*, 2018], attention mechanism can be interpreted as a method of biasing the allocation of available computational resources towards the most informative components of a signal. It can be categorized into two classes: *soft attention* that assigns various weights to different components, and *hard attention* that selects a part of components with a certain sampling strategy.

In recent years, attention mechanism has been applied to a variety of tasks and proven to be very effective. These tasks include: image caption [Lu et al., 2017], machine translation [Luong et al., 2015], localization [Russakovsky et al., 2015] and so on. There have also been many attempts [Hu et al., 2018] to incorporate attention mechanism for improving the accuracy in classification tasks. Residual Attention Network [Wang et al., 2017] proposed an encoder-decoder style attention module to refine the feature mapping. It makes the network not only works well, but also is robust to noise. SENet [Hu et al., 2018] introduced Squeeze-and-Excitation module, which achieves the channel attention by global average summarization features. Inspired by the previous work, in this paper, we propose Attention based Hierarchical Joint Decision in our lightweight model. It is used to exploit the features of middle layers for final classification.

3 Model

In this section, we propose three new operations applied in SINet, including Exchange Shortcut Connection, Dense Funnel Layer and Attention based Hierarchical Joint Decision. After that, we illustrate the overall architecture of SINet.

3.1 Exchange Shortcut Connection

As discussed in Sec. 2.1, the group convolution is a commonly-used component in lightweight models. Our SINet also adopt this operation through the network. However, although the group convolution can save the computation cost, it is obvious that the information interaction between groups is completely interrupted because the outputs from a certain group are only related to its own inputs, as shown in Figure 1.

Many methods have been proposed to deal with this problem, but they almost require extra structures and computations to mix up separated groups. For example, in MobileNet, the proposed point-wise convolution for channel reintegration occupies 93.4% of computation in the network [Howard *et al.*, 2017].

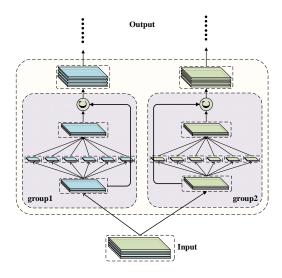


Figure 1: Group convolution. Different colors (blue and green) represent different groups. Convolution operations are performed independently in both groups.

Different from previous work, in SINet, we propose a totally novel and more efficient method, namely *Exchange Shortcut Connection*, which can achieve the information interaction among groups without any extra computation.

We define $\mathbf{H}(\cdot)$ as a composite convolution operation, and let $\mathbf{H}_{l}(\cdot), l \in 1, ..., N$ denote the convolution operation computed by the l_{th} layer. \mathbf{X}_{0} represents the input image and \mathbf{X}_{l} is the output of the l_{th} layer. Inspired by ResNet [He *et al.*, 2016], whose standard shortcut connection can be recursively defined as: $\mathbf{X}_{l} = \mathbf{H}(\mathbf{X}_{l-1}) + \mathbf{X}_{l-1}$, if we divide convolution operations in our network into two groups $(X_{l}^{1} \text{ and } X_{l}^{2})$, Exchange Shortcut Connection can be recursively defined as Eq (1), where $[\cdot]$ means the concatenation operation.

$$\begin{aligned} \mathbf{X}_{l-1}^{1}, \mathbf{X}_{l-1}^{2} &= \mathbf{Split}(\mathbf{X}_{l-1}) \\ \mathbf{X}_{l}^{1} &= \mathbf{H}(\mathbf{X}_{l-1}^{1}) + \mathbf{X}_{l-1}^{2} \\ \mathbf{X}_{l}^{2} &= \mathbf{H}(\mathbf{X}_{l-1}^{2}) + \mathbf{X}_{l-1}^{1} \\ \mathbf{X}_{l} &= [\mathbf{X}_{l}^{1}, \mathbf{X}_{l}^{2}] \end{aligned}$$
(1)

Figure. 2 illustrates the group convolutions with Exchange Shortcut Connection. Compared with Figure. 1, Exchange Shortcut Connection allows different convolution groups to access the input data from the others, so that builds up information interaction among groups. Most importantly, we emphasize that this method needs no extra computational cost and can be easily and flexibly extended to other existing architectures.

Compared with the general CNNs, our structure has less computation complexity under the same settings. Given a convolution operation with the kernel size $k \times k$, when the input size is $c \times h \times w$ and the number of the output channels is

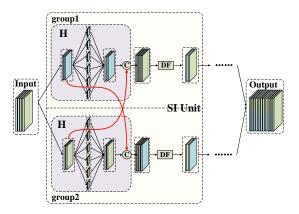


Figure 2: The detail of operations in SI Units, where the red bold lines denote the Exchange Shortcut Connections. C denotes concat operation and DF denotes Dense Funnel Layer.

m, general convolution requires $c \times h \times w \times k \times k \times m$ FLOPs, while our proposed operation only requires $c \times h \times w \times k \times k \times m/g$ FLOPs, where *g* denotes the number of groups.

3.2 Dense Funnel Layer

Dense Funnel Layer

Traditional shortcut connections [He *et al.*, 2016] only leverage the information of the nearest preceding layer. To further improve the information interaction along the depth of network, we expect to connect the current layer with all the preceding layers, like dense connection in DenseNet [Huang *et al.*, 2017].

Although the dense connection has been proven to be very effective in the general CNN models, it would obviously cause a explosive growth of memory and computation cost, which is not acceptable for a lightweight network. Thus, we introduce a novel structure called *Dense Funnel Layer*.

Figure. 3 schematically illustrates the layout of Dense Funnel Layer. The different colored lines in the figure represent the data flows of different layers. The green boxes indicate the first set of feature maps at the beginning. The orange boxes are the feature maps outputted by composition convolution operation \mathbf{H} after applied on green feature maps.

Firstly, we combine input feature maps (green feature maps I) and the current layer output feature maps (orange feature maps II) by concatenating them. Then we use a 1×1 convolution layer to reduce the channels and mix up the information from both sources, getting the output feature maps III. This operation is the key for avoiding the explosive growth of memory caused by the dense connection, because it squeezes out the useless information. After that, we feed these mixed feature maps to the next layer and conduct similar operations repeatedly. After several iterations in the network, we can hold a view that the last set of feature maps approximately contains the information of all the preceding feature maps .

3.3 Attention based Hierarchical Joint Decision

High-level features focus more on the semantic meaning and low-level features are more about the edges and textures. General CNNs conduct classification only based on the last

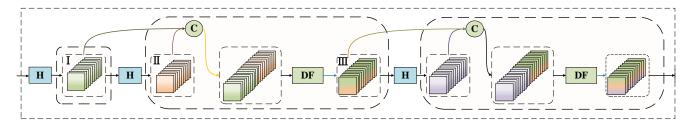


Figure 3: An example of Dense Funnel Layer. Where H denotes Composite function, DF denotes Dense Funnel Layer and C denotes concatenation operation.

layer of the network which belongs to the high-level features. Aiming to make full use of existing features in the lightweight network, we utilize the outputs from all the middle layers to conduct classification. We call it *Attention based Hierarchical Joint Decision*, as illustrated in Figure. 4.

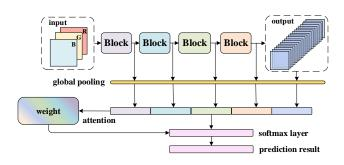


Figure 4: Attention based Hierarchical Joint Decision.

The most intuitive way of joint decision is to connect the feature maps of different layers directly for classification. Obviously, this naive idea is only suitable for the same sized feature maps. However, through the consecutive downsampling operations in the network, the feature maps from different Blocks vary in size.

Recent studies [Hu *et al.*, 2018] have showed that much of the information in convolutional features is captured by the statistics of different channels and their dependencies. Thus, we use the average pooling to compress the feature maps $X_k \in \mathbb{R}^{h \times w \times c_k}$ from Block *k* into one-dimensional feature vector $Z_k \in \mathbb{R}^{1 \times 1 \times c_k}$:

$$Z_{k} = \frac{1}{h \times w} \sum_{i=1}^{h} \sum_{j=1}^{w} x_{i,j,c_{k}},$$
(2)

and then connect all these feature vectors together. In this way, we can avoid the problem of different sizes.

In addition, we notice that the feature maps from different Blocks should be given different attention during joint decision making. In order to reflect the various importance of different hierarchical features, we endow the feature vectors with adaptive weights by means of attention mechanism. We add two fully-connected layers on the feature vector Z_k , whose output α_k is the weight of attention, as shown in Eq (3). We expect the network to automatically learn how to assign the attention to feature maps from each level.

$$\alpha_k = \sigma((Z_k W_1) W_2) \tag{3}$$

In Eq. (3), σ refers to the sigmoid activation function, $W_1 \in \mathbb{R}^{C_k \times d}$ and $W_2 \in \mathbb{R}^{d \times 1}$ are the weights, and *d* is the dimensionality of the hidden layer.

The final classification layer can be computed according to Eq (4), where W_{cls} is the weight of classification layer and $[\cdot]$ denotes the concatenation operation.

$$pred = \mathbf{softmax}(W_{cls} \cdot [\alpha_1 Z_1, ..., \alpha_k Z_k])$$
(4)

3.4 Architecture

SI Unit and SI Block

Taking the advantages of *Exchange Shortcut Connection* and *Dense Funnel Layer* operations, we propose *SI Unit*, in which the amount of computation can be greatly reduced with little accuracy decline.

An SI Unit is composed of three basic operations, including Exchange Shortcut Connection, Composite Convolution Function \mathbf{H} and Dense Funnel Layer, as illustrated in Figure. 2.

H consists of a convolution operation (Conv), a rectified linear unit (ReLU6) activation function [Krizhevsky *et al.*, 2012], and followed by batch normalization (BN) [Ioffe and Szegedy, 2015]. In the convolution layer, we use a computationally efficient depth-wise convolution [Chollet, 2017; Howard *et al.*, 2017] based on the inverse residual bottleneck structure [Sandler *et al.*, 2018].

SI Block in our network is formed by a stack of *SI Units*. It can achieve full information interaction of the different groups and different units, like shown in Figure. 5. Several SI Blocks are stacked together to construct the entire network.

Network Architecture Overview

Built on the SI Units, the SI Blocks and the Attention based Hierarchical Joint Decision, we present the overall architecture of SINet in Table 1. Similar to MobileNetV2 [Sandler *et al.*, 2018], the architecture of SINet can be customized by the *width multiplier* parameter *w* to meet the requirements of accuracy/performance trade-offs. As *w* becomes larger, the network suffers from more parameters and computational overhead, but it can achieve higher accuracy.

The architecture of SINet contains a initial fully convolution layer with 21 filters, followed by 5 SI Blocks. The convolution operation of each SI Block is performed in two groups,

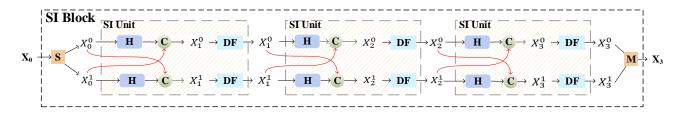


Figure 5: An SI Block with three SI Units. S indicates split operation which divides the input feature maps into g(g = 2) groups, M indicates Merge operation which connects the feature maps of different groups and C indicates concatenation operation in the exchange shortcut.

Table 1: SINet architecture. Each Block describes a sequence of identical layers, repeated n times. k denotes the kernel size. All layers in the same sequence have the same number of output channels. The first layer of each sequence has a stride s and all others use stride 1. The expansion factor t is the multiplying factor of inverse residual convolution introduced in MobileNetV2, and w is width multiplier.

$\begin{array}{ c c c c c c c c c c c c c c c c c c c$	or
Block2 $56^2 \times (40 \cdot w)$ 5×5 2 4 3 bottlendBlock3 $28^2 \times (80 \cdot w)$ 5×5 2 4 6 bottlendBlock4 $14^2 \times (96 \cdot w)$ 3×3 2 4 6 bottlend	
Block3 $28^2 \times (80 \cdot w)$ 5×5 2 4 6 bottlendBlock4 $14^2 \times (96 \cdot w)$ 3×3 2 4 6 bottlend	eck
Block4 $14^2 \times (96 \cdot w)$ 3×3 2 4 6 bottlene	eck
	eck
	eck
Block5 $ 7^2 \times (192 \cdot w) 5 \times 5 2 4 6 $ bottlene	eck
$ 1^2 \times (432 \cdot w) 7 \times 7 1 $ avg poo	l
Decision $ 1^2 \times 1280 1 \times 1 1 $ fc	
$1^2 \times c 1 \times 1 1 fc$	

and the first convolution operation of each SI Block is always applied with stride = 2 for down-sampling. In the final decision layer, we apply the Attention based Hierarchical Joint Decision operation on the output feature maps from all SI Blocks. Then we add a fully-connected softmax layer on it for classification.

4 Experiment

In this section, we evaluate the effectiveness of SINet through a series of experiments. Firstly, we exhibit the high accuracy and efficiency of SINet on ImageNet-1000 classification task. Secondly, we also show the validity and universality of our purposed components by means of Ablation Studies on CIFAR-100 dataset. The experimental source code can be referred in https://github.com/source-codeshare/SINet.git.

4.1 Image Classification on ImageNet

Training setup

The ILSVRC 2012 classification dataset consists of 1.28 million images for training, and 50,000 images for validation, from 1000 different classes. We train networks on the training set and report the top-1 and top-5 accuracy on the validation set. We train our models using Pytorch, and optimization is performed using synchronous Stochastic Gradient Descent (SGD) algorithm with a momentum of 0.9 and a batch size of 256. Following the MobileNets [Howard *et al.*, 2017; Sandler *et al.*, 2018] setup, we use a initial learning rate of 0.045, and a learning rate decay rate of 0.98 per epoch.

Results

We compare our SINet with several state-of-the-art networks on the ImageNet dataset. The specific statistics of different models and their accuracies can be seen in Table 2.

Firstly, compared with some general non-lightweight models, our SINet can achieve comparable accuracy but only requires about 1/55 FLOPs of VGG-16 and 1/6 FLOPs of ResNet-34. Secondly, SINet outperforms the state-of-the-art lightweight models (including MobileNets and ShuffleNets) under much lower computation cost. Finally, we also compare SINet with the models generated by different strategy, such as AutoML and Pruning technology. NASNet [Zoph *et al.*, 2018] is the deep networks automatically searched using reinforcement learning models. CondenseNet [Huang *et al.*, 2018] is an efficient CNNs architecture which encourages feature reuse and prunes filters associated with superfluous features. SINets can even achieve higher accuracy than them with comparable amounts of FLOPs and parameters, but does not need assistance of extra strategies.

Table 2: ImageNet comparative experiment results.

Model	Params	FLOPs	Top1(%)	Top5(%)
VGG-16	15.2M	1535M	71.93	90.67
ResNet-34	22.8M	3580M	74.97	92.24
AlexNet	6.1M	720M	62.5	83.0
SqueezeNet	3.2M	708M	67.5	88.2
MobileNetV1	4.2M	575M	70.6	89.5
MobileNetV2	3.6M	300M	71.8	91.0
MobileNetv2(1.4)	6.9M	585M	74.7	92.5
ShuffleNet(1.5)	3.4M	292M	71.5	-
ShuffleNet($\times 2$)	5.4M	524M	73.7	-
ShuffleNetv2($2 \times$)	-	591M	74.9	-
CondenseNet(G=C=4)	2.9M	274M	71.0	90.0
CondenseNet(G=C=8)	4.8M	529M	73.8	91.7
NASNet-A	5.3M	564M	74.0	91.3
SINet(1.0)	3.0M	208 M	70.1	89.4
SINet(1.2)	3.9M	280M	71.0	90.1
SINet(1.6)	6.0M	468M	73.1	91.0
SINet(1.8)	7.6M	570M	74.8	92.4

4.2 Ablation Studies

The core ideas of our proposed SINet lies in SI Units and Attention based Hierarchical Joint Decision. In order to verify the universality and effectiveness of both components, we apply them to four different existing models (including two lightweight models and two general CNN models) and compare their accuracy respectively. For fair comparison, we use the standard implementation of these existing models described in corresponding papers [Howard *et al.*, 2017; Sandler *et al.*, 2018; Ma *et al.*, 2018; Hu *et al.*, 2018]. We also compare the computation cost of these existing models under different setup. Following the general testing protocol, we report the amount of parameters and the computational cost under the standard input size of ImageNet dataset (224×224).

Training setup

The CIFAR-100 dataset consists of colored natural images with 32×32 pixels. The training and testing sets contain 50000 and 10000 images, respectively. We train networks on the training set and report the average accuracy of three executions of the experiments on the testing set.

We train all these models using Pytorch and optimize them using synchronous SGD algorithm with the momentum of 0.9 and the batch size of 128. All the models are trained in 150 epochs from scratch. The initial learning rate is set to 0.01 and decreased by a factor of 10 every 80 epochs.

SI Unit

In order to verify the effectiveness of the SI Unit, we compare the original networks **A** without group convolution (G = 1), the networks **B** that only use group operation (G = 2) but no shortcut exchange connection (EX=No), and the networks **C** that utilize the SI Unit, including both group convolution and shortcut exchange connection (G = 2, EX=Yes). For fairness, we use exactly the same settings to train these models. Results are shown in Table 3.

Table 3: Ablation Study on SI Unit under different networks architecture. G denotes the number of groups, and EX denotes whether to use Exchange Shortcut Connection.

Model	G	EX	Params(M)	FLOPs(M)	Acc.(%)
MobileNet	1	-	4.23	575.00	74.33
	2	No	2.66	291.55	73.95
	2	Yes	2.66	291.55	75.51
MobileNetv2	1	-	3.56	322.47	71.59
	2	No	2.89	224.38	70.74
	2	Yes	2.89	224.38	71.71
ResNet34	1	-	21.79	3579.76	75.90
	2	No	12.99	2109.00	73.22
	2	Yes	12.99	2109.00	74.35
SENET	1	-	11.79	1730.16	75.77
	2	No	7.37	978.68	73.80
	2	Yes	7.37	978.68	75.23

From the results, we can see that the networks \mathbf{B} which only use group operation can greatly reduce the amount of parameters and computation, but at the same time, its accuracy is lower than that of original network **A** in all four network architecture. The networks **C** using the SI Unit can achieve the same amount of parameters and computational complexity as the networks **B** while maintaining a satisfying accuracy compared with the original networks **A**. Especially in lightweight networks (MobileNetV1 and MobileNetV2), the networks **C** using the SI Unit even achieve better results than that of the original networks **A**. It shows that SI Unit compensates for information blocking due to the group convolution. In addition, it also indicates that the information interaction in shallow networks is more important than that in deep networks.

Attention based Hierarchical Joint Decision

In order to evaluate the validity of the Attention based Hierarchical Joint Decision, we compare the original networks **A** which use general classification layer (Attention=No) and the networks **B** that utilizes the Attention based Hierarchical Joint Decision (Attention=Yes). We use the same settings as the former experiment to train these models. Results are shown in Table 4.

Table 4: Ablation Study on Attention based Hierarchical Joint Decision under different networks architecture.

Model	Attention	Params(M)	FLOPs(M)	Acc.(%)
MobileNet	No	4.23	567.72	74.33
	Yes	5.24	567.72	74.66
MobileNetv2	No	3.56	322.47	71.59
	Yes	2.43	322.47	73.24
ResNet34	No	21.79	3579.76	74.48
	Yes	22.32	3579.76	76.06
SENET	No	11.79	1730.16	75.45
	Yes	12.30	1730.16	75.50

We can see that networks \mathbf{A} using Attention based Hierarchical Joint Decision consistently achieve better performance than the original networks \mathbf{B} , at the cost of a small amount of additional computations. It shows that the Attention based Hierarchical Joint Decision is effective and also demonstrates that effective information interaction along the depth of network is necessary.

5 Conclusion

In this paper, we propose a novel lightweight convolutional neural network named SINet. In SINet, for information interaction along the width of network, we propose Exchange Shortcut Connection, which can integrate the information from different convolution groups without any extra computation cost. In addition, in order to achieve information interaction along the depth of network, we proposed Dense Funnel Layer and Attention based Hierarchical Joint Decision. Through experiments on the ImageNet dataset, we demonstrate that SINet outperforms the state-of-the-art lightweight models and widely-used general networks like VGG-16. Ablation studies on the CIFAR-100 datasets confirms the universality of our newly designed components in SINet.

References

- [Chen et al., 2018] L. C. Chen, G Papandreou, I Kokkinos, K Murphy, and A. L. Yuille. Deeplab: Semantic image segmentation with deep convolutional nets, atrous convolution, and fully connected crfs. *IEEE Transactions on Pattern Analysis and Machine Intelligence*, 40(4):834–848, 2018.
- [Chollet, 2017] François Chollet. Xception: Deep learning with depthwise separable convolutions. In *IEEE Conference on Computer Vision and Pattern Recognition*, pages 1251–1258, 2017.
- [He *et al.*, 2016] Kaiming He, Xiangyu Zhang, Shaoqing Ren, and Jian Sun. Deep residual learning for image recognition. In *CVPR*, pages 770–778, 2016.
- [Howard *et al.*, 2017] Andrew G Howard, Menglong Zhu, Bo Chen, Dmitry Kalenichenko, Weijun Wang, Tobias Weyand, Marco Andreetto, and Hartwig Adam. Mobilenets: Efficient convolutional neural networks for mobile vision applications. *arXiv preprint arXiv:1704.04861*, 2017.
- [Hu *et al.*, 2018] Jie Hu, Li Shen, and Gang Sun. Squeezeand-excitation networks. In *Proceedings of the IEEE conference on computer vision and pattern recognition*, pages 7132–7141, 2018.
- [Huang *et al.*, 2016] Gao Huang, Yu Sun, Zhuang Liu, Daniel Sedra, and Kilian Q. Weinberger. Deep networks with stochastic depth. In *European Conference on Computer Vision*, pages 646–661, 2016.
- [Huang et al., 2017] Gao Huang, Zhuang Liu, Laurens Van Der Maaten, and Kilian Q Weinberger. Densely connected convolutional networks. In *IEEE Conference on Computer Vision and Pattern Recognition*, pages 4700–4708, 2017.
- [Huang et al., 2018] Gao Huang, Shichen Liu, Laurens Van der Maaten, and Kilian Q Weinberger. Condensenet: An efficient densenet using learned group convolutions. In IEEE Conference on Computer Vision and Pattern Recognition, pages 2752–2761, 2018.
- [Ioffe and Szegedy, 2015] Sergey Ioffe and Christian Szegedy. Batch normalization: accelerating deep network training by reducing internal covariate shift. In International Conference on International Conference on Machine Learning, pages 448–456, 2015.
- [Krizhevsky et al., 2012] Alex Krizhevsky, Ilya Sutskever, and Geoffrey E Hinton. Imagenet classification with deep convolutional neural networks. In *International Confer*ence on Neural Information Processing Systems, pages 1097–1105, 2012.
- [Lu *et al.*, 2017] Jiasen Lu, Caiming Xiong, Devi Parikh, and Richard Socher. Knowing when to look: Adaptive attention via a visual sentinel for image captioning. In *IEEE Conference on Computer Vision and Pattern Recognition*, volume 6, page 2, 2017.
- [Luong *et al.*, 2015] Minh-Thang Luong, Hieu Pham, and Christopher D Manning. Effective approaches to

attention-based neural machine translation. *arXiv preprint* arXiv:1508.04025, 2015.

- [Ma et al., 2018] Ningning Ma, Xiangyu Zhang, Hai-Tao Zheng, and Jian Sun. Shufflenet v2: Practical guidelines for efficient cnn architecture design. In Proceedings of the European Conference on Computer Vision, pages 116– 131, 2018.
- [Ren et al., 2015] Shaoqing Ren, Kaiming He, Ross Girshick, and Jian Sun. Faster r-cnn: towards real-time object detection with region proposal networks. In International Conference on Neural Information Processing Systems, pages 91–99, 2015.
- [Russakovsky *et al.*, 2015] Olga Russakovsky, Jia Deng, Hao Su, Jonathan Krause, Sanjeev Satheesh, Sean Ma, Zhiheng Huang, Andrej Karpathy, Aditya Khosla, and Michael Bernstein. Imagenet large scale visual recognition challenge. *International Journal of Computer Vision*, 115(3):211–252, 2015.
- [Sandler et al., 2018] Mark Sandler, Andrew Howard, Menglong Zhu, Andrey Zhmoginov, and Liang-Chieh Chen. Mobilenetv2: Inverted residuals and linear bottlenecks. In IEEE Conference on Computer Vision and Pattern Recognition, pages 4510–4520, 2018.
- [Simonyan and Zisserman, 2014] Karen Simonyan and Andrew Zisserman. Very deep convolutional networks for large-scale image recognition. *arXiv preprint arXiv:1409.1556*, 2014.
- [Szegedy *et al.*, 2017] Christian Szegedy, Sergey Ioffe, Vincent Vanhoucke, and Alexander A Alemi. Inception-v4, inception-resnet and the impact of residual connections on learning. In *AAAI*, volume 4, page 12, 2017.
- [Wang et al., 2017] Fei Wang, Mengqing Jiang, Chen Qian, Shuo Yang, Cheng Li, Honggang Zhang, Xiaogang Wang, and Xiaoou Tang. Residual attention network for image classification. arXiv preprint arXiv:1704.06904, 2017.
- [Xie et al., 2017] Saining Xie, Ross Girshick, Piotr Dollár, Zhuowen Tu, and Kaiming He. Aggregated residual transformations for deep neural networks. In *IEEE Conference* on Computer Vision and Pattern Recognition, pages 5987– 5995. IEEE, 2017.
- [Zagoruyko and Komodakis, 2016] Sergey Zagoruyko and Nikos Komodakis. Wide residual networks. *arXiv preprint arXiv:1605.07146*, 2016.
- [Zhang et al., 2017] Ting Zhang, Guo-Jun Qi, Bin Xiao, and Jingdong Wang. Interleaved group convolutions. In *IEEE Conference on Computer Vision and Pattern Recognition*, pages 4373–4382, 2017.
- [Zhang et al., 2018] Xiangyu Zhang, Xinyu Zhou, Mengxiao Lin, and Jian Sun. Shufflenet: An extremely efficient convolutional neural network for mobile devices. In *IEEE Conference on Computer Vision and Pattern Recognition*, pages 6848–6856, 2018.
- [Zoph et al., 2018] Barret Zoph, Vijay Vasudevan, Jonathon Shlens, and Quoc V Le. Learning transferable architectures for scalable image recognition. In *IEEE Conference*

on Computer Vision and Pattern Recognition, pages 8697–8710, 2018.