Adaptive DDoS attack detection method based on multiple-

kernel learning

Jieren Cheng ^{1, 2, 4,} Chen Zhang^{1, *}, Xiangyan Tang¹, Victor S. Sheng³, Zhe Dong¹, Junqi Li¹, Jing Chen¹
¹College of Information Science & Technology, Hainan University, Haikou 570228, China.
²State Key Laboratory of Marine Resource Utilization in South China Sea, Haikou 570228, China.
³Department of Computer Science, University of Central Arkansas, Conway, AR 72035, USA.
⁴Key Laboratory of Inernet Information Retrieval of Hainan PROVince, Hainan University, Haikou 570228, China;

Correspondence should be addressed to Chen Zhang; 314848554@qq.com.

Distributed denial of service (DDoS) attacks have caused huge economic losses to society. They have become one of the main threats to Internet security. Most of the current detection methods based on a single feature and fixed model parameters cannot effectively detect early DDoS attacks in cloud and big data environment. In this paper, an adaptive DDoS attack detection method (ADADM) based on multiple kernel learning (MKL) is proposed. Based on the burstiness of DDoS attack flow, the distribution of addresses and the interactivity of communication, we define five features to describe the network flow characteristic. Based on the ensemble learning framework, the weight of each dimension is adaptively adjusted by increasing the inter-class mean with a gradient ascent and reducing the intra-class variance with a gradient descent, and the classifier is established to identify an early DDoS attack by training simple multiple kernel learning (SMKL) models with two characteristics including inter-class mean squared difference growth (M-SMKL) and intra-class variance descent (S-SMKL). The sliding window mechanism is used to coordinate the S-SMKL and M-SMKL to detect the early DDoS attack. The experimental results indicate that this method can detect DDoS attacks early and accurately.

1. Introduction

In recent years, the security of computer networks, chips, virtual networks and mobile devices has been widely concerned [1-3]. As an important platform for information exchange, computer network security has attracted much attention. In the security of computer network, Distributed denial of service (DDoS) attack is yet to be settled in a long time. DDoS is a traditional network attack method. It controls a large number of zombie machines sending a large number of invalid network request packets to a target host. It consumes and meaninglessly occupies the resources of the server, causing normal users to be unable to use the normal services provided by the target host [4]. Although the DDoS attack mode is simpler, its destruction power to the network is far more than other network attacks.

Moreover, this traditional attack method in recent years can still cause great damage to the Internet, and the frequency of launch, loss caused, complexity of DDoS, diversity of DDoS and difficulty of defense have increased more than before [5]. In June 2016, an ordinary U.S. jewelry online sales website was flooded with 35,000 HTTP requests (spam requests) per second, making the site unable to provide normal services. In October, DynDNS, which provides dynamic DNS services in the United States, was subject to large-scale DDoS attacks, resulting in access problems for multiple websites using DynDNS services, including GitHub, Twitter, Airbnb, Reddit, Freshbooks, Heroku, SoundCloud, Spotify, and Shopify. Twitter has even appeared in nearly 24 hours with a zero-visit situation. The reason why DDoS attacks have such a great destructive power is that DDoS uses a large

number of zombie machines to launch attacks on a certain target. Each zombie machine has powerful computing capability. Through the massive distributed processing capabilities of zombie machines, it is easy for a server to no longer have the ability to provide services to normal users [6]. On the other hand, DDoS attacks are easy to implement. Unlike other network attacks, DDoS attacks require only a large number of zombie machines and a small amount of network security knowledge to launch an effective attack. This easy-to-grasp network attack method makes the DDoS attack more powerful.

At present, under the traditional network environment, methods for defense against DDoS attacks mainly include attack detection and attack response [7]. DDoS Attack detection is based on attack signatures, congestion patterns, protocols, and source addresses as an important basis for detecting attacks, thereby establishing an effective detection mechanism. The detection model can be roughly divided into two categories: misuse-based detection and anomaly-based detection. Misuse-based detection is a technique based on feature-matching algorithms. It matches the collected and extracted user behavior features with the known feature database of DDoS attacks to identify whether an attack has occurred. Anomaly-based detection is adopted by monitoring systems. By establishing the target system and the user's normal behavior model, the monitoring systems can determine whether the states of the system and the user's activities deviate from the normal profile and can judge whether there is an attack. The attack response is to properly filter or limit the network traffic after the DDoS attack is initiated. The attack traffic to the attack target host is reduced as much as possible to mitigate the influence of the denial of a service attack.

With the rise of cloud computing technologies and software-defined networking (SDN) concepts, DDoS attack detection based on cloud computing environments and softwaredefined networks has received widespread attention [8, 9]. As a new computing model, cloud computing has powerful distributed computing capabilities, massive storage capabilities, and diverse service capabilities [10, 11]. It has become an important means of solving big data problems [12]. Therefore, establishing a cloud platform system is a necessary measure to effectively ensure cloud computing's reliability, stability and security [13-15].

In recent years, machine learning has been applied to the field of security [16]. The method of constructing an attack detection model using machine learning has been widely used [17, 18]. The machine learning method plays an important role in the traditional network environment, the cloud environment and software-defined network architecture. The reason is that the machine learning method can deeply mine the important information hidden behind the data and combine prior knowledge to discriminate and predict new data [19]. Therefore, compared with traditional detection methods, machine learning methods can exhibit better detection accuracy [20-24]. In the above analysis of defense measures, it can be known that the traditional network environment, cloud environment and software-defined network architecture all involve attack detection for the defense mechanism of DDoS. Therefore, studying the use of machine learning methods to identify DDoS attacks is of great significance. However, the data generated by the DDoS attack is often burst and diverse, and the background traffic size also has a greater impact on the detection model, thereby reducing the model's detection accuracy.

To solve the above problems, we propose a multiple-kernel learning DDoS attack detection method. The method uses the algorithm to extract five features and combines two multiple-kernel learning models with the adaptive feature weights to recognize attack flows and normal flows. For further improving the accuracy of DDoS attack detection, a sliding window mechanism is employed to coordinate two multiple-kernel learning models treating the detection results. Experiments show that our method can better distinguish DDoS attack flow from normal flow and can detect DDoS attacks earlier.

2. Related work

DDoS attacks can cause tremendous damage to a network and often subject the attacked party to great economic losses. This is one of the main ways that hackers initiate cyberattacks.

To reduce the damage of DDoS attacks, researchers have proposed a large number of attack detection methods in recent years. According to the application scenario, these methods can be divided into three categories: the detection method in the conventional network environment, the detection method in the cloud environment, and the detection method in the software-defined network (SDN) environment.

(1) The conventional network environment refers to the Internet environment generally established on the Internet based on an open system interconnect reference model (OSI). In this regard, Saied et al. proposed a method for detecting known and unknown DDoS attacks using artificial neural networks [25]. Bhuyan et al. proposed an empirical evaluation method for the measurement of low-rate and high-rate DDoS attack detection information [26]. Tan et al. proposed a DDoS attack detection method based on multivariate correlation analysis [27]. Yu et al. proposed a DDoS attack detection method based on the traffic correlation coefficient [28]. Wang et al. conducted an in-depth analysis of the characteristics of DDoS botnets [29]. Kumar and others used the Jpcap API to monitor and analyze DDoS attacks [30]. Khundrakpam et al. proposed an application-layer DDoS attack detection method combining entropy and an artificial neural network [31].

(2) The cloud environment refers to the

network service platform with cloud computing as the core technology. In this regard, Karnwal et al. proposed a defense method for XML DDoS and HTTP DDoS attacks under cloud computing platforms [34]; Sahi et al. proposed the check and defense method for TCP-flood DDoS attacks in the cloud environment [35]. Rukavitsyn et al. proposed a self-learning DDoS attack detection method in the cloud environment [36].

(3) Software-defined network refers to a new network architecture that adopts OpenFlow as the communication protocol and specifies the router as well as switch data exchange rules through the controller [37]. In this regard, Ashraf use machine-learning detection software to define DDoS attacks under the network [38]. Mihai-Gabriel proposed an intelligent elastic risk assessment method based on the neural network and risk theory in the SDN environment [39]. Yan et al. proposed an effective controller scheduling method to reduce DDoS attacks in softwaredefined networks [40]. Chin et al. proposed a DDoS flood attack method for selective detection of packets under SDN [41]. Dayal et al analyzed the behavioral characteristics of DDoS attacks under SDN [42]. Ye et al proposes a method of using SVM to detect DDoS attacks under the SDN environment [43]. Except the above detection methods used to ensure the security of the system, some efficient cryptography techniques can be applied to achieve privacy of the system [44-47].

In summary, the core issue of DDoS attack detection research is the construction of feature extraction and classification models. The attack detection methods in the above three environments can effectively detect DDoS attacks corresponding to the environment. However, in the detection of early DDoS attack, these defense methods do not have a good detection effect. In addition, most of these methods use a single feature and do not consider the impact of multidimensional features on the classifier. Therefore, an adaptive DDoS attack detection method is proposed in this paper. Firstly, we design the algorithms to extract five features. Secondly, through an ensemble learning framework, the five features are used to train two multi-kernel learning models and obtain the adaptive feature weights with gradient method. Finally, the sliding window mechanism is used to coordinate the two models to improve the detection accuracy.

3. DDoS attack feature extraction

3.1 Analysis of DDoS attack behavior

In the cloud environment, the botnets of DDoS attacks have distributed characteristics. Each zombie machine has the ability to independently calculate, send and process data packets, and the source IP address of the packets can also be forged. The advantage of these DDoS attacks make defense more difficult. However, under the background of time series, the characteristics of data packets generated by DDoS attacks are still quite different from those of normal users. The difference is reflected in the following three aspects:

(1) Asymmetry

DDoS attack is often caused by multiple zombie hosts sending a large number of packets to a host without the host's response. These useless packets quickly consumes the host's service resources so that the host can no longer provide services to other users. With this feature, the DDoS attack behavior is such that there are a large amount of packets sent to the host form the zombie hosts, and there are no or a small amount of packets sent to the zombie hosts form the host. The IP data packet often presents a situation in which multiple-source IP addresses point to the same or several destination IP addresses, which is expressed as the asymmetry of the source IP as well as the destination IP in sending and receiving.

(2) Interactivity

Assuming that there are A (zombie host) and B (attacked host). When an attack occurs, there are two main communication ways as follows: (1) A sends packets to B (denoted as $A \rightarrow B$); (2) A and B send packets to each other (denoted as $A \neq B$). And the packet amount sent with the way $(A \rightarrow B)$ is much more than those sent with the way $(A \neq B)$. Therefore, the interactivity of DDoS attack flow has different states in communication direction and amount compared with normal flow.

(3) Distribution

According to the characteristics of DDoS attack, when an attack occurs, the number of the hosts that launch the attack is much larger than that of the attacked hosts. And the number of the source IP address is much larger than that of the destination IP address, so that the source address and the destination address have different distribution characteristics. In addition, because DDoS attacks generate useless requests, so compared to normal flows, the host ports of accessed by the attack requests are more dispersed. Therefore, the distribution of the ports is different in normal flows and attack flows.

Due to the limited ability of a single feature to express data, it cannot fully reflect the characteristics of the DDoS attack. Therefore, to effectively express the characteristics of the DDoS attack, this paper selects five feature extraction methods based on the above characteristics. That is, the address correlation degree (ACD) combines the traffic burstiness, flow asymmetry, and source IP address distribution of DDoS attack; the IP flow features value (FFV) exploits the asymmetry of attack flows and the distribution of source IP addresses; the IP flow's interaction behavior feature (IBF) uses the different interactivity between normal flows and attack flows on the network; the IP flow multi-feature fusion (MFF) exploits the different behavioral characteristics of normal flows as well as DDoS attack flows and integrates the multiple characteristics of DDoS attack flows; the IP flow address half interaction anomaly degree (HIAD) focuses on the characteristics of the aggregated attack flows that are mixture of a large number of normal background flows. In order to make the feature richer in representation, we refer to several articles and combine the five feature extraction algorithms, besides removing the less impactful parameters to form a multidimensional feature for DDoS attack detection. [46–52].

3.2 DDoS attack feature extraction

In the cloud environment, assume that network F flow follows: is as $<(t_1 s_1, d_1, p_1), (t_2 s_2, d_2, p_2), \dots, (t_n s_n, d_n, p_n) >$ in а certain unit of time, where t_i, s_i, d_i, p_i denotes the time, source IP address, destination IP address and the port of the i(i = 1, 2, ..., n) -th data packet, respectively. All data packets which contain source IP address A_i and destination IP address A_i are denoted as class $SD(A_i, A_j)$. All data packets with source IP address A_i are denoted as class $IPS(A_i)$. All data packets with destination IP address A_i are denoted as class $IPD(A_i)$. The packets with source IP address A_i which exist in the class $IPS(A_i)$ and class $IPD(A_i)$ are denoted as $IF(A_i)$. The packets with source IP address A_i which exist in class $IPS(A_i)$ and do not exist class $IPD(A_i)$ are denoted as $SH(A_i)$. The number

of the different ports in $SH(A_i)$ is denoted as $Port(SH(A_i))$. The packets with the destination IP address A_i which do not exist in class $IPS(A_i)$ and exist in class $IPD(A_i)$ are denoted as $DH(A_i)$. The number of the different ports in $DH(A_i)$ is denoted as $Port(DH(A_i))$.

Definition 1: If there are different destination IP addresses A_j and A_k , making classes $SD(A_i, A_j)$ and $SD(A_i, A_k)$ both non-null, then delete the class where all source IP address A_i packets reside.

Assume that the last remaining classes are denoted as $ACS_1, ACS_2, \dots, ACS_m$, and are statistically calculated to gain the ACD. The detailed formulation is as follows:

$$ACD_F = \sum_{i=1}^{m} W(ACS_i)$$
(1)

this

part

In

 $W(ACS_i) = \theta_1 Port(ACS_i) + (1 - \theta_1) Packet(ACS_i)(0 < \theta_1 < 1)$ where $Port(ACS_i)$ is the number of different ports in class ACS_i , $Packet(ACS_i)$ is the number of data packets in class ACS_i , and θ_1 is the weighted value.

Definition 2: If all the packets whose destination IP address is A_j form the unique class $SD(A_i, A_j)$, delete the class where the packet with the destination IP address is A_i .

Assume that the last remaining classes are denoted as $SDS_1, SDS_2, \dots, SDS_l$, and all packets in these remaining classes with the destination IP address A_j are denoted as $SDD(A_j)$, and all the classes are denoted as

$$SDD_1, SDD_2, \dots, SDD_m$$
. The FFV is

defined as follow:

$$FFV_F = \left(\sum_{i=1}^{m} CIP(SDD_i) - m\right) \quad (2)$$

 $CIP(SDD_i)$ in formula (2) is presented as follows:

$$CIP(SDD_i) = Num(SDD_i) + \theta_2 \sum_{j=1}^{Num(SDD_i)} OA(Pack(A_j)) + (1 - \theta_2) (OB(Port(SDD_i)) - 1)^{(3)}.$$

In this equation, $0 \le \theta_2 \le 1$, $Num(SDD_i)$ is the number of different source IP address in SDD_i ;

$$OA(Pack(A_j)) = \begin{cases} Pack(A_j) & Pack(A_j) / \Delta t > \theta_{g} \\ 0 & Pack(A_j) / \Delta t \le \theta_{g} \end{cases}$$

, $Pack(A_i)$ is the number of source IP addresses

 A_j in SDD_i , and θ_3 is the threshold of the number of packets:

$$OB(Port(SDD_i)) = \begin{cases} Port(SDD_i) & Port(SDD_i) / \Delta t > \theta \\ 0 & Port(SDD_i) / \Delta t \le \theta \end{cases}$$

, $Port(SDD_i)$ is the number of different destination ports in SDD_i , θ_4 is the threshold of the number of ports, and Δt is the sampling time.

Definition 3: Assume that the IF flow is IF_1, IF_2, \ldots, IF_M , the SH class is denoted as SH_1, SH_2, \ldots, SH_S , and the DH class is denoted as DH_1, DH_2, \ldots, DH_M ; then, define IBF as follows:

$$IBF = \frac{1}{M+1} (|S - D| + \sum_{i=1}^{3} over(Port(SH_i)) + \sum_{i=1}^{D} over(Port(DH_i)))$$

$$(4)$$

$$over(x) = \begin{cases} x & x / \Delta t > \theta_5 \\ 0 & x / \Delta t \le \theta_5 \end{cases}, \text{ where } \theta_5 \text{ is the}$$

threshold of the amount of port. M in formula (4) is the number of IF flows within Δt , |S-D| is the absolute value of the difference value between the number of source IP addresses and the number of destination IP addresses for all SH and DH flows in Δt .

Definition 4: Assume that the resulting SD classes are $SD_1, SD_2, \dots SD_l$ and IF classes are $IF_1, IF_2, \cdots IF_M$. The number of packets of source IP address A_i in class IF_i is denoted as Sn_i , where i = 1, 2, ..., M; the number of packets of all interworking flow classes is denoted as SN; and the source semi-interactive flow class is denoted as $SH_1, SH_2, \cdots SH_s$. The number of different port in class SH_i is denoted as $Port(SH_i)$, where i = 1, 2, ..., S; the destination semi-interactive class is denoted as $DH_1, DH_2, \cdots DH_D$; and the number of different port in class DH_i is denoted as $Port(DH_i)$, where i = 1, 2, ..., D.

The weighted value of all packets in SH class is defined as follows: $Weight_{SH} = \sum_{i=1}^{s} oversh (Packet(SH_i))$ (5)

The weighted value of all packets in SD classes is defined as follows:

$$Weight_{SD} = \sum_{i=1}^{L} oversd \left(Packet(SD_i) \right) \quad (6)$$

The weighted value of the number of packets of network flow F in unit time T is as follows:

$$Weight_{packet} = flag(Weight_{SD})Weight_{SD} + Weight_{SD}$$
(7)

In these equations,

$$oversh(x) = \begin{cases} x, x/\Delta t > \theta_6 \\ 0, x/\Delta t \le \theta_6 \end{cases}$$
$$oversd(x) = \begin{cases} x, x/\Delta t > \theta_7 \\ 0, x/\Delta t \le \theta_7 \end{cases}$$
$$flag(x) = \begin{cases} 0, x > 0 \\ 0, x > 0 \end{cases}$$
 At is compliant time.

$$flag(x) = \begin{cases} 0, x > 0\\ 1, x = 0 \end{cases}, \ \Delta t \text{ is sampling time} \\ \end{cases}$$

 θ_6 and θ_7 are SH-type packet number abnormality thresholds; *Packet*(*SD_i*) is the number of packets in *SD_i*, *I* = 1, 2, ..., *n*. The weighted value of the number of different ports in the SH and DH classes is as follows:

$$Weight_{port} = \sum_{i=1}^{S} overp(Port(SH_i)) +$$

$$\sum_{j=1}^{D} overp(Port(DH_j))$$
(8)

where,
$$overp(x) = \begin{cases} x, x / \Delta t > \theta_8 \\ 0, x / \Delta t \le \theta_8 \end{cases}$$
, Δt is

sampling time, θ_8 is the SH-type port number abnormality threshold.

In this part we define the MFF is as follows:

$$MFF_{F} = \frac{S + Weight_{port} + Weight_{packet}}{M+1} \qquad (9)$$

where
$$f(x) = \begin{cases} x, x \ge 1 \\ 1, x \le 1 \end{cases}$$
.

Definition 5: The number of SH flows with different source IP addresses and the same destination IP address A_i is denoted as hn_i . The SH class with the same destination IP address A_i flow is denoted as $HSD(hn_i, A_i)$, where i = 1, 2,..., n.

Assume that all HSD classes are $HSD_1, HSD_2, \dots HSD_k$, and the number of different destination port in the class HSD_i is

expressed as $Port(HSD_i)$, where i = 1, 2, ..., k.

The HIAD is defined as follows:

$$HIAD_{F} = \left(\sum_{i=1}^{k} \left(hn_{i} + weight\left(Port\left(HSD_{i}\right)\right)\right)\right) \quad (10)$$

In eq. (10), $weight(x) = \begin{cases} x, x / \Delta t > \theta_{9} \\ 0, x / \Delta t \le \theta_{9} \end{cases}$

 Δt is sampling time, and θ_9 is the threshold for different destination port.

4. The DDoS attack detection model

The establishment of an attack detection model is an important part of the whole detection process. Based on the behavior of DDoS attack, we extract *ACD*, *IBF*, *MFF*, *HIAD* and *FFV* features to express the inherent rules of attack flows. The disadvantages of the current DDoS attack detection models are summarized as follows: (1) some models highly depend on the selection of kernel function; (2) some models require data with highly stable value; (3) some models can only fit linear rules, but DDoS attack can generate linearly inseparable data due to abrupt, unstable and stochastic characteristics. Considering that the multiple-kernel learning model has a low requirement for data stability and can be used for nonlinear fitting, furthermore, it can treat flexibly linear and nonlinear data, this paper proposes an adaptive DDoS attack detection method based on the ensemble learning framework.

4.1 The multiple-kernel learning model

The multiple-kernel learning (MKL) model is developed from the original single- kernel SVM. In single- kernel SVM, a SVM only uses one kernel function to map the sample to high dimensional spaces. By comparison, the multiplekernel learning model uses multiple-kernel functions with weight to map the sample to highdimensional space. Therefore, it has higher flexibility and adaptability on heterogeneous data.

The multiple kernel learning is defined as follows: given training set

 $T = \{(x_1, y_1), (x_2, y_2) \cdots (x_n, y_n)\},$ testing set $C = \{x_1, x_2 \cdots x_s\}, x_i \in \mathbb{R}^d,$ $x_k \in \mathbb{R}^d, y_i \in (-1, +1), \mathbb{R} \text{ is real-number set},$ d is data dimension, $i = 1, 2, \cdots, n,$ $k = 1, 2, \cdots s \in K_1(x, x'), K_2(x, x') \cdots K_M(x, x')$

are kernel functions in $R^d \times R^d$, $\phi_1, \phi_2 \cdots \phi_M$ is a kernel mapping for each function. In the classic multiple-kernel learning SimpleMKL [53], the objective function of the hyperplane is as follows:

$$f(x) = \sum_{m=1}^{M} (\omega_m, \phi_m(x)) + b$$
 (11)

where ω_m is the weight for each kernel function, and *b* is bias. The relaxation factor is ξ . According to the principle of minimum structure, the objective function can be optimized as follows:

$$\min \psi(\omega_{\rm m}, b, \xi, d) = \frac{1}{2} \sum_{m=1}^{M} \frac{1}{d_m} \|\omega_{\rm m}\|_{{\rm H}_{\rm m}}^2 + C \sum_{i=1}^{n} \xi_i \quad (12)$$

s.t.

$$\begin{cases} y_i \sum_{m=1}^{M} \omega_m \cdot \varphi(x_i) + y_i b \ge 1 - \xi_i \\ \sum_{m=1}^{M} d_m = 1 \cdot d_m \ge 0 \\ \xi_i \ge 0 \end{cases}$$
(13)

By the two-order alternation optimization, the formula (12) can be converted to the optimization problem with d_m as the variable:

$$\min_{d \ge 0} J(d), \sum_{m=1}^{M} d_m = 1$$
(14)

s.t.

$$\begin{cases} \min_{\omega_m, b, \xi} = \frac{1}{2} \sum_{m=1}^{M} \frac{1}{d_m} \|\omega_m\|_{\mathbf{H}_m}^2 + C \sum_{i=1}^{n} \xi_i \\ \mathbf{y}_i \sum_{m=1}^{M} \omega_m \cdot \varphi(x_i) + \mathbf{y}_i b \ge 1 - \xi_i \\ \xi_i \ge 0 \end{cases}$$
(15).

The Lagrange function of J(d) is as follows:

$$\mathbf{L} = \frac{1}{2} \sum_{m=1}^{M} \frac{1}{d_m} \| \boldsymbol{\omega}_m \|_{\mathbf{H}_m}^2 + \mathbf{C} \sum_{i=1}^{n} \boldsymbol{\xi}_i + \sum_{i=1}^{m} \alpha_i (1 - \boldsymbol{\xi}_i - \mathbf{y}_i \sum_{m=1}^{M} \boldsymbol{\omega}_m \cdot \boldsymbol{\varphi}_m (x_i) + \mathbf{y}_i b) + \sum_{i=1}^{n} \boldsymbol{v}_i \boldsymbol{\xi}_i$$
(16)

where α_i, V_i are Lagrange operators. First,

 ω_m, b, ξ_i are calculated for partial derivatives.

Then, the extremums are gained when the partial derivatives are "0." Finally, extremums are brought into the Lagrange function, which can be further changed to:

$$\max Q(\alpha) = -\frac{1}{2} \sum_{i,j=1}^{m} \alpha_i \alpha_j y_i y_j K_d(x_i, x_j) + \sum_{i=1}^{n} \alpha_i (17)$$

s.t.

$$\begin{cases} \sum_{i}^{n} \alpha_{i} y_{i} = 0\\ C \geq \alpha_{i} \geq 0\\ K_{d}(x_{i}, x_{j}) = \sum_{m=1}^{M} d_{m} k_{m}(x_{i}, x_{j}) \end{cases}$$
(18)

The gradient descent method is used to adjust J(d) on d, update d, and optimize the das well as a alternately. Then, an optimal solution is obtained:

$$\alpha^* = (\alpha_1, \alpha_2, \cdots, \alpha_n)$$
; that is, the original

objective function eventually turns into (19). The detailed formulation is as follows:

$$f(x) = \sum_{i=1}^{n} \alpha_{i}^{*} y_{i} \sum_{m=1}^{M} d_{m} K_{d}(x_{i}, x_{j}) + b \qquad (19)$$

 $x_j \in C$. When the test set data as x_j is

inputted to f(x), the object function can determine the category of test set data.

4.2 The attack detection model based on

multiple-kernel learning

The SimpleMKL model can be suitable for the all dimension weight values with "1". But it cannot fully exert the different features. This paper uses the feature weights to control the effect of different features on the model. To gain the appropriate feature weights in the SimpleMKL model, we combine the gradient method to optimize the weight parameters, so that the detection accuracy is further improved.

We marked ACD as x_1 , IBF as x_2 , MFF

as x_3 , HIAD as x_4 , and FFV as x_5 , then the feature value vector is $F = (x_1, x_2, x_3, x_4, x_5)$, and the marked weight vector is $W = (w_1, w_2, w_3, w_4, w_5)$. Combinatorial

features are $CF = F * W^T$, and the mean value of each dimension of normal flow is u_{11} , u_{12} , u_{13} , u_{14} , or u_{15} . Note the mean value of each dimension of the attack flow is u_{21} , u_{22} , u_{23} ,

$$u_{24}$$
 , or u_{25} .

The inter-class mean squared difference is expressed as follows:

$$M = [w_1 * (u_{11} - u_{21})]^2 + [w_2 * (u_{12} - u_{22})]^2 +$$
$$[w_3 * (u_{13} - u_{23})]^2 + [w_4 * (u_{14} - u_{24})]^2 + [w_5 * (u_{15} - u_{25})]^2$$
The normal intra-class variance is denoted:
$$S_1 = \sum_{i=1}^n [w_1 * (x_{i1} - u_{11})]^2 + [w_2 * (x_{i2} - u_{12})]^2 + [w_3 * (x_{i3} - u_{13})]^2 +$$

$$[w_4^*(x_{i4} - u_{14})]^2 + [w_5^*(x_{i5} - u_{15})]^2$$

The attack intra-class variance is denoted:

$$S_{2} = \sum_{i=1}^{n} [w_{1} * (x_{i1} - u_{21})]^{2} + [w_{2} * (x_{i2} - u_{22})]^{2} + [w_{3} * (x_{i3} - u_{23})]^{2} + [w_{4} * (x_{i4} - u_{24})]^{2} + [w_{5} * (x_{i5} - u_{25})]^{2}$$

The intra-class variance is $S = S_1 + S_2$.

To improve classification accuracy and ensure a rapid convergence of functions, on the one hand, we should try to improve the mean difference between positive and negative samples, so that the two kinds of samples are far away from each other, that is, we should increase the M value. On the other hand, we should minimize the differences between samples. The variance corresponding to each dimension should be as small as possible, thus reducing the S value. Therefore, the classification model needs to train two different classifiers to classify the samples. One classifier is inter-class mean squared difference growth (M-SMKL) and the other classifier is intra-class variance descent (S-SMKL). In combination with the SimpleMKL framework formula (12), the above problems can be transformed into (20). The detailed formulation is as follows:

$$\begin{cases} \max_{x_{ij}\in F} \alpha M + \min_{x_{ij}\in F} \beta S\\ \min\psi(\omega_{\rm m}, b, \xi, d, w) = \frac{1}{2} \sum_{m=1}^{M} \frac{1}{d_m} \|\omega_{\rm m}\|_{{\rm H}_{\rm m}}^2 + {\rm C} \sum_{i=1}^{n} \xi_i \end{cases}$$
(20)

s.t.

$$\begin{cases} \mathbf{y}_{i} \sum_{m=1}^{M} \boldsymbol{\omega}_{m} \cdot \boldsymbol{\varphi}(wx_{i}) + \mathbf{y}_{i} b \geq 1 - \boldsymbol{\xi}_{i} \\ \sum_{m=1}^{M} \boldsymbol{d}_{m} = \mathbf{1} \boldsymbol{d}_{m} \geq 0 \\ \boldsymbol{\xi}_{i} \geq 0 \\ \boldsymbol{M} < \boldsymbol{\sigma}_{1} \\ \boldsymbol{S} > \boldsymbol{\sigma}_{2} \end{cases}$$
(21)

If $\alpha >> \beta$, the objective function is M-

SMKL. If $\beta >> \alpha$, the objective function is S-

SMKL. α and β are converted to the learning rate of formula (29).

To solve the above problems, we use the way of iterative updating weights to get the objective function. The details are as follows. Firstly, the weights of each feature are assigned initial values. Secondly, combine with the (20) and (21) to gain optimal function of this time. The mathematical form is expressed as follows:

$$\max Q(\alpha) = -\frac{1}{2} \sum_{i,j=1}^{m} \alpha_i \alpha_j y_i y_j K_d(wx_i, wx_j) + \sum_{i=1}^{n} \alpha_i$$
⁽²²⁾

s.t.

$$\begin{cases} \sum_{i}^{n} \alpha_{i} y_{i} = 0 \\ C \ge \alpha_{i} \ge 0 \\ K_{d}(wx_{i}, wx_{j}) = \sum_{m=1}^{M} d_{m} k_{m}(wx_{i}, wx_{j}) \end{cases}$$
(23)

The optimal equation obtained using the

above equations (22) and (23) is as follows:

$$f(x) = \sum_{i=1}^{n} \alpha_i^* y_i \sum_{m=1}^{M} d_m K_d(wx_i, wx_j) + b.$$
 (24)

To further determine whether the optimal equation has achieved good results, this paper sets two constraint conditions for M-SMKL and S-SMKL respectively without conflict with the formula (21) constraint conditions. These constraint conditions is expressed as follows:

The constraint conditions of M-SMKL are as follows:

$$\begin{vmatrix} t_{1} < |M_{i+1} - M_{i}| < t_{2} < |M_{i} - M_{i-1}| < t_{3} \\ \frac{f(M_{i})}{f(S_{i})} - \frac{f(M_{i-1})}{f(S_{i-1})} > p_{1} \\ \frac{f(M_{i})}{f(S_{i})} - \frac{f(M_{i+1})}{f(S_{i+1})} > p_{2} \end{vmatrix}$$
(25).

ſ

ſ

The constraint conditions of S-SMKL are as follows:

$$\begin{vmatrix} t_{4} < |S_{i} - S_{i-1}| < t_{5} < |S_{i+1} - S_{i}| < t_{6} \\ \frac{f(M_{i})}{f(S_{i})} - \frac{f(M_{i-1})}{f(S_{i-1})} > p_{3} \\ \frac{f(M_{i})}{f(S_{i})} - \frac{f(M_{i+1})}{f(S_{i+1})} > p_{4} \end{vmatrix}$$
(26)

where the values of p_1 , p_2 , p_3 , p_4 are close to "0"; the values of t_1 , t_2 and t_3 are close to "1"; the values of t_4 , t_5 , t_6 are close to "7.5". If the constraint condition is satisfied, the algorithm will be stopped and the formula (24) will become the optimal function, otherwise, the each dimension weight will be updated iteratively. The gradient of M and S corresponding to the each dimension weight is as follows:

$$\begin{cases} \frac{\partial M}{\partial w_{1}} = 2w_{1}(u_{11} - u_{21})^{2} \\ \frac{\partial M}{\partial w_{2}} = 2w_{2}(u_{12} - u_{22})^{2} \\ \frac{\partial M}{\partial w_{3}} = 2w_{3}(u_{13} - u_{23})^{2} \\ \frac{\partial M}{\partial w_{4}} = 2w_{4}(u_{14} - u_{24})^{2} \\ \frac{\partial M}{\partial w_{5}} = 2w_{5}(u_{15} - u_{25})^{2} \end{cases}$$
(27)

$$\frac{\partial S}{\partial w_{1}} = 2 \left[w_{1} \left(\sum_{i=1}^{n_{1}} x_{11}^{2} - n_{1} u_{11}^{2} \right) + w_{1} \left(\sum_{i=1}^{n_{2}} x_{21}^{2} - n_{2} u_{21}^{2} \right) \right] \\ \frac{\partial S}{\partial w_{2}} = 2 \left[w_{2} \left(\sum_{i=1}^{n_{1}} x_{12}^{2} - n_{1} u_{12}^{2} \right) + w_{2} \left(\sum_{i=1}^{n_{2}} x_{22}^{2} - n_{2} u_{22}^{2} \right) \right] \\ \frac{\partial S}{\partial w_{3}} = 2 \left[w_{3} \left(\sum_{i=1}^{n_{1}} x_{13}^{2} - n_{1} u_{13}^{2} \right) + w_{3} \left(\sum_{i=1}^{n_{2}} x_{23}^{2} - n_{2} u_{23}^{2} \right) \right] (28) \\ \frac{\partial S}{\partial w_{4}} = 2 \left[w_{4} \left(\sum_{i=1}^{n_{1}} x_{14}^{2} - n_{1} u_{14}^{2} \right) + w_{4} \left(\sum_{i=1}^{n_{2}} x_{24}^{2} - n_{2} u_{24}^{2} \right) \right] \\ \frac{\partial S}{\partial w_{5}} = 2 \left[w_{5} \left(\sum_{i=1}^{n_{1}} x_{15}^{2} - n_{1} u_{15}^{2} \right) + w_{5} \left(\sum_{i=1}^{n_{2}} x_{25}^{2} - n_{2} u_{25}^{2} \right) \right]$$

where n_1 is the number of the normal flow

feature of the training sample; n_2 is the number of the attack flow feature of the training sample. According to gradients in equations (27) and (28), the weight of each dimension is updated as follows (29):

$$\begin{aligned}
 & w_{1} = w_{1} + 2 * lr_{1} * \frac{\partial M}{\partial w_{1}} - 2 * lr_{2} * \frac{\partial S}{\partial w_{1}} \\
 & w_{2} = w_{2} + 2 * lr_{1} * \frac{\partial M}{\partial w_{2}} - 2 * lr_{2} * \frac{\partial S}{\partial w_{2}} \\
 & w_{3} = w_{3} + 2 * lr_{1} * \frac{\partial M}{\partial w_{3}} - 2 * lr_{2} * \frac{\partial S}{\partial w_{3}} \\
 & w_{4} = w_{4} + 2 * lr_{4} * \frac{\partial M}{\partial w_{4}} - 2 * lr_{2} * \frac{\partial S}{\partial w_{4}} \\
 & w_{5} = w_{5} + 2 * lr_{1} * \frac{\partial M}{\partial w_{5}} - 2 * lr_{2} * \frac{\partial S}{\partial w_{5}}
 \end{aligned}$$
(29)

where lr_1 is the learning rate of gradient ascent;

 lr_2 is the learning rate of gradient descent. lr_1 has the same function as α and lr_2 has the

same function as β . Each weight of the updated is multiplied by each original feature accordingly and the next round of iteration is carried out

4.3 Framework of multiple-kernel learning

detection based on ensemble learning

We input the multidimensional data with weight and set the learning rate. Then two different classifiers are trained. M-SMKL is trained by increasing the M value mainly with reducing the S value secondarily and the S-SMKL is trained by reducing the S value mainly with increasing the M value secondarily. During the training process, the M value and the S value are constantly updated with the method of gradient rising and descending until the constraint conditions are met. The flowchart is provided in Figure 1.

The detection process is as follows: firstly, the test data is multiplied with two different weight vector which are trained earlier; secondly, the calculated data are inputted to the corresponding M-SMKL and S-SMKL model; finally, use the sliding window mechanism to coordinate two kinds of models. The sliding window mechanism is described as follows. Firstly, a sliding window with a size of n is created. Secondly, the trained M-SMKL classifies the test data and obtain the first classification results; the trained S-SMKL classifies the test data and obtain the second classification results. Finally, four kinds of ways are used to cooperatively treat the first classification results and the second classification results, the details are as follows: (1) if M-SMKL and S-SMKL identify that the current data category is both normal, the current data category is judged to be normal; (2) if M-SMKL and S-SMKL identify that the current data category is both attack, the current data category is judged to be attack; (3) if M-SMKL identify that the current data category is normal but S-SMKL identify that the current data category is attack, the current data category is judged to be attack; (4) if M-SMKL identify that the current data category is attack but S-SMKL

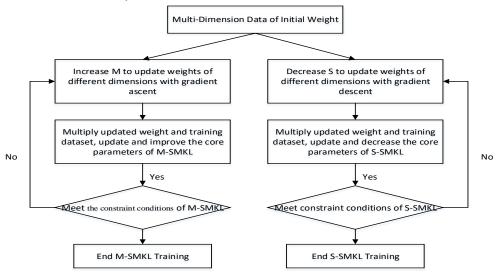


Figure 1: Flow chart of multiple-kernel learning training process based on ensemble Learning the two samples as separate as possible. M-SM

identify that the current data category is normal, then, step 1. move the starting point of the sliding window to the current position of the test data in the first classification result, and map the end point of the sliding window to the n-1 position of the first classification results; step 2. if the results in the sliding window are all attack, the current data category is judged to be attack, otherwise, the current data category is judged to be normal. The flow chart is provided in Figure 2.

The reason for the training of two kinds of SMKL is that S-SMKL focuses on reducing the difference between the data of each dimension and can assemble the two types of samples in their respective central positions. However, S-SMKL does not consider the location of the two samplecenter points. Although a better classification feature can be maintained on the whole, it is impossible to identify DDoS attacks earlier because of center distance of the normal flow and attack flow is small. M-SMKL focuses on the difference between the two types of data centers and maximizes the sample centers distance between the two types of sample centers, making the two samples as separate as possible. M-SMKL can expand the distance of different class so that the attack flow can be identified earlier but it makes intra-class data dispersed, causing default results. Therefore, the sliding window mechanism is adopted to coordinate the two models to detect early DDoS accurately.

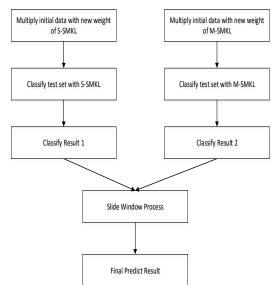
5. Experimental analysis

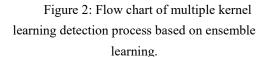
5.1 Experimental Data Sets and Evaluation

Standards

The data set used for this experiment is the CAIDA "DDoS Attack 2007" data set [54]. This data set contains an [L1] Distributed Denial of Service (DDoS) anonymous traffic attack for approximately one hour on August 4, 2007. The total size of the data set is 21 GB, which accounts for approximately one hour (20:50:08 UTC–21:56:16 UTC). Attacks began around 21:13, causing the network load to grow rapidly (in minutes) from approximately 200 kbits/s to 80 megabits/s. One hour of attack traffic is divided

into 5 minutes of files and stored in PCAP format. The contents of this data set are TCP network traffic packets. Each TCP packet contains the source address, destination address, source port, destination port, packet size, and protocol type. The duration of normal flow data used in this paper is 2 minutes in total, and the duration of attack data is 5 minutes in total.





The hardware equipment adopted is 8 GB memory, Intel Core i7 processor and a computer with a Windows 10 64-bit system; the development environment is MATLAB 2014a and Codeblocks 10.05. The evaluation criteria used in this paper consist of the detection rate (DR), the false alarm rate (FR), and total error rate (ER).

Assume that TP indicates that the number of normal test samples is properly marked, FP indicates the number of normal test samples that have been incorrectly marked, TN indicates the number of attack test samples that are correctly marked, and FN indicates the number of attack test samples that have been incorrectly marked:

$$\begin{cases}
DR = \frac{TN}{TN + FN} \\
FR = \frac{FP}{TP + FP} \\
ER = \frac{FN + FP}{TP + FP + TN + FN}
\end{cases}$$
(30)

We used the above five feature extraction algorithms to extract features from the data set. The extracted feature values are normalized and used as a training set. The data in the training set can be regarded as the regularity of the change in network traffic. The network traffic has an abrupt and volatile nature. Therefore, although the collected network data have similarities with the conventional ones, they still have a certain degree of difference. To simulate this phenomenon for verifying the effectiveness of the presented method, three types of data are generated as follows: (1) Each normal flow feature values and attack flow feature values are multiplied by random number; (2) only the attack flow feature values are multiplied by random number; (3) only the normal flow feature values are multiplied by random number.

5.2 Experimental Results and Analysis

Five features are used to extract feature data from attack data and normal data, and positive as well as negative sample sets are obtained. The sampling time is set to 1 s, and the remaining parameters of the five feature extraction methods are set as follow: $\theta_1 = 0.5$, $\theta_2 = 0.5$, $\theta_3 = 3$, $\theta_4 = 3$, $\theta_5 = 3$, $\theta_6 = 3$, $\theta_7 = 3$, $\theta_8 = 3$, and $\theta_9 =$ 3. A total of normal feature values is 211 and a total of attack feature values is 280. Figure 3-9 illustrates the feature values extracted by the five algorithms.

As illustrated in Figure 3, the early attack feature values of DDoS attack are close to the normal feature values. This is because there are a large number of bidirectional flows in the early stage of the DDoS attack and these bidirectional flows gradually decrease with the increase of the attack degree. Therefore, using the ACD as a feature after 70 seconds can significantly reflect the difference between the attack flow and the normal flow. ACD can be able to reflect the difference between normal flow and attack flow earliest.

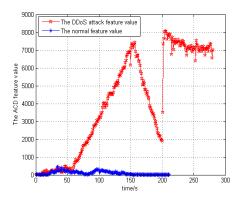


Figure 3: The ACD feature graph of DDoS attack flow and normal flow.

As illustrated in Figure 4, compared with ACD, although IBF does not recognize the attack flow earlier, the distribution range of its feature values is more uniform and presents a certain degree of volatility. This makes the feature less susceptible to individual outliers.

As illustrated in Figure 5, the FFV feature is very similar to the ACD, but as illustrated in Figure. 6 and Figure 7, in the initial stage, the FFV is more capable of reflecting the difference between the attack flow and the normal flow than the ACD is.

As illustrated in Figure 8, although the MFF feature cannot determine the attack flow and the normal flow as early as possible, it can make the feature values of the attack stage more stable, so that it can avoid the outliers of attack flows.

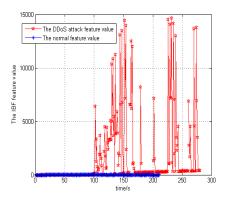


Figure 4: The IBF feature graph of DDoS attack flow and normal flow.

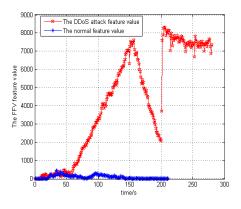


Figure 5: The FFV feature graph of DDoS attack flow and normal flow.

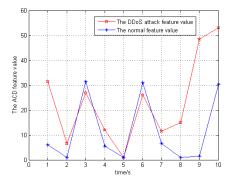


Figure 6: The ACD feature graph of DDoS attack flow and normal flow in the first 10 seconds.

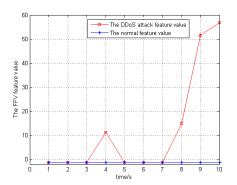


Figure 7: The FFV feature graph of DDoS attack flow and normal flow in the first 10 seconds.

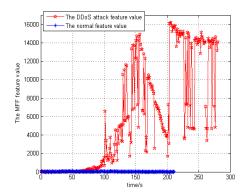


Figure 8: The MFF feature graph of DDoS attack flow and normal flow.

As illustrated in Figure 9, it can be seen from the value of the ordinate that the HIAD best reflects the difference between the normal flow and the attack flow while having better stability in the latter half of the attack flow. After the early data, this feature can greatly distinguish between normal flow and abnormal flow, influence the classifier more and make better decisions.

In summary, all five features have their own unique characteristics. To make full use of the characteristics of each feature, the feature values extracted by these five algorithms are each used as a five-dimensional-feature data set. Using these five feature values as training sets, two multiple kernel learning models dominated by gradient ascent and gradient descent are trained into the algorithm, and corresponding five-dimensional feature weight vectors are obtained. Finally, according to the framework

of figure 2, the classification results of test set are obtained and are used to verify the effectiveness of method. The parameters of M-SMKL are set as follow: $l_{r_1} = 2 * 10^{-5}, l_{r_2} =$ $2*10^{-3}$, $t_1 = 1.002$, $t_2 = 1.0065$, $t_3 =$ 1.007, $p_1 = 0.000084$, and $p_2 = 0.000001$. The parameters of S-SMKL are set as follow: $\mathbf{l}_{r_1} = 2 * 10^{-5} \quad , \quad \mathbf{l}_{r_2} = 2 * 10^{-2} \quad , \quad t_4 =$ 7.3425, $t_5 = 7.8340$, $t_6 = 7.8350$, $p_3 =$ 0.000775, and $p_4 = 0.000680$. The size of the sliding window is 8. The parameters for multiple-kernel learning are all default values, and the kernel function includes two Gaussian functions and two polynomial functions. The SVM parameters are all default values, and the kernel function is linear function. The experimental results are illustrated in Figures 10-18.

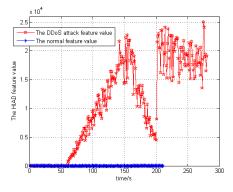


Figure 9: The HIAD feature graph of DDoS attack flow and normal flow.

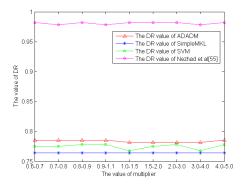


Figure 10: The DR contrast diagram of four algorithms for scaling attack flow and normal flow.

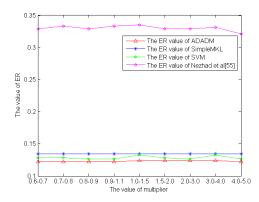


Figure 11: The ER contrast diagram of four algorithms for scaling attack flow and normal flow.

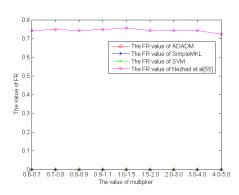


Figure 12: The FR contrast diagram of four algorithms for scaling attack flow and normal flow.

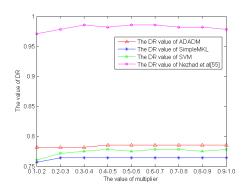


Figure 13: The DR contrast diagram of four algorithms for narrowing the attack flow.

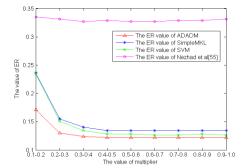


Figure 14: The ER contrast diagram of four algorithms for narrowing the attack flow.

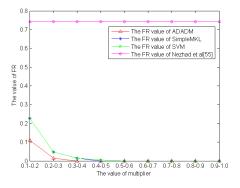


Figure 15: The FR contrast diagram of four algorithms for narrowing the attack flow.

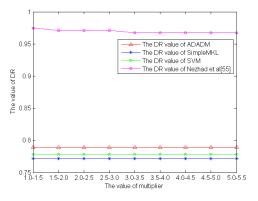


Figure 16: The DR contrast diagram of four algorithms for amplifying the normal flow.

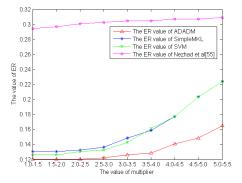


Figure 17: The ER contrast diagram of four algorithms for amplifying the normal flow.

As shown in figure 10-18, under the three types of experiments, according to the three evaluation criteria, the overall performance of the algorithms from the highest to the lowest is the method of the ADADM, the SVM method, the SMKL method and Nezhad et al's method [55].

This is because although the method described by Nezhad et al. [55] is visibly superior

to other methods in terms of DR indicators, it is far worse than other methods with respect to other indicators. The reason is that the Nezhad et al [55] method relies excessively on the first reference point. When the first reference point fluctuates, this method recognizes easily some normal samples as attack samples.

Although the classification accuracy of the attack samples is high, a large number of normal samples are misjudged, so this method is superior in terms of DR and its other indicators are inferior to those of other methods. This is why, in this case, the Nezhad et al [55]'s method performs the worst. The effect of SVM is generally better than that of the SMKL method because although the SMKL method coordinates multiple kernel functions to map the sample to a high-dimensional Hilbert space, the linear kernel function is obviously more suitable for the sample. Using the linear

kernel SVM can establish a better hyperplane than the SMKL method to identify the data containing early DDoS attacks. However, although the multiple-kernel learning method does not use a linear kernel function that is more suitable for the sample space, it can still maintain high accuracy, indicating that multiple-kernel learning has a lower dependence on the selection of kernel functions than the single kernel SVM.

We compared the ADADM to the SVM method. The ADADM method uses the same kernel function as SMKL method. Because the multi-kernel learning method is flexible and adaptable, it is possible to continuously optimize the hyperplane by adjusting the weights of the feature of each dimension to recognize the DDoS as early as possible. Attack flow data and normal flow data are located on both sides of the hyperplane.

Table 1: Comparison	results of four a	algorithms for	· scaling atta	ck flow and	normal flow

		The value of the random multiplier								
		0.6–0.7	0.7–0.8	0.8–0.9	0.9–1.1	1.0-1.5	1.5-2.0	2.0-3.0	3.0-4.0	4.0–5.0
ADADM	DR (%)	78.57	78.57	78.57	78.57	78.21	78.21	78.21	78.21	78.57
method	FR (%)	0.01	0.01	0.01	0.01	0.01	0.01	0.01	0.01	0.01
-	ER (%)	12.22	12.22	12.22	12.22	12.42	12.42	12.42	12.42	12.22
SimpleM	DR (%)	76.43	76.43	76.43	76.43	76.43	76.43	76.43	76.43	76.43
KL -	FR (%)	0.01	0.01	0.01	0.01	0.01	0.01	0.01	0.01	0.01
method	ER (%)	13.44	13.44	13.44	13.44	13.44	13.44	13.44	13.44	13.44
SVM	DR (%)	77.50	77.50	77.86	77.86	76.79	77.50	77.86	76.79	77.86
nethod	FR (%)	0.01	0.01	0.01	0.01	0.01	0.01	0.01	0.01	0.01
-	ER (%)	12.83	12.83	12.63	12.63	13.24	12.83	12.63	13.24	12.63
Nezhad et	DR (%)	98.21	97.85	98.21	97.85	98.21	98.21	98.21	97.85	98.21
ul [55]'s	FR (%)	74.29	74.76	74.29	74.76	75.71	74.29	74.29	74.29	72.38
nethod	ER (%)	32.92	33.33	32.92	33.33	33.54	32.92	32.92	33.13	32.11

In addition, using the idea of ensemble learning to train two different classifiers and

using the sliding window mechanism to further synthesize the advantage of each classifier improves the algorithm's performance in the three types of experiments. This method we propose outperforms not only the SVM method but also other methods of DDoS attack detection. The experimental data are presented in Table 1, Table 2, and Table 3.

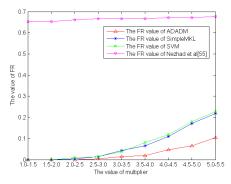


Figure 18: The FR contrast diagram of four algorithms for amplifying the normal flow

		The value of the random multiplier								
	_	0.1–0.2	0.2–0.3	0.3–0.4	0.4–0.5	0.5–0.6	0.6–0.7	0.7–0.8	0.8–0.9	0.9–1.0
ADADM	DR (%) 78.21	78.21	78.21	78.57	78.57	78.57	78.57	78.57	78.57
method	FR (%)	10.99	1.42	0.01	0.01	0.01	0.01	0.01	0.01	0.01
	ER (%)	17.15	13.04	12.42	12.22	12.22	12.22	12.22	12.22	12.22
SimpleM	DR (%) 75.71	76.43	76.43	76.43	76.43	76.43	76.43	76.43	76.43
KL	FR (%)	22.75	4.74	1.42	0.01	0.01	0.01	0.01	0.01	0.01
method	ER (%)	23.63	15.48	14.05	13.44	13.44	13.44	13.44	13.44	13.44
SVM	DR (%) 76.07	77.14	77.50	77.86	77.50	77.86	77.86	77.50	77.86
method	FR(%)	22.75	4.74	1.42	0.47	0.01	0.01	0.01	0.01	0.01
	ER(%)	23.42	15.07	13.44	12.83	12.83	12.63	12.63	12.83	12.63
Nezhad et	DR(%)	97.13	97.85	98.57	98.21	98.57	98.57	98.21	98.21	97.85
al [55]'s	FR(%)	74.29	74.29	74.29	74.29	74.29	74.29	74.29	74.29	74.29
method	ER (%)	33.54	33.13	32.72	32.92	32.72	32.72	32.92	32.92	33.13

Table 2: Comparison results of four algorithms for narrowing the attack flow

6. Conclusion

In this paper, five-dimensional features are defined for describing the burstiness of DDoS attack flows, the distribution of IP source addresses and the interactivity of DDoS attack flows. Based on the five-dimensional features and the ensemble learning framework, adaptive feature weights are obtained and the M-SMKL and S-SMKL multiple kernel learning models are trained to detect DDoS attack. For identifying early attacks effectively, the sliding window mechanism is used to coordinate the S-SMKL and the M-SMKL to deal with the detection results. Experimental results show that, compared with similar methods, our method can produce more accurate results for detecting early DDoS attack. We believe that the approach will have great value in the security of cloud computing, cloud robotics [56], intelligent transportation [57], IOT and so on.

In the follow-up work, we will further study how to transform the multi-dimensional weight adaptive problem based on multiple kernel learning into a convex optimization problem, and improve the detection rate and convergence speed of the method.

		1			0	1	50			
		The value of random multiplier								
		1.0–1.5	1.5-2.0	2.0-2.5	2.5-3.0	3.0–3.5	3.5-4.0	4.0-4.5	4.5–5.0	5.0–5.5
ADADM	DR (%)	78.93	78.93	78.93	78.93	78.93	78.93	78.93	78.93	78.93
nethod	FR (%)	0.01	0.01	0.01	0.47	1.42	1.90	4.74	6.64	10.43
-	ER (%)	12.02	12.02	12.02	12.22	12.63	12.83	14.05	14.87	16.50
SimpleM	DR (%)	77.14	77.14	77.14	77.14	77.14	77.14	77.14	77.14	77.14
KL .	FR (%)	0.01	0.01	0.47	1.42	4.27	6.64	10.90	17.06	21.80
nethod	ER (%)	13.04	13.04	13.24	13.65	14.87	15.89	17.72	20.37	22.40
SVM	DR (%)	77.86	77.86	77.86	77.86	77.86	77.86	77.86	77.86	77.86
nethod	FR (%)	0.01	0.01	0.95	1.42	3.79	8.06	11.85	18.01	22.75
-	ER (%)	12.63	12.63	13.04	13.24	14.26	16.09	17.72	20.37	22.40
Nezhad	DR (%)	97.49	97.13	97.13	97.13	96.77	96.77	96.77	96.77	96.77
t al	FR (%)	65.24	65.24	66.19	66.67	66.67	66.67	67.14	67.14	67.62
55]'s	ER (%)	29.47	29.67	30.08	30.28	30.49	30.49	30.69	30.69	30.90
nethod										

Table 3: Comparison results of four algorithms for amplifying the normal flow

Conflicts of Interest

There are no conflicts of interest in this paper.

Acknowledgment:

This work was supported by the Hainan Provincial Natural Science Foundation of China [2018CXTD333, 617048]; The National Natural Science Foundation of China [61762033, 61702539]; Hainan University

Doctor Start Fund Project [kyqd1328]; Hainan University Youth Fund Project [qnjj1444]..

Reference

 Z. Cai, Z. Wang, K. Zheng et al, "A Distributed TCAM Coprocessor Architecture for Integrated Longest Prefix Matching," Policy Filtering, and Content Filtering, IEEE Trans. Computers, no.62, vol.3, pp.417-427, 2013
 J. H. Cui, Y. Y. Zhang, Z. P. Cai et al, "Securing Display Path for Security-Sensitive Applications on Mobile Devices." Computer, Materials & Continua, 2018, 55(1): 17-35. [3] S. H. Liu, Z. P. Cai, H. Xu, M. Xu, "Towards Security-aware Virtual Network Embedding," Computer Networks, no.91, pp.151-163, 2015.

[4] A. S. Pimpalkar and A. R. Bhagat Patil, "Detection and defense mechanisms against DDoS attacks," International Conference on Innovations in Information, Embedded and Communication Systems. IEEE, pp.1-6, 2015.

[5] J. R. Cheng, R. M. Xu, X. Y. Tang et al, "An Abnormal Network Flow Feature Sequence Prediction Approach for DDoS Attacks Detection in Big Data Environment," Computers, Materials & Continua, Vol. 55, No. 1, pp. 95-119, 2018.

[6] N. Hoque, D. K. Bhattacharyya, J. K. Kalita, "Botnet in DDoS Attacks: Trends and Challenges", IEEE Communications Surveys & Tutorials, vol.17, no.4, pp.2242-2270, 2015.

[7] K. Zeb, O. Baig, M. K. Asif, "DDoS attacks and countermeasures in cyberspace", Web Applications and Networking. IEEE, pp.1-6, 2015.

[8] J. Shen, Z. Gui, S. Ji, et al, "Cloud-aided Lightweight Certificateless Authentication Protocol with Anonymity for Wireless Body Area Networks," Journal of Network and Computer

Applications, 106, pp. 117-123, 2018.

[9] D. Kreutz, F. M. V. Ramos, P. Esteves Verissimo et al, "Software-defined networking: A comprehensive survey," Proceedings of the IEEE, vol.103, no.1, pp.14 - 76, 2015.

[10] Z. Zhou, M. Dong, K. Ota, et al, "Energy-Efficient Resource Allocation for D2D Communications Underlaying Cloud-RAN-Based LTE-A Networks," IEEE Internet of Things Journal 3(3), pp. 428-438, 2016.

[11] W. lin, S. xu, L. He, J. Li, "Multi-Resource Scheduling and Power Simulation for Cloud Computing," Informaton Sciences, 397, pp. 168-186, 2017.

[12] W. Jiang, G. Wang, M.Z.A. Bhuiyan, et al, "Understanding Graph-based Trust Evaluation in Online Social Networks: Methodologies and Challenges," ACM Computing Surveys, 49(1), Article 10, May 2016.

[13] E, Luo, Q, Liu, G, Wang, "Hierarchical Multi-authority and Attribute-based Encryption Friend Discovery Scheme in Mobile Social Networks," IEEE Communications Letters, 20(9), pp. 1772-1775, 2016.

[14] S. Peng, A. Yang, L. Cao, et al, "Social Influence Modeling Using Information Theory in Mobile Social Networks," Information Sciences, v.379, pp.146-159, 2016.

[15] T. Peng, Q. Liu, D. Meng, G. Wang,
"Collaborative Trajectory Privacy Preserving
Scheme in Location-Based Services,"
Information Sciences, 387, pp. 165-179, 2017.

[16] R. H. Meng, S. G. Rice, J. Wang, "A Fusion Steganographic Algorithm Based on Faster R-CNN," Computers, Materials & Continua, vol.55, no.1, pp.01-16, 2018.

[17] Li, L. Sun, Q. Yan, et al, "Significant permission identification for machine learning based android malware detection," In IEEE Transactions on Industrial Informatics. IEEE, DOI: 10.1109/TII.2017.2789219.

[18] C. Yuan, X. Li, Q. M. J. Wu, et al, "Fingerprint Liveness Detection from Different Fingerprint Materials Using Convolutional Neural Network and Principal Component Analysis," CMC: Computers, Materials & Continua, Vol. 53, No. 3, pp. 357-371, 2017.

[19] M.I.Jordan,T.M.Mitchell, "Machine learnin g: Trends, perspectives, and prospects," Science, vol.349,no.6245, pp.255-260, 2015.

[20] Y. Li, G. Wang, L. Nie, Q. Wang, "Distance Metric Optimization Driven Convolutional Neural Network for Age Invariant Face Recognition," Pattern Recognition. 75, pp. 51–62, 2018.

[21] P. Li, J. Li, Z. Huang, et al, "Multi-key privacy-preserving deep learning in cloud computing," Future Generation Computer Systems, 74, pp. 76-85, 2017.

[22] T. Li, J. Li, Z. Liu, et al, "Differentially Private Naive Bayes Learning over Multiple Data Sources," Information Sciences, 444, pp. 89-104, 2018.

[23] Z. Huang, S. Liu, X. Mao, et al, "Insight of the Protection for Data Security under Selective Opening Attacks," Information Sciences, Volumes 412–413, pp. 223–241, 2017.

[24] C.i Gao, Q. Cheng, P. He, et al. "Privacy-Preserving Naive Bayes Classifiers Secure against the Substitution-then-Comparison Attack," Information Sciences. 444, pp. 72-88, 2018.

[25] A. Saied, R. E. Overill, T. Radizk, "Artificial neural networks in the detection of

known and unknown DDoS attacks: proof-ofconcept," Proceedings of PAAMS 2014 International Workshops, Salamanca, Spain: PAAMS, 2014.

[26] M. H.Bhuyan, D. K. Bhattacharyya, J. K. Kalita, "An empirical evaluation of information metrics for low-rate and high-rate DDoS attack detection," Pattern Recognition Letters, vol.51, pp.1-7, 2015.

[27] Z. Tan, A. Jamdagni, X. He, et al, "A system for denial-of-service attack detection based on multivariate correlation analysis," IEEE Trans. Parallel Distrib. Syst, vol. 25, no. 2, pp. 447-456, 2014.

[28] S. Yu, W. Zhou, W. Jia et al., "Discriminating DDoS attacks from flash crowds using flow correlation coefficient," IEEE Trans. Parallel Distrib. Syst, vol. 23, no. 6, pp. 1073-1080, 2012.

[29] A. Wang, A. Mohaisen, W. Chang et al., "Delving into internet DDoS attacks by botnets: characterization and analysis", Proceedings of the 45th Annual IEEE/IFIP International Conference on Dependable Systems and Networks (DSN 2015), pp. 379-390, 2015.

[30] G.D. Kumar, C.V. Guru Rao, M.K. Singh et al, "Using Jpcap API to Monitor Analyze and Report Network Traffic for DDoS Attacks," Computational Science and Its Applications (ICCSA) 2014 14th International Conference on, vol. 39, pp. 35, 2014.

[31] J. Khundrakpam, Singh, K. Thongam et al, "Entropy-Based Application Layer DDoS Attack Detection Using Artificial Neural Networks," Entropy, vol.18, no.10, 2016.

[32] T.Karnwal, T. Sivakumar, G. Aghila, "A comber approach to protect cloud computing against XML DDoS and HTTP DDoS attack," Proc of IEEE Student's Conference on Electrical, Electronics and Computer Science, Piscataway, IEEE Press, pp.1-5, 2012.

[33] A. Sahi, D. Lai, Y. Li et al, "An efficient DDoS TCP flood attack detection and prevention system in a cloud environment," IEEE Access, vol.5, pp. 6036-6048,2017.

[34] A. Rukavitsyn, K. Borisenko, A. Shorov, "Self-learning method for DDoS detection model in cloud computing," IEEE Young Researchers in Electrical and Electronic Engineering, pp. 544-547, 2017.

[35] H. Zhang, Z. P. Cai, Q. Liu et al, "A Survey on Security-Aware Measurement in SDN," Security and Communication Networks, vol. 2018, Article ID 2459154, pp.14, 2018.

[36] J. Ashraf and S. Latif, "Handling intrusion and DDoS attacks in software defined networks using machine learning techniques," IEEE 2014 National Software Engineering Conference (NSEC), Event-Karachi, pp.55 – 60, 2014.

[37] I. Mihai-Gabriel and P. Victor-Valeriu, "Achieving DDoS resiliency in a software defined network by intelligent risk assessment based on neural networks and danger theory," IEEE 2014 15th International Symposium on Computational Intelligence and Informatics (CINTI), pp.319 – 324, 2014.

[38] Q .Yan, Q .Gong, F .R. Yu, "Effective software-defined networking controller scheduling method to mitigate DDoS attacks," Elec-tronics Letters, vol.53, no.7, pp.469-471, 2017.

[39] T. Chin, X. Mountrouidou, X. Li et al, "Selective packet inspection to detect DoS flooding using software defined networking," IEEE International Conference on Distributed Computing Systems Workshops, pp. 95-99, 2015.

[40] N. Dayal and S. Srivastava, "Analyzing behavior of DDoS attacks to identify DDoS detection features in SDN," The International Conference on Communication Systems and Networks, pp.274-281, 2017.

[41] J. Ye, X.Y. Cheng, J. Zhu et al, "A DDoS Attack Detection Method Based on SVM in Software Defined Network," Security and Communication Networks, vol. 2018, Article ID 9804061, pp.8, 2018.

[42] J. Xu, L. Wei, Y. Zhang, et al, "Dynamic Fully Homomorphic Encryption-based Merkle Tree for Lightweight Streaming Authenticated Data Structures," Journal of Network and

Computer Applications, 107, pp. 113-124, 2018.

[43] X. Zhang, Y. Tan, C. Liang, Y. Li, Jin Li, "A Covert Channel over VoLTE via Adjusting Silence Periods," IEEE Access, 6(1), pp. 9292-9302, 2018.

[44] Qun Lin, Hongyang Yan, Zhengan Huang, Wenbin Chen, Jian Shen, Yi Tang, "An IDbased linearly homomorphic signature scheme and its application in blockchain," IEEE Access. 6(1), pp. 20632-20640, 2018.

[45] Q. Lin, J. Li, Z. Huang, et al, "A short linearly homomorphic proxy signature scheme," IEEE Access. Volume: 6, pp.12966-12972, 2018.
[46] J. Cheng, X. Tang, J. Yin, "A change-point DDoS attack detection method based on half interaction anomaly degree," International Journal of Autonomous & Adaptive Communications Systems, vol.10, no.1, pp.38, 2017.

[47] J. R. Cheng, J. Yin, Y. Liu et al, "DDoS Attack Detection Using IP Address Feature Interaction," International Conference on Intelligent Networking and Collaborative Systems. IEEE Computer Society, pp.113-118, 2009.

[48] J .Cheng, B. Zhang, J. Yin et al, "DDoS Attack Detection Using Three-State Partition Based on Flow Interaction," Communications in Computer & Information Science, vol.29, no.4, pp.176-184, 2009.

[49] J. Cheng, J. Yin, Y. Liu et al, "Detecting Distributed Denial of Service Attack Based on Multi-feature Fusion," Security Technology -International Conference, pp.132-139, 2009.

[50] J. R. Cheng, X. Tang, X. Zhu et al, "Distributed denial of service attack detection based on IP Flow Interaction," International Conference on E -Business and E -Government. IEEE, pp.1-4, 2011.

[51] J. Cheng, J. Yin, L. Yun et al, "Detecting Distributed Denial of Service Attack Based on Address Correlation Value," Journal of Computer Research & Development, no.46, vol.8, pp.1334-1340, 2009.

[52] J. Cheng, J. Zhou, X. Tang and J. Shi, "A distributed denial of service attack detection method based on time series prediction model," Network Security Technology and Application, no. 10, pp. 89-71, 2016.

[53] A. Rakotomamonjy, F. R. Bach, S. Canu et al, "Simplemkl", Journal of Machine Learning Research," vol.9, no.3, pp. 2491-2521, 2008.

[54] The Cooperative Association for Internet Data Analysis, The Caida Ucsd "DDoS Attack 2007"Dataset,Aug.05,2007.[Online].Available:h ttp://www.caida.org/data/passive/ddos-

20070804_dataset.xml.

[55] S. M. T. Nezhad, M. Nazari, E. A. Gharavol, "A Novel DoS and DDoS Attacks Detection Algorithm Using ARIMA Time Series Model and Chaotic System in Computer Networks," IEEE Communications Letters, vol.20, no.4, pp.700-703, 2016.

[56] B. Liu, L. Wang, M. Liu etal. "Lifelong Federated Reinforcement Learning: A Learning Architecture for Navigation in Cloud Robotic Systems," arXiv:1901.06455, 2019.

[57] B. Liu, J. Cheng, K. Cai, et al. "Singular Point Probability Improve LSTM Network Performance for Long-term Traffic Flow Prediction," National Conference of Theoretical Computer Science, pp. 328-340, 2017.