

Search for Smart Evaders with Sweeping Agents

Roe M. Francos¹ and Alfred M. Bruckstein¹

Abstract

Suppose that in a given planar circular region, there are some smart mobile evaders and we would like to find them using sweeping agents. We assume that the sweeping agents are in a line formation whose total length is $2r$. We propose procedures for designing a sweeping process that ensures the successful completion of the task, thereby deriving conditions on the sweeping velocity of the linear formation and its path. Successful completion of the task means that evaders with a given limit on their velocity cannot escape the sweeping agents. A simpler task for the sweeping formation could be the confinement of the evaders to their initial domain. The feasibility of completing these tasks depends on geometric and dynamic constraints that impose a critical velocity that the sweeper line formation must have. The critical velocity is derived to ensure the satisfaction of the confinement task. Increasing the velocity above the critical velocity enables the agent to complete the search task as well. We present results on the total search time as a function of the sweeping velocity of the formation given the initial conditions on the size of the search region and the maximal velocity of the evaders.

Index Terms

Mobile Robots, Intelligent Autonomous Systems, Multi-Agents, Motion and Path Planning for MRS ,Planning and Decision Making for MRS/MAS, Teamwork, team formation, teamwork analysis, Applications of MRS

I. INTRODUCTION

An interesting challenge for multi-agent systems is the design of searching or sweeping algorithms for static or mobile targets in a region, which can either be fully mapped in advance or unknown. The aim is often to continuously patrol a domain in order to detect intruders or to systematically search for mobile targets known to be located within some area. Search for static targets involves complete covering of the area where they are assumed to be located, but a much more interesting and realistic scenario is the question of how to efficiently search for targets that are dynamic and smart. A smart target is one that detects and responds to the motions of searchers by performing evasive maneuvers, to avoid interception. Several such problems originated in the second world war due to the need to design patrol strategies for aircraft aiming to detect ships or submarines in the English channel, see e.g. [1]. The problem of patrolling a corridor using multi agent sweeping systems in order to ensure the detection and interception of smart targets was investigated in [2] and provably optimal strategies were provided in [3]. In [4] a related discrete version of the problem, is investigated. It focuses on a dynamic variant of the cooperative cleaners problem, a problem that requires several simple agents to a clean a connected region of pixels that contain targets that are assumed to live on a grid of possible locations. Our paper considers a scenario in which a single agent or alternatively a linear formation of several identical agents search for mobile targets initially located in a disk shaped region, that has an initial radius of R_0 . There can be many evaders that we wish do find, and we consider the domain to be continuous, meaning that an evader can be located at any point in the interior of the region at the beginning of the search. The sweeper agent's objective is to find all evaders that may escape from the initial region, by performing a sweeping method around the region. In [5], a similar problem of search for smart targets is considered. The targets do not have any maneuverability restrictions except for the maximal velocity they can move in and the sensor that the agents are equipped with is disk shaped. In our work we assume linear sweeping sensors with a total combined length of $2r$. We consider circular sweeping patterns while [5] considers more complex patterns consisting of spiral and linear sections. We want to use a very simple linear formation of sweepers. The sweep is being designed to require a minimal amount of memory in order to complete the required task, hence the proposed sweeping protocol is predetermined and deterministic.

The goal of our research is to provide a comprehensive mathematical and geometric analysis for a simple sweeping protocol to address the sweeping detection task. This report is organized as follows. The second section contains a formulation of the research problem and objectives. The third section provides an optimal bound on the cleaning rate that results in a minimal critical velocity a sweeper agent or alternatively a line formation of agents must have in order to successfully accomplish a confinement task. Section 4 provides an intuitive analysis of a circular search pattern. Section 5 provides an analysis of the critical velocity that is needed for a line formation of agents in order for it to implement a no escape search. Section 6 provides a sweep time analysis of the proposed protocol. In the last section some extensions are discussed.

¹Roe M. Francos and Alfred M. Bruckstein are with the Faculty of Computer Science, Technion- Israel Institute of Technology, Haifa, Israel, 32000. roee.francos@cs.technion.ac.il, alfred.bruckstein@cs.technion.ac.il

II. RESEARCH PROBLEM AND OBJECTIVES

This work considers a scenario in which a single agent or alternatively a line formation of agents performs a search on an area containing smart mobile evaders that are to be detected. There can be many evaders we wish to detect, and we consider the domain to be continuous, meaning that an evader can be located at any point in a circular region of radius R_0 at the beginning of the process. We want to accomplish the task using a linear formation of sweepers. The sweepers are designed in a way that will require a minimal amount of memory in order to complete the required task since the sweeping protocol is predetermined and deterministic. The information the agents perceive only comes from their own sensors, and evaders that intersect a sweeper's linear field of view are detected. The agents form a line shaped sensor of total length $2r$. The sweepers move so that the line formation advances, most often perpendicularly to the agents' linear array with a speed of V_s (measured at the center of the linear array). The evaders move at a maximal speed of V_T . The sweepers objective is to "clean" or to detect all evaders that can move freely in all directions from their initial locations in the circular region of radius R_0 . The search time depends on the type of sweeping movement the formation employs. The detection of evaders is done using a sweeping method around the region. The desired result is that after each sweep the radius of the circle that bounds the evader region will decrease by a value that is bounded away from zero. This will guarantee a complete cleaning of the evader region, by shrinking the possible area in which evaders can reside to zero, in a finite time. We analyze the proposed sweep algorithm's performance in terms of termination times of the search process, that is the time at which all potential evaders that resided in the initial evader region were located. We first derive a lower bound for the sweeper array velocity that is independent of the search process. We provide several methods on how to determine the minimal velocity the linear array must have, in order to shrink the evader region to a circle with a smaller radius than the searcher's sensor length. We then show that the minimal searcher velocity that can prevent escape cannot be based upon a single traversal of the evader region. For the case the agent travels in a circular pattern around the evader region, we show that the minimal agent velocity that ensures satisfaction of the confinement task has to be more than twice the lower bound on a searcher velocity, and hence is not optimal. We derive two critical agent velocities that can be used together with a bisection method in order to construct an agent velocity that will result in tight satisfaction of the inequality that guarantees no escape from the evader region. An analytical formula that calculates the number of required scans that is needed in order to reduce the evader region to be contained in a circle with a smaller radius than r , is derived. A formula for the time it takes the agents to complete the previously mentioned scans according to the search parameters is also developed. We later prove that for a line formation of sweepers equipped with line sensors which employs a circular sweep pattern around the evader region it is impossible to complete the cleaning of the entire area using only a circular sweeping motion. In order to solve this challenge we provide a modification for the search process which the formation employs after the evader region is bounded by a circle with a radius of less than r . We show that if the ratio between the searcher velocity V_s and the evader's maximal velocity V_T is above a derived threshold then the sweeper formation completely cleans the region then the evader region can be completely cleaned with a line formation of agents that performs the modified algorithm.

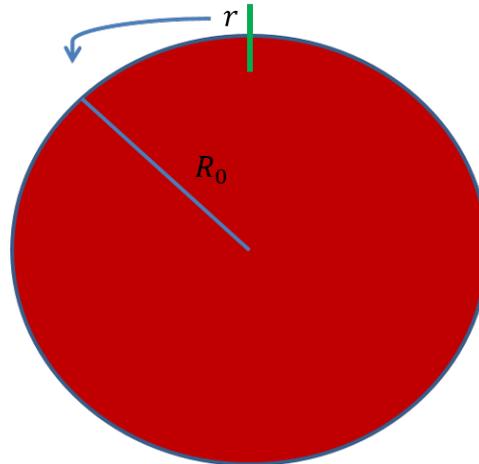


Fig. 1. Beginning of the search using a line formation of agents.

III. OPTIMAL BOUND ON CLEANING RATE

In this section we present an optimal bound on the cleaning rate of a searcher with a linear shaped sensor. This bound is independent of the particular search pattern we choose to employ. For each of the proposed search methods we will compare the resulting cleaning rate to the optimal derived bound in order to compare between different search methods. This will be done for the case of a single searching agent as well as for the multi-agent case. We will denote the searcher's velocity as V_s

the sensor length as $2r$ and the maximal velocity of an evading agent as V_T . The maximal cleaning rate will occur when the footprint of the sensor over the evader region is maximal. For a line shaped sensor of length $2r$ this will occur when the entire length of the sensor will be over the evader region. The smallest searcher velocity satisfying this inequality will be named the critical velocity and will denoted by $V_{C_{Opt}}$, we name this insight as theorem 1.

Theorem 1. *No sweeping process will be able to successfully complete the confinement task if its velocity, V_s , is less than,*

$$V_{LB} = \frac{\pi R_0 V_T}{r} \quad (1)$$

Proof. If we denote as ΔT the interval of time we employ the search the maximal area that will be scanned when the searcher moves with a velocity V_s will therefore be

$$A_{MaxClean} = 2rV_s\Delta T \quad (2)$$

The best cleaning rate will therefore be $2rV_s$. The least spread that can occur is when the spread takes the shape of a circle. This is due to the isoperimetric inequality that states that for a specified area the minimal boundary length that encloses the area occurs when the shape of the area is circular. Therefore for an initial circular region with radius R_0 the evader region minimal expansion will be to a circle with a larger radius. Namely, for a spread time given by ΔT the radius of the evader region will grow to be $R_0 + \Delta TV_T$. Therefore the area of the evader region will grow from πR_0^2 to $\pi(R_0 + \Delta TV_T)^2$. Therefore the growth of the evader region area in time ΔT will be $A_{LeastSpread} = \pi(R_0 + \Delta TV_T)^2 - \pi R_0^2 = 2\pi R_0 \Delta TV_T + (\Delta TV_T)^2$. The spread rate will therefore be the division of the last expression by ΔT . Letting $\Delta T \rightarrow 0$ the expression resolves to $2\pi R_0 V_T$, which is the least spread rate possible. Therefore in order to guarantee cleaning we must set the best cleaning rate to be larger than the worst spread of area that is $2rV_s \geq 2\pi R_0 V_T$. This results in the minimal critical velocity an agent can travel in regardless of the searching algorithm it employs. This results in,

$$V_s \geq \frac{\pi R_0 V_T}{r} \quad (3)$$

□

The formulation of the problem in terms of the smallest possible searcher velocity that is needed in order to guarantee a no escape search is equivalent to asking what is the maximal boundable circular region that is possible given a searcher's velocity of V_s , sensor length of $2r$ and the maximal velocity of an evading agent of V_T .

IV. INTUITIVE ANALYSIS OF A CIRCULAR SEARCH PATTERN

In this section an intuitive and naive proposition for a cleaning search algorithm of an initial circular domain using a single agent or a line formation of agents is presented. This proposition assumes that it is enough to consider a single traversal of the evader region in order to set the bound on the minimal searcher's velocity. The analysis of a desired search pattern relies on the various parameters that involve this problem such as V_s, V_T, R_0 and r . The search process that is described here is very simple. Each time the sweeper completes a single sweep of 2π around the center of the evader region it "steps" a positive distance towards the center of the circle and starts a new sweep. All points that are covered by the sensor at each time are inside the sensing range of the sweeping agent, i.e. its field of view, and therefore are detected and cleaned. The search process continues in this way until the evader region is bounded by a circle of radius that is less than r and then the sweeper employs a different form of search which will be elaborated on in the following sections. To facilitate a solution to the problem using the proposed advancement strategy, a minimal velocity of the agent that depends on the geometry of the problem as well as the evader's maximal velocity, must be maintained in order to guarantee cleaning of the domain. Consider a sweeper moving with a linear velocity of V_s and an evader with maximal linear velocity of V_T . It is assumed that at the beginning of the sweep process the radius of the circle bounding the evader region is R_0 and that the line formation of sweepers is equipped with a line shaped sensor whose total length is $2r$. Let us denote by T the time it takes the single agent, or alternatively the line formation to complete a full circle around the initial evader region. This implies that $TV_s = 2\pi R_0$. At the same time the maximal distance an evader can travel in order to ensure that it is detected during the sweep by the agent is no more than $TV_T = r$. Thus, for this critical velocity of the evader we have that $\frac{2\pi R_0}{V_s} = \frac{r}{V_T}$. This leads to the following inequality regarding the minimal, or critical linear velocity of the agent: An agent that moves at this velocity will be able to ensure that after each complete sweep the evader domain is bounded by a circle of the same radius as the initial evader region radius. This means that in order for the sweeper to be able to progress in its cleaning process it must move at this speed or above it, and hence,

$$V_s \geq \frac{2\pi R_0 V_T}{r} \quad (4)$$

When we have equality in (4) we denote the obtained velocity as

$$V_{s_1_cycle} = \frac{2\pi R_0 V_T}{r} \quad (5)$$

In section 5 we will prove that this intuitive result is not correct and that the agent needs to move in a greater velocity than $V_{s_1_cycle} = \frac{2\pi R_0 V_T}{r}$ in order to guarantee a non escape search.

V. LINE FORMATION OF SWEEPING AGENTS

In this scenario a line formation of agents, or alternatively a single agent whose total sensing length is $2r$ are considered. A depiction of the start of the scenario is presented in Fig. 2. The formation travels counter clockwise on the perimeter of the disk. We prove that in order for a line formation of agents to perform a non escape search their critical velocity should be based on more than one cycle in order to prevent escape outside of a circle of radius $R_0 + r$, for any evader trajectory whose maximal velocity is V_T . The formation employs a circular search pattern. Assuming that the sweeper formation travels counter clockwise we denote by P the most problematic point in the scenario, this is the point $(0, R)$, which is just to the right of the linear sensor. An evader that spreads from point P at time $t = 0$, will result in an upper bound for the considered problem. We denote by $\chi(\theta(t))$ the tip of the linear sensor's location as a function of the angle of the agent with respect to the center of the evader region. In order to detect all evaders we require that the envelope that describes the potential possible locations of evaders moving with a maximal velocity of V_T whose origin is at time $t = 0$ is at point ε , will always be below $\chi(\theta(t))$. We therefore view the evader region spread as a wave that propagates from every point in the evader region with a velocity of V_T . By basing our analysis on the escape from the most problematic point we guarantee that setting a searcher's velocity that ensures no escape from point P ensures that there will be no escape from any other point as well. The proof that point P is the most problematic point in the cleaning of the evader region, and that this point remains the most problematic point for all cycles given that the agent scans the evader region at a fixed circular trajectory.

Theorem 2. *Point P is the most problematic point in the cleaning of the evader region. This point remains the most problematic point for all cycles given that the line formation of agents scans the evader region at a fixed circular trajectory.*

Proof. We denote by $\Delta T_{1cycle} = \frac{2\pi R_0}{V_s}$ the time it takes the sweeper formation to complete a full cycle around the evader region. If $V_T \Delta T \leq r$ then at the end of the agents formation's traversal around the evader region the expansion of the evader region is contained in a circle of radius $R_0 + r$. At the time the line formation of agents completes the full circular traversal around the evader region, the furthest danger point from the center of the evader region is a point that originated at time $t = 0$, the time the search began, from point P . Any other point in the evader region is closer to the center of the evader region than the furthest point at ΔT_{1cycle} . When the searcher reaches its original position the furthest danger points from the center are those that originated from point P too. Therefore if the agent scans the evader region at a fixed circular trajectory the point P is the most problematic danger point in all cycles. \square

Remark 1. *In order to guarantee that after each cycle the boundary will remain confined inside a circle of radius $R_0 + r$ we must look at times that correspond to a complete traversal of a cycle around the evader region in addition to a traversal of $\frac{\pi}{2}$ degrees of the searcher from the initial point and set our critical velocity based upon it.*

Proof. A smart evader that wishes to escape from the sweeper formation knows the center point of the evader region. This point is the point the sweeper formation sweeps around. A smart evader that starts its escape from point ε will escape in the direction of the positive y axis in order to increase its distance from the center of the evader region. Moving in the direction of the negative y axis will reduce the distance of the evading agent from the center of evader region. Such movement is opposed to its desire to escape the region that is scanned by the formation and to its desire to move out of the region that is bounded by a circle of radius $R_0 + r$. As the time the evader has to escape before being detected by the line formation of agents increases, it can increase its distance from the center of the evader region by choosing a suitable trajectory. Therefore since the evader is smart, it is assumed that it knows the direction of search of the scanning agent. If we assume the formation travels counter-clockwise, in order to increase the time it can escape, the evader will travel in the direction of the negative x axis. From the intersection of the two constraints we conclude that the evader will escape in the directions corresponding to angles that are between $[\frac{3\pi}{2}, 2\pi]$. Therefore in order to set the critical velocity we need to consider search times that correspond to a full traversal around the evader region in addition to a traversal of a maximum of $\frac{\pi}{2}$ degrees from the formation's initial point. \square

We denote by ΔT the time it takes the searcher to complete a full cycle. Therefore $\Delta T = \frac{2\pi R_0}{V_s}$, and the time it takes to pass a quarter of a cycle is $\tilde{T} = \frac{\pi R_0}{2V_s}$. After a first circular sweep we consider the outer tip of the sensor array as it moves around, and consider the distance from it to the point P . Applying the law of cosines for the triangle highlighted in blue results in,

$$\chi^2(\theta(t)) = (R_0 + r)^2 + R_0^2 - 2R_0(R_0 + r) \cos \theta \quad (6)$$

We remember that $\omega = \dot{\theta}(t)$ and therefore $\theta = \frac{V_s t}{R_0}$. To impede any possibility of escape by a smart evader from point P we need to have,

$$\chi^2(\theta(t)) \geq (V_T \Delta T + V_T t)^2 \quad \forall t \geq 0 \quad (7)$$

This yields the requirement $\forall t \geq 0$

$$(R_0 + r)^2 + R_0^2 - 2R_0(R_0 + r) \cos\left(\frac{V_s t}{R_0}\right) \geq V_T^2 \left(\frac{2\pi R_0}{V_s} + t\right)^2 \quad (8)$$

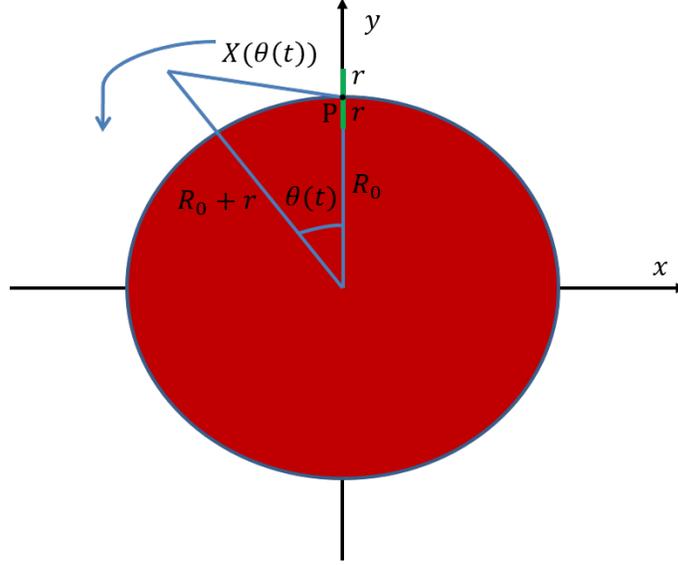


Fig. 2. Line formation of agents with a line sensor of length $2r$. The initial radius of the evader region is R_0 . The searchers velocity is V_s and the maximal velocity of an evader is V_T .

Rearranging terms yields the requirement to have for V_s given by,

$$\cos\left(\frac{V_s t}{R_0}\right) \leq 1 + \frac{1}{2R_0(R_0 + r)} \left(r^2 - V_T^2 \left(\frac{2\pi R_0}{V_s} + t \right) \right) \quad (9)$$

We therefore define the function $f(t, V_s)$ as,

$$f(t, V_s) = 1 + \frac{1}{2R_0(R_0 + r)} \left(r^2 - V_T^2 \left(\frac{2\pi R_0}{V_s} + t \right)^2 \right) - \cos\left(\frac{V_s t}{R_0}\right) \quad (10)$$

and we wish to determine V_s to satisfy,

$$f(t, V_s) \geq 0 \quad \forall t \in \left[0, \frac{\pi R_0}{2V_s} \right] \quad (11)$$

Theorem 3. *The function $f(t, V_s)$ does not have critical minimal points when considered as a function of two variables. $f(t, V_s)$ is a monotonically increasing function in $V_s \forall t$.*

Proof. The function $f(t, V_s)$ does not have minimum points when considered as a function of two variables. We will now prove that the function $f(t, V_s)$ is monotonically increasing in $V_s \forall t$. That is if $V_{s2} \geq V_{s1}$ it holds that $f(t, V_{s2}) \geq f(t, V_{s1}) \forall t \in \left[0, \frac{\pi R_0}{2V_{s1}} \right]$. Since $\frac{\partial f(t, V_s)}{\partial V_s} \geq 0 \forall t \in \left[0, \frac{\pi R_0}{2V_{s1}} \right]$, $f(t, V_s)$ cannot have minimum points when considered as a function of two variables in the domain of interest. Therefore analyzing the function along the boundary of the feasible domain, that is along the minimal V_s satisfying the inequality we will search for the time at which the expression is minimal. From this minimal time we will derive a minimal value for V_s that will be denoted by V_c that will ensure no escape after one cycle. The minimal value for V_s that will hold for the first cycle will be sufficient for all the next cycles as well, since as we shall see later, when the agent advances inwards towards the center of the evader region it traverses a circle with a smaller perimeter and hence the time it will take it to scan this perimeter will be shorter with the same V_s than the time it will take it to scan the first cycle. This is true since the inequality holds for all times and therefore will allow advancing inwards after one cycle in an amount that will be analyzed later when moving in a velocity that is greater than V_c . In order to show that the function $f(t, V_s)$ is monotonically increasing in $V_s \forall t \in \left[0, \frac{\pi R_0}{2V_s} \right]$ we will show that the function's derivative is positive for all relevant times.

$$\frac{\partial f(t, V_s)}{\partial V_s} = \frac{2\pi V_T^2}{V_s^2 (R_0 + r)} \left(\frac{2\pi R_0}{V_s} + t \right) + \sin\left(\frac{V_s t}{R_0}\right) \frac{t}{R_0} \quad (12)$$

The first term is always positive in the domain of interest. The sine function in the second term takes the values of $0 \leq \sin\left(\frac{V_s t}{R_0}\right) \leq 1, \forall t \in \left[0, \frac{\pi R_0}{2V_s} \right]$ and is therefore also non negative in our domain of interest. Since the derivative of the function is the sum of a positive term and a non-negative term it is positive in the domain of interest and therefore $f(t, V_s)$ is monotonically increasing in V_s for $t \in \left[0, \frac{\pi R_0}{2V_s} \right]$. \square

The analysis in the sequel will be done for a given V_s and therefore $f(t, V_s)$ is analyzed as a function of t . Since this function decreases for a very short amount of time before starting to increase, we are looking for the time t^* at which the minimum value of $f(t, V_s)$ is attained. From (11) we need $f(t, V_s)$ to be positive for all times in order to guarantee no evasion. We will differentiate $f(t)$ with respect to t and equate to zero in order to search for the time in which $f(t, V_s)$ reaches its minimum, and after obtaining this value of $t^*(V_s)$ we will plug it back to (11) in order to solve for the minimal or critical V_s that satisfies the (11). The times of interest, recall, are from,

$$0 \leq t \leq \frac{\pi R_0}{2V_s} \quad (13)$$

Theorem 4. *The function $f(t, V_s)$ reaches its minimum at time $t^*(V_s)$, where $t^*(V_s)$ is given by,*

$$t^*(V_s) = \sqrt{\frac{-b - \sqrt{b^2 - 4ac}}{2a}} - \frac{2\pi R_0}{V_s} \quad (14)$$

Where the coefficients a, b, c are given by,

$$a = k^2 V_T^4, b = l - 2k^2 r^2 V_T^2 - 2k V_T^2, c = 2kr^2 + k^2 r^4 \quad (15)$$

With k, l given by,

$$k = \frac{1}{2R_0(R_0 + r)}, l = \frac{V_T^4}{V_s^2(R_0 + r)^2} \quad (16)$$

For proof see Appendix A. Note that $f'(t, V_s)$ is an increasing function as can be seen in Fig. 3. At its zero crossing point the function turns from descending to increasing. We are looking for the time at which this zero crossing occurs. After obtaining, t^* , where $f(t, V_s)$ is minimal for all values of V_s we wish to find the minimal V_s in which (11) is satisfied, that is we wish to find the value of V_s in which $f(t^*, V_s) = 0$. Note that if we have $t^*(V_s)$ we can write $f(t^*(V_s), V_s) = F(V_s)$, and this expresses the minimal value of $f(t^*, V_s)$ at its critical minimal point. This derivation yields expressions that do not allow an analytical solution for V_s however using numerical methods we can find a critical velocity that satisfies $|f(t^*, V_s)| \leq \varepsilon$, for an arbitrarily infinitesimal choice of tolerance parameter ε . Selecting a specific ε ensures that $|f(t^*, V_{s \text{ bisection}})| \leq \varepsilon$ and therefore $\forall t, f(t, V_{s \text{ bisection}}) + \varepsilon \geq 0$. The proof, description of the method and informative plots that show the applicability of the method are given in Appendix C. If we wish to develop an analytical solution for the critical V_s we will need to use some approximations, such calculations are provided in Appendix M. Choosing $V_{s \text{ 1 cycle}}$ will result in a value of $f(t^*, V_{s \text{ 1 cycle}})$ which is slightly less than 0 for all choices of parameters. Another method that will be explained and derived yields a sweeper velocity, denoted by V_c that results in a value of $f(t^*, V_c)$ which is slightly greater than 0 for all choices of parameters. After developing V_c we can apply a bisection method around $V_{s \text{ 1 cycle}}$ and V_c and obtain a velocity that will result in a value of $f(t^*, V_c)$ that is close to 0 with any desired accuracy.

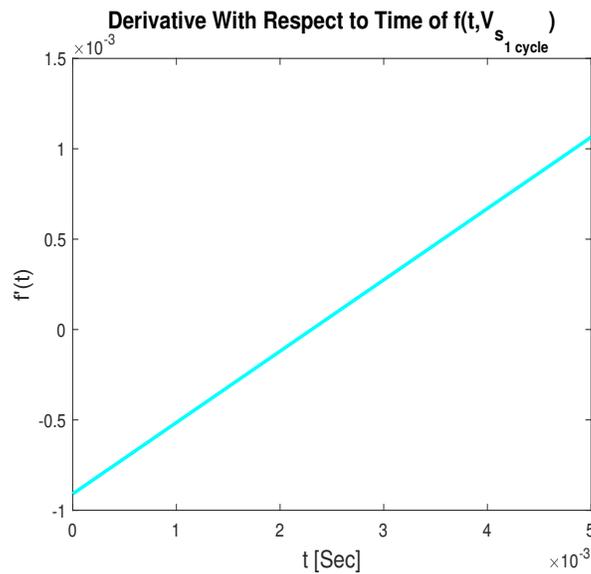


Fig. 3. plot of the derivative of $f(t)$. It can be seen that very close to the start time of the simulation $f'(t)$ is negative hence $f(t)$ decreases in this area. The parameters values chosen for this plot are $r = 10$, $V_T = 1$ and $R_0 = 100$.

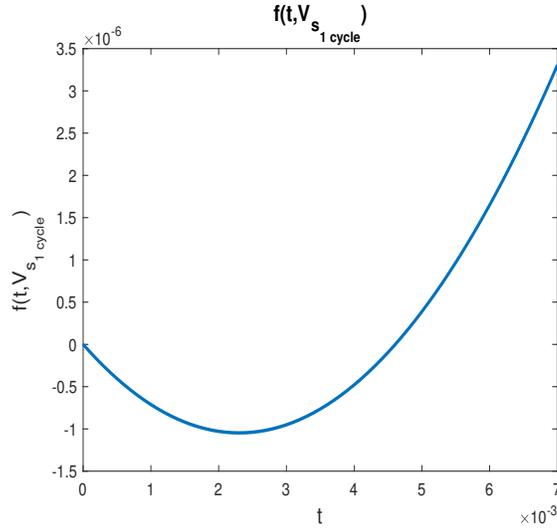


Fig. 4. It can be seen that when basing the critical velocity only upon one cycle the desired inequality of $f(t, V_{s_{1 cycle}}) \geq 0$ is not satisfied for all desired times. The minimum point of $f(t, V_{s_{1 cycle}})$ occurs at $f(t^*, V_{s_{1 cycle}})$. The parameters values chosen for this plot are $r = 10$, $V_T = 1$ and $R_0 = 100$.

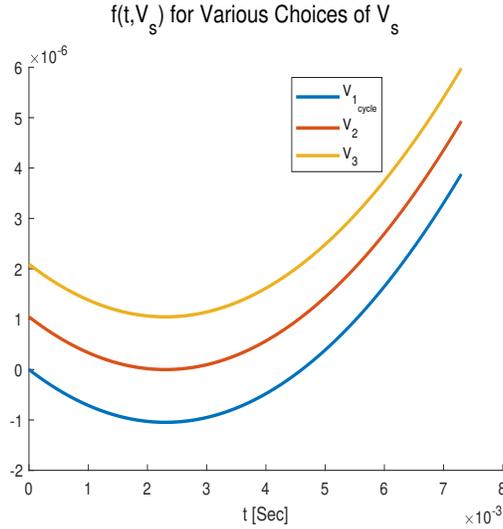


Fig. 5. $f(t, V_s)$ for various choices of V_s . It can be seen that as V_s increases above a certain velocity $f(t, V_s)$ is always positive. Velocities where $f(t, V_s) \geq 0$ for all relevant times ensure a guaranteed no escape search for all possible evader trajectories satisfying a maximal evader velocity of V_T . The blue function represents $f(t, V_{s_{1 cycle}})$. The two other plots represent values of $f(t, V_s)$ for higher values of V_s , namely $V_{s_{1 cycle}} < V_2 < V_3$. The parameters values chosen for this plot are $r = 10$, $V_T = 1$ and $R_0 = 100$.

Plugging the values of $r = 10$, $V_T = 1$ and $R_0 = 100$ results in $f(t^*, V_{s_{1 cycle}}) = -1.047 * 10^{-6} < 0$ as can be observed in Fig. 4. This validates our proof that there exists a set of search parameters for which $V_{s_{1 cycle}}$ is not sufficient.

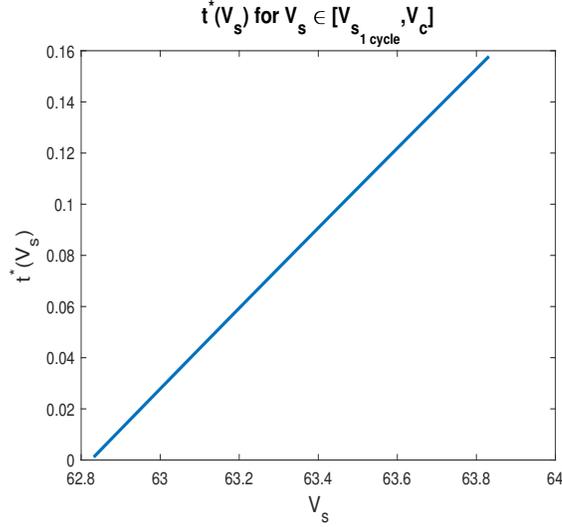


Fig. 6. Dependence of t^* on V_s . It can be seen that $t^*(V_s)$ is a monotonically increasing function in V_s and therefore for a larger V_s that ensures that $\forall t, f(t, V_s) \geq 0$, t^* will occur later in the search process. The parameters values chosen for this plot are $r = 10$, $V_T = 1$ and $R_0 = 100$.

VI. CIRCULAR SWEEP

Since the previously obtained solutions for the critical velocity are mathematically complicated, we propose a method to derive a slightly larger critical velocity that has a much more simple form and allows exact calculations of the search times. Previously we tried to find the tightest lower bound on the searcher's velocity by constructing a function of 2 variables $f(t, V_s)$ demanding that the furthest possible spread of the evader region will be cleaned by the furthest tip of the formation's line sensor. A lesser requirement is to demand that by the time the most problematic point in the evader region, point P , spreads to a possible circle of radius of r around point P , the searcher formation completes in addition to a full sweep around the evader region an additional angular traversal that is proportional to traversing an arc of length r . This means that the agent formation travels an angle of $2\pi + \beta$ where β is marked in Fig. 7. We will denote the time it takes the most problematic point

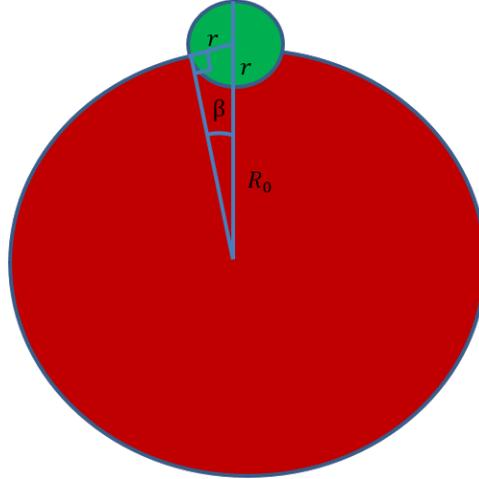


Fig. 7. Geometric representation of the critical velocity calculation that results in a simpler critical velocity expression. The simplified expression for the critical velocity bounds the previously found critical velocity from above for all choices of geometric parameters.

to spread a distance of r as T_e . We have that $T_e = \frac{r}{V_T}$. We can see from Fig. 7. that $\sin \beta = \frac{r}{R_0}$, therefore $\beta = \arcsin \frac{r}{R_0}$. The time it will take the formation to travel an angle of $2\pi + \beta$ is therefore given by $T_s = \frac{(2\pi + \arcsin \frac{r}{R_0}) R_0}{V_s}$. In order to guarantee no escape we demand that $T_s \leq T_e$. Therefore rearranging terms in the previous equation and plugging T_e instead of T_s we get that,

$$V_c \geq \frac{(2\pi + \arcsin \frac{r}{R_0}) R_0 V_T}{r} \quad (17)$$

The critical velocity is obtained as the lower bound of this equation. For $R_0 = 100$, $r = 10$, $V_T = 1$, $V_c = 63.8319$.

Theorem 5. For all search parameters satisfying that $R_0 \geq r$ it holds that $f(t^*, V_c) > 0$. Therefore it holds that $\forall t, f(t^*, V_c) \geq 0$. Thus V_c is a sufficiently high velocity in order to accomplish the confinement task.

For proof see Appendix B. In future derivations we use the first order Taylor approximation for the arcsine function in (17), in order to enable the construction of analytical results for the sweep times of the evader region. Such an approximation is valid since in all practical scenarios the ratio between $\frac{r}{R_0}$ is sufficiently small. Therefore V_c can be expressed as,

$$V_s = \frac{2\pi R_0 V_T}{r} + V_T \quad (18)$$

Due to the mentioned geometric considerations it holds that for all search parameters satisfying that $R_0 \geq r$ $f(t^*, V_c) > 0$. Therefore it holds that $\forall t, f(t, V_c) \geq 0$. Thus V_c is a sufficiently high velocity in order to accomplish the confinement task. In order for the sweeper agent formation to advance inwards towards the center of the evader region it must travel in a velocity that is greater than the critical velocity. We denote by ΔV the increment in the sweeping agents velocity that is above the critical velocity. Each agent's velocity V_s is therefore given by the sum of the critical velocity and ΔV , namely $V_s = V_c + \Delta V$.

Theorem 6. For a line formation of agents that performs the circular sweep process the number of iterations it will take the formation to reduce the evader region to be bounded by a circle with a radius that is less than or equal to r is given by,

$$N = \left\lceil \frac{\ln \left(\frac{2\pi r V_T - r V_s}{2\pi R_0 V_T - r V_s} \right)}{\ln \left(1 + \frac{2\pi V_T}{V_s + V_T} \right)} \right\rceil \quad (19)$$

We denote by T_{in} the sum of all the inward advancement times and by $T_{circular}$ the sum of all the circular traversal times. The time it takes the swarm to reduce the evader region to be bounded by a circle with a radius that is less than or equal to r is given by, $T = T_{circular} + T_{in}$. T_{in} is given by,

$$T_{in} = \frac{R_0}{V_s} + \left(1 + \frac{2\pi V_T}{V_s + V_T} \right)^{N-1} \left(\frac{2\pi R_0 V_T - r (V_s - V_T)}{V_s (V_s + V_T)} \right) \quad (20)$$

And $T_{circular}$ is given by,

$$T_{circular} = -\frac{R_0 (V_s + V_T)}{V_s V_T} + \frac{r (V_s - V_T) (V_s + V_T + 2\pi V_T N)}{2\pi V_s V_T^2} + \left(1 + \frac{2\pi V_T}{V_s + V_T} \right)^N \left(\frac{2\pi R_0 V_T - r (V_s - V_T)}{V_s V_T} \right) \left(\frac{V_s + V_T}{2\pi V_T} \right) + \frac{2\pi r}{V_s} \quad (21)$$

Proof. The distance a line formation of sweepers can advance inwards after completing an iteration is given by,

$$\delta_i(\Delta V) = r - V_T \Delta T_i - V_T T_a = \frac{r (V_s - V_T) - 2\pi R_i V_T}{V_s} \quad (22)$$

Where in the term $\delta_i(\Delta V)$, ΔV denotes the increase in the agent velocity relative to the critical velocity, and i denotes the number of sweep iterations the sweeper performed around the evader region, where i starts from sweep number 0, and $\Delta T = \frac{2\pi R_i}{V_s}$. Since in (10) we construct V_s based on a sweeper movement of an angle of $2\pi + \beta$, and we wish that the formation will advance inwards towards the center of the evader region after a sweep of 2π , the distance it can advance has to account for the additional time, denoted by T_a , that it takes it to traverse an additional angle of β . This time is given by,

$$T_a = \frac{\arcsin \frac{r}{R_i} R_i}{V_s} \approx \frac{r}{V_s} \quad (23)$$

Where the last equality results from a first order Taylor approximation of the arcsine. During T_a the evaders continue to spread with a velocity of V_T and therefore the distance the sweeper can advance decreases by $V_T T_a$. The time it takes the formation to move inwards until its entire sensor length is over the evader region depends on the relative velocity between the agents inwards entry and the evader region outwards expansion. Therefore the distance the formation can advance inwards after completing an iteration is given by,

$$\delta_{i_{eff}}(\Delta V) = \delta_i(\Delta V) \left(\frac{V_s}{V_s + V_T} \right) \quad (24)$$

$\delta_{i_{eff}}(\Delta V)$ is a monotonically increasing function in i . The inwards advancement time is denoted by T_{in_i} and is given by,

$$T_{in_i} = \frac{\delta_{i_{eff}}(\Delta V)}{V_s} = \frac{r (V_s - V_T) - 2\pi R_i V_T}{V_s (V_s + V_T)} \quad (25)$$

Where the index i in T_{in_i} denotes the iteration number in which the advancement is done. Thus the new radius of the circle that will bound the evader region is given by

$$R_{i+1} = R_i - \delta_{i_{eff}}(\Delta V) = R_i - \frac{r (V_s - V_T) - 2\pi R_i V_T}{V_s + V_T} \quad (26)$$

After rearranging terms we obtain and defining the coefficients c_1 and c_3 as,

$$c_1 = -\frac{r(V_s - V_T)}{V_s + V_T}, c_3 = 1 + \frac{2\pi V_T}{V_s + V_T} \quad (27)$$

(26) takes the form of,

$$R_{i+1} = c_3 R_i + c_1 \quad (28)$$

The construction of this difference equation enables to calculate the number of iterations, N , it takes the formation to reduce the evader region to be contained in a circle with the radius of the last scan, $\widehat{R}_N = r$. The full derivation can be found in Appendix D and Appendix E. N is given by,

$$N = \left\lceil \frac{\ln \left(\frac{2\pi r V_T - r(V_s - V_T)}{2\pi R_0 V_T - r(V_s - V_T)} \right)}{\ln \left(1 + \frac{2\pi V_T}{V_s + V_T} \right)} \right\rceil \quad (29)$$

The total time it will take the formation to formation the evader region is given by total time of inward advancements combined with the times it takes the agent to complete the circular traversal of the evader region in all cycles. We denote by T_{in} the sum of all the inward advancement times and by $T_{circular}$ the sum of all the circular traversal times. Namely we have that, $T = T_{in} + T_{circular}$. We denote the total advancement time until the evader region is bounded by a circle with a radius that is less than or equal to r as \widetilde{T}_{in} . It is given by, $\widetilde{T}_{in} = \sum_{i=0}^{N-2} T_{in_i}$. Since during the inward advancements only the tip of the sensor, that has zero width, is inserted into the evader region it does not clean any points until it completes its inward advance and starts sweeping again. After the formation completed its advance into the evader region its sensor footprint over the domain is equal to r . The total search time until the evader region is bounded by a circle with a radius that is less than or equal to r is given by $\widehat{T} = \widetilde{T}_{in} + \widehat{T}_{circular}$. Using the developed term for T_{in_i} the total inward advancement times until the evader region is bounded by a circle with a radius that is less than or equal to r are computed by,

$$\widetilde{T}_{in} = \sum_{i=0}^{N-2} T_{in_i} = \frac{(N-1)r(V_s - V_T)}{V_s(V_s + V_T)} - \frac{2\pi V_T}{V_s(V_s + V_T)} \sum_{i=0}^{N-2} R_i \quad (30)$$

We note that the first inward advancement occurs when the evader region is bounded by a circle of radius R_0 and the last inward advancement occurs at iteration number $N-2$, which describes the inward advancement in which the evader region transitions from being bounded by a circle of radius R_{N-2} to being bounded by a circle of radius $R_N - 1$. After iteration $N-1$ the evader region is confined to a circle with a radius that is less than or equal to r and the agents perform a circular sweep in order to completely clean the evader region. The full derivation of \widetilde{T}_{in} can be found in Appendix J. This derivation yields that,

$$\widetilde{T}_{in} = \sum_{i=0}^{N-2} T_{in_i} = -\frac{r(V_s - V_T)}{2\pi V_T V_s} + \frac{R_0}{V_s} - \left(1 + \frac{2\pi V_T}{V_s + V_T} \right)^{N-1} \left(\frac{2\pi R_0 V_T - r(V_s - V_T)}{2\pi V_T V_s} \right) \quad (31)$$

In order to calculate T_{in} we must add the last inward advancement. This time is given by $T_{in_{last}} = \frac{R_N}{V_s}$ and is developed in Appendix L. T_{in} is given as $T_{in} = \widetilde{T}_{in} + T_{in_{last}}$ and therefore yields,

$$T_{in} = \frac{R_0}{V_s} + \left(1 + \frac{2\pi V_T}{V_s + V_T} \right)^{N-1} \left(\frac{2\pi R_0 V_T - r(V_s - V_T)}{V_s(V_s + V_T)} \right) \quad (32)$$

The total circular traversal times are computed from by multiplying the recursive radii equation $R_{i+1} = c_3 R_i + c_1$ on both sides by $\frac{2\pi}{V_s}$ and developing recursive formulas for the sweep times. The formulas are proved in Appendices G and H. The initial circular traversal time is given by, $T_0 = \frac{2\pi R_0}{V_s}$. The last circular traversal time before the evader region is bounded by a circle with a radius that is smaller or equal to r , denoted by R_N , it is developed in a similar manner to the derivation of R_{N-2} in Appendix F. $\widehat{T}_{circular}$ is given by,

$$T_{circular} = -\frac{R_0(V_s + V_T)}{V_s V_T} + \frac{r(V_s - V_T)(V_s + V_T + 2\pi V_T N)}{2\pi V_s V_T^2} + \left(1 + \frac{2\pi V_T}{V_s + V_T} \right)^N \left(\frac{2\pi R_0 V_T - r(V_s - V_T)}{V_s V_T} \right) \left(\frac{V_s + V_T}{2\pi V_T} \right) \quad (33)$$

The last circular sweep occurs after the sweeper formation advances towards the center of the evader region and places the lower tip of its sensor at the center of the evader region. The last sweep is therefore a circular sweep with a radius of r . The time it takes the sweepers to complete it is given by, $T_{last} = \frac{2\pi r}{V_s}$. Therefore the total time of circular sweeps until complete cleaning of the evader region is given by,

$$T_{circular} = T_{circular} + T_{last} = -\frac{R_0(V_s + V_T)}{V_s V_T} + \frac{r(V_s - V_T)(V_s + V_T + 2\pi V_T N)}{2\pi V_s V_T^2} + \frac{2\pi r}{V_s} + \left(1 + \frac{2\pi V_T}{V_s + V_T} \right)^N \left(\frac{2\pi R_0 V_T - r(V_s - V_T)}{V_s V_T} \right) \left(\frac{V_s + V_T}{2\pi V_T} \right) \quad (34)$$

□

An interesting analysis can be done in order to view the implications of different ratios between the sensor length and the initial evader region radius on the number of iterations and termination times of the cleaning process. We will assume that R_0 can be expressed as

$$R_0 = \alpha r, \alpha \geq 1 \quad (35)$$

In Fig. 8. we can view the number of iterations and termination times of the cleaning process for $1 \leq \alpha \leq 100$. From Fig.

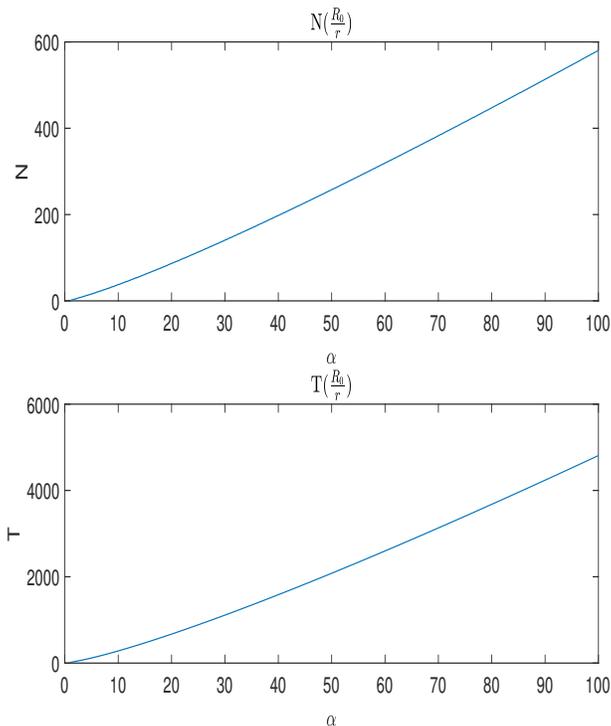


Fig. 8. Number of iterations and cleaning times for $1 \leq \alpha \leq 100$ for a single agent or alternatively a line formation of agents employing the circular sweep process. The parameters values chosen for this plot are $V_T = 1, \Delta V = V_T$.

8. we can view that as α increases N and T increase in a close to linear manner. This is not intuitive when looking at the equations that are derived for N and T . Another interesting analysis can be done in order to view the implications of different choices of ΔV on the number of iterations and termination times of the cleaning process. From Fig. 9. We can view that as ΔV increases N and T decrease in a piecewise exponential manner. This is result can be anticipated since we use the number of iterations has to be an integer number. This results in that for close values of ΔV the number of iterations will stay the same as for a slightly smaller value of ΔV . Only when ΔV is sufficiently large in order to cause the iteration number to decrease by a number that is greater than 1 iteration this result will be apparent in the plot.

A. The End Game

In order to entirely clean the evader region the sweeper formation needs to change the scanning method when the evader region is bounded by a circle of radius r . This is due to the fact that a smart evader that is very close to the center of the evader region can travel at a very high angular velocity compared to the angular velocity of the searcher. This constraint is described by the following two equations, $\omega_s = \frac{V_s}{r}$, $\omega_T = \frac{V_T}{\varepsilon}$. The first describes the searcher's angular velocity and the second the evader's angular velocity. Since ε can be arbitrarily small the evader can move just behind the sweeper's sensor and never be detected. Thus a slight modification to the sweep process needs to be applied in order to clean the entire evader region with the line formation of agents that employs a circular scan. After completing sweep number $N - 1$ the sweepers move towards the center of the evader region until the lower tip of the sensor of the closest agent to the center of the evader region is placed at the center of the evader region. Following this motion the sweepers perform a circular sweep of radius r around the center of the evader region. The time this last circular sweep takes is given by $T_{last} = \frac{2\pi r}{V_s}$. Following this last scan the sweepers advance a distance of r downwards until the lower part of the formation's sensor is located at the point $(-r, 0)$. The time it

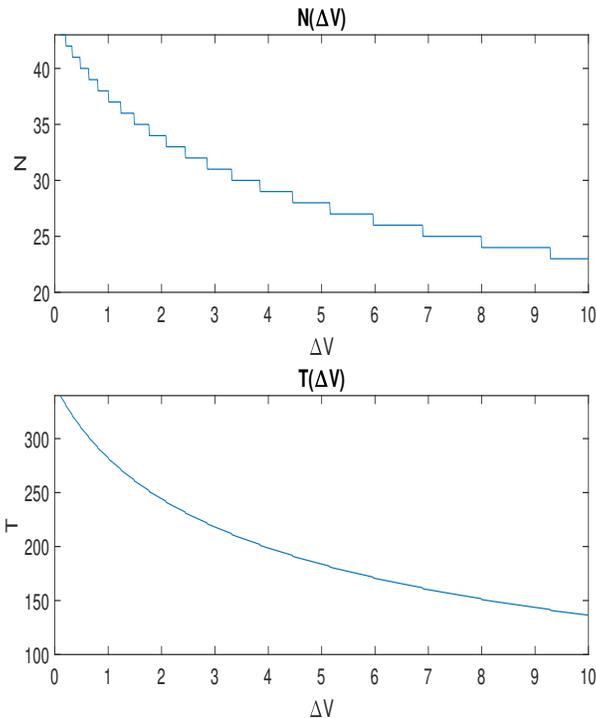


Fig. 9. Number of iterations and cleaning times for different choices of ΔV for a single agent or alternatively a line formation of agents employing the circular sweep process. In this simulation ΔV varies between $0.1V_T \leq \Delta V \leq 10V_T$. The other parameters values chosen for this plot are $V_T = 1$, $R_0 = 100$ and $r = 10$.

takes the sweeper to perform this movement is given by, $T_l = \frac{r}{V_s}$. Therefore after the last circular scan and the last inward motion the evader region is bounded by a circle of radius R_{last} , given by,

$$R_{last} = T_{last}V_T + T_lV_T = \frac{rV_T(2\pi + 1)}{V_s} \quad (36)$$

For $R_0 = 100$, $r = 10$, $V_T = 1$, $V_s = 64.3319$, $R_{last} = 1.1321$. In order to overcome the challenges in the circular search that were described we propose that after scan number $N + 1$ the agent line formation will travel to the right until cleaning the wavefront that propagates from the right portion of the remaining evader region and then travel to the left until cleaning the remaining evader region. A depiction of the scenario at the beginning of the end game is presented in Fig. 10. Theorem 7

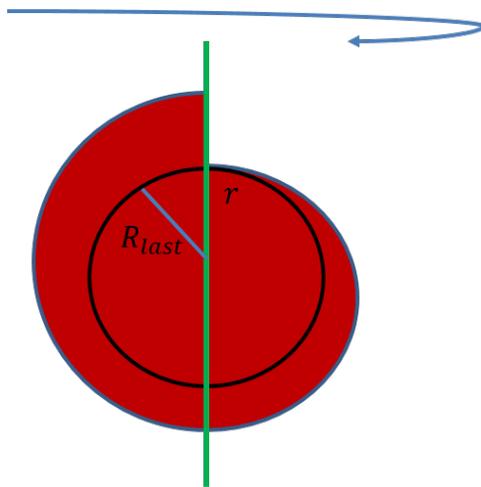


Fig. 10. Depiction of the linear right and left last sweep. In order to overcome the challenges in the circular search that were described we propose that after scan number $N + 1$ the agent will travel to the right until cleaning the wavefront that propagates from the right portion of the remaining evader region and then travel to the left until cleaning the remaining evader region.

states the conditions for this demand to hold.

Theorem 7. When defining $\alpha = \frac{R_0}{r}$, if ΔV satisfies that,

$$\Delta V \geq -2\pi\alpha V_T + \pi V_T + V_T + V_T \sqrt{\pi^2 + 6\pi + 7} \quad (37)$$

then the evader region will be completely cleaned by a single agent or a line formation of agents that employs the linear scan after $N + 1$ iterations.

Proof. During the previously mentioned movement the margin between the edge of the sensor in each direction to the evader region boundaries must satisfy,

$$\frac{r - R_{last}}{V_T} > T_{one} \quad (38)$$

in order to guarantee no escape. T_{one} denotes the time it takes the linear formation to clean the right section of the remaining evader region in addition to the time it takes it to scan from the rightmost point it got to until the leftmost point of the expansion. These times are respectively denoted as t and \tilde{t} . Therefore T_{one} is given by $T_{one} = \tilde{t} + t$. The evader region's rightmost point of expansion starts from the point $(R_{last}, 0)$ and spreads at a velocity of V_T . Therefore if the constraint in (38) is satisfied we can view the rightwards and leftwards linear sweeps as a one dimensional scan. This geometric constraint can be observed in Fig. 10. Therefore the time t it will take the formation to clean the spread of potential evaders from the right section of the region can be calculated from, $V_s t = R_{last} + V_T t$. Therefore t is given by, $t = \frac{R_{last}}{V_s - V_T}$. \tilde{t} is computed by calculating the time it will take the linear formation located at point $(tV_s, 0)$ to change its scanning direction and perform a leftwards scan to a point that spread at a velocity of V_T from the leftmost point in the evader region at the origin of the search, the point $(-R_{last}, 0)$, for a time given by $\tilde{t} + t$. We have that, $-R_{last} - V_T (\tilde{t} + t) = tV_s - V_s \tilde{t}$. Plugging in the value of t yields $\tilde{t} = \frac{2V_s R_{last}}{(V_s - V_T)^2}$. T_{one} is therefore given by,

$$T_{one} = t + \tilde{t} = \frac{r^2 V_T (2\pi + 1) (6\pi R_0 V_T + 3\Delta V r + 2V_T r)}{V_s (2\pi R_0 V_T + \Delta V r)^2} \quad (39)$$

For $R_0 = 100$, $r = 10$, $V_T = 1$, $V_s = 64.3319$, $t = 0.0179$, $\tilde{t} = 0.0363$ and $T_{one} = 0.0542$. Therefore the total scan time until a complete cleaning of the evader region is given by $T_{total} = T + T_{one} = 419.416$. For the one dimensional scan to be valid and insure a non escape search and complete cleaning of the evader region (38) must be satisfied. This demand implies that,

$$\frac{r - R_{last}}{V_T} > \frac{R_{last} (3V_s - V_T)}{(V_s - V_T)^2} \quad (40)$$

From substitution of the expressions for V_s and R_{last} , (40) can be written as,

$$r(V_s - V_T)^2 > R_{last} V_s (V_T + V_s) \quad (41)$$

By substitution of R_0 with αr where $\alpha > 0$ and by substituting the terms for V_s and R_{last} , (41) resolves to a quadratic equation in ΔV that has only one positive root. This root is a monotonically decreasing function in α , given by

$$\Delta V \geq -2\pi\alpha V_T + \pi V_T + V_T + V_T \sqrt{\pi^2 + 6\pi + 7} \quad (42)$$

Therefore for a given α , the designer of the sweep process can infer which ΔV needs to be chosen in order to completely clean the evader region using the final linear sweeping motion. \square

The left plot of Fig. 11. shows the complete cleaning times of the evader region with a linear formation as a function of ΔV . The right plot emphasizes that most of the cleaning times are due to circular sweeping motions, and that the inward advancement times have only a small effect on the total search time. For a complete derivation see Appendix K.

Theorem 8. For a valid circular search process the total scan time until a complete cleaning of the evader region is given by, $T = T_{circular} + T_{in} + T_{one}$, or as,

$$T = -\frac{R_0(V_s + V_T)}{V_s V_T} + \frac{r(V_s - V_T)(V_s + V_T + 2\pi V_T N)}{2\pi V_s V_T^2} + \left(1 + \frac{2\pi V_T}{V_s + V_T}\right)^{N-1} \left(\frac{(2\pi R_0 V_T - r(V_s - V_T))(V_s + V_T + 4\pi V_T)}{2\pi V_s V_T^2}\right) + \frac{2\pi r}{V_s} + \frac{R_0}{V_s} + \frac{r^2 V_T (2\pi + 1) (6\pi R_0 V_T + 3\Delta V r + 2V_T r)}{V_s (2\pi R_0 V_T + \Delta V r)^2} \quad (43)$$

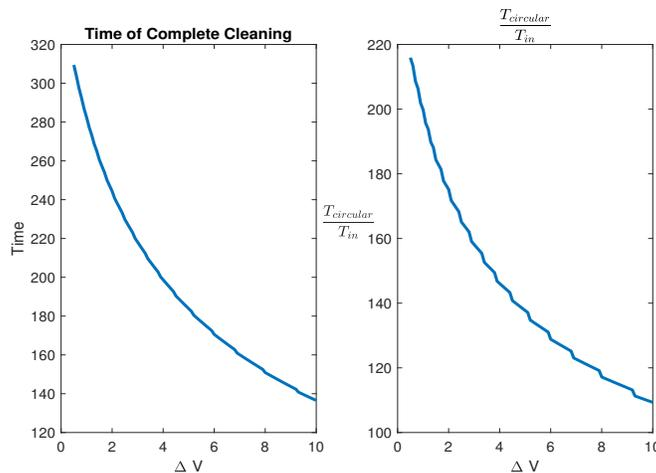


Fig. 11. The left plot shows the complete cleaning times of the evader region with a linear formation that performs the circular sweep process as a function of ΔV . The right plot shows the ratio between the circular and inward advancement times during the sweep process.

VII. CONCLUSIONS

This research analyses a scenario in which a line formation of agents, or alternatively a single agent, have to prevent escape from an initial circular area containing evaders that must be detected. We prove interesting and nonintuitive results on how to base the minimal velocity a sweeper agent should have, in order to reduce the evader region to be bounded by a circle with a smaller radius than the searcher's sensor length. We prove a theorem that states that the minimal searcher velocity that can prevent escape from the evader region cannot be solely based upon a single traversal of the evader region. We compare the developed critical velocity to a lower bound on the critical velocity that is independent of the search process the agent employs. When the search pattern is circular the minimal agent velocity has to be more than twice the lower bound. We later prove that for the line formation of agents it is impossible to completely clean the area using only a circular sweeping motion. Therefore after the evader region is bounded by a circle with a radius of less than r a modification to the search process is introduced. We show that if the ratio between the searcher velocity V_s and the evader's maximal velocity V_T is above a derived threshold than the sweeper formation completely cleans the region.

APPENDIX A

Theorem 4. The function $f(t, V_s)$ reaches its minimum at time $t^*(V_s)$, where $t^*(V_s)$ is given by,

$$t^*(V_s) = \sqrt{\frac{-b - \sqrt{b^2 - 4ac}}{2a}} - \frac{2\pi R_0}{V_s} \quad (44)$$

Where the coefficients a, b, c are given by,

$$a = k^2 V_T^4, b = l - 2k^2 r^2 V_T^2 - 2k V_T^2, c = 2kr^2 + k^2 r^4 \quad (45)$$

With k, l given by,

$$k = \frac{1}{2R_0(R_0 + r)}, l = \frac{V_T^4}{V_s^2(R_0 + r)^2} \quad (46)$$

Proof. We have that,

$$f(t, V_s) = 1 + \frac{1}{2R_0(R_0 + r)} \left(r^2 - V_T^2 \left(\frac{2\pi R_0}{V_s} + t \right)^2 \right) - \cos \left(\frac{V_s t}{R_0} \right) \quad (47)$$

We denote by M the following expression,

$$M = \left(\frac{2\pi R_0}{V_s} + t \right)^2 \quad (48)$$

Taking the derivative of $f(t, V_s)$ with respect to t yields,

$$f'(t) = -\frac{V_T^2}{R_0(R_0 + r)} \left(\frac{2\pi R_0}{V_s} + t \right) + \sin \left(\frac{V_s t}{R_0} \right) \frac{V_s}{R_0} \quad (49)$$

Equating (49) to 0 in order to find the minimum point of $f(t, V_s)$ yields,

$$\sin\left(\frac{V_s t}{R_0}\right) = \frac{V_T^2}{V_s(R_0 + r)} \left(\frac{2\pi R_0}{V_s} + t\right) \quad (50)$$

Use of a geometric relation results in,

$$\cos\left(\frac{V_s t}{R_0}\right) = \sqrt{1 - \sin^2\left(\frac{V_s t}{R_0}\right)} \quad (51)$$

Substitution of the expressions in (48),(50) into (51) yields,

$$\cos\left(\frac{V_s t}{R_0}\right) = \sqrt{1 - \frac{V_T^4 M}{V_s^2(R_0 + r)^2}} \quad (52)$$

Throughout the proof we will use the values of $R_0 = 100$, $r = 10$, $V_T = 1$. We denote,

$$k = \frac{1}{2R_0(R_0 + r)} = \frac{1}{22000}, l = \frac{V_T^4}{V_s^2(R_0 + r)^2} = \frac{1}{110^2 V_s^2} \quad (53)$$

Therefore (47) takes the form of,

$$f(t, V_s) = 1 + k(r^2 - V_T^2 M) - \sqrt{1 - lM} \quad (54)$$

Or,

$$f(t, V_s) = 1 + \frac{1}{22000}(100 - M) - \sqrt{1 - \frac{1}{110^2 V_s^2} M} \quad (55)$$

We desire to find the minimal V_s that results in $f(t, V_s) \geq 0 \forall t$. We look for the zero crossing of $f(t, V_s)$ and therefore equate (55) to 0. This yields that,

$$1 - lM = (1 + k(r^2 - V_T^2 M))^2 \quad (56)$$

Or,

$$1 - \frac{1}{110^2 V_s^2} M = \left(1 + \frac{1}{22000}(100 - M)\right)^2 \quad (57)$$

Rearranging terms yields,

$$1 - lM = 1 + k^2(r^2 - V_T^2 M)^2 + 2k(r^2 - V_T^2 M) \quad (58)$$

Or,

$$-\frac{1}{121 V_s^2} M = \frac{1}{4840000}(100 - M)^2 + \frac{(100 - M)}{110} \quad (59)$$

Further development of terms yields,

$$-\frac{40000M}{V_s^2} = 10000 - 200M + M^2 + 4400000 - 44000M \quad (60)$$

Choosing a value of,

$$V_s = \frac{2\pi R_0 V_T}{r} \quad (61)$$

Yields the two solutions of the quadratic equation for M in (60) given by,

$$M_1 = 100.0023, M_2 = 44089.844 \quad (62)$$

Only M_1 is in our domain of interest. Generally the quadratic equation for M takes the form of,

$$-lM = k^2 r^4 + k^2 V_T^4 M^2 - 2k^2 r^2 V_T^2 M + 2kr^2 - 2kV_T^2 M \quad (63)$$

Rearrangement of terms yields,

$$k^2 V_T^4 M^2 + M(l - 2k^2 r^2 V_T^2 - 2kV_T^2) + 2kr^2 + k^2 r^4 \quad (64)$$

We denote the quadratic equation's coefficients by

$$a = k^2 V_T^4, b = l - 2k^2 r^2 V_T^2 - 2kV_T^2, c = 2kr^2 + k^2 r^4 \quad (65)$$

Only the smallest of the equation's roots lies in our domain of interest that correspond to times of a up to a quarter of a traversal around the evader region. Therefore we have that,

$$\left(\frac{2\pi R_0}{V_S} + t^*\right)^2 = \frac{-b - \sqrt{b^2 - 4ac}}{2a} \quad (66)$$

And the solution for $t^*(V_s)$ is given by,

$$t^*(V_s) = \sqrt{\frac{-b - \sqrt{b^2 - 4ac}}{2a}} - \frac{2\pi R_0}{V_s} \quad (67)$$

Substituting coefficients for the chosen values yields,

$$t^*(V_s) = 0.0012 \quad (68)$$

□. □

APPENDIX B

Theorem 5. For all search parameters satisfying that $R_0 \geq r$ it holds that $f(t^*, V_c) > 0$. Therefore it holds that $\forall t, f(t^*, V_c) \geq 0$. Thus V_c is a sufficiently high velocity in order to accomplish the confinement task.

Proof. We first assume that R_0 can be expressed as $R_0 = \alpha r$, where $\alpha \geq 1$. Without loss of generality we assume that $r = 1$ and $V_T = 1$. We can assume these values since all the other search parameters depend on them. In section 6 we saw that V_c can be expressed as,

$$V_c = \frac{2\pi R_0 V_T + V_T r}{r} \quad (69)$$

Substituting $R_0 = \alpha r$, $r = 1$ and $V_T = 1$ into (69) yields,

$$V_c = 2\pi\alpha + 1 \quad (70)$$

V_c is a monotonically increasing function in α .

$$f(t^*, V_c) = 1 + \frac{1}{2\alpha(\alpha + 1)} \left(1 - \left(\frac{2\pi\alpha}{2\pi\alpha + 1} + t^*\right)^2\right) - \cos\left(\frac{V_c t^*}{R_0}\right) \quad (71)$$

$f(t, V_c)$ is monotonically decreasing function in α . The argument inside the cosine function decays to 0 as alpha increases since t^* goes to as alpha increases. The second argument in (71) also tends to 0 as α increases. This behaviour is plotted in Fig. 12. Therefore in order to lower bound $f(t^*, V_c)$ we will prove that,

$$\lim_{\alpha \rightarrow \infty} f(t^*, V_c) \geq 0 \quad (72)$$

since t^* is the point in time in which $f(t, V_c)$ is minimal, ensuring that $f(t^*, V_c) \geq 0$ guarantees that $f(t, V_c) \geq 0 \forall t$. Following the notation in the proof of t^* we have that,

$$k = \frac{1}{2\alpha(\alpha + 1)} \quad (73)$$

$$l = \frac{V_T^4}{V_c^2(R_0 + r)^2} = \frac{1}{(2\pi\alpha + 1)^2(\alpha + 1)^2} \quad (74)$$

The quadratic equation coefficients for the solution of M are given by,

$$a = k^2 V_T^4 = \frac{1}{4\alpha^2(\alpha + 1)^2} \quad (75)$$

$$b = l - 2k^2 r^2 V_T^2 - 2k V_T^2 = \frac{1}{(2\pi\alpha + 1)^2(\alpha + 1)^2} - \frac{1}{2\alpha^2(\alpha + 1)^2} - \frac{1}{\alpha(\alpha + 1)} \quad (76)$$

$$c = 2kr^2 + k^2 r^4 = \frac{1}{\alpha(\alpha + 1)} + \frac{1}{4\alpha^2(\alpha + 1)^2} = \frac{4\alpha(\alpha + 1) + 1}{4\alpha^2(\alpha + 1)^2} \quad (77)$$

Letting $\alpha \rightarrow \infty$ we have,

$$\lim_{\alpha \rightarrow \infty} a = \frac{1}{4\alpha^4} \quad (78)$$

$$\lim_{\alpha \rightarrow \infty} b = -\frac{8\pi^2\alpha^4}{8\pi^2\alpha^6} = -\frac{1}{\alpha^2} \quad (79)$$

$$\lim_{\alpha \rightarrow \infty} c = \frac{1}{\alpha^2} \quad (80)$$

Selecting the root that is the interval of interest yields,

$$\left(\frac{2\pi R_0}{V_c} + t^* \right)^2 = \frac{-b - \sqrt{b^2 - 4ac}}{2a} \quad (81)$$

Letting $\alpha \rightarrow \infty$ we have,

$$\lim_{\alpha \rightarrow \infty} \frac{-b - \sqrt{b^2 - 4ac}}{2a} \approx 2\alpha^4 \left(\frac{1}{\alpha^2} - \frac{1}{\alpha^2} \sqrt{1 - \frac{1}{\alpha^2}} \right) \quad (82)$$

The Taylor Series expression for $\sqrt{1 - \frac{1}{\alpha^2}}$ yields,

$$\sqrt{1 - \frac{1}{\alpha^2}} \approx 1 - \frac{1}{2\alpha^2} + o\left(\frac{1}{\alpha^2}\right) \quad (83)$$

We therefore obtain that (82) satisfies,

$$\lim_{\alpha \rightarrow \infty} \approx \lim_{\alpha \rightarrow \infty} 2\alpha^4 \left(\frac{1}{\alpha^2} - \frac{1}{\alpha^2} \left(1 - \frac{1}{2\alpha^2} + o\left(\frac{1}{\alpha^2}\right) \right) \right) \rightarrow 1 \quad (84)$$

$t^*(V_c)$ is therefore given by,

$$t^*(V_c) = \sqrt{\frac{-b - \sqrt{b^2 - 4ac}}{2a} - \frac{2\pi R_0}{V_c}} \quad (85)$$

Letting $\alpha \rightarrow \infty$ yields,

$$\lim_{\alpha \rightarrow \infty} t^*(V_c) = \lim_{\alpha \rightarrow \infty} 1 - \frac{2\pi\alpha}{2\pi\alpha + 1} \rightarrow 0 \quad (86)$$

Taking the limit of $\alpha \rightarrow \infty$ on the argument inside the cosine function in $f(t^*, V_c)$ yields,

$$\lim_{\alpha \rightarrow \infty} \frac{V_c t^*}{R_0} = \lim_{\alpha \rightarrow \infty} \frac{2\pi\alpha + 1}{\alpha} t^* \rightarrow 0 \quad (87)$$

Therefore we obtain that,

$$\lim_{\alpha \rightarrow \infty} f(t^*, V_c) = 0 \quad (88)$$

This results in the desired behaviour that guarantees that,

$$f(t, V_c) \geq 0, \forall t, \alpha \geq 1 \quad (89)$$

□

□.

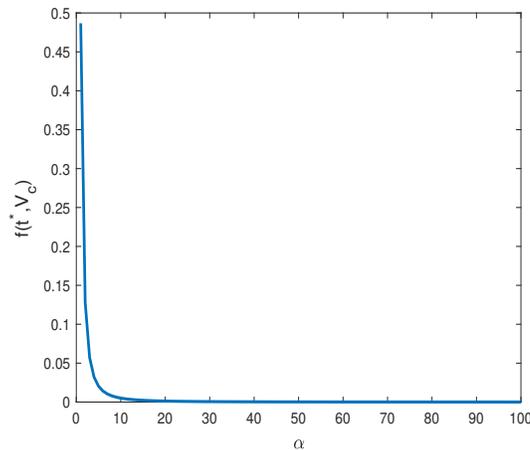


Fig. 12. $f(t^*(V_c), V_c)$ as a function of α . For this plot $V_T = 1$, $r = 1$.

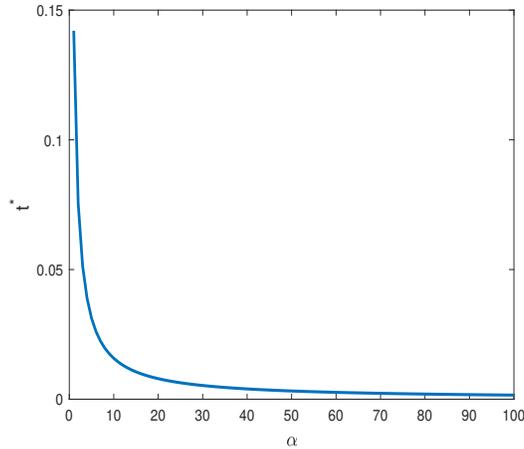


Fig. 13. $t^*(V_C)$ as a function of α . For this plot $V_T = 1$, $r = 1$.

APPENDIX C

In section 5 we proved that for a sweeper velocity of $V_{s_{1\text{ cycle}}}$, $f(t^*, V_{s_{1\text{ cycle}}})$ is slightly less than 0 for all choices of parameters. In Theorem 5 we proved that for a choice of $V_C = \frac{2\pi R_0 V_T + V_T r}{r}$, $f(t^*, V_C)$ is slightly greater than 0 for all choices of parameters. We can therefore apply the bisection algorithm between the two velocities. We pick a desired tolerance parameter ε . Clearly $V_{s_{1\text{ cycle}}} < V_C$. We proved that $f(t^*, V_{s_{1\text{ cycle}}}) < 0$ and that $f(t^*, V_C) > 0$ therefore $f(t^*, V_{s_{1\text{ cycle}}})f(t^*, V_C) < 0$. We initialize $l_0 = f(t^*, V_{s_{1\text{ cycle}}})$, $u_0 = V_C$.

For any $k = 0, 1, 2, \dots$ we execute the following steps until the desired accuracy is obtained:

- (1) We choose $x_k = \frac{u_k + l_k}{2}$.
- (2) If $f(l_k)f(x_k) > 0$, we define $l_{k+1} = x_k$, $u_{k+1} = u_k$. Otherwise we define $l_{k+1} = l_k$, $u_{k+1} = x_k$.
- (3) If $u_{k+1} - l_{k+1} \leq \varepsilon$ then stop, and x_k is the output.

Fig. 14. shows a plot of $f(t, V_{s_{\text{bisection}}})$. $V_{s_{\text{bisection}}}$ obtained from the bisection method. It can now be observed that for times of interest $|f(t^*, V_{s_{\text{bisection}}})| \leq \varepsilon$ therefore $f(t, V_{s_{\text{bisection}}}) + \varepsilon \geq 0 \forall t$ and hence ensures a guaranteed no escape searcher velocity for all possible evader trajectories satisfying a maximal evader velocity of V_T , with the smallest possible V_s .

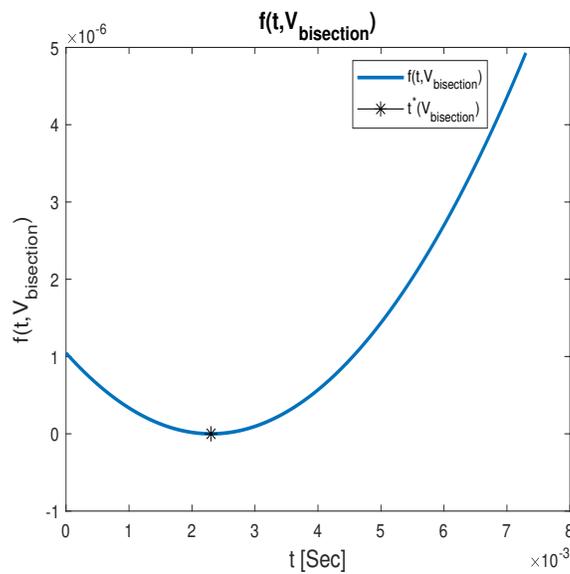


Fig. 14. $f(t, V_s)$ values for $V_s = V_{s_{\text{bisection}}}$. The black asterisk denotes the appropriate $t^*(V_{s_{\text{bisection}}})$ of $f(t, V_{s_{\text{bisection}}})$. The parameters values chosen for this plot are $r = 10$, $V_T = 1$ and $R_0 = 100$.

APPENDIX D

The number of sweep iterations that are required to reduce the evader region to be bounded by a circle with a radius that is less or equal to R_N is calculated in the following manner. We have that,

$$R_{i+1} = c_3 R_i + c_1 \quad (90)$$

Therefore,

$$R_N = c_3^N R_0 + c_1 \sum_{i=0}^{N-1} c_3^i = c_3^N \left(R_0 - \frac{c_1}{1-c_3} \right) + \frac{c_1}{1-c_3} \quad (91)$$

Rearranging terms results in,

$$\frac{R_N - \frac{c_1}{1-c_3}}{R_0 - \frac{c_1}{1-c_3}} = c_3^N \quad (92)$$

Applying the natural logarithm function to both sides results leads to,

$$\ln \left(\frac{R_N - \frac{c_1}{1-c_3}}{R_0 - \frac{c_1}{1-c_3}} \right) = N \ln c_3 \quad (93)$$

And the general form for the number of iterations it takes the sweeper swarm to reduce the evader region to be bounded by a circle of a radius that corresponds to the last sweep before completely cleaning the evader region is given by,

$$N = \left\lceil \frac{\ln \left(\frac{R_N - \frac{c_1}{1-c_3}}{R_0 - \frac{c_1}{1-c_3}} \right)}{\ln c_3} \right\rceil \quad (94)$$

APPENDIX E

$$N = \left\lceil \frac{1}{\ln c_3} \ln \left(\frac{\widehat{R}_N - \frac{c_1}{1-c_3}}{R_0 - \frac{c_1}{1-c_3}} \right) \right\rceil \quad (95)$$

$$c_1 = -\frac{r(V_s - V_T)}{V_s + V_T}, c_3 = 1 + \frac{2\pi V_T}{V_s + V_T} \quad (96)$$

$$\frac{c_1}{1-c_3} = \frac{r(V_s - V_T)}{2\pi V_T} \quad (97)$$

Where $\widehat{R}_N = r$. We therefore obtain that the number of iterations it takes the line formation of sweepers to reduce the evader region to be bounded by a circle of radius that is smaller than or equal to r is given by,

$$N = \left\lceil \frac{\ln \left(\frac{2\pi r V_T - r(V_s - V_T)}{2\pi R_0 V_T - r(V_s - V_T)} \right)}{\ln \left(1 + \frac{2\pi V_T}{V_s + V_T} \right)} \right\rceil \quad (98)$$

APPENDIX F

The number of sweep iterations that are required to reduce the evader region to be bounded by a circle with a radius that is less or equal to R_{N-2} is calculated in the following manner. We have that,

$$R_{i+1} = c_3 R_i + c_1 \quad (99)$$

Therefore,

$$R_{N-2} = c_3^{N-2} R_0 + c_1 \sum_{i=0}^{N-3} c_3^i = c_3^{N-2} \left(R_0 - \frac{c_1}{1-c_3} \right) + \frac{c_1}{1-c_3} \quad (100)$$

Rearranging terms results in,

$$\frac{R_{N-2} - \frac{c_1}{1-c_3}}{R_0 - \frac{c_1}{1-c_3}} = c_3^{N-2} \quad (101)$$

Therefore the number of sweep iterations that are required to reduce the evader region to be bounded by a circle with a radius that is less or equal to R_{N-2} is given by,

$$R_{N-2} = \frac{c_1}{1-c_3} + c_3^{N-2} \left(R_0 - \frac{c_1}{1-c_3} \right) \quad (102)$$

APPENDIX G

The time it takes a multi-agent formation that performs the circular sweep process to completely clean the evader region is calculated as follows. The recursive relation between the next and current radius of the circle that bounds the evader region is given by,

$$R_{i+1} = c_3 R_i + c_1 \quad (103)$$

Suppose that there exists a constant γ such that

$$\gamma R_i = T_i \quad (104)$$

Therefore multiplying (103) by γ on both sides of the equation yields,

$$T_{i+1} = c_3 T_i + c_4 \quad (105)$$

Where c_4 is given by,

$$c_4 = \gamma c_1 \quad (106)$$

The time it takes to complete the first cycle around the evader region is $T_0 = \gamma R_0$ and the time it takes to complete the last cycle before the evader region is bounded by a circle of radius $\frac{2r}{n}$ is, that is the time when the evader region is bounded by a circle of with a greater radius than R_{N-1} is given by $T_{N-1} = \gamma R_{N-1}$. Summing over the times of all cycles except the initial one is calculated by summing the cycle times given in (105). This results in,

$$\sum_{i=1}^{N-1} T_i = c_3 \sum_{i=1}^{N-1} T_i + c_3(T_0 - T_{N-1}) + (N-1)c_4 \quad (107)$$

Rearranging terms results in,

$$\sum_{i=1}^{N-1} T_i = \frac{c_3(T_0 - T_{N-1}) + (N-1)c_4}{1 - c_3} \quad (108)$$

Since the total time it takes the sweeper swarm to clean the evader region includes also the time of the first sweep we need to add T_0 to the summation as well. Thus the total time it takes it takes the sweeper swarm to reduce the evader region to be bounded by a circle of radius that less than or equal to $\frac{2r}{n}$ is given by,

$$T = \sum_{i=0}^{N-1} T_i = \frac{T_0 - c_3 T_{N-1} + (N-1)c_4}{1 - c_3} \quad (109)$$

APPENDIX H

The time is takes to complete a sweep around the evader region that is bounded by a circle with a radius of R_{N-1} is calculated in a similar manner to the calculation in Appendix F. We have that the recursive relation between the time it takes the sweeping agent to complete sweep number i and the time it takes it to complete sweep number $i+1$ is given by,

$$T_{i+1} = c_3 T_i + c_4 \quad (110)$$

Therefore,

$$T_{N-1} = c_3^{N-1} T_0 + c_4 \sum_{i=0}^{N-2} c_3^i = c_3^{N-1} \left(T_0 - \frac{c_4}{1 - c_3} \right) + \frac{c_4}{1 - c_3} \quad (111)$$

Rearranging terms results in,

$$\frac{T_{N-1} - \frac{c_4}{1 - c_3}}{T_0 - \frac{c_4}{1 - c_3}} = c_3^{N-1} \quad (112)$$

Therefore the time is takes to complete a sweep around the evader region that is bounded by a circle with a radius of R_{N-1} is given by,

$$T_{N-1} = \frac{c_4}{1 - c_3} + c_3^{N-1} \left(T_0 - \frac{c_4}{1 - c_3} \right) \quad (113)$$

APPENDIX I

The recursive relation between the next and current radius of the circle that bounds the evader region is given by,

$$R_{i+1} = c_3 R_i + c_1 \quad (114)$$

Summing over the evader region radii up to the $N - 2$ cycle except the initial radius of the evader region is calculated by summing the radii given in (114). This results in,

$$\sum_{i=1}^{N-2} R_i = c_3 \sum_{i=1}^{N-2} R_i + c_3(R_0 - R_{N-2}) + (N - 2) c_1 \quad (115)$$

Rearranging terms results in,

$$\sum_{i=1}^{N-2} R_i = \frac{c_3(R_0 - R_{N-2}) + (N - 2) c_1}{1 - c_3} \quad (116)$$

Since the sum of radii in (116) does include the initial radius of the evader region we need to add R_0 to the summation as well. Thus the desired sum of radii is given by,

$$\sum_{i=0}^{N-2} R_i = \frac{R_0 - c_3 R_{N-2} + (N - 2) c_1}{1 - c_3} \quad (117)$$

APPENDIX J

In this appendix the full derivation of the inward advancement times until the evader region is bounded by a circle with a radius that is less than or equal to r that are denoted by \widetilde{T}_{in} , for the case where the sweeper agent employs the circular sweep process are provided. \widetilde{T}_{in} is computed by,

$$\widetilde{T}_{in} = \sum_{i=0}^{N-2} T_{in_i} = \frac{(N - 1) r}{V_s + V_T} - \frac{2\pi V_T \sum_{i=0}^{N-2} R_i}{V_s (V_s + V_T)} \quad (118)$$

The term $\sum_{i=0}^{N-2} R_i$ is computed in Appendix I . It is given by,

$$\sum_{i=0}^{N-2} R_i = \frac{R_0 - c_3 R_{N-2} + (N - 2) c_1}{1 - c_3} \quad (119)$$

R_{N-2} is calculated in Appendix F. It is given by,

$$R_{N-2} = \frac{c_1}{1 - c_3} + c_3^{N-2} \left(R_0 - \frac{c_1}{1 - c_3} \right) \quad (120)$$

Substituting the coefficients in (120) yields,

$$R_{N-2} = \frac{r V_s}{2\pi V_T} + \left(1 + \frac{2\pi V_T}{V_s + V_T} \right)^{N-2} \left(\frac{2\pi R_0 V_T - r V_s}{2\pi V_T} \right) \quad (121)$$

Substituting the coefficients in (119) yields,

$$\sum_{i=0}^{N-2} R_i = \frac{-R_0 (V_s + V_T)}{2\pi V_T} + \frac{r V_s (V_s + V_T + 2\pi V_T)}{4\pi^2 V_T^2} + \left(1 + \frac{2\pi V_T}{V_s + V_T} \right)^{N-1} \left(\frac{2\pi R_0 V_T - r V_s}{4\pi^2 V_T^2} \right) (V_s + V_T) + \frac{(N - 2) r V_s}{2\pi V_T} \quad (122)$$

Plugging the expression for $\sum_{i=0}^{N-2} R_i$ from (122) into (118) results in,

$$T_{in} = \sum_{i=0}^{N-2} T_{in_i} = \frac{(N - 1) r}{V_s + V_T} - \frac{2\pi V_T}{V_s (V_s + V_T)} \left(\frac{R_0 - c_3 R_{N-2} + (N - 2) c_1}{1 - c_3} \right) \quad (123)$$

And substituting the developed coefficients into (123) yields,

$$\widetilde{T}_{in} = \sum_{i=0}^{N-2} T_{in_i} = \frac{R_0}{V_s} - \frac{r}{2\pi V_T} - \left(1 + \frac{2\pi V_T}{V_s + V_T} \right)^{N-1} \left(\frac{2\pi R_0 V_T - r V_s}{2\pi V_T V_s} \right) \quad (124)$$

APPENDIX K

$$V_s + V_T = \frac{2\pi R_0 V_T + 2V_T r + \Delta V r}{r} \quad (125)$$

$$V_s - V_T = \frac{2\pi R_0 V_T + \Delta V r}{r} \quad (126)$$

$$(2\pi R_0 V_T + \Delta V r)^2 > V_T r (2\pi + 1) (2\pi R_0 V_T + 2V_T r + \Delta V r) \quad (127)$$

We denote $\alpha = \frac{R_0}{r}$ and obtain a quadratic equation in ΔV .

$$\Delta V^2 + \Delta V (4\pi\alpha V_T - 2\pi V_T - 2V_T) + 4\pi^2\alpha^2 V_T^2 - 4\pi^2 V_T^2 \alpha - 4\pi V_T^2 - 4\pi\alpha V_T^2 - 6V_T^2 > 0 \quad (128)$$

The roots of (128) a positive and negative root. Since ΔV is non-negative we are interested only in the positive root. Therefore in order to completely clean the evader region ΔV has to satisfy

$$\Delta V \geq -2\pi\alpha V_T + \pi V_T + V_T + V_T \sqrt{\pi^2 + 6\pi + 7} \quad (129)$$

APPENDIX L

The inwards advancement time at iteration i is denoted by T_{in_i} . It is given by,

$$T_{in_i} = \frac{\delta_{i_{eff}}(\Delta V)}{V_s} = \frac{r(V_s - V_T) - 2\pi R_i V_T}{V_s(V_s + V_T)} \quad (130)$$

The total advancement time until the evader region is bounded by a circle of with a radius that is less than or equal to r is denoted as \widetilde{T}_{in} . It is given by,

$$\widetilde{T}_{in} = \sum_{i=0}^{N-2} T_{in_i} = \frac{(N-1)r(V_s - V_T)}{V_s(V_s + V_T)} - \frac{2\pi V_T \sum_{i=0}^{N-2} R_i}{V_s(V_s + V_T)} \quad (131)$$

We have that,

$$R_{N-2} = \frac{c_1}{1 - c_3} + c_3^{N-2} \left(R_0 - \frac{c_1}{1 - c_3} \right) \quad (132)$$

The sum of the radii is given by,

$$\sum_{i=0}^{N-2} R_i = \frac{R_0 - c_3 R_{N-2} + (N-2)c_1}{1 - c_3} \quad (133)$$

Where the coefficients c_1 and c_3 are given by,

$$c_1 = -\frac{r(V_s - V_T)}{V_s + V_T}, c_3 = 1 + \frac{2\pi V_T}{V_s + V_T} \quad (134)$$

Substitution of terms for the expression of R_{N-2} in (132) yields,

$$R_{N-2} = \frac{r(V_s - V_T)}{2\pi V_T} + \left(1 + \frac{2\pi V_T}{V_s + V_T} \right)^{N-2} \left(\frac{2\pi R_0 V_T - r(V_s - V_T)}{2\pi V_T} \right) \quad (135)$$

Substitution of terms in (133) yields,

$$\begin{aligned} \sum_{i=0}^{N-2} R_i &= -R_0 \frac{V_s + V_T}{2\pi V_T} + \frac{r(V_s - V_T)(V_s + V_T + 2\pi V_T)}{(2\pi V_T)^2} \\ &+ \left(1 + \frac{2\pi V_T}{V_s + V_T} \right)^{N-1} \left(\frac{2\pi R_0 V_T - r(V_s - V_T)}{(2\pi V_T)^2} \right) (V_s + V_T) + \frac{(N-2)r(V_s - V_T)}{2\pi V_T} \end{aligned} \quad (136)$$

We therefore obtain that,

$$\widetilde{T}_{in} = \sum_{i=0}^{N-2} T_{in_i} = -\frac{r(V_s - V_T)}{2\pi V_T V_s} + \frac{R_0}{V_s} - \left(1 + \frac{2\pi V_T}{V_s + V_T} \right)^{N-1} \left(\frac{2\pi R_0 V_T - r(V_s - V_T)}{2\pi V_T V_s} \right) \quad (137)$$

The last inward advancement is given by,

$$T_{in_{last}} = \frac{R_N}{V_s} \quad (138)$$

We have that,

$$R_N = \frac{c_1}{1 - c_3} + c_3^N \left(R_0 - \frac{c_1}{1 - c_3} \right) \quad (139)$$

Therefore,

$$R_N = \frac{r(V_s - V_T)}{2\pi V_T} + \left(1 + \frac{2\pi V_T}{V_s + V_T} \right)^N \left(\frac{2\pi R_0 V_T - r(V_s - V_T)}{2\pi V_T} \right) \quad (140)$$

Substitution of teems yields,

$$T_{inlast} = \frac{r(V_s - V_T)}{2\pi V_T V_s} + \left(1 + \frac{2\pi V_T}{V_s + V_T} \right)^N \left(\frac{2\pi R_0 V_T - r(V_s - V_T)}{2\pi V_T V_s} \right) \quad (141)$$

The total inwards advancement times is therefore given by,

$$T_{in} = \frac{R_0}{V_s} + \left(1 + \frac{2\pi V_T}{V_s + V_T} \right)^{N-1} \left(\frac{2\pi R_0 V_T - r(V_s - V_T)}{V_s(V_s + V_T)} \right) \quad (142)$$

The time it takes the sweeper formation to perform the circular portions of the sweep process is given by,

$$T_{circular} = \frac{T_0 - c_3 T_{N-1} + (N-1)c_4}{1 - c_3} \quad (143)$$

Where the coefficient c_4 is given by,

$$c_4 = -\frac{2\pi r(V_s - V_T)}{V_s(V_s + V_T)} \quad (144)$$

The time it takes the sweeper formation to perform the first sweep is given by,

$$T_0 = \frac{2\pi R_0}{V_s} \quad (145)$$

The time it takes the sweeper formation to perform the last circular sweep is given by,

$$T_{N-1} = \frac{r(V_s - V_T)}{V_s V_T} + \left(1 + \frac{2\pi V_T}{V_s + V_T} \right)^{N-1} \left(\frac{2\pi R_0 V_T - r(V_s - V_T)}{V_s V_T} \right) \quad (146)$$

Therefore $T_{circular}$ is given by,

$$T_{circular} = -\frac{R_0(V_s + V_T)}{V_s V_T} + \frac{r(V_s - V_T)(V_s + V_T + 2\pi V_T N)}{2\pi V_s V_T^2} + \left(1 + \frac{2\pi V_T}{V_s + V_T} \right)^N \left(\frac{2\pi R_0 V_T - r(V_s - V_T)}{V_s V_T} \right) \left(\frac{V_s + V_T}{2\pi V_T} \right) \quad (147)$$

The last circular sweep occurs when the lowest tip of the sweeper's sensor is located at the center of the evader region. It is given by,

$$T_{last} = \frac{2\pi r}{V_s} \quad (148)$$

Therefore the total circular traversal times are given by,

$$T_{circular} = -\frac{R_0(V_s + V_T)}{V_s V_T} + \frac{r(V_s - V_T)(V_s + V_T + 2\pi V_T N)}{2\pi V_s V_T^2} + \left(1 + \frac{2\pi V_T}{V_s + V_T} \right)^N \left(\frac{2\pi R_0 V_T - r(V_s - V_T)}{V_s V_T} \right) \left(\frac{V_s + V_T}{2\pi V_T} \right) + \frac{2\pi r}{V_s} \quad (149)$$

APPENDIX M

This appendix deals with calculating an analytical solution for the critical velocity. $f'(t)$ is an increasing function. At its zero crossing point the function turns from descending to increasing. We are looking for the time at which this zero crossing occurs. In order to solve for the time $t^*(V_s)$ that obtains the minimum of the function $f(t)$ we develop the second order Taylor approximation for $\sin\left(\frac{V_s t}{R_0}\right)$ around the point $t = 0$.

Theorem 9. *The function $f(t, V_s)$ reaches its approximated minimum at time $t^*(V_s)$, where $t^*(V_s)$ is given by,*

$$t^*(V_s) = \frac{2\pi R_0^2 V_T^2}{V_s [V_s^2 (R_0 + r) - V_T^2 R_0]} \quad (150)$$

The complete proof can be found in Appendix N. After obtaining the point, t^* , where $f(t, V_s)$ is minimal for all values of V_s we wish to find the minimal V_s in which (11) is satisfied, that is we wish to find the value of V_s in which $f(t^*, V_s) = 0$. Since in (10) V_s appears inside the argument of a cosine function as well as in a polynomial form some approximation needs

to be done in order to solve for V_s , the approximation is valid since $\frac{V_s t}{R_0} \ll 1$. We denote the sweeper velocity obtained after the mentioned approximation as V_{s_2} . V_{s_2} results in a value of $f(t^*, V_{s_2})$ which is slightly greater than 0 for all choices of parameters. After developing V_{s_2} we can also apply a bisection method between $V_{s_1 \text{ cycle}}$ and V_{s_2} and obtain a velocity that will result in a value of $f(t^*, V_c)$ that is close to 0 with any desired accuracy.

Theorem 10. *In order to find the minimal V_s in which $f(t^*, V_s) = 0$ we obtain another velocity named V_{s_2} that results in a value of $f(t^*, V_{s_2})$ which is slightly greater than 0 for all choices of parameters. This velocity is derived from the demand that the spread of the evader region after one traversal of the scanning agent will be $r - t^*V_T$ instead of r . It is given by,*

$$V_{s_2} = \frac{\pi R_0 V_T (R_0 + r) + V_T \sqrt{R_0 (R_0 + r) [\pi^2 R_0 (R_0 + r) + r^2]}}{r (R_0 + r)} \quad (151)$$

The full derivation of V_{s_2} is provided in Appendix O. Plugging this value of $V_{s_2} = V_c$ yields that $f(t, V_c) \geq 0 \forall t \in [0, \frac{\pi R_0}{2V_c}]$. The calculation of the critical velocity was verified for the following parameters: $R_0 = 100, r = 10, V_T = 1$. The new critical velocity that achieved is $V_{s_2} = 62.84631837$. The previously calculated critical velocity that was based on only considering one cycle and was calculated as $V_{s_1 \text{ cycle}} = \frac{2\pi R_0 V_T}{r} = 62.83185307$. In Fig. 15 a plot of $f(t, V_{s_2})$ is presented. It can now be observed that for all relevant times this inequality is positive, and hence ensures a guaranteed no escape searcher velocity for all possible evader trajectories satisfying a maximal evader velocity of V_T .

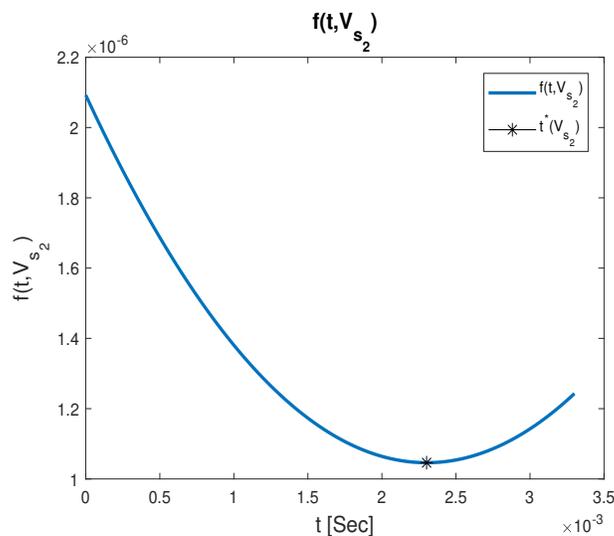


Fig. 15. $f(t, V_{s_2})$ for the new critical velocity $V_c = V_{s_2}$. It can now be observed that for all relevant times this inequality is positive, and hence ensures a guaranteed no escape searcher velocity for all possible evader trajectories satisfying a maximal evader velocity of V_T . The parameters values chosen for this plot are $r = 10, V_T = 1$ and $R_0 = 100$.

Theorem 11. *For all search parameters satisfying that $R_0 \geq r$ it holds that $f(t^*, V_{s_2}) > 0$. Therefore it holds that $\forall t, f(t^*, V_{s_2}) \geq 0$. Thus V_{s_2} is a sufficiently high velocity in order to accomplish the confinement task.*

For proof that V_c is greater than V_{s_2} see Appendix P. This implies that since V_c is greater than V_{s_2} and both V_{s_2} and V_c ensure the satisfaction of the confinement task, choosing V_c as the critical velocity results in a less tight satisfaction of the task.

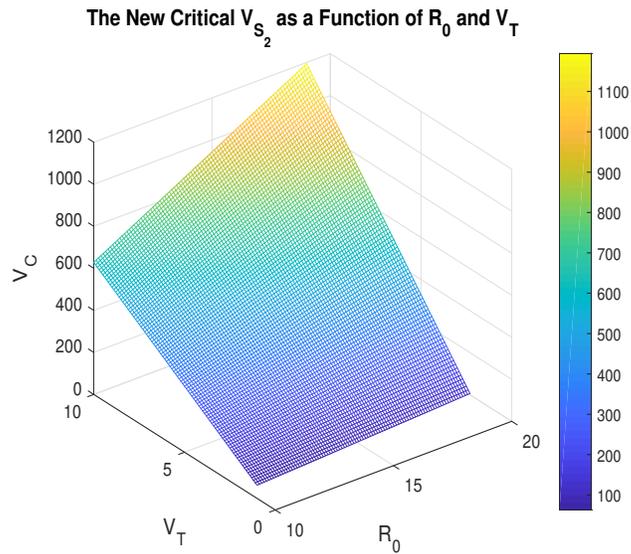


Fig. 16. Mesh plot of $V_c = V_{s_2}$ as a function of R_0 and V_T . V_T is the maximal evader velocity. In this plot half the length of the sensor was taken as $r = 1$.

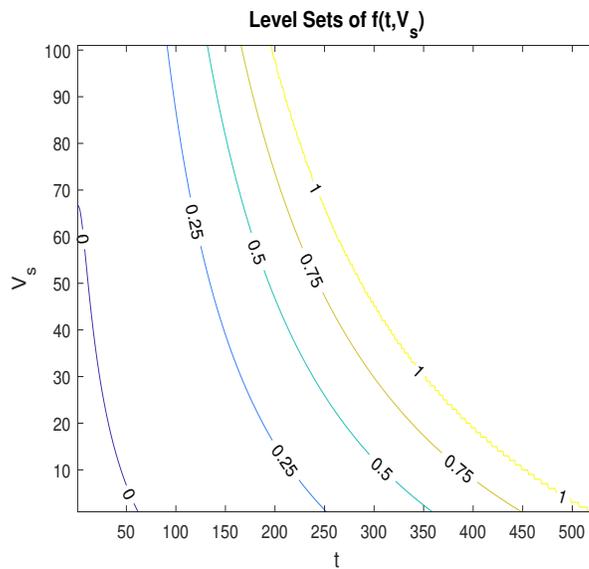


Fig. 17. Level Sets of $f(t, V_{s_2})$. The zero crossings are the critical values of V_s we are looking for. In order to guarantee a non escape velocity the searcher velocity has to be in the region to the right of the zero level set.

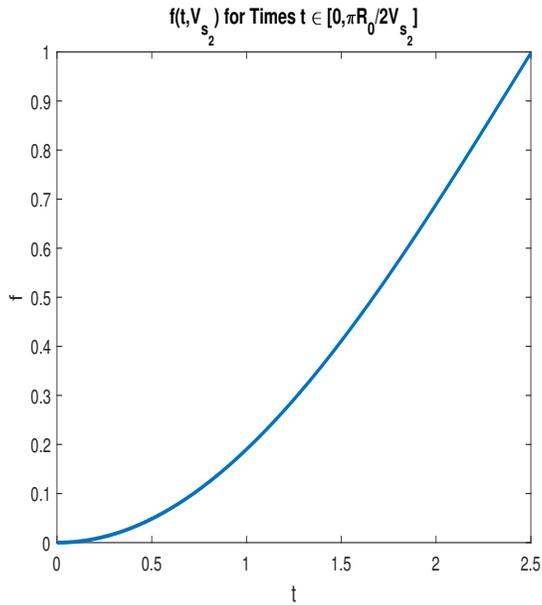


Fig. 18. $f(t, V_{s_2})$ for $t \in [0, \frac{\pi R_0}{2V_{s_2}}]$. It can be seen that for all times of interest $f(t, V_{s_2}) \geq 0$. The parameters values chosen for this plot are $r = 10$, $V_T = 1$ and $R_0 = 100$.

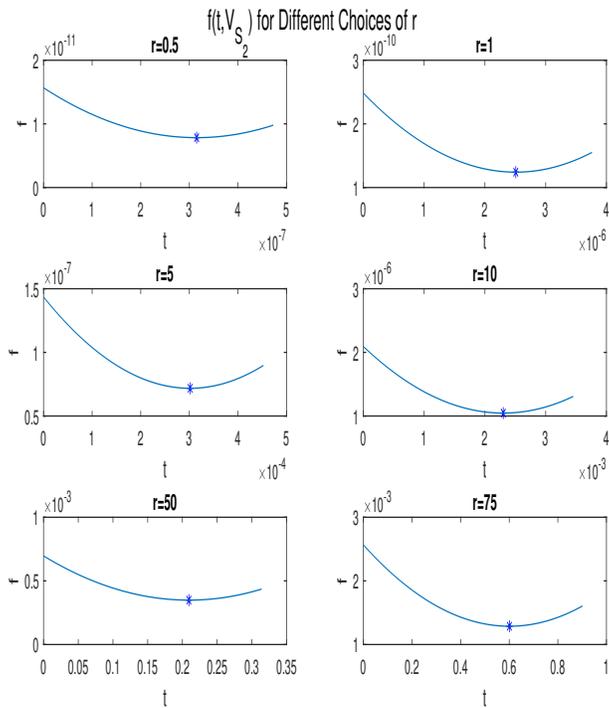


Fig. 19. $f(t, V_{s_2})$ for different choices of r and for a given initial evader region radius of $R_0 = 100$. The blue asterisk in each plot denotes the estimated minimum of $f(t, V_{s_2})$ which occurs at $t = t^*$. The parameters values chosen for this plot are $V_T = 1$ and $R_0 = 100$.

APPENDIX N

Theorem 9. The function $f(t, V_s)$ reaches its approximated minimum at time $t^*(V_s)$, where $t^*(V_s)$ is given by,

$$t^*(V_s) = \frac{2\pi R_0^2 V_T^2}{V_s [V_s^2(R_0 + r) - V_T^2 R_0]} \quad (152)$$

Proof. We have that,

$$f'(t) = -\frac{V_T^2}{R_0(R_0 + r)} \left(\frac{2\pi R_0}{V_s} + t \right) + \sin\left(\frac{V_s t}{R_0}\right) \frac{V_s}{R_0} \quad (153)$$

Simplifying notations and equating to zero in order to find $t^*(V_s)$ results in,

$$f'(t) = -\frac{2\pi V_T^2}{(R_0 + r)V_s} - \frac{V_T^2 t}{R_0(R_0 + r)} + \sin\left(\frac{V_s t}{R_0}\right) \frac{V_s}{R_0} \equiv 0 \quad (154)$$

$f'(t)$ is an increasing function. At its zero crossing point the function turns from descending to increasing. we are looking for the time at which this zero crossing occurs. In order to solve for the time t^* that obtains the minimum of the function $f(t)$ we will develop the second order Taylor approximation for $\sin\left(\frac{V_s t}{R_0}\right)$ around the point $t = 0$. The Taylor approximation for $\sin\left(\frac{V_s t}{R_0}\right)$ around the point $t = 0$ is,

$$\sin\left(\frac{V_s t}{R_0}\right) = \sum_{n=0}^{\infty} \frac{(-1)^n}{(2n+1)!} \left(\frac{V_s t}{R_0}\right)^{2n+1} \quad (155)$$

By rearranging terms and equating to zero in order to find $t^*(V_s)$ we have the following,

$$f'(t) = -\frac{2\pi V_T^2}{(R_0 + r)V_s} - \frac{V_T^2 t}{R_0(R_0 + r)} + \sin\left(\frac{V_s t}{R_0}\right) \frac{V_s}{R_0} \equiv 0 \quad (156)$$

By plugging the Taylor series expression into (156) we get that,

$$\frac{-2\pi V_T^2}{(R_0 + r)V_s} - \frac{V_T^2 t}{R_0(R_0 + r)} + \frac{V_s}{R_0} \sum_{n=0}^{\infty} \frac{(-1)^n}{(2n+1)!} \left(\frac{V_s}{R_0}\right)^{2n+1} t^{2n+1} \quad (157)$$

And by rearranging terms to,

$$t \left(\frac{V_s^2}{R_0^2} - \frac{V_T^2}{R_0(R_0 + r)} \right) + \sum_{n=1}^{\infty} \frac{(-1)^n}{(2n+1)!} \left(\frac{V_s}{R_0}\right)^{2n+2} t^{2n+1} = \frac{2\pi V_T^2}{(R_0 + r)V_s} \quad (158)$$

Since analytical solutions to polynomial functions exist only for polynomials of a degree less than or equal to four we will develop only the first order approximation of the Taylor series since this will result at the end of the calculations in a fourth order polynomial function of V_s . Adding higher order terms of the Taylor series to the expression will result in polynomials of order greater than 4 of V_s . According to the Abel-Ruffini theorem that states that there is no algebraic solution to the general polynomial equations of higher degrees than 4 adding such terms will prevent developing an analytic expression to V_s and therefore are not presented in this work. Therefore (158) resolves under the first order approximation to,

$$t \left(\frac{V_s^2}{R_0^2} - \frac{V_T^2}{R_0(R_0 + r)} \right) = \frac{2\pi V_T^2}{(R_0 + r)V_s} \quad (159)$$

Rearranging terms results in,

$$t \left(\frac{V_s^2(R_0 + r) - V_T^2 R_0}{R_0^2(R_0 + r)} \right) = \frac{2\pi V_T^2}{(R_0 + r)V_s} \quad (160)$$

And finally we get that the function $f(t)$ attains its minimum at the point, which we will denote as $t^*(V_s)$ at,

$$t^*(V_s) = \frac{2\pi R_0^2 V_T^2}{V_s [V_s^2(R_0 + r) - V_T^2 R_0]} \quad (161)$$

□. □

APPENDIX O

Theorem 10. In order to find the minimal V_s in which $f(t^*, V_s) = 0$ we obtain another velocity named V_{s_2} that results in a value of $f(t^*, V_{s_2})$ which is slightly greater than 0 for all choices of parameters. This velocity is derived from the demand that the spread of the evader region after one traversal of the scanning agent will be $r - t^*V_T$ instead of r . It is given by,

$$V_{s_2} = \frac{\pi R_0 V_T (R_0 + r) + V_T \sqrt{R_0 (R_0 + r) [\pi^2 R_0 (R_0 + r) + r^2]}}{r (R_0 + r)} \quad (162)$$

Proof. A second method that results in an upper bound on the approximation of V_s is obtained by plugging the obtained value of t^* into the following equations to obtain the critical velocity,

$$\frac{2\pi R_0}{V_S} + t^* < \frac{r}{V_T} \quad (163)$$

$$\frac{2\pi R_0}{V_S} < \frac{r - t^* V_T}{V_T} \quad (164)$$

$$V_S > \frac{2\pi R_0 V_T}{r - t^* V_T} \quad (165)$$

This method is equivalent to a demand that the spread of the evader region after one traversal of the scanning agent will be $r - t^*V_T$ instead of r . After plugging t^* into (165) we have,

$$V_s \geq \frac{2\pi R_0 V_T V_S [V_S^2 (R_0 + r) - V_T^2 R_0]}{r V_S [V_S^2 (R_0 + r) - V_T^2 R_0] - V_T^3 2\pi R_0^2} \quad (166)$$

Grouping of the elements with the same power of V_s and rearranging terms yields,

$$V_S^3 r (R_0 + r) - V_S^2 2\pi R_0 V_T (R_0 + r) - V_S r V_T^2 R_0 \quad (167)$$

Since the solution of $V_s = 0$ means that the agent will stay put in its place for all times and therefore there will no escape from the most problematic point is the trivial solution that does not interest us so it can be discarded. Therefore we obtain a quadratic equation for V_s and choose the maximal solution that corresponds for a full traversal of the evader region. The second smaller result that is obtained means that the agent will move very slow and catch the most problematic point but will not make a complete cycle around the evader region. Therefore the solution for the critical velocity is,

$$V_{s_2} = \frac{\pi R_0 V_T (R_0 + r) + V_T \sqrt{R_0 (R_0 + r) [\pi^2 R_0 (R_0 + r) + r^2]}}{r (R_0 + r)} \quad (168)$$

□ □

APPENDIX P

Theorem 11. For all search parameters satisfying that $R_0 \geq r$ it holds that $f(t^*, V_{s_2}) > 0$. Therefore it holds that $\forall t, f(t^*, V_{s_2}) \geq 0$. Thus V_{s_2} is a sufficiently high velocity in order to accomplish the confinement task.

Proof. We first assume that R_0 can be expressed as $R_0 = \alpha r$, where $\alpha \geq 1$. Without loss of generality we assume that $r = 1$ and $V_T = 1$. We can assume these values since all the other search parameters depend on them. In section 5 we saw that V_{s_2} can be expressed as,

$$V_{s_2} = \frac{\pi R_0 V_T (R_0 + r) + V_T \sqrt{R_0 (R_0 + r) [\pi^2 R_0 (R_0 + r) + r^2]}}{r (R_0 + r)} \quad (169)$$

Substituting $R_0 = \alpha r$, $r = 1$ and $V_T = 1$ yields that,

$$V_{s_2} = \frac{\alpha\pi(\alpha + 1) + \sqrt{\alpha(\alpha + 1)[\pi^2\alpha(\alpha + 1) + 1]}}{\alpha + 1} \quad (170)$$

V_{s_2} is a monotonically increasing function in α .

$$f(t^*, V_{s_2}) = 1 + \frac{1}{2\alpha(\alpha + 1)} \left(1 - \left(\frac{2\pi\alpha}{V_{s_2}} + t^* \right)^2 \right) - \cos \left(\frac{V_{s_2} t^*}{\alpha} \right) \quad (171)$$

$f(t, V_{s_2})$ is monotonically decreasing function in α . The argument inside the cosine function decays to 0 as alpha increases since t^* goes to as alpha increases. The second argument in (171) also tends to 0 as α increases. This behaviour is plotted in Fig. 20. Therefore in order to lower bound $f(t^*, V_{s_2})$ we will prove that,

$$\lim_{\alpha \rightarrow \infty} f(t^*, V_{s_2}) \geq 0 \quad (172)$$

since t^* is the point in time in which $f(t, V_{s_2})$ is minimal, ensuring that $f(t^*, V_{s_2}) \geq 0$ guarantees that $f(t, V_{s_2}) \geq 0 \forall t$. Letting $\alpha \rightarrow \infty$ yields,

$$\lim_{\alpha \rightarrow \infty} V_{s_2} = \frac{\alpha^2 \pi + \sqrt{\alpha^4 \pi^2}}{\alpha} \quad (173)$$

We therefore obtain that,

$$\lim_{\alpha \rightarrow \infty} V_{s_2} = \lim_{\alpha \rightarrow \infty} 2\alpha\pi \quad (174)$$

In theorem 9 we proved that the function $f(t, V_s)$ reaches its minimum at time $t^*(V_s)$, where $t^*(V_s)$ is given by,

$$t^*(V_{s_2}) = \frac{2\pi R_0^2 V_T^2}{V_{s_2} [V_{s_2}^2 (R_0 + r) - V_T^2 R_0]} \quad (175)$$

Plugging into (175) the chosen parameters yields,

$$t^*(V_{s_2}) = \frac{2\pi\alpha^2}{V_{s_2} [V_{s_2}^2 (\alpha + 1) - \alpha]} \quad (176)$$

Letting $\alpha \rightarrow \infty$ yields,

$$\lim_{\alpha \rightarrow \infty} t^*(V_{s_2}) = \lim_{\alpha \rightarrow \infty} \frac{2\pi\alpha^2}{8\alpha^4 \pi^3} = \lim_{\alpha \rightarrow \infty} \frac{1}{4\alpha^2 \pi^2} = 0 \quad (177)$$

We therefore have that,

$$f(t^*, V_{s_2}) = 1 + \frac{1}{2\alpha(\alpha + 1)} \left(1 - \left(\frac{2\pi\alpha}{V_{s_2}} + t^* \right)^2 \right) - \cos \left(\frac{V_{s_2} t^*}{\alpha} \right) \quad (178)$$

Letting $\alpha \rightarrow \infty$ yields,

$$\lim_{\alpha \rightarrow \infty} V_{s_2} = \lim_{\alpha \rightarrow \infty} 2\alpha\pi \quad (179)$$

We therefore obtain that,

$$\lim_{\alpha \rightarrow \infty} \frac{V_{s_2} t^*}{\alpha} = \lim_{\alpha \rightarrow \infty} 2\pi t^* \rightarrow 0 \quad (180)$$

Therefore we have that t^* satisfies,

$$\lim_{\alpha \rightarrow \infty} f(t^*, V_{s_2}) = 0 \quad (181)$$

This results in the desired behaviour that guarantees that,

$$f(t, V_{s_2}) \geq 0, \forall t, \alpha \geq 1 \quad (182)$$

□. □

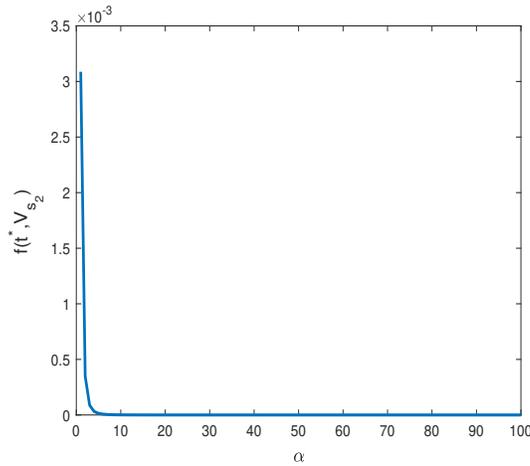


Fig. 20. $f(t^*(V_{s_2}), V_{s_2})$ as a function of α . For this plot $V_T = 1, r = 1$.

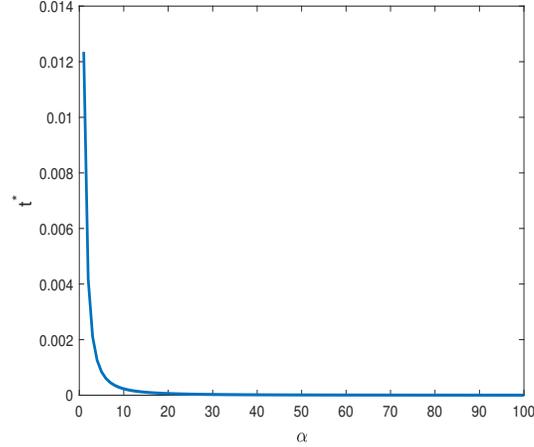


Fig. 21. $t^*(V_{s_2})$ as a function of α . For this plot $V_T = 1$, $r = 1$.

APPENDIX Q

Lemma 1. *The minimal critical velocity V_{C_new} is greater than the upper bound on the critical velocity that was derived for $f(t, V_s), V_{s_2}$ by*

$$V_{C_new} - V_{s_2} = \frac{2V_T r [2\pi R_0 (R_0 + r) + r^2]}{\pi R_0 + 2r + \sqrt{R_0 (R_0 + r) [\pi^2 R_0 (R_0 + r) + r^2]}} > 0 \quad (183)$$

Proof. We have that V_{C_new} satisfies,

$$V_{C_new} = \frac{2\pi R_0 V_T}{r} + V_T \quad (184)$$

And V_{s_2} the lower critical velocity that was derived from $f(t, V_s)$ satisfies,

$$V_{s_2} = \frac{2\pi R_0 V_T (R_0 + r) + 2V_T \sqrt{R_0 (R_0 + r) [\pi^2 R_0 (R_0 + r) + r^2]}}{2r (R_0 + r)} \quad (185)$$

We need to prove that $V_{C_new} - V_{s_2} > 0$. Rewriting V_{C_new} we have,

$$V_{C_new} = \frac{2\pi R_0 V_T + V_T r}{r} = \frac{4\pi R_0 V_T (R_0 + r) + 2V_T r (R_0 + r)}{2r (R_0 + r)} \quad (186)$$

And the difference between the two critical velocities is given by,

$$V_{C_new} - V_{s_2} = \frac{2\pi R_0 V_T (R_0 + r) + 2V_T r (R_0 + r) - 2V_T \sqrt{R_0 (R_0 + r) [\pi^2 R_0 (R_0 + r) + r^2]}}{2r (R_0 + r)} \quad (187)$$

Multiplying and dividing the denominator and numerator by,

$$2\pi R_0 V_T (R_0 + r) + 2V_T r (R_0 + r) + 2V_T \sqrt{R_0 (R_0 + r) [\pi^2 R_0 (R_0 + r) + r^2]} \quad (188)$$

yields,

$$V_{C_new} - V_{s_2} = \frac{((R_0 + r) 2V_T [\pi R_0 + r])^2 - 4V_T^2 \left((R_0 + r)^2 \pi^2 R_0^2 + R_0 (R_0 + r) r^2 \right)}{2r (R_0 + r) \left(2\pi R_0 V_T (R_0 + r) + 2V_T r (R_0 + r) + 2V_T \sqrt{R_0 (R_0 + r) [\pi^2 R_0 (R_0 + r) + r^2]} \right)} \quad (189)$$

Which reduces to,

$$V_{C_new} - V_{s_2} = \frac{2V_T r [2\pi R_0 (R_0 + r) + r^2]}{\pi R_0 + 2r + \sqrt{R_0 (R_0 + r) [\pi^2 R_0 (R_0 + r) + r^2]}} > 0 \quad (190)$$

Since all the terms are positive and the expression contains only addition signs the expression is obviously positive and hence the Lemma holds. Therefore we can use V_{C_new} as the critical velocity and obtain guaranteed coverage. \square

For a choice of the following parameters: $R_0 = 100$, $r = 10$, $V_T = 1$, the difference between the velocities yields, $V_{C_new} - V_{s_2} = 63.8319 - 62.8463 = 0.9855$.

REFERENCES

- [1] Bernard Osgood Koopman. *Search and screening: general principles with historical applications*, volume 7. Pergamon Press New York, 1980.
- [2] Patrick Vincent and Izhak Rubin. A framework and analysis for cooperative search using uav swarms. In *Proceedings of the 2004 ACM symposium on Applied computing*, pages 79–86. ACM, 2004.
- [3] Yaniv Altshuler, Vladimir Yanovsky, Israel A Wagner, and Alfred M Bruckstein. Efficient cooperative search of smart targets using uav swarms. *Robotica*, 26(4):551–557, 2008.
- [4] Yaniv Altshuler, Vladimir Yanovski, Israel A Wagner, and Alfred M Bruckstein. Multi-agent cooperative cleaning of expanding domains. *The International Journal of Robotics Research*, 30(8):1037–1071, 2011.
- [5] Timothy G McGee and J Karl Hedrick. Guaranteed strategies to search for mobile evaders in the plane. In *2006 American Control Conference*, pages 6–pp. IEEE, 2006.