# Conformal prediction for exponential families and generalized linear models

Daniel J. Eck<sup>1</sup> and Forrest W. Crawford<sup>1,2,3</sup>

Department of Biostatistics, Yale School of Public Health
 Department of Ecology & Evolutionary Biology, Yale University
 Yale School of Management

November 10, 2021

#### Abstract

Conformal prediction methods construct prediction regions for iid data that are valid in finite samples. Distribution-free conformal prediction methods have been proposed for regression. Generalized linear models (GLMs) are a widely used class of regression models, and researchers often seek predictions from fitted GLMs. We provide a parametric conformal prediction region for GLMs that possesses finite sample validity and is asymptotically of minimal length when the model is correctly specified. This parametric conformal prediction region is asymptotically minimal at the  $\sqrt{\log(n)/n}$  rate when the dimension d of the predictor is one or two, and converges at the  $O\{(\log(n)/n)^{1/d}\}$  rate when d > 2. We develop a novel concentration inequality for maximum likelihood estimation in exponential families that induces these convergence rates. We analyze prediction region coverage properties, large-sample efficiency, and robustness properties of four methods for constructing conformal prediction intervals for GLMs: fully nonparametric conformal which uses the assumed GLM density as a conformity measure. Extensive simulations compare these approaches to standard asymptotic prediction regions. The utility of the parametric conformal prediction region is demonstrated in an application to interval prediction of glycosylated hemoglobin levels, a blood measurement used to diagnose diabetes.

**Keywords:** conformity measure, maximum likelihood, regression, finite sample validity, concentration inequality

### **1** Introduction

Vovk et al. [2005] introduced conformal prediction to construct finite sample valid prediction regions for predictions from nearest-neighbor methods, support-vector machines, and sequential classification and both linear and ridge regression problems. The goal in conformal prediction is to construct a prediction region  $C_n$  from an iid random sample  $Y_1, \ldots, Y_n$ , such that the probability of a future observation  $Y_{n+1}$  belonging to the region  $C_n$  exceeds a desired coverage level [Shafer and Vovk, 2008]. That is, given  $Y_1, \ldots, Y_n$ , we seek a set  $C_n = C_n(Y_1, \ldots, Y_n)$  such that for  $0 < \alpha < 1$ ,

$$\mathbb{P}(Y_{n+1} \in C_n) \ge 1 - \alpha. \tag{1}$$

Lei et al. [2013] extended the framework of Shafer and Vovk [2008] to provide a framework for which the prediction region  $C_n$  is also asymptotically of minimal length. These prediction regions make use of a conformity measure  $\sigma$  which measures the agreement of a point y with a probability measure P. For example, when  $y \in \mathbb{R}$ , the probability density function p corresponding to P is a conformity measure  $\sigma$ . Lei et al. [2013] proposed nonparametric kernel density estimation of p to construct conformal prediction regions that are asymptotically minimal under smoothness conditions on p. Beyond real-valued outcomes, conformal methods have been proposed for functional data [Lei et al., 2015], nonparametric regression [Lei and Wasserman, 2014], time series data [Chernozhukov et al., 2018b], regression problems [Lei et al., 2018], random effects [Dunn and Wasserman, 2018], causal inference [Chernozhukov et al., 2018a], and machine learning [Vovk et al., 2005, Gammerman and Vovk, 2007, Papadopoulos et al., 2011, Vovk, 2012, Burnaev and Vovk, 2014, Balasubramanian et al., 2014, Johansson et al., 2018, Wang et al., 2018]. The finite sample validity property of conformal prediction regions has broad appeal in many scientific domains, including astrophysics [Ciollaro et al., 2018], medical applications [Lambrou et al., 2009, Devetyarov et al., 2012, Eklund et al., 2015, Bosc et al., 2019], genetics [Norinder et al., 2018b,a], and chemistry [Cortés-Ciriano and Bender, 2018, Ji et al., 2018, Svensson et al., 2018a,b, Toccaceli et al., 2020].

Generalized linear models (GLMs) are widely used regression models for outcomes that follow an exponential family distribution [McCullagh and Nelder, 1989]. GLMs are popular in empirical research in the biomedical and social sciences; procedures for fitting GLMs is incorporated into every major statistical software package. Often predictive inference from a fitted GLM serves the primary scientific goals of the analysis. Point predictions from these models are usually combined with variance estimates from the bootstrap or delta method to construct prediction intervals. For example, interval predictions on the outcome scale may be constructed using the predict.glm function in R [R Core Team, 2019] to construct Wald type intervals for either the mean response or its distribution.

In this paper, we are interested in prediction intervals for the outcome random variable itself, not just the mean. Minimal length prediction regions can be constructed directly using the assumed GLM, but nominal coverage for these regions is not guaranteed in finite samples, and asymptotic claims require the GLM being to be correctly specified. In this article we show that conformal prediction regions achieve nominal coverage in finite samples for GLMs, even when the model is misspecified. Our parametric conformal prediction region estimated under the correct GLM with the link function specified is conditionally valid in local regions of the predictor space [Lei and Wasserman, 2014, pg. 72], and is asymptotically conditionally valid for point predictions. Furthermore, we show that when the predictor space is bounded, this parametric conformal region is asymptotically of minimal length. The rate of convergence is  $O\{\sqrt{\log(n)/n}\}$  when the dimension of predictor space is  $d \le 2$  and is  $O\{(\log(n)/n)^{1/d}\}$  when d > 2 where the predictor region of interest shrinks at a suitable rate. Similar results are suggested by Dunn and Wasserman [2018] in a general context involving random effects, but specific convergence rates are not provided. The  $O\{(\log(n)/n)^{1/d}\}$  rate is a consequence of how quickly the predictor region of interest shrinks. This convergence rate is faster than that presented by Lei and Wasserman [2014] which gave rates of  $\{\log(n)/n\}^{1/(d+3)}$  for nonparametric regression predictions.

In an extensive simulation study, we analyze marginal, local, and conditional prediction interval coverage, and large-sample efficiency of four methods for constructing conformal prediction intervals from fitted GLMs: fully nonparametric kernel-based prediction [Lei and Wasserman, 2014], prediction for residuals and locally weighted residuals [Lei et al., 2018], and prediction using the parametric density as conformity measure. We find that when sample sizes are moderate – large enough to estimate regression coefficients reasonably precisely, but before asymptotic arguments guarantee good conditional coverage – conformal prediction methods outperform traditional methods in terms of finite sample marginal, local, and conditional coverage.Importantly, we find that parametric conformal prediction regions perform extremely well under mild model misspecification, they are calibrated to give valid finite sample coverage and they are not too large for meaningful inference in this setting. We demonstrate the utility of conformal prediction methods for GLMs in an application to diabetes diagnosis via interval prediction of glycosylated hemoglobin levels of subjects participating in a community-based study [Willems et al., 1997].

### 2 Background

#### 2.1 Conformal prediction for outcomes

The basic intuition underlying the conformal prediction method is that, given an independent sample  $Y_1, \ldots, Y_n$ from distribution P defined on  $\mathbb{R}^r$ , the iid hypothesis that  $(Y_1, \ldots, Y_n, Y_{n+1}) \sim P$  using observation  $(Y_1, \ldots, Y_n, y)$  is tested for each  $y \in \mathbb{R}^r$ , and then  $\widehat{C}^{(\alpha)}$  is created by inverting this test [Lei et al., 2013, Vovk et al., 2005, Shafer and Vovk, 2008]. More formally, suppose that  $(Y_1, \ldots, Y_n, Y_{n+1}) \sim P$ . Let  $\widehat{P}_{n+1}$  be the corresponding empirical distribution and note that  $\widehat{P}_{n+1}$  is symmetric in its n + 1 arguments. Define

$$\pi_{n+1,i} = \frac{1}{n+1} \sum_{j=1}^{n+1} \mathbb{1}\left\{ \sigma(\widehat{P}_{n+1}, Y_j) \le \sigma(\widehat{P}_{n+1}, Y_i) \right\}$$

where  $\sigma(\cdot, \cdot)$  is a conformity measure which measures the "agreement" of a point y with respect to a distribution P [Lei et al., 2013]. Informally, a conformity measure should be large when there is agreement between y and P. One important example of a conformity measure is the density function p of P (when it exists); this idea is used in Section 3.2. Exchangeability of  $(\pi_{n+1,i} : 1 \le i \le n+1)$  follows from exchangeability of the random variables  $\{\sigma(\hat{P}_{n+1}, Y_i) : 1 \le i \le n+1\}$ . Define  $\pi(y) = \pi_{n+1,n+1}|_{Y_{n+1}=y}$  as the random variable  $\pi_{n+1,n+1}$  evaluated at  $Y_{n+1} = y$ . The conformal prediction region for  $Y_{n+1}$  is

$$\widehat{C}^{(\alpha)}(Y_1,\ldots,Y_n) = \{y : \pi(y) \ge \widetilde{\alpha}\},\tag{2}$$

where  $\widetilde{\alpha} = \lfloor (n+1)\alpha \rfloor / (n+1)$ . Then by construction,

$$\mathbb{P}(\pi(Y_{n+1}) \ge \widetilde{\alpha}) \ge 1 - \alpha, \tag{3}$$

which implies that  $\mathbb{P}\left\{Y_{n+1} \in \widehat{C}^{(\alpha)}(Y_1, \dots, Y_n)\right\} \geq 1 - \alpha$ . Any conformity measure  $\sigma$  can be used to construct prediction regions with finite sample validity.

**Lemma 1.** [Lei et al., 2013]. Suppose  $Y_1, \ldots, Y_n, Y_{n+1}$  is an independent random sample from P. Then  $\mathbb{P}\left\{Y_{n+1} \in \widehat{C}^{(\alpha)}\right\} \ge 1 - \alpha$ , for all probability measures P, and hence  $\widehat{C}^{(\alpha)}$  is valid.

Figure 1 shows schematically how this conformal prediction region is constructed.

#### 2.2 Notions of finite sample validity in regression

Several notions of finite sample validity exist in the context of regression. Suppose that we have an iid sample  $(X_i, Y_i)$ , i = 1, ..., n where the predictor is  $X \in \mathbb{R}^m$  and  $Y \in \mathbb{R}$  is the outcome. We will suppose that d of the X's are main effects, where  $d \leq m$ , and the other m - d terms in X are functions of the d main effects. We will suppose that X has support  $\mathcal{X} = [0, 1]^d$ .

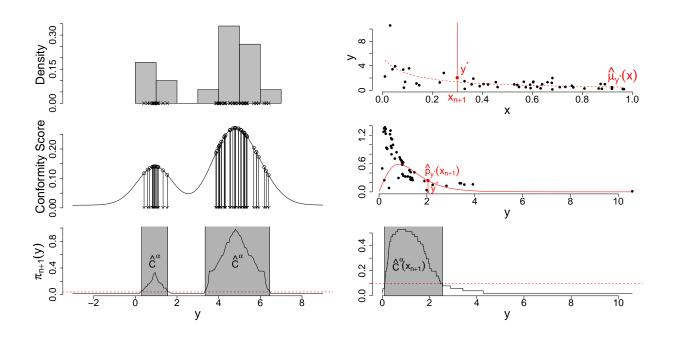


Figure 1: How conformal prediction regions are constructed. The left panel shows conformal prediction for a univariate outcome y: the top row shows the data points and corresponding histogram; middle row shows conformity scores for a nonparametric kernel smoother; bottom panel shows  $\pi_{n+1,i}$  for each i, and the conformal prediction set  $\widehat{C}^{(\alpha)}$ . The right panel show conformal prediction for a univariate regression with predictor x and outcome y: the top row shows the  $(x_i, y_i)$  pairs, and a regression estimate  $\widehat{\mu}_y(x)$ computed using the additional point  $(x_{n+1}, y^*)$ ; middle panel shows the conformity scores obtained by using the estimated density as the conformity measure; bottom panel shows  $\pi(y, x_{n+1})$ , the proportion of density scores lower than the density score at candidate y, and the conformal prediction set  $\widehat{C}^{(\alpha)}(x_{n+1})$ .

**Definition 1** (marginal validity). Let  $0 < \alpha < 1$  be a desired error tolerance. Let  $(X_i, Y_i)$ , i = 1, ..., n be an iid sample from a continuous distribution P. The prediction region  $\widehat{C}^{(\alpha)}$  has finite sample marginal validity if

$$\mathbb{P}\left\{ (X_{n+1}, Y_{n+1}) \in \widehat{C}^{(\alpha)} \right\} \ge 1 - \alpha,$$

where  $(X_{n+1}, Y_{n+1}) \sim P$ .

Finite sample marginal validity is guaranteed for conformal prediction methods by construction. Finite sample marginal validity alone may not be desirable when variability of the outcome is not constant across the support of the predictor. A second notion of finite sample validity arises by considering coverage of the prediction region conditional on a particular value of the predictor.

**Definition 2** (conditional validity). Let  $0 < \alpha < 1$  be a desired error tolerance. Let  $(X_i, Y_i)$ , i = 1, ..., n be an iid sample from a continuous distribution P. The prediction region  $\hat{C}^{(\alpha)}$  has finite sample conditional validity at x when

$$\mathbb{P}\left\{Y_{n+1}\in\widehat{C}^{(\alpha)}(x)|X_{n+1}=x\right\}\geq 1-\alpha,$$

where  $(X_{n+1}, Y_{n+1}) \sim P$ .

However, conditional validity at every x is unattainable if we insist that  $\widehat{C}^{(\alpha)}$  is asymptotically of minimal length. Let p(y|x) be the conditional density corresponding to regression of y on x. Define  $s_x^{(\alpha)}$  to be the value such that  $P(Y_{n+1} \in \{y : p(y|x) \ge s_x^{(\alpha)}\} | X = x) = 1 - \alpha$  and define  $C(x) = \{y : p(y|x) \ge s_x^{(\alpha)}\}$  to be the optimal conditional prediction region (i.e., the minimal length prediction region). Let  $\nu$  be Lebesgue measure and let  $\triangle$  denote the symmetric set difference operator. Then there does not exist a finite sample conditional valid prediction region  $\widehat{C}^{(\alpha)}(x)$  such that  $\sup_{x \in \mathcal{X}} \nu \{\widehat{C}^{(\alpha)}(x) \triangle C(x)\} \xrightarrow{P} 0$  holds, a result due to Lemma 1 of Lei and Wasserman [2014]. A third notion of finite sample validity relaxes the stringent requirement of conditional validity at every possible x.

**Definition 3** (local validity). Let  $0 < \alpha < 1$  be a desired error tolerance. Let  $(X_i, Y_i)$ , i = 1, ..., n be an iid sample from a continuous distribution P. Let  $\mathcal{A} = \{A_k : k \ge 1\}$  be a partition of  $\mathcal{X}$ . We say that the prediction region  $\widehat{C}^{(\alpha)}$  has finite sample local validity when

$$\mathbb{P}\left\{Y_{n+1}\in\widehat{C}^{(\alpha)}(X_{n+1})|X_{n+1}\in A_j\right\}\geq 1-\alpha,$$

for all  $A_k \in \mathcal{A}$  where  $(X_{n+1}, Y_{n+1}) \sim P$ .

Local validity offers a bridge between marginal validity – which is inappropriate in the presence of heterogeneity – and conditional validity – which is unattainable when we require that the prediction interval is asymptotically minimal [Lei and Wasserman, 2014]. The nonparametric conformal prediction region in Section 2.3.1 satisfies finite sample local validity and is asymptotically conditional valid [Lei and Wasserman, 2014]. In Section 3.2 we show that the parametric conformal prediction region also satisfies finite sample local validity and is asymptotically conditional valid at rate faster than its nonparametric counterpart.

#### 2.3 Existing conformal prediction techniques in regression

For convenience in what follows, suppose the support of the predictors is  $\mathcal{X} = [0, 1]^d$ . Let  $(X, Y) \sim P$  and let  $(X_i, Y_i) \sim P$ , i = 1, ..., n be an iid sample where P is a continuous distribution,  $Y \in \mathbb{R}$ ,  $X \in \mathbb{R}^m$  with

 $d \leq m$  main effects. We will denote the true conditional density of the regression model as  $p_{\beta,\phi}(y|x)$  where  $\beta \in \mathbb{R}^m$  is the regression coefficient vector and  $\phi \in \mathbb{R}^r$  is a vector of nuisance parameters. For each x, we define  $t_x^{(\alpha)}$  to be the point such that  $\mathbb{P}\left(\{y: p_{\beta,\phi}(y|x) \geq t_x^{(\alpha)}\} | X = x\right) = 1 - \alpha$ . The optimal or minimal length prediction region at x is  $C_P(x) = \{y: p_{\beta,\phi}(y|x) \geq t_x^{(\alpha)}\}$ .

#### 2.3.1 The nonparametric kernel estimator

Lei and Wasserman [2014] proposed a nonparametric conformal prediction region for continuous outcomes that satisfies finite sample local validity. Partitioning of the predictor space is performed so that the nonparametric conformal prediction region within each partition achieves finite sample marginal validity. Let  $\mathcal{A} = \{A_k : k \ge 1\}$  be a partition of the support of the predictor variable  $\mathcal{X}$ . The number of elements in this partition increases at rate  $1/w_n$  where  $w_n$  is a rate that depends on the smoothness of the underlying density [Lei and Wasserman, 2014]. A specific rate is discussed at the end of this Section.

When we restrict the partition to be formed of equilateral cubes, we let the widths of these cubes decrease at rate  $w_n$ . Let  $n_k = \sum_{i=1}^n 1(X_i \in A_k)$ . Let  $K(\cdot)$  be a non-negative kernel function. The estimated local marginal density of Y is

$$\tilde{p}_{\beta,\phi}(v|A_k) = \frac{1}{n_k h_n} \sum_{i=1}^n \mathbb{1}\left\{X_i \in A_k\right\} K\left(\frac{Y_i - v}{h_n}\right)$$

where  $h_n$  is the bandwidth. The density estimate given a new pair  $(x,y) \in A_k \times \mathbb{R}$  is

$$\tilde{p}_{\beta,\phi}^{(x,y)}(v|A_k) = \frac{n_k}{n_k + 1} \tilde{p}_{\beta,\phi}(v|A_k) + \frac{1}{(n_k + 1)h_n} K\left(\frac{v - y}{h_n}\right).$$

The local conformity rank is then

$$\widetilde{\pi}_{n,k}(x,y) = \frac{1}{n_k + 1} \sum_{i=1}^{n+1} \mathbb{1}(X_i \in A_k) \mathbb{1}\left\{ \widetilde{p}_{\beta,\phi}^{(x,y)}(Y_i|A_k) \le \widetilde{p}_{\beta,\phi}^{(x,y)}(Y_{n+1}|A_k) \right\},$$

and the conformal prediction band is

$$\widehat{C}_{\text{loc}}^{(\alpha)}(x) = \{ y : \widetilde{\pi}_{n,k}(x,y) \ge \alpha \},$$
(4)

for all  $x \in A_k$ . The intuition for constructing the conformal prediction region in this manner is that, asymptotically, the width  $w_n$  shrinks so that the conditional distributions Y|X = x for all  $x \in A_k$  become very similar to that of Y|X = x for any particular  $x \in A_k$ . Lei and Wasserman [2014] provided that rate of convergence for which  $\widehat{C}_{loc}^{(\alpha)}(x)$  is asymptotically of minimal length. In the Supplementary Materials we show that when the underlying model is a GLM,  $\widehat{C}_{loc}^{(\alpha)}(x)$  is asymptotically of minimal length at rate  $w_n = O\{\log(n)/n\}^{1/(d+3)}$ .

#### 2.3.2 Normalized residuals

Lei et al. [2018] proposed a prediction region obtained from conformal prediction for residuals, which is appropriate when errors are symmetric about the mean function  $\mu(x)$ . Lei et al. [2018, Section 5.2] also

proposed an extension of their conformal prediction procedure that is appropriate when the errors about  $\mu(x)$  exhibit heterogeneity but remain symmetric. This extension involves a dispersion function  $\rho(x)$  that captures the changing variability across x and is used to weight the residuals so that theses weighted residuals have the same magnitude, on average, across x. The conformal procedure of Lei et al. [2018, Section 5.2], denoted as the "least squares locally weighted" method, proceeds as follows. When the mean regression estimator  $\hat{\mu}(x)$  of  $\mu(x)$  is a symmetric function of the data points, augment the original data with a new point (x, y), and estimate the mean function  $\hat{\mu}_y$  and the dispersion function  $\hat{\rho}_y$  with respect to the augmented data. Define the normalized absolute residuals as

$$R_{y,i} = \frac{|Y_i - \hat{\mu}_y(X_i)|}{\hat{\rho}_y(X_i)},$$

for i = 1, ..., n+1. The normalized absolute residual  $R_{y,n+1}$  is an example of an anti-conformity measure, in which a low value of  $R_{y,n+1}$  indicates agreement between y and the estimated regression function. As in Lei et al. [2018], we specify the dispersion function as the conditional mean absolute deviation of  $(Y - \mu(X))|X = x$  as a function of x. Let

$$\pi_{\text{LSLW}}(y) = \frac{1}{n+1} \sum_{i=1}^{n+1} \mathbb{1} \{ R_{y,i} \le R_{y,n+1} \}$$

be the proportion of points with normalized residuals smaller than the proposed normalized residual  $R_{y,n+1}$ . Define the least squares locally weighted (LSLW) conformal prediction regions as

$$C_{\text{LSLW}}^{(\alpha)}(x) = \{ y \in \mathbb{R} : (n+1)\pi_{\text{LSLW}}(y) \le \lceil (1-\alpha)(n+1) \rceil \}.$$

The least squares (LS) conformal prediction region is constructed as in  $C_{\text{LSLW}}^{(\alpha)}(x)$  with no weighting with respect to residuals,  $\hat{\rho}_y = 1$ . These conformal prediction regions achieve finite sample marginal validity as a consequence of exchangeability of the data and symmetry of  $\hat{\mu}_y$  in its arguments [Lei et al., 2018].

## **3** Conformal prediction for generalized linear regression

We now introduce parametric conformal prediction regions for exponential family distributions and a class of GLM with continuous outcomes. We show that the parametric conformal prediction region possesses the same finite sample local validity properties as its nonparametric counterpart, but its convergence to the true minimum length prediction region is faster. In the Supplementary Materials, we verify that the nonparametric conformal region of Lei and Wasserman [2014] is appropriate for the class of GLMs that we consider.

#### **3.1** Exponential family distributions and generalized linear models

Let  $\mu$  be a positive Borel measure on a finite-dimensional vector space E that is absolutely continuous with respect to Lebesgue measure  $\nu$ . The log Laplace transform of  $\mu$  is the function  $c : E^* \to \overline{\mathbb{R}}$  defined by

$$c(\theta) = \log \int e^{\langle y, \theta \rangle} \,\mu(dy), \qquad \theta \in E^*, \tag{5}$$

where  $E^*$  is the dual space of E,  $\langle \cdot, \cdot \rangle$  is the inner product which places E and  $E^*$  in duality, and  $\overline{\mathbb{R}}$  is the extended real number system, which adds the values  $-\infty$  and  $+\infty$  to the real numbers [Rockafellar and Wets, 1998, Section 1.E]. We will let  $E = E^* = \mathbb{R}^r$ . The *effective domain* of c on  $\mathbb{R}^r$  is dom c = $\{\theta \in \mathbb{R}^r : c(\theta) < +\infty\}$ . For every  $\theta \in \text{dom } c$ , the function  $p_\theta : \mathbb{R}^r \to \mathbb{R}$  defined by

$$p_{\theta}(y) = e^{\langle y, \theta \rangle - c(\theta)} \tag{6}$$

is a probability density with respect to  $\mu$ . We refer to y and  $\theta$  as the canonical statistic and canonical parameter respectively. The set  $\mathcal{P} = \{p_{\theta} : \theta \in \Theta\}$ , where  $\Theta$  is any nonempty subset of dom c, is called an *exponential family* of densities with respect to  $\mu$ . This family is *full* if  $\Theta = \text{dom } c$ . We refer to  $\mu$  as the *generating measure* of the exponential family. When  $\nu$  is taken to be the generating measure, the density (6) becomes,

$$p_{\theta}(y) = h(y)e^{\langle y,\theta \rangle - c(\theta)},\tag{7}$$

where h is a parameter-free continuous function of the canonical statistic. We will only consider scalar outcome variables. However r > 1 can occur in this case, the normal distribution being an example with canonical statistic  $z \mapsto (z, z^2)'$ . Thus we will assume that the canonical statistic vector lies on a one-dimensional manifold of  $\mathbb{R}^r$ .

When the density (6) corresponds to a generalized linear regression model we will re-parameterize  $\theta = f(x'\beta, \phi)$ , where  $f : \mathbb{R}^r \to \mathbb{R}^r$  is continuous in both arguments, the vectors  $x \in \mathbb{R}^m$  and  $\beta \in \mathbb{R}^m$  are a predictors and regression coefficients respectively, and  $\phi \in \mathbb{R}^{r-1}$  is a vector of nuisance parameters. We specify that the base set (main effects) of predictors have support  $\mathcal{X} \in \mathbb{R}^d$ ,  $d \leq m$ . Here we assume, without loss of generality, that  $\mathbb{E}(Y_1|x) = g^{-1}(x'\beta)$  where  $g : \mathbb{R} \to \mathbb{R}$  is a link function and  $Y_1$  is the first component of the canonical statistic vector. As an example of this re-parameterization, consider the simple linear regression model with homoskedastic normal errors with variance given by  $\sigma^2$ . In this example d = m = 1, r = 2, and  $\phi = \sigma^2$ . The link function g is taken to be the identity function and  $\mu_x = \mathbb{E}(Y_1|x) = x'\beta$ .

The re-parameterized density corresponding to the generalized linear regression model is then

$$p_{\beta,\phi}(y|x) = \exp\left[\langle y, f(x'\beta,\phi) \rangle - c\left\{f(x'\beta,\phi)\right\}\right]$$
(8)

with respect to generating measure  $\mu$ . We will further assume that  $\mathcal{X}$  is bounded and that the exponential family is full with parameter space given by,

$$\Theta = \{\beta \in \mathbb{R}^m, \ \phi \in \mathbb{R}^{r-1} : c\left\{f(x'\beta, \phi)\right\} < \infty, \text{ for all } x \in \mathcal{X}\}.$$
(9)

All of the continuous exponential families implemented in the glm function in R have densities that can be parameterized as (8). Again consider the multiple linear regression model with homoskedastic normal errors with variance given by  $\sigma^2$ . Here we have  $f(x'\beta, \phi) = (x'\beta, \sigma^2)'$  and  $\Theta = \{(\beta', \sigma^2)' : \beta \in \mathbb{R}^m, \sigma^2 > 0\}$ . When  $\nu$  is taken to be the generating measure, the density (8) becomes

$$p_{\beta,\phi}(y|x) = h(y) \exp\left[\langle y, f(x'\beta,\phi) \rangle - c\left\{f(x'\beta,\phi)\right\}\right].$$
(10)

### **3.2** Parametric conformal prediction regions

We now assume that the link function of the generalized linear regression model is known, the model is correctly specified, and that  $\hat{\beta}$  is a  $\sqrt{n}$ -consistent estimator of the regression coefficients  $\beta$ . Let  $\mathcal{A} = \{A_k : k \geq 1\}$  be a partition of the support of the predictor variable  $\mathcal{X}$  in the form of equilateral cubes with sides

of length  $r_n = O(\sqrt{\log(n)/n})$  when  $d \le 2$  and  $z_n = O\{(\log(n)/n)^{1/d}\}$  when d > 2. Let  $p_{\beta,\phi}(y|x)$  be the true conditional density function and let  $p_{\hat{\beta},\hat{\phi}}(\cdot|\cdot)$  be the estimated density fit using the original data and define  $\hat{p}_{\beta,\phi}^{(x,y)}(\cdot|\cdot)$  as the estimated density fit to the augmented data  $\{(X_1, Y_1), \ldots, (X_n, Y_n), (x, y)\}$ . We will use this estimated density as our conformity measure.

The local conformal prediction region is then

$$\widehat{C}_{n,k}^{(\alpha)}(x) = \left\{ y : \frac{1}{n_k + 1} \sum_{i=1}^{n+1} \mathbb{1}\left\{ X_i \in A_k \right\} \mathbb{1}\left\{ p_{\hat{\beta},\hat{\phi}}^{(x,y)}(Y_i|X_i) \le p_{\hat{\beta},\hat{\phi}}^{(x,y)}(y|x) \right\} \ge \widetilde{\alpha}_k \right\}$$
(11)

where  $\tilde{\alpha}_k = \lfloor (n_k+1)\alpha \rfloor / (n_k+1)$  for  $0 < \alpha < 1$ . We show that the region  $\widehat{C}_{n,k}^{(\alpha)}(x)$  in (11) has finite sample local validity and is asymptotically minimal for all generalized linear models that can be parameterized as (8). A schematic of how this conformal prediction region is constructed is displayed in the right-hand side of Figure 1.

**Lemma 2.** Let  $\mathcal{A}$  be a partition of  $\mathcal{X}$  and let  $\widehat{C}_{n,k}^{(\alpha)}(x)$  be as defined in (11). Then  $\widehat{C}_{n,k}^{(\alpha)}(x)$  is finite sample locally valid for  $x \in A_k \in \mathcal{A}$ .

*Proof.* The proof follows from the proof of [Lei and Wasserman, 2014, Proposition 2]. Fix k and let  $\{i_1, \ldots, i_{n_k}\} = \{i : 1 \le i \le n, X_i \in A_k\}$ . Let  $(X_{n+1}, Y_{n+1}) \sim P$  be another independent sample. Let  $i_{n_{k+1}} = n + 1$  and  $\sigma_{i_j} = \hat{p}_{\beta,\phi}^{(x,y)}(Y_{i_j}|X_j)$  for all  $1 \le j \le n_k + 1$ . Then conditioning on  $X_{n+1} \in A_k$  and  $(i_1, \ldots, i_{n_k})$ , the sequence  $(\sigma_{i_1}, \ldots, \sigma_{i_{n_k}}, \sigma_{i_{n_k+1}})$  is exchangeable.

We now establish that the parametric conformal prediction region  $\widehat{C}_{n,k}^{(\alpha)}$  is asymptotically of minimum length over  $\mathcal{X}$ .

Assumption 1 (Assumption 1 (a) of Lei and Wasserman [2014]). Let  $\mathcal{X}$  be the support of X and assume that  $\mathcal{X} = [0, 1]^d$ . The marginal density of X satisfies  $0 < b_1 \le p_X(x) \le b_2 < \infty$  for all  $x \in \mathcal{X}$ .

**Theorem 1.** Let  $(Y_1, X_1), \ldots, (Y_n, X_n), Y_i \in \mathbb{R}^r, X_i \in \mathbb{R}^m$ , be an independent and identically distributed sample of random variables with conditional density (10) and parameter space (9). Assume that  $\mathbb{E}(Y_1|x) = g^{-1}(x'\beta)$  and that the canonical statistic vector is a one dimensional manifold. Suppose that Assumption 1 holds. Let  $0 < \alpha < 1$  and  $\widehat{C}_{n,k}^{(\alpha)}$  be the prediction band given by (11). Then, for a given  $\lambda > 0$ , there exists a numerical constant  $\zeta_{\lambda}$  such that

$$\mathbb{P}\left[\sup_{x\in\mathcal{X}}\nu\left\{\widehat{C}_{n,k}^{(\alpha)}(x)\triangle C_{P}^{(\alpha)}(x)\right\}\geq\zeta_{\lambda}(z_{n}\vee r_{n})\right]=O\left(n^{-\lambda}\right),\tag{12}$$

where  $r_n = O(\sqrt{\log(n)/n})$ .

The proof of Theorem 1 is given in the Appendix. The rates  $r_n$  and  $z_n$  are appreciably faster than that of the nonparametric conformal prediction band which has a convergence rate of  $w_n$  when the underlying  $p_{\beta,\phi}(y|x)$  is an exponential family. The difference between the convergence speed of the parametric and nonparametric conformal prediction regions originates from the differences in the rates of MLEs and nonparametric techniques and the speed at which the bin widths shrink. The following Lemma governs how fast the bins can shrink while still maintaining that  $n_k \to \infty$ . **Lemma 3** (Lemma 9 in Lei and Wasserman [2014]). Under Assumption 1, there exists constants  $C_1$  and  $C_2$  such that

$$\mathbb{P}\left(\forall k: b_1 n w_n^d / 2 \le n_k \le 3b_2 n w_n^d / 2\right) \ge 1 - C_1 w_n^{-d} \exp(-C_2 n w_n^d),$$

with  $b_1$  and  $b_2$  defined in Assumption 1.

The key term in Lemma 3 is the  $nw_n^d$  term appearing in the exponent. The proof of Theorem 1 reveals that the rate of convergence of the parametric conformal prediction region is limited by Lemma 3. This is not the case for the nonparametric conformal prediction region where the limiting factor is the rate of convergence of the kernel density estimator.

# 4 Simulation study

We consider three simulation settings to evaluate the performance of conformal prediction regions under correct model specification and model misspecification. These simulation settings are:

- A) Gamma regression with  $\beta = [1.25, -1]'$  and n = 150. Data are generated from a Gamma regression model, and the parametric conformal and highest density prediction regions are correctly specified. A cubic regression model is assumed for the least squares and least squares locally weighted conformal prediction regions.
- B) Gamma regression with  $\beta = [0.5, 1]'$  and n = 150. Data are generated from a Gamma regression model, and a cubic regression model with homoskedastic normal errors is assumed for the highest density prediction region and the misspecified parametric, least squares, and least squares locally weighted conformal prediction regions.
- C) Simple linear regression with  $\beta = [2, 5]'$ , and normal errors with constant variance  $\sigma^2 = 1$ . Results are considered for sample sizes  $n \in \{150, 250, 500\}$ . In this setting the regression model is correctly specified for the highest density prediction region and the parametric, least squares, and least squares locally weighted conformal prediction regions.

Following the bin width asymptotics of Lei and Wasserman [2014], the number of bins used to form the parametric and nonparametric conformal prediction regions is 2 when n = 150 and 3 when n = 250, 500. All simulations correspond to univariate regressions and the predictor variables were generated as  $X \sim U(0, 1)$ . Figure 2 shows the four example conformal regions (LS, LSLW, nonparametric, and GLM parametric) for simulation setting A, B, and C.

Several diagnostic measures are used to compare conformal prediction regions. These diagnostic measures compare prediction regions by their prediction error, volume, and coverage properties. Our prediction error diagnostic metric will be an average of the squared distances of observations outside of the prediction region to the closest boundary of the prediction region, averaged over all observations. An observation that falls within the prediction region has an error of 0. More formally this prediction error metric is

prediction error = 
$$n^{-1} \sum_{i=1}^{n} \mathbb{1}\left\{Y_i \notin C^{(\alpha)}(X_i)\right\} \left(\min_{j=1,\dots,m_i} \{\min\{|Y_i - a_{i,j}|, |Y_i - b_{i,j}|\}\}\right)^2$$
,

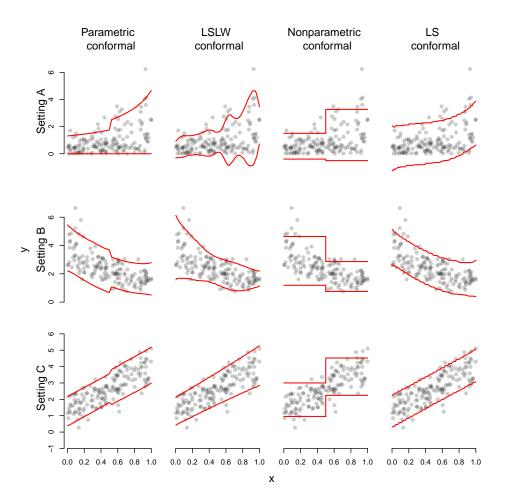


Figure 2: Illustration of conformal prediction regions. The top, middle, and bottom rows correspond to simulation setting A with shape parameter equal to 1, simulation setting B with shape parameter equal to 10, and simulation setting C respectively. The first column shows the parametric conformal prediction region which is misspecified in row 2, the second column the least squares locally weighted conformal prediction region, the third column the nonparametric conformal prediction region, and the fourth column the least squares conformal prediction region.

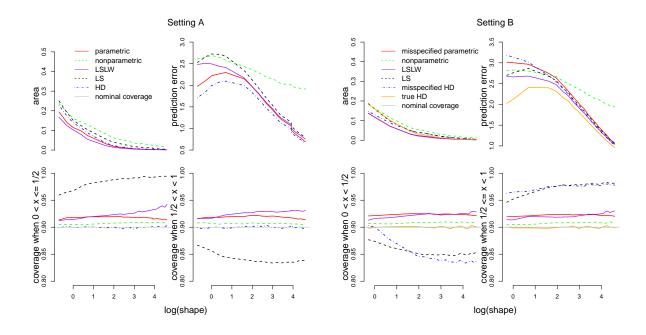


Figure 3: Area, prediction error, and bin-wise coverage for parametric, nonparametric, least squares, least squares locally weighted conformal prediction region, and the highest density prediction region for Gamma GLM regression with n = 150 and  $\alpha = 0.1$ . Simulation setting A is shown at left, and setting B at right. The average of 250 samples at each shape parameter value in these simulation settings form the lines that are depicted in both plots of this figure.

where  $a_{i,j}$  and  $b_{i,j}$  are, respectively, the lower and upper boundaries of possible  $j = 1, \ldots, m_i$  disjoint intervals forming the prediction region.

The volume of each prediction region will be estimated by the average of the upper boundary minus the lower boundary across observed  $\mathcal{X}$ , written as

area = 
$$n^{-1} \sum_{i=1}^{n} \sum_{j=1}^{m_i} (b_{i,j} - a_{i,j}).$$

To assess finite sample marginal validity we calculate the proportion of responses that fall within the prediction region. To assess finite sample local validity with respect to binning we first bin the predictor data and then, for each bin, we calculate the proportion of responses that fall within the prediction region. The same procedure is used to assess finite sample conditional validity, but we use a much finer binning regime than what was used to assess finite sample local validity.

In our simulations, we find that the parametric conformal prediction region performs well even when the model is moderately misspecified. By construction, this region, along with the nonparametric conformal prediction region, maintains finite sample local validity with respect to binning as seen in the bottom row of both plots in Figure 3 and Table 1. However, the parametric and nonparametric conformal prediction regions are have different shape conditional on x, as seen in Figure 2, and give different prediction errors as seen in the top row of both plots in Figure 3 and Table 1. The parametric conformal prediction region adapts naturally to the data when the model is correctly specified or when modest deviations from the specified model are present. Large deviations from model misspecification are not handled well as seen in the top row

		Parametric	Nonparametric	LS	LSLW	HD
n	Diagnostic	conformal	conformal	conformal	conformal	region
150	marginal coverage	0.922	0.916	0.913	0.918	0.904
	local coverage $0 < x < 1/2$	0.922	0.916	0.912	0.921	0.903
	local coverage $1/2 \le x < 1$	0.922	0.916	0.914	0.915	0.904
	area	3.521	4.258	3.361	3.385	3.28
	prediction error	0.021	0.033	0.027	0.023	0.03
250	marginal coverage	0.918	0.915	0.908	0.911	0.901
	local coverage $0 < x < 1/3$	0.919	0.915	0.91	0.912	0.905
	local coverage $1/3 \le x < 2/3$	0.917	0.917	0.912	0.913	0.907
	local coverage $2/3 \le x < 1$	0.918	0.915	0.904	0.907	0.893
	area	3.518	3.822	3.36	3.363	3.296
	prediction error	0.021	0.028	0.027	0.025	0.029
500	marginal coverage	0.908	0.907	0.905	0.906	0.903
	local coverage $0 < x < 1/3$	0.909	0.907	0.907	0.906	0.905
	local coverage $1/3 \le x < 2/3$	0.908	0.906	0.907	0.906	0.907
	local coverage $2/3 \le x < 1$	0.909	0.908	0.901	0.905	0.898
	area	3.369	3.715	3.305	3.314	3.287
	prediction error	0.026	0.033	0.029	0.028	0.03

Table 1: Local and marginal coverage ( $\alpha = 0.1$ ), prediction region area, and prediction error for conformal prediction regions for linear regression models with normal errors and constant variance. The values in this table are the average of 50 samples.

of the right hand side of Figure 3, although the parametric conformal prediction region does give nominal marginal and local coverage with respect to binning in finite samples as seen in the bottom row of the right hand side of Figure 3. On the other hand, the nonparametric conformal prediction region does not adapt well to data obtained from a Gamma regression model or data obtained from a linear regression model with a steep mean function.

The least squares conformal prediction region obtains marginal validity [Lei et al., 2018] but performs poorly when deviations about the estimated mean function are either not symmetric, not constant, or both. When heterogeneity is present, the least squares conformal prediction region exhibits under-coverage in regions where variability about the mean function is large and over-coverage in regions where variability about the mean function of these features are seen in Figure 3 and 2. This conformal prediction region also obtains marginal validity [Lei et al., 2018, Section 5.2] and it is far less sensitive to model misspecification. The least squares locally weighted conformal prediction region also obtains marginal validity [Lei et al., 2018, Section 5.2] and it is far less sensitive to model misspecification. However, the least squares locally weighted conformal prediction region is about an estimated mean function are obviously not symmetric, as evidenced in the top row of Figure 2. Results from additional simulations corresponding to settings A and B are provided in the Supplementary Materials. The findings from these additional simulations are consistent with the conclusions of the simulations presented in this Section.

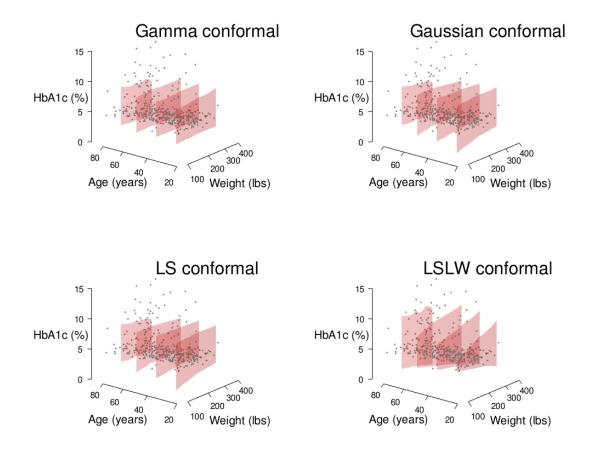


Figure 4: Conformal prediction regions for glycosylated hemoglobin projected onto the age and weight predictor axes. Upper and lower bounds of the conformal prediction region are loss smoothed for visual appearance.

# 5 Predicting the risk of diabetes

Diabetes is a group of metabolic diseases associated with long-term damage, dysfunction, and failure of different organs, especially the eyes, kidneys, nerves, heart, and blood vessels [American Diabetes Association, 2010]. In 2017 approximately 5 million adult deaths worldwide were attributable to diabetes; global healthcare expenditures on people with diabetes are estimated USD 850 billion [Cho et al., 2018]. Diabetes remains undiagnosed for an estimated 30% of the people who have the disease [Heikes et al., 2008]. One way to address the problem of undiagnosed diabetes is to develop simple, inexpensive diagnostic tools that can identify people who are at high risk of pre-diabetes or diabetes using only readily-available clinical or demographic information [Heikes et al., 2008].

We examine the influence of several variables on blood sugar, or glycosylated hemoglobin percentage (also known as HbA1c), an important risk factor for diabetes. A glycosylated hemoglobin value of 6.5% can be used as a cutoff for positive diagnosis of diabetes [World Health Organization, 2011]. We predict an individual's glycosylated hemoglobin from their height, weight, age, and gender, all of which are easy to

	Gamma	Gaussian	LSLW	LS
	conformal	conformal	conformal	conformal
marginal coverage	0.909	0.906	0.906	0.909
volume	7.349	7.730	8.983	7.601
pred error	0.931	0.849	0.744	0.883
avg. cond. coverage	0.874	0.849	0.889	0.860

Table 2: Diagnostics for prediction regions. Marginal coverage ( $\alpha = 0.10$ ), prediction region volume, prediction error, and average conditional coverage make up the first four rows.

measure, inexpensive, and do not require any laboratory testing. The data in this analysis come from a population-based sample of 403 rural African-Americans in Virginia [Willems et al., 1997], taken from the faraway R package [Faraway, 2016]. We considered a gamma regression model that only includes linear terms for each covariate, a linear regression model with homoskedastic normal errors and the same linear terms for each covariate, and a linear regression model with homoskedastic normal errors that also included quadratic terms for each covariate. Of these considered the models, the gamma regression model fit the data best on the basis that it had the lowest AIC value and it gave the best predictive predictive performance on the basis that it had the lowest sum of squares prediction error. That being said, we do not know the data generating process.

Based on these covariates, conformal prediction regions provide finite sample valid prediction regions for glycosylated hemoglobin that may be useful for diagnosing diabetes in this study population. Four conformal prediction regions are considered for predicting glycosylated hemoglobin percentage. These conformal prediction regions are the parametric conformal prediction region with a Gamma model fit, the parametric conformal prediction region with a Gamma model fit, the parametric conformal prediction region with a Gaussian model fit, the least squares conformal prediction region, and the least square conformal prediction region with local weighting. All conformal prediction regions correspond to models that only include linear terms for each of the covariates. The Gamma and Gaussian parametric conformal prediction regions were computed with binning across the binary gender factor variable, the predictor space is partitioned across genders. However, no additional binning structure within the levels of gender was employed.

Diagnostics from the four conformal prediction regions are depicted in Table 5. The error tolerance for all prediction regions was set at  $\alpha = 0.10$ . We see that all conformal prediction regions maintain their advertised finite sample marginal validity for the predictions of glycosylated hemoglobin. These prediction regions provide a balance between size, prediction error, and average conditional coverage (the average of the coverage probabilities taken over small subregions of the predictor space). Plots of three dimensional conformal prediction region are displayed in Figure 4. These plots are projections of each conformal prediction regions to the age (in years), weight (in pounds), and glycosylated hemoglobin percentage three dimensional space.

# 6 Discussion

The finite sample validity properties of conformal prediction regions have been verified in broader methodological contexts, including support vector machines, ridge regression, nearest neighbor regression, neural networks, and decision decision trees [Vovk et al., 2005, Gammerman and Vovk, 2007, Papadopoulos et al., 2011, Vovk, 2012]. While any conformity measure function will achieve finite sample validity, a careful choice may make the returned conformal prediction regions more useful in applications [Papadopoulos et al., 2011]. The developments of conformal prediction in the machine learning literature show how empirically successful prediction methods in machine learning can be hedged to give valid predictions in finite samples [Gammerman and Vovk, 2007]. The developments of conformal prediction in the statistics literature show that specification of the conformity measure to incorporate knowledge about the data generating process can lead to conformal prediction regions which are also asymptotically of minimal length [Lei and Wasserman, 2014, Dunn and Wasserman, 2018]. Our parametric conformal prediction regions for GLM regression falls within this line of research. This line of research shows that when uncertainty about point predictions is considered, regression modeling provides smaller prediction regions when regions are required to give valid finite sample coverage. This is of course dependent on ability to specify a useful model which is not a trivial task in full generality.

Because GLMs are widely used by empiricists conducting regression analyses, parametric conformal prediction for GLM regression therefore may offer an appealing compromise for the applied researcher: when the GLM is correctly specified, conformal prediction regions are asymptotically minimal, finite sample local and marginal validity holds, and the rate of convergence is fast; when the GLM is incorrectly specified, asymptotic minimality is not guaranteed, but local finite sample validity still holds by construction. Researchers who currently use GLMs to compute prediction intervals for the mean regression function may be able to easily integrate conformal prediction into their data analysis workflow, since specification and fitting of the GLM is unchanged. A software package that accompanies this paper implements the parametric and nonparametric conformal prediction regions [Eck, 2018].

The robustness properties of conformal prediction come at a substantial computational cost, as noted in Vovk [2012]. Two line searches are performed to determine the boundaries of the possibly disjoint conformal prediction region at every point at which a prediction region is desired. The conformity scores have to be recomputed with respect to augmented data at every iteration of these line searches. This involves refitting the GLM to augmented data at every iteration of the line search to construct the parametric conformal prediction region. Furthermore, when sample sizes are very large, conformal prediction may not offer much additional benefit beyond parametric conditional high density prediction regions for GLMs. However, when sample sizes are moderate conformal prediction may substantially outperform traditional methods in terms of finite sample marginal, local, and conditional coverage.

The asymptotic optimality properties of parametric conformal prediction regions follow from a novel concentration inequality for maximum likelihood estimation in exponential families (Theorem 2 in the Appendix). We expect that this result can be extended to include estimation in a broader class of models with convergence rates determined by the convergence rate of the estimator, provided that the score function corresponding to the data generating process obeys sub-exponential tail behavior. Dunn and Wasserman [2018] show that finite sample validity holds in the presence of random effects. We expect that asymptotic optimality properties for parametric conformal prediction regions can be extended to their settings and to the class of generalized linear mixed models.

**Supplementary Materials**: Additional simulation results are available in the accompanying Supplementary Materials document. An accompanying R package is available at https://github.com/DEck13/ conformal.glm [Eck, 2018]. A technical report that includes the data and all of the code necessary to reproduce the findings, tables, and figures in this manuscript is available at https://github.com/DEck13/conformal.glm/tree/master/techreport.

Acknowledgments: We are grateful to Peter M. Aronow, Karl Oskar Ekvall, Jing Lei, Aaron J. Molstad,

Molly Offer-Westort, Cyrus Samii, Fredrik Sävje, and Larry Wasserman for helpful comments. This work was supported by NIH grant NICHD 1DP2HD091799-01.

# Appendix

The proof of Theorem 1 requires a new concentration inequality for MLEs of exponential family parameters. Our result is a generalization of Theorem 3.3 in Miao [2010] to sub-exponential random variables with powers of  $\log(n)/n$  replacing r, provided that the underlying density is an exponential family. Theorem 3.3 in Miao [2010] only holds for sub-Gaussian random variables. Our extension is possible because the score function is conveniently a mean zero sub-exponential random variable, the original random variable with its mean subtracted from it. This circumvents the necessity for the use of optimal transport theory [Bobkov and Götze, 1999, Ledoux, 1999, 2001, Djellout et al., 2004, Villani, 2008] to prove Theorem 3.3 in Miao [2010].

#### **Concentration results for MLEs of exponential families**

Let  $|\cdot|$  denote the  $L^1$  norm of a vector or the absolute value of a scalar. The following definition and two lemmas are taken from Wainwright [2019, Chapter 2].

**Definition 4.** A mean zero random variable Y is said to be sub-exponential with parameters  $(\tau^2, b)$  if  $\mathbb{E} \{ \exp(tY) \} \le \exp(t^2 \tau^2/2) \text{ for all } |t| \le 1/b.$ 

**Lemma 4.** For a mean zero random variable Y, the following are equivalent: (a) Y is sub-exponential with parameters  $(\tau^2, b)$ ; (b) There is a positive number  $c_0 > 0$  such that  $\mathbb{E}(e^{tY}) < \infty$  for all  $|t| < c_0$ ; (c)  $\mathbb{P}\{Y \ge \mathbb{E}(Y) + t\} \le \max\left(e^{-\frac{t^2}{2\tau^2}}, e^{-\frac{t}{2b}}\right)$ .

**Lemma 5.** Let  $Y_i$  be independent mean zero sub-exponential random variables with parameters  $(\tau_i^2, b_i)$ . Then  $\sum_{i=1}^n Y_i$  is sub-exponential with parameters  $(\sum_{i=1}^n \tau_i^2, b_\star)$  where  $b_\star = \max_i(b_i)$  and

$$\mathbb{P}\left\{ \left| \frac{1}{n} \sum_{i=1}^{n} Y_i \right| \ge t \right\} \le 2 \exp\left\{ -\min\left(\frac{nt^2}{2n^{-1} \sum_{i=1}^{n} \tau_i^2}, \frac{nt}{2b_\star}\right) \right\}.$$
(13)

With these tools, we prove our concentration inequality for exponential families.

**Theorem 2.** Let  $(Y_1, X_1), \ldots, (Y_n, X_n), Y_i \in \mathbb{R}^r, X_i \in \mathbb{R}^m$ , be an independent and identically distributed sample of random variables such that  $Y_i | X_i$  has density (8) with parameter space (9). Let  $\psi = (\beta', \phi')'$  and let  $\hat{\psi}$  be the MLE of  $\psi$ . Then for any  $\lambda > 0$ , there exists a numerical constant  $A_{\lambda}$ , such that

$$\mathbb{P}\left\{\sqrt{n}\left|\hat{\psi}-\psi\right| \ge A_{\lambda}\sqrt{\log(n)}\right\} = O\left(n^{-\lambda}\right).$$
(14)

*Proof.* The log likelihood of the conditional density (8) for our random sample is

$$l_n(\psi) = \sum_{i=1}^n \left[ \langle Y_i, f(X'_i\beta, \phi) \rangle - c \left\{ f(X'_i\beta, \phi) \right\} \right].$$

Let  $\theta_i = f(X'_i\beta, \phi)$ . The gradient of  $l_n(\psi)$  is then

$$\nabla_{\psi} l_n(\psi) = \sum_{i=1}^n B(X_i) \left\{ Y_i - \nabla_{\theta_i} c\left(\theta_i\right) \right\}$$

where

$$B(X_i) = \begin{pmatrix} X_i & 0\\ 0 & I \end{pmatrix} \{ \nabla_{\psi} f(X'_i \beta, \phi) \}'.$$

From the mean-value theorem, there exists some  $\hat{\psi}_1$  such that  $\hat{\psi}_{1,j} \in (\psi_j \wedge \hat{\psi}_j, \psi_j \vee \hat{\psi}_j), j = 1, ..., m + r - 1$ , which satisfies

$$-\nabla_{\psi}l_n(\psi) = \nabla_{\psi}^2 l_n(\hat{\psi}_1)(\hat{\psi} - \psi).$$

Rearranging the above yields

$$\sqrt{n}(\hat{\psi} - \psi) = -\sqrt{n} \left\{ \nabla_{\psi}^2 l_n(\hat{\psi}_1) \right\}^{-1} \nabla_{\psi} l_n(\psi)$$

where the inverse exists almost surely when n > m + r - 1. We see that

$$\begin{split} \left| \sqrt{n}(\hat{\psi} - \psi) \right| &= \left| \sqrt{n} \left\{ \nabla_{\psi}^{2} l_{n}(\hat{\psi}_{1}) \right\}^{-1} \nabla_{\psi} l_{n}(\psi) \right| \\ &\leq \left| \sqrt{n} \left\{ \nabla_{\psi}^{2} l_{n}(\psi) \right\}^{-1} \nabla_{\psi} l_{n}(\psi) \right| + |a_{n}| \\ &\leq \sqrt{n} \left\| \left\{ \nabla_{\psi}^{2} l_{n}(\psi) \right\}^{-1} \right\|_{1} |\nabla_{\psi} l_{n}(\psi)| + |a_{n}| \end{split}$$

where  $\|\cdot\|_1$  is the induced k-norm for a matrix with k=1 and

$$|a_n| = \left|\sqrt{n} \left[ \left\{ \nabla_{\psi}^2 l_n(\hat{\psi}_1) \right\}^{-1} - \left\{ \nabla_{\psi}^2 l_n(\psi) \right\}^{-1} \right] \nabla_{\psi} l_n(\psi) \right|.$$

Choose some  $0 < a_{\lambda} < A_{\lambda}$  and let  $B_{\lambda} = A_{\lambda} - a_{\lambda}$ . Then for *n* sufficiently large,

$$\mathbb{P}\left\{\sqrt{n}\left|\hat{\psi}-\psi\right| \geq A_{\lambda}\sqrt{\log(n)}\right\} \leq \mathbb{P}\left\{\sqrt{n}\left\|\left\{\nabla_{\psi}^{2}l_{n}(\psi)\right\}^{-1}\right\|_{1}\left|\nabla_{\psi}l_{n}(\psi)\right| + |a_{n}| \geq A_{\lambda}\sqrt{\log(n)}\right\}\right\}$$
$$\leq \mathbb{P}\left(\left|\nabla_{\psi}l_{n}(\psi)\right| \geq \sqrt{\frac{\log(n)}{n}} \frac{B_{\lambda}}{\left\|\left\{\nabla_{\psi}^{2}l_{n}(\psi)\right\}^{-1}\right\|_{1}}\right)$$
$$= \mathbb{P}\left(\left|\sum_{i=1}^{n} B(X_{i})\left\{Y_{i}-\nabla_{\theta_{i}}c\left(\theta_{i}\right)\right\}\right| \geq \sqrt{\frac{\log(n)}{n}} \frac{B_{\lambda}}{\left\|\left\{\nabla_{\psi}^{2}l_{n}(\psi)\right\}^{-1}\right\|_{1}}\right)$$
$$= \mathbb{P}\left(\left|n^{-1}\sum_{i=1}^{n} B(X_{i})\left\{Y_{i}-\nabla_{\theta_{i}}c\left(\theta_{i}\right)\right\}\right| \geq \sqrt{\frac{\log(n)}{n}} \frac{B_{\lambda}}{\left\|n^{-1}\left\{\nabla_{\psi}^{2}l_{n}(\psi)\right\}^{-1}\right\|_{1}}\right)$$

where the second inequality follows from the strong law of large numbers with respect to  $a_n$ . We can now choose some  $D > \left\| \mathbb{E} \left[ \left\{ \nabla_{\psi}^2 l_{n=1}(\psi) \right\}^{-1} \right] \right\|_1$  such that, for n sufficiently large, we have

$$\begin{split} \mathbb{P}\left(\left|n^{-1}\sum_{i=1}^{n}B(X_{i})\left\{Y_{i}-\nabla_{\theta_{i}}c\left(\theta_{i}\right)\right\}\right| &\geq \sqrt{\frac{\log(n)}{n}}\frac{B_{\lambda}}{\left\|n^{-1}\left\{\nabla_{\psi}^{2}l_{n}(\psi)\right\}^{-1}\right\|_{1}}\right) \\ &\leq \mathbb{P}\left(\left|n^{-1}\sum_{i=1}^{n}B(X_{i})\left\{Y_{i}-\nabla_{\theta_{i}}c\left(\theta_{i}\right)\right\}\right| &\geq \sqrt{\frac{\log(n)}{n}}\frac{B_{\lambda}}{D}\right) \\ &= \mathbb{P}\left(\sum_{j=1}^{m+r-1}\left|n^{-1}\sum_{i=1}^{n}\left[B(X_{i})\left\{Y_{i}-\nabla_{\theta_{i}}c\left(\theta_{i}\right)\right\}\right]_{j}\right| &\geq \sqrt{\frac{\log(n)}{n}}\frac{B_{\lambda}}{D}\right) \\ &\leq \sum_{j=1}^{m+r-1}\mathbb{P}\left(\left|n^{-1}\sum_{i=1}^{n}\left[B(X_{i})\left\{Y_{i}-\nabla_{\theta_{i}}c\left(\theta_{i}\right)\right\}\right]_{j}\right| &\geq \sqrt{\frac{\log(n)}{n}}\frac{B_{\lambda}}{D(m+r-1)}\right) \end{split}$$

where the first inequality follows from the strong law of large numbers with respect to  $\left\|\mathbb{E}\left[\left\{\nabla_{\psi}^{2}l_{n=1}(\psi)\right\}^{-1}\right]\right\|_{1}$ , the term  $[B(X_{i})\{Y_{i} - \nabla_{\theta_{i}}c(\theta_{i})\}]_{j}$  is the *j*th component of  $B(X_{i})\{Y_{i} - \nabla_{\theta_{i}}c(\theta_{i})\}$ , and the second inequality follows from sub additivity of probability and the fact that a sum of elements is greater than or equal to a number if at least one term in the sum is greater than or equal to that number divided by the number of elements in the sum. From properties of exponential families and conditional expectation we have that

$$\mathbb{E}\left(\left[B(X_i)\left\{Y_i - \nabla_{\theta_i} c\left(\theta_i\right)\right\}\right]_j\right) = \mathbb{E}\left(B_j(X_i)\mathbb{E}\left[\left\{Y_i - \nabla_{\theta_i} c\left(\theta_i\right)\right\} | X_i\right]\right) = 0$$

where  $B_j(X_i)$  is the *j*th row of  $B(X_i)$ . Therefore

$$\left[B(X_i)\left\{Y_i - \nabla_{\theta_i} c\left(\theta_i\right)\right\}\right]_i \tag{15}$$

are independent and identically distributed mean zero random variables. For  $(\beta, \phi) \in \Theta$ , we can pick a number c > 0 such that the moment generating function of  $Y_i - \nabla_{\theta_i} c(\theta_i)$  exists for all t such that |t| < c. It follows that we can pick a number  $c_o > 0$  such that the moment generating function of (15) exists for all tsuch that  $|t| < c_o$ . From Lemma 4, the random variables (15) are sub-exponential with parameters  $(\tau_j^2, b_j)$ for  $j = 1, \ldots, r$ . Then Lemma 5 gives

$$\sum_{j=1}^{m+r-1} \mathbb{P}\left( \left| n^{-1} \sum_{i=1}^{n} B(X_i) \left\{ Y_i - \nabla_{\theta_i} c\left(\theta_i\right) \right\}_j \right| \ge \sqrt{\frac{\log(n)}{n}} \frac{B_{\lambda}}{D(m+r-1)} \right) \le 2 \sum_{j=1}^{m+r-1} n^{-\frac{B_{\lambda}}{2D\tau_j^2(m+r-1)}}.$$

We can pick  $A_{\lambda}$  such that  $B_{\lambda}$  can be chosen to satisfy

$$2\sum_{j=1}^{m+r-1} n^{-\frac{B_{\lambda}}{2D\tau_{j}^{2}(m+r-1)}} = O(n^{-\lambda}).$$

Our conclusion follows.

The following Corollary extends the concentration inequality for exponential families in Theorem 2 to the conformal prediction framework.

**Corollary 1.** Let  $(Y_1, X_1), \ldots, (Y_n, X_n), Y_i \in \mathbb{R}^r, X_i \in \mathbb{R}^m$ , be an independent and identically distributed sample of random variables such that  $Y_i|X_i$  has density (8) with parameter space (9). Augment the sample data with a new point (x, y). Let  $\psi = (\beta', \phi')'$  and let  $\hat{\psi}^{(y)}$  be the MLE of  $\psi$  with respect to the augmented data. Then for any  $\lambda > 0$ , there exists a numerical constant  $A_{\lambda}$ , such that

$$\mathbb{P}\left\{\sqrt{n}\left|\hat{\psi}^{(y)}-\psi\right| \ge A_{\lambda}'\sqrt{\log(n)}\right\} = O\left(n^{-\lambda}\right).$$
(16)

*Proof.* Let  $\hat{\psi}$  be the maximum likelihood estimator of  $\psi$  under the original data. First note that

$$\mathbb{P}\left\{\sqrt{n}\left|\hat{\psi}^{(y)}-\psi\right| \ge A_{\lambda}'\sqrt{\log(n)}\right\} \le \mathbb{P}\left\{\sqrt{n}\left|\hat{\psi}^{(y)}-\hat{\psi}\right| + \sqrt{n}\left|\hat{\psi}-\psi\right| \ge A_{\lambda}'\sqrt{\log(n)}\right\} = \mathbb{P}\left\{\sqrt{n}\left|\hat{\psi}-\psi\right| \ge A_{\lambda}'\sqrt{\log(n)} - \sqrt{n}\left|\hat{\psi}^{(y)}-\hat{\psi}\right|\right\}.$$
(17)

We will show that the  $\sqrt{n} |\hat{\psi}^{(y)} - \hat{\psi}|$  term in (17) vanishes quickly enough to yield (16). From the proof Theorem 2 we have that

$$\sqrt{n}(\hat{\psi} - \psi) = -\sqrt{n} \left\{ \nabla_{\psi}^2 l_n(\hat{\psi}_1) \right\}^{-1} \nabla_{\psi} l_n(\psi).$$

where  $l_n(\cdot)$  is the log likelihood of the original data and  $\hat{\psi}_1$  is such that  $\hat{\psi}_{1,j} \in (\psi_j \land \hat{\psi}_j, \psi_j \lor \hat{\psi}_j), j = 1, \dots, m+r-1$ . Let  $l_n^{(y)}(\psi)$  be the likelihood of the augmented data. A similar calculation to that in the proof Theorem 2 yields

$$\sqrt{n}(\hat{\psi}^{(y)} - \psi) = -\sqrt{n} \left\{ \nabla_{\psi}^2 l_n^{(y)}(\hat{\psi}_1^{(y)}) \right\}^{-1} \nabla_{\psi} l_n^{(y)}(\psi)$$

with  $\hat{\psi}_1^{(y)}$  defined similarly to  $\hat{\psi}_1$ . A similar calculation to that in the proof of Theorem 2 yields

$$\nabla_{\psi} l_n^{(y)}(\psi) = \nabla_{\psi} l_n(\psi) + B(x) \left\{ y - \nabla_{\theta_{n+1}} c\left(\theta_{n+1}\right) \right\}$$

where  $\theta_{n+1} = f(x'\beta, \phi)$  and B(x) is defined in the proof of Theorem 2. These derivations yield

$$\begin{split} \sqrt{n} \left| \hat{\psi}^{(y)} - \hat{\psi} \right| &= \left| (\hat{\psi}^{(y)} - \psi) - (\hat{\psi} - \psi) \right| \\ &= \left| \sqrt{n} \left\{ \nabla_{\psi}^{2} l_{n}^{(y)}(\hat{\psi}_{1}^{(y)}) \right\}^{-1} \nabla_{\psi} l_{n}^{(y)}(\psi) - \sqrt{n} \left\{ \nabla_{\psi}^{2} l_{n}(\hat{\psi}_{1}) \right\}^{-1} \nabla_{\psi} l_{n}(\psi) \right| \\ &= \left| \sqrt{n} \left\{ \nabla_{\psi}^{2} l_{n}^{(y)}(\hat{\psi}_{1}^{(y)}) \right\}^{-1} \left[ \nabla_{\psi} l_{n}(\psi) + B(x) \left\{ y - \nabla_{\theta_{n+1}} c\left(\theta_{n+1}\right) \right\} \right] \\ &- \sqrt{n} \left\{ \nabla_{\psi}^{2} l_{n}(\hat{\psi}_{1}) \right\}^{-1} \nabla_{\psi} l_{n}(\psi) \right| \\ &= \left| \left[ \left\{ \nabla_{\psi}^{2} l_{n}^{(y)}(\hat{\psi}_{1}^{(y)}) \right\}^{-1} - \left\{ \nabla_{\psi}^{2} l_{n}(\hat{\psi}_{1}) \right\}^{-1} \right] \sqrt{n} \nabla_{\psi} l_{n}(\psi) \\ &+ \sqrt{n} \left\{ \nabla_{\psi}^{2} l_{n}^{(y)}(\hat{\psi}_{1}^{(y)}) \right\}^{-1} B(x) \left\{ y - \nabla_{\theta_{n+1}} c\left(\theta_{n+1}\right) \right\} \right| \\ &= \left| \left[ \left\{ \frac{1}{n} \nabla_{\psi}^{2} l_{n}^{(y)}(\hat{\psi}_{1}^{(y)}) \right\}^{-1} - \left\{ \frac{1}{n} \nabla_{\psi}^{2} l_{n}(\hat{\psi}_{1}) \right\}^{-1} \right] \frac{1}{\sqrt{n}} \nabla_{\psi} l_{n}(\psi) \\ &+ \frac{1}{\sqrt{n}} \left\{ \frac{1}{n} \nabla_{\psi}^{2} l_{n}^{(y)}(\hat{\psi}_{1}^{(y)}) \right\}^{-1} B(x) \left\{ y - \nabla_{\theta_{n+1}} c\left(\theta_{n+1}\right) \right\} \right|. \end{split}$$

By the strong law of large numbers and a similar argument to the proof of Theorem 2, we can pick  $A'_{\lambda}$  such that, for n sufficiently large, we have that

$$\mathbb{P}\left\{\sqrt{n}\left|\hat{\psi}-\psi\right| \ge A_{\lambda}'\sqrt{\log(n)} - \sqrt{n}\left|\hat{\psi}^{(y)}-\hat{\psi}\right|\right\} \le \mathbb{P}\left\{\sqrt{n}\left|\hat{\psi}-\psi\right| \ge A_{\lambda}\sqrt{\log(n)}\right\}.$$

where  $A_{\lambda}$  is defined in Theorem 2. Our conclusion follows from Theorem 2.

#### **Proof of Theorem 1**

The concentration inequalities in Theorem 2 and Corollary 1 allows us to prove Theorem 1.

Assumption 2 (Assumption 1 (d) of Lei and Wasserman [2014]). The conditional density is Lipschitz in x:  $\|p_{\beta,\phi}(\cdot|x_1) - p_{\beta,\phi}(\cdot|x_2)\|_{\infty} \le L\|x_1 - x_2\|.$ 

In the Supplementary Materials, we verify that Assumption 2 hold for densities (8) and (10).

**Lemma 6.** Let  $(Y_1, X_1), \ldots, (Y_n, X_n), Y_i \in \mathbb{R}^r, X_i \in \mathbb{R}^m$ , be an independent and identically distributed sample of random variables with conditional density (10) and parameter space  $\Theta$ . Augment the sample data with a new point (x, y). Assume that  $\mathbb{E}(Y_1|x) = g^{-1}(x'\beta)$  and that the canonical statistic vector is a one dimensional manifold. Suppose that Assumption 1 holds. Let  $\psi = (\beta', \phi')'$  and let  $\hat{\psi}^{(y)}$  be the MLE of  $\psi$ with respect to the augmented data. Given  $\lambda > 0$ , there is a numerical constant  $\xi_{\lambda}$  such that

$$\mathbb{P}\left\{\sup_{x\in\mathcal{X}}\|\hat{p}_{\beta,\phi}^{(x,y)}(\cdot|x)-p_{\beta,\phi}(\cdot|x)\|_{\infty}\geq\xi_{\lambda}r_{n}\right\}=O\left(n^{-\lambda}\right).$$

*Proof.* From the Lipschitz property of exponential families with densities (10) outlined in Assumption 2 and the boundedness of  $\mathcal{X}$ , we can pick an M > 0 such that

$$\sup_{x \in \mathcal{X}} \|\hat{p}_{\beta,\phi}^{(x,y)}(\cdot|x) - p_{\beta,\phi}(\cdot|x)\|_{\infty} \le M \|\hat{\psi}^{(y)} - \psi\|.$$

Therefore

$$\mathbb{P}\left\{\sup_{x\in\mathcal{X}}\|\hat{p}_{\beta,\phi}^{(x,y)}(\cdot|x)-p_{\beta,\phi}(\cdot|x)\|_{\infty}\geq\xi_{\lambda}r_{n}\right\}\leq\mathbb{P}\left\{M\|\hat{\psi}^{(y)}-\psi\|\geq\xi_{\lambda}r_{n}\right\}.$$

Choose  $\xi_{\lambda}$  so that  $A_{\lambda} = \xi_{\lambda}/M$  satisfies the rate of (16) in Corollary 1. Our conclusion then follows from Corollary 1.

From the Lipschitz property of exponential families, we can pick M' > 0 such that

$$\sup_{x \in A_k} \|\hat{p}_{\beta,\phi}^{(x,y)}(\cdot|x) - p_{\hat{\beta},\hat{\phi}}(\cdot|x)\|_{\infty} \le M' \left( \|\hat{\psi}^{(y)} - \psi\| + \|\hat{\psi} - \psi\| \right).$$

Let  $a_k$  be the center point of the cube  $A_k$ . From the Lipschitz property of exponential families, we can pick M'' > 0 such that

$$\sup_{x \in A_k} \|p_{\hat{\beta}, \hat{\phi}}(\cdot|x) - p_{\hat{\beta}, \hat{\phi}}(\cdot|a_k)\|_{\infty} \le z_n M'' \|\hat{\psi}\|_{\infty}.$$

Set  $\lambda > 0$  and pick  $A_{\lambda}$  as in Theorem 2 and  $A'_{\lambda}$  as in Corollary 1 and let

$$E_1 = \{ \|\hat{\psi} - \psi\| \le r_n M' A_{\lambda}, \|\hat{\psi}^{(y)} - \psi\| \le r_n M' A'_{\lambda} \},\$$

where  $\mathbb{P}(E_1^c) = O(n^{-\lambda})$  by Theorem 2 and Corollary 1. On  $E_1$  we have that

$$\sup_{x \in A_k} \|\hat{p}^{(x,y)}_{\beta,\phi}(\cdot|x) - p_{\hat{\beta},\hat{\phi}}(\cdot|x)\|_{\infty} \le r_n M'(A_\lambda + A'_\lambda),$$

and

$$\sup_{x\in A_k} \|p_{\hat{\beta},\hat{\phi}}(\cdot|x) - p_{\hat{\beta},\hat{\phi}}(\cdot|a_k)\|_{\infty} \le z_n M''(\|\psi\| + r_n M' A_{\lambda}).$$

For *n* sufficiently large we can pick M'' > 0 such that

$$z_n M''(\|\psi\| + r_n M' A_\lambda) \le z_n M'''$$

and this implies that

$$\sup_{\mathbf{y}\in A_k} \|p_{\hat{\beta},\hat{\phi}}(\cdot|x) - p_{\hat{\beta},\hat{\phi}}(\cdot|a_k)\|_{\infty} \le z_n M'''$$

Now let  $\{(X_{i_1}, Y_{i_1}), \ldots, (X_{i_{n_k}}, Y_{i_{n_k}})\}$  be the data points that belong to  $A_k$  where the indices  $(i_1, \ldots, i_{n_k})$  are conditioned on. Let the data point  $(Y_{(k,\alpha)}, X_{(k,\alpha)})$  be such that  $p_{\hat{\beta},\hat{\phi}}(Y_{(k,\alpha)}|a_k)$  is the  $\lfloor n_k \alpha \rfloor$  largest value among all  $p_{\hat{\beta},\hat{\phi}}(Y_{i_j}|a_k), 1 \leq j \leq n_k$  and define the sandwiching sets,

$$\widehat{L}_{k}^{-} = \widehat{L}_{k} \left\{ p_{\hat{\beta},\hat{\phi}} \left( Y_{(k,\alpha)} | a_{k} \right) + 2r_{n} M' A_{\lambda}'' + 2z_{n} M''' \right\}, 
\widehat{L}_{k}^{+} = \widehat{L}_{k} \left\{ p_{\hat{\beta},\hat{\phi}} \left( Y_{(k,\alpha)} | a_{k} \right) - 2r_{n} M' A_{\lambda}'' - 2z_{n} M''' \right\},$$
(18)

where the level set  $\hat{L}_k(t) = \{y : p_{\hat{\beta},\hat{\phi}}(\cdot|a_k) \ge t\}$  and  $A''_{\lambda} = A_{\lambda} + A'_{\lambda}$ . The bin sample size has to satisfy  $n_k \to \infty$  for the sandwiching sets to be of use, this occurs when  $z_n$  is as specified. With this construction, we have

$$\begin{split} \widehat{L}_{k}^{-} &\subseteq \left\{ y : \frac{1}{n_{k}+1} \sum_{i=1}^{n+1} \mathbbm{1} \left\{ X_{i} \in A_{k} \right\} \mathbbm{1} \left\{ p_{\hat{\beta},\hat{\phi}}(Y_{i}|a_{k}) + 2r_{n}MA_{\lambda}'' + 2z_{n}M''' \leq p_{\hat{\beta},\hat{\phi}}(y|a_{k}) \right\} \geq \widetilde{\alpha}_{k} \right\} \\ &\subseteq \left\{ y : \frac{1}{n_{k}+1} \sum_{i=1}^{n+1} \mathbbm{1} \left\{ X_{i} \in A_{k} \right\} \mathbbm{1} \left\{ p_{\hat{\beta},\hat{\phi}}(Y_{i}|X_{i}) + 2r_{n}MA_{\lambda}'' \leq p_{\hat{\beta},\hat{\phi}}(y|x) \right\} \geq \widetilde{\alpha}_{k} \right\} \\ &\subseteq \widehat{C}_{n,k}^{(\alpha)}(x) \\ &\subseteq \left\{ y : \frac{1}{n_{k}+1} \sum_{i=1}^{n+1} \mathbbm{1} \left\{ X_{i} \in A_{k} \right\} \mathbbm{1} \left\{ p_{\hat{\beta},\hat{\phi}}(Y_{i}|X_{i}) - 2r_{n}MA_{\lambda}'' \leq p_{\hat{\beta},\hat{\phi}}(y|x) \right\} \geq \widetilde{\alpha}_{k} \right\} \\ &\subseteq \left\{ y : \frac{1}{n_{k}+1} \sum_{i=1}^{n+1} \mathbbm{1} \left\{ X_{i} \in A_{k} \right\} \mathbbm{1} \left\{ p_{\hat{\beta},\hat{\phi}}(Y_{i}|a_{k}) - 2r_{n}MA_{\lambda}'' - 2z_{n}M''' \leq p_{\hat{\beta},\hat{\phi}}(y|a_{k}) \right\} \geq \widetilde{\alpha}_{k} \right\} \\ &\subseteq \widehat{L}_{k}^{+}. \end{split}$$

Therefore

$$\mathbb{P}\left\{\widehat{L}_{k}^{-}\subseteq\widehat{C}_{n,k}^{(\alpha)}(x)\subseteq\widehat{L}_{k}^{+}\right\}=1-O(n^{-\lambda}).$$

We summarize this result in the following Lemma.

**Lemma 7.** Let  $(Y_1, X_1), \ldots, (Y_n, X_n), Y_i \in \mathbb{R}^r, X_i \in \mathbb{R}^m$ , be an independent and identically distributed sample of random variables with conditional density (10) and parameter space  $\Theta$ . Augment the sample data with a new point (x, y). Assume that  $\mathbb{E}(Y_1|x) = g^{-1}(x'\beta)$  and that the canonical statistic vector is a one dimensional manifold. Suppose that Assumption 1 holds. Let  $0 < \alpha < 1$ . Let the sets  $\hat{L}_k^-$  and  $\hat{L}_k^+$  be defined as in (18). Then,

$$\mathbb{P}\left\{\widehat{L}_{k}^{-}\subseteq\widehat{C}_{n,k}^{(\alpha)}(x)\subseteq\widehat{L}_{k}^{+}\right\}=1-O(n^{-\lambda}).$$

*Proof.* The details of this proof are given in the above paragraph.

We now have enough technical tools to finish the proof of Theorem 1.

Proof of Theorem 1. Define  $L_k^l(t) = \{y : p_{\hat{\beta},\hat{\phi}}(y|a_k) \le t\}$  and  $\hat{t}_k^{(\alpha)} = p_{\hat{\beta},\hat{\phi}}\left(Y_{(k,\alpha)}|a_k\right)$ . We have that

$$\begin{split} \widehat{P}\left\{\widehat{L}_{k}^{l}(\widehat{t}_{k}^{(\alpha)})|A_{k}\right\} &= \frac{1}{n_{k}}\sum_{i=1}^{n}\mathbbm{1}\left\{X_{i}\in A_{k}\right\}\mathbbm{1}\left\{Y_{i}\in\widehat{L}_{k}^{l}(\widehat{t}_{k}^{(\alpha)})\right\}\\ &= \frac{1}{n_{k}}\sum_{i=1}^{n}\mathbbm{1}\left\{X_{i}\in A_{k}\right\}\mathbbm{1}\left\{p_{\widehat{\beta},\widehat{\phi}}(Y_{i}|a_{k})\leq p_{\widehat{\beta},\widehat{\phi}}\left(Y_{(k,\alpha)}|X_{(k,\alpha)}\right)\right\},\end{split}$$

and this implies that  $\hat{t}_k^{(\alpha)} = \inf[t \ge 0 : \hat{P}\left\{\hat{L}_k^l(t)|A_k\right\} \ge \alpha_k]$ . Let

$$R_{n,k} = \sup_{x \in A_k} \|p_{\hat{\beta},\hat{\phi}}(\cdot|x) - p_{\hat{\beta},\hat{\phi}}(\cdot|a_k)\|_{\infty},$$

and let  $V_n(x)$  be as in Lei and Wasserman [2014, Lemma 6] with  $z_n$  in place of  $w_n$  and  $p(\cdot|a_k)$  replacing their  $p(\cdot|A_k)$  in the setup and proof of Lei and Wasserman [2014, Lemma 6]. Define the event

$$E_{2} = \{ \|\hat{\psi} - \psi\| \le r_{n}M'A_{\lambda}, \|\hat{\psi}^{(y)} - \psi\| \le r_{n}M'A_{\lambda}', R_{n,k} \le z_{n}M''', V_{n}(x) \le z_{n}\xi_{\lambda} \},\$$

where  $z_n$  and  $\xi_{\lambda}$  are respectively  $r_n$  and  $\xi_{2,\lambda}$  in Lei and Wasserman [2014, Lemma 6]. Note that  $\mathbb{P}(E_2^c) = O(n^{-\lambda})$ . Let  $v_1 = z_n M'' + r_n M'(A_{\lambda} + A'_{\lambda})$  and  $v_2 = z_n \xi_{\lambda}$  and note that, for sufficiently large *n*, these choices satisfy Lei and Wasserman [2014, Lemma 8] which then gives

$$|\hat{t}_k^{(\alpha)} - t^{(\alpha)}| \le v_1 + c_1^{-1}v_2$$

and

$$\mathbb{P}\left[\sup_{x}\nu\left\{\widehat{L}_{k}(\widehat{t}_{k}^{(\alpha)})\triangle L_{x}(t_{x}^{(\alpha)})\right\}\geq\xi_{1}v_{1}+\xi_{2}v_{2}\right]=O(n^{-\lambda}),$$

where  $c_1$ ,  $\xi_1$ , and  $\xi_2$  are all constants that are independent of n.

Let  $\tilde{t}_k^{(\alpha)} = \hat{t}_k^{(\alpha)} + 2r_n M' A''_{\lambda} + 2z_n M'''$ . Then, for  $v_3 = 2r_n M' A''_{\lambda} + 2z_n M'''$  and constants  $\xi'_j$ , j = 1, 2, 3, Lei and Wasserman [2014, Lemma 8] gives us

$$\mathbb{P}\left[\sup_{x}\nu\left\{\widehat{L}_{k}^{-}\bigtriangleup L_{x}(t_{x}^{(\alpha)})\right\}\geq\xi_{1}^{\prime}v_{1}+\xi_{2}v_{2}^{\prime}+\xi_{3}^{\prime}v_{3}\right]=O(n^{-\lambda}).$$

Similarly, for  $v'_3 = -2r_n M' A''_{\lambda} - 2z_n M'''$  and constants  $\xi''_j$ , j = 1, 2, 3, Lei and Wasserman [2014, Lemma 8] gives us

$$\mathbb{P}\left[\sup_{x}\nu\left\{\widehat{L}_{k}^{+}\bigtriangleup L_{x}(t_{x}^{(\alpha)})\right\}\geq\xi_{1}^{\prime\prime}v_{1}+\xi_{2}v_{2}^{\prime\prime}+\xi_{3}^{\prime\prime}v_{3}\right]=O(n^{-\lambda})$$

Then, conditional on  $E_2$ , we have that  $\left\{\widehat{L}_k^- \subseteq \widehat{C}_{n,k}^{(\alpha)}(x) \subseteq \widehat{L}_k^+\right\}$ , and this implies that

$$\nu\left\{\widehat{C}_{n,k}^{(\alpha)}(x)\triangle C_P^{(\alpha)}(x)\right\} \le \nu\left\{\widehat{L}_k^-\triangle C_P^{(\alpha)}(x)\right\} + \nu\left\{\widehat{L}_k^+\triangle C_P^{(\alpha)}(x)\right\}.$$

Therefore our conclusion holds for some  $\zeta'_{\lambda}$  at rate  $r_n \vee z_n$ .

### References

- American Diabetes Association. Diagnosis and classification of diabetes mellitus. *Diabetes care*, 33 (Supplement 1):S62–S69, 2010.
- Vineeth Balasubramanian, Shen-Shyang Ho, and Vladimir Vovk. *Conformal prediction for reliable machine learning: theory, adaptations and applications*. Morgan Kaufmann, Boston, 2014.
- Sergej G Bobkov and Friedrich Götze. Exponential integrability and transportation cost related to logarithmic sobolev inequalities. *Journal of Functional Analysis*, 163(1):1–28, 1999.
- Nicolas Bosc, Francis Atkinson, Eloy Felix, Anna Gaulton, Anne Hersey, and Andrew R Leach. Large scale comparison of qsar and conformal prediction methods and their applications in drug discovery. *Journal of Cheminformatics*, 11(1):4, 2019.
- Evgeny Burnaev and Vladimir Vovk. Efficiency of conformalized ridge regression. In *Conference on Learning Theory*, pages 605–622, 2014.
- Victor Chernozhukov, Kasper Wüthrich, and Yinchu Zhu. An exact and robust conformal inference method for counterfactual and synthetic controls. *preprint*, 2018a. URL https://arxiv.org/pdf/1712.09089.pdf.
- Victor Chernozhukov, Kasper Wüthrich, and Yinchu Zhu. Exact and robust conformal inference methods for predictive machine learning with dependent data. *preprint*, 2018b. URL https://arxiv.org/pdf/1802.06300.pdf.
- NH Cho, JE Shaw, S Karuranga, Y Huang, JD da Rocha Fernandes, AW Ohlrogge, and B Malanda. Idf diabetes atlas: Global estimates of diabetes prevalence for 2017 and projections for 2045. *Diabetes research and clinical practice*, 138:271–281, 2018.
- Mattia Ciollaro, Jessi Cisewski, Peter E. Freeman, Christopher R. Genovese, Jing Lei, Ross O'Connell, and Larry Wasserman. Functional regression for quasar spectra. *preprint*, 2018. URL https://arxiv. org/pdf/1404.3168.pdf.
- Isidro Cortés-Ciriano and Andreas Bender. Deep confidence: A computationally efficient framework for calculating reliable prediction errors for deep neural networks. *Journal of Chemical Information and Modeling*, 2018.

- Dmitry Devetyarov, Ilia Nouretdinov, Brian Burford, Stephane Camuzeaux, Aleksandra Gentry-Maharaj, Ali Tiss, Celia Smith, Zhiyuan Luo, Alexey Chervonenkis, Rachel Hallett, Volodya Vovk, Mike Waterfield, Rainer Cramer, John F. Timms, John Sinclair, Usha Menon, Ian Jacobs, and Alex Gammerman. Conformal predictors in early diagnostics of ovarian and breast cancers. *Progress in Artificial Intelligence*, 1(3):245–257, 2012.
- Hacene Djellout, Arnaud Guillin, Liming Wu, et al. Transportation cost-information inequalities and applications to random dynamical systems and diffusions. *The Annals of Probability*, 32(3B):2702–2732, 2004.
- Robin Dunn and Larry Wasserman. Distribution-free prediction sets with random effects. *preprint*, 2018. URL https://arxiv.org/pdf/1809.07441.pdf.
- Daniel J. Eck. *conformal.glm: Conformal Prediction for Generalized Linear Regression Models*, 2018. https://github.com/DEck13/conformal.glm.
- Martin Eklund, Ulf Norinder, Scott Boyer, and Lars Carlsson. The application of conformal prediction to the drug discovery process. *Annals of Mathematics and Artificial Intelligence*, 74(1-2):117–132, 2015.
- Julian Faraway. *faraway: Functions and Datasets for Books by Julian Faraway*, 2016. https://cran.r-project.org/web/packages/faraway/index.html.
- Alexander Gammerman and Vladimir Vovk. Hedging Predictions in Machine Learning: The Second Computer Journal Lecture . *The Computer Journal*, 50(2):151–163, 02 2007.
- Kenneth E Heikes, David M Eddy, Bhakti Arondekar, and Leonard Schlessinger. Diabetes risk calculator: a simple tool for detecting undiagnosed diabetes and pre-diabetes. *Diabetes care*, 31(5):1040–1045, 2008.
- Changge Ji, Fredrik Svensson, Azedine Zoufir, Andreas Bender, and Alfonso Valencia. emoltox: prediction of molecular toxicity with confidence. *Bioinformatics*, 1:2, 2018.
- Ulf Johansson, Henrik Linusson, Tuve Löfström, and Henrik Boström. Interpretable regression trees using conformal prediction. *Expert systems with applications*, 97:394–404, 2018.
- Antonis Lambrou, Harris Papadopoulos, and Alex Gammerman. Evolutionary conformal prediction for breast cancer diagnosis. Proceedings of 9th International Conference on Information Technology and Applications in Biomedicine, pages 1–4, 2009.
- Michel Ledoux. Concentration of measure and logarithmic sobolev inequalities. *Lecture Notes in Math*, 1709:120–216, 1999.
- Michel Ledoux. The Concentration of Measure Phenomenon. Amer. Math. Soc., Providence, 2001.
- Jing Lei and Larry Wasserman. Distribution-free prediction bands for nonparametric regression. *Journal of the Royal Statistical Society series B*, 76, 1:71–96, 2014.
- Jing Lei, James Robins, and Larry Wasserman. Distribution-free prediction sets. *Journal of the American Statistical Association*, 108:278–287, 2013.
- Jing Lei, Alessandro Rinaldo, and Larry Wasserman. A conformal prediction approach to explore functional data. *Annals of Mathematics and Artificial Intelligence*, 74:29–43, 2015.

- Jing Lei, Max GSell, Alessandro Rinaldo, Ryan J Tibshirani, and Larry Wasserman. Distribution-free predictive inference for regression. *Journal of the American Statistical Association*, 113(523):1094–1111, 2018.
- Peter McCullagh and John A Nelder. Generalized linear models, volume 37. CRC press, 1989.
- Yu Miao. Concentration inequality of maximum likelihood estimator. *Applied Mathematics Letters*, 23(10): 1305–1309, 2010.
- Ulf Norinder, Ernst Ahlberg, and Lars Carlsson. Predicting ames mutagenicity using conformal prediction in the ames/qsar international challenge project. *Mutagenesis*, 2018a.
- Ulf Norinder, Glenn Myatt, and Ernst Ahlberg. Predicting aromatic amine mutagenicity with confidence: A case study using conformal prediction. *Biomolecules*, 8(3):85, 2018b.
- Harris Papadopoulos, Vladimir Vovk, and Alex Gammerman. Inductive conformal prediction: Theory and application to neural networks. *Journal of Artificial Intelligence Research*, 40:815–840, 2011.
- R Core Team. *R: A Language and Environment for Statistical Computing*. R Foundation for Statistical Computing, Vienna, Austria, 2019. https://www.R-project.org/.
- R. Tyrrell Rockafellar and Roger J.-B. Wets. *Variational Analysis*. Springer-Verlag, 1998. Corrected printings contain extensive changes. We used the third corrected printing, 2010.
- Glenn Shafer and Vladimir Vovk. A tutorial on conformal prediction. Journal of Machine Learning Research, 9:371–421, 2008.
- Fredrik Svensson, Avid M Afzal, Ulf Norinder, and Andreas Bender. Maximizing gain in high-throughput screening using conformal prediction. *Journal of cheminformatics*, 10(1):7, 2018a.
- Fredrik Svensson, Natalia Aniceto, Ulf Norinder, Isidro Cortes-Ciriano, Ola Spjuth, Lars Carlsson, and Andreas Bender. Conformal regression for quantitative structure–activity relationship modeling–quantifying prediction uncertainty. *Journal of Chemical Information and Modeling*, 58(5):1132–1140, 2018b.
- Paolo Toccaceli, Alexander Gammerman, and Ilia Nouretdinov. Conformal prediction of biological activity of chemical compounds. *Horizon*, page 671555, 2020.
- Cédric Villani. Optimal transport: old and new, volume 338. Springer Science & Business Media, 2008.
- Vladimir Vovk. Conditional validity of inductive conformal predictors. Proceedings of Machine Learning Research, 25:475–490, 2012.
- Vladimir Vovk, Alex Gammerman, and Glenn Shafer. *Algorithmic Learning in a Random World*. Springer, 2005.
- Martin J. Wainwright. *High-Dimensional Statistics: A Non-Asymptotic Viewpoint*. Cambridge Series in Statistical and Probabilistic Mathematics, 2019. We used a preprint at https://www.stat.berkeley.edu/~mjwain/stat210b/Chap2\_TailBounds\_Jan22\_2015.pdf.
- Di Wang, Ping Wang, and Junzhi Shi. A fast and efficient conformal regressor with regularized extreme learning machine. *Neurocomputing*, 304:1–11, 2018.
- James P Willems, J Terry Saunders, Dawn E Hunt, and John B Schorling. Prevalence of coronary heart disease risk factors among rural blacks: a community-based study. *Southern medical journal*, 90(8): 814–820, 1997.

World Health Organization. Use of glycated haemoglobin (hba1c) in diagnosis of diabetes mellitus: abbreviated report of a who consultation. Technical report, Geneva: World Health Organization, 2011.