Interpretable Automated Machine Learning in Maana[™] Knowledge Platform

Alexander Elkholy, Fangkai Yang, Steven Gustafson

Maana, Inc.

Belleue, Wa.

aelkholy@maana.io

Abstract-Machine learning is becoming an essential part of developing solutions for many industrial applications, but the lack of interpretability hinders wide industry adoption to rapidly build, test, deploy and validate machine learning models, in the sense that the insight of developing machine learning solutions are not structurally encoded, justified and transferred. In this paper we describe Maana Meta-learning Service, an interpretable and interactive automated machine learning service residing in Maana Knowledge Platform that performs machineguided, user assisted pipeline search and hyper-parameter tuning and generates structured knowledge about decisions for pipeline profiling and selection. The service is shipped with Maana Knowledge Platform and is validated using benchmark dataset. Furthermore, its capability of deriving knowledge from pipeline search facilitates various inference tasks and transferring to similar data science projects.

I. INTRODUCTION

Machine learning is becoming an essential part of developing solutions for many industrial applications. Developers of such applications need to rapidly build, test, deploy and validate machine learning models. The validation of models is a key capability that will enable industries to more widely adopt machine learning capabilities for business decision making, however, this process suffers from the lack of *interpretability*. First, in most cases, validation begins with understanding how a machine learning model is developed - the pipeline from source data, through data processing and featurization, to model building and parameter tuning. The capability of understanding machine learning models also represents a key piece of domain knowledge: data scientists who understand how to make successful domain specific machine learning pipelines will be in high demand across that domain.

Unfortunately, this level of understanding remains somewhat of a "dark art" in that the knowledge and judgment used to find good domain-specific machine learning pipelines is usually found in the heads of the data scientists. Therefore, while it is possible to see the final machine learning pipeline, the steps the data scientist went through, and the compromises and decisions they made, are not captured. Once the model is delivered, most insights and assumptions related to development of the solution are lost, making long term sustaining difficult. Second, since there is no clear way of encoding the empirical experience of the data scientist derived from developing data science solutions to facilitate knowledge transfer and sharing so that they can be applied to similar projects efficiently and shared among a group of data scientists in the organization, it causes repetitive work, low efficiency and inconsistency in the quality of solutions.

To facilitate rapid development and deployment of data science solutions, automated machine learning (AutoML) has gained more interest recently due to the availability of public dataset repositories and open source machine learning code bases. AutoML systems such as Auto-WEKA [1], Auto-SKLEARN [2] and TPOT[3] attempt to optimize the entire machine learning pipeline, which can consist of independent steps such as featurization, which encodes data in numeric form, or feature selection, which attempts to pick the best subset of features to train a model from data. Given sufficient computation resources, these system can achieve good accuracy in building machine learning pipelines, but they do not provide clear explanations to justify the choice of models that can be verified by data scientist, and consequently the problem of interpretability remains unsolved.

To address this challenge, in this paper we describe the Maana Meta-learning service which provides interpretable automated machine learning. The goal of this project is two-folded. First, we hope that the efficiency of developing data science solutions can be improved by leveraging an automated search and profiling algorithm such that a baseline solution can be automatically generated for the data scientists to fine-tune. Second, we hope that such automated search process is transparent to human users, and through learning process the service can return interpretable insights on the choice of models and hyper-parameters and encode them as knowledge. Contrasted with most AutoML systems that provide end-to-end solutions, the Maana Meta-learning service is an interactive assistant to data scientists that performs user-guided, machine-assisted automated machine learning. By having data scientists specify a pre-determined search space, and Meta-learning service then goes through several stages to perform model selection, pipeline profiling and hyper-parameter tuning. During this process, it returns intermediate results and user can inject feedback to steer the search process. Finally, it generates an optimal pipeline along with structured knowledge encoding the decision making process, leading to an interpretable automated machine learning process.

Maana Meta-Learning service features two components: (1) a knowledge representation that captures domain knowledge of data scientists and (2) an AutoML algorithm that generates machine learning pipeline, evaluates their efficacy by sampling hyper-parameters, and encodes all the information about the choices made and subsequent performance / parameters into the knowledge representation. The knowledge representation is defined using GraphQL¹. Developed by Facebook as an alternative to the popular REST interface [4], GraphQL provides only a single API endpoint for data access, backed by a structured, hierarchical type system. Consequently, it allows us to define a knowledge taxonomy to capture concepts of machine learning pipelines, seamlessly populate facts to the predefined knowledge graph and reason with them. The AutoML algorithm, in charge of generating and choosing which pipelines to pursue, is based on PEORL framework [5], an integration of symbolic planning [6] and hierarchical reinforcement learning [7]. Symbolic plans generated from a pre-defined symbolic formulation of a dynamic domain is used to guide reinforcement learning, and recently this approach is generalized to improve interpretability of deep reinforcement learning. In the setting of AutoML, generating machine learning pipelines is treated as a symbolic planning problem on an action description in action language $\mathcal{BC}[8]$ that contains actions such as preprocessing, featurizing, cross validation, training and prediction. The pipeline is sent to execution where each symbolic action by mapping to primitive actions in a Markov Decision Process [9] (MDP) space, which are ML pipeline components instantiated with random hyper-parameters, in order to learn the quality of the actions in the pipeline. The learning process is value iteration on R-learning [10], [11], where cross-validation accuracy of the pipeline is used as rewards. After the quality of the current pipeline is measured, an improved ML pipeline is generated thereafter using the learned values, and the interaction with learning continues, until no better pipeline can be found. This step is called model profiling. After that, a more systematic parameter sweeping is performed, i.e., model searching. This allows us to describe the pipeline steps in an intuitive representation and explore the program space more systematically and efficiently with the help of reinforcement learning.

In this paper, we demonstrate that Maana Metalearning provides a decent baseline on a variety of data sets, involving both binomial and multinomial classification tasks on various data types. Furthermore, when knowledge instance is filled into the pre-defined knowledge schema, the insights derived from Meta-learning process can be visualized as a knowledge graph, improving interpretability and facilitating knowledge sharing, sustaining as well as transferring to similar tasks. We show that by using an interactive process leveraging domain knowledge and user feedback to populate knowledge into a structured knowledge graph, in order to address the interpretable automated machine learning sought after by industrial application of data science.

II. RELATED WORK

In contrast with optimizing the selection of model parameters, the goal of the AutoML task is to optimize an entire machine learning *pipeline*. That is, starting from the raw data, it concerns itself with everything, including optimal selection of featurization, selection of algorithm, hyper-parameter selection as well as the cohesive collection of these as an ensemble. The most recent and most relevant approaches to the AutoML paradigm are Auto-WEKA and Auto-SKLEARN. Auto-WEKA [1] [12] call this the combined algorithm selection and hyperparameter optimization problem or CASH. This approach is formalized as a Bayesian optimization problem where it sequentially tests different pipelines based on the performance of the last using what is called a sequential model-based optimization (SMBO) formulation [13]. In combination with the algorithms available in the WEKA library[14], they provide a complete package targeted toward non-expert users, allowing them to build machine learning solutions without necessarily knowing the details required to do so. Auto-SKLEARN [2] approaches the AutoML task in much the same way by treating it as a Bayesian optimization problem. However, they claim that by giving a "warmstart" to the optimization procedure, the time to reach performant pipelines is significantly reduced. That is, they pre-select possible good configurations to begin the procedure. Thus their goal is to increase the efficiency of and reduce time to build. Additionally, instead of the WEKA library, they use the scikit-learn library [15]. Recent system Key-StoneML [16] uses technique similar to database query optimization to optimize machine learning pipelines end-to-end, where ML operator has a declarative logical representation. By comparison, our work has a different focus and scope. Instead of directly outputting the best machine learning pipeline and providing a one-to-one solution, we focus on an interactive process where data scientists use this service to explore their predefined search space and refine their decision. In this setting, Meta-learning provides "user-guided, machine assisted" automated search and facilitates encoding knowledge and decision making process and address the challenge of interpretability of data science solutions. The intepretability of automated machine learning and knowledge derived from the search algorithm is enabled leveraging PEORL framework [5], which is a combination of symbolic planning and reinforcement learning. Symbolic planning [6] generates possible sequences of actions to achieve a goal which are pre-defined and logic-based (e.g.

only certain data types are compatible with certain featurizers). Combined with R-Learning [10], feedback on actions taken is learned in order to generate new plans.

III. PRELIMINARIES

A. GraphQL and Maana Knowledge Platform

GraphQL is a unified layer for data access and manipulation. In a distributed system, it is located at the same layer like REST, SOAP, and XMLRPC, that means it is used as an abstraction layer to hide the database internals. A GraphQL schema consists of a hierarchical definition of types and the operations that can be applied on times, i.e., queries and mutations. GraphQLs type system is very expressive and supports features like inheritance, interfaces, lists, custom types, enumerated types. By default, every type is nullable, i.e. not every value specified in the type system or query has to be provided. Every GraphQL type system must specify a special root type called Query, which serves as the entry point for the querys validation and execution. One example of a GraphQL schema definition is shown as follows. It contains two types: Person that contains fields of name (the punctual ! denotes non-empty fields), age, a list of instances of books (denoted by brackets []), and a list of instances friends, and a type Book with fields title and a list of persons as authors. Furthermore, there are 3 queries that retrieve an instance of Person by name, an instance of book by title, and a list of books by applying a filter. There is also a mutation that adds a person by providing a name.

```
type Person{
    name : String!
    age : Integer
    books(favorite: Boolean) : [Book]
    friends : [Person]
}
type Book {
    title : String!
    authors : [Person]
}
type Query {
    person(name : String!) : Person
    book(title : String!) : Book
    books(filter : String!) : [Book]
}
type Mutation {
    addPerson(name:String!) : Boolean
}
```

Such schema provides an representational abstraction of operations and the data they manipulates, and connects the front-end query/mutation calls with the back-end implementation details.

Maana Knowledge Platform² is architected based on Graphql-based microservices where their type systems are connected with each other to become a Computational Knowledge Graph (CKG). Different from traditional semantic systems based on ontology and description logic [17], the CKG separates the conceptual modeling of data, the content of the data and the operations on the data. This separation enables a fluidity of modeling, allowing data from any source and in any format to be seamlessly integrated, modeled, searched, analyzed, operationalized and re-purposed. Each resulting model is a unique combination of three key components subject-matter expertise, relevant data from silos, and the right algorithm all of which are instrumental in optimizing operations and decision flows. Furthermore, the CKG is also dynamic, which means that it can represent conceptual and computational models. In addition, it can be used to perform complex transformations and calculations at interactive speeds, making it a game-changing technology for agile development of AI-driven knowledge applications.

B. PEORL Framework

PEORL [5] is a framework that integrates symbolic planning with reinforcement learning [7]. Using a symbolic formulation to capture high-level domain dynamics and planning with it, a symbolic plan is used to guide reinforcement learning to explore the domain, instead of performing random trial-and-error. Due to the fact that domain knowledge significantly reduces the search space, this approach accelerate learning and also improves the robustness and adaptability of symbolic plans for sequential decision making. One instantiation of such framework in [5] uses action language BC to formulate dynamic domain through a set of *causal* laws, i.e., preconditions and effects of actions and static relationships between properties (fluents) of a state. In particular, PEORL requires that causal laws formulating cumulative effect (plan quality) defined on a sequence of actions. For an action a executed at state s, such causal laws has the form

a causes
$$quality = C + Z$$
 if
 $s, \rho(s, a) = Z, quality = C.$

²https://www.Maana.io/knowledge-platform/

where ρ is a value that will be further updated by reinforcement learning. Reinforcement learning is achieved by R-Learning [10], [11], i.e., performing value iteration

$$R_{t+1}(s_t, a_t) \xleftarrow{\alpha_t} r_t - \rho_t(s_t) + \max_a R_t(s_{t+1}, a),$$

$$\rho_{t+1}(s_t) \xleftarrow{\beta_t} r_t + \max_a R_t(s_{t+1}, a) - \max_a R_t(s_t, a)$$
(1)

to approximate policy that achieves maximal long term average reward using R and gain reward using ρ .

At any time t, given an action description in BC and an initial state I and goal state G, PEORL uses an answer set solver such as CLINGO to generate a *plan* Π_t , i.e., a sequence of actions that transits state from I to G. After that, the action is sent to execution one by one, value iteration (1) is performed. After that, ρ values for all state s in plan Π are summed up to obtain the *quality of the plan*,

$$quality(\Pi_t) = \sum_{\langle s, a, s' \rangle} \rho(s)$$

and $\rho(s, a)$ for all ρ values for all transition $\langle s, a, s' \rangle$ are used to update the facts in action descriptions. Plan Π_{t+1} is generated that not only satisfies the goal condition G, but also has a plan quality greater than the quality(Π_t). This process terminates when plan cannot be further improved.

Meta-learning concerns on generating machine learning pipeline with proper hyper-parameter to meet an objective, such as accuracy. This problem can be formulated as an interplay between generating reasonable machine learning pipeline, viewed as a symbolic plan generated from a domain formulation for commonsense knowledge of data science, and evaluating machine learning pipeline, viewed as execution of actions and receiving rewards from the environment, derived from the objective. This approach allows to use interpretable, explicitly represented expert knowledge to delineate search space to look for proper pipeline along with their hyperparameters, and also allows user to change their specification for the search space in run time, leading to to an more interpretable and transparent meta-learning. The details of the algorithm will be described in Section IV-B.

IV. METHODOLOGY

A. Knowledge Schema for Data Science

We first show the knowledge schema defined to capture concepts and relationships in a data science solution. First we define a machine learning interface

```
interface MachineLearningModel {
    id: ID
    algorithm: MachineLearningAlgorithm
    features: [Feature]
    preprocessor: Preprocessor
    saved: Boolean
    accuracy: Float
    timeToLearnInSeconds: Float
    labels: [Label]
  }
```

where MachineLearningAlgorithm, Feature and Preprocessor are enumeration type, such as

```
enum MachineLearningAlgorithm {
  random_forest_classifier
  linear_scv_classifier
  gaussian_nb_classifier
  multinomial_nb_classifier
  logistic_classifier
  sgd_classifier
  gradient_boosting_classifier
}
```

The interface is implemented by every classifier that is defined as a type that includes an ID and all values for hyper-parameters, for instance

```
type LogisticClassifier
  implements MachineLearningModel{
  norm: String
  tolerance: Float
  C: Float
  balance: Boolean
  solver: String
  maxIterations: Int
}
```

In order to train a classifier, the training input consists of a training data specified by an URL or path. Field inputs consists of user-defined preference for applying featurizers to a column:

```
input FieldInput {
  name: String!
  type: FeatureType!
  featurizerName: [FeaturizerAlgorithm]
}
```

The user can also specify minimal accuracy required for search to stop based on a selection criteria (accuracy, F1, precision, recall), candidate models and candidate preprocessors. The full definition of training input type is

```
input TrainingInput {
  modelId: ID
  minimumAccuracy: Float
  targetName: String!
  dataInput: TrainingDataInput!
  fields: [FieldInput]
  folds: Int
  selectionCriteria: Metric
  candidateModels: [MachineLearningAlgorithm]
  candidatePreprocessors: [PreprocessorAlgorithm]
  modelProfilingEpisode: Int
  modelSearchEpisode: Int
}}
```

The mutation that triggers Meta-learning accepts a training input and outputs an instance of Machine-LearningModel.

```
trainClassifier(input: TrainingInput!):
    MachineLearningModel
```

After a machine learning model is trained, it can be used to classify new input data in JSON format:

classifyInstances(modelID:ID!,data:JSON!)

which will return instances of the type

[Label]

The schema defined as above can be viewed as taxonomies, or, structure of the data, that will be used to store the results generated during automated machine learning algorithm (Section IV-B). Encoding the knowledge this way enables the pipeline search process to be better understood, insights about deriving the optimal pipeline to be encoded and inference tasks on Meta-learning to be performed.

B. Automated Machine Learning

Automated machine learning algorithm is based on PEORL framework, where pipeline generation is viewed as a symbolic planning problem, and pipeline evaluation as reinforcement learning problem that the actions are performed on manipulating data and rewards are derived from cross validation scores. This approach significantly accelerates learning by incorporating domain knowledge to guide exploration, enables online injection of user feedback that changes pipeline search in a flexible and easy way, and interpretable learning in the sense that the learning is performed only on reasonable pipelines generated from a pre-defined symbolic knowledge.

1) Representing Domain Knowledge: We use action language \mathcal{BC} to represent dynamic domain of ML operations and translate the causal laws into corresponding answer set program (ASP). We first introduce three types of objects:

- Preprocessors, including
 - matrix decompositions: (truncatedSVD, pca,kernelPCA, fastICA),
 - kernel approximation: (rbfsampler, Nystroem),
 - feature selection: (selectkbest, selectpercentile),
 - scaling: (minmaxscaler, robustscaler, absscaler), and
 - no preprocessing (noop),
- Featurizers:

including two standard featurizers for text classification, i.e., CountVectorizor and TfidfVectorizer.

• Classifiers:

including logistic regression, Gaussian naive Bayes, linear SVM, random forest, multinomial naive Bayes and stochastic gradient descent.

We treat each operation in the pipeline as an action, with describing their causal laws accordingly. First of all, it includes facts about compatibility with sparse vectors, such as

acceptsparse(random_forest_classifier)

facts about operators and data type, such as

compatible(integer,std_scaler)...

and actions such as data import, train and predict. The actions related to configuration of machine learning pipelines are described as follows:

• Select featurizers for each column. The following rules describes the effects of initialize featurizer for each column, and after each column has one featurizer selected, the cumulative quality increments.

```
{initfeaturizer(F,Field,Y,k)}:-
feature(F),
has_attr(Field,Y,k),
compatible(Type,F),
has_type(Field,Type),
```

```
datatype(Y,train),
  not
    modeltrained(Y, k),
  not.
    featurizerinitialized(F,Field,Y,k).
featurizerinitialized(F,Field,Y,k):-
    initfeaturizer(F,Field,Y,k-1),
    feature(F).
cost(Q+R,k) :-
    featurizationcompleted(k),
    ro(R,k), cost(Q,k-1).
cost (Q+10, k) :-
    featurizationcompleted(k),
    \#count\{R:ro(R,k)\}=0, cost(Q,k-1).
featurizationcompleted(k):-
    #count{Field:featurizerinitialized(_,
    Field,__,k) }=X1,
    #count{
        Field:has_field(_,Field) }=X2,
        X1=X2.
```

• Select preprocessor:

```
{initpreprocessor(P,Y,k)}:-
    featurizationcompleted(k),
    preprocessor(P),
    not
      modeltrained(Y,k),
    datatype(Y,train),
    featurizationcompleted(k).
preprocessorinitialized(P,Y,k) :-
    initpreprocessor(P,Y,k-1),
    featurizationcompleted(k).
cost(Q+R,k) :-
    initpreprocessor(P,Y,k-1),
    ro(P,R,k-1),
    cost(0,k-1).
cost(Q+10,k) :- initpreprocessor(P,Y,k-1),
    #count{R:ro(P,R,k-1)}=0,
    cost(Q, k-1).
```

• Crossvalidate. If we have token and label from the data, we can cross validate the pipeline by choosing featurizers, preprocessor and a classifier, and the effect is the model being validated. If one of preprocessor and classifier does not accept sparse vector, it needs to be transformed into dense vector.

```
sparse :- has_type(X,text),
    #count{T:has_type(X1,T)}=1.
{crossvalidate(C,P,dense,T,k)} :-
    classifier(C),
    preprocessorinitialized(P,Y,k),
    has_attr(T,Y,k),
    not
        sparse,
    has_targetfield(data,T).
{crossvalidate(C,P,sparse,T,k)} :-
    classifier(C),
```

```
has_attr(T,Y,k),
    preprocessorinitialized(P,Y,k),
    acceptsparse(P),
    acceptsparse(C),
    sparse.
modelvalidated(C,P,S,T,k) :-
    datatype(Y,train),
    crossvalidate(C,P,S,T,k-1).
modelvalidated(T,k) :-
    datatype(Y,train),
    crossvalidate(C,P,S,T,k-1).
cost(Q+R,k) :-
    ro(P,C,R,k-1),
    cost(Q, k-1),
    crossvalidate(C,P,S,T,k-1).
cost(Q+10,k) :-
    crossvalidate(C,P,S,T,k-1),
    \#count {R:ro(P,C,R,k-1)}=0,
    cost(Q, k-1).
```

Besides causal laws described above, all fluents are declared inertial, and concurrent execution of actions are prohibited except for initfeaturizer.

Furthermore, to facilitate fast profiling, we use empirical assignment of featurizers to data types, unless they are overriden by the user. This capability is enabled leveraging the nonmonotonic reasoning capability of answer set programming. The default application of featurizers are: for categorical data type, apply one_hot, for flat data type, apply std_scaler, for integer type, apply min_max_scaler, for text, apply hashing_vectorizer (bag of words). One example of these rules is

```
:- initfeaturizer(F,Field,Y,k),
    has_type(Field,categorical),
    F!=one_hot
    #count{F1:use_featurizer(Field,F1)}=0.
```

2) Generation of Pipeline: The generation of pipeline is treated as a symbolic planning problem given the above formulation of the dynamic domain. The initial condition comes from two sources: (1) data schema and (2) configuration of pipeline search space. The data schema consists of the column name and its data type extracted from a data source (e.g., a CSV file in which each column has been prelabelled with their data type and one column is designated as classification target). For instance, the following ASP file is generated for Adult³ dataset, where field_salary is the classification target:

```
datatype(adult_data,train).
datatype(adult_test,test).
has_field(data,field_age).
has_type(field_age,integer)...
```

³https://archive.ics.uci.edu/ml/datasets/Adult

has_targetfield(adult_data, field_salary).

The configuration of pipeline search space comes from user specification on candidate featurizers, candidate preprocessors ad candidate models. This information is translated into ASP file as well. For example, the following file configure the pipeline search to be performed amoung the listed classifier, preprocessors and featurizers:

```
classifier(linear_svc_classifier)...
feature(one_hot)...
preprocessor(pca)...
```

Furthermore, user can override default application choices of featurizers by specifying their own preference. For instance, user wants to use robustscaler for column Age, then the following fact is appended to the ASP file:

use_featurizer(robust_scaler,field_age).

The planning goal to train a classifier is defined to be

:- not modeltrained(adult_data,k), query(k).
:- query(k),cost(Q,k), Q<=1.</pre>

Alternatively, given a test file, the goal can also be classifying the test data, with the first constraint replaced by

:- not has_attr(adult_test, field_salary,k).

Given the initial condition and a goal, plan can be generated by translating the action description above to ASP and run answer set solver CLINGO:

```
1: import_train (adult_data)
2: initfeaturizer (one_hot, field_sex,
    adult data)
  initfeaturizer (one hot, field race,
    adult data)
  initfeaturizer(one_hot, field_education,
    adult_data)
  initfeaturizer(one_hot,field_workclass,
    adult data)
  initfeaturizer(robust_scaler,field_age,
    adult data)
3:initpreprocessor(Nystroem, adult_data)
4:crossvalidate(gradient_boosting_classifier,
    nystroem,dense,field_salary)
5:train(gradient boosting classifier,
    nystroem, dense, field salary)
```

The above output is a plan that achieves the goal from the initial state. The machine learning pipeline is encoded into operations step by step, including initializing the featurizer in step 2, initializing the preprocessor in step 3, and picking up a classifier to perform cross validation in step 4. In practice, the plan request is sent from a front-end UI or a GraphQL query, where there are other hyperparameters that need to be specified, which will be described in Section V.

Currently we only allow one featurizer to be applied to a column. In the future, we will allow user to specify multiple featurizers to be applied to a column, to enable more flexible feature specification and increase the expressivity of search space of pipelines.

3) Pipeline Learning: The evaluation of pipeline is performed using the algorithm based on PEORL, shown in Algorithm 1. The algorithm accepts a set of candidate classifiers, a set of candidate preprocessors and user-specified application of featurizers to columns and a training dataset. The input parameter to the data also consists of model profiling episodes and cross validation folds. First of all, the initial state of planning problem (line 2) and a pipeline is generated (line 5). The action in the pipeline is executed through calling a library of methods that wraps SCIKIT-LEARN libraries, and for featurization and preprocessing, give reward -1 to promote shorter pipeline (line 11) and perform value iteration of Rlearning (line 12). For cross-validation action, picking up a random parameter for preprocessor, featurizers and classifiers (line 16) to assemble a pipeline (line 17) and perform cross validation (line 18). It involves converting the feature matrix to dense if specified. After that, deriving reward proportional to the average cross validation score (line 19) and update R and ρ values using R-Learning. After the whole pipeline is profiled, evaluating the pipeline quality (line 27), update planning goal (line 28) and write back ρ values into symbolic formulation to generate a new pipeline. When the pipeline cannot be further improved, return the optimal pipeline (line 6). In our application pipeline output takes the form of a serial pickle object.

4) Interactive Process of Meta-Learning: Meta-Learning is by its nature a long running job, especially with larger datasets. The PEORL algorithm applied to machine learning by itself does not scale well. Because of this we have incorporated two features with the intention of improving performance. First, before running the PEORL algorithm, we have a broad search phase were we test each classifier once. We then restrict the algorithm to only the best performing classifier and continue the search process.

Algorithm 1 Pipeline Profiling

```
Require: candidate classifiers \mathbb{C}, candidate preprocessors \mathbb{P}
     and user-specified featurizer-column application \mathbb{F},
     planning goal,
     G = (:- \text{ not modeltrained (idata)}, \emptyset), \text{ domain}
     representation D, profiling episodes uprofilingepisodes
     and cross-validation folds v.
 1: P_0 \Leftarrow \emptyset, \Pi \Leftarrow \emptyset
 2: generate initial state I from \mathbb{C}, \mathbb{P}, \mathbb{F}.
 3: while True do
 4:
        \Pi_{o} \Leftarrow \Pi
 5:
        solve planning problem
        \Pi \leftarrow \mathsf{CLINGO.} solve(I, G, D \cup P_t)
        if \Pi = \Pi_o then
 6:
 7:
            return \Pi_{\alpha}
        end if
 8:
 9:
        for action \langle s, a, s' \rangle \in \Pi do
            if a \in \{\text{initfeaturizer}(F, Col, Y),
10:
            iinit preprocessor(P, Col, Y) where
            F \in \mathbb{F}, P \in \mathbb{P}, 1Col is a column name and Y is the
            training dataset name then
11:
                ireward \leftarrow -1
                update R(a,s) and \rho_t^a(s) for action a
12:
13:
            end if
            if a \in \{1 crossvalidate(C, P, D, Col, Y)\} where
14:
            C \in \mathbb{C}, iCol is a column name and Y is the
            training dataset name then
15:
                for i < 1 profilingepisode do
                   instantiate C, P, F by random sampling their
16:
                   hyper-parameters.
17:
                   assemble pipeline using C, P, F.
                   perform v-fold cross validation using
18:
                    C, F, P.
19:
                   obtain ireward \propto icvscore.
20:
                   update R(a,s) and \rho_t^a(s) for action a
21:
                   i \leftarrow i + 1
22:
                end for
23:
            else
24:
                execute a
            end if
25:
        end for
26:
        quality(\Pi) \leftarrow \sum_{\langle s,a,s'\rangle \in \Pi} \rho^a(s) update planning goal
27:
28:
        G \Leftarrow (A, quality > quality(\Pi)).
        update facts P_t \leftarrow \{\rho(a) = z : \rho_t^a(s) = z\}.
29:
30: end while
```

- 1) Model Selection (Phase 1). For $\mathbb{C} = C$ for each classifier C, call Algorithm 1 using the chosen feature set, and $\mathbb{P} = \{noop\}$, recording the performance. Select classifier C_0 based on the predefined selection criteria (accuracy, F1, precision, recall).
- 2) **Pipeline Learning** (Phase 2). Call Algorithm 1 with $\mathbb{C} = \{C_0\}$, \mathbb{P} and \mathbb{F} being user specified featurizers and preprocessors, and generate optimal pipeline Π_1
- 3) **Parameter Sweeping.** (Phase 3). Perform grid search or random search for hyper parameter Π_1 and return the final pipeline Π_2 .

We also allow the user to gradually refine their preference during the process. When the user sees the results, they may inject their feedback by overriding any preset configurations above, at any time, and this information will be picked up by Meta-Learning search algorithm, and change its behavior towards user's feedback in the next episode of planning and learning. The user can remove or add possible algorithms to test, cancel the current pipeline, stop a phase with the current best classifier, or stop the entire process and use the best classifier found.

V. System Implementation

In Maana Knowledge Platform, CSV files can be uploaded and each column becomes a field and their types are automatically identified. The user can trigger Meta-learning service by submitting a query through GraphQL endpoint. The GraphQL input is used to generate part of the initial state for planning, and the Meta-learning service is triggered for pipeline search. Throughout the pipeline search process, the results are constantly written to the Maana Knowledge platform according to the knowledge schema. The service is implemented in Python with Graphene library to enable GraphQL server and endpoints. It is deployed using a Docker image along with other components of Maana Knowledge platform.

Additionally, another feature we use to improve performance is the parallelization of building models. Because the model profiling and model search episodes can be done in parallel, we use asynchronous approach, where multiple workers are launched and each perform their own parameter sampling and cross validation on the dataset, and the result is returned to the dispatcher to perform value iteration.

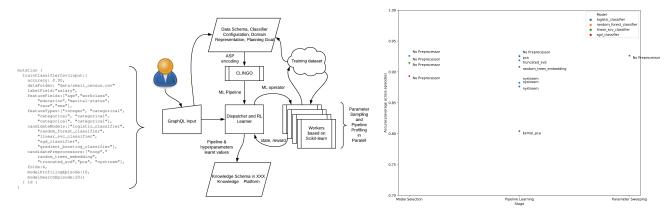
A. Example: Classify Spam Email

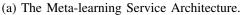
We show how the Meta-learning service perform on an example dataset obtained from UCI machine learning data repository: Spam message detaction⁴. The dataset contains 4601 data entries, 57 float and integer features to detect if a message is a spam or not.

After Meta-learning service is running, the user can load a CSV file into a workspace into Maana project. After that, the user launch the service through the GraphQL endpoint, where the user specifies feature fields and their related types, candidate classifiers (logistic regression, random forest, linear SVC, SGD classifier) and candidate preprocessors (noop, random trees embedding, truncated SVD, PCA, Nystroem, kernel PCA). It performs 10 folds cross validation, 10 episodes of model profiling and 20 episodes of model search.

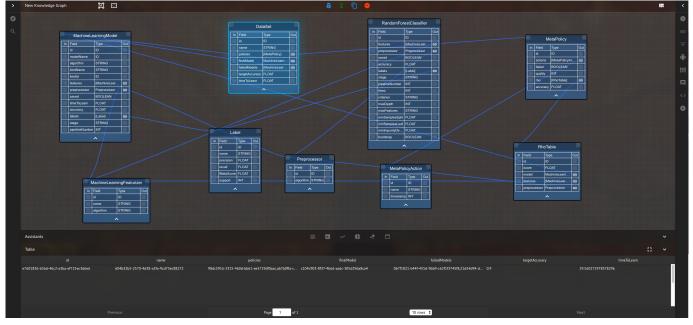
After the service is launched, it goes to the first phase, model selection. In this phase, it will not apply any preprocessors and only apply default featurizers to the column, and pick up 10 sets of random hyper parameters for each model and calculate the average cross validation accuracy. By the end of model selection (Phase 1), it stores the metric information into the knowledge graph, and is visualized in the first column of Fig. 1b. It shows that the most accurate model, based on cross validation results, is logistic regression. At this point, the user is notified that logistic regression is selected, based on predefined selection criteria. In Pipeline Learning (Phase 2), Meta-learning will try to find the best combination of preprocessors and featurizers using the selected classifier, following Algorithm 1. Since the user does not override any default selection of featurizers, one_hot_encoder is applied to categorical fields, and min_max_scaler is applied to integer fields. During this process, ASPbased planner generates pipelines using the selected classifier, and reinforcement learner evaluates the generated pipeline on the data, using reward derived from the cross validation accuracy. The pipeline is gradually improved till the point that it does not change. By the end of Phase 2, the performance of selecting different preprocessor with the classifier

⁴https://archive.ics.uci.edu/ml/datasets/Spambase





(b) Results of the three stages.



(c) The results in the Knowledge Graph.

Fig. 1: Meta-learning Service Overview

Dataset	Featurizer	Preprocessor	Classifier	CV accuracy
Reuters 50/50	hashing vectorizer	none	linear SVC	0.848
IMDB	hashing vectorizer	None	SGD classifier	0.879
Adult	one hot, min_max scaling	random trees embedding	logistic regression	0.8523
Spam detection	min_max scaling	none	logistic regression	0.927
Parkinsons detection	std_scaler	none	random forest	0.887
Abalone	std_scaler	Nystroem	random forest	0.552
Car	one hot	Nystroem	gradient boosting	0.938

TABLE I: Baseline Pipelines Learned on Datasets

is output in Fig. 1b. From the result, it shows not performing any preprocessor has the best performance used with logistic regression. Combined with the default featurizer, a pipeline of using min_max scaler for integer fields, one hot encoder for categorical field, random tree embedding for preprocessor and a logistic regression is learned. Finally, during parameter sweeping (Phase 3) hyperparameters are swept, leading to the final results in the third column. All of the intermediate search results are stored in the knowledge graph, shown as a snapshot in Fig. 1c. The upper part of the screen shots shows the knowledge schema organized as knowledge graph, and on clicking each of the schema node, data instance is shown in the lower part of the workspace.

During this process, based on the pre-defined candidate models, preprocessors and the profiling episodes, the system has evaluated 4 pipelines (each parameterized with 10 sets of hyper parameters) in model Selection process. During pipeline learning phase, the 8 pipelines based on selected classifier (logistic regression) and candidate preprocessors are further evaluated (with 10 hyper-parameter tested in a single learning episode) until the optimal pipeline converges. This process does not provide systematic pipeline optimization and search. Instead, it leverages the decision space pre-defined by the data scientist and perform quick profiling and provide evidence for the data scientist to further refine their decisions.

B. Evaluation on Datasets

We evaluate meta-learning services for classification tasks using default setting for featurizers. Our data set are obtained includes:

- Reuters 50/50 dataset⁵ contains of 2,500 texts (50 per author) for author identification.
- IDMB movie review dataset⁶ contains 25,000 movie reviews obtained from IMDB. The classification task is to predict a movie review is positive or negative.
- Adult dataset⁷ contains 48842 instances. Each instance has 14 fields, including age (integer), working class (categorical), education (categorical), capital gain (float), etc that consitute the feature space to predict one of the two classs: salary > 50k or <= 50k.
- Spam email detection⁸ contains 4601 data entries, 57 float and integer features to detect if a message is a spam or not.
- Parkinson's detection dataset ⁹ contains 197 instances, with 22 float features to detect if a person has Parkinson's disease or not based on vocal characteristics.
- Abalone dataset¹⁰ contains 4177 instances, 8 float and integer attributes to detect the sex of abalone.

• Car evaluation dataset¹¹ contains 1728 instances, 6 categorical data fields to make classification of purchasing decisions.

Detailed results are shown in Table I. The result shows that the Meta-learning service generates competitive baseline result for the data scientist to further work on.

VI. CONCLUSION AND FUTURE WORK

Meta-learning service provides a novel framework for machine learning pipeline search that is transparent, interpretable and interactive. It serves as a profiling tool for data scientist to use: by incorporating human knowledge, meta learning service performs efficient pipeline generation and profiling in the search space delineated by the data scientists, allowing feedback to be injected in the middle to alter search space and providing useful feedback for the data scientist to understand the best machine learning pipeline for the dataset of interest. While the Meta-learning service will by no means replace data scientist to finish data science project automatically, it can save a large amount of time for manual search and tuning. Currently it is deployed in Maana Knowledge Platform to facilitate data scientists to build machine learning solutions faster, with better insight and facilitate knowledge management and sharing across different projects.

This framework leaves several paths for improvement. Up until now we have only applied featurization to data based on what type it is. However, it is possible to perform some level of automated feature extraction and clean up of the data. It should be possible to use the knowledge gleaned from the meta-attributes to guide the algorithm as well. More advanced parameter optimization can also be applied.

REFERENCES

- C. Thornton, F. Hutter, H. H. Hoos, and K. Leyton-Brown, "Auto-WEKA: Combined selection and hyperparameter optimization of classification algorithms," in *Proc. of KDD-2013*, 2013, pp. 847–855.
- [2] M. Feurer, A. Klein, K. Eggensperger, J. Springenberg, M. Blum, and F. Hutter, "Efficient and robust automated machine learning," in *Advances in Neural Information Processing Systems*, 2015, pp. 2962–2970.

⁵https://archive.ics.uci.edu/ml/datasets/Reuter_50_50

⁶http://ai.stanford.edu/ amaas/data/sentiment/

⁷https://archive.ics.uci.edu/ml/datasets/Adult

⁸https://archive.ics.uci.edu/ml/datasets/Spambase

⁹https://archive.ics.uci.edu/ml/datasets/Parkinsons

¹⁰https://archive.ics.uci.edu/ml/datasets/Abalone

¹¹https://archive.ics.uci.edu/ml/datasets/Car+Evaluation

- [3] R. S. Olson, N. Bartley, R. J. Urbanowicz, and J. H. Moore, "Evaluation of a tree-based pipeline optimization tool for automating data science," in *Proceedings of the Genetic and Evolutionary Computation Conference 2016*. ACM, 2016, pp. 485–492.
- [4] R. T. Fielding and R. N. Taylor, Architectural styles and the design of network-based software architectures. University of California, Irvine Doctoral dissertation, 2000, vol. 7.
- [5] F. Yang, D. Lyu, B. Liu, and S. Gustafson, "Peorl: Integrating symbolic planning and hierarchical reinforcement learning for robust decision-making," in *International Joint Conference of Artificial Intelligence (IJCAI)*, 2018.
- [6] A. Cimatti, M. Pistore, and P. Traverso, "Automated planning," in *Handbook of Knowledge Representation*, F. van Harmelen, V. Lifschitz, and B. Porter, Eds. Elsevier, 2008.
- [7] R. Sutton and A. G. Barto, *Reinforcement Learning: An Introduction.* MIT Press, 1998.
- [8] J. Lee, V. Lifschitz, and F. Yang, "Action Language BC: A Preliminary Report," in International Joint Conference on Artificial Intelligence (IJCAI), 2013.
- [9] M. L. Puterman, *Markov Decision Processes*. New York, USA: Wiley Interscience, 1994.
- [10] A. Schwartz, "A reinforcement learning method for maximizing undiscounted rewards," in *Proc. 10th International Conf. on Machine Learning.* Morgan Kaufmann, San Francisco, CA, 1993.
- [11] S. Mahadevan, "Average reward reinforcement learning: Foun-

dations, algorithms, and empirical results," *Machine Learning*, vol. 22, pp. 159–195, 1996.

- [12] L. Kotthoff, C. Thornton, H. H. Hoos, F. Hutter, and K. Leyton-Brown, "Auto-weka 2.0: Automatic model selection and hyperparameter optimization in weka," *The Journal of Machine Learning Research*, vol. 18, no. 1, pp. 826–830, 2017.
- [13] F. Hutter, H. H. Hoos, and K. Leyton-Brown, "Sequential model-based optimization for general algorithm configuration," in *International Conference on Learning and Intelligent Optimization.* Springer, 2011, pp. 507–523.
- [14] F. Eibe, M. Hall, and I. Witten, "The weka workbench. online appendix for" data mining: Practical machine learning tools and techniques," *Morgan Kaufmann*, 2016.
- [15] F. Pedregosa, G. Varoquaux, A. Gramfort, V. Michel, B. Thirion, O. Grisel, M. Blondel, P. Prettenhofer, R. Weiss, V. Dubourg, J. Vanderplas, A. Passos, D. Cournapeau, M. Brucher, M. Perrot, and E. Duchesnay, "Scikit-learn: Machine learning in Python," *Journal of Machine Learning Research*, vol. 12, pp. 2825–2830, 2011.
- [16] E. R. Sparks, S. Venkataraman, T. Kaftan, M. J. Franklin, and B. Recht, "Keystoneml: Optimizing pipelines for large-scale advanced analytics," in *Data Engineering (ICDE), 2017 IEEE* 33rd International Conference on. IEEE, 2017, pp. 535–546.
- [17] F. Baader, D. Calvanese, D. McGuinness, P. Patel-Schneider, and D. Nardi, *The description logic handbook: Theory, implementation and applications*. Cambridge university press, 2003.