Measurement of CH₃D on Titan at Submillimeter Wavelengths

Authors: Alexander E. Thelen^{a,b,1}, C. A. Nixon^a, M. A. Cordiner^{a,b}, S. B. Charnley^a, P. G. J. Irwin^c, Z. Kisiel^d

^aNASA Goddard Space Flight Center, ^bCatholic University of America, ^cUniversity of Oxford, ^dPolish Academy of Sciences

(Received February 15, 2019; Revised March 27, 2019; Accepted April 16, 2019)

Abstract

We present the first radio/submillimeter detection of monodeuterated methane (CH₃D) in Titan's atmosphere, using archival data from of the Atacama Large Millimeter/submillimeter Array (ALMA). The $J_K = 2_1 - 1_1$ and $J_K = 2_0 - 1_0$ transitions at 465.235 and 465.250 GHz (~ 0.644 mm) were measured at significance levels of 4.6σ and 5.7σ , respectively. These two lines were modeled using the Non-linear optimal Estimator for MultivariatE spectral analySIS (NEMESIS) radiative transfer code to determine the disk-averaged CH₃D volume mixing ratio = 6.157×10^{-6} in Titan's stratosphere (at altitudes >130 km). By comparison with the CH₄ vertical abundance profile measured by *Cassini-Huygens* mass spectrometry, the resulting value for D/H in CH₄ is $(1.033 \pm 0.081) \times 10^{-4}$. This is consistent with previous ground-based and *in-situ* measurements from the *Cassini/Huygens* mission, though slightly lower than the average of the previous values. Additional CH₃D observations at higher spatial resolution will be required to determine a value truly comparable with the *Cassini-Huygens* CH₄ measurements, by measuring CH₃D with ALMA close to Titan's equator. In the post-*Cassini* era, spatially resolved observations of CH₃D with ALMA will enable the latitudinal distribution of methane to be determined, making this an important molecule for further studies.

1 Introduction

Methane (CH₄), one of the primary constituents of Titan's atmosphere, was first detected by Kuiper (1944) and has since been studied through myriad ground- and space-based observations. The photo- and ionic chemistry of CH₄ and Titan's most abundant atmospheric constituent, N₂, in the upper atmosphere are responsible for the large quantity of trace organic species discovered during the *Voyager-1* and *Cassini* eras, and are important for the formation of haze, clouds, and Titan's methane-based hydrological cycle. However, the source of Titan's atmospheric CH₄ reservoir is still unknown, as are the processes by which it may be replenished.

Titan's CH₄ volume mixing ratio was found to be 5.65×10^{-2} near the surface at the location of the *Huygens* landing site (~ 10° S) with the Gas Chromatograph Mass Spectrometer (GCMS), decreasing with altitude to the tropopause (~ 45 km); an average stratospheric value of 1.48×10^{-2} was measured between ~ 75 - 140 km (Niemann et al., 2010). This measurement is compatible with the initial determination of stratospheric CH₄ abundance derived from the 7.7 μ m ν_4 band of CH₄ by the *Cassini* Composite Infrared Spectrometer (CIRS), found to be $(1.6 \pm 0.5) \times 10^{-2}$ (Flasar et al., 2005). Subsequent observations of the CH₄ ν_4 band were used to probe Titan's atmospheric temperature with CIRS throughout the *Cassini* mission by holding the GCMS CH₄ profile as latitudinally invariant. However, studies with the Keck II Near Infrared Spectrometer

¹Corresponding author. (A. E. Thelen) Email address: alexander.e.thelen@nasa.gov.

(NIRSPEC) and the *Cassini* Visual and Infrared Mapping Spectrometer (VIMS) suggested possible variations in Titan's atmospheric CH₄ (Penteado and Griffith, 2010; Penteado et al., 2010). Through the combination of two separate CH₄ bands in focal planes 1 and 4 of *Cassini*/CIRS, Lellouch et al. (2014) found the CH₄ mole fraction to vary between $\sim 1 - 1.5\%$ in the lower stratosphere at 12 locations from 70° N - 80° S during Titan's northern winter ($\sim 2005 - 2010$). This roughly symmetric distribution of CH₄ may persist throughout a Titan year (~ 29.5 years), and presents important implications for photochemical and dynamical models of Titan's atmosphere.

Monodeuterated methane (CH₃D) was tentatively identified on Titan by Gillett (1975) in observations of the 8.6 μ m band with the Kitt Peak National Observatory (KPNO), and confirmed by Kim and Caldwell (1982) in combination with data from the Infrared Telescope Facility (IRTF) and the *Voyager-1* Infrared Radiometer Interferometer and Spectrometer (IRIS). Later observations with these facilities (Owen et al., 1986; de Bergh et al., 1988; Coustenis et al., 1989; Orton, 1992; Penteado et al., 2005), the *Infrared Space Observatory* (ISO; Coustenis et al., 2003), and through both components of the *Cassini-Huygens* mission (Coustenis et al., 2007; Bézard et al., 2007; Niemann et al., 2010; Abbas et al., 2010; Nixon et al., 2012) have further constrained Titan's atmospheric deuterium-to-hydrogen ratio (D/H). With an average value measured to be 1.36×10^{-4} during the *Cassini* era (see Nixon et al., 2012, and references therein), Titan is closer to Earth in terms of atmospheric deuterium enrichment than the giant planets, leading to possible constraints on the formation and sustainability of its atmosphere (Mousis et al., 2002b; Bézard et al., 2014, and references therein).

Due to the dependence on atmospheric temperature for many CH_4 observations in the IR, measurements of Titan's CH_3D abundance may provide a second method for determining possible CH_4 variations with latitude, while further constraints on Titan's D/H will help unravel the history of its formation (Mandt et al., 2009). Previous searches for CH_3D in the interstellar medium using sub-mm facilities were unsuccessful (Pickett et al., 1980; Womack et al., 1996), or provided a tenuous detection of the J = 1 - 0 transition (Sakai et al., 2012). However, the advent of the Atacama Large Millimeter/submillimeter Array (ALMA) and Titan's relatively large atmospheric CH_3D content provide a new method to study this molecule with high spatial and spectral resolution from the ground. Here, we detail the first definitive detection of CH_3D at sub-mm/radio wavelengths. Though these measurements were produced from short ALMA flux calibration observations of Titan and do not utilize the full capabilities of the array, they demonstrate the means by which to study Titan's CH_4 distribution and D/H in the post-*Cassini* era.

2 Observations

Titan is often observed as a flux calibration object for ALMA observations, resulting in many short (~ 157 s) observations of the moon from 2012 onward. As of 2015, ALMA Band 8 (~ 385 - 500 GHz) has been available for use, enabling a search for the $J_K = 2_1 - 1_1$ and $2_0 - 1_0$ and transitions of CH₃D at 465.235 and 465.250 GHz (~ 0.644 mm). The J = 1 - 0 and J = 3 - 2 transitions at 232.644 GHz (1.289 mm) and 697.690 - 697.781 GHz (~ 0.430 mm), respectively, may also be observable with ALMA in Bands 6 and 9. However, the former has a lower line strength than the J = 2 - 1 transitions, and was not detected in the dataset analyzed in Thelen et al. (2018) to model the nearby CO J = 2 - 1 transition at 230.538 GHz. As of the time of writing, the only 2 observations of Titan at frequencies covering the CH₃D J = 3 - 2 transitions were taken with the lowest frequency resolution usable with ALMA (31250 kHz), and thus the CH₃D lines were unresolved (if present). Similarly, observations containing the J = 2 - 1 frequencies use low spectral resolution settings or the Atacama Compact Array (ACA), with the exception of an observation on 2015 May 02 at UT

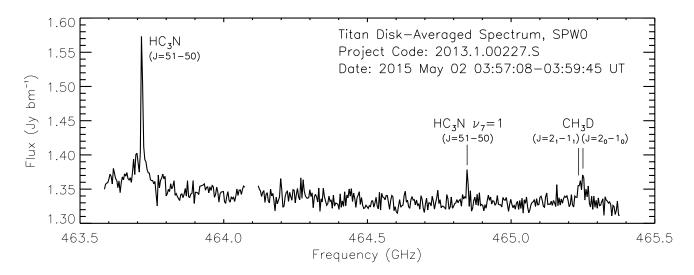


Figure 1: The complete disk-averaged spectrum of Titan from ALMA observations on 2015 May 02. The spectrum also includes two HC₃N lines ($\nu = 0$ and $\nu_7 = 1$) in addition to the two CH₃D J=2-1 transitions at 465.235 and 465.250 GHz. Flux at 464.1 GHz has been flagged (removed) during the ALMA data reduction process due to terrestrial O₃ absorption.

03:57:08, for ALMA Project Code #2013.1.00227.S (where Titan was used for flux calibration). We detected both J = 2 - 1 transitions of CH₃D at 4.6 σ and 5.7 σ in these data from May 2015, shown in Fig. 1. Despite the somewhat coarse spectral resolution inherent to these data (3904 kHz), we resolve both spectral lines of CH₃D, which are unresolved in additional archival data at 15625 kHz resolution. The analogous J = 2 - 1 transitions of the ¹³C-substituted form of CH₃D at 464.838 and 464.854 GHz (directly abutting the HC₃N $\nu_7 = 1$ line, Fig. 1) were not detected in these data, despite the previous detection of this molecule in the IR (Bézard et al., 2007).

We followed the methodology described in previous works utilizing ALMA flux calibration data of Titan (e.g. Cordiner et al., 2014; Lai et al., 2017; Thelen et al., 2018; Thelen et al., 2019) to obtain disk-averaged spectra and calibrated image cubes. Using the Common Astronomy Software Applications (CASA) package version 5.1.2, we re-ran the ALMA data calibration scripts available with raw data from the ALMA Science Archive² to ensure that spectral lines in Titan's atmosphere are not flagged (such as HC₃N and CO), and to include the updated flux model for Titan (see ALMA Memo $\#594^3$). Imaging was completed using the Hogböm clean algorithm with a pixel size $= 0.1 \times 0.1''$ and a flux threshold of 10 mJy – roughly twice the noise level. The beam full width at half maximum (FWHM) = $0.767 \times 0.491''$ for this observation, which is comparable to Titan's angular size on the sky ($\sim 0.7 - 1.0''$, depending on distance and the inclusion of Titan's substantial atmosphere). Integrated flux maps of the CH₃D lines and both nearby HC₃N transitions are shown in Fig. 2. Due to the relatively low signal-to-noise ratio of the CH₃D and HC₃N $\nu_7 = 1$ lines in this observation and the large beam size compared to Titan's disk, these data are unsuitable for nuanced interpretation of latitudinal variations in Titan's atmosphere. Despite this, the spatial distribution of both HC_3N maps are consistent with contemporaneous datasets analyzed by Cordiner et al. (2017) and Thelen et al. (2019), and the discrepancies in flux found between $\nu = 0$ and vibrationally excited HC_3N lines discussed in Cordiner et al. (2018).

²http://almascience.nrao.edu

³http://library.nrao.edu/public/memos/alma/main/memo594.pdf

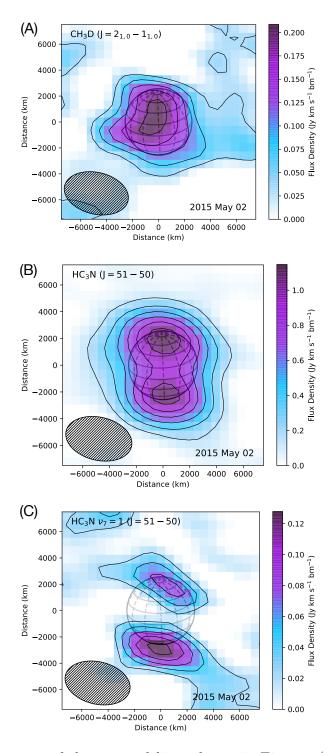


Figure 2: Integrated flux maps of the spectral lines shown in Fig. 1: (A) both CH₃D transitions, (B) the ground state ($\nu = 0$) HC₃N J = 51 - 50 transition, and (C) the corresponding vibrationally excited ($\nu_7 = 1$) HC₃N transition. Contour levels are 1 σ for images (A) and (C), and 3 σ in image (B). The ALMA clean beam FWHM and orientation are shown as a hatched ellipse. Titan's surface longitude and latitude lines are shown in dashed and solid gray lines in increments of 30° and 22.5°, respectively.

3 Radiative Transfer Modeling

We extracted a disk-averaged spectrum of Titan by defining a mask of pixels containing at least 90%of Titan's continuum flux, as in Lai et al. (2017). Using the method in previous studies (e.g. Molter et al., 2016; Thelen et al., 2018) to extract flux from within $2 \times$ the ALMA PSF resulted in a dilution of the disk-averaged CH_3D lines in these data. The resulting spectrum is shown in Fig. 1. We then converted the disk-averaged flux density into radiance units (nW cm⁻² sr⁻¹ / cm⁻¹) as described in Appendix A of Teanby et al. (2013) using 24 line of sight emission angles to model the flux from the full disk of Titan and the atmosphere up to 1200 km above the surface. The array of field-of-view averaging points increases in density towards the limb of Titan to account for limb brightening, similar to previous disk-averaged models of Titan's atmosphere in the sub-mm (Teanby et al., 2013; Thelen et al., 2018). Although additional emission angles may be required to accurately model higher spatial resolution data (e.g. Thelen et al., 2019), summing over 24 annuli was sufficient to model the disk-averaged radiance from these data. Radiances were converted using Titan's distance of 9.038 AU. The sub-observer latitude was 24.55° and the Doppler shift was -7.5 km s⁻¹; these values were obtained from the JPL Horizons ephemerides generator⁴. We then generated initial radiative transfer models using the Non-linear optimal Estimator for MultivariatE spectral analySIS (NEMESIS) software package (Irwin et al., 2008) to determine any offsets in the continuum level.

Titan's continuum was modeled using collisionally-induced absorption from CH₄, H₂, and N₂ pairs (including isotopes), with coefficients from Borysow and Frommhold (1986a), Borysow and Frommhold (1986b), Borysow and Frommhold (1986c), Borysow and Frommhold (1987), and Borysow (1991); and Borysow and Tang (1993). As Titan's continuum in the sub-mm is largely dependent on the tropopause temperature, we constructed a disk-averaged temperature profile using contemporaneous ALMA measurements from Thelen et al. (2018) in the stratosphere and above, and an interpolation of tropospheric temperatures found using data from the *Huygens* Atmospheric Structure Instrument (HASI; Fulchignoni et al., 2005) and those obtained through *Cassini* radio occultations (Schinder et al., 2012). This resulted in a small (<5% of the initial radiance), constant offset between the data and model, rectified by multiplying the data by a factor of 1.047. This scaling factor is consistent with previous studies using ALMA flux calibration data (see Thelen et al., 2019, and references therein), and is due to minor discrepancies between our Titan model and the one used in the CASA reduction package for ALMA data (discussed further in Thelen et al., 2018).

To obtain an accurate radiative transfer model of the CH_3D lines emitted in Titan's atmosphere, we ran NEMESIS in line-by-line mode over a small spectral range, shown in Fig. 3. CH_3D spectral line and partition function parameters were obtained from the Cologne Database for Molecular Spectroscopy (CDMS; Müller et al., 2001; Womack et al., 1996; Bray et al., 2017). Line broadening and temperature dependence coefficients were obtained from the HITRAN 2012 database (Rothman et al., 2013). Our NEMESIS model also consists of nearby species that may influence the CH_3D line shape and nearby continuum, and an appropriate temperature-pressure profile for Titan during northern summer. We thus include N_2 and CH_4 vertical abundance profiles from Niemann et al. (2010) and Teanby et al. (2013); CO with a constant volume mixing ratio of 50 ppm (see Serigano et al., 2016, and references therein); HC_3N , using the 2015 disk-averaged abundance profile found in Thelen et al. (2019). Though nearby emission lines of C_2H_3CN and C_2H_5CN do not strongly affect the line shape of the CH_3D lines and are undetected in the modeled spectral range of these data, these species were included for completeness using abundance profiles from Lai et al. (2017). The vertical temperature and abundance profiles included in our model are shown in Fig. 4.

Due to the somewhat coarse spectral resolution settings of this observation and the relatively low

⁴https://ssd.jpl.nasa.gov/horizons.cgi

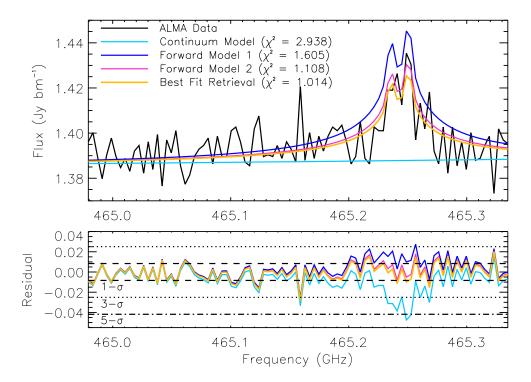


Figure 3: (*Top*) Disk-averaged ALMA data (black) with NEMESIS radiative transfer models of: Titan's continuum (teal); CH₃D spectra corresponding to the D/H ratios found by Nixon et al. (2012) and Coustenis et al. (2007) (blue and magenta, respectively); the best-fit spectrum found by scaling the *a priori* CH₃D profiles by NEMESIS (gold). Discrepancies between the flux scale here and in Fig. 1 are due to the implementation of a scaling factor during modeling. The spectral feature at ~465.16 GHz appears to be a noise spike, as it does not correspond to any other minor species used in our models of Titan's atmosphere. (*Bottom*): Residual spectra (model-data) for the models in the top panel. ± 1 , 3, and 5σ thresholds are shown in dashed, dotted, and dash-dot lines, respectively.

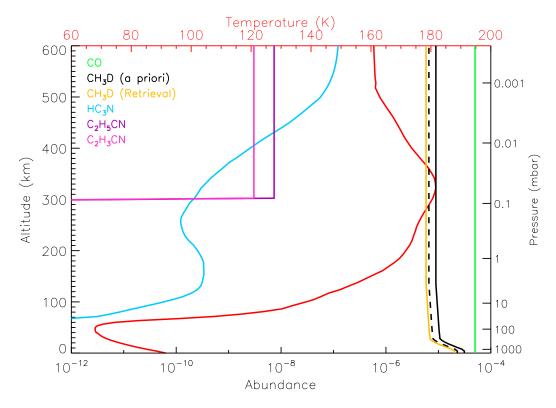


Figure 4: Atmosphere profiles used in our NEMESIS radiative transfer model: CO (green); HC₃N (teal, from Thelen et al., 2019); C₂H₃CN and C₂H₅CN (pink and purple, respectively) from Lai et al. (2017); temperature (red) from Thelen et al. (2018). The CH₃D profiles used as *a priori* inputs are shown in black, corresponding to the D/H ratios from Nixon et al. (2012) (solid line) and Coustenis et al. (2007) (dashed line). Our best-fit model is shown in gold, corresponding to a D/H = 1.033×10^{-4} .

signal-to-noise ratio of both CH_3D lines (compared to the nearby HC_3N line, for example), we opted to find a best-fit spectrum using a simple scaling model (i.e. a constant multiplicative factor) of an a priori CH₃D profile. All other modeling parameters, primarily the temperature and additional gas abundance profiles, were held constant, and the CH₃D profile was set to retain the initial shape of the a priori input (that is, NEMESIS did not retrieve a continuous vertical profile). Our initial CH₃D profiles were found by multiplying in situ CH_4 data obtained with the Huygens probe (Niemann et al., 2010) by various D/H ratios. These include measurements made during the Cassini era from previous ground-based studies (Penteado et al., 2005; de Bergh et al., 2012), the Huygens GCMS (Niemann et al., 2010), and with Cassini/CIRS (Coustenis et al., 2007; Bézard et al., 2007; Abbas et al., 2010; Nixon et al., 2012), and cover a range of D/H ratios from $(1.13 - 1.59) \times 10^{-4}$. Spectral models using the D/H ratios = 1.17×10^{-4} and 1.59×10^{-4} from Coustenis et al. (2007) and Nixon et al. (2012), respectively, are shown in Fig. 3 (magenta and blue spectra); the corresponding CH_3D abundance profiles are shown in Fig. 4 (black lines). Models using all a priori abundance profiles converge on a single best-fit spectrum shown in Fig. 3 (gold), with scaling factors producing a common CH_3D profile shown in Fig. 4 (gold line). Our retrievals were most sensitive between $\sim 100 - 200$ km, where we find the CH₃D abundance to decrease from $(6.455 - 6.157) \times 10^{-6}$.

4 Discussion and Conclusions

Using archival ALMA flux calibration data of Titan from 2015, we have produced the first definitive detection of CH₃D in the sub-mm. While integrated flux maps of the ground ($\nu = 0$) and vibrationally excited ($\nu_7 = 1$) HC₃N transitions produced from the same image cube (Fig. 2B, C) show spatial distributions consistent with previous studies of Titan with ALMA (Cordiner et al., 2017; Cordiner et al., 2018; Thelen et al., 2019), the integrated flux map of CH₃D (Fig. 2A) shows a lack of significant variation between the poles (less than ~ 30%). Though this is consistent with a constant CH₃D profile (and that of its parent molecule, CH₄) with latitude, the low spatial resolution and S/N of the CH₃D lines prohibit the interpretation of possible latitudinal variations seen in the higher resolution data acquired with *Cassini*/VIMS and CIRS (Penteado et al., 2010; Lellouch et al., 2014). We thus measured the disk-averaged abundance of CH₃D using the NEMESIS radiative transfer code to be a constant value = 6.157×10^{-6} above ~ 130 km, where our measurements are most sensitive. When taken with the CH₄ profile found by the *Huygens* GCMS (Niemann et al., 2010), our CH₃D abundance yields a D/H = $(1.033 \pm 0.081) \times 10^{-4}$.

The D/H ratio found above is within the errors of previous measurements from ISO, IRTF, KPNO, and the Cassini-Huygens mission (Coustenis et al., 2003; Penteado et al., 2005; Coustenis et al., 2007; Niemann et al., 2010; de Bergh et al., 2012), though generally lower than the average of measurements made during the Cassini era $(1.36 \times 10^{-4}; Nixon et al., 2012)$, and from Voyager-1 $(1.5 \times 10^{-4}; \text{Coustenis et al., 1989})$. The addition of our measurement results in a new weighted mean $D/H = (1.203^{+0.057}_{-0.054}) \times 10^{-4}$ for observations made during the *Cassini/Huygens* mission, or utilizing GCMS results. The error bars on our measurement are relative, and only reflect the retrieval errors of our best-fit synthetic CH₃D spectrum. As we cannot simultaneously detect CH₄ with ALMA, any D/H measurements rely on previous data obtained in the IR by ISO, Voyager-1, Cassini, various ground-based facilities, or *in situ* data from the *Huygens* probe. As the GCMS abundance profile of CH_4 was determined at the probe's landing site (~ 10° S), disk-averaged measurements of Titan with ALMA may not yield a completely comparable D/H to previous, self-consistent measurements with the Cassini-Huygens mission. As shown during the Voyager-1 mission and with the ISO (Coustenis et al., 1989; Coustenis et al., 2003), the measurement of Titan's D/H ratio is often not straightforward without a well constrained measurement of CH_4 . These early results were determined using CH_4 abundances = 1.8–1.9%, which would significantly lower our D/H measurement (~ 8.1×10^{-5}) if used instead of the Huygens/GCMS results. Further, as there is only one dataset on the ALMA archive (at the time of writing) with the spectral settings and resolution capable of resolving both J = 2 - 1 transitions of CH₃D, we were unable to stack measurement sets to produce a higher S/N detection.

As such, the D/H value we report should be taken with caution, as there are many potential sources of error that are difficult to quantify in relatively low spatial resolution ALMA data – including variations in temperature and CH₄ abundance with latitude. However, despite our relatively low disk-averaged value of D/H compared to *Cassini-Huygens* measurements, it remains larger than the D/H values derived from CH₄ abundances for Jupiter $(2.2 \times 10^{-5}, \text{Lellouch et al., 2001})$ and Saturn $(1.6 \times 10^{-5}, \text{Fletcher et al., 2009})$ by almost an order of magnitude and is more in line with terrestrial D/H measurements in Earth's oceans (D/H for Vienna Standard Mean Ocean Water is ~ 1.56×10^{-4} ; see, e.g. Alexander et al., 2012). Thus, our measurement is consistent with previous observations and models that indicate Titan's CH₄ reservoir did not evolve from a Saturnian D/H value (e.g. through photochemistry or serpentinization reactions within Titan's interior; Cordier et al., 2008; Mousis et al., 2009). Instead, Titan was possibly formed from an aggregate of planetesimals that were initially enriched in deuterium from interstellar CH₄. The isotopic exchange between infalling gas phase CH₄ and H₂ in the solar nebula eventually resulted in an enhanced D/H value, which was then preserved as CH_4 condensed or was trapped within water-ice clathrates in the Saturnian subnebula (Mousis et al., 2002a; Mousis et al., 2002b). Titan's D/H value was then modified through photochemistry, diffusion, atmospheric escape, and the outgassing of CH_4 from the interior (Cordier et al., 2008; Mandt et al., 2009), finally resulting in near an order of magnitude greater deuterium enrichment compared to Saturn as we find here.

Despite the uncertainties of our D/H measurement, the detection of CH₃D in the sub-mm allows for independent observations of the spatial variation in atmospheric CH₄ without the large dependence on simultaneous temperature measurements (as are required in many IR observations). As noted above, the lack of ALMA flux calibration observations covering the J = 2 - 1 and the adjacent transitions of CH₃D presents a need for targeted study of Titan with longer integration times and adequate spectral resolution. With ALMA's high spatial resolution capabilities, further studies of CH₃D may enable mapping of CH₄ down to 100's of km allowing for a follow-up to the study by Lellouch et al. (2014); higher S/N data will also result in CH₃D abundance measurements from a larger range of altitudes. Finally, measuring Titan's CH₃D abundance near the equator allows for a more constrained D/H when determined using data from the *Huygens* probe.

5 Acknowledgments

AET and MAC were funded by the National Science Foundation Grant #AST-1616306. CAN and MAC received funding from NASA's Solar System Observations Program. CAN was supported by the NASA Astrobiology Institute. PGJI acknowledges the support of the UK Science and Technology Facilities Council.

This paper makes use of the following ALMA data: ADS/JAO.ALMA#2013.1.00227.S, 2013.1.01010.S, and 2012.1.00688.S. ALMA is a partnership of ESO (representing its member states), NSF (USA) and NINS (Japan), together with NRC (Canada) and NSC and ASIAA (Taiwan) and KASI (Republic of Korea), in cooperation with the Republic of Chile. The Joint ALMA Observatory is operated by ESO, AUI/NRAO and NAOJ. The National Radio Astronomy Observatory is a facility of the National Science Foundation operated under cooperative agreement by Associated Universities, Inc.

References

- Abbas, MM et al. (2010). "D/H ratio of Titan from observations of the Cassini/Composite Infrared Spectrometer". In: ApJ 708.1, p. 342.
- Alexander, C. M. O., Bowden, R., Fogel, M. L., Howard, K. T., Herd, C. D. K., and Nittler, L. R. (2012). "The Provenances of Asteroids, and Their Contributions to the Volatile Inventories of the Terrestrial Planets". In: Science 337, p. 721. DOI: 10.1126/science.1223474.
- Bézard, B., Yelle, R., and Nixon, C. A. (2014). "The Composition of Titan's atmosphere". In: *Titan.* Cambridge, UK: Cambridge University Press, p. 158.
- Bézard, Bruno, Nixon, Conor A, Kleiner, Isabelle, and Jennings, Donald E (2007). "Detection of ¹³CH₃D on Titan". In: *Icarus* 191.1, pp. 397–400.
- Borysow, A. (1991). "Modeling of collision-induced infrared absorption spectra of H₂-H₂ pairs in the fundamental band at temperatures from 20 to 300 K". In: *Icarus* 92, pp. 273–279.
- Borysow, A. and Frommhold, L. (1986a). "Collision-induced rototranslational absorption spectra of N₂-N₂ pairs for temperatures from 50 to 300 K". In: ApJ 311, pp. 1043–1057.
- (1986b). "Theoretical collision-induced rototranslational absorption spectra for modeling Titan's atmosphere: H_2 - N_2 pairs". In: ApJ 303, pp. 495–510.

- Borysow, A. and Frommhold, L. (1986c). "Theoretical collision-induced rototranslational absorption spectra for the outer planets: H₂-CH₄ pairs". In: *ApJ* 304, pp. 849–865.
- (1987). "Collision-induced rototranslational absorption spectra of CH_4 - CH_4 pairs at temperatures from 50 to 300 K". In: ApJ 318, pp. 940–943.
- Borysow, A. and Tang, C. (1993). "Far infrared CIA spectra of N₂-CH₄ pairs for modeling of Titan's atmosphere". In: *Icarus* 105, pp. 175–183.
- Bray, C., Cuisset, A., Hindle, F., Bocquet, R., Mouret, G., and Drouin, B. J. (2017). "CH₃D photomixing spectroscopy up to 2.5 THz: New set of rotational and dipole parameters, first THz self-broadening measurements". In: JQSRT 189, pp. 198–205. DOI: 10.1016/j.jqsrt.2016. 11.011.
- Cordier, D., Mousis, O., Lunine, J. I., Moudens, A., and Vuitton, V. (2008). "Photochemical Enrichment of Deuterium in Titan's Atmosphere: New Insights from Cassini-Huygens". In: ApJL 689, p. L61. DOI: 10.1086/595677.
- Cordiner, M. A. et al. (2014). "ALMA measurements of the HNC and HC_3N distributions in Titan's atmosphere". In: ApJ 795, pp. L30–L35.
- Cordiner, M. A. et al. (2017). "ALMA observations of Titan's atmospheric chemistry and seasonal variation". In: IAU Symposium: Astrochemistry VII - Through the Cosmos from Galaxies to Planets. Vol. 13. Cambridge University Press, pp. 95–102.
- Cordiner, M. A., Nixon, C. A., Charnley, S. B., Teanby, N. A., Kisiel, Z., and Vuitton, V. (2018). "Interferometric imaging of Titan's HC₃N, H¹³CCCN and HCCC¹⁵N". In: ApJ 859, p. L15. DOI: 10.3847/2041-8213/aac38d.
- Coustenis, A, Bézard, B, and Gautier, D (1989). "Titan's atmosphere from Voyager infrared observations: II. The CH₃D abundance and DH ratio from the 900–1200 cm⁻¹ spectral region". In: *Icarus* 82.1, pp. 67–80.
- Coustenis, A. et al. (2003). "Titan's atmosphere from ISO mid-infrared spectroscopy". In: *Icarus* 161, pp. 383–403. DOI: 10.1016/S0019-1035(02)00028-3.
- Coustenis, A. et al. (2007). "The composition of Titan's stratosphere from Cassini/CIRS mid-infrared spectra". In: *Icarus* 189, pp. 35–62. DOI: 10.1016/j.icarus.2006.12.022.
- de Bergh, C. et al. (2012). "Applications of a new set of methane line parameters to the modeling of Titan's spectrum in the 1.58μm window". In: *Planet. Space Sci.* 61, pp. 85–98.
- Flasar, F. M. et al. (2005). "Titan's atmospheric temperatures, winds, and composition". In: *Science* 308, pp. 975–978.
- Fletcher, L. N., Orton, G. S., Teanby, N. A., Irwin, P. G. J., and Bjoraker, G. L. (2009). "Methane and its isotopologues on Saturn from Cassini/CIRS observations". In: *Icarus* 199, pp. 351–367. DOI: 10.1016/j.icarus.2008.09.019.
- Fulchignoni, M. et al. (2005). "In situ measurements of the physical characteristics of Titan's environment". In: Nature 438, pp. 785–791.
- Gillett, F. C. (1975). "Further observations of the 8-13 micron spectrum of Titan". In: ApJL 201, pp. L41–L43. DOI: 10.1086/181937.
- Irwin, P. G. J. et al. (2008). "The NEMESIS planetary atmosphere radiative transfer and retrieval tool". In: J. Quant. Spec. Radiat. Transf. 109, pp. 1136–1150.
- Kim, Sang J and Caldwell, John (1982). "The abundance of CH_3D in the atmosphere of Titan, derived from 8-to 14- μ m thermal emission". In: *Icarus* 52.3, pp. 473–482.
- Kuiper, G. P. (1944). "Titan: a Satellite with an Atmosphere." In: *ApJ* 100, p. 378. DOI: 10.1086/144679.
- Lai, J. C.-Y. et al. (2017). "Mapping Vinyl Cyanide and Other Nitriles in Titan's Atmosphere Using ALMA". In: *AJ* 154, p. 206. DOI: 10.3847/1538-3881/aa8eef.

- Lellouch, E., Bézard, B., Fouchet, T., Feuchtgruber, H., Encrenaz, T., and de Graauw, T. (2001). "The deuterium abundance in Jupiter and Saturn from ISO-SWS observations". In: A&A 370, pp. 610–622. DOI: 10.1051/0004-6361:20010259.
- Lellouch, E. et al. (2014). "The distribution of methane in Titan's stratosphere from Cassini/CIRS observations". In: *Icarus* 231, pp. 323–337. DOI: 10.1016/j.icarus.2013.12.016.
- de Bergh, C, Lutz, BL, Owen, T, and Chauville, J (1988). "Monodeuterated methane in the outer solar system. III-Its abundance of Titan". In: *ApJ* 329, pp. 951–955.
- Mandt, K. E. et al. (2009). "Isotopic evolution of the major constituents of Titan's atmosphere based on Cassini data". In: *P&SS* 57, pp. 1917–1930. DOI: 10.1016/j.pss.2009.06.005.
- Molter, E. M. et al. (2016). "ALMA observations of HCN and its isotopologues on Titan". In: AJ 152 (42), pp. 1–7.
- Mousis, O., Gautier, D., and Bockelée-Morvan, D. (2002a). "An Evolutionary Turbulent Model of Saturn's Subnebula: Implications for the Origin of the Atmosphere of Titan". In: *Icarus* 156, pp. 162–175. DOI: 10.1006/icar.2001.6782.
- Mousis, O., Gautier, D., and Coustenis, A. (2002b). "The D/H Ratio in Methane in Titan: Origin and History". In: *Icarus* 159, pp. 156–165. DOI: 10.1006/icar.2002.6930.
- Mousis, O. et al. (2009). "A primordial origin for the atmospheric methane of Saturn's moon Titan". In: *Icarus* 204, pp. 749–751. DOI: 10.1016/j.icarus.2009.07.040.
- Müller, H. S. P., Thorwirth, S., Roth, D. A., and Winnewisser, G. (2001). "The Cologne Database for Molecular Spectroscopy, CDMS". In: A&A 370, pp. L49–L52.
- Niemann, H. B. et al. (2010). "Composition of Titan's lower atmosphere and simple surface volatiles as measured by the Cassini-Huygens probe gas chromatograph mass spectrometer experiment". In: JGR 115 (E12006). DOI: 10.1029/2010JE003659.
- Nixon, C. A. et al. (2012). "Isotopic ratios in Titan's methane: measurements and modeling". In: ApJ 749 (159), pp. 1–15.
- Orton, G. (1992). "Ground-based observations of Titan's thermal spectrum". In: Symposium on *Titan*. Ed. by B. Kaldeich. Vol. 338. ESA Special Publication.
- Owen, T., Lutz, B. L., and de Bergh, C. (1986). "Deuterium in the outer solar system Evidence for two distinct reservoirs". In: *Nature* 320, pp. 244–246. DOI: 10.1038/320244a0.
- Penteado, P. F. and Griffith, C. A. (2010). "Ground-based measurements of the methane distribution on Titan". In: *Icarus* 206, pp. 345–351. DOI: 10.1016/j.icarus.2009.08.022.
- Penteado, P. F. et al. (2010). "Latitudinal variations in Titan's methane and haze from Cassini VIMS observations". In: *Icarus* 206, pp. 352–365. DOI: 10.1016/j.icarus.2009.11.003.
- Penteado, PF, Griffith, CA, Greathouse, TK, and de Bergh, C (2005). "Measurements of CH_3D and CH_4 in Titan from infrared spectroscopy". In: ApJ 629.1, p. L53.
- Pickett, H. M., Cohen, E. A., and Phillips, T. G. (1980). "Deuterated methane Laboratory rotational spectrum and upper limits for its abundance in OMC-1". In: ApJ 236, p. L43. DOI: 10.1086/ 183195.
- Rothman, L. S. et al. (2013). "The HITRAN2012 molecular spectroscopic database". In: J. Quant. Spec. Radiat. Transf. 130, pp. 4–50.
- Sakai, N., Shirley, Y. L., Sakai, T., Hirota, T., Watanabe, Y., and Yamamoto, S. (2012). "Tentative Detection of Deuterated Methane toward the Low-mass Protostar IRAS 04368+2557 in L1527". In: ApJ 758, L4, p. L4. DOI: 10.1088/2041-8205/758/1/L4.
- Schinder, P. J. et al. (2012). "The structure of Titan's atmosphere from Cassini radio occultations: occultations from the Prime and Equinox missions". In: *Icarus* 221, pp. 1020–1031.
- Serigano, J., Nixon, C. A., Cordiner, M. A., Irwin, P. G. J., Teanby, N. A., Charnley, S. B., and Lindberg, J. E. (2016). "Isotopic ratios of carbon and oxygen in Titan's CO using ALMA". In: *ApJ* 821, pp. L8–L13.

- Teanby, N. A. et al. (2013). "Constraints on Titan's middle atmosphere ammonia abundance from Herschel/SPIRE sub-millimetre spectra". In: *Planet. Space Sci.* 75, pp. 136–147.
- Thelen, A. E. et al. (2018). "Spatial variations in Titan's atmospheric temperature: ALMA and Cassini comparisons from 2012 to 2015". In: *Icarus* 307, pp. 380–390. DOI: 10.1016/j.icarus. 2017.10.042.
- Thelen, A. E. et al. (2019). "Abundance Measurements of Titan's Stratospheric HCN, HC₃N, C₃H₄, and CH₃CN from ALMA Observations". In: *Icarus* 319, pp. 417–432. DOI: 10.1016/j.icarus. 2018.09.023.
- Womack, M., Apponi, A. J., and Ziurys, L. M. (1996). "A Search for Interstellar CH 3: Limits to the Methane Abundance in Orion-KL". In: *ApJ* 461, p. 897. DOI: 10.1086/177110.