StartupBR: Higher Education's Influence on Social Networks and Entrepreneurship in Brazil

Michelle Reddy¹, Júlio C. Nardelli², Yuri L. Pereira³, Marisa Vasconcelos⁴, Thiago H. Silva², Leonardo B. Oliveira^{3,5}, Mark Horowitz⁵

> Graduate School of Education, Stanford University mireddy@stanford.edu
> ² Federal University of Technology - Paraná julio.2018@alunos.utfpr.edu.br thiagoh@utfpr.edu.br
> ³ Federal University of Minas Gerais yuri.pereira, leob@dcc.ufmg.br
> ⁴ IBM Research marisaav@br.ibm.com
> ⁵ Computer Science Department, Stanford University leobo, horowitz@stanford.edu

Abstract Developing and middle-income countries increasingly emphasize higher education and entrepreneurship in their long-term development strategy. Our work focuses on the influence of higher education institutions (HEIs) on startup ecosystems in Brazil, an emerging economy. First, we describe regional variability in entrepreneurial network characteristics. Then we examine the influence of elite HEIs in economic hubs on entrepreneur networks. Second, we investigate the influence of the academic trajectories of startup founders, including their courses of study and HEIs of origin, on the fundraising capacity of startups. Given the growing capability of social media databases such as Crunchbase and LinkedIn to provide startup and individual-level data, we draw on computational methods to mine data for social network analysis. We find that HEI quality and the maturity of the ecosystem influence startup success. Our network analysis illustrates that elite HEIs have powerful influences on local entrepreneur ecosystems. Surprisingly, while the most nationally prestigious HEIs in the South and Southeast have the longest geographical reach, their network influence still remains local.

Keywords: Higher Education · Entrepreneurship · Social Networks

1 Introduction

Entrepreneurship and higher education are increasingly viewed as drivers for long-term sustainable economic development. Despite this strong policy focus, studies of entrepreneur networks focus exclusively on high-income countries. For resource-rich and emerging economies like Brazil transitioning to a more sustainable, knowledge-based economy, higher education, and entrepreneurship are particularly important. At the same time, many resource-rich and emerging economies have high levels of inequality. Brazil is characterized by spatial

inequalities, most notably, among regions, and evident in the stark contrast between the Brazilian North and Northeast and the economic hub of the South and Southeast, despite improvements in recent years [39]. Educational inequality in particular is well-documented, particularly in Brazil [38] and across emerging economies [3], and globally in terms of higher education access [25–27].

If entrepreneurship is heralded as the pathway towards sustainable development, to what extent do Higher Education Institutions (HEIs) influence entrepreneur networks? Will elite HEIs perpetuate existing inequalities, particularly across regions, by having more influence on startup ecosystems? Using social network analysis and mining public Web data of Brazilian entrepreneurs, we hypothesize that entrepreneur networks in regionally disadvantaged areas, such as the Brazilian Northeast, are closely linked with networks from top universities in the wealthier Southeast. We also conceive that the nature of networks will vary by region, given their varying levels of development, as some regions have more access to capital and others to natural resources. In addition, we test our assumption that at the regional level, elite HEIs will influence startups through the social networks formed through HEIs. Notably, we discuss how elite HEIs, according to national educational quality rankings, drive the success of a regional entrepreneurial ecosystem. Overall, we investigate the nature of these networks within Brazil and examine how universities contribute to Brazil's regional entrepreneur networks. Specifically, we aim to address the following questions:

i) To what extent do HEIs influence entrepreneurial networks, within and outside their region? ii) How do entrepreneur networks vary by region in Brazil?iii) Are entrepreneur networks mostly embedded in elite HEI networks?

As networks provide entrepreneurs with information, capital, and services, we examine entrepreneur networks in Latin America's largest startup ecosystem, Brazil, in this study [22, 35]. We chose Brazil because there is limited, if any, empirical analysis of the conditions fostering high-tech regions in middle-income countries. In particular, Brazil is a suitable case because while specific regions are middle-income, others, such as the Northeast, have GDPs similar to low-income countries. Given these stark contrasts, we look at HEIs and their influence on regional entrepreneur networks. Through our Brazil analysis, we explore HEI influence on high-tech ecosystems in both a middle and low-income context.

We use computational methods to mine public data from an online database regarding entrepreneurs in Brazil and triangulate with information publicly available in a social media network, as well as with official open data from Brazil's Ministry of Education. First, we download data regarding our target Brazilian startup ecosystems from Crunchbase [8] database. Second, we collect relevant data from LinkedIn to enrich our initial data on startup ecosystems. Finally, we add information about the General Index of Courses, which is an official indicator of quality concerning HEIs in Brazil. Note that the use of computational methods here is especially important since Brazil is a continental country and conventional data collection methods like questionnaires and interviews do not scale well. First, we characterize Brazil's entrepreneur network at the national level. Then, we create a framework for investigating the influence of HEIs, in particular, elite HEIs, degree programs, and educational quality, on entrepreneur networks. Overall, our study contributes to education, entrepreneurship, and development research.

2 Related Work

The entrepreneurial university is a global phenomenon, due to the internal development of the university [11] and as the transition to a knowledge-based economy became a goal for sustainable economic development [36]. Entrepreneurial activities enhance national and regional economic growth as well as university finances [11]. Just as Brazil made strides in terms of startup growth in the past decade, it has exponentially increased access to higher education. Yet, inequalities still remain. Other resource-rich countries, such as Qatar [18], Malaysia, and Saudi Arabia [20], increasingly invest in higher education to move towards a knowledge-based economy and away from natural resource dependency.

The influence of universities on sciences and technology-based industries is well-documented (see for example [37]). University-industry linkages include the movement of university graduates into commercial firms and faculty entrepreneurship, faculty involvement on advisory boards, industry gifts supporting university research and student training, among others [34]. There is a tendency for the research and development efforts of organizations to spillover into the innovation efforts of other organizations [17], which can occur across industries but is particularly acute within regions, and amplified when key participants are research organizations [10,32]. In particular, HEIs, and their relationship with industry, may be more favorable in certain regions than in others [34], especially if more elite universities are clustered in economically wealthy regions.

The technological revolution enabled new entrepreneurial initiatives worldwide, creating an enabling environment for business without the startup costs of the larger firms that dominated the economic landscape of the mid-twentieth century in developed countries [7]. While technology is vital in the rise of entrepreneurship worldwide, as Banerji and Reimber [4] note, the importance of social networks on entrepreneurship is intuitive. In particular, potential funding agencies predict startup success by examining the social networks of founders [4], and networks provide information and opportunities [6,21], and legitimacy [19].

The role of social ties in entrepreneur networks has also been observed by numerous studies. In particular, Zimmer and Aldrich [43] note the importance of social networks on all three aspects of entrepreneurial success: launching a startup, turnover, and sustainability. These findings hold across several cultural contexts, for instance, in China [5], as well as for ethnic minorities in the United States [23]. Therefore, our study results are potentially useful for other cultural contexts, and in particular, middle-income and developing countries.

3 Data and Methods

3.1 Overview

We explore three datasets in this study, namely:

Crunchbase. Crunchbase is a global database updated daily that contains information about companies, funders, and staff [9, 12]. As a partially crowdsourced database, Crunchbase is increasingly used for academic and commercial purposes [9]. We acquired a commercial license enabling unlimited access in addition to advanced search functions in Crunchbase. We procured all available data of Brazilian companies up to August 26, 2018. For 3,375 companies throughout Brazil, we include company name; LinkedIn profile URL; founding date; company type (or category); the total of investments received; and headquarters location. As Crunchbase uniquely links other data sources such as Twitter [40, 41] and LinkedIn [9,30], we linked Crunchbase with LinkedIn to examine characteristics of startup founders, their universities, and social networks.

LinkedIn. LinkedIn, as a popular social network of professional contacts, provided the educational information of the company founders. We collected the profiles of employees that held titles such as CEO, owner, and founder with the LinkedIn profile URL obtained through Crunchbase. In the end, this yielded 1,177 profiles and the main data collected were: degree type/level (e.g., Bachelor, Master or Ph.D.); degree area (e.g., Sociology, or Computer Science); graduation year; and the name of the alma mater. Multiple degrees for the same profile were common. We collected all information on the LinkedIn profiles.

IGC. The General Index of Courses (IGC [14, 31]) is the official quality indicator for HEIs in Brazil. Annually, the National Institute of Educational Studies and Research (INEP [15, 31]) performs the Census of Higher Education (CENSUP [16]), which is used to calculate the IGC, a metric of HEI quality. We used the IGC to classify HEIs as *elite* or *nonelite* instituions⁶.

3.2 Data Pre-Processing

For data pre-processing, we first obtained the geolocation of companies and HEI addresses. We used Google Geocode API to yield formatted address and geographic coordinates (e.g., latitude and longitude). We also standardized the name field. As Crunchbase has over 1,400 different categories for companies, we matched Crunchbase categories to categories used by the Brazilian Association of Startups (Abstartups) [1]. Since LinkedIn users report their educational background by open response, we standardized the names of HEIs using the IGC list, from the INEP website [13], and searched phonetically, using manual coding when necessary, to match IGC and Linkedin HEI names.

Here, we describe our methodological approach to identifying startup ecosystems. Most studies of entrepreneur networks are rich in interview and survey data [4], see, for example, Zimmer and Aldrich (1987) [43], Bates (1987) [5], and

⁶Stanford and USP are absent from IGC rank. Yet, due to their academic excellence [42], we regarded them as elite HEIs.

Light (1984) [23]. Recent access to databases such as LinkedIn and Crunchbase facilitates more generalizable results, given the ability to generate a larger sample size [4]. Thus, we draw on LinkedIn and Crunchbase databases and use social network analysis to test our main research questions.

We considered *startups* companies that are at most 15 years old. From the 3, 375 companies we extracted from Crunchbase, we selected only 1, 957 (57.98%). Next, we grouped the startups by city and considered those cities with at least ten startups as *ecosystems*. Then, we examined only startups associated with our ecosystems. As a result, we got 21 ecosystems covering 1, 547 startups (45.83%) of our initial set. We then collected founders' data from LinkedIn, yielding 146 HEIs and 648 academic degrees of founders. (Table 4 summarizes our dataset numbers.) Figure 1 shows the geographical distribution of the ecosystems present in our dataset.

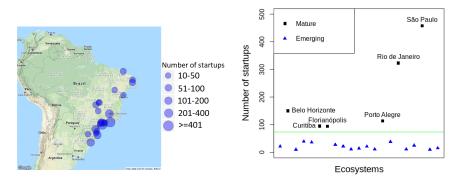


Figure 1: Map of Brazilian Ecosystems. The redder and larger the circle, the greater the number of startups. The center of the circle indicates the location of the ecosystem.

Figure 2: Brazilian Ecosystems by City. *Mature* ecosystems are in the cities where the number of startups is greater than the national mean (green line), in contrast to *emerging* ecosystems.

To address the gap regarding the number of startups among Brazilian systems, we divided the ecosystems into *mature* and *emerging* ecosystems. Figure 2 illustrates the difference between the two groups. Ecosystems with 74 startups or more are considered mature ecosystems. According to Crunchbase, the largest ecosystems (Table 1) are in Brazilian state capitals such as São Paulo (SP); Rio de Janeiro (RJ); Belo Horizonte (MG); Porto Alegre (RS); Curitiba (PR); and Florianópolis (SC). Together, they comprise 79.82% of startups and 97.05% of total fundraising. All of the largest ecosystems are located in the South or Southeast, the economic hub of Brazil. The emerging ecosystems, on the other hand, encompass 15 cities (Table 2). Emerging ecosystem locations are more diverse in terms of region and city size, ranging from regional capitals like Brasilia

(DF), Fortaleza (CE), and Goiânia (GO) to smaller cities like Uberlândia (MG), Joinville (SC), and São José dos Campos (SP).

Table 1: Ma	turo stor	tun	accustoms	Table 2:	Top emergi	ng e	cosystems.
		-		Ecosystem	Region	\mathbf{size}	Fundraising
Ecosystem	Region		Fundraising	Brasilia	Central-West	39	\$3.7M
São Paulo	Southeast		2.6B	Recife	Northeast	38	88.5M
Rio de Janeiro	Southeast	323	+=+++++++++++++++++++++++++++++++++++++	Campinas	Southeast	36	\$13.4M
Belo Horizonte	Southeast	151	33.8M	Fortaleza	Northeast	28	\$105.4K
Porto Alegre	South	114	\$11.1M	SJ Campos	Southeast	25	\$4.1M
Curitiba	South	95	67.3M	Goiânia	Central-West	22	no info.
Florianópolis	South	94	\$43.5M	Barueri	Southeast	21	\$10.9M
	_			Joinville	South	21	\$41.3M
^{<i>a</i>} size stands for the number of startups.				Uberlândia	Southeast	15	\$2.6M
Size stands i	or one nu	moer	or startups.	João Pessoa	Northeast	14	\$194.8K

4 Results

Section 4.1 explores the network relationship between startups and HEIs, and the academic trajectory of startup founders. Section 4.2 analyzes the relationship between startups and HEIs. Finally, we investigate how educational quality influences the success of an ecosystem in Section 4.3.

4.1**Network Characterization**

Here we analyze founders in terms of HEI, major, and degree nature (type and level). Figure 3 shows the degrees held by company founders before and after company creation. The most common degree is the Bachelor's degree, followed by the MBA and then other master's degrees. We find that founders obtain most of their Bachelor degrees before startup creation (Figure 3, left). Besides, after startup creation (Figure 3, right), the demand for other courses increased 50% (Master), 23% (MBA), 156% (Extension⁷), and 647% (Ph.D.). This suggests that, after launching a startup, some founders may look for new educational opportunities that may add value to their business.

Figure 4 presents the Bachelor's degree courses taken by the founders before startup creation. Most degrees come from STEM (Science, Technology, Engineering, and Mathematics) ($\approx 59\%$) and social sciences ($\approx 39\%$). Computer Science is the most popular course of study among startup founders, and many other courses are related to Computer Science (e.g., Computer engineering). Nearly half of startups are in IT or Telecom, perhaps drawing on the computer science background of many founders (Figure 5).

⁷In Brazil, *extension* courses are certified programs that do not require a Bachelor's degree, like *continuing studies* in the U.S.

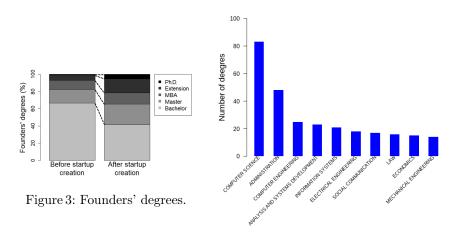


Figure 4: Popular majors pre-startup creation.

In a next step, we also examine whether founders of the same startup have similar academic trajectories. For each founder, we consider an academic trajectory vector where the *i*th position represents the number of degrees concluded in HEI *i*. We then measure the academic trajectory similarity between each pair of founders of the same startup using cosine similarity, then we average those values aggregating by startup. Figure 6 shows the cumulative distribution function (CDF) of this average similarity coefficient.

Note that approximately 55% of the startups have non-zero cosine similarity, which means that founders had at least one common HEI in their academic trajectory. By further investigating the data, we found that, for the same group startups, 83% of them have contemporary founders (i.e., studied at the same HEI during the same period). Many founders may have met while at university, through acquaintances, or other university affiliations, such as being in the same social network even after university.

4.2 Relationship Between HEIs and Startups

In this section, we analyze the network relationship between HEIs and startups. Using social network analysis, we compare the described ecosystems in terms of academic trajectories, connectivity, spatial distribution. Finally, Section 4.3 analyzes the success of ecosystems as a function of HEI quality rankings.

Network Approach We use an undirected bipartite graph G = (U, V, E), where nodes $v_i \in V$ are startups, nodes $u_i \in U$ are HEIs, and an edge $e_{i,j} = (v_i, u_j)$ exists from node v_i to u_j if a startup v_i founder is a HEI u_j alum. For our analysis, we consider two networks of this kind: (i) Undergrad comprising

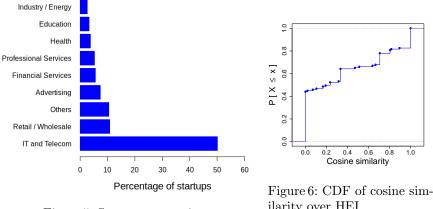


Figure 5: Startup categories.

ilarity over HEI.

only Bachelor degrees of founders; and (ii) All-Degrees including any founder degree (Appendix B, Figure 10 and Figure 11, respectively). Both networks also include the HEIs that issued the degrees.

HEIs Centrality Table 3 shows the top ten HEIs according to networks' degree, closeness, and betweenness centralities [28].

Degree centrality reflects the importance of a node through its number of connections. Notably, in our network, HEIs are only linked to startups. So, the degree centrality express the direct influence of the HEI in the startup formation. We found that University of Sao Paulo (USP) is the most central node in both Undergrad and All-Degrees networks (Table 3). In addition, an international HEI figures top-ranked on All-Degrees: Stanford University. Upon closer examination, we find that these founders took extension courses at Stanford.

Broadly, closeness centrality captures the distance to all other nodes in the network. Here, the closeness centrality suggests that more elite HEIs reach (or influence) the network faster. In terms of undergraduate degrees among founders, Universidade Estadual Paulista (UNESP), though not top-ranked according to degree centrality, appears in the 2nd position in terms of closeness centrality, likely because UNESP is present in 24 cities. Additionally, among the top-ranked HEIs in terms of founder undergraduate degrees, there is AIEC/FAAB [2], a HEI that offers online courses nationwide. Finally, FGV/SP, Stanford, and IBMEC are the most central HEIs among All-Degrees. This is likely due to their online course delivery and the high ranking of their business programs.

Betweenness centrality tells how often a node is within the shortest path with another in the network. In our study, this metric unveils HEIs that connect distinct social circles and then foster entrepreneurship. Here, Universidade Federal de Santa Catarina (UFSC) is the most central in Undergrad, and Federal University of the State of Rio de Janeiro (UNIRIO) in All-Degrees (Table 3). Finally, centrality top-ranked HEIs, in general, are most elite (IGC \geq 4) HEIs. (There are two exceptions whose IGC = 3, though: AIEC and FDMC.) Also, 95 HEIs of 146 are located in major cities in the South or Southeast of Brazil, the economic hub of the country.

Table 3: Top 10 HEIs per degree, closeness, and betweenness centrality.

	1	1 1	0	,		v
	Degree		Close	eness	Betweenness	
Ranking	Undergrad	All-Degrees	Undergrad	All Degrees	Undergrad	All Degrees
01	USP	USP	FGV/SP	FGV/SP	UFSC	UNIRIO
02	UFRGS	PUC/SP	UNESP	STANFORD	FGV/SP	FGV/SP
03	UFRJ	UFRGS	USP	IBMEC	UNESP	PUC/SP
04	PUC/SP	FGV/SP	UFRJ	UFMG	USP	STANFORD
05	UFSC	UFRJ	UAM	UFRJ	UAM	USP
06	UFMG	UFSC	MACKENZIE	PUC/SP	PUC/RS	UFRJ
07	PUC/RS	UFMG	UFMG	USP	UFRJ	UFRGS
08	PUC/PR	IBMEC	FDMC	INSPER	PUC/SP	UFSC
09	PUC/MG	STANFORD	AIEC/FAAB	MACKENZIE	UFRGS	UFMG
10	FGV/SP	PUC/PR	PUC/SP	UAM	UFMG	IBMEC

HEIS Spatial Degree Centrality We draw on definitions by Lima and Musolesi [24] for our spatial degree analysis below. Each node $i, i \in V$ or $i \in U$ in our affiliation network G = (U, V, E), is assigned a set of j neighbours nodes, i.e., the neighbours of node i is the set of nodes j that are reachable from i through the out-link $e_{ij} \in E$. All of them are represented by points on Earth $P_i = \{p_0^{(i)}, p_1^{(i)}, ..., p_{|j|}^{(i)}\}$, expressed through latitude and longitude. For the spatial degree analysis, we first define a spatial neighborhood S as

For the spatial degree analysis, we first define a spatial neighborhood S as a circular region specified by its center and radius. Given a node i, its spatial coordinates (latitude and longitude) represents the center of a spatial neighborhood S_i with a certain radius. The intersection $P_i \cap S_i$ contains all the points, i.e., nodes representing HEIs and startups, falling inside the region S_i that are neighbors of i in G. In this way, we can compute the spatial degree centrality Cof node i with spatial neighborhood S as:

$$C_{i,S} = |P_i \cap S_i| \tag{1}$$

In this study, we are interested in the average spatial degree centrality \overline{C} for HEIs. Thus, for our network G = (U, V, E) this metric is expressed as:

$$\overline{C}_{U,S} = \frac{1}{|U|} \sum_{u \in U} C_{u,S},\tag{2}$$

where the set U represent HEIs.

Figure 7 shows the spatial degree considering different non-overlapping spatial ranges, meaning the ranges are circle and expanding annular rings around each HEI. This analysis takes into account a network composed of startups that founders obtained any degree from any HEI in the 15 years before the startup creation. Most of the connections are short distance, up to 250 km, suggesting

that the influence of HEIs are mostly local. However, we find that elite HEIs, such as PUC/SP, UNICAMP, and IBMEC, have the longest spatial ranges, therefore, their influence is more likely to extend beyond their local ecosystem and into other regions.

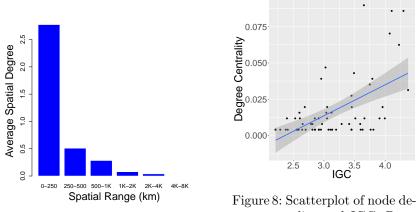


Figure 7: Spatial degree analysis for different spatial neighborhood S.

Figure 8: Scatterplot of node degree centrality and IGC. Pearson correlation is 0.56 (p-value < 0.001).

In addition, we calculate the similarity of connections in the network concerning the nodes' state, using the assortativity coefficient [29]. In general, the coefficient lies between -1 and 1. The network has perfect assortative mixing patterns when the assortativity coefficient is 1,. The assortativity coefficient by *state* is 0.72 for the same network studied in the spatial analysis. This means that the majority of connections happen between nodes from the same state, corroborating with what is observed by the spatial degree centrality analysis. Thus, HEIs, in general, have more influence within their region.

4.3 Elite HEI Alumni and Enhanced Startup Fundraising Capabilities

We also examine how education quality drives the success of an ecosystem. We assume that HEIs with higher educational quality rankings are perceived as more elite. We calculated the Pearson correlation between the HEIs' IGC and the HEIs' degree centrality, and construct a scatter plot in Figure 8. The Pearson correlation is moderate and around 0.56 (p-value < 0.001). Figure 8 also plots the linear regression, with a 95% confidence interval of the best-fit line. These findings suggests that elite HEIs (high ranked IGC) have more startup connections, and overall support our hypothesis that elite HEIs have more influence on startup ecoystems.

We also analyzed the fundraising capability (κ) of startups. Equation 3 describes how κ is calculated for a given startup *i*:

$$\kappa_i = \frac{F_{i,t_o}}{Li \times E_{i,t_o}},\tag{3}$$

11

where, κ_i is the fundraising capability for startup *i* up to time t_o (now), F_i the total fund raised in the life cycle (from creation up to t_o), L_i , startup age in months, and E_i current number of employees. This equation was also used by Perotti and Yu [33].

Figure 9 shows a cumulative distribution function of κ for startups whose founders are elite HEIs alumni. A founder, or a group of founders from the same company, is a product of an elite HEI if the average IGC of all HEIs she/he attended is over or equal to four. There is a positive correlation between mature ecosystems and fundraising capability. In addition, startups whose founders are elite HEI alumni tend to increase κ . Finally, the combination of a mature ecosystem and elite HEI affiliation correlates with better fundraising capability, again supporting our hypothesis that elite HEIs have more influence on regional startup ecosystems.

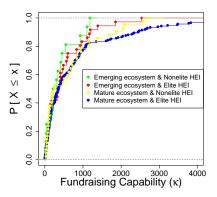


Figure 9: CDF for fundraising capability (κ) of startups.

5 Discussion

In this study, we investigate how HEIs contribute to Brazil's regional entrepreneur networks, and the nature of these networks. Our original hypothesis suggested that entrepreneur networks in regionally disadvantaged areas, such as the North and Northeast of Brazil, will be closely linked with networks from elite HEIs in the wealthier South and Southeast. Though we find that elite HEIs, such as

PUC/SP, UNICAMP, and IBMEC, have the longest spatial ranges, their network influence is still mostly local and for instance does not extend to the North and Northeast. Overall, most of the connections between HEIs and startups are local. The most elite HEI within the region tends to have the most influence within the regional network. We also found a strong presence of Stanford University in our networks, likely reflecting the global influence of this university and Silicon Valley in business education, technology, entrepreneurship, and innovation.

In terms of variability among regional entrepreneur ecosystems, we found that the nature of networks varied by region, given their varied level of development. While IT and Telecom are the most common sectors across regions, there is more variability in startup sectors in the wealthier Southeast than in other areas. In addition, the most economically disadvantaged area, has a strong presence of health startups, likely due to historical underdevelopment. This possibly is an avenue for future research in terms of the potential of startups aimed at alleviating gaps in social service provision in low-income contexts.

Overall, we find support for our hypothesis that regional elite HEIs (the HEI with the highest educational quality rankings in the region) influence regional startup ecosystems and the fundraising capability of founders. We also found that most startup founders were contemporaries while at university, meaning that they overlapped during their course of study, or met through social networks during or after their studies. We found that a majority of startup founders studied computer science, likely reflective of the strong presence of IT and telecom startups in Brazil.

Regarding the limitations of our dataset, though Crunchbase is the most comprehensive data source for startups, it does not include all startups. A lower percentage of startups are registered in Crunchbase on developing and emerging economies. Second, as we relied on data entered by individual users on LinkedIn to furnish information on founders, there may be entry mistakes or misinformation. However, we believe that this is rare given that founders would be incentivized to invest in a proper online profile. Third, founder characteristics may be biased towards those that are LinkedIn users, and therefore might not be representative. Overall, we used the newest data sources, and are not aware of any existing studies targeting middle-income countries or low-income regions.

6 Conclusion

In this study, we take a unique conceptual approach in examining the influence of HEIs on entrepreneur networks in Brazil, a middle-income country with low-income regions. We employ an innovative methodological approach by mining publicly available data from Crunchbase, LinkedIn, and the official index of higher education institution quality, to construct and examine the social networks of startup founders. We find that most of the founders were contemporaries at the same HEI and that entrepreneurs frequently seek additional training after startup creation. We observe that the most influential nodes in the network are elite HEIs, though they usually remain within a more localized geographical range. The most nationally prestigious HEIs in the South and Southeast have the longest spatial range into other regions, yet remain fairly local, nor do they extend into the economically disadvantaged North and Northeast. In addition, we find that HEI quality and the maturity of the ecosystem influence startup success. While all of our mature startup ecosystems are in the wealthier South and Southeast, we see some regional movement in the top emerging ecosystems.

Our findings, therefore, inform research in emerging, developing, and developed countries aiming to stimulate higher education and entrepreneurship particularly in a context of regional inequality. We find support for the notion that contemporaries at HEIs, and in particular, elite HEIs, have powerful influences on entrepreneur social networks. Our findings contribute to education, entrepreneurship, and development research more globally than studies exclusively focused on high-income countries, by examining entrepreneur networks in a middle-income country, Brazil, that also has low-income regions.

References

- 1. Abstartups: O momento da startup Brasileira e o futuro do ecossistema de inovação. Abstartups and Accenture (2018), Available online at: http://abstartups. com.br/PDF/radiografia-startups-brasileiras.pdf
- 2. AIEC: Faculdade AIEC, https://www.aiec.br/, Online; accessed 14-April-2019
- Balestra, C., Llena-Nozal, A., Murtin, F., Tosetto, E., Arnaud, B.: Inequalities in emerging economies (Dec 2018), https://doi.org/10.1787/6c0db7fb-en
- Banerji, D., Reimer, T.: Startup founders and their LinkedIn connections: Are well-connected entrepreneurs more successful? Computers in Human Behavior 90, 46–52 (Jan 2019), https://doi.org/10.1016/j.chb.2018.08.033
- Bates, T.: Financing small business creation: The case of Chinese and Korean immigrant entrepreneurs. Journal of Business Venturing 12(2), 109–124 (1997), https://doi.org/10.1016/S0883-9026(96)00054-7
- Burt, R.S.: The network structure of social capital. Research in Organizational Behavior 22, 345–423 (2000), https://doi.org/10.1016/S0191-3085(00)22009-1
- 7. Commision of the European communities: Entrepreneurship in Europe (2013), http://ec.europa.eu/invest-in-research/pdf/download_en/ entrepreneurship_europe.pdf
- Crunchbase: Main site, https://www.crunchbase.com/, Online; accessed 14-April-2019
- 9. Dalle, J.M., den Besten, M., Menon, C.: Using Crunchbase for economic and managerial research (Nov 2017), https://doi.org/10.1787/6c418d60-en
- Dasgupta, P., David, P.: Toward a new economics of science. Research Policy 23, 487–521 (1994), https://doi.org/10.1016/0048-7333(94)01002-1
- Etzkowitz, H., Webster, A., Gebhardt, C., Terra, B.R.C.: The future of the university and the university of the future: evolution of ivory tower to entrepreneurial paradigm. Research Policy 29(2), 313–330 (2000), https://doi.org/10.1016/S0048-7333(99)00069-4
- Eugene, L.Y., Yuan, S.D.: Where's the Money? The Social Behavior of Investors in Facebook's Small World. In: 2012 IEEE/ACM International Conference on Advances in Social Networks Analysis and Mining. pp. 158–162 (Aug 2012), https://doi.org/10.1109/ASONAM.2012.36

- 14 Michelle Reddy et al.
- INEP: Censo da Educação Superior, http://inep.gov.br/educacao-superior, Online; accessed 14-April-2019
- INEP: Indice geral de cursos (IGC), http://inep.gov.br/en/ indice-geral-de-cursos-igc-, Online; accessed 14-April-2019
- INEP: Instituto Nacional de Estudos e Pesquisas Educacionais Anísio Teixeira, http://portal.inep.gov.br/, Online; accessed 14-April-2019
- 16. INEP: Sistema do censo da educação superior (CENSUP), http: //sistemascensosuperior.inep.gov.br/censosuperior_2018, Online; accessed 14-April-2019
- Jaffe, A.B.: Technological opportunity and spillovers of R&D: Evidence from firms' patents, profits, and market Value. American Economic Review 76(5), 984–1001 (Dec 1986), https://doi.org/10.3386/w1815
- Julia, G., Julia, B., Fietkiewicz, K., Stock, W.: Transitioning Towards a Knowledge Society: Qatar as a Case Study. Springer (Jan 2018), https://doi.org/10.1007/ 978-3-319-71195-9
- Klyver, K., Hindle, K., Meyer, D.: Influence of social network structure on entrepreneurship participation—A study of 20 national cultures, pp. 331–347. Springer International Publishing, US (Sep 2008), https://doi.org/10.1007/ s11365-007-0053-0
- 20. Kumar, K.B., van Welsum, D.: Knowledge-based economies and basing economies on knowledge: Skills a missing link in GCC countries. RAND Corporation (2013), Available online at: https://www.rand.org/pubs/research_reports/RR188.html
- Larson, A.: Partner networks: Leveraging external ties to improve entrepreneurial performance. Journal of Business Venturing 6(3), 173-188 (May 1991), https: //doi.org/10.1016/0883-9026(91)90008-2
- Lechner, C., Dowling, M.: Firm networks: external relationships as sources for the growth and competitiveness of entrepreneurial firms. Entrepreneurship & Regional Development 15(1), 1–26 (2003), https://doi.org/10.1080/08985620210159220
- Light, I.: Immigrant and ethnic enterprise in North America. Ethnic and Racial Studies 7(2), 195-216 (Sep 1984), https://doi.org/10.1080/01419870.1984. 9993441
- Lima, A., Musolesi, M.: Spatial dissemination metrics for location-based social networks. In: Proceedings of the 2012 ACM Conference on Ubiquitous Computing. pp. 972–979 (Sep 2012), https://doi.org/10.1145/2370216.2370429
- McCowan, T.: Expansion without equity: An analysis of current policy on access to higher education in Brazil. Higher Education 53, 579–598 (May 2007), https: //doi.org/10.1007/s10734-005-0097-4
- 26. Msigwa, Faustina M.: Widening participation in higher education: a social justice analysis of student loans in Tanzania. Higher Education **72**(4), 541–556 (Oct 2016), https://doi.org/10.1007/s10734-016-0037-5
- Nations Educational, Scientific and Cultural Organization (UNESCO): Education 2030: Towards inclusive and equitable quality education and lifelong learning for all. UNESCO (2016), Available online at: https://unesdoc.unesco.org/ark:/48223/ pf0000245656
- Newman, M.: Networks: An introduction. Oxford University Press, Inc., New York, NY, USA (2010), https://doi.org/10.1093/acprof:oso/9780199206650. 001.0001
- 29. Newman, M.E.: Mixing patterns in networks. Physical Review E 67(2), 026126 (Feb 2003), https://doi.org/10.1103/PhysRevE.67.026126

- 30. Nuscheler, D.: Regularly change a running system! An analysis of stage-specific criteria for attracting venture capital and changing the likelihood for getting funded (2016), Available online at: http://ifabs.org/assets/stores/1206/userfiles/3IFABS%20Best%20Poster%20Award%20-%20Daniela%20Nuscheler, %20TU%20Dortmund%20University,%20DE.pdf
- 31. OECD: Rethinking quality assurance for higher education in Brazil (2018), https://doi.org/https://doi.org/10.1787/9789264309050-en
- Owen-Smith, J., Powell, W.: Knowledge networks as channels and conduits: The effects of spillovers in the Boston biotechnology community. Organization Science - ORGAN SCI 15, 5–21 (Feb 2004), https://doi.org/10.1287/orsc.1030.0054
- 33. Perotti, Victor and Yu, Yang: Startup Tribes: Social Network Ties that Support Success in New Firms. AMCIS 2015 Proceedings (2015), Available online at: http://citeseerx.ist.psu.edu/viewdoc/download?doi=10.1.1.852. 4582&rep=rep1&type=pdf
- 34. Porter, K., Whittington, K.B., Powell, W.W.: The institutional embeddedness of high-tech regions: relational foundations of the Boston biotechnology community. Clusters, networks, and innovation 261, 296 (2005), Available online at: https: //web.stanford.edu/group/song/papers/Porter_etal.pdf
- Renzulli, L.A., Aldrich, H.: Who can you turn to? Tie activation within core business discussion networks. Social Forces 84(1), 323-341 (2005), https://doi.org/10.1353/sof.2005.0122
- 36. Romilio Labra and Juan Antonio Rock and Isabel Ålvarez: Identifying the key factors of growth in natural resource-driven countries. A look from the knowledge-based economy. Ensayos sobre Política Económica 34(79), 78-89 (Apr 2016), https://doi.org/10.1016/j.espe.2015.12.001
- Rosenberg, N., Nelson, R.: American universities and technical advance in industry. Research Policy 23(3), 323–348 (May 1994), https://doi.org/10.1016/ 0048-7333(94)90042-6
- 38. Sanderson, T.: Education remains the catalyst for Brazil's staggering inequality (Nov 2017), https://brazilian.report/society/2017/11/06/ education-brazil-staggering-inequality/
- 39. Simone Affonso da Silva: Regional inequalities in Brazil: Divergent readings on their origin and public policy design. EchoGeo (2017), Available online at: https: //journals.openedition.org/echogeo/15060
- Tata, A., Laureiro Martinez, D., Brusoni, S.: Don't look back? The effect of attention to time and self on startup funding. Academy of Management Proceedings 2016(1), 13926 (Jan 2016), https://doi.org/10.5465/ambpp.2016. 13926abstract
- Tata, A., Martinez, D.L., Garcia, D., Oesch, A., Brusoni, S.: The psycholinguistics of entrepreneurship. Journal of Business Venturing Insights 7, 38–44 (2017), https: //doi.org/10.1016/j.jbvi.2017.02.001
- 42. Times Higher Education: The World University Rankings, https: //www.timeshighereducation.com/world-university-rankings/2019/ world-ranking#!/page/0/length/25/sort_by/rank/sort_order/asc/cols/ stats, Online; accessed 14-April-2019
- Zimmer, C., Aldrich, H.: Resource mobilization through ethnic Networks: Kinship and friendship ties of shopkeepers in England. Sociological Perspectives 30(4), 422-445 (Oct 1987), https://doi.org/10.2307/1389212

A Dataset Overview

Table 4: Dataset overview.

Table 1. Databet overview.				
Startup creation period	2004 to 2018			
Number of startups	1,547			
Number of founders	454			
Number of HEIs	146			
Number of degrees obtained by founders	648			

В Illustration of the Networks Studied

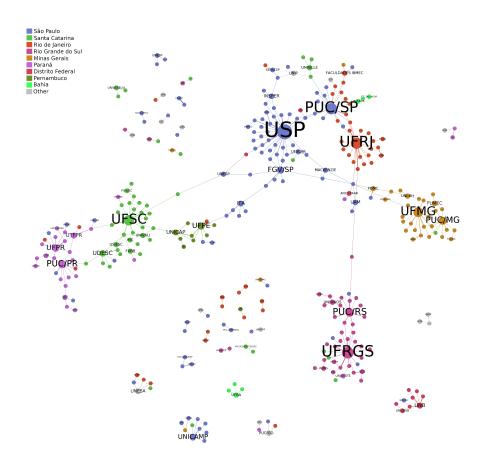


Figure 10: Undergrad network. Node colors represent the Brazilian state where they are located in.

17

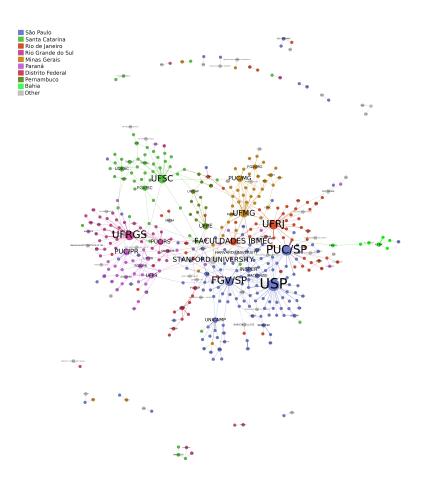
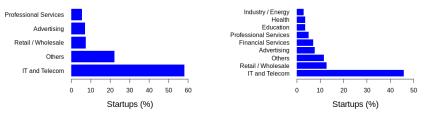


Figure 11: All-Degree network. Node colors represent the Brazilian state where they are located in.

C Full University Names and Abbreviations

- Universidade de São Paulo (USP)
- Universidade Anhembi Morumbi (UAM)
- Unidervsidade Estadual Paulista (UNESP)
- Universidade Presbiteriana Mackenzie (MACKENZIE)
- Faculdade Milton Campos (FDMC)
- Faculdade de Administração de Brasília (FAAB)
- Fundação Getúlio Vargas de São Paulo (FGV/SP)
- Instituto de Ensino e Pesquisa (INSPER)
- Instituto Brasileiro de Mercado de Capitais (IBMEC)
- Associação Internacional de Educação Continuada (AIEC)
- Universidade Federal do Minas Gerais (UFMG)
- Universidade Federal do Rio de Janeiro (UFRJ)
- Universidade Federal do Santa Catarina (UFSC)
- Universidade Federal do Grande do Sul (UFRGS)
- Universidade Federal do Estado do Rio de Janeiro (UNIRIO)
- Pontifícia Universidade Católica de Paraná (PUC/PR)
- Pontifícia Universidade Católica de São Paulo (PUC/SP)
- Pontifícia Universidade Católica de Minas Gerais (PUC/MG)
- Pontifícia Universidade Católica de Rio Grande do Sul (PUC/RS)

D Startup Sectors by Region



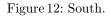


Figure 13: Southeast.

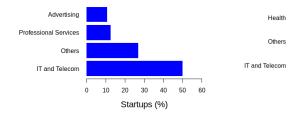
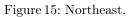


Figure 14: Central-West.



Startups (%)

0 10 20 30 40 50 60 70

E Summary of All Ecosystems Studied

Ecosystem	State	Region	# of startups	Fundraising
São Paulo	SP	Southeast	458	\$2.6B
Rio de Janeiro	RJ	Southeast	323	\$283.6M
Belo Horizonte	MG	Southeast	151	\$33.8M
Porto Alegre	RS	South	114	\$11.1M
Curitiba	\mathbf{PR}	South	95	67.3M
Florianópolis	\mathbf{SC}	South	94	\$43.5M
Brasilia	\mathbf{DF}	Central-West	39	3.7M
Recife	\mathbf{PE}	Northeast	38	88.5M
Campinas	SP	Southeast	36	\$13.4M
Fortaleza	CE	Northeast	28	\$105.4K
São José dos Campos	SP	Southeast	25	\$4.1M
Goiânia	GO	Central-West	22	no info.
Barueri	SP	Southeast	21	\$10.9M
Joinville	\mathbf{SC}	South	21	\$41.3M
Uberlândia	MG	Southeast	15	2.6M
João Pessoa	PB	Northeast	14	\$194.8K
Itá	PB	Northeast	11	\$2.8M
Jussara	BA	Northeast	11	\$130.1K
Salvador	BA	Northeast	11	\$1.8M
Blumenau	\mathbf{SC}	South	10	\$1.3M
Sorocaba	SP	Southeast	10	\$530.3K

Table 5: Summary of all ecosystems studied.