## Optical machine learning with incoherent light and a single-pixel detector

## Shuming Jiao, Jun Feng, Yang Gao, Ting Lei<sup>\*</sup>, Zhenwei Xie, Xiaocong Yuan<sup>\*</sup>

Nanophotonics Research Center, Shenzhen University, Shenzhen, Guangdong, 518060, China \*Corresponding author: <u>leiting@szu.edu.cn</u>, <u>xcyuan@szu.edu.cn</u>

Received XX Month XXXX; revised XX Month, XXXX; accepted XX Month XXXX; posted XX Month XXXX (Doc. ID XXXXX); published XX Month XXXX

An optical diffractive neural network (DNN) can be implemented with a cascaded phase mask architecture. Like an optical computer, the system can perform machine learning tasks such as number digit recognition in an all-optical manner. However, the system can only work under coherent light illumination and the precision requirement in practical experiments is quite high. This paper proposes an optical machine learning framework based on single-pixel imaging (MLSPI). The MLSPI system can perform the same linear pattern recognition task as DNN. Furthermore, it can work under incoherent lighting conditions, has lower experimental complexity and can be easily programmable. © 2019 Optical Society of America

http://dx.doi.org/10.1364/OL.99.099999

The research of machine learning and artificial intelligence has received much attention in recent years. A machine learning system is usually realized by digital algorithms on a computer. However, recent works [1-3] demonstrate that machine learning can be implemented physically in all-optical manner with a diffractive neural network (DNN) system. All-optical machine learning systems have some potential advantages over digital ones, such as light-speed computing, parallel processing, and low power consumption [1]. The DNN system [1] consists of several layers of cascaded phase-only masks placed in parallel, which are perpendicular to the light propagation direction, shown in Fig. 1(a). The input light field is sequentially modulated by each different phase mask in the forward free-space propagation. Each layer of phase mask in the system can be analogized to one layer of neurons in a deep neural network system. Consequently, the system exhibits some machine learning capabilities. Similar to the error backpropagation mechanism in digital deep learning, the phase masks can be optimized based on training samples. After training, the designed system can perform certain artificial intelligent tasks such as number digit recognition, like an optical computer. The current configuration in the work [1] is basically still a linear system even though non-linear operations can be possibly implemented in future works [1,3]. Mathematically, all the phase masks jointly perform a certain complex-amplitude linear transform from the input light field to the output target light field.

Despite the success, the proposed DNN system [1] has some drawbacks and limitations. One major limitation is that the system is based on optical diffraction and can only work under coherent light illumination (e.g. laser illumination). In addition, the multiple phase masks need to be aligned very precisely in the experimental setup. Consequently, such a system has a relative high complexity in the practical implementation and optical experiments.

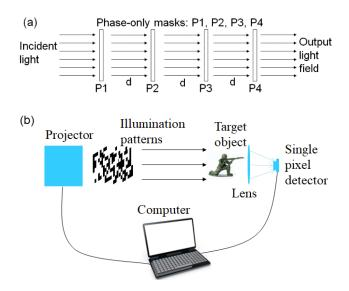


Fig. 1. (a)Optical setup for a diffractive neural network (DNN) or a cascaded phase mask system (d is the separation distance between neighboring masks); (b)Optical setup of a signal-pixel imaging system.

In this paper, a single-pixel imaging (SPI )system is proposed to perform the same linear machine learning task as the DNN system (referred to as MLSPI), with advantages of incoherent light illumination and easier experimental realization. In a conventional optical imaging system, the light field is captured by a pixelated sensor array. However, in SPI, the sensor only contains one single pixel. The object image is sequentially illuminated with varying patterns, shown in Fig. 1(b). At each time the single-pixel detector records the total light intensity of the entire object scene, which is the inner product between the object image and the illumination pattern mathematically. After many illuminations with different patterns, the object image can be computationally reconstructed from the recorded single-pixel intensity sequence and the illumination patterns. The illumination light source in SPI is usually incoherent such as a light-emitting diode (LED). The principles, systems, algorithms and applications of SPI have been extensively investigated in many previous works [4-8].

In some previous works [9-13], a SPI system is utilized not only for capturing an object image but also for optical information processing such as optical image encryption, watermarking, and tracking. In this paper, a SPI system is designed for optical machine learning purpose without conventional image acquisition and reconstruction. It is assumed that the object image X contains totally N pixels, denoted by a vector of length N, X=  $[x_1, x_2, ..., x_N]$   $(x_n$ denotes the intensity value of the  $n_{th}$  pixel). The illumination pattern W=  $[w_1, w_2, ..., w_N]$  has the same number of pixels. The recorded single-pixel intensity value y can be expressed as  $y=w_1x_1+w_2x_2+\cdots+w_Nx_N$ . This SPI model concides with the single-layer perceptron (or linear classifier) model [14,15] in machine learning. In fact, the DNN system [1] is essentially a linear classifier as well. If the vector W is appropriately designed, the value y can indicate whether X belongs to one class or another. The optimal W can be determined from a large set of labeled training samples. For example, if the classification objective is to determine whether the image X belongs to a "dog" or a "cat". A set of different "dog" and "cat" images are prepared. The target output for each "dog" image is set to be T=1 and the target output for each "cat" image is set to be T=-1. All the images corresponding to different X and T values are employed to optimize W iteratively. Originally all the pixels in W are set to be random values. For a given X, the output y=WX, which is usually not equal to T (1 or -1). Then each element in W (or each pixel in the illumination pattern) is updated in the following way:  $w_n' = w_n + r(T - y)x_n(1 \le n \le N)$ , where r denotes the pre-defined learning rate. All the elements in W are iteratively updated in this way for each pair of X and T. Finally, the adaptively optimized W may yield outputs close to their correct target values (1 or -1) for most of the inputs X.

The MLSPI system can perform both binary classification and multiple-category classification. For example, if the objective is to recognize 10 different number digits (0, 1, 2, ..., 9), ten different illumination patterns are required and each illumination pattern is a binary classifier for each digit correspondingly. The first classifier is trained to output 1 when the input X is digit "0 " and output -1 when the input X is not "0" (any other number). The second classifier will output 1 when the input X is digit "1" and output -1 when the input X is not "1" and so on. Finally ten single-pixel intensity values are recorded and the one with the highest intensity indicates the input image most likely belongs to that corresponding digit number.

The MLSPI framework proposed in this paper and the DNN system proposed in the previous work [1] can both perform many linear machine learning tasks, such as digit classification. In a DNN system, the classification result is obtained by comparing the intensities in different sub-regions in the output imaging plane. In a

MLSPI system, the classification result is obtained by comparing the intensities in a single-pixel value sequence, shown in Fig. 2.

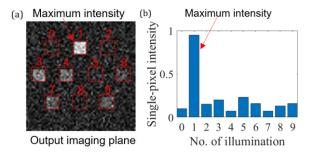


Fig. 2. Different ways of displaying the classification result from the system output: (a) DNN; (b) MLSPI.

Table 1. Comparison between two kinds of optical machine learning systems

learning systems				
	DNN	MLSPI		
Illumination light	Coherent	Incoherent		
Number of recordings	One	Multiple		
Encoded	Pixels in phase	Pixels in		
parameters	masks	illumination		
		patterns		
Detectors	Pixelated sensor	Single-pixel		
	array	detector		
Input format	Both intensity and	Only intensity		
	phase			
Display of	Different sub-	A sequence of		
classification and	regions in the output	intensity values		
recognition results	imaging plane			
Precision	High	Relatively low		
requirement in				
experiments				
To be	Relatively hard	Easy		
programmable				

However, there are several differences between these two kinds of optical systems and each one has its own pros and cons, shown in Table 1. The proposed MLSPI system in this work has one major advantage that it can work under incoherent light illumination and has a relatively low alignment precision requirement in practical optical experiments. The DNN system can process complexamplitude input signals containing both amplitude and phase such as orbital angular momentum modes [16,17] while the MLSPI system can only process real-intensity input signals. In addition, the MLSPI system requires multiple recordings, which will reduce the processing speed. But multiple illuminations and recordings can be implemented simultaneously if wavelength multiplexing and polarization multiplexing are used in the MLSPI system. The output result in a DNN system only needs to be captured once regardless of how many categories to be classified in the task. As a computing device, another key aspect is whether it is programmable. The illumination patterns projected in a MLSPI system can be freely and easily encoded for different machine learning tasks. However, the

phase masks in the work [1] are fabricated with 3D printing, which are fixed and non-programmable once after fabrication.

In this work, a MLSPI system is implemented for the classification of handwritten digits (MINST dataset [18]), traffic sign images (BelgiumTS dataset [19]) and fashion images (Fashion MINST dataset [20]). Each dataset consists of training images and testing images, which are evenly divided into ten different categories. The ten illumination patterns are designed with the training algorithm described above. It shall be noted that the optimal weighting coefficients contain both positive and negative values. But the projection device can only project illumination patterns with positive pixel values in SPI. Consequently an off-set value needs to be added to the pixel values in the optimized illumination patterns to ensure that every pixel has a positive value. Then the pixel values in the patterns are normalize to [0 1]. The pixels values below certain lower bound and above certain higher bound maybe truncated to enhance the contrast. Some image examples and the corresponding designed illumination patterns for three datasets are shown in Fig. 3. It can be observed that the patterns contain extracted visual features for each category of images. In the design of illumination patterns, random variations (e.g. translational shift, rotation and scaling) can be added to the training images to enhance the system robustness in the classification.




Fig. 3. Image examples (first three rows) and designed illumination patterns in our scheme (last row) for each dataset: (a)MINST handwritten digits; (b)BelgiumTS traffic sign images; (c)Fashion-MINST images.

In the simulation, the ten illumination patterns are projected onto randomly selected testing images and the single-pixel intensity values are recorded sequentially. The classification result for each object image is determined based on the maximum intensity value among the ten values in the recorded single-pixel intensity sequence. The simulated classification accuracies for each dataset are shown in Table 2 and most images can be correctly recognized in the simulation. For example, the classification accuracy for the MINST dataset (85.83%) approximately agrees with the accuracy of a linear classifier (around 88%) reported in the past literatures [18], where mean square error is the loss function in training. The classification accuracy in our work is not very high compared with some state-of-the-art works combining SPI with digital machine learning algorithms [21,22], where it may reach to nearly 100% accuracy [22]. However, the MLSPI system in this work is implemented in an all-optical manner instead of an opticalelectronic hybrid system [21-24]. The output results of SPI are not further post-processed by any digital algorithm (e.g. a deep convolutional network) in this work. For such a full-optical system, the computing speed can be very fast and it remains unchanged as the object image size grows. The system may work under very weak light conditions by a single-photon detection, which requires very low power consumption.

Table 2. Classification accuracy for three datasets with our proposed MLSPI system

	Number	Traffic sign	Fashion
	digits	images	images
No. of training images	20000	1000	20000
No. of testing images	120	100	120
No. of categories	10	10	10
Classification accuracy	85.83%	92%	82.5%
(simulation)			
Classification accuracy	84.17%	90%	75.83%
(experiment)			




Fig. 4. Optical setup for our proposed MLSPI system (A projects patterns to B. C will collect the total light intensity through a lens and the intensity data recorded by C is acquired by D).

An optical experiment is carried out to further verify our proposed scheme. Each object image is printed on a paper card and sequentially illuminated by the ten patterns projected by a JmGO G3 projector. The size of each pixel in the object image or illumination

pattern is approximately 0.2cm×0.2cm. The single-pixel intensity values are recorded by a Thorlabs FDS1010 photodiode detector and a NI USB-6216 data acquisition card. The optical setup is shown in Fig. 4. Due to noise and distortion, the classification accuracies in the experiment are slightly lower but close to the ones in the simulation, shown in Table 2 and Fig. 5. The confusion matrix tables in Fig. 5 show the distributions of predicted labels for each category. Most predicted labels are distributed along the diagonal line and match with the true labels. The results indicate that our proposed

system can optically perform the classification task precisely for most testing objects.

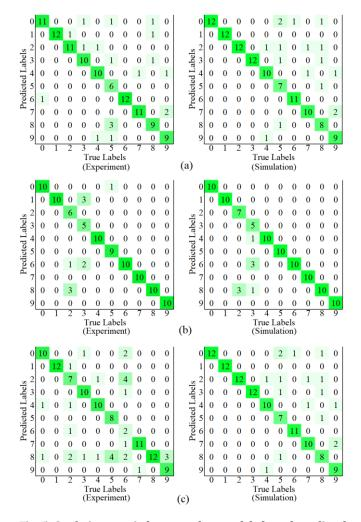


Fig. 5. Confusion matrix between the true labels and predicted labels for (a) MINST handwritten digits; (b) BelgiumTS traffic sign images; (c) Fashion-MINST images in the simulation (right) and experiment (left).

The classification accuracy of our proposed linear system for more complicated object images will be degraded. For example, it is 38.66% for the CIFAR-10 dataset [25] in the simulation. In future works, a hybrid optical-electronic design of MLSPI system with nonlinearities, like the previous work [26], will be investigated. A compact digital nonlinear processor can be employed to process the recorded data and optimize the illumination patterns in real time. Our proposed framework will be investigated in other systems such as Fourier ptychography [27] as well.

In summary, this paper proposes an optical machine learning framework based on single-pixel imaging (MLSPI). The MLSPI system can perform linear pattern recognition tasks such as number classification optically, verified by simulation and experimental results. Compared with the optical diffractive neural network (DNN) system proposed in the previous work [1], MLSPI has advantages of working under incoherent lighting, lower experimental complexity and being easily programmable. **Funding.** National Natural Science Foundation of China (61805145, 11774240); Leading talents of Guangdong province program (00201505); Natural Science Foundation of Guangdong Province (2016A030312010).

**Acknowledgment**. We thank Prof. Zibang Zhang and Dr. Xiang Li in Jinan University (Guangzhou, China) for assistance.

Disclosures. The authors declare no conflicts of interest.

## REFERENCES

- X. Lin, Y. Rivenson, N. Yardimci, M. Veli, Y. Luo, M. Jarrahi, and A. Ozcan, Science 361(6406), 1004-1008 (2018).
- H. Wei, G. Huang, X. Wei, Y. Sun, and H. Wang, arXiv preprint arXiv: 1809.08360 (2018).
- D. Mengu, Y. Luo, Y. Rivenson, X. Lin, M. Veli, and A. Ozcan, arXiv preprint arXiv: 1810.04384 (2018).
- 4. M. Edgar, G. Gibson, and M. Padgett, Nat. Photonics 13, 13-20 (2019).
- 5. M. Sun, and J. Zhang, Sensors 19(3), 732 (2019).
- K. Czajkowski, A. Pastuszczak, and R. Kotyński, Opt. Lett. 44(5),1241-1244 (2019).
- S. Jiao, M. Sun, Y. Gao, T. Lei, Z. Xie, and X. Yuan, Opt. Express 27(9), 12841-12854 (2019).
- 8. L. Bian, J. Suo, Q. Dai, and F. Chen, J. Opt. Soc. Am. A. 35(1), 78-87 (2018).
- Z. Zhang, S. Jiao, M. Yao, X. Li, and J. Zhong, Opt. Express 26(11), 14578-14591 (2018).
- C. Zhang, W. He, B. Han, M. Liao, D. Lu, X. Peng, and C. Xu, Compressive optical steganography via single-pixel imaging, Opt. Express 27(9), 13469-13478 (2019).
- 11. S. Jiao, C. Zhou, Y. Shi, W. Zou, and X. Li, Opt. Laser Technol. **109**, 370-380 (2019).
- D. Pastor-Calle, A. Pastuszczak, M. Mikołajczyk, and R. Kotyński, Opt. Commun. 383, 446-452(2017).
- 13. D. F. Shi, K. X. Yin, J. Huang, K. Yuan, W. Y. Zhu, C. B. Xie, D. Liu, and Y. Y. Wang, Opt. Commun. **440**, 155-162 (2019).
- 14. F. Rosenblatt, Cornell Aeronautical Laboratory (1957).
- 15. Y. Freund, and R. E. Schapire, Machine learning 37(3), 277-296 (1999).
- 16. G. Labroille, B. Denolle, P. Jian, P. Genevaux, N. Treps, and J. F. Morizur, Opt. Express **22**(13), 15599-15607 (2014).
- 17. Q. Zhao, S. Hao, Y. Wang, L. Wang, and C. Xu, Opt. Commun. **443**, 245-249 (2019).
- Y. LeCun, L. Bottou, Y. Bengio, and P. Haffner, P. IEEE 86(11), 2278-2324 (1998).
- T. Radu, Z. Karel, and V. G. Luc, Machine Vision and Applications, Springer-Verlag(2011).
- 20. H. Xiao, K. Rasul, and R. Vollgraf, arXiv preprint arXiv:1708.07747(2017).
- P. Latorre-Carmona, V. J. Traver, J. S. Sánchez, and E. Tajahuerce, Image and Vision Computing 86, 28-37 (2019).
- 22. Y. Xu, and K. Kelly, arXiv preprint arXiv: 1901.09983 (2019).
- 23. H. Chen, J. Shi, X. Liu, Z. Niu, and G. Zeng, Opt. Commun. **413**, 269-275(2018).
- D. F. Shi, J. Huang, W. W. Meng, K. X. Yin, B. Q. Sun, Y. J. Wang, K. Yuan, C. B. Xie, D. Liu, and W. Y. Zhu, Opt. Express **27**(10), 14594-14609(2019).
- 25. A. Krizhevsky, and G. Hinton, Technical report, University of Toronto 1(4), 7(2009).
- J. Chang, V. Sitzmann, X. Dun, W. Heidrich, and G. Wetzstein, Scientific reports 8(1), 12324(2018).
- M. Kellman, E. Bostan, M. Chen, and L. Waller, In 2019 IEEE International Conference on Computational Photography (ICCP), 1-8(2019).

## Full references:

- X. Lin, Y. Rivenson, N. T. Yardimci, M. Veli, Y. Luo, M. Jarrahi, and A. Ozcan, All-optical machine learning using diffractive deep neural networks, Science 361(6406), 1004-1008(2018).
- H. Wei, G. Huang, X. Wei, Y. Sun, and H. Wang, Comment on Alloptical machine learning using diffractive deep neural networks, arXiv preprint arXiv:1809.08360(2018).
- D. Mengu, Y. Luo, Y. Rivenson, X. Lin, M. Veli, and A. Ozcan, Response to Comment on" All-optical machine learning using diffractive deep neural networks", arXiv preprint arXiv:1810.04384(2018).
- 4. M. P. Edgar, G. M. Gibson, and M. J. Padgett, Principles and prospects for single-pixel imaging. Nature photonics **13**, 13–20(2019).
- M. J. Sun, and J. M. Zhang, Single-Pixel Imaging and Its Application in Three-Dimensional Reconstruction: A Brief Review, Sensors 19(3), 732(2019).
- K. M. Czajkowski, A. Pastuszczak, and R. Kotyński, Single-pixel imaging with sampling distributed over simplex vertices. Opt. Lett. 44(5),1241-1244 (2019).
- S. M. Jiao, M. J. Sun, Y. Gao, T. Lei, Z. W. Xie, and X. C. Yuan, Motion estimation and quality enhancement for a single image in dynamic singlepixel imaging, Opt. Express 27(9), 12841-12854 (2019).
- L. Bian, J. Suo, Q. Dai, and F. Chen, Experimental comparison of single-pixel imaging algorithms. J. Opt. Soc. Am. A. 35(1), 78-87(2018).
- Z. Zhang, S. Jiao, M. Yao, X. Li, and J. Zhong, Secured single-pixel broadcast imaging, Opt. Express 26(11), 14578-91(2018).
- C. Zhang, W. He, B. Han, M. Liao, D. Lu, X. Peng, and C. Xu, Compressive optical steganography via single-pixel imaging, Opt. Express 27(9), 13469-13478(2019).
- S. Jiao, C. Zhou, Y. Shi, W. Zou, and X. Li, Review on optical image hiding and watermarking techniques, Optics & Laser Technology, 109, 370-80(2019).
- D. Pastor-Calle, A. Pastuszczak, M. Mikołajczyk, and R. Kotyński, Compressive phase-only filtering at extreme compression rates. Opt. Commun. 383, 446-452(2017).
- D. F. Shi, K. X. Yin, J. Huang, K. Yuan, W. Y. Zhu, C. B. Xie, D. Liu, and Y. Y. Wang, Fast tracking of moving objects using single-pixel imaging, Opt. Commun. 440, 155-162 (2019).
- F. Rosenblatt, The perceptron, a perceiving and recognizing automaton Project Para, Cornell Aeronautical Laboratory(1957).
- Y. Freund, and R. E. Schapire, Large margin classification using the perceptron algorithm, Machine learning **37**(3), 277-296(1999).
- 16.G. Labroille, B. Denolle, P. Jian, P. Genevaux, N. Treps, and J. F. Morizur, Efficient and mode selective spatial mode multiplexer based on multi-plane light conversion, Opt. Express 22(13), 15599-15607(2014).
- Q. Zhao, S. Hao, Y. Wang, L. Wang, and C. Xu, Orbital angular momentum detection based on diffractive deep neural network, Opt. Commun. 443, 245-249(2019).
- Y. LeCun, L. Bottou, Y. Bengio, and P. Haffner, Gradient-based learning applied to document recognition, P. IEEE 86(11), 2278-2324(1998).
- T. Radu, Z. Karel, and V. G. Luc, Multi-view traffic sign detection, recognition, and 3D localisation, Machine Vision and Applications, Springer-Verlag(2011).
- 20. H. Xiao, K. Rasul, and R. Vollgraf, Fashion-mnist: a novel image dataset for benchmarking machine learning algorithms, arXiv preprint arXiv:1708.07747(2017).
- P. Latorre-Carmona, V. J. Traver, J. S. Sánchez, and E. Tajahuerce, Online reconstruction-free single-pixel image classification, Image and Vision Computing 86, 28-37(2019).
- 22. Y. Xu, and K. F. Kelly, Compressed domain image classification using a multirate neural network, arXiv preprint arXiv:1901.09983(2019).

- H. Chen, J. Shi, X. Liu, Z. Niu, and G. Zeng, Single-pixel non-imaging object recognition by means of Fourier spectrum acquisition, Opt. Commun. 413, 269-275(2018).
- 24. D. F. Shi, J. Huang, W. W. Meng, K. X. Yin, B. Q. Sun, Y. J. Wang, K. Yuan, C. B. Xie, D. Liu, and W. Y. Zhu, Radon single-pixel imaging with projective sampling, Opt. Express 27(10), 14594-14609(2019).
- A. Krizhevsky, and G. Hinton, Learning multiple layers of features from tiny images, Technical report, University of Toronto 1(4), 7(2009).
- 26.J. Chang, V. Sitzmann, X. Dun, W. Heidrich, and G. Wetzstein, Hybrid optical-electronic convolutional neural networks with optimized diffractive optics for image classification, Scientific reports 8(1), 12324(2018).
- M. Kellman, E. Bostan, M. Chen, and L. Waller, Data-Driven Design for Fourier Ptychographic Microscopy, In 2019 IEEE International Conference on Computational Photography (ICCP), 1-8(2019).