On the fractal basins of convergence of the libration points in the axisymmetric five-body problem: the convex configuration

Md Sanam Suraj^{a,*}, Prachi Sachan^b, Euaggelos E. Zotos^c, Amit Mittal^d, Rajiv Aggarwal^e

^aDepartment of Mathematics, Sri Aurobindo College, University of Delhi, Delhi-110017, India ^bDepartment of Mathematics, University of Delhi, Delhi-110007, India

^cDepartment of Physics, School of Science, Aristotle University of Thessaloniki, GR-541 24, Thessaloniki, Greece

^dDepartment of Mathematics, ARSD College, University of Delhi, Delhi-110021, India

^eDepartment of Mathematics, Deshbandhu College, University of Delhi, Delhi-110019, India

Abstract

In the present work, the Newton-Raphson basins of convergence, corresponding to the coplanar libration points (which act

with N = 4,5 and 7 (e.g., [9], [10], [11], [12]). A series of papers are available on the restricted three and four body problem (e.g., [1-7], [8]).

The gravitational five-body problem has been introduced by [13], where the motion of the fifth body of negligible mass was discussed, with respect to other bodies,

mdsanamsuraj@aurobindo.du.ac.in (Md Sanam Suraj)

On the five-body problem there is a plethora of previous studies, such as [14] and [15] on the rhomboidal fivebody problem, [16] on the five-body problem, where some or even all the primary bodies are sources of radiation and [17] on the axisymmetric five-body problem, when the four primaries are maintaining the axisymmetric central configuration.

In the present paper, we will discuss the basins of convergence, by applying the multivariate version of the Newton-Raphson method in the mathematical model of

^{*}Corresponding author

Email address: mdsanamsuraj@gmail.com,

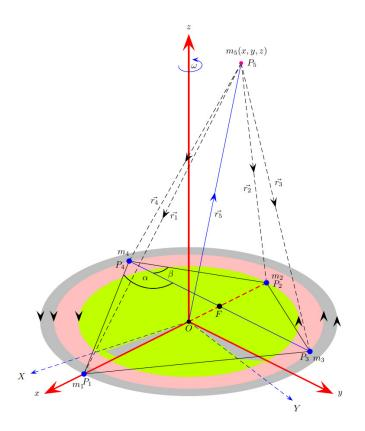


Figure 1: The convex configuration of the axisymmetric five-body problem, with the synodic coordinate system Oxyz and the inertial frame OXYZ. More details are given in the text. (Color figure online).

axisymmetric five-body problem. The analysis of the basins of convergence, associated with the libration points, provides various information regarding the intrinsic properties of the dynamical model. This should be true taking into account that the corresponding iterative scheme contains both the first as well as the second order partial derivative of the effective potential. Therefore it combines the dynamics of the test particle's orbit with the corresponding stability properties. Additionally, the basins of convergence provide the optimal initial conditions which can be used for numerically obtaining the position of the libration points (note that there are no analytic formulae for the position of the libration points). All the abovementioned reasons explain and justify we need to know the convergence properties of a dynamical system.

The layout of the present paper is as follows: the most crucial properties of the dynamical system are described in Section 2. The section 3 explains the parametric evolution of the positions as well as of the stability of the libration points. The following section contains the main numerical results, corresponding to the features of the Newton-Raphson basins of convergence, where as in Section 5, the main results are analyzed and most important conclusions are emphasized. The paper ends with the Section 6 in which an outline of future related works is given.

2. Properties of the dynamical system

In the present paper, we consider the scenario according to which a fifth body with infinitesimal mass m_5 , always referred as the test particle, moves under the mutual gravitational attraction of four primaries, which are set in basic axisymmetric central configuration, as presented in [9].

We have taken P_i , i = 1, 2, ..., 4, with coordinates (x_i, y_i, z_i) , four point-like bodies with masses m_i , in the planar reference plane in which the Ox-axis is taken in such manner that the two primaries $m_{1,2}$ lie on it, while the Oy-axis is perpendicular to Ox-axis and passes through the center of mass of the four-body system with coordinates (0, q, 0). The other two bodies, with masses $m_{3,4}$, are situated in the different half-planes determined by the Ox-axis. When we consider the case, i.e., $g = 0, y_{3,4} \neq 0$, the center of mass coincides with the origin O of the coordinate system and the Ox-axis becomes the axis of symmetry. Thus, the considered case leads to a symmetric configuration where two equal masses $m_{3,4}$ are situated opposite to each other and outside the axis of symmetry, while two bodies $m_{1,2}$ are situated on it. Moreover, the formed four-sided polygon is called convex configuration when the line joining the masses $m_{3,4}$ intersects the Ox-axis at the point F which lies between the masses $m_{1,2}$ (see Fig. 1). In the present scenario, we assume that $(m_2 \ge m_1)$, where as $(m_1 \ge m_2)$ will be the mirror configuration.

According to [9], there are three possible configurations of four bodies with an axis of symmetry passing through the center of two bodies $(P_1 \text{ and } P_2)$, where as the two other bodies of equal masses $(P_3 \text{ and } P_4)$ are situated symmetrically with respect to this axis. Furthermore, the point F located on the axis of symmetry, is the middle point of line joining the center of primaries P_3 and P_4 . In addition, let us take O', the center of mass of P_1, P_3 and P_4 and O is the center of mass of the entire system. On the basis of the position of the points F, O, and O', the following three configurations are possible: (i) the convex configuration: when the point F lies between the primaries P_1 and P_2 . (ii) first concave configuration: the primary P_2 lies between F and O', and (iii) second concave configuration: the primary P_2 lies between O' and P_1 .

In the present paper, we have considered only the first case, i.e., the convex configuration. According to [17], the expression of the time-independent effective potential, in a synodic coordinates system Oxyz is

$$\Omega(x, y, z) = \frac{1}{\Delta} \sum_{i=1}^{4} \frac{m_i}{r_i} + \frac{1}{2} (x^2 + y^2), \qquad (1)$$

where (x, y, z) are the coordinates of the test particle, and $(x_1, y_1, z_1) = (a, 0, 0), (x_2, y_2, z_2) = (b, 0, 0), (x_3, y_3, z_3) = (c, 1, 0),$ and $(x_4, y_4, z_4) = (c, -1, 0)$, while r_i are the distances of the test particle from the primaries P_i , respec-

tively and

$$\begin{aligned} r_{i} &= \sqrt{(x - x_{i})^{2} + (y - y_{i})^{2} + (z - z_{i})^{2}}, \\ m_{3} &= m_{4} = m, \\ a &= (1 - m_{1}) \tan \alpha + m_{2} \tan \beta, \\ b &= -m_{1} \tan \alpha - (1 - m_{2}) \tan \beta, \\ m_{1} &= \frac{(b_{1} + a_{0} - b_{0})b_{0}}{a_{0}b_{1} + a_{1}b_{0} - a_{1}b_{1}}, \\ m_{2} &= \frac{(a_{1} + b_{0} - a_{0})a_{0}}{a_{0}b_{1} + a_{1}b_{0} - a_{1}b_{1}}, \\ a_{0} &= (\cos^{3} \alpha - \frac{1}{8}) \tan \alpha, \\ b_{0} &= (\cos^{3} \beta - \frac{1}{8}) \tan \beta, \\ a_{1} &= (\frac{1}{8} - \cos^{3} \alpha - \cos^{3} \beta) \tan \beta + \frac{1}{(\tan \alpha + \tan \beta)^{2}} \\ &- \frac{1}{8} \tan \alpha, \\ b_{1} &= (\frac{1}{8} - \cos^{3} \alpha - \cos^{3} \beta) \tan \alpha + \frac{1}{(\tan \alpha + \tan \beta)^{2}} \\ &- \frac{1}{8} \tan \beta, \end{aligned}$$

As discussed in [9], the three possible central configurations, in which two are concave configurations while the third one is convex configuration, are subjected to the angle coordinates α and β and therefore must satisfy some conditions. In the present paper, where we consider the case of convex configuration only, the conditions to be simultaneously satisfied are as follows:

$$\begin{aligned} \alpha + 2\beta &> 90^{\circ}, \\ \alpha &< 60^{\circ}, \\ \beta &< \alpha. \end{aligned} \tag{2}$$

Moreover, the quantity Δ is the angular velocity of the synodic frame and given by the formula:

$$\Delta = \frac{m_2/|P_1P_2|^2 + 2m\sin\alpha/|P_1P_3|^2}{P_1O}.$$
(3)

Using the transformation from the inertial to the synodic coordinate system, while scaling the physical quantities, the equations of motion of the test particle in the rotating frame of reference read as:

$$\ddot{x} - 2\dot{y} = \Omega_x, \tag{4a}$$

$$\ddot{y} + 2\dot{x} = \Omega_y, \tag{4b}$$

$$\ddot{z} = \Omega_z,$$
 (4c)

where

$$\Omega_x = x - \frac{1}{\Delta} \sum_{i=1}^4 \frac{m_i(x - x_i)}{r_i^3},$$
(5a)

$$\Omega_y = y - \frac{1}{\Delta} \sum_{i=1}^4 \frac{m_i (y - y_i)}{r_i^3},$$
(5b)

$$\Omega_z = -\frac{z}{\Delta} \sum_{i=1}^4 \frac{m_i}{r_i^3}.$$
(5c)

In the same vein, the second-order partial derivatives of the effective potential function (which will be required to examine the stability of libration points as well as for the multivariate Newton-Raphson iterative scheme) are

$$\Omega_{xx} = 1 - \frac{1}{\Delta} \sum_{i=1}^{4} \left(\frac{m_i}{r_i^3} - \frac{3m_i(x - x_i)^2}{r_i^5} \right), \quad (6a)$$

$$\Omega_{yy} = 1 - \frac{1}{\Delta} \sum_{i=1}^{4} \left(\frac{m_i}{r_i^3} - \frac{3m_i(y - y_i)^2}{r_i^5} \right), \quad (6b)$$

$$\Omega_{zz} = -\frac{1}{\Delta} \sum_{i=1}^{4} \left(\frac{m_i}{r_i^3} - \frac{3m_i(z-z_i)^2}{r_i^5} \right), \quad (6c)$$

$$\Omega_{xy} = \frac{1}{\Delta} \sum_{i=1}^{4} \frac{3m_i(x-x_i)(y-y_i)}{r_i^5} = \Omega_{yx}, \quad (6d)$$

$$\Omega_{yz} = \frac{1}{\Delta} \sum_{i=1}^{4} \frac{3m_i(y-y_i)(z-z_i)}{r_i^5} = \Omega_{zy}, \quad (6e)$$

$$\Omega_{zx} = \frac{1}{\Delta} \sum_{i=1}^{4} \frac{3m_i(z-z_i)(x-x_i)}{r_i^5} = \Omega_{xz}.$$
 (6f)

The system of equations (4a-4c) admits the so-called Jacobi integral of motion (which corresponds to the total orbital energy) and written as:

$$J(x, y, z, \dot{x}, \dot{y}, \dot{z}) = 2\Omega(x, y, z) - (\dot{x}^2 + \dot{y}^2 + \dot{z}^2) = C, (7)$$

where \dot{x}, \dot{y} , and \dot{z} are the velocities, whereas the Jacobian constant is represented by C and it is conserved.

3. The parametric evolution of the libration points and their linear stability

For the existence of the libration points, the necessary and sufficient conditions are

$$\dot{x} = \dot{y} = \dot{z} = \ddot{x} = \ddot{y} = \ddot{z} = 0.$$
 (8)

The positions of the libration points can be depicted easily by solving the following system of equations

$$\Omega_x = 0, \Omega_y = 0, \Omega_z = 0. \tag{9}$$

In this manuscript, we restrict our study only to the coplanar libration points on the configuration (x, y) plane. The

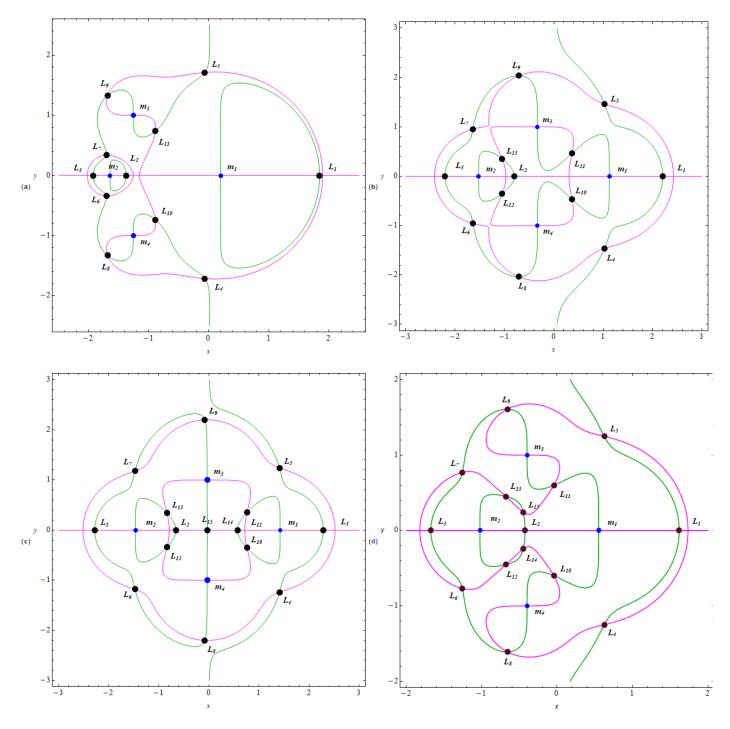


Figure 2: Positions (black dots) and numbering of the libration points (L_i ; i = 1, ..., 11 or 13 or 15) through the intersections of $\Omega_x = 0$ (magenta) and $\Omega_y = 0$ (green), when (a): $\alpha = 55.5^{\circ}$ and $\beta = 21^{\circ}$ (eleven libration points), (b): $\alpha = 55.5^{\circ}$ and $\beta = 50^{\circ}$ (thirteen libration points), (c): $\alpha = 55.5^{\circ}$ and $\beta = 55^{\circ}$ (fifteen libration points), and (d): $\alpha = 43.5^{\circ}$ and $\beta = 31^{\circ}$ (fifteen libration points). The black dots pinpoint the libration points, while the blue dots represent the centers (P_i ; i = 1, 2, 3, 4) of the primaries. (Color figure online).

angle parameters α and β determine the total number of libration points in the coplanar axisymmetric restricted problem of five bodies. We have considered three sets of values of the parameter α and consequently the acceptable range of the parameter β is as follows points,

- $\beta \in [29.686^{\circ}, 34.474^{\circ}]$, there exist 15 libration points, and
- $\hat{\beta} \in [34.475^{\circ}, 43.5^{\circ})$, there exist 13 libration points,

2. when $\alpha = 55.5^{\circ}$,

- $\beta \in (17.25^{\circ}, 23.656^{\circ}]$, there exist 11 libration points,
- 1. when $\alpha = 43.5^{\circ}$, - $\beta \in (23.25^{\circ}, 29.685^{\circ}]$, there exist 11 libration

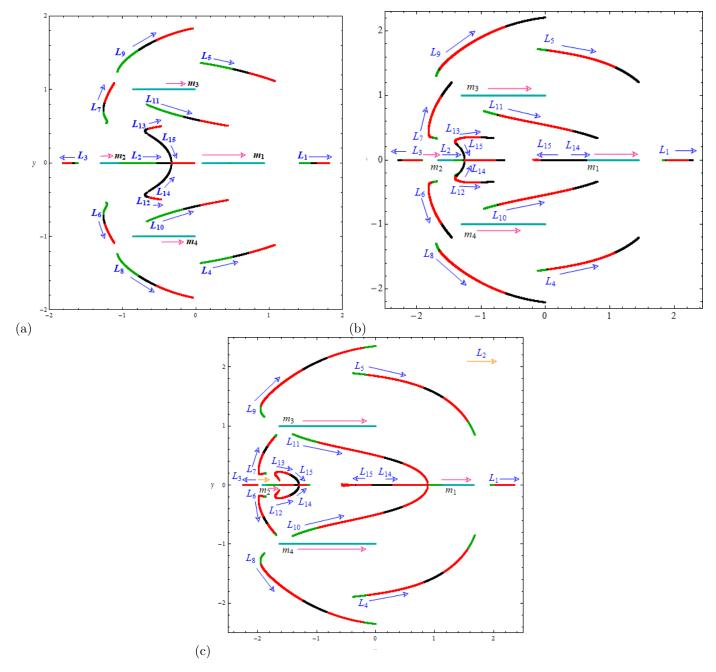


Figure 3: The parametric evolution of the positions of the libration points, L_i , i = 1, ..., 15, in the axisymmetric five-body problem with convex configuration, when (a) $\alpha = 43.5^{\circ}$, and $\beta \in (24^{\circ}, 43.5^{\circ})$; (b) $\alpha = 55.5^{\circ}$, and $\beta \in (22^{\circ}, 55.5^{\circ})$; and (c) $\alpha = 59^{\circ}$, and $\beta \in (16^{\circ}, 59^{\circ})$. The arrows indicate the movement direction of the libration points as the value of the angle parameter β increases. (Color figure online).

- $\beta \in [23.657^{\circ}, 24.280^{\circ}]$, and $\beta \in [50.744^{\circ}, 55.5^{\circ})$, there exist 15 libration points, and
- $\beta \in [24.281^{\circ}, 50.743^{\circ}]$, there exist 13 libration points,
- 3. when $\alpha = 59^{\circ}$,
 - $\beta \in (15.5^{\circ}, 21.680^{\circ}]$, and $\beta \in [57.948^{\circ}, 59^{\circ})$, there exist 11 libration points,
 - $\beta \in [49.627^{\circ}, 54.146^{\circ}]$, there exist 15 libration points and
 - $\beta \in [21.681^\circ, 49.626^\circ]$, and $\beta \in [54.147^\circ, 57.947^\circ]$, there exist 13 libration points.

We observe that there exist either eleven, thirteen or fifteen libration points, depending on the various combinations of the angle parameters α and β . In Fig. 2, we depict how the intersections of the equation $\Omega_x = 0$, (the magenta line) and $\Omega_y = 0$ (the green line) define the positions of the libration points on the configuration (x, y) plane. The numerically evaluated libration points are depicted by the black dots while the blue dots represent the centre of four primaries. It is observed that the total number of the libration points as well as their positions are changed for the different combination of the parameters α and β .

The evolution of the positions of the libration points, as a function of angle parameter β for fixed value of angle parameter α is unveiled in Fig. 3. Here, it observed that the centers of the four primaries move along the straight lines from left to right, as the value of the parameter β increases. In panel (a), the evolution of the positions of the libration points are depicted for fixed $\alpha = 43.5^{\circ}$, while $\beta \in (23.25^{\circ}, 43.5^{\circ})$. We observe that the green, black, and red colors show the intervals of β for which eleven, fifteen and thirteen libration points exist, respectively. It can be noticed that the non-collinear libration points are symmetrical, with respect to the x-axis. Furthermore, as soon as the value of $\beta \approx 29.686^{\circ}$, two pairs of libration points emerge from two points near the x-axis and between the primaries $m_{1,2}$. Two of them, $L_{13,15}$ lie on the upper half of the x-axis, while the other two, $L_{12.14}$ lie on the lower half of the x-axis. We see that as the value of β increases, the libration points $L_{14,15}$ move towards the x-axis and for $\beta = 34.475^{\circ}$ the libration points $L_{14,15}$ move on collision course with libration point L_2 . These libration points mutually annihilate when the collision occurs. On the other hand, the libration points $L_{12,13}$ move away from the x-axis, as β increases. Moreover, the libration points $L_{6,7,8,9}$ move away, while libration points $L_{4.5,10,11}$ move towards the x-axis, as β increases. In Fig. 3b, the evolution of the libration points are illustrated for $\alpha = 55.5^{\circ}$ and $\beta \in (17.25^{\circ}, 55.5^{\circ})$. We may observe that the movement of the libration points are the same as in the previous panel. However, for $\alpha = 59^{\circ}$ and $\beta \in (15.5^{\circ}, 59^{\circ})$, (see panel (c)) there exist 15 libration points for two types of combinations. In first case, three collinear and twelve non-collinear libration points exist, where in the second case five collinear libration points and ten non-collinear libration points exist.

It is very informative to reveal the linear stability of the libration points by shifting the origin of the reference frame to the exact position of the libration point. For this, we apply the transformation:

$$x = x_0 + \xi, \tag{10a}$$

$$y = y_0 + \eta, \quad \xi, \eta << 1.$$
 (10b)

Now expanding the equations of motion (4a-4c) and neglecting higher order terms, the linearized system with respect to ξ and η can be written as:

$$\dot{\Xi} = \Lambda \Xi, \quad \Xi = (\xi, \eta, \dot{\xi}, \dot{\eta})^T, \tag{11}$$

where Ξ denotes the state vector of the test particle, with respect to the libration point, where as the Λ represents the time-independent coefficient matrix of the variational equation which is read as

$$\Lambda = \begin{bmatrix} 0 & 0 & 1 & 0 \\ 0 & 0 & 0 & 1 \\ \Omega_{xx}^0 & \Omega_{xy}^0 & 0 & 2 \\ \Omega_{yx}^0 & \Omega_{yy}^0 & -2 & 0 \end{bmatrix}$$
(12)

where the superscript "0" at the partial derivatives of the second order denotes evaluation at the position of the libration point (x_0, y_0) .

The characteristic equation of the linear system of equations (11) is obtained by setting $\varphi = \lambda^2$, i.e.,

$$k_2\varphi^2 + k_1\varphi + k_0 = 0. (13)$$

where

$$k_{2} = 1,$$

$$k_{1} = 4 - \Omega_{xx}^{0} - \Omega_{yy}^{0},$$

$$k_{0} = \Omega_{xx}^{0} \Omega_{yy}^{0} - (\Omega_{xy}^{0})^{2}.$$

The necessary and sufficient conditions for a libration point to be linearly stable is that all roots of the characteristic equation for λ are pure imaginary. This happens only when the following conditions are satisfied simultaneously,

$$k_1 > 0, \quad k_0 > 0, \quad D = k_1^2 - 4k_0k_2 > 0.$$
 (14)

We have numerically calculated the eigenvalues of the characteristic equation (13) for the libration points evaluated for $\alpha = 43.5^{\circ}, 55.5^{\circ}$, and 59° and for the corresponding permissible ranges of β . We observe that for none of the combinations of the angle variables α and β , the roots of the characteristic equation are pure imaginary. Therefore we conclude that none of the libration points are stable, for any combination of the angle coordinates, in the axisymmetric five-body problem.

In Fig. 4(a-i), we present the evolution of the structure of the three dimensional ZVSs for several values of the Jacobi constant C and for the angle coordinates α and β . It is observed that as the value of the Jacobi constant C decreases (see Fig. 4(a-f)) various doorways appear through which the test particle can enter the several energetically allowed regions of motion. In 4(g-i), the ZVSs are presented for various value of α , where it is seen that the regions of the forbidden motion decrease, as the value of α increases.

4. The Newton-Raphson basins of convergence

The Newton-Raphson method is considered as one of the most fast and accurate iterative method for solving systems of non-linear equations. The associated multivariate iterative scheme is

$$\mathbf{x}_{n+1} = \mathbf{x}_n - \tilde{J}^{-1} f(\mathbf{x}_n), \tag{15}$$

where $f(\mathbf{x}_n)$ represents the system of equations, while the corresponding inverse Jacobian matrix is denoted by \tilde{J}^{-1} . For the present model, the system of the equations reads as

$$\Omega_x(x,y) = 0, \tag{16a}$$

$$\Omega_y(x,y) = 0. \tag{16b}$$

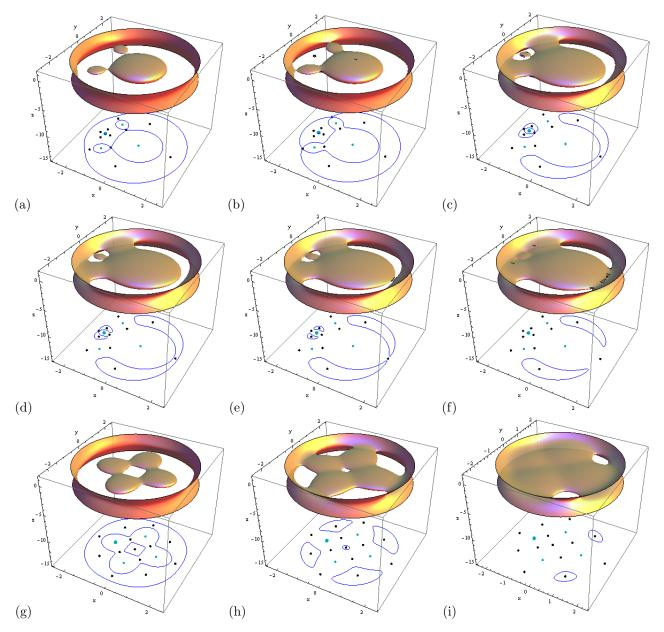


Figure 4: Evolution of the structure of 3-dimensional ZVSs for the axisymmetric five-body problem, as a function of the Jacobi constant C. The projections of these surfaces onto the configuration (x, y) plane are depicted at the bottom of the corresponding bounding box as blue solid lines, while the black and cyan dots represent the positions of the libration points and primaries bodies, respectively. When $\alpha = 45.5^{\circ}, \beta = 21^{\circ}$: (a-upper left) C = 10.6824; (b-upper middle) C = 10.4356; (c-upper right) C = 9.74949; (d-lower left) C = 9.73105; (e-lower middle) C = 9.70163; and (f-lower right) C = 9.64123. The evolution of the ZVSs as a function of α for C = 9.01847 and $\beta = 45^{\circ}$, while (g) $\alpha = 46^{\circ}$; (h) $\alpha = 48.5^{\circ}$; and (i) $\alpha = 51^{\circ}$. (Color figure online).

Moreover, for each coordinate (x, y), the multivariate version of the iterative scheme (15) may decompose into two parts as

$$x_{n+1} = x_n - \left(\frac{\Omega_x \Omega_{yy} - \Omega_y \Omega_{xy}}{\Omega_{yy} \Omega_{xx} - \Omega_{xy}^2}\right)_{(x,y) = (x_n, y_n)}, \quad (17a)$$

$$y_{n+1} = y_n - \left(\frac{\Omega_y \Omega_{xx} - \Omega_x \Omega_{yx}}{\Omega_{yy} \Omega_{xx} - \Omega_{xy}^2}\right)_{(x,y)=(x_n,y_n)}.$$
 (17b)

Recently, the above mentioned iterative scheme has been used to unveil the basins of convergence in various

types of dynamical systems, such as the restricted fivebody problem (e.g., [18]), the restricted four-body problem ([19, 20], [21, 22]), the Sitnikov problem (e.g., [23, 24]), the collinear four-body problem, in the Copenhagen case with a repulsive quasi-homogeneous Manev-type potential (e.g., [25]), the out-of-plane libration points in the case of the few-body problem (e.g., [26], [27]) and of course the restricted three-body problem (e.g., [28, 29]).

The algorithm we follow to determine the Newton-Raphson basins of convergence can be summarized as: we

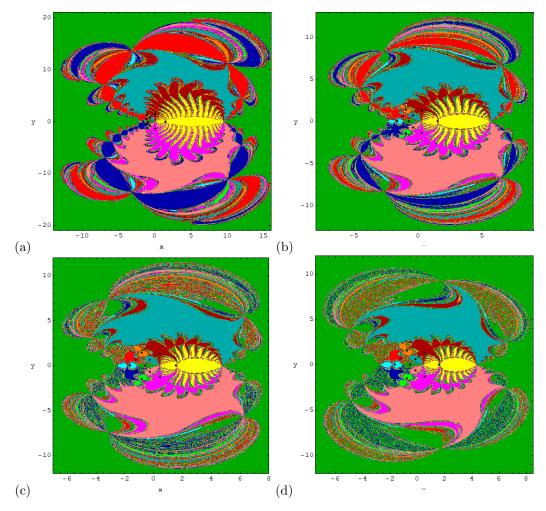


Figure 5: The Newton-Raphson basins of attraction on the configuration (x, y) plane, for the case when eleven libration points exist for fixed value of $\alpha = 43.5^{\circ}$ and for: (a) $\beta = 24^{\circ}$; (b) $\beta = 26^{\circ}$; (c) $\beta = 28^{\circ}$; (d) $\beta = 29.6^{\circ}$. The color code denoting the attractors is as follows: L_1 (yellow); L_2 (darker green); L_3 (cyan); L_4 (magenta); L_5 (crimson); L_6 (blue); L_7 (red); L_8 (green); L_9 (orange); L_{10} (pink); L_{11} (teal); non-converging points (white). (Color figure online).

classify dense, uniform grids of 1024×1024 initial conditions (x_0, y_0) by applying a double scan of the configuration (x, y). During the numerical computations, we request an accuracy of 10^{-15} (regarding the positions of the equilibrium points), while the maximum permissible number of iterations is set to $N_{\text{max}} = 500$.

The following subsections reveal how the angle parameters influence the topology of the Newton-Raphson basins of convergence, associated with the libration points, in the axisymmetric five-body problem. We consider three cases, regarding the total number of the libration points which act as numerical attractors. In each of the cases the basins of convergence are plotted in different and suitable scale to have a better view of the topology of the basins of convergence.

4.1. Case I: eleven libration points exist

We begin with the first case where eleven libration points exist. It can be observed that for $\alpha = 43.5^{\circ}, 55.5^{\circ}$, and 59° the range of the intervals of β are $(23.25^{\circ}, 29.685^{\circ}]$, $(17.25^{\circ}, 23.640^{\circ}]$, and $(15.5^{\circ}, 21.656^{\circ}]\&[57.948^{\circ}, 59^{\circ})$, respectively. In Fig. 5, 8, and 11, we discuss the basins of convergence, when eleven libration points exist.

4.1.1. $\alpha = 43.5^{\circ}$

Our numerical analysis starts with the first subcase, i.e., the case when $\alpha = 43.5^{\circ}$, where three collinear and eight non-collinear libration points exist. In Fig.5(a-d), we depict the evolution of the Newton-Raphson basins of convergence for four different values of the angle parameter β and for a fixed value of α . It can be seen that the well formed basins of convergence is spread all over the configuration (x, y) plane. The domain of the basin of convergence, associated with the central libration point L_2 , has infinite area, whereas the domains of the convergence, associated with all the remaining libration points, are finite. In addition, the neighborhood of the basin boundaries (i.e., the various local areas) are composed by an extremely fractal mixture of initial conditions. It can be noted that the word "fractal" refers to the particular local region which displays a fractal-like geometry.

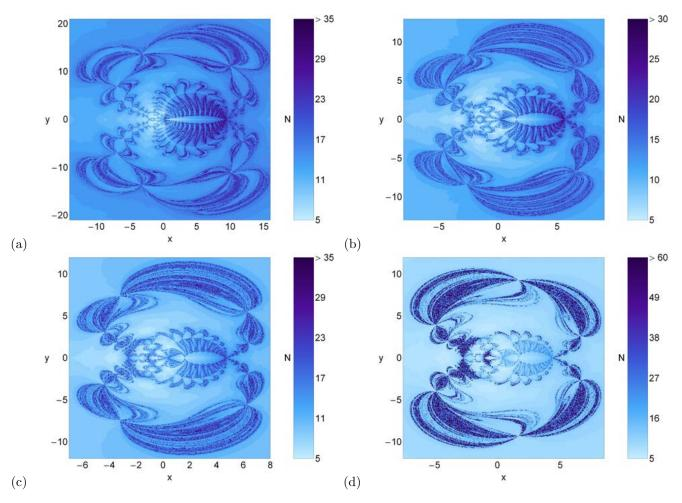


Figure 6: The corresponding distributions of number N of the required iterations for obtaining the Newton-Raphson basins of convergence, shown in Fig. 5(a-d). (Color figure online).

In fig. 5(a-d), it can be observed that the domains of convergence, associated with the libration point L_1 (yellow), look like exotic bugs with many legs and antennas whereas the domains of convergence, associated with $L_{4,5}$ (magenta, crimson), look like butterfly wings. Moreover, the domains of convergence, associated with the libration points $L_{3,8,9}$ (cyan, green, orange), look like an eight-shaped region, which remains almost unperturbed with the increase in angle parameter β . On the other hand, as the angle parameter β increases, the outer boundaries of the basins of convergence become highly chaotic which leads to the fact that it is almost impossible to predict which initial conditions, falling inside these regions, will converge to which attractors.

In Fig. 6, the distribution of the associated number N of iterations required to reach the desired accuracy are depicted, using tones of blue. We may note that the initial conditions falling inside the fractal regions are very slow converging nodes, while the initial conditions falling inside the attracting domains have relatively very fast rate of convergence. In panel (d) of Fig. 6 an interesting phenomenon is observed. For the initial conditions inside the basins of attraction, the required number of iterations is very low

but it increases very fast for those initial conditions which lie inside the chaotic region composed of initial conditions. The following Fig. 7 illustrates the corresponding probability distribution of the iterations. In every panel, the histograms include almost 98% of the corresponding distributions. The philosophy according which the probability P works is as follows: if N_0 initial conditions (x_0, y_0) on the configuration plane converge, after N iterations, to one of the libration points, then $P = \frac{N_0}{N_t}$, where N_t corresponds to total number of initial conditions in each color coded diagram. Moreover, the most probable number of iterations is not constant throughout; it is equal to 10 for all panels (b-d) while for panel-(a), the number of iterations is 15.

4.1.2. $\alpha = 55.5^{\circ}$

We continue our discussion with the case when $\alpha = 55.5^{\circ}$, when the range of the angle parameter $\beta \in (17.25^{\circ}, 23.656^{\circ}]$. In Fig. 8, we present the Newton-Raphson basins of convergence with $\beta = 20^{\circ}, 21^{\circ}, 22^{\circ}, 23^{\circ}$. One can easily observe a very interesting phenomenon associated with the extent of basins of convergence. More precisely, the extent of the basins of convergence associated with the central

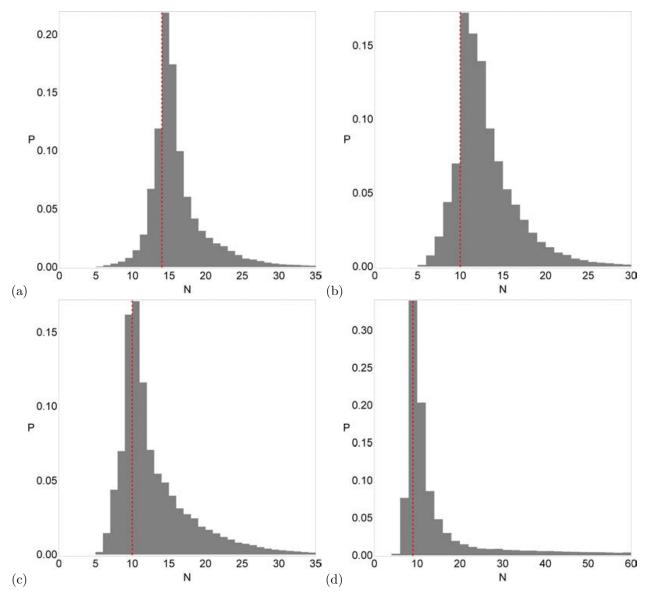


Figure 7: The corresponding probability distributions of the required number of iterations for obtaining the Newton-Raphson basins of convergence, shown in Fig. 5(a-d). The vertical, dashed, red line indicates, in each case, the most probable number N^* of iterations. (Color figure online)

libration point L_4 is infinite where as the extent of the attracting domains of all the other libration points are always finite. As the angle parameter β increases, unpredictable changes occur in the domains of the basins of convergence. In panel (a), the the extent of the basins of convergence associated with the libration points L_6 and L_7 are much higher than all the other basins except of course from the domain of the basins of convergence corresponding to the libration point L_4 , which extends to infinity. Moreover, as we increase the value of the angle parameter β , the area of the basins of attraction of the libration points L_6 and L_7 slowly decrease and the remaining attractors arrogate the configuration space. In panel (c), when $\beta = 22^{\circ}$, the basins of convergence associated with libration points L_{10} and L_{11} are much higher than any other finite domain of convergence. On the other hand in panel (d), almost entire configuration plane which is covered by finite domains of the basins of convergence turn into a chaotic sea, composed of mixtures of initial conditions.

In Fig. 9(a–d), we depict the distribution of the corresponding number (N) of iterations required for obtaining the predefined accuracy where as the probability distribution of the iterations is illustrated in Fig. 10(a–d). We observe that in all the discussed cases, for more than 95% of the initial conditions on the configuration (x, y) plane, the iterative scheme needs not more than 35 iterations to converge to one of the attractors, with predefined accuracy (see panels: 9a-c), while for panel (d) it increases slightly. In addition, the average value of the required number (N)of iterations is not constant and it varies in every panels.

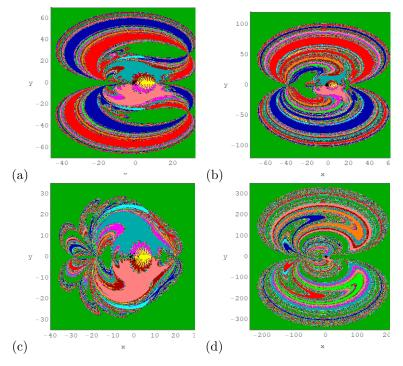


Figure 8: The Newton-Raphson basins of attraction on the configuration (x, y) plane for the case when eleven libration points exist for fixed value of $\alpha = 55.5^{\circ}$ (a) $\beta = 20^{\circ}$, (b) $\beta = 21^{\circ}$, (c) $\beta = 22^{\circ}$, (d) $\beta = 23^{\circ}$. The color code is same as in Fig. 5 (Color figure online).

4.1.3. $\alpha = 59^{\circ}$

This subsection is devoted to the case for the values of angle parameters $\alpha = 59^{\circ}$ and $\beta \in (15.5^{\circ}, 21.680^{\circ}]$. Here, we can notice a tremendous change on the geometry of the basins of convergence with the change in the angle parameter β (see Fig. 11). In panel (a), where $\beta = 16^{\circ}$, most of the area of the finite regions of the basins of convergence is covered by the extent of the basins of convergence associated with the libration points L_6 and L_7 . On the other hand, when $\beta = 18^{\circ}$, the area of the basins of attraction of the libration points L_6 and L_7 decreases drastically and other attractors take over the configuration space. Moreover, in both cases the extent of the basins of convergence associated with the central libration point L_4 is infinite, while the extent of the basins of convergence corresponding to other libration points are finite and well formed. In Fig.11 (c-d), we have analyzed the distributions of the corresponding number (N) of iterations required to obtain the predefined accuracy, while the probability distributions of iterations are depicted in Fig.11 (e-f). It can be easily observed that for more than 95% of the initial conditions on the configuration (x, y) plane, the iterative scheme needs at least 35 iterations to obtain the coveted accuracy. Moreover, the average value of required number (N) of iterations for panel-e is 20 while for panel-f is 16 which shows that it is not constant throughout.

4.2. Case II: thirteen libration points exist

We continue our study with the case when thirteen libration points exist in which three are collinear, while ten are non-collinear. The Newton-Raphson basins of attraction for three different values of the angle parameter α are presented in three different subcases.

4.2.1. $\alpha = 43.5^{\circ}$

In this case for $\alpha = 43.5^{\circ}$, the basins of convergence are illustrated in Fig. 12 for four values of β . We observe that shape as well as the geometry of the basins of convergence change drastically even with a slight change on β . Indeed, the extent of the basins of convergence associated with the central libration point L_2 is infinite, while for all the remaining libration points their domains of convergence are finite. As the value of the angle parameter β increases, the following phenomenon take place on the configuration (x, y) plane.

- The domain of the basins of convergence associated with the collinear libration points $L_{1,3}$ and non-collinear libration points $L_{8,9}$ look like exotic bugs with many legs and antennas.
- Two antenna shaped regions exist in the left and right sides of the well shaped basins of convergence and they are composed by a mixture of initial conditions which converge to non-collinear libration points only. When β increases the antenna shaped regions exist in left side increase, while in right side they are decreasing (see Fig. 12a-c). In panel (d), it can be observed that the antenna shaped region in the left and the right side are now equal and look like heart shaped region.

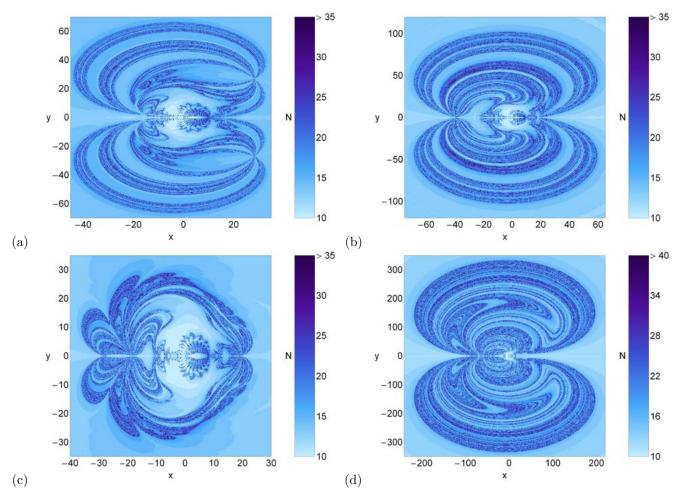


Figure 9: The corresponding distributions of the number N of the required iterations for obtaining the Newton-Raphson basins of convergence, shown in Fig. 8(a-d). (Color figure online).

- In Fig.12a-c, the geometry of the basins of convergence is symmetrical about x-axis while in Fig.12d, the topology of the basins of convergence looks symmetrical about both the axes.
- There exists no evidence in numerical calculations of non-converging initial conditions, whatsoever.

The associated number (N) of the required iterations to obtain the predefined accuracy is depicted in Fig. 13a– d, where as the probability distributions of the iterations are illustrated in Fig. 14a–d. We can observe that more than 95% of the initial conditions on the configuration plane converges to one the attractors within the first 20 iterations. The initial conditions falling inside the region where the basins boundaries separated need much iterations, in comparison to those initial conditions which fall inside the regular domain of convergence.

4.2.2. $\alpha = 55.5^{\circ}$

In Fig. 15a-f, we provide the Newton-Raphson basins of convergence corresponding to the libration points for $\alpha = 55.5^{\circ}$ and six different values of angle parameter β . The color-coded convergence diagrams presented in Fig.

15a-f have substantial influence due to change in the angle parameter β . The most notable changes can be summarized as follows:

- In 15a-e, the extent of the basins of convergence corresponding to the central libration point L_2 is infinite while in 15f, the extent of basins of convergence associated with the libration point L_3 is infinite.
- In 15f, it can be easily seen that most of the configuration plane is covered by basins of convergence corresponding to central libration point L_2 , of course, which is less than the basins of convergence corresponding to L_3 which has infinite extent. Moreover, the other regions on the configuration plane are highly chaotic mixture composed of the initial conditions mainly converges to the collinear libration points L_1 , L_2 and L_3 .
- It can be observed that the basins of convergence associated with the libration point L_1 look like exotic bugs with many legs and antenna. If we see the basins of convergence associated with the libration points whose extent is finite, look like exotic bugs with two

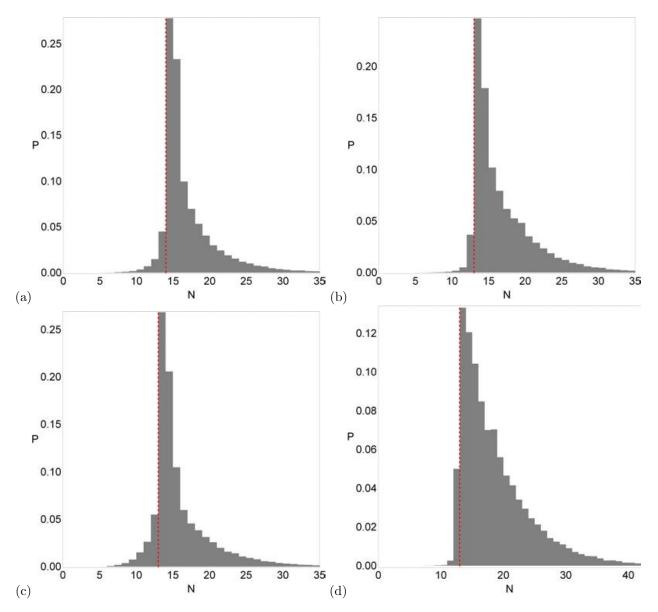


Figure 10: The corresponding probability distributions of the required iterations for obtaining the Newton-Raphson basins of attraction shown in Fig. 8(a-d). (Color figure online).

antennas. These two antennas decrease as the value of β increases.

- Looking at all the panels, we could claim that there exist unpredictable changes in the shape of basins of convergence associated with the libration points when β varies.
- In particular, when we analyze the basins of convergence in panel (c), we observe that the finite basins of convergence corresponding to each libration point look like "magnetic field line" shape. Where as the boundaries separating two domain of basins of convergence are highly chaotic and composed of the initial conditions on configuration (x, y) plane.

In Fig. 16a-f, we have plotted the associated number (N) of required iterations for obtaining the predefined accu-

racy, while in Fig. 17a–f, we have illustrated the probability distributions of iterations. It is seen that 95% of the initial conditions on the configuration plane converges to one of the attractors within the first 20 iterations. In panel (f), it can be observed that the number of iterations required to converge the initial conditions to any attractor is much higher, i.e., N = 45 while for those initial conditions which lie in the domain of the basins of convergence associated with the libration point L_2 is relatively very low i.e., N < 8. Moreover, the probability distributions unveil that the average value of required number of iterations is unpredictable as it neither increases nor decreases if β varies.

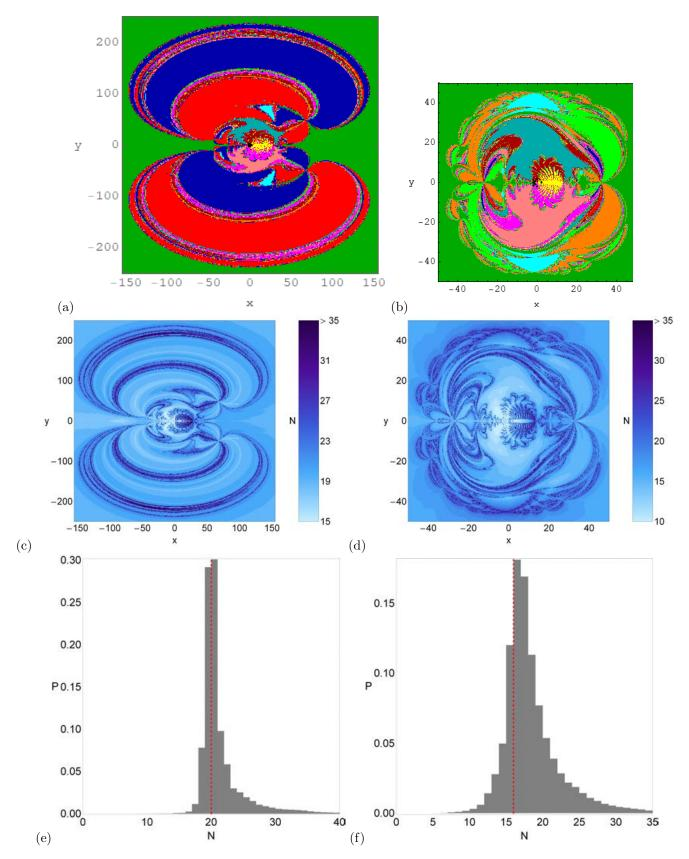


Figure 11: The Newton-Raphson basins of convergence on the configuration (x, y) plane for fixed value of $\alpha = 59^{\circ}$ (a) $\beta = 16^{\circ}$, (b) $\beta = 18^{\circ}$, when 11 libration points exist. The color code is same as in Fig. 5. (Second row): The distribution of the corresponding number N of the required iterations for obtaining the Newton-Raphson basins of convergence. (Third row): The corresponding probability distributions of the required iterations for obtaining the Newton-Raphson basins of convergence. (Color figure online).

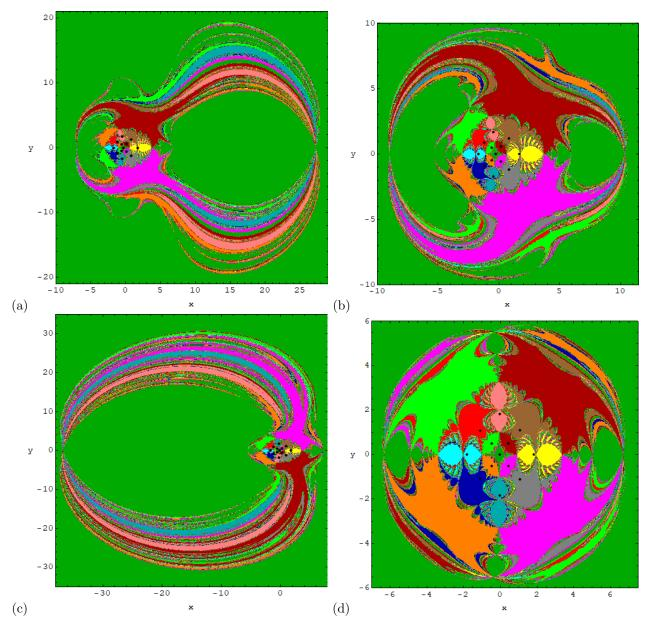


Figure 12: The Newton-Raphson basins of attraction on the configuration (x, y) plane for fixed value of $\alpha = 43.5^{\circ}$ (a) $\beta = 34.888^{\circ}$, (b) $\beta = 36^{\circ}$, (c) $\beta = 38^{\circ}$, (d) $\beta = 43^{\circ}$, when 13 libration points exist. The color code for libration points $L_1, ..., L_{11}$ is same as in Fig.5 while L_{12} (gray), L_{13} (brown) and non-converging points (white). (Color figure online).

4.2.3. $\alpha = 59^{\circ}$

In this case, we have depicted the basins of convergence associated with the libration points when $\beta = 22^{\circ}, 27^{\circ}, 36^{\circ},$ $41^{\circ}, 45^{\circ}$ and 49° in six different panels of Fig. 18. Looking at these panels, we observe a very interesting phenomenon associated with the extent of the basins of convergence. Indeed, the extent of the basins of convergence associated with the collinear libration point L_2 (panels: a-c), L_3 (panel: d), and L_1 (panel: e,f) is always infinite, whereas on the other hand the extent of the basins of convergence associated with the non-collinear libration points are always finite. For further increase in the value of β , the finite domain of the basins of convergence are now surrounded by highly chaotic mixture composed of initial conditions. The

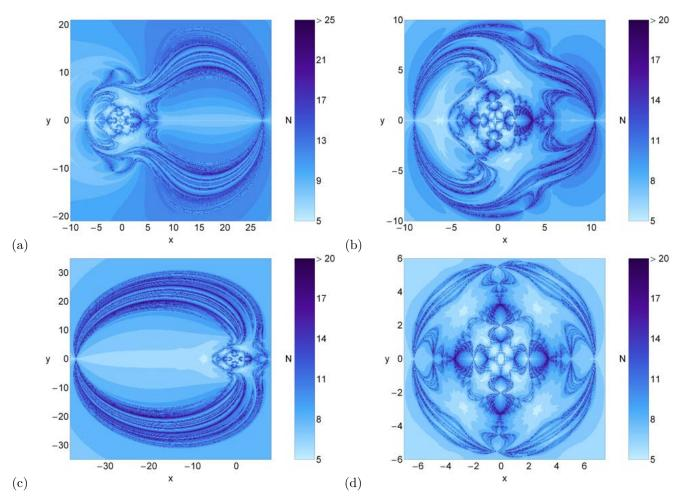


Figure 13: The distribution of the corresponding number N of the required iterations for obtaining the Newton-Raphson basins of attraction shown in Fig.12. (Color figure online).

chaotic mixture in Fig-18f is mainly composed of five types of libration points: (i) the initial conditions attracted by L_5 ; (ii) the initial conditions attracted by L_4 ; (iii) the initial conditions attracted by L_1 ; (iv) the initial conditions attracted by L_2 ; (v) the initial conditions attracted by L_3 ; while in Fig-18-(d, e) the chaotic mixture is composed of initial conditions attracted by almost each of the libration points. Moreover, we do not find any initial conditions for which the multivariate version of the Newton-Raphson iterative scheme does not converge to any of the attractors.

In Fig-19(a-f), the distributions of the corresponding number (N) of iterations necessary to obtain the predefined accuracy are illustrated, using tones of blue. It is very clear from Fig. 19(a-c) that the initial conditions lying inside the basins of attraction converge relatively fast (N < 25) while the initial conditions lying in the vicinity of the basins boundaries have slowest converging points (N > 35). It is interesting to note that the number of iterations required to converge to at least one of the attractors increases (i.e., N > 85) (see Fig-19e) while it is N > 140(see Fig-19f) for the initial conditions falling inside the chaotic regions.

The corresponding probability distributions of the iter-

ations are given in Fig. 20. One can easily observe that the most probable number (N^*) of iteration is not constant, i.e., it varies in each panel. When the angle parameter β varies from 22° to 49° in Fig.-20(a-f) the most probable number (N^*) of iteration varies from 13 (see panel-b, when $\beta = 27$) to 32 (see panel-e, when $\beta = 45$). Therefore, it is not possible to predict for any value of angle parameter β what will be the most probable number (N^*) of iteration.

4.3. Case III: fifteen libration points exist

The last case under consideration concerns the scenario where the axisymmetric five-body problem has 15 libration points. We have considered three subcases based on the value of the angle parameter α .

4.3.1. $\alpha = 43.5^{\circ}$

Our analysis deals with the value of angle parameter $\alpha = 43.5^{\circ}$ in this subcase. In Fig. 21(a–d), we have illustrated the basins of convergence for four different values of the angle parameter β , by using the multivariate version of Newton-Raphson iterative scheme. We observe that in this range of values of angle parameter β , the changes on

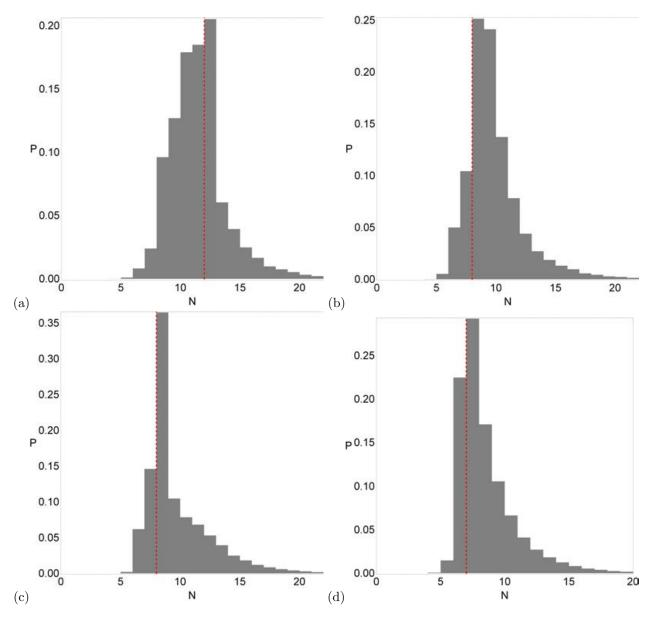


Figure 14: The corresponding probability distributions of the required iterations for obtaining the Newton-Raphson basins of attraction shown in Fig. 12. (Color figure online).

the topology of the basins of convergence on the configuration (x, y) plane, due to the variation of this parameter, are effected substantially.

We can observe that in Fig. 21(a-d), the extent of the basins of convergence associated with the central libration point L_2 is always infinite. On the other hand, the basins of convergence corresponding to other libration points are always finite and well formed. It can be also observed that as the value of angle parameter β increases, the range of the basins of convergence corresponding to finite extent increase. It is clear that the basins of convergence corresponding to responding to the finite domains corresponding to other libration points. As it is seen in Fig. 21(c-d) for the angle parameter $\beta = 34^{\circ}, 34.458^{\circ}$, respectively, the most of fi-

nite domain of the basins of convergence is covered by the domain of convergence associated with the libration points $L_{14,15}$.

The corresponding number (N) of the required iterations for the desired accuracy is illustrated in Fig. 22(ad), whereas the probability distributions of iterations is depicted in Fig. 23(a-d). It is clear that for obtaining the coveted accuracy, the iterative scheme needs not more than 20 iterations for more than 95 % of the initial conditions which are examined. Furthermore, in this case the average value of needed number (N) of iterations in Fig. 23(a-c) remains constant, $N^* = 9$ whereas it is 10 for Fig. 23d, for all examined values of β .

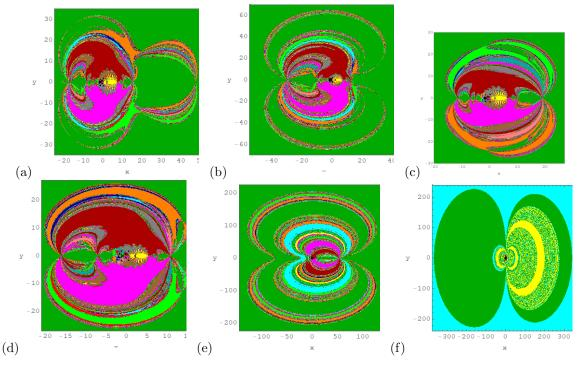


Figure 15: The Newton-Raphson basins of attraction on the configuration (x, y) plane for fixed value of $\alpha = 55.5^{\circ}$ (a) $\beta = 25^{\circ}$, (b) $\beta = 26^{\circ}$, (c) $\beta = 28^{\circ}$, (d) $\beta = 37^{\circ}$, (e) $\beta = 45^{\circ}$, (f) $\beta = 50^{\circ}$, when 13 libration points exist. The color code is same as in Fig. 12. (Color figure online).

4.3.2. $\alpha = 55.5^{\circ}$

We continue with the case where we consider the value of $\alpha = 55.5^{\circ}$, and for four values of angle parameter β are depicted in Fig. 24. It is necessary to note that in Fig. 24a, where $\beta = 24^{\circ}$, there exist three collinear and 12 noncollinear libration points whereas Fig. 24(b-d) corresponds to the case where five collinear and ten non-collinear libration points exist. We can observe that as the value of β increases, the finite regions of the basins of convergence are reduced rapidly and of course the extent of the basins of convergence associated with the libration point L_2 increases.

In Fig. 25, the corresponding number (N) of required iterations is depicted, using tones of blue. Moreover, the associated probability distribution of iterations is presented in Fig. 26(a-d). It is observed that the most probable number N^* is 14 for $\beta = 24^\circ$, then it decreases to 8 when β increases to 51° and it decreases until it reaches $N^* = 6$, the lowest observed value for $\beta = 55^\circ$.

4.3.3. $\alpha = 59^{\circ}$

The present subsection deals with the case when $\alpha = 59^{\circ}$. In Fig. 27, the Newton-Raphson basins of convergence are depicted for five values of the angle parameter β . It is obvious that the extent of the basins of convergence corresponding to libration point L_2 is infinite where as the extent of the basins of convergence corresponding to all the remaining libration points are finite and well shaped. We have observed that the topology of the basins of convergence changes drastically when the angle parameter β increases. Moreover, the topology of the finite extent

of the basins of convergence is neither increasing nor decreasing uniformly. In Fig. 28a-e, we have discussed the associated number (N) of required iterations to obtain the predefined accuracy, whereas the probability distributions of iterations are illustrated in Fig. 29a–e.

5. Concluding remarks

In the present study, the Newton-Raphson basins of convergence were numerically unveiled for the convex configuration case of the axisymmetric five-body problem. In particular, we revealed how the angle parameters α and β influence the basins of convergence associated with the libration points. The multivariate version of the Newton-Raphson iterative scheme was used for unveiling the basins of convergence associated with the equilibrium points on the configuration (x, y) plane. These convergence regions play a very crucial role, since they unveil how each point of the configuration (x, y) plane is numerically attracted by the libration points which act as attractors.

The most notable outcomes of this numerical analysis can be summarized as follows:

- There exist either eleven, thirteen or fifteen libration points for different combination of the angle parameters.
- None of the libration points was found to be stable for the considered values of angle parameters.
- In almost all the cases it has been observed that the basins of convergence corresponding to the libration

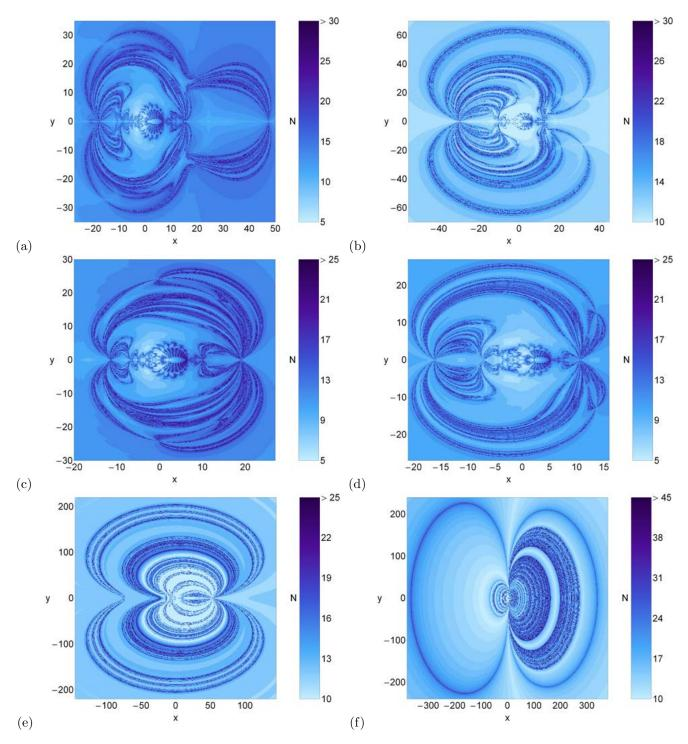


Figure 16: The distribution of the corresponding number N of the required iterations for obtaining the Newton-Raphson basins of attraction shown in Fig. 15. (Color figure online).

point L_2 have infinite extent. Moreover, for some combination of the angle parameters α and β , the libration points $L_{1,3}$ have also infinite extent.

- It is necessary to note that there is no initial conditions on the configuration (x, y) plane which act as nonconverging nodes (i.e., the initial conditions which do not converge) or false-converging nodes to final states different, with respect to the libration points of the system.

- It was found that the average value of the required iterations (N^*) for obtaining the predefined accuracy is not fixed, i.e., it decreases, increases or remains constant with increasing value of the angle parameter β , for different combination with angle parameter α . The graphical illustration of the paper was completed with the help of the latest version 11.3 of Mathematica[®] [30]. For the classification of every set of the initial conditions on the configuration (x, y) plane, we required about 2 hours of CPU time, using a Quad-Core i5 2.67 GHz PC. It should be emphasized that the iterative procedure is effectively ended when an initial condition converge to one of the libration points and the iterative scheme proceeds to next available initial condition.

6. Future work

In this study, we investigated the basins of convergence associated with coplanar libration points of the axisymmetric five-body problem in the convex case only whereas, in [17], the libration points were also found in the concave case of the axisymmetric five-body problem. On this basis, a future paper will be based on the fractal basins of convergence associated with libration points in the concave case. Moreover, the existence of the *out-of-plane* libration points in both types of configurations, i.e., concave and convex cases of the axisymmetric five-body problem will be explored in future. In particular, we will try to reveal how the angle parameters α and β influence the stability as well as the overall basins of convergence, associated with these out-of-plane equilibrium points.

Acknowledgments

- * The authors are thankful to Center for Fundamental Research in Space dynamics and Celestial mechanics (CFRSC), New Delhi, India for providing research facilities.
- * The authors would like to express their warmest thanks to the anonymous referee for the careful reading of the manuscript and for all the apt suggestions and comments which allowed us to improve both the quality and the clarity of the paper.

Compliance with Ethical Standards

- Funding: The authors state that they have not received any research grants.
- Conflict of interest: The authors declare that they have no conflict of interest.

References

- Abouelmagd, E.I., Awad, M.E., Elzayat, E.M.A., Abbas, I.A., Reduction the secular solution to periodic solution in the generalized restricted three-body problem, Astrophys. Space Sci. 350 (2014a) 495–505.
- [2] Abouelmagd, E.I., Guirao, J.L.G., Mostafa, A., Numerical integration of the restricted three-body problem with Lie series, Astrophys. Space Sci. 354 (2014b) 369–378.
- [3] Abouelmagd, E.I., Guirao, J.L.G., Vera, J.A., Dynamics of a dumbbell satellite under the zonal harmonic effect of an oblate body, Commun. Nonlinear Sci. Numer. Simulat. 20 (2015a) 1057– 1069.
- [4] Abouelmagd, E.I., Alhothuali, M.S., Guirao, J.L.G., Malaikah, H.M., The effect of zonal harmonic coefficients in the framework of the restricted three-body problem, Advances in Space Research, 55 (2015b) 1660–1672.

- [5] Abouelmagd, E.I., Mostafa, A., Out of plane equilibrium points locations and the forbidden movement regions in the restricted three-body problem with variable mass. Astrophys. Space Sci. 357 (2015c) 58.
- [6] Abouelmagd, E.I., Guirao, I. L. G., On the purterbed restricted three-body problem. Applied Mathematics and Nonlinear Sciences. 1(1) (2016) 123-144.
- [7] Aggarwal, R., Mittal, A., Suraj, M. S., Bisht, V., The effect of small perturbations in the Coriolis and centrifugal forces on the existence of libration points in the restricted fourbody problem with variable mass. Astron. Nachr. / AN. 339, (2018) 492-512.
- [8] Elshaboury, S.M., Abouelmagd, E.I., Kalantonis, V.S., Perdios, E.A. The planar restricted three-body problem when both primaries are triaxial rigid bodies: Equilibrium points and periodic orbits. Astrophys. Space Sci. 361(9) (2016) 315
- [9] Érdi, B., Czirják, Z., Central configurations of four bodies with an axis of symmetry, Celest. Mech. Dyn. Astron. 125(1) (2016) 33-70
- [10] Hampton, M.,Stacked central configurations: new examples in the planar five-body problem. Nonlinearity, 18 (2005) 2299–2304.
- [11] Hampton, M., Santoprete, M., Seven-body central configurations: a family of central configurations in the spatial seven-body problem. Celestial. Mech. Dyn. Astr. 99 (2007) 293–305.
- [12] Mello, L.F., Fernandes, A.C., Stacked Central Configurations for the Spatial Seven–Body Problem, Qual. Theory Dyn. Syst. 12 (2013) 101.
- [13] Ollöngren, A., On the particular restricted five-body problem. an analysis with computer algebra. J. Symbol. Comput. 6 (1988) 117–126.
- [14] Kulesza, M., Marchesin, M., Vidal, C., Restricted rhomboidal five body problem. J. Phys. A, Math. Theor. 44 (2011) 2813-2821.
- [15] Marchesin, M., Vidal, C., Spatial restricted rhomboidal fivebody problem and horizontal stability of its periodic solutions. Celest. Mech. Dyn. Astr. 115 (2013) 261.
- [16] Papadakis, K.E., Kanavos, S.S., Numerical exploration of the photogravitational restricted five-body problem. Astrophys. Space Sci. 310 (2007) 119.
- [17] Gao, C., Yuan, J., Sun, C., Equilibrium points and zero velocity surfaces in the axisymmetric restricted five-body problem, Astrophys. Space Sci. 362 (2017) 72.
- [18] Zotos, E.E., Suraj, M.S., Basins of attraction of equilibrium points in the planar circular restricted five-body problem, Astrophys. Space Sci. 363 (2018a) 20.
- [19] Suraj, M.S., Mittal, A., Arora, M. et al., Exploring the fractal basins of convergence in the restricted four-body problem with oblateness. Int. J. Non-Linear Mech. 102 (2018a) 62-71.
- [20] Suraj, M.S., Asique, M.C., Prasad, U. et al., Fractal basins of attraction in the restricted four-body problem when the primaries are triaxial rigid bodies. Astrophys. Space Sci. 362 (2017) 211.
- [21] Zotos, E.E., Revealing the basins of convergence in the planar equilateral restricted four-body problem, Astrophys. Space Sci. 362 (2017) 2.
- [22] Zotos, E.E., Equilibrium points and basins of convergence in the linear restricted four-body problem with angular velocity, Chaos, Solitons & Fractals 101 (2017) 8-19.
- [23] Zotos, E.E., Suraj, M.S., Aggarwal, R., Satya, S.K., Investigating the Basins of Convergence in the Circular Sitnikov Three-Body Problem with Non-spherical Primaries, Few-Body System 59 (2018c) 69.
- [24] Zotos, E.E., Satya, S.K., Suraj, M.S., Aggarwal, R., Basins of convergence in the circular Sitnikov four body problem with nonspherical primaries. *Int. J. Bifurcation Chaos*, In press (2018d).
- [25] Suraj, M.S., Zotos, E.E., Kaur, C., Aggarwal, R., et al.: Fractal basins of convergence of libration points in the planar Copenhagen problem with a repulsive quasi-homogeneous Manev-type potential. Int. J. Non-Linear Mech. 103 (2018b) 113-127.
- [26] Suraj, M.S., Aggarwal, R., Kumari, S., Asique, M.C.: Out-ofplane equilibrium points and regions of motion in the photogravitational R3BP when the primaries are hetrogeneous spheroid with three layers. New Astron. 63 (2018c) 15–26.
- [27] Zotos, E.E., On the Newton-Raphson basins of convergence of

the out-of-plane equilibrium points in the Copenhagen problem with oblate primaries, Int. J. Non-Linear Mech., 103~(2018b)~93-103.

- [28] Zotos, E.E., Fractal basins of attraction in the planar circular restricted three-body problem with oblateness and radiation pressure, Astrophys. Space Sci. 361 (2016) 181.
- [29] Zotos, E.E., Basins of convergence of equilibrium points in the pseudo-Newtonian planar circular restricted three-body problem, Astrophys. Space Sci. 362 (2017) 195.
- [30] Wolfram S., The Mathematica Book, 5th Edn.Wolfram Media, Champaign (2003).

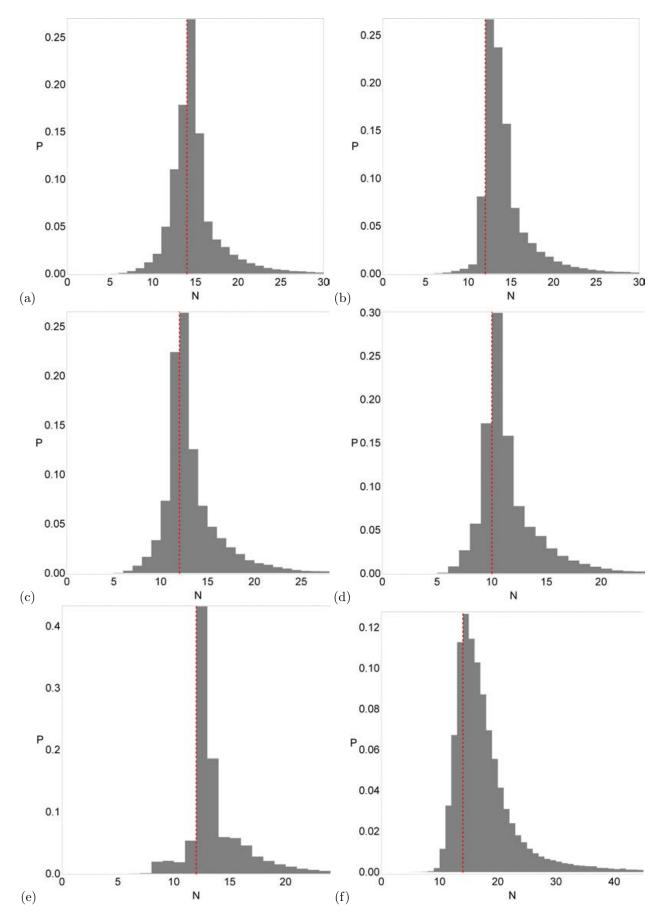


Figure 17: The corresponding probability distributions of the required iterations for obtaining the Newton-Raphson basins of attraction shown in Fig. 15. (Color figure online).

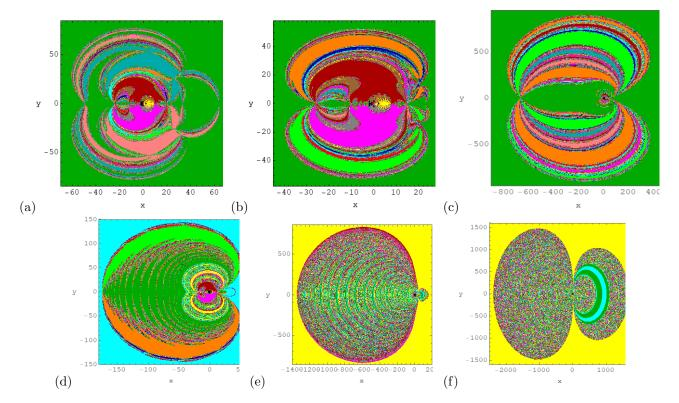


Figure 18: The Newton-Raphson basins of attraction on the configuration (x, y) plane for fixed value of $\alpha = 59^{\circ}$ (a) $\beta = 22^{\circ}$, (b) $\beta = 27^{\circ}$, (c) $\beta = 36^{\circ}$, (d) $\beta = 41^{\circ}$, (e) $\beta = 45^{\circ}$, (f) $\beta = 49^{\circ}$, when 13 libration points exist. The color is same as in Fig. 12. (Color figure online).

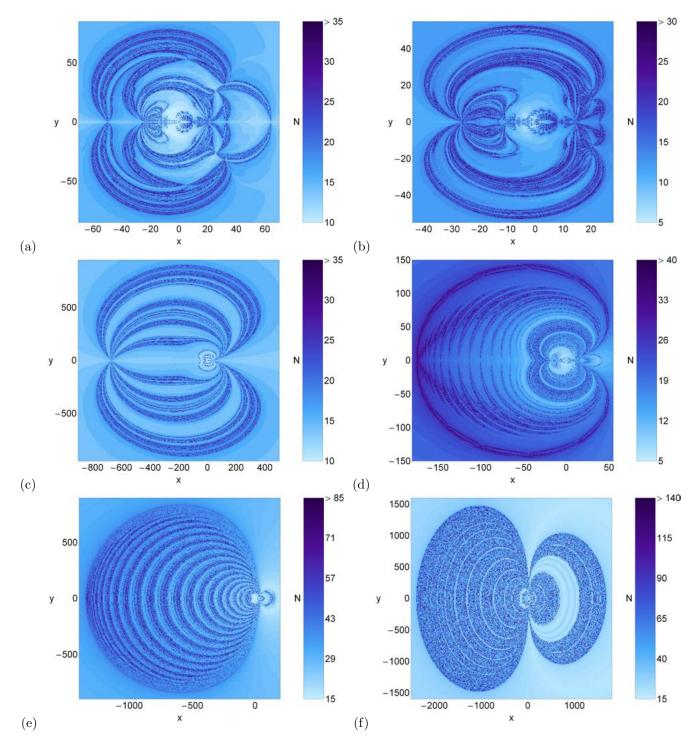


Figure 19: The distribution of the corresponding number N of the required iterations for obtaining the Newton-Raphson basins of attraction shown in Fig.18. (Color figure online).

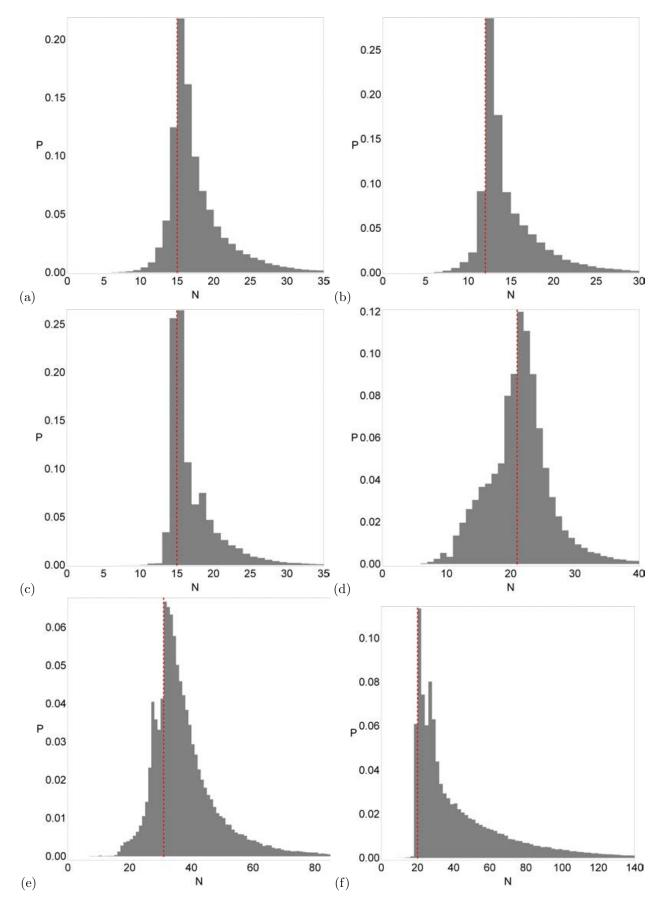


Figure 20: The corresponding probability distributions of the required iterations for obtaining the Newton-Raphson basins of attraction shown in Fig. 18. (Color figure online).

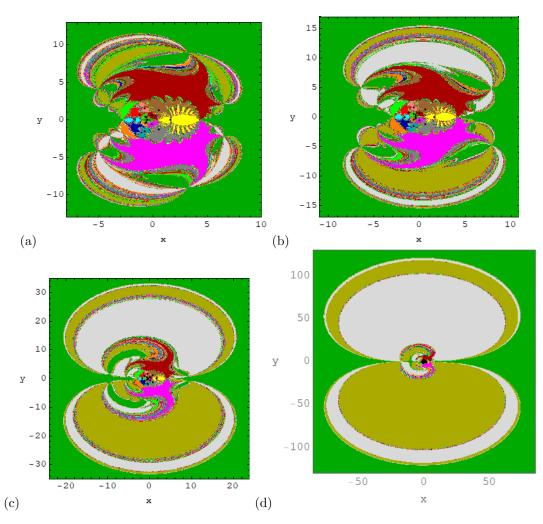


Figure 21: The Newton-Raphson basins of attraction on the configuration (x, y) plane for fixed value of $\alpha = 43.5^{\circ}$ (a) $\beta = 30^{\circ}$, (b) $\beta = 32^{\circ}$, (c) $\beta = 34^{\circ}$, (d) $\beta = 34.458^{\circ}$, when 15 libration points exist. The color code for libration points $L_1, ..., L_{13}$ is same as in Fig.12 while L_{14} (*light grey*), L_{15} (*darker yellow*) and non-converging points (white). (Color figure online).

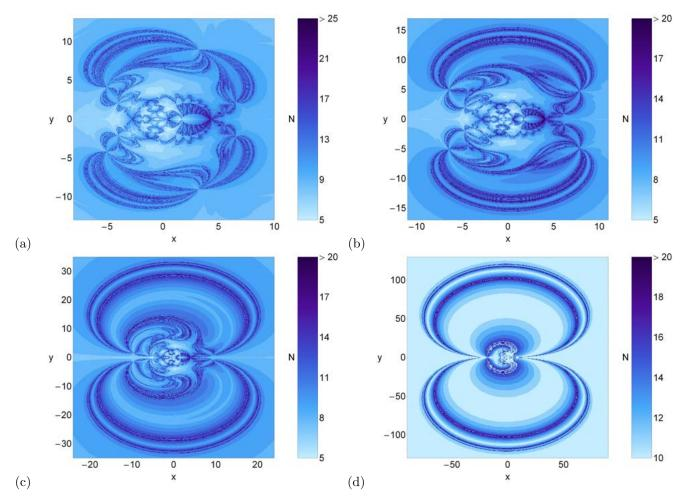


Figure 22: The distribution of the corresponding number N of the required iterations for obtaining the Newton-Raphson basins of attraction shown in Fig.21. (Color figure online).

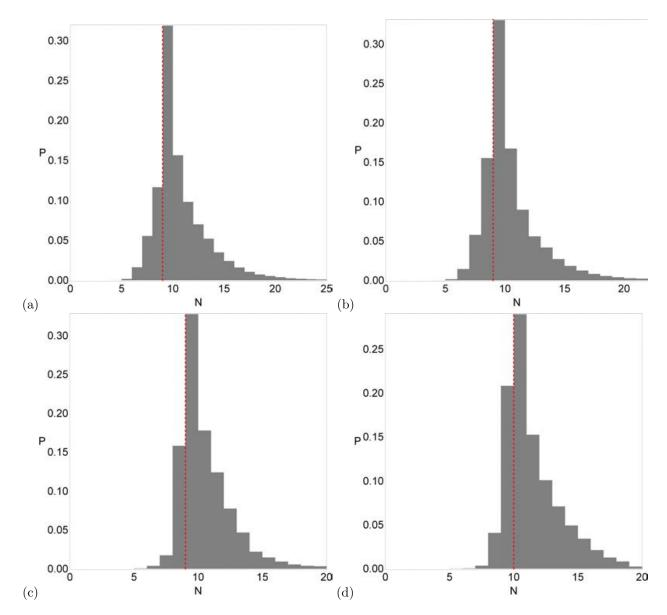


Figure 23: The corresponding probability distributions of the required iterations for obtaining the Newton-Raphson basins of attraction shown in Fig. 21. (Color figure online).

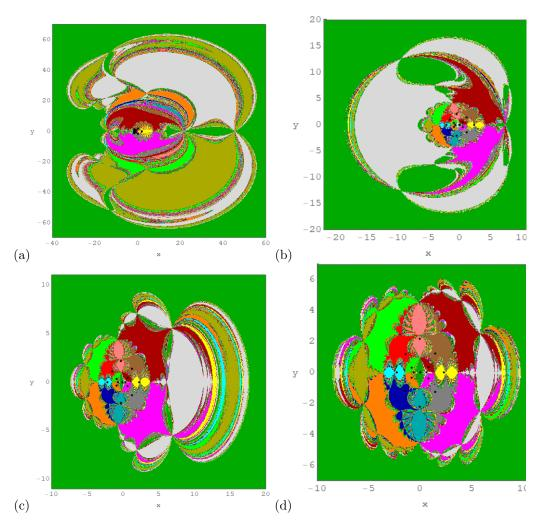


Figure 24: The Newton-Raphson basins of attraction on the configuration (x, y) plane for fixed value of $\alpha = 55.5^{\circ}$ (a) $\beta = 24^{\circ}$, (b) $\beta = 51^{\circ}$, (c) $\beta = 53^{\circ}$, (d) $\beta = 55^{\circ}$ when 15 libration points exist. The color code for libration points $L_1, ..., L_{13}$ is same as in Fig.21. (Color figure online).

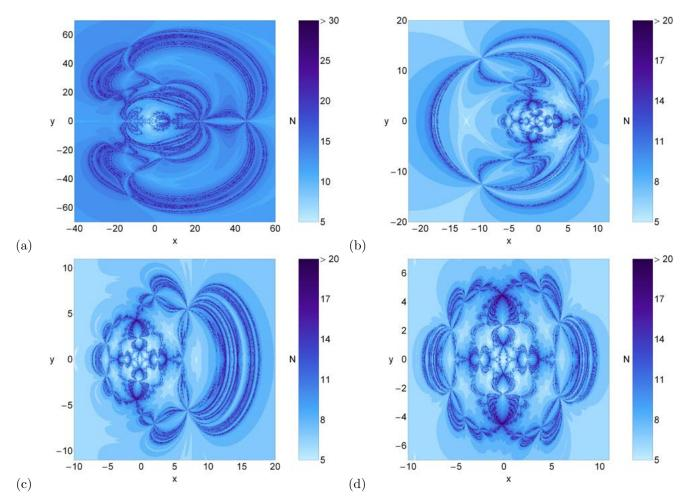


Figure 25: The distribution of the corresponding number N of the required iterations for obtaining the Newton-Raphson basins of attraction shown in Fig. 24. (Color figure online).

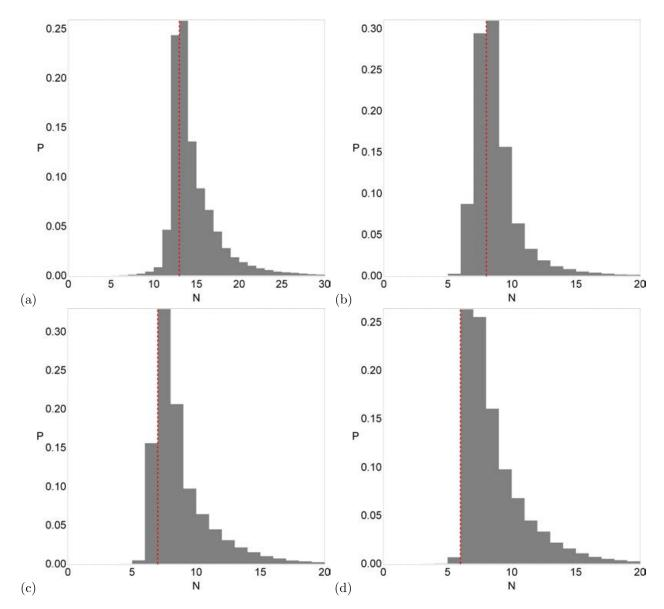


Figure 26: The corresponding probability distributions of the required iterations for obtaining the Newton-Raphson basins of attraction shown in Fig. 24. (Color figure online).

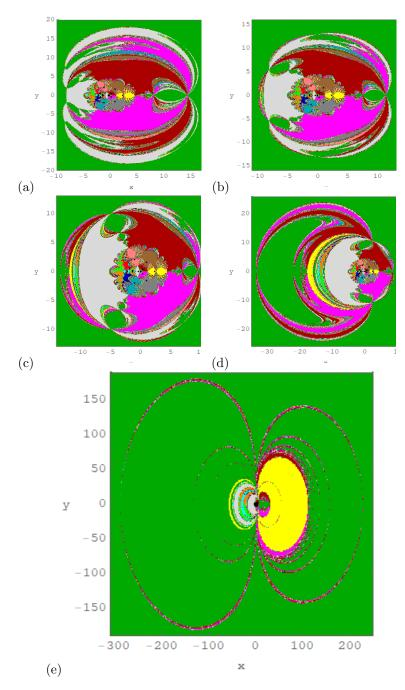


Figure 27: The Newton-Raphson basins of attraction on the configuration (x, y) plane for fixed value of $\alpha = 59^{\circ}$ (a) $\beta = 50^{\circ}$, (b) $\beta = 51^{\circ}$, (c) $\beta = 52^{\circ}$, (d) $\beta = 53^{\circ}$, (e) $\beta = 54^{\circ}$, when 15 libration points exist. The color code for the attractors is same as in Fig. 21. (Color figure online).

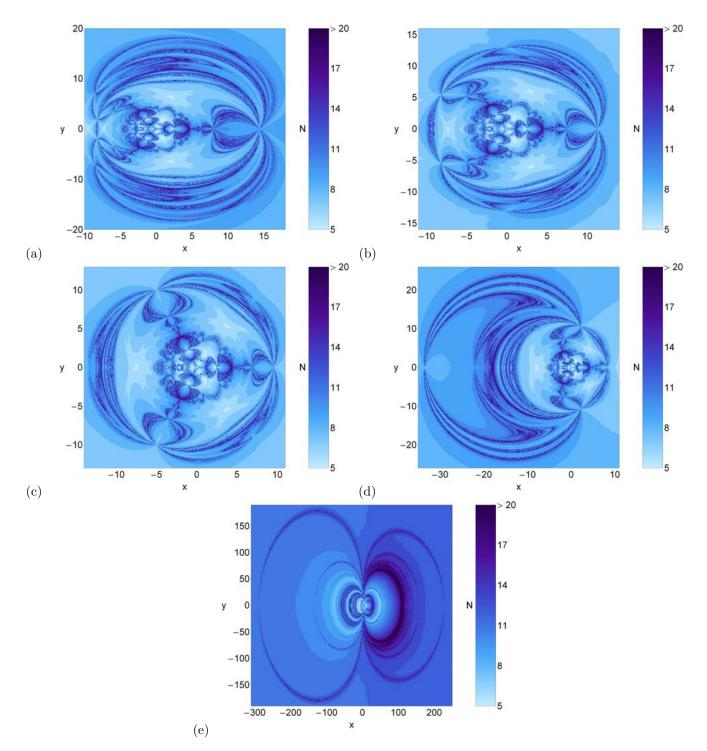


Figure 28: The distribution of the corresponding number N of the required iterations for obtaining the Newton-Raphson basins of attraction shown in Fig.27. (Color figure online).

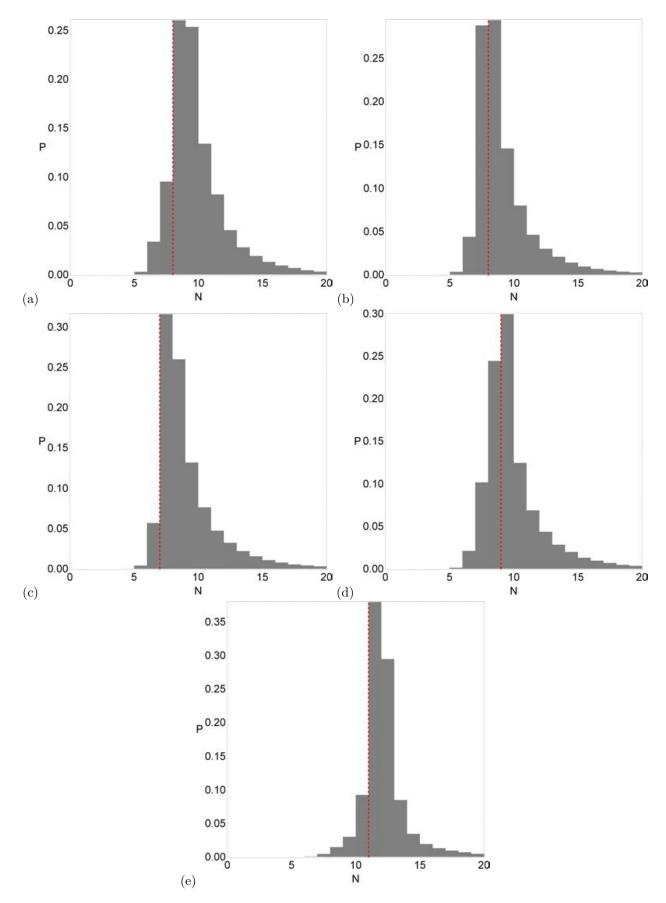


Figure 29: The corresponding probability distributions of the required iterations for obtaining the Newton-Raphson basins of attraction shown in Fig. 27. (Color figure online).