New Active Asteroid (6478) Gault

Man-To Hui (許文韜), ¹* Yoonyoung Kim (김윤영), ² and Xing Gao (高興) ³ ¹Department of Earth, Planetary and Space Sciences, UCLA, 595 Charles Young Drive East, Los Angeles, CA 90095-1567, USA ²Max Planck Institute for Solar System Research, Justus-von-Liebig-Weg 3, D-37077 Göttingen, Germany ³No. 1 Senior High School of Ürumqi, Ürumqi, Xinjiang, China

Accepted XXX. Received YYY; in original form ZZZ

ABSTRACT

Main-belt asteroid (6478) Gault was observed to show cometary features in early 2019. To investigate the cause, we conducted *BVR* observations at Xingming Observatory, China, from 2019 January to April. The two tails were formed around 2018 October 26–November 08, and 2018 December 29–2019 January 08, respectively, and consisted of dust grains of $\gtrsim 20 \ \mu \text{m}$ to 3 mm in radius ejected at a speed of $0.15 \pm 0.05 \ \text{m s}^{-1}$ and following a broken power-law size distribution bending at grain radius $\sim 70 \ \mu \text{m}$ (bulk density 1 g cm⁻³ assumed). The total mass of dust within a 10⁴ km-radius aperture around Gault declined from $\sim 9 \times 10^6$ kg since 2019 January at a rate of 2.28 ± 0.07 kg s⁻¹, but temporarily surged around 2019 March 25, because Earth thence crossed the orbital plane of Gault, within which the ejected dust was mainly distributed. No statistically significant colour or short-term lightcurve variation was seen. Nonetheless we argue that Gault is currently subjected to rotational instability. Using the available astrometry, we did not detect any nongravitational acceleration in the orbital motion of Gault.

Key words: asteroids: general – asteroids: individual (Gault) – methods: data analysis

1 INTRODUCTION

Only recently recognised, active asteroids are a class of solar system small bodies which are indistinguishable from comets observationally but are in dynamically asteroidal orbits (Jupiter Tisserand invariant $T_J \gtrsim 3$; e.g., Jewitt et al. 2015). To date, there are over twenty known members, with a diversity of mass-loss mechanisms including sublimation (e.g., 133P/Elst-Pizarro; Hsieh et al. 2004), rotational instability (e.g., 331P/Gibbs; Drahus et al. 2015), impact (e.g., (596) Scheila; Bodewits et al. 2011; Ishiguro et al. 2011; Jewitt et al. 2011), and thermal fracture (e.g., (3200) Phaethon; Jewitt & Li 2010; Li & Jewitt 2013; Hui & Li 2017). Here we report a discovery of a new member of the class – (6478) Gault (hereafter "Gault").

Gault, formerly designated as 1988 JC1, was discovered at Palomar on 1988 May 12. It has an orbit of semimajor axis a = 2.305 au, eccentricity e = 0.194 and inclination $i = 22^{\circ}$ 8, leading to a Jupiter Tisserand invariant $T_{\rm J} = 3.461$. Before 2019 there was no published literature on the spectral type and rotation period of Gault whatsoever. In 2019 early January, the Asteroid Terrestrial-Impact Last Alert System (ATLAS) team noticed that the asteroid possessed

an obvious narrow tail with high surface intensity, which was absent in previous data taken before early 2018 (Smith et al. 2019), and confirmed by followup observations (e.g., Ye et al. 2019a; Hale et al. 2019). The morphological change has also been monitored by the Zwicky Transient Facility before the discovery by the ATLAS (Ye et al. 2019a,b).

In order to have a better understanding about the massloss mechanism at Gault, and the properties of the object itself, we here present photometric and dynamical analysis based upon optical observations from Xingming Observatory.

2 OBSERVATIONS

We conducted observations of Gault using the 0.6 m f/8 Ritchey-Chrétien NEXT (Ningbo Bureau of Education and Xinjiang Observatory Telescope) at Xingming Observatory, Xinjiang, China. Images were taken through the Johnson system B, V, and R filters by a $2k \times 2k$ CCD. As the telescope did not track the target nonsidereally, we limited the individual exposure times such that the trailing of Gault in the images did not exceed the typical seeing at Xingming ($\sim3''$). The images have a pixel scale of 0."63 pixel⁻¹ and a square field-of-view (FOV) of 0.36 \times 0.36. To maximise

^{*} E-mail: pachacoti@ucla.edu

Table 1. Observing geometry of (6478) Gault. All of the observations were conducted at Xingming Observatory, Xinjiang, China.

Date (UT)	Filter	$t_{\exp} (s)^{a}$	$r_{\rm H}~({\rm au})^{\rm b}$	⊿ (au) ^c	$\alpha \; (^{\circ})^{\rm d}$	$\boldsymbol{\varepsilon} \; (^{\circ})^{\mathrm{e}}$	$\theta_{-\odot}$ (°) ^f	$\theta_{-\mathbf{v}}$ (°) ^g	ψ (°) ^h
2019 Jan 08	BVR	300	2.468	1.850	20.6	117.8	303.8	269.7	11.6
2019 Jan 10	BVR	300	2.464	1.824	20.3	119.7	304.7	269.8	11.6
2019 Jan 11	BVR	300	2.462	1.811	20.1	120.6	305.1	269.9	11.6
2019 Jan 13	BVR	300	2.459	1.786	19.7	122.5	306.0	270.0	11.7
$2019 \ Jan \ 14$	BVR	300	2.457	1.773	19.5	123.5	306.5	270.0	11.7
2019 Jan 17	BVR	300	2.451	1.736	18.9	126.3	308.0	270.2	11.7
2019 Jan 30	BVR	90	2.425	1.592	15.4	139.3	316.5	271.1	11.1
$2019 \ {\rm Feb} \ 02$	BVR	90	2.419	1.563	14.4	142.4	319.1	271.3	10.9
$2019 \ \text{Feb} \ 03$	BVR	90	2.417	1.554	14.1	143.3	320.1	271.4	10.8
$2019 {\rm \ Feb} {\rm \ } 04$	BVR	90	2.415	1.544	13.8	144.4	321.1	271.5	10.7
$2019 \ {\rm Feb} \ 05$	BVR	90	2.413	1.536	13.4	145.4	322.2	271.6	10.6
$2019 { m Feb} 07$	BVR	90	2.409	1.518	12.7	147.5	324.5	271.7	10.3
$2019 { m Feb} 11$	BVR	90	2.401	1.487	11.3	151.5	330.1	272.0	9.8
$2019 { m Feb} 13$	BVR	90	2.397	1.472	10.6	153.5	333.5	272.1	9.5
$2019~{\rm Mar}~07$	BVR	60	2.351	1.385	7.3	162.5	51.6	272.6	4.7
$2019 { m Mar} 10$	BVR	60	2.344	1.383	8.0	160.8	62.6	272.5	3.9
$2019 { m Mar} 11$	BVR	60	2.342	1.384	8.3	160.0	66.0	272.4	3.6
$2019~{\rm Mar}~12$	BVR	60	2.340	1.384	8.6	159.3	68.8	272.4	3.4
$2019~{\rm Mar}~24$	BVR	60	2.314	1.408	13.2	147.9	91.1	271.3	0.1
2019 Mar 26	BVR	60	2.310	1.416	14.1	145.8	93.3	271.0	-0.4
$2019~{\rm Mar}~28$	BVR	60	2.305	1.424	14.9	143.7	95.2	270.8	-1.0
$2019~{\rm Mar}~30$	BVR	60	2.301	1.433	15.7	141.6	96.8	270.5	-1.5
$2019~{\rm Apr}~03$	BVR	60	2.292	1.455	17.2	137.2	99.7	269.9	-2.5
$2019~{\rm Apr}~04$	BVR	60	2.290	1.461	17.6	136.2	100.3	269.7	-2.8

^a Individual exposure time.

^b Heliocentric distance.

^c Topocentric distance.

^d Phase angle (Sun-Gault-observer).

^e Solar elongation (Sun-observer-Gault).

 $^{\rm f}$ Position angle of projected antisolar direction.

^g Position angle of projected negative heliocentric velocity of the comet.

^h Observer to the orbital plane angle of Gault with vertex at the asteroid. Negative values indicate observer below its orbital plane.

the signal from the target we avoided observations in moonlight. The obtained images were bias and dark subtracted and flat-fielded. We summarise our observation information of Gault along with the observing geometry in Table 1. The morphological evolution of Gault is shown in Figure 1.

3 RESULTS

3.1 Photometry

We median combined the nightly images with alignment on Gault and field stars separately, for the sake of better signalto-noise ratios (SNR). The images with registration on stars had aperture photometric reduction using the Pan-STARRS 1 Data Release 1 (PS1 DR1; Chambers et al. 2016) and system transformation in Tonry et al. (2012) to determine the zero-points. The aperture for stars was 6."9 (11 pixels) in radius, and the sky flux was computed in annuli having inner and outer radii 10."4 and 17."3, respectively. We then conducted aperture photometry of Gault in the coadded images with registration on it using a fixed-size photometric aperture of $\rho = 10^4$ km in radius. In this step, we computed the sky flux by measuring the flux in neighbouring annuli with inner and outer radii respectively 1.5× and 2× larger than the aperture radius. As we tested, varying the annulus size has negligible effects on the photometry of Gault.

To remove the changing observing geometry, we reduced the apparent magnitude of Gault in bandpass λ , denoted as $m_{\lambda}(r_{\rm H}, \Delta, \alpha)$, to heliocentric and topocentric distances $r_{\rm H} = \Delta = 1$ au and at phase angle $\alpha = 0^{\circ}$ using

$$m_{\lambda}(1, 1, 0) = m_{\lambda}(r_{\rm H}, \Delta, \alpha) - 5\log(r_{\rm H}\Delta) + 2.5\log\Phi(\alpha), \qquad (1)$$

where $\Phi(\alpha)$ is the compound phase function having the following form:

$$\Phi(\alpha) = \frac{F_{\lambda}(r_{\rm H}, \Delta, \alpha) \Phi_{\rm c}(\alpha)}{F_{\lambda}(r_{\rm H}, \Delta, \alpha) + F_{\rm n,\lambda}(r_{\rm H}, \Delta, 0) \left[\Phi_{\rm c}(\alpha) - \Phi_{\rm n}(\alpha)\right]}.$$
 (2)

Here, F_{λ} is the total flux from both the nucleus and the ejected dust, $F_{n,\lambda}$ is the flux from the nucleus, and Φ_c and Φ_n are the phase functions of the coma and nucleus, respectively (Hui 2018). We approximated Φ_n by the HG formalism (Bowell et al. 1989) with an assumed slope parameter G = 0.15, and Φ_c by the empirical function by Schleicher & Bair (2011). The absolute magnitudes of the bare nucleus were taken from Ye et al. (2019b) and transformed from the PS1 system to the Johnson system using equations by Tonry et al. (2012). Figures 2 shows the magnitudes of Gault as functions of time. No statistically significant colour variation was seen, mainly because of the dominant errors in

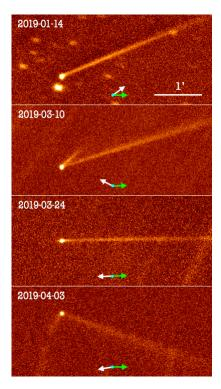


Figure 1. Sample *R*-band images of Gault with the NEXT at Xingming Observatory. Dates in UT and a scale bar applicable to all of the panels are labelled. J2000 equatorial north is up and east is left. The white and green arrows in each panel mark the antisolar direction $\theta_{-\odot}$ and the position angle of the negative heliocentric velocity projected on the sky plane $\theta_{-\mathbf{v}}$, respectively.

the photometric measurements. We obtained the weighted mean values of the colour indices as $B - V = +0.79 \pm 0.06$, $V-R = +0.43\pm0.02$, and $B-R = +1.22\pm0.06$. Therefore, Gault seems too blue to be a S-type asteroid (Dandy et al. 2003), despite that this class of asteroids is dominant in the Phocaea family (Carvano et al. 2001), to which Gault belongs (Nesvorný 2015).

We did attempt to investigate the spin period of Gault with the Xingming observations. Photometry was conducted on individual rather than nightly-combined images from 2019 January, because, thanks to the long exposure time, the SNR of the target was the highest. We still failed to discern any repeating short-term variation patterns in the lightcurve above the photometric uncertainty; the lightcurve is essentially flat. Applying the phase dispersion minimisation technique (Stellingwerf 1978) confirmed that no spin period can be determined, as we found the parameter $\Theta \gtrsim 0.8$ for periods between 0.5 hr and 1 d ($\Theta \approx 0$ for correct periods; see Stellingwerf 1978). Similar to ours, Moreno et al. (2019) also obtained a statistically flat lightcurve of Gault from their independent observations. On the contrary, however, Kleyna et al. (2019) reported the spin period of Gault to be ~ 2 hr. Our failure was possibly caused by the much lower SNR of the target in the uncombined images, the ejected dust around the nucleus, that the nucleus is nearly spherical, or that the line of sight deviated not greatly from the nucleus spin axis.

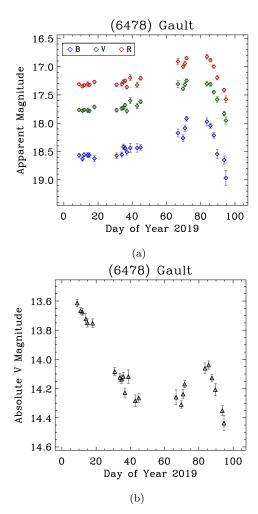


Figure 2. Temporal evolution of (a) apparent and (b) absolute magnitudes of Gault. Time is expressed as Day of Year 2019 (DOY). In panel (a), data of different bandpasses are discriminated by colours. Panel (b) only shows the absolute V-band magnitude, because the other two exhibit similar trends.

3.2 Nongravitational Effect

Anisotropic mass loss of Gault may lead to a detectable nongravitational effect because of conservation of angular momentum. To assess this, we utilised the astrometric measurements of Gault¹, which were debiased according to Farnocchia et al. (2015) and weighted based on Vereš et al. (2017), and performed orbit determination with our modified version of the OrbFit package². Perturbations from the eight major planets, Pluto, the Moon, and the most massive 16 asteroids and the relativistic corrections were taken into account. The planetary and lunar ephemerides DE 431 (Folkner et al. 2014) were exploited. The past activity history of Gault is far from clear. Our quick search for the archival observations using the Solar System Object Image Search (Gwyn et al. 2012) revealed that Gault clearly exhibited a tail feature at least in DECam images

¹ Retrieved from the Minor Planet Center Observation Database (https://minorplanetcenter.net/db_search) on 2019 April 01.
² The original version of the OrbFit package is obtainable from http://adams.dm.unipi.it/~orbmaint/orbfit/.

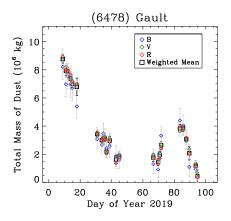


Figure 3. Total mass of dust within the circular aperture of $\rho = 10^4$ km in radius. Data from different bandpasses are distinguished by colours. See Section 4.1 for detailed information.

from 2013 September and 2016 June. We therefore simply assumed the validity of a smooth and symmetric nongravitational force model by Marsden et al. (1973) based on water-ice sublimation. However, as pointed out by Hui & Jewitt (2017) that the isothermal sublimation approximation conflicts with nongravitational effects in Marsden et al. (1973), we instead adopted the hemispherical sublimation model in Hui & Jewitt (2017), whose parameters were obtained from a best fit for a wider heliocentric distance range of $r_{\rm H} \in [0.01, 10]$ au. The six orbital elements along with the radial, transverse and normal (RTN) nongravitational parameters (denoted as A_1 , A_2 and A_3 , respectively; Marsden et al. 1973) of Gault were then treated as free parameters to be solved. Observations with astrometric residuals larger than twice the assigned astrometric uncertainties were discarded (28 out of total 1900 observations with an observing arc from 1984 to 2019), we obtained nondetection $(<3\sigma)$ of the nongravitationa force: $A_1 = (+0.60 \pm 1.63) \times 10^{-11}$ au d⁻², $A_2 = (+1.08 \pm 1.35) \times 10^{-13}$ au d⁻², and $A_3 = (+5.39 \pm 2.33) \times 10^{-11}$ au d⁻². This result did not alter significantly if we adopted a stricter or looser outlier rejection criterion, or only a subset of the whole observing arc (e.g., 1999-2019) were used for orbit determination. We thus conclude that, similar to the majority of the active asteroid (Hui & Jewitt 2017), the mass-loss activity of Gault is not strong enough to exert a detectable nongravitational effect on its orbital motion. The 5σ limits to the RTN nongravitational parameters are $|A_1| \leq 8 \times 10^{-11}$ au d⁻², $|A_2| \leq 7 \times 10^{-13}$ au d⁻², and $|A_3| \leq 10^{-10}$ au d⁻².

4 DISCUSSION

4.1 Mass Loss

The brightness excess of Gault means a larger effective scattering cross-section than that of a bare nucleus. Assuming that the geometric albedo of the ejected dust and that of the nucleus surface are the same ($p_V = 0.1$), and that the optically thin coma is comprised of spherical dust grains of a in radius, bulk density $\rho_d = 1$ g cm⁻³, and following some power-law size distribution $\mathcal{N}(\mathfrak{a}) \propto \mathfrak{a}^{-\gamma}$, we can estimate the total dust mass within the projected circle around Gault of




Figure 4. Sample dust ejection model images of Gault. See Figure 1 for comparison. Note that the nucleus signal is not added in the model.

 $\varrho = 10^4$ km in radius from:

$$\mathcal{M}_{d} = \frac{4}{3} \rho_{d} \eta_{0} \pi R_{n}^{2} \frac{\int_{\alpha_{min}}^{\alpha_{max}} \alpha^{3} d\mathcal{N}(\alpha)}{\int_{\alpha_{min}}^{\alpha_{max}} \alpha^{2} d\mathcal{N}(\alpha)},$$
(3)

where η_0 is the change in the cross-section compared to the effective scattering cross-section of the bare nucleus:

$$\eta_{0} = \frac{1}{\Phi_{c}(\alpha)} \left[\frac{F_{\lambda}(r_{\rm H}, \Delta, \alpha)}{F_{n,\lambda}(r_{\rm H}, \Delta, 0)} - \Phi_{n}(\alpha) \right], \tag{4}$$

and R_n is the nucleus radius estimated from the absolute magnitude of the bare nucleus of Gault (Ye et al. 2019b) assuming $p_V=0.1.$ The parameters $\mathfrak{a}_{\min},\,\mathfrak{a}_{\max}$ and $\mathcal{N}\left(\mathfrak{a}\right)$ were obtained from our morphology analysis (Section 4.2). The result is shown in Figure 3. We can see that, starting from the earliest Xingming observation, the total mass of dust in the aperture continued to decrease from $\mathcal{M}_d \approx 9 \times 10^6 \text{ kg}$ until early 2019 March (DOY \approx 70). It indicates the loss of the dust grains within the photometric aperture greater than the supply of newly released counterparts, if any. We obtained the best-fit mean net mass-loss rate during the period between 2019 January 08 and February 13 to be $\langle \dot{\mathcal{M}}_d \rangle = -2.28 \pm 0.07 \text{ kg s}^{-1}$, which is comparable to some of the known active asteroids such as 133P/(7968) Elst-Pizarro (see Table 2, Jewitt et al. 2015, and citations therein). Interestingly, the object began to brighten starting from DOY \approx 70, peaked around 2019 March 25 (DOY \approx 84), which coincided with the plane-crossing time of Earth, and then declined again. Considering the fact that no new tail corresponding to this brightening was observed afterwards, we prefer that the cause of the brightening in late March was due to the ejected dust grains mainly distributed in the orbital plane of Gault, instead of another outburst event.

Table 2. Parameters used to model the morphology of (6478) Gault. See Section 4.2 for detailed information.

Parameter	Value (Tail A)	Value (Tail B)	Comments
$ \mathbf{v}_{ej} (m \text{ s}^{-1})$	0.15 ± 0.05	0.15 ± 0.05	N/A
u_1	0.0	0.0	Fixed value.
β_{\min}	$\lesssim 0.0002$	$\lesssim 0.0002$	Accuracy limited by nucleus signal.
$\beta_{\rm max}$	0.035 ± 0.005	0.020 ± 0.005	N/A
γ	$\begin{cases} 3.0 \pm 0.1, & \text{for } \beta > 0.0085 \pm 0.0005 \\ 4.2 \pm 0.1, & \text{otherwise} \end{cases}$	$\begin{cases} 3.0 \pm 0.1, & \text{for } \beta > 0.0085 \pm 0.0005 \\ 4.2 \pm 0.1, & \text{otherwise} \end{cases}$	Same $\mathcal{N}(\mathfrak{a})$ for both tails assumed.
$t_{\rm ej}~({ m UT})$	2018 Oct 26-Nov 08	2018 Dec 29-2019 Jan 08	N/A

4.2 Morphology

The observed morphology of Gault can be used to probe physical properties of the ejected dust grains. The position of an ejected dust grain is known once the release time, initial velocity, and parameter β , which is the ratio between the solar radiation pressure acceleration and the local acceleration due to the gravity of the Sun, and also satisfies the relationship $\beta \propto (\rho_d \mathfrak{a})^{-1}$, are given. We applied the threedimensional Monte Carlo dust dynamics model by Ishiguro et al. (2007, 2014) for our morphology analysis. The dust grains were assumed to be ejected isotropically at terminal speeds satisfying the relationship of $|\mathbf{v}_{ej}| = |\mathbf{v}_0| \beta^{u_1}$, where \mathbf{v}_0 is the velocity of dust grains with $\beta = 1$ and u_1 is a constant power index $(u_1 = 0.5 \text{ for sublimation without cohesion})$. Based upon our preliminary tests and previous works on non-sublimation-driven active asteroids (e.g., Moreno et al. 2012), we adopted $u_1 = 0$ here. The best-fit models (Figure 4) were obtained by comparing the surface brightness profiles of the models and Xingming observations. We found that in order to match the observations, the dust-size distribution $\mathcal{N}(\mathfrak{a})$ has to be a broken power law: $\gamma = 4.2 \pm 0.1$ for $\beta \leq (8.5 \pm 0.5) \times 10^{-3}$ (corresponding to dust-grain radius $a \gtrsim 70 \ \mu m$, given the assumed bulk density), and $\gamma = 3.0 \pm 0.1$ for otherwise. The longer tail (Tail A) was formed at an ejection epoch of $t_{ej} = 2018$ October 26–November 08, while the shorter tail (Tail B) was formed at $t_{ej} = 2018$ December 29– 2019 January 08. We used the observations around the time when Earth was nearly in the orbital plane of Gault (see Table 1) to estimate the ejection speed of the dust grains to be $|\mathbf{v}_{ei}| = 0.15 \pm 0.05$ m s⁻¹. Based on the termination points of the tails, we obtained slightly different β_{max} values for the two tails. The results are tabulated in Table 2. In general, our conclusion is in good agreement with Ye et al. (2019b).

Similar physical properties of the two tails possibly indicate that they were formed by the same non-sublimation physical process at Gault. Given the non-impulsive durations of the two mass-loss events, plus the fact that Gault was episodically active at least in 2013 and 2016, we argue that the object is in rotational instability due to the Yarkovsky-O'Keefe-Radzievskii-Paddack (YORP) effect. The ejection speed of the dust grains $|\mathbf{v}_{ej}| \ll |\mathbf{v}_{esc}| \approx 2 \,\mathrm{m} \,\mathrm{s}^{-1}$, where \mathbf{v}_{esc} is the gravitational escape velocity at Gault, along with the YORP spinup timescale shorter than the dynamical timescale of Gault (Kleyna et al. 2019), appear to lend more support on this hypothesis.

5 SUMMARY

We monitored the behaviour of active asteroid (6478) Gault at Xingming Observatory from 2019 January to April. The key conclusions of the analysis are summarised as follows:

(i) Based on our Monte Carlo dust ejection simulation, the two observed tails were formed during two short-lived events that occurred from 2018 October 26 to November 08, and from 2018 December 29 to 2019 January 08, respectively. We infer that the mass-loss activity was caused by rotational instability.

(ii) The dust grains were ejected from the nucleus at a common speed of 0.15 ± 0.05 m s⁻¹ and followed a broken power-law size distribution: $\gamma = 4.2 \pm 0.1$ for $\beta \le (8.5 \pm 0.5) \times 10^{-3}$ (or $\mathfrak{a} \gtrsim 70 \ \mu \text{m}$, assuming $\rho_{\rm d} = 1$ g cm⁻³), and $\gamma = 3.0 \pm 0.1$ for otherwise.

(iii) The total mass of dust within the projected radius 10^4 km from the nucleus generally declined linearly with time from $\mathcal{M}_d\approx 9\times 10^6$ kg since the earliest Xingming observations in early 2019 January at a best-fit rate of $\left<\dot{\mathcal{M}}_d\right>=2.28\pm0.07$ kg s⁻¹. However, it increased in 2019 March, peaked around March 25, and declined again thereafter, which was due to the fact that most of the dust grains were distributed within the orbital plane of the target.

(iv) No statistically significant variations in the short-term light curve and colour indices could be detected. The mean colour indices of Gault are $B - V = +0.79 \pm 0.06$, $V - R = +0.43 \pm 0.02$, and $B - R = +1.22 \pm 0.06$.

(v) No nongravitational effect in its orbital motion was detected. We placed 5σ limits to the RTN nongravitational parameters as $|A_1| \lesssim 8 \times 10^{-11}$ au d⁻², $|A_2| \lesssim 7 \times 10^{-13}$ au d⁻², and $|A_3| \lesssim 10^{-10}$ au d⁻².

ACKNOWLEDGEMENTS

We thank David Jewitt for comments on the manuscript, and the observers who submitted good astrometric measurements of Gault to the Minor Planet Center.

REFERENCES

Bodewits, D., Kelley, M. S., Li, J.-Y., et al. 2011, ApJ, 733, L3 Bowell, E., Hapke, B., Domingue, D., et al. 1989, Asteroids II,

- Tucson, AZ, University of Arizona Press, 524 Carvano, J. M., Lazzaro, D., Mothé-Diniz, T., Angeli, C. A., &
- Florczak, M. 2001, Icarus, 149, 173

6 Hui et al. 2019

- Chambers, K. C., Magnier, E. A., Metcalfe, N., et al. 2016, arXiv:1612.05560
- Dandy, C. L., Fitzsimmons, A., & Collander-Brown, S. J. 2003, Icarus, 163, 363
- Drahus, M., Waniak, W., Tendulkar, S., et al. 2015, ApJ, 802, L8
- Farnocchia, D., Chesley, S. R., Chamberlin, A. B., & Tholen, D. J. 2015, Icarus, 245, 94
- Folkner, W. M., Williams, J. G., Boggs, D. H., Park, R. S., & Kuchynka, P. 2014, Interplanetary Network Progress Report, 196, 1
- Gwyn, S. D. J., Hill, N., & Kavelaars, J. J. 2012, PASP, 124, 579
- Hale, A., Berry, R., & Weiland, H. 2019, Central Bureau Electronic Telegrams, 4594,
- Hsieh, H. H., Jewitt, D. C., & Fernández, Y. R. 2004, AJ, 127, 2997
- Hui, M.-T., & Jewitt, D. 2017, AJ, 153, 80
- Hui, M.-T., & Li, J. 2017, AJ, 153, 23
- Hui, M.-T. 2018, AJ, 156, 73
- Ishiguro, M., Sarugaku, Y., Ueno, M., et al. 2007, Icarus, 189, 169
- Ishiguro, M., Hanayama, H., Hasegawa, S., et al. 2011, ApJ, 740, L11
- Ishiguro, M., Jewitt, D., Hanayama, H., et al. 2014, ApJ, 787, 55
- Jewitt, D., Weaver, H., Mutchler, M., Larson, S., & Agarwal, J. 2011, ApJ, 733, L4
- Jewitt, D., Hsieh, H., & Agarwal, J. 2015, Asteroids IV, P. Michel, F. E. DeMeo, and W. F. Bottke (eds.), University of Arizona Press, Tucson, 895 pp., 221
- Jewitt, D., & Li, J. 2010, AJ, 140, 1519
- Jewitt, D. 2015, AJ, 150, 201
- Kleyna, J. T., Hainaut, O. R., Meech, K. J., et al. 2019, ApJ, 874, L20
- Li, J., & Jewitt, D. 2013, AJ, 145, 154
- Marsden, B. G., Sekanina, Z., & Yeomans, D. K. 1973, AJ, 78, 211
- Moreno, F., Licandro, J., & Cabrera-Lavers, A. 2012, ApJ, 761, L12
- Moreno, F., Licandro, J., Jehin, E., et al. 2019, arXiv:1903.09943
- Nesvorný, D. 2015, NASA Planetary Data System, 234, EAR-A-VARGBDET-5-NESVORNYFAM-V3.0
- Schleicher, D. G., & Bair, A. N. 2011, AJ, 141, 177
- Smith, K. W., Denneau, L., Vincent, J.-B., & Weryk, R. 2019, Central Bureau Electronic Telegrams, 4594,
- Stellingwerf, R. F. 1978, ApJ, 224, 953
- Tonry, J. L., Stubbs, C. W., Lykke, K. R., et al. 2012, ApJ, 750, 99
- Vereš, P., Farnocchia, D., Chesley, S. R., & Chamberlin, A. B. 2017, Icarus, 296, 139
- Ye, Q., Kelley, M. S. P., Bodewits, D., et al. 2019a, The Astronomer's Telegram, 12450,
- Ye, Q., Kelley, M. S. P., Bodewits, D., et al. 2019b, ApJ, 874, L16 $\,$

This paper has been typeset from a $T_{\ensuremath{\text{E}}}X/I\ensuremath{\text{ATE}}X$ file prepared by the author.