Is infinity that far? A Bayesian nonparametric perspective of finite mixture models

Raffaele Argiento

ESOMAS Department, University of Torino and Collegio Carlo Alberto, Torino, Italy and

Maria De Iorio

Yale-NUS College, Singapore and Dept. of Statistical Science, University College London

Abstract

Mixture models are one of the most widely used statistical tools when dealing with data from heterogeneous populations. This paper considers the long-standing debate over finite mixture and infinite mixtures and brings the two modelling strategies together, by showing that a finite mixture is simply a realization of a point process. Following a Bayesian nonparametric perspective, we introduce a new class of prior: the Normalized Independent Point Processes. We investigate the probabilistic properties of this new class. Moreover, we design a conditional algorithm for finite mixture models with a random number of components overcoming the challenges associated with the Reversible Jump scheme and the recently proposed marginal algorithms. We illustrate our model on real data and discuss an important application in population genetics.

Keywords: Bayesian Clustering, Bayesian Mixture Models, Conditional Algorithms, Dirichlet process, Markov Chain Monte Carlo Methods.

1 Introduction

Mixture models are a very powerful and natural statistical tool to model data from heterogeneous populations. In a mixture model, observations are assumed to have arisen from one of M (finite or infinite) groups, each group being suitably modelled by a density typically from a parametric family. The density of each group is referred to as a component of the mixture, and is weighted by the relative frequency (weight) of the group in the population. This model offers a conceptually simple way of relaxing distributional assumptions and a convenient and flexible way to approximate distributions that cannot be modelled satisfactorily by a standard parametric family. Moreover, it provides a framework by which observations may be clustered together into groups for discrimination or classification. For a comprehensive review of mixture models and their applications see McLachlan et al. (2000); Frühwirth-Schnatter (2006) and Fruhwirth-Schnatter et al. (2019). More in details, let $Y \in \mathcal{Y} \subset \mathbb{R}^r$ be the population variable, each observation is assumed to have arisen from one of $0 < M \leq \infty$ groups:

$$f_Y(y \mid P) = \int_{\Theta} f(y \mid \theta) P(d\theta) = \sum_{j=1}^M w_j f(y \mid \tau_j)$$
(1)

where $\{f(\cdot \mid \theta), \theta \in \Theta \subset \mathbb{R}^d\}$ is a parametric family of densities on \mathcal{Y} , while $P(\cdot)$ is an almost sure discrete measure on Θ , and it is referred to as *mixing measure*. Here $\{\tau_j, j = 1, \ldots, M\}$ is

a collection of points in Θ , that defines the support of P. For each $j = 1, \ldots, M$, the density $f(y \mid \tau_j)$ is the kernel of the mixture, and is weighted by w_j , the relative frequency of the group in the population. Model (1) defines a framework by which observations may be clustered together into groups, so that conditionally, data are independent and identically distributed within the groups and independent between groups. To avoid confusion in terminology, in what follows M will denote the number of components in a mixture, i.e. of possible clusters/sub-populations, while by number of clusters, k, we mean the number of allocated components, i.e. components to which at least one observation has been assigned. The latter quantity can only be estimated a *posteriori*.

We believe that in the context of mixture modelling the words cluster and component are often misused in terminology, i.e. the distinction between number of components and number of clusters has generally been overlooked in the parametric world, leading to the criticism that if we fix a priori the number M, we cannot estimate the number of clusters. What needs to be highlighted (see Rousseau and Mengersen, 2011) is that when in a finite mixture model we fix M, we are specifying the number of components (i.e. possible clusters) that corresponds to the data generating process, but still we need to estimate the actual number of clusters in the sample (allocated components). Already Nobile et al. (2004) had pointed out this difference, noticing that the posterior distribution of the number of components M might assigns considerable probabilities to values greater than the number of allocated components. Similar observations have been by Richardson and Green (1997), who specify a prior on the number of components M, highlighting the fact that some of the components might be empty as not all the components might be represented in a finite sample and the data are non-informative on unallocated components. This leads to an identifiability problem for M and, as a consequence, fully non-informative priors cannot be elicited in a mixture context. Nevertheless, Richardson and Green (1997) still focus their inference problem on M and do not investigate the relationship between M and k. More recently, Malsiner-Walli et al. (2016) introduce sparse finite mixture models as an alternative to infinite (nonparametric) mixtures, and impose sparsity to estimate the number of non-empty components in a deliberately overfitting mixture model where M is fixed relatively large. On the other hand, in Bayesian nonparametrics M is set equal to infinity (i.e., $M = \infty$) and the focus of inference is only k. In this work we stress the importance of the distinction between M and k as it will allow us to collocate nonparametric and parametric mixtures in exactly the same framework.

In Bayesian Nonparametrics (i.e., $M = \infty$), the Dirichlet process mixture model (DPM, Lo, 1984; Neal, 2000) – i.e. the Model in (1) where the mixing measure is indeed the Dirichlet process – plays a pivotal role. DPM popularity is mainly due to its high flexibility and mathematical and computational tractability both in density estimation as well as in clustering problems. However, in some statistical applications, the use of the Dirichlet process as a clustering mechanism may be restrictive (see, for instance, Lau and Green, 2007; Miller and Harrison, 2013): the clustering results often depend on the choice of a particular kernel, partitions will typically be dominated by few large clusters (the *rich-get-richer* property), the number of clusters increases as the number of observations n increases (as $\log n$), often leading to the creation of too many non-interpretable singleton clusters. To overcome these drawbacks many alternative mixing measures have been proposed (e.g. Ishwaran and James, 2003; Dey et al., 2012). In particular, Lijoi et al. (2007) replace the Dirichlet process with a large and flexible class of random probability measures obtained by *normalization* of random (infinite dimensional) measures with independent increments. Once again, all these approaches assume $M = \infty$ and focus on estimating k.

On the other hand, in a Bayesian parametric context (i.e., $M < \infty$ almost surely) the most popular approaches are (i) fix M and then focus mainly on density estimation (ii) treat M as a random parameter and make it the focus of inference. Then, conditionally on M = m, the mixture weights (w_1, \ldots, w_m) are chosen according to a m-1 dimensional *Dirichlet* distribution. We refer to the latter model as *finite Dirichlet mixture model* (FDMM). Refer, among the others, to Nobile (1994); Richardson and Green (1997); Stephens (2000) and Miller and Harrison (2018) for more details. The literature is rich of proposals on how to estimate the number of components M, but there is no consensus on the best method. Likelihood based inference typically relies on model choice criteria, such as BIC or the approximate weight of evidence (see Biernacki et al., 2000, for a review). Although in the Bayesian paradigm there are approaches based on model choice criteria, such as DIC, it is usually preferable to perform full posterior inference on M as well, eliciting an appropriate prior. A fully Bayesian approach in FDMM is often based on the reversible jump Markov chain Monte Carlo (Richardson and Green, 1997; Dellaportas and Papageorgiou, 2006) or, alternatively, on the marginal likelihood $p(\boldsymbol{y} \mid M)$. Both methods present significant computational challenges.

Although mainly for computational purposes, the connection between finite and infinite mixture models has been present in the literature for at least two decades since the work of Muliere and Tardella (1998). Since then extensive research effort has been devoted to find approximate representation of the Dirichlet process (e.g. Ishwaran and Zarepour, 2002). Moreover, algorithms for posterior inference of infinite mixture models often truncate the infinite measure and approximate it with a finite mixture with L components, where L is sufficiently large or random (see for instance Ishwaran and James, 2001; Argiento et al., 2016) and, in practice, the inferential problem translates into estimating the number of allocated components (clusters) and the cluster-specific parameters. The focus of this work is to provide a probabilistic treatment of mixture modelling, that reconciles the two approaches: $M = \infty$ and $M < \infty$. This connection has received some attention from a theoretical point of view (see e.g. Miller and Harrison, 2018; Frühwirth-Schnatter and Malsiner-Walli, 2018), but has never been investigated thoroughly and fully resolved.

1.1 Contribution of this work

In this work, instead of approximating an infinite mixture with a parametric one, we show that a finite mixture model is simply a realization of a stochastic process whose dimension is random and has an infinite dimensional support. To this end, we introduce a new class of random measures obtained by normalization of a point process and use it as mixing measures in Model (1). We refer to this new class as *Normalized Independent Finite Point Processes* and we derive the family of prior distributions induced on the data partition by providing a general formula for exchangeable partition probability functions (Pitman, 1996). Finally, we characterize the posterior distribution of the Normalized Independent Finite Point Process. Our construction is exactly in the spirit of Bayesian nonparametrics, as it is based on the normalization of a point process, leading to an almost surely discrete measure. Indeed, there is a fundamental and simple idea behind the construction of almost surely discrete random measures: they can be obtained by normalization of stochastic processes. Already Ferguson (1973) in his seminal work derived the Dirichlet process as normalization of a Gamma process. More recently, Regazzini et al. (2003) propose a new class of nonparametric priors, called *Normalized Random Measures with Independent Increments*, obtained through the normalization of a Lévy process. This latter work has opened the door to one of the most active lines of current research in Bayesian statistics as well as in machine learning. On one hand it has led to the development of nonparametric priors beyond the Dirichlet process (e.g. Lijoi et al., 2010) and on the other the same techniques are widely used for clustering in the machine learning community under the name of *Normalised Completely Random Measures* (e.g. Jordan, 2010).

The class we propose is rich and includes as a particular case the popular finite Dirichlet mixture model. Several inference methods have been proposed for the finite mixture models, of which the most commonly-used are the Reversible Jump Markov chain Monte Carlo (Green, 1995; Richardson and Green, 1997) and the recently proposed marginal algorithm (Miller and Harrison, 2018). The Reversible jump algorithm is a very general technique and has been successfully applied in many contexts, but it can be difficult to implement since it requires designing problem-specific moves, which is often a nontrivial task particularly in high-dimensions. The algorithm proposed by Miller and Harrison (2018), although more efficient and in some ways more automatic, restrains the class of prior distributions for the weights and does not allow inference on the hyper-parameters of the process, which could constitute a serious limitation in complex set-ups. In Miller and Harrison (2018), by integrating out the mixing measure, inference is limited to the number of allocated components and the mean of linear functionals of the posterior distribution of the mixture model. See Gelfand and Kottas (2002) for a discussion of these issues.

Among the main achievements of this work, there is the construction of a Gibbs sampler scheme to simulate from the posterior distribution of the Normalized Finite Independent Point Process, in particular a conditional MCMC algorithm based on the posterior characterization of such process. This algorithm, in the particular case of a Dirichlet prior on the mixture weights, leads to conjugate updating with a substantial gain in computational efficiency over current algorithms. The key result (associated to the nonparametric construction of the process) is to be able to propose transdimensional moves which are automatic and naturally implied by the prior process. We illustrate the proposed prior process through the benchmark example offered by the the Galaxy data (Roeder, 1990) and an important application in population genetics.

The manuscript is structured as follows. In Section 2 we introduce the finite mixture model framework, highlighting the connection between parametric and nonparametric constructions. Section 3 reviews necessary theory from Finite Point Processes. In Section 4 we introduce the prior process, the Normalised Independent Finite Point Process, and discuss its clustering properties, while in Section 5 we characterise its posterior distribution. In Section 6 we show how the new construction leads to efficient conditional and marginal algorithms. In Section 7 we briefly show how the new prior can be used as a component in more complex hierarchies. In Section 8 we discuss possible choices for the prior on the number of mixture components, while Section 9 presents special cases of the process. We conclude the paper with two examples: (i) the Galaxy data example, which provides an opportunity to benchmark our method in Section 10; (ii) a real data genetic application aimed to identify population structure from microsatellites loci genotyped in a sample of thrushes in Section 11. We conclude the paper in Section 12.

2 Finte Mixture Models

In this section we introduce the finite mixture model (FMM) and show how it can be written in three equivalent ways. The first two representations are widely used in the parametric literature, while the last one uses notions typical of random mixing measure (nonparametric) set-ups. Our starting point is the general finite mixture model. Let Y_1, \ldots, Y_n be a set of observations taking values in an Euclidean space \mathcal{Y} . We consider the following mixture model:

$$Y_{i}|\tau_{1}, \dots, \tau_{M}, \mathbf{w}, M \stackrel{\text{iid}}{\sim} \sum_{m=1}^{M} w_{m} f(y \mid \tau_{m})$$

$$\tau_{i} \mid M \stackrel{\text{iid}}{\sim} P_{0}(d\tau), \qquad i = 1, \dots, M$$

$$\mathbf{w} \mid M \sim P_{W}(\mathbf{w})$$

$$M \sim q_{M}$$

$$(2)$$

where $f(\cdot; \tau_m)$ is a parametric density on \mathcal{Y} , which depends on a vector of parameters τ_m . The vector of parameters assume values in $\Theta \subset \mathbb{R}^d$ and is assigned a non-atomic prior density p_0 corresponding to the probability measure P_0 on Θ . The number of components is an important parameter of the mixture model and in a fully Bayesian approach it is given a prior q_M . Conditionally on M, the vector of weights $\mathbf{w} = (w_1, \ldots, w_M)$, which represents the probability of belonging to each mixture component, is given a prior probability P_W on the simplex of dimension M - 1. The model in Eq. (2) can be rewritten in terms of latent variables, since this representation allows for simpler computations. To this end, we need to introduce a latent allocation vector $\mathbf{c} = (c_1, \ldots, c_n)$, whose element c_i denotes to which component observation Y_i is assigned, $c_i \in \{1, \ldots, M\}$. Then the model in (2) is equivalent to:

$$Y_{i}|\theta_{i} \stackrel{\text{ind}}{\sim} f(y \mid \theta_{i}), \qquad i = 1, \dots, n$$

$$\theta_{i}|c_{i} \stackrel{\text{ind}}{\sim} \delta_{\tau_{c_{i}}}(d\theta_{i})$$

$$\tau_{m} \mid M \stackrel{\text{iid}}{\sim} P_{0}(d\tau), \qquad m = 1, \dots, M$$

$$\mathbf{w} \mid M \sim P_{W}(\mathbf{w} \mid M)$$

$$c_{i} \mid M, \mathbf{w} \sim \text{Multinomial}_{M}(1, w_{1}, \dots, w_{M})$$

$$M \sim q_{M}$$

(3)

where δ_{τ} is the Dirac measure assigning unit mass at location τ . Usually P_W is assumed to be a Dirichlet_M(γ, \ldots, γ) distribution, while typical choices for q_M include a discrete uniform on some finite space, a Negative Binomial or a Poisson distribution. Note that prior information about the relative sizes of the mixing weights w_1, \ldots, w_M can be introduced through γ – roughly speaking, small γ favours lower entropy w's, while large γ favours higher entropy w's. In general, the hyperparameter γ is either set equal to a constant (e.g. equal 1 or 1/M) or is assigned a Gamma hyperprior. Frühwirth-Schnatter and Malsiner-Walli (2018) propose a sparsity prior on \mathbf{w} , which allows the number of non-empty components to be much smaller than M, where M is a non-random constant. Alternatively, Miller and Harrison (2018) do not make strong assumptions on the prior on M but, by showing the connection between FMM and exchangeable partition probability functions (eppf), manage to apply the well-developed inferential methods for DPMs to FMMs with significant gains in computational efficiency. The strategy proposed by Miller and Harrison (2018) is limited to the Dirichlet prior on \mathbf{w} and employs a marginal-type of algorithm to perform posterior inference. This approach, often used in DPMs, marginalises over the weights of the mixture and it is most appropriate when the main object of scientific interest is k. In this work we propose a richer construction, where the prior on \mathbf{w} is obtained normalising a finite point process. Advantages of the proposed approach include: (i) extension of the family of prior distributions for the weights; (ii) full Bayesian inference on all the unknowns (in particular M and \mathbf{w}); (iii) possibility of inducing sparsity through appropriate choice of hyper-parameters; (iv) ease of interpretation; (v) possibility of extending the construction to covariate dependent weights and (vi) extension to more general processes.

In a nutshell, we build a general class of finite mixture models by proposing a new prior process for P_W, q_M, P_0 which admits the conventional mixture model described in Eq. (3) as special case. To introduce this new class of prior distributions, which we refer to as *Normalized Independent Finite Point Processes* (Norm-IFPP), we first need to review some background theory and introduce some notation. Then, in Section 9 we provide examples which do not require the prior for the weights to be a Dirichlet distribution.

The theoretical developments are based on the key observation that a realization M, w, τ from the prior on the mixture model parameters defined in Eq. (2) in terms of hierarchical parametric distribution q_M, P_W, P_0 defines an almost surely (a.s.) finite-dimensional random probability measure on the parameter space Θ :

$$P(\theta) = \sum_{m=1}^{M} w_m \delta_{\tau_m}(d\theta) \tag{4}$$

This implies that the joint probability distribution on M, \mathbf{w} and τ induces a distribution on P defined in Eq. (4), whose support is the space of the a.s. finite-dimensional random probability measures on Θ . Moreover, it is straightforward to prove (see Argiento et al., 2019) that by letting $\theta_i = \tau_{c_i}$, as in Eq. (3), the variables $\theta_1, \ldots, \theta_n$ can be considered as a sample from P, i.e. $\theta_1, \ldots, \theta_n | P \stackrel{\text{iid}}{\sim} P$. From this observation, the link between infinite (nonparametric) and finite mixture models becomes evident as the model in Eq. (2) can be easily rewritten as

$$Y_1, \dots, Y_n | \theta_1, \dots, \theta_n \stackrel{ind}{\sim} f(y; \theta_i)$$

$$\theta_1, \dots, \theta_n | P \stackrel{iid}{\sim} P$$

$$P \sim \mathcal{P}$$
(5)

where P is defined in Eq. (4) and \mathcal{P} is the law of P defined via q_M, P_W, P_0 . The main theoretical contribution of this work is to give a constructive definition of \mathcal{P} , introducing a class of FMM for which the weights w_m represent the normalised jumps of a *finite point* process and the parameters τ_m are defined in terms of realisations of the same point process. As in any mixture, θ_i s in Model (5) are equal to one of the τ_m in Eq. (4), depending on which component the *i*th observation is assigned to. The link between finite mixture models and point processes is not unknown, as pointed out in the introduction. In particular, Stephens (2000) highlights this connection, but defines the point process on the complex space of normalized weights (i.e. the union of infinite simplexes). In this work through normalization not only we are able to work on a simpler space, but also to build a new general class of distribution P_W , i.e. a new class of prior for the weights of the mixing measure w.

3 Finite Point Processes

In this section we review some concepts from point process theory which are necessary to construct the Norm-IFPP process. We refer to the books of Daley and Vere-Jones (2007) and Møller and Waagepetersen (2003) for a complete treatment of finite point processes.

Let \mathcal{X} be a complete separable metric space, a *finite point process* X is a random countable subset of \mathcal{X} . In this paper we restrict our attention to processes whose realizations are a finite subset of \mathcal{X} . For any realization of the process, $x \subseteq \mathcal{X}$, let #(x) denote the cardinality of x. The realizations of X are constrained on $N_f = \{x \subseteq \mathcal{X} : \#(x) < \infty\}$. Elements of N_f are called *finite point configurations*. The law of a finite point process is identified by the following quantities:

- 1. a discrete probability density $q_M, M = 0, 1, ...$ determining the law of the total number M (i.e. #(x)) of points of the process,
- 2. for each integer $M \ge 1$, a probability distribution $\Pi_M(\cdot)$ on the Borel sets of \mathcal{X}^M , that determines the joint distribution of the positions of the points of the process, given that their total number is M.

In particular, q_M and Π_M provide a constructive definition of the process which is very useful in simulations. First generate a random integer M from q_M and then, given $M \neq 0$, generate a random set $X = \{\xi_1, \ldots, \xi_M\}$ which is a sample from $\Pi_M(\cdot)$. If M = 0, the random generation stops and X coincides with the empty set.

Note that a point process $X = \{\xi_1, \ldots, \xi_M\}$ is a set of unordered points. To this end, the distributions $\Pi_M(\cdot)$ needs to give equal weight to all M! permutations of the elements in the vector (ξ_1, \ldots, ξ_M) , i.e. $\Pi_M(\cdot)$ must be symmetric. A convenient way to specify the law of X is based on the *Janossy measure* (Daley and Vere-Jones, 2007):

$$J(A_1 \times \cdots \times A_M) = M! q_M \Pi_M (A_1 \times \cdots \times A_M)$$

where the A_m s are Borel-sets of \mathcal{X} , with $\xi_m \in A_m$. The Janossy measure is unnormalised and plays a fundamental role in the study of finite point processes and spatial point patterns. It has a simple interpretation which makes it easy to work with. Let $\mathcal{X} = \mathbb{R}^d$ and let $j(\xi_1, \ldots, \xi_M)$ denote the density of $J(\cdot)$ with respect to the Lebesgue measure with $\xi_m \neq \xi_{\tilde{m}}$ for $m \neq \tilde{m}$. Then $j(\xi_1, \ldots, \xi_M) d\xi_1 \ldots d\xi_M$ is the probability that there are exactly M points in the process, one in each of the distinct infinitesimal regions $(\xi_m, \xi_m + d\xi_m)$. Here, we will use the Janossy measure to characterize the prior and the posterior distribution of the new class of finite discrete random probability measures, i.e. the family of Normalised Independent Finite Point Processes (Norm-IFPP). We now introduce a simplified version of this process which assumes that the points ξ_m are conditionally independent and identically distributed.

Definition 1. Let $\nu(\cdot)$ and $\{q_M, M = 0, 1, ...\}$ be a density on \mathcal{X} and a probability mass function respectively. X is an independent finite point process, $X \sim IFPP(\nu, q_M)$, if

its Janossy density can be written as

$$j(\xi_1, \dots, \xi_M) = M! q_M \prod_{m=1}^M \nu(\xi_m)$$
 (6)

In what follows, our construction is based on Eq. (6).

4 Normalized Independent Finite Point Processes

Let $\Theta \subset \mathbb{R}^d$, for some positive integer d and let \mathcal{X} be $\mathbb{R}^+ \times \Theta$. We denote with $\xi = (s, \tau)$ a point of \mathcal{X} . Let $\nu(s, \tau)$ be a density on \mathcal{X} such that $\nu(s, \tau) = h(s)p_0(\tau)$, where $h(\cdot)$ is a density on \mathbb{R}^+ and $p_0(\cdot)$ is a density on Θ . Finally, we consider only q_M such that $q_0 = 0$, i.e. the prior probability of M = 0 is zero. We consider the independent finite point process $\tilde{P} = \{(S_1, \tau_1), \ldots, (S_M, \tau_M)\}$ with parameters ν and $\{q_M\}$, i.e. $\tilde{P} \sim IFPP(\nu, q_M)$. In what follows, it is easier to introduce a slight change of notation and define $IFPP(h, q_m, p_0) =$ $IFPP(\nu, q_M)$ to highlight the dependence of the process also on $p_0(\cdot)$. Let $\mathcal{M} := \{1, \ldots, M\}$ be the set of indexes corresponding to the points of the process. Since we are assuming that $q_0 = 0$ the random variable $T := \sum_{m \in \mathcal{M}} S_m$ is almost surely larger than 0 so that we can give the following definition:

Definition 2. Let $\tilde{P} = \{(S_1, \tau_1), \ldots, (S_M, \tau_M)\} \sim IFPP(h, q_m, p_0)$, with $q_0 = 0$. A normalized independent finite point process (Norm-IFPP) with parameters $h(\cdot)$, p_0 and $\{q_M\}$ is a discrete probability measure on Θ defined by

$$P(A) = \sum_{m \in \mathcal{M}} w_m \delta_{\tau_m}(A) \stackrel{d}{=} \sum_{m \in \mathcal{M}} \frac{S_m}{T} \delta_{\tau_m}(A)$$
(7)

where $T = \sum_{m \in \mathcal{M}} S_m$ and A denotes a measurable set of Θ . We refer to the process in Eq. (7) as $P \sim \text{Norm} - \text{IFPP}(h, q_m, p_0)$.

The finite dimensional process defined in Eq. (7) belongs to the wide class of species sampling models (see Pitman, 1996) and this will allow us to use all the efficient machinery developed for such models. Let $(\theta_1, \ldots, \theta_n)$ be a sample from a Norm-IFPP. It is well known that sampling from a discrete probability measure induces ties among the θ_i s and, therefore, a random partition of the observations. Let $\rho_n := \{C_1, \ldots, C_k\}$ indicate a partition of the set $\{1, \ldots, n\}$ in k subsets, where $C_j = \{i : \theta_i = \theta_j^*\}$ for $j = 1, \ldots, k \leq n$, and let $\{\theta_1^*, \ldots, \theta_k^*\}$ denote the set of distinct θ_i s associated to each C_i . The marginal law of $(\theta_1, \ldots, \theta_n)$ has a unique characterization:

$$\mathcal{L}(d\theta_1,\ldots,d\theta_n) = \mathcal{L}(\rho_n,d\theta_1^\star,\ldots,d\theta_k^\star) = \pi(n_1,\ldots,n_k) \prod_{j=1}^k P_0(d\theta_j^\star)$$

where $n_j = \#(C_j)$, $\sum_{j=1}^k n_j = n$ and $\pi(\cdot)$ is the exchangeable partition probability function (eppf) associated to the random probability P (Pitman, 1996). For each n, the eppf π is a probability law on the set of the partitions of $\{1, \ldots, n\}$, which determines the (random) number of clusters k and the numerosity of each cluster C_i . The partition is exchangeable because its law depends only on the number and size of the clusters, and not on the allocation of the individuals to each clusters. The eppf is a key tool in Bayesian analysis as mixture models can be rewritten in terms of random partitions and such equivalence is often exploited to improve computational efficiency, in particular of marginal algorithms (Lijoi et al., 2010). The following proposition provides an expression for the eppf of a Norm-IFPP measure.

Theorem 1. Let (n_1, \ldots, n_k) be a vector of positive integers such that $\sum_{j=1}^k n_j = n$. Then, the eppf associated with a Norm-IFPP (h, p_0, q_M) is

$$\pi(n_1, \dots, n_k) = \int_0^{+\infty} \frac{u^{n-1}}{\Gamma(n)} \left\{ \sum_{m=0}^\infty \frac{(m+k)!}{m!} \psi(u)^m q_{m+k} \right\} \prod_{j=1}^k \kappa(n_j, u) du$$
(8)

where $\psi(u)$ is the Laplace transform of the density h(s), i.e.

$$\psi(u) := \int_0^\infty e^{-us} h(s) ds \tag{9}$$

and

$$\kappa(n_j, u) := \int_0^\infty s^{n_j} e^{-us} h(s) ds = (-1)^{n_j} \frac{d}{du^{n_j}} \psi(u)$$

Proof: See Appendix \blacksquare

For what follows it is important to highlight the difference between M and k. The number of components of the finite mixture M is given by a realisation of the process in Eq. (7). On the other hand, k denotes the number of non-empty (allocated) components, with $k \leq M$. This difference has been noted before in the literature (see, for example, Nobile et al. (2004); Miller and Harrison (2018); Frühwirth-Schnatter and Malsiner-Walli (2018)). Suppose that a realization from \mathcal{P} is a discrete measure with M = 4 atoms in Eq. (4) and $\boldsymbol{\tau} =$ (0.2, 2.4, 1.5, 4.1). Furthermore we have a realization from $P, \theta = (0.2, 0.2, 4.1, 2.4, 0.2, 2.4)$ with n = 6. Then the allocated components are k = 3 and the total number of mixture components is M = 4. Note that the representation in Eq. (7) implies that the jumps of the point process, indexed by the elements of $\mathcal{M} = \{1, \ldots, M\}$, correspond to the components of the finite mixture, and their relative size defines the weights. More formally, we denote by $\mathcal{M}^{(a)}$ the set of indexes of allocated jumps of the Process (7), i.e. the indexes $m \in \mathcal{M}$ corresponding to some jumps S_m such that there exists a location for which $\tau_m = \theta_i^{\star}$, i = $1, \ldots, k$. The remaining values of \mathcal{M} correspond to the *non-allocated* jumps and we denote this set with $\mathcal{M}^{(na)}$. We use the superscripts (a) and (na) for random variables related to allocated and non-allocated jumps respectively.

One of the main focus of inference when using finite mixture models is to determine the clustering allocation of the observations. The eppf gives the prior distribution on the space of possible partitions. Moreover, marginalising over the cluster sizes, it is also possible to derive the implied prior distribution on the number of clusters, k, which corresponds to the number of allocated components.

Corollary 1. Under the assumptions of Theorem 1, the marginal prior probability of sampling a partition with k clusters is given by

$$p_k^{\star} = \Pr\{M^{(a)} = k\} = \int_0^{+\infty} \frac{u^{n-1}}{\Gamma(n)} \left\{ \sum_{m=0}^{\infty} \frac{(m+k)!}{m!} \psi(u)^m q_{m+k} \right\} B_{n,k}(\kappa(\cdot, u))$$
(10)

where k = 1, ..., n, and $B_{n,k}(\kappa(\cdot, u))$ is the partial Bell polynomial (Pitman, 2006) over the sequence of coefficients { $\kappa(n, u), n = 1, 2, ...$ }.

Proof: See Appendix A.2 \blacksquare

Moreover, from de Finetti's theorem it follows that, k converges almost surely to M, as $n \to \infty$.

5 Posterior Carachterization of a Norm-IFPP Process

In this section we characterise the posterior distribution of the process $P \sim \text{Norm-IFPP}(h, p_0, q_M)$. To this end, we introduce the random variable $U_n = \Gamma_n/T$, where $\Gamma_n \sim \text{Gamma}(n, 1)$, with Γ_n and T independent, where $T = \sum_{i \in \mathcal{M}} S_i$. It is easy to show (see the Appendix A.4) that if $P \sim \text{Norm-IFPP}(h, p_0, q_M)$ then, for any $n \geq 1$, the marginal density of U_n is given by

$$f_{U_n}(u;n) = \frac{u^{n-1}}{\Gamma(n)} (-1)^n \frac{d}{du^n} \mathbb{E}\left(\psi(u)^M\right)$$
(11)

where $\psi(u)$ is the Laplace transform of the density h, as defined in Eq. (9). We give the derivation of Eq. (11) in Appendix A.4. The posterior distribution of U_n , given $\boldsymbol{\theta} = (\theta_1, \ldots, \theta_n)$, is crucial to perform posterior inference and allows us to derive the posterior distribution of the unnormalised process \tilde{P} . To this end, we need to show that *a posteriori*, conditionally to U_n , \tilde{P} is the superposition (union) of two independent process: a point process and a finite process with fixed locations at $(\theta_1^*, \ldots, \theta_k^*)$. Note that *k* corresponds to the number of allocated jumps $M^{(a)}$ and M is equal to the sum of *k* and the number $M^{(na)}$ of unallocated jumps, assuming values in $\mathbb{N} \cup \{0\}$. The process of unallocated jumps is a latent variable which links the parametric part of the model in P to a nonparametric process. This link is essential for computations as it will become clearer in Section 6, where we discuss the algorithm. The results below are conditional on the realizations of the random variable U_n , which is a typical strategy in the theory of normalised random measures, since working on the augmented space allows us to exploit the quasi-conjugacy of the process P (see James et al., 2009). We now present the main theoretical contribution of this work.

Theorem 2. If $P \sim Norm$ -IFPP (h, p_0, q_M) , then the unnormalized process \widetilde{P} , given $\theta^* = (\theta_1^*, \ldots, \theta_k^*)$, $\boldsymbol{n} = (n_1, \ldots, n_k)$ and $U_n = u$, is the superposition of two processes:

$$\widetilde{P} \stackrel{d}{=} \widetilde{P}^{(na)} \cup \widetilde{P}^{(a)}$$

where

1. The process of non-allocated jumps $\widetilde{P}^{(na)}$ is an independent finite point process with Janossy density given by

$$j_m((s_1, \tau_1), \dots, (s_m, \tau_m)) = m! q_m^{\star} \prod_{j=1}^m h^{\star}(s_j) p_0(\tau_j)$$

where $h_u^{\star}(s) \propto e^{-us}h(s)$, $q_m^{\star} \propto \frac{(m+k)!}{m!}\psi(u)^m q_{m+k}$, $\psi(u)$ is the Laplace transform of h, and m is a realization of $M^{(na)}$, the number of unallocated jumps, taking values in $\{0, 1, 2, ...\}$.

- 2. The process of allocated jumps $\widetilde{P}^{(a)}$ is the unordered set of points $(S_1, \tau_1), \ldots, (S_k, \tau_k)$, such that, for $j = 1, \ldots, k$, $\tau_j = \theta_j^*$ and the distribution of S_j is proportional to $s^{n_j} e^{-us} h(s)$.
- 3. Conditionally on $\mathcal{M}^{(a)}$ and $U_n = u$, $\widetilde{P}^{(a)}$ and $\widetilde{P}^{(na)}$ are independent.

Moreover, the posterior law of U_n given $\boldsymbol{\theta} = (\theta_1, \dots, \theta_n)$ depends only on the partition ρ_n and has density on the positive reals given by

$$f_U(u \mid \rho_n) \propto \frac{u^{n-1}}{\Gamma(n)} \left\{ \sum_{m=0}^{\infty} \frac{(m+k)!}{m!} \psi(u)^m q_{m+k} \right\} \prod_{i=1}^k \kappa(n_j, u)$$

Proof: See Appendix A.3 ■

The result in Theorem 2 is the finite dimensional counterpart of Theorem 1 in James et al. (2009) for normalised completely random measure. This theorem will allow building an efficient block Gibbs sampler for finite mixture models. Since the order in which the points of a point process arise is not important, without loss of generality, given a realization of the posterior process \tilde{P} , we assume that, in $\tilde{P} = \{S_1, \ldots, S_M\}$, $M = k + M^{(na)}$, i.e. the first k points $\{S_1, \ldots, S_k\}$ correspond to the allocated jumps, while the last $M^{(na)}$ to the non-allocated ones.

6 Posterior inference

To perform posterior inference tailored MCMC algorithms need to be devised. The two most popular strategies in Bayesian nonparametrics are marginal (Neal, 2000) and conditional algorithms (Ishwaran and James, 2001; Kalli et al., 2011; Argiento et al., 2016). Our construction allows for straightforward extension of such startegies to the finite mixture case, offering a convenient alternative to the often inefficient and labour intensive reversible jump. To implement marginal algorithms it is desirable (although not necessary, but at the cost of extra computations) to be able to compute the sum in Eq. (8) to obtain the probability of a random partition. On the other hand, for conditional algorithms we need to sample from the posterior distribution of a Norm-IFPP which requires a closed form expression for the Laplace transform in Theorem 2. More specifically, it is essential to be able to sample from the posterior distribution of the number of the non-allocated jumps, q_m^* , as well as from the distribution of the allocated and unallocated jumps, i.e. the densities proportional to $e^{-us}h(s)$ (Exponential tilted) and $s^{n_j}e^{-us}h(s)$ (Gamma tilted). Specific solutions for well known processes will be presented in the following sections. Here we give a general outline of both algorithms.

6.1 Marginal Algorithm

As mentioned before, a sample $\theta_1, \ldots, \theta_n$ from P induces a partition of the set of the data indexes, denoted by $\rho_n = \{C_1, \ldots, C_k\}$, such that $i \in C_j$ implies that datum i belongs to cluster j. Marginal algorithms rely on the fact that, by integrating out the measure P, the only parameters left in Eq. (5) are the random partition ρ_n and the cluster specific parameters $\theta_1^*, \ldots, \theta_k^*$. Posterior sampling strategies for ρ_n are based on the Chinese restaurant process (Aldous, 1985), which describes the (a priori) predictive generative process for ρ_n , and relies on the evaluation of the eppf associated with P. Nevertheless, when P corresponds to the Norm-IFPP model, this evaluation can be computationally burdensome due to the integral with respect to u in Eq. (8). To design efficient algorithms we adopt a *disintegration* technique following a strategy similar to the one suggested by James et al. (2009) and Favaro and Teh (2013) for NRMI. In particular, we augment the state space introducing the latent variable U (see Theorem 2).

We now explain how, conditional to the latent variable $U_n := U$, the Chinese restaurant process can be adapted to this set-up. Recall that the marginal distribution of U_n , defined in Section 7, with $U_n \mid T \sim \text{Gamma}(n,T)$, has been derived in Eq. (11): $f_{U_n}(u;n) = \frac{u^{n-1}}{\Gamma(n)}(-1)^n \frac{d}{du^n} \mathbb{E}(\psi(u)^M)$.

The partition (or clustering) ρ_n can be generated using the eppf derived in Theorem 1. It is straightforward to show that

$$\mathcal{L}(\rho_n, U_n) = \pi(n_1, \dots, n_k; u) = \frac{u^{n-1}}{\Gamma(n)} \left\{ \sum_{m=0}^{\infty} \frac{(m+k)!}{m!} \psi(u)^m q_{m+k} \right\} \prod_{j=1}^k \kappa(n_j, u)$$

$$= \frac{u^{n-1}}{\Gamma(n)} \Psi(u, k) \prod_{j=1}^k \kappa(n_j, u)$$
(12)

where $\Psi(u,k) := \left\{ \sum_{m=0}^{\infty} \frac{(m+k)!}{m!} \psi(u)^m q_{m+k} \right\}$. This joint distribution allows us to derive the predictive probability (conditionally on $U_n = u$) that observation n+1 belongs to a new cluster C_{k+1} is

$$\mathbb{P}(n+1 \in C_{k+1}|u,\rho_n) \propto \frac{\pi(n_1,\dots,n_k,1;u)}{\pi(n_1,\dots,n_k;u)} = \frac{S(u,k+1)}{S(u,k)}\kappa(1,u)$$
(13)

while the predictive probability of belonging to an existing cluster is

$$\mathbb{P}(n+1 \in C_j | u, \rho_n) \propto \frac{\pi(n_1, \dots, n_j + 1, \dots, n_k, 1; u)}{\pi(n_1, \dots, n_j, \dots, n_k; u)} = \frac{\kappa(n_j + 1, u)}{\kappa(n_j, u)}, \quad j = 1, \dots, k$$
(14)

As in a standard Chinese restaurant process (Aldous, 1985), a sequence of customers (data i = 1, 2, ...) enter a restaurant with an infinite number of tables (groups $C_1, C_2, ...$). The first customer sits at the first table and a random variable U_1 is drawn. Then each subsequent customer joins a new table with probability proportional to Eq. (13), or an existing table with n_j customers with probability proportional to Eq. (14). For each new customer i, a variable U_i is drawn. After n customers have entered the restaurant, the seating arrangement of customers around tables corresponds to a partition ρ_n of $\{1, \ldots, n\}$ with numerosity $(n_1, \ldots, n_k), n_j = \#C_j$. The seating arrangement of the customers is exchangeable, in the sense that any seating that leads to the same number of occupied tables and the same number of customers per table has the same probability. The main difference with the standard Chinese process consists in updating the cluster allocation conditional on U_i 's. The strategy of conditioning on a sequence of auxiliary variables to generalise the Chinese restaurant process was introduced for infinite dimensional measures by James et al. (2009). Here, we have derived the finite dimensional counterpart.

A general scheme to implement a posterior Gibbs sampler for Norm-IFPP mixture model is the following:

- i. Draw ρ_n from $\mathcal{L}(\rho_n \mid \text{rest})$. This can be done, for instance, using one of the several algorithms presented in Neal (2000), by simply substituting the predictive distributions of the Dirichlet process with the conditional predictive structure of a Norm-IFPP given in Eq.s (13) and (14).
- ii. Draw U_n from $\mathcal{L}(U_n \mid \text{rest})$. This update requires a Metropolis step (or any other alternative that ensures that the chain is invariant) with target distribution proportional to $\mathcal{L}(\rho_n, U_n)$ in Eq. (12)
- iii. Draw θ_j^* , for each j = 1, ..., k, from $\mathcal{L}(\theta_j^* | \text{rest})$. In general, this is straightforward and involves a simple parametric update from

$$\prod_{i \in C_j} f(y_i \mid \theta_j^\star) p_0(\theta_j^\star)$$

Special cases in which the full conditional distributions of U_n and ρ have a simple expression will be discussed later.

6.2 Conditional Algorithm

Conditional algorithms are usually of wide applicability. The most famous example of this type of strategy is the one proposed by Ishwaran and James (2001), which consists of a blocked Gibbs sampler based on the stick-breaking representation of a discrete random measure. Conditional algorithms allow us to draw from the joint distribution of $(M, \tau, \mathbf{S}, \mathbf{c})$ in Eq. (3), where $w_i = S_i/T$, which in turns defines a draw of the random probability measure on Θ :

$$P(d\theta) = \sum_{m=1}^{M} w_m \delta_{\tau_m}(d\theta)$$

As the algorithm samples from the posterior distribution of the random measure, we are able to perform full posterior inference, at least numerically, on any functional of such distribution. These issues are discussed in detail in Gelfand and Kottas (2002). Moreover, it is simple to make inference on the hyper-parameters of the distributions of M and \mathbf{S} . An outline of the MCMC algorithm is given in Figure 1. The scheme follows directly from Theorem 2, adapted to the mixture case. Note that in step 2 of the algorithm, the relabelling of the mixture components is essential so that the non-empty components correspond to the first kcomponents.

7 Norm-IFFP hierarchical mixture models

Most real world applications of discrete random measures involve an additional layer in the model hierarchy and convolve the random measure with a continuous kernel leading to nonparametric mixture models. In this context, data are assumed to be generated from a parametric distribution indexed by some parameter θ , with $\theta \sim P$. Usually P is assigned a

Repeat for g in 1...G:

1. Sample $u^{(g)}$ from a Gamma(n, T)

2. For i=1,...,n sample $c_i^{(g)}$ from a discrete distribution s.t.

 $\mathbb{P}(c_i = j \mid \text{rest}) \propto S_j f(y_i \mid \tau_j), \quad j = 1, \dots, M$

After resampling the vector $\mathbf{c}^{(g)}$, calculate the number $k^{(g)}$ of unique values of $\mathbf{c}^{(g)}$ and relabel the mixture components in a way that the first $k^{(g)}$ ones are allocated.

3.a Sample the hyperparameters $\eta_1^{(g)}$ of the density h from

$$\mathbb{P}(\eta_1 = d\eta_1 \mid \text{rest}) \propto \left\{ \sum_{m=0}^{\infty} \frac{(m+k)!}{m!} \psi(u)^m q_{m+k} \right\} \prod_{j=1}^k \kappa(n_j, u) \pi_1(\eta_1) d\eta_1$$

where $\pi_1(\eta_1)$ denotes the prior density for η_1 .

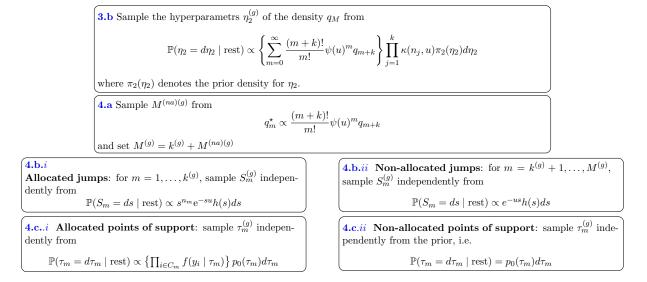


Figure 1: Blocked Gibbs sampler scheme; the conditioning arguments of all full conditionals have been omitted to simplify notation.

nonparametric prior, in our case a Norm-IFFP. This leads to models of the form

$$Y_1, \dots, Y_n | \theta_1, \dots, \theta_n \stackrel{ind}{\sim} f(y \mid \theta_i)$$

$$\theta_1, \dots, \theta_n | P \stackrel{iid}{\sim} P$$

$$P \sim Norm - IFFP(h, p_0, q_m)$$
(15)

where $f(\cdot \mid \theta_i)$ is a parametric density on \mathcal{Y} , for all $\theta \in \Theta \subset \mathbb{R}^d$. We point out that p_0 is the density of a non-atomic probability measure P_0 on Θ , such that $\mathbb{E}(P(A)) = P_0(A)$ for all $A \in \mathcal{B}(\Theta)$. Model (15) will be addressed here as a Norm-IFFP hierarchical mixture model. The model can be extended by specifying appropriate hyperpriors. It is well known that this model is equivalent to assuming that the Y_i 's, conditional on P, are independently distributed according to the random density (1). We point out that Model (15) admits as a special case the popular finite Dirichlet mixture model (see Nobile (1994); Richardson and Green (1997); Stephens (2000); Miller and Harrison (2018)) discussed in more details in Section 9.1.1. The posterior characterization given in Theorem 2, as well as the analytical expression for the eppf given in Theorem 1, allow us device conditional or marginal algorithms to perform inference under Model (15) as discussed in Section 6.

8 Special Choices of q in Norm-IFFP

The exact evaluation of the eppf in Eq. (8) presents two challenges: an integral and an infinite sum. Numerical solution of the integral is handled within the MCMC via the augmentation trick, while here we discuss more in detail the infinite sum, defined as

$$\Psi(u,k) := \left\{ \sum_{m=0}^{\infty} \frac{(m+k)!}{m!} \psi(u)^m q_{m+k} \right\}$$

for each real u > 0 and each integer $k \ge 1$. As it is shown in the proof of Theorem 2, $\Psi(u,k) \le \frac{k!}{(1-\psi(u))^{k+1}}$, i.e. the sum always converges.

The analytical solution of the latter depends on the particular choice of prior distribution q for M. Since $\psi(u)$ is less than 1, $\Psi(u, k)$ is related to a binomial series. This implies that if q_m is a Poisson or a Negative Binomial, we can derive conjugate updates for $M^{(na)}$ and we can find a closed form solution for $\Psi(u, k)$. In particular, if $q_m = \mathcal{P}_1(m, \Lambda)$, corresponding to the density of a random variable shifted on $\{1, 2, \ldots, \}$, then we obtain

$$\Psi(u,k) = \Lambda^{k-1}(\Lambda\psi(u) + k) \exp\{\Lambda(\psi(u) - 1)\}$$

Moreover, the full conditional distribution of $M^{(na)}$, i.e. q_m^{\star} in item (a) of Theorem 2, is

$$q_m^{\star} \propto k\psi(u)\mathcal{P}_0(m,\Lambda\psi(u)) + \Lambda\psi(u)\mathcal{P}_1(m,\Lambda\psi(u))$$

where \mathcal{P}_0 and \mathcal{P}_1 are the probability mass function of a Poisson and of a shifted Poisson respectively.

Finally, it is worth to mention that the shifted Poisson choice for M implies that in Eq. (11), we have

$$f_{U_n}(u;n) = \frac{u^{n-1}}{\Gamma(n)} (-1)^n \frac{d}{du^n} \psi(u) e^{\Lambda(\psi(u)-1)}$$

Note that it is also possible to use a Truncated Poisson distribution for M, with a slight difference in results.

On the other hand if we choose $q_m = \text{NegBin}(m; p, r)$, a Negative Binomial density with parameters $0 \le p \le 1$ and r > 0 and support on $\{1, 2, ...\}$, i.e.

$$q_m = \frac{\Gamma(r+m-1)}{(m-1)!\Gamma(r)} p^{m-1} (1-p)^r \mathbb{I}_{\{1,2,\dots\}}(m)$$

then, it is easy to show that

$$\Psi(u,k) = \frac{\Gamma(r+k-1)}{\Gamma(r)} p^{k-1} (1-p)^r \frac{p\psi(u)(r-1)+k}{(1-p\,\psi(u))^{k+r}} \quad u > 0 \text{ and } k \ge 1$$

In this case we obtain that the full conditional for the number of non-allocated components has support in $m = 0, 1, \ldots$ with probability mass function

$$q_m^{\star} \propto (r+k)p\,\psi(u)\operatorname{NegBin}(m;p\,\psi(u),r+k) + k\,(1-p\,\psi(u))\operatorname{NegBin}(m+1;p\,\psi(u),r+k-1)$$

Moreover,

$$f_{U_n}(u;n) = \frac{u^{n-1}}{\Gamma(n)} (-1)^n \frac{d}{du^n} \frac{\psi(u) \ (1-p)^r}{(1-p \ \psi(u))^r}$$

Finally, in applications, we might want to fix the number of mixture components, i.e. the number of points of the point process, leading to the standard finite mixture setup. In this case, if M is set very large, we recover the sparse mixture framework of Frühwirth-Schnatter and Malsiner-Walli (2018). Let $M = \widetilde{M} \geq 1$ with probability 1, we obtain

$$\Psi(u,k) = \begin{cases} \frac{\widetilde{M!}}{(\widetilde{M}-k)!} \psi(u)^{\widetilde{M}-k} & \text{if } k \leq \widetilde{M} \\ 0 & \text{if } k > \widetilde{M} \end{cases}$$

This prior specification for M implies that the support for k is bounded, $k \leq \widetilde{M}$, q_m^* assigns probability mass one to $\widetilde{M} - k$ and

$$f_{U_n}(u) = \frac{u^{n-1}}{\Gamma(n)} (-1)^n \widetilde{M} \psi(u)^{\widetilde{M}-1} \psi'(u)$$

9 Important Examples

The Norm – IFPP (h, p_0, q_M) depends on three densities. The prior on θ_i is p_0 and, in applications, a conjugate prior is usually preferred. The choice of q_M has been discussed in Section 8. We now focus on the choice of h. Once again the particular choice of h influences the induced clustering in Eq. (8) as well as efficiency of computations. There are two possible alternatives: either to choose as h a parametric density or to select the Laplace transform of $h, \psi(u)$.

9.1 Choice of h

9.1.1 Finite Dirichlet process

Let h be the Gamma(γ , 1) density. Under this choice of h the Norm-IFPP is a finite Dirichlet measure, that is an almost surely discrete probability measure as in Eq. (7), where, conditionally on M > 0, the jump sizes (w_1, \ldots, w_M) of P are a sample from the M-dimensional Dirichlet_M (γ, \ldots, γ) distribution. Therefore, this is equivalent to a conventional finite mixture model as described in Section 2. Recall that the Laplace transform and its derivatives for a Gamma $(\gamma, 1)$ density are given by $\psi(u) = \frac{1}{(u+1)^{\gamma}}$, and $\kappa(n_j, u) = \frac{1}{(u+1)^{n_j+\gamma}} \frac{\Gamma(\gamma+n_j)}{\Gamma(\gamma)}$, $u > 0, n_j = 1, 2, ...$ Then, applying Theorem 1, we obtain that the eppf of this model is

$$p(n_1, \dots, n_k) = \int_0^\infty \frac{u^{n-1}}{\Gamma(n)} \left(\sum_{m=0}^\infty \frac{(m+k)!}{m!} \frac{1}{(u+1)^{m\gamma}} q_{m+k} \right) \prod_{j=1}^k \frac{\Gamma(\gamma+n_j)}{\Gamma(\gamma)} \frac{1}{(u+1)^{n_j+\gamma}} du$$
$$= \left\{ \frac{1}{\Gamma(n)} \sum_{m=0}^\infty \frac{(m+k)!}{m!} q_{m+k} \int_0^\infty \frac{u^{n-1}}{(u+1)^{m\gamma+n+kn}} du \right\} \prod_{j=1}^k \frac{\Gamma(\gamma+n_j)}{\Gamma(\gamma)}$$
$$= \left\{ \sum_{m=0}^\infty \frac{(m+k)!}{m!} q_{m+k} \frac{\Gamma((k+m)\gamma)}{\Gamma((k+m)\gamma+n)} \right\} \prod_j^k \frac{\Gamma(\gamma+n_j)}{\Gamma(\gamma)}$$
(16)
$$= V(n,k) \prod_{j=1}^k \frac{\Gamma(\gamma+n_j)}{\Gamma(\gamma)}$$

See also Chapter 2 in Pitman (2006) and Miller and Harrison (2018). In particular, if we choose *semi-conjugate* priors for the number of components as we discussed in Section 8, we can obtain integral representations for V(n, k). When q_m is shifted Poisson distribution with parameter Λ ,

$$V(n,k) = \Lambda^{k-1} \int_0^\infty \frac{u^{n-1}}{\Gamma(n)} \frac{\Lambda + k(u+1)^{\gamma}}{(u+1)^{n+\gamma(k+1)}} \exp\left\{-\Lambda \frac{(u+1)^{\gamma} - 1}{(u+1)^{\gamma}}\right\} du$$

while when q_m is a Negative Binomial with with parameters p and r

$$V(n,k) = \frac{\Gamma(r+k-1)}{\Gamma(r)} p^{k-1} (1-p)^r \int_0^\infty \frac{u^{n-1}}{\Gamma(n)} \frac{p(r-1) + k(u+1)^{\gamma}}{(u+1)^{n+\gamma(r-1)}} \frac{1}{((u+1)^{\gamma}-p)^{r+k}} du$$

Finally when q_m assigns probability one to \widetilde{M}

$$V(n,k) = \frac{\widetilde{M}!}{(\widetilde{M}-k)!} \frac{\Gamma(\gamma \widetilde{M})}{\Gamma(n+\gamma \widetilde{M})} \mathbb{I}_{\{1,\ldots,\widetilde{M}\}}(k)$$

The finite Dirichlet process case has been extensively discussed by Miller and Harrison (2018). They propose a marginal algorithm which requires evaluating the sum in Eq. (16). This restriction implies that an approximation of the infinite sum needs to be evaluated at every step of the algorithm, slowing down computations for large n and making it difficult to specify a prior on γ and on the number of allocated components. We note that these difficulties are easily overcome, for convenient choices of q_m , by employing the disintegration trick and implementing a conditional MCMC scheme, as described in Section 6.2. We highlight that when q_m is a point mass, the marginal algorithm becomes even more straightforward as we can obtain a closed form expression for V(n, k).

Note that, when q_m is a shifted Poisson, if $\gamma = \alpha/\Lambda$, for $\alpha > 0$, and $\Lambda \to \infty$, then P converges in distribution to the Dirichlet process with mass parameter α (see Appendix A.6 for a proof). Similarly, we recover the Dirichlet process when q_m assigns mass one to \widetilde{M} , $\gamma = \alpha/\widetilde{M}$ and \widetilde{M} goes infinity. This case has been extensively investigated in the Bayesian nonparametric literature from both computational and methodological perspective (see Ishwaran and Zarepour, 2002, for a thourough discussion).

Furthermore, Eq. (16) implies that the finite Dirichlet process is a member of the family of Gibbs partition distributions (Pitman, 1996; Lijoi et al., 2010). The Gibbs type structure allows us to simplify the prior for number of occupied components given in Eq. (17), which in the FDMM case becomes

$$p_k^{\star} = \Pr\{M^{(a)} = k\} = V(n,k)\gamma^k S_{n,k}^{-1,\gamma}$$
(17)

where $S_{n,k}^{-1,\gamma}$ is the *Generalized Stirling number* computed for k compositions of n with parameters -1 and γ , i.e.

$$S_{n,k}^{-1,\gamma} = \sum_{j=k}^{n} (-1)^{n-j} s_{n,j} S_{j,k} \gamma^{j-k}$$

where $s_{n,j}$ is a Stirling number of the first kind and $S_{j,k}$ is a Stirling number of second kind as defined in Eq. (1.16) and (1.13) of Pitman (2006) respectively.

Finally, since the finite Dirichlet process is widely used in applications, we give in Section B of the Appendix a detailed description of the conditional algorithm when q_M is the density of a shifted Poisson distribution and appropriate hyperpriors are specified on γ and Λ .

9.1.2 Uniform weights

Let

$$h(s) = \mathbb{I}_{(0,1)}(s)$$

i.e. the un-normalized jumps are uniformly distributed. To implement the conditional algorithm and compute the eppf we need to evaluate the Laplace transform as well as its derivatives of degree n for each n > 1. To this end, we need to solve, for each $n \ge 0$, the following integral

$$\int_0^\infty s^n \mathrm{e}^{-us} h(s) ds = \int_0^1 s^n \mathrm{e}^{-us} ds = \frac{1}{u^{n+1}} \int_0^u z^n e^{-z} dz = \frac{\gamma(n+1,u)}{u^{n+1}}$$
(18)

where $\gamma(\alpha, u) = \int_0^u z^{\alpha-1} e^{-z} dz$ is the upper-incomplete gamma function (Gradshteyn and Ryzhik, 2007). Moreover, for $n \ge 0$, the upper incomplete gamma function simplifies to

$$\gamma(n+1,u) = n! \left[1 - e^{-u} \sum_{m=0}^{n} \frac{u^m}{m!} \right]$$

Exploiting the above result leads to

$$\psi(u) = \frac{1-e^u}{u}$$
, and $\kappa(n_j, u) = \frac{\gamma(n_j+1, u)}{u^{n_j+1}}$

The evaluation of ψ is essential to implement the conditional alogorithm in the case of uniform weights. Moreover, an efficient implementation of the conditional algorithm requires us to be able to sample from the tilted Gamma version of h in Eq. (18), which in this case is simply a truncated Gamma distribution on (0, 1).

Applying Eq. (8), we can also easily obtain the eppf of the process with uniform jumps

$$\pi(n_1,\ldots,n_k) = \int_0^\infty \frac{u^{n-1}}{\Gamma(n)} \frac{\Psi(n,k)}{u^{n+k}} \prod_{j=1}^k \gamma(n_j+1,u)$$

where $\Psi(n,k)$ is defined in Section 6.1.

9.1.3 Gamma approximation

Any absolutely continuous density on \mathbb{R}^+ can be approximated by a mixture of Gamma densities. Indeed, DeVore and Lorentz (1993, p.14) showed that if h(s) defined on $(0, \infty)$ has limit zero as $s \to \infty$, then $\mathscr{S}_{\varepsilon}(s)$, defined as

$$\mathscr{S}_{\varepsilon}(s) = e^{-s/\varepsilon} \sum_{l=0}^{\infty} \frac{s^{l}}{\varepsilon^{l} l!} h\left(\varepsilon l\right) = \sum_{l=0}^{\infty} \varepsilon h(\varepsilon l) \operatorname{Gamma}(s; l+1, \frac{1}{\varepsilon})$$
(19)

admits as limit

$$\lim_{\varepsilon \to 0} \mathscr{S}_{\varepsilon}(s) = h(s)$$

uniformly for $0 < s < \infty$. Therefore, h can be approximated by a mixture of Gamma densities, i.e Gamma $(s; l + 1, 1/\varepsilon)$, with unnormalized weights $\varepsilon h(\varepsilon l)$, for $l = 0, 1, \ldots$. See Wiper et al. (2001) for an extensive discussion of mixtures of Gamma distributions and their convergence properties. This is a powerful result as we can approximate any h with a mixture of Gamma densities and allows us to consider a large class of weight distributions at the cost of computational complexity. In practice, to approximate h we need to set a tolerance level ε sufficiently small. Let $\mathscr{C} = (\sum_{l=0}^{\infty} \varepsilon h(\varepsilon l))^{-1}$. It is easy to show that

$$\psi(u) = \mathscr{C} \sum_{l=0}^{\infty} \left(\frac{1}{1+\varepsilon u}\right)^{l+1} \varepsilon h(\varepsilon l)$$

Moreover, it is obvious that $e^{-us} \mathscr{S}_{\varepsilon}(s)$ and $s^{n_j} e^{-us} \mathscr{S}_{\varepsilon}(s)$ are both infinite mixtures of Gamma densities. The normalising constant of the first one is $\psi(u)$, while the normalizing constant of the second one is given by the function κ :

$$\kappa(n_j, u) = \mathscr{C}\left(\frac{\varepsilon}{1+u\varepsilon}\right)^{n_j} \sum_{l=0}^{\infty} \frac{\Gamma(n_j+l+1)}{\Gamma(l+1)} \left(\frac{1}{1+\varepsilon u}\right)^{l+1} \varepsilon h(\varepsilon l)$$

9.2 Choice of ψ : Point processes with infinite divisible jumps

It is well known (it follows from the Levy-Khinchine formula in Jacod and Shiryaev, 2013), that the Laplace transform of an infinite divisible random variable S has the form

$$\psi(u) = \exp\left\{-\int_0^\infty (e^{uz} - 1)\omega(z)dz\right\}$$

where the Lévy intensity $\omega(z)$ is the intensity of a measure on the positive reals satisfying the regularity condition $\int_0^\infty \min(1, z)\omega(dz) < \infty$. Moreover, if the distribution of S is absolutely continuous (with respect to the Lebesgue measure) with strictly positive and continuous density h(s) on \mathbb{R}^+ , then $\int_0^\infty \omega(z)dz = \infty$. As an alternative to specifying h we can choose ω that uniquely identifies h, for instance via the integral equation:

$$h(s) = \int_0^s \omega(z)h(s-z)\frac{z}{s}dz$$

The theory of positive infinite divisible random variables has been very useful for the study of Normalised Random Measures with Independent Increments (Regazzini et al., 2003), because

S can be written as an infinite sum of positive random variables, i.e. $0 < S = \sum_{j=1}^{\infty} S_j < \infty$. For the Norm-IPPF, we define the law of the unnormalised jumps S_j , which then defines the distribution of S. This is different from the work of Regazzini et al. (2003) where the distribution of the weights of the a.s. discrete random measure is derived by first specifying the law of the normalising constant S. In detail, we want to assign the density h of the unnormalized weights S_j in Section 4 such that the Laplace transform has a closed form and posterior inference is computationally manageable. We point out how, once we have a closed form of the Laplace transform $\psi(u)$ and of its derivatives $k(n_j, u)$, we can easily compute the eppf using Eq. (8) so that marginal algorithms are straightforward to implement as discussed in Section 6. On the other hand, if we are able to build a sampler to draw from the tilted density $e^{-us}h(s)$ and from the Gamma tilted density $s^{n_j}e^{-us}h(s)$ the implementation of a conditional algorithm is straightforward. In the following we present three relevant examples for which computations are feasible.

9.2.1 Gamma Process

For the particular choice of

$$\omega(z;\gamma) = \gamma z^{-1} e^{-z} \tag{20}$$

where $\gamma > 0$, we obtain that the density h of S_j coincides with a Gamma density with parameters $(\gamma, 1)$ density. This is the exact same situation of 9.1.1.

9.2.2 σ -Stable Process

Consider the Levy density

$$\omega(z;\sigma) = \frac{\sigma z^{-\sigma-1}}{\Gamma(1-\sigma)}$$
(21)

with $0 < \sigma < 1$. It is straightforward to show that

$$-\log(\psi(u)) = \int_0^\infty (1 - e^{uz})\omega(z, \sigma)dz = u^\sigma$$

and the Laplace transform is

$$\psi(u) = \exp(-u^{\sigma}) \tag{22}$$

Pollard (1946) shows that the density of S_j with Laplace transform in Eq. (22) can be represented as follows:

$$h(s;\sigma) = \frac{-1}{\pi} \sum_{k=0}^{\infty} \frac{(-1)^k}{k!} \sin(\pi\sigma k) \frac{\Gamma(\alpha k+1)}{s^{\sigma k+1}}$$

Although the density h is computationally intractable, since a closed form expression for the Laplace transform is available, it is possible to implement a marginal algorithm by calculating the derivatives of ψ . Exploiting Eq. (13) in Favaro et al. (2015) we obtain that

$$k(n_j, u) = \frac{\mathrm{e}^{-u^{\sigma}}}{\sigma^{n_j}} \sum_{k=1}^{n_j} u^{\sigma k} \mathcal{C}(n_j, k; \alpha, 0)$$

where, for any non-negative integer $n \ge 0$, $0 \le k \le n$, real numbers α , β , $C(n, k; \alpha, \beta)$ denotes the noncentral generalized factorial coefficient (see Charalambides (2005) for details). Here we mention that these indices can be easily computed when $\beta = 0$ using the recursive formula

$$\mathcal{C}(n,k,\alpha,0) = \alpha \mathcal{C}(n-1,k-1;\alpha,0) + (n-1-k\alpha)\mathcal{C}(n-1,k;\alpha,0)$$

with $\mathcal{C}(1, 1, \alpha, 0) = \alpha$.

To implement a conditional algorithm we need to be able to sample from an Exponential tilted stable density $e^{-us}h(s)$ (also known as generalized Gamma) as well as from a Gamma tilted density $s^{-n_j}e^{-us}h(s)$. Strategies to sample from an Exponential tilted density are presented in Devroye (2009) and Hofert (2011) while a method to sample from the Gamma tilted σ -stable density is discussed in Section 3.1 of Favaro et al. (2015).

9.2.3 Bessel Process

Consider the intensity

$$\omega(z;\alpha,\beta) = \frac{\alpha}{z} e^{-\beta z} I_0(z), \quad z > 0$$

where $\beta \geq 1$, $\alpha > 0$ and let

$$I_{\alpha}(z) = \sum_{l=0}^{+\infty} \frac{(z/2)^{2l+\alpha}}{l!\Gamma(\alpha+l+1)}$$

be the modified Bessel function of order $\alpha \ge 0$ (see Erdélyi et al., 1953, Section 7.2.2). Then, for s > 0,

$$\omega(z;\alpha,\beta) = \frac{\alpha}{z} e^{-\beta z} + \sum_{l=1}^{+\infty} \frac{\alpha}{2^{2l} (l!)^2} z^{2l-1} e^{-\beta z}$$
(23)

so that ω is the sum of the Lévy intensity of a Gamma process and of the Lévy intensities

$$\omega_l(z;\alpha,\beta) = \frac{\alpha}{2^{2l}(l!)^2} z^{2l-1} e^{-\beta z}, \quad z > 0, \qquad l = 1, 2, \dots$$
(24)

corresponding to finite activity Poisson processes (see Argiento et al., 2016).

Proposition 1. When $\alpha > 0$, we have

(a) the density h corresponding to the Lévy intensity $\omega(z; \alpha, \beta)$ is

$$h(s) = \alpha \left(\beta + \sqrt{\beta^2 - 1}\right)^{\alpha} \frac{e^{-\beta s}}{s} I_{\alpha}(s), \quad s > 0$$

(b) the Laplace transform of $S_m \sim h(s)$ is

$$\psi(u) = \left(\frac{\beta + \sqrt{\beta^2 - 1}}{\beta + u + \sqrt{(\beta + u)^2 - 1}}\right)^{\alpha}$$

(c) the function $\kappa(n_i, u)$ has the following expression

$$\kappa(n_j, u) = \frac{\alpha \left(\beta + \sqrt{\beta^2 - 1}\right)^{\alpha}}{2^{\alpha} (u + \beta)^{n_j + \alpha}} \frac{\Gamma(\alpha + n_j)}{\Gamma(\alpha + 1)} \ _2F_1\left(\frac{n_j + \alpha}{2}, \frac{n_j + \alpha + 1}{2}; \alpha + 1; \frac{1}{(u + \beta)^2}\right)$$

where

$${}_{2}F_{1}(\alpha_{1},\alpha_{2};\gamma;z) := \sum_{l=0}^{\infty} \frac{(\alpha_{1})_{l}(\alpha_{2})_{l}}{(\gamma)_{l}} \frac{1}{l!} (z)^{l}, \quad with \ (\alpha)_{l} := \frac{\Gamma(\alpha+l)}{\Gamma(\alpha)}$$

is the hypergeometric series (see Gradshteyn and Ryzhik, 2007, Equation (9.100)).

Proof: See Appendix \blacksquare

Using Eq. (8) we can derive the eppf for the Bessel case:

$$\pi(n_1, \dots, n_k) = \int_0^{+\infty} \frac{u^{n-1}}{\Gamma(n)} \Psi(u, k) \prod_{j=1}^k \kappa(n_j, u) du$$

$$= \int_0^{+\infty} \frac{u^{n-1}}{\Gamma(n)(u+\beta)^{n+k\alpha}} \left(\frac{\alpha(\beta + \sqrt{\beta^2 - 1})^{\alpha}}{2^{\alpha}} \right)^k \Psi(u, k)$$

$$\cdot \prod_{j=1}^k \frac{\Gamma(\alpha + n_j)}{\Gamma(\alpha)} {}_2F_1\left(\frac{n_j + \alpha}{2}, \frac{n_j + \alpha + 1}{2}; \alpha + 1; \frac{1}{(u+\beta)^2}\right) du$$

Therefore, the difficulty in implementing a marginal algorithm is simply in the evaluation of the $_2F_1$ function.

To implement a conditional algorithm, also in this case we need to sample from an Exponential tilted density $e^{-us}h(s)$ and a Gamma tilted $s^{n_j}e^{-us}h(s)$ density for each real u > 0and integer $n_j > 1$. From the proof of Proposition 1, it is clear that these densities are both a mixture of Gamma distributions. In particular, we have that

$$e^{-us}h(s) \propto \sum_{l=1}^{\infty} o_l(u) \text{Gamma}(s; 2l + \alpha, u + \beta)$$

and

$$s^{n_j} e^{-us} h(s) \propto \sum_{l=1}^{\infty} o_l(u, n_j) \text{Gamma}(s; 2l + n_j + \alpha, u + \beta)$$

where the mixture weights are given by

$$o_{l}(u) = \frac{\alpha}{2^{\alpha}} \left(\frac{\beta + u + \sqrt{(\beta + u)^{2} - 1}}{\beta + u} \right)^{\alpha} \frac{1}{l!\Gamma(\alpha + l + 1)2^{2l}} \frac{\Gamma(2l + \alpha)}{(\beta + u)^{2l}}$$
$$o_{l}(u, n_{j}) = \frac{1}{_{2}F_{1}\left(\frac{n_{j} + \alpha}{2}, \frac{n_{j} + \alpha + 1}{2}; \alpha + 1; \frac{1}{(u + \beta)^{2}}\right)} \frac{\Gamma(\alpha + 1)}{\Gamma(\alpha + n_{j})} \frac{1}{l!\Gamma(\alpha + l + 1)2^{2l}} \frac{\Gamma(2l + \alpha + n_{j})}{(u + \beta)^{2l}}$$

To sample from these two infinite mixtures we can use rejection samplings as the weights go quickly to zero.

10 Galaxy data

We illustrate our model using the Galaxy dataset (Roeder, 1990), which offers a standard benchmark for mixture models. It contains n = 82 measurements on velocities of different galaxies from six well-separated conic sections of space. Values are expressed in Km/s, scaled by a factor of 10^{-3} . We fit Model (15), using a Gaussian density $\mathcal{N}(\mu, \sigma^2)$ on \mathbb{R} as $f(y \mid \tau), \tau = (\mu, \sigma^2)$. We specify the following prior $p_0(\mu, \sigma^2) = \mathcal{N}(\mu; m_0, \sigma^2/\kappa_0) \times$ Inv-gamma($\sigma^2; \nu_0/2, \nu_0/2\sigma_0^2$). Here Inv-Gamma(a, b) denotes the Inverse-Gamma distribution with mean b/(a-1) (if a > 1). We set $m_0 = \bar{x}_n = 20.8315$, $\kappa_0 = 0.01$, $\nu_0 = 4$, $\sigma_0^2 = 4$. Finally we assume a shifted Poisson(Λ) as prior on M and a Gamma($\gamma, 1$) as a prior for S_m (i.e. a finite Dirichlet process as mixing distribution). We implement the conditional algorithm described in Appendix B to perform posterior inference. In particular, we focus on density estimation and inference on the number of mixture components and clusters.

First of all, we fit the model with Λ and γ fixed, with the aim of comparing the performance of our algorithm with the reversible jump sampler of Richardson and Green (1997) as implemented in the mixAK R-package (Komárek, 2009). Implementation of our algorithm has been done in C++ using the Rcpp library (Eddelbuettel and François, 2011), while post processing of the MCMC results in R. For each MCMC run, we have discarded the first 5000 iterations as burn-in and thinned every 10, obtaining a final sample size of 5000. We have considered different scenarios, and in Figure 2 we show the predictive density with 95% credible bounds for one of them.

First of all, we fix the hyperparameters γ and Λ in Eq. (3) in such a way that the prior mean for the number of clusters is (A) $\mathbb{E}(k) = 1$; (B) $\mathbb{E}(k) = 5$; (C) $\mathbb{E}(k) = 10$. In order to compare the conditional algorithm with the Reversible Jump, we compute the

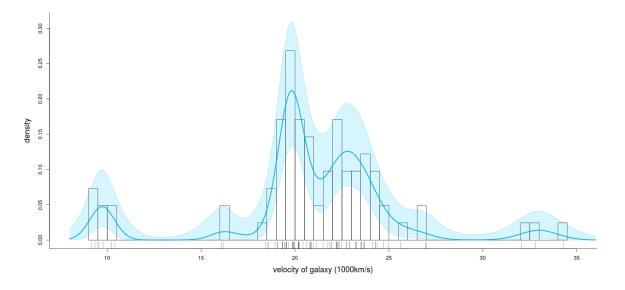


Figure 2: Density estimation for $m_0 = \bar{x}_n = 20.8315$, $\kappa_0 = 0.01$, $\nu_0 = 4$, $\sigma_0^2 = 0.5$. The hyperparameter settings of the mixing distribution are specified in simulation scenario in D.1 corresponding to the optimal value of the LPML index.

			GS		RJ			
	(Λ,γ)	$\mathbb{E}(M data)$	ESS	IAC	$\mathbb{E}(M data)$	ESS M	IAC M	
	$(100, 2e^{-4})$	103.78	5474.59	1.49	70.48	3.07	602.26	
Α	$(10, 2e^{-3})$	13.51	5000.00	1.51	11.43	16.38	149.08	
	$(1, 10e^{-2})$	4.22	1854.67	1.03	3.71	298.23	7.78	
	$(100, 1e^{-2})$	103.67	4231.39	0.58	95.84	8.66	206.10	
В	(10, 0.143)	13.51	1551.56	1.38	10.18	467.97	5.77	
	(5, 0.5)	8.69	1178.10	2.14	7.09	1168.48	1.99	
	$(1000, 2.8e^{-3})$	1001.01	5393.03	1.50	819.49	1.94	874.78	
C	$(100, 3.2e^{-2})$	101.62	3846.80	0.57	86.23	22.55	86.35	
	(10, 1.8)	13.71	1595.40	1.64	8.50	1271.37	2.03	

Table 1: Running times, posterior mean of M and integrated autocorrelation times $\hat{\rho}$ for the Gibbs sampler (GS) in Appendix B and the Reversible Jump (RJ) MCMC implemented in the R-package mixAK.

integrated autocorrelation time (IAC) and the effective sample size (ESS) for the number Mof components for the all combinations of hyper-parameters. The IAC (Sokal, 1997) index provides a measure of the efficiency of the sampling algorithm in terms of accuracy of the estimates (see, e.g., Kalli et al., 2011). A small absolute value of the integrated autocorrelation time (near 0) implies good mixing and hence an efficient method. The Effective Sample Size (ESS, Kong, 1992) provides an estimate of the number of independent draws from the posterior distribution of a parameter of interest and small values indicate high autocorrelation between draws, implying that the estimate of the posterior distribution of that parameter will be poor. Posterior results are summarised in Table 1: it is evident that our algorithm outperforms the reversible jump in terms of both the IAC and ESS. Moreover, through an appropriate choice of (Λ, γ) , we are able to introduce in the model a desired level of sparsity. In Figure 3 we report the posterior distribution of the number of clusters (allocated components) for the same combinations of hyper-parameters in Table 1. It is clear that the posterior distribution of the number of clusters is robust to the choice of hyper-parameters within each scenario (A, B and C), since the prior mean on the number of allocated components is constant. To gain more insight, in Figure 4 we show the posterior distribution of $M^{(na)}$, the number of non-allocated components. We highlight: (i) these posteriors are more concentrate on large number for large values of Λ (ii) for the same value of Λ the level of sparsity increases for small values of γ (see variations within columns). Large values of Λ and small values for γ favour a posterior distribution for $M^{(na)}$ centred on large values. We conclude that Λ controls the number of unallocated clusters, while γ controls degree of sparsity of the mixture.

Finally, we fit the same model adding an extra layer to the hierarchy, by specifying prior distributions on both γ and Λ . We consider two scenarios described in Table 2. In this case we consider the posterior distribution of the number of allocated components, that is more meaningful from an inferential point of view, as well as a predictive goodness of fit criterion, the Logarithm of the Pseudo Marginal Likelihood (LPML – Geisser and Eddy, 1979).

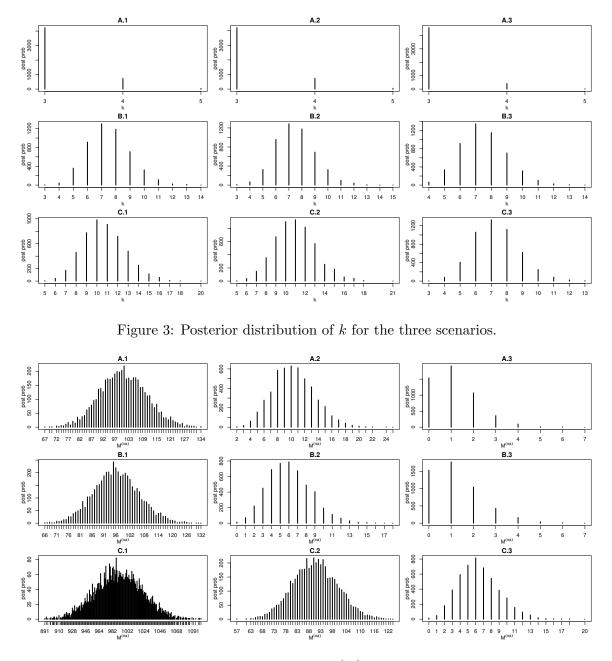


Figure 4: Posterior distribution of $M^{(na)}$ for the three scenarios.

In Figure C.8 of Appendix C we show the posterior distribution of number of clusters: we note how adding an extra layer to the hierarchy makes inference more robust to hyper-prior specifications. In Figure C.9 of Appendix C the posterior distribution of non-allocated components is shown: it is evident that Λ still influences such distribution, while γ determines the level of sparsity. Moreover, adding this extra level of randomness induces more parsimonious posteriors: the posterior on the number of non-allocated components is now shrunk toward zero in both scenarios D and E. Although treating Λ and γ as random variables leads to

	Λ	γ	$\mid \mathbb{E}(k data)$	ESS k	IAC k	LPML
D	$\begin{array}{c} \operatorname{Gamma}(1,0.01)\\ \operatorname{Gamma}(1,0.1)\\ \operatorname{Gamma}(1,1) \end{array}$	$egin{array}{c} \operatorname{Gamma}(1,1) \ \operatorname{Gamma}(1,1) \ \operatorname{Gamma}(1,1) \ \operatorname{Gamma}(1,1) \end{array}$	13.41 11.73 7.72	909.07 723.87 307.77	3.39 3.65 10.38	-1632.44 -1515.55 -1092.03
Е	$\begin{array}{c} \operatorname{Gamma}(1,0.01)\\ \operatorname{Gamma}(1,0.1)\\ \operatorname{Gamma}(1,1) \end{array}$	$\begin{array}{c} \text{Gamma}(0.1, 0.1) \\ \text{Gamma}(0.1, 0.1) \\ \text{Gamma}(0.1, 0.1) \end{array}$	$11.79 \\ 11.41 \\ 7.89$	$\begin{array}{c} 454.57\\ 397.18\\ 199.44\end{array}$	$5.20 \\ 7.15 \\ 12.79$	-1471.48 -1443.14 -1139.50

Table 2: Results obtained specifying a prior on Λ and γ .

more robust estimates, it also increases the autocorrelation in the MCMC chains. This is evident from Table 2 as well as from Figure 5 that shows the joint marginal posterior of Λ and γ for scenarios D and E. We highlight the strong negative correlation between the two hyper-parameters, which is natural as Λ controls the number of on non-allocated components while γ the number of allocated ones.

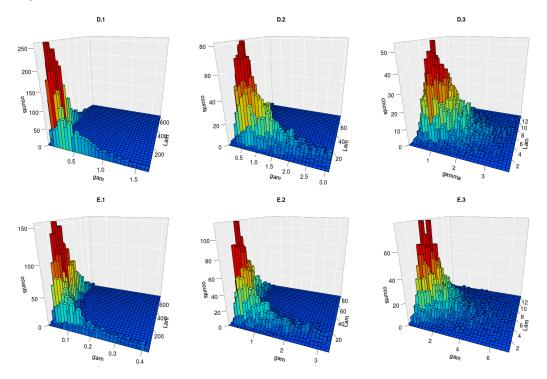


Figure 5: Three-dimensional histogram of the joint marginal posterior of Λ and γ for scenarios D and E.

11 Population Structure: Taita Thrush Data

In population genetics, population structure refers to the presence of a systematic differences in genetic markers' allele frequencies between subpopulations due to variation in ancestry. This phenomenon arises from the bio-geographical distribution of species, due to the fact that either natural populations occupy a vast geographic area and cannot act as randomly mating or geographical barriers reduce migration between different regions. Consequently population structure affects the dynamics of alleles in populations and impacts the type of statical analysis to perform in many applications, for example in genetic association studies. Broadly speaking, the analysis of population structure focuses on: (i) detecting population structure in a sample of chromosomes; (ii) estimating the number of populations in a sample; (iii) assigning individuals to populations and (iv) defining the number of ancestral populations in a sample. A variety of statistical approaches have been proposed to infer population structure. Arguably the most widely method is the one proposed by Pritchard et al. (2000) based on Bayesian mixture models and implemented in the software STRUCTURE (Pritchard and Wen, 2003). Pritchard et al. (2000) assume that individuals come from one of M (fixed) subpopulations and population membership and population specific allele frequencies are jointly estimated from the data. Independent priors on the allelic profile parameters of each population are specified and posterior inference is performed through MCMC. In Pritchard et al. (2000), the number of mixture components is fixed and their method clusters individual in one of a fixed number of populations. Determination of the number of populations in a sample is achieved using a model selection criteria based on MCMC estimates of the log marginal probabilities of the data and the Bayesian deviance information criterion, though it has been noted by Falush et al. (2003) that such estimates are highly sensitive to prior specifications regarding the relatedness of the populations. To avoid such model selection, Huelsenbeck and Andolfatto (2007) propose a method for the analysis of population structure based on a Dirchlet process mixture model and implemented in the software Structurama (Huelsenbeck et al., 2011), which does not require the specification of a fixed and finite M.

We now illustrate the performance of our method in a population structure problem, using an empirical data set of n = 237 Taita thrushes kindly made available by Dr P. Galbusera. A previous smaller version of these data (Galbusera et al., 2000) has been analysed by Pritchard et al. (2000) and Huelsenbeck and Andolfatto (2007) as benchmark example. We have run an analysis using our algorithm on this old data and have drawn identical conclusions. Here we prefer to focus on the new dataset. The Taita Hills in Kenva represent the northernmost part of the Eastern Arc Mountains biodiversity hotspot of Kenva and Tanzania. They are isolated from other highlands by over 80 km of semiarid plains in either direction. During the last 200 years, indigenous forest cover in the Taita Hills has decreased by circa 98% and the critically endangered Taita thrush, endemic to the Taita Hills, is currently restricted to the fragments of Mbololo, Ngangao and Chawia (Callens et al., 2011). These fragments are separated from each other by cultivated areas and human settlements. This dataset is ideal to test the performance of our method as the geographic samples are likely to represent distinct populations, i.e. mixture components. Each bird was sampled at L = 6 microsatellite loci. We follow the notation of Huelsenbeck and Andolfatto (2007). Recall that the Taita thrush is diploid, i.e. has two sets of chromosomes and for each locus we have genotype data. At locus l, we observe J_l unique alleles. The number of copies of allele j at locus l in individual i is denoted by $Y_{ilj} \in \{0, 1, 2\}$ and the number of copies of all alleles observed at locus l in individual *i* is denoted by $Y_{il} = \sum_{j=1}^{J_l} Y_{ilj}$. The allelic information for individual *i* at locus *l* is contained in the vector $Y_{il} = (Y_{il1}, Y_{il2}, \ldots, Y_{ilJ_l})$, with the constrain $\sum_{j=1}^{J_l} Y_{ilj} = 2$. Given *M* possible populations, let τ_{mlj} denote the frequency of allele *j* at locus *l* in population *m*, let $\tau_{ml} = (\tau_{ml1}, \ldots, \tau_{mJ_l})$ be the vector of allele frequencies at locus *l* in population *m* and let $\tau_m = (\tau_{m1}, \ldots, \tau_{mL})$. Finally, let $c_i \in \{1, \ldots, M\}$ be the allocation variable of bird *i*, i.e. $c_i = m$ if the bird comes from population *m*. Following Huelsenbeck and Andolfatto (2007) we assume that

$$f(y_{il}|\tau_{ml}) = \mathbb{P}(Y_{il} = y_{il} \mid \tau_{ml}, c_i = m) \propto \prod_{j=1}^{J_l} \tau_{ml}^{y_{il}}$$

We assume independence across loci, so that, if $Y_i = (Y_{i1}, \ldots, Y_{iL})$ is the multidimensional array of the allelic information at the L loci for individual *i*, we have

$$f(y_i \mid \tau_m, c_i = m) = \mathbb{P}(Y_i = y_i \mid \tau_m, c_i = m) = \prod_{l=1}^{L} f(y_{ll} \mid \tau_{ml})$$
(25)

We fit Model (3), with the sampling model defined in Eq. (25). The mixing measure is a finite Dirchlet process as in Section 9.1.1, with the following prior specification: M has a shifted Poisson prior distribution with parameter Λ , P_0 is the convolution of L independent Dirichlet distributions with parameter 1, γ in the finite Dirichlet process has a Gamma prior with parameter (0.1,0.1), Λ has a Gamma prior with parameter (3/2,1/2). For the parameter γ we have specified a vague prior distribution, while the hyper-parameters in the prior for Λ are chosen so that the prior mean is 3, corresponding to the three geographical fragments, and the prior variance is large. We employ the conditional algorithm described in Appendix B to perform posterior inference. The mode of the posterior distribution for k is at 3 ($\mathbb{E}(k \mid data) = 3$, $\operatorname{Var}(k \mid data) = 0.03$), as well as the one of the posterior of M ($\mathbb{E}(M \mid data) = 3.12$, $\operatorname{Var}(M \mid data) = 0.42$). From Figure 6 it is evident that the three clusters coincide with the three geographical fragments, except in three cases where the birds appear to be out of the obvious clusters. This could be due to rare migration events (Galbusera et al., 2000).

An important goal of population structure analysis is not only to uncover the group structure of the observations, but also to identify variables that best distinguish the different populations. The results could lead to a better understanding of the evolutionary patterns of population differentiation. To this end we would like to identify the microsatellite loci that most influence the clustering structure. Variable selection for clustering is a challenging problem since there is no observed response to inform the selection and the inclusion of unnecessary variables could complicate or mask the recovery of the clusters (Tadesse et al., 2005; Kim et al., 2006). As such there are few contributions in the literature. Here we opt for a model choice method proposed by Goutis and Robert (1998) in the generalised linear model framework, which we adapt to our context. The approach of Goutis and Robert (1998) focuses on the predictive properties of a model and, employing the Kullback-Leibler distance as discrepancy measure, aims to assess the relevance of some restriction on the parameter Θ (leading to a simpler model) with respect to a full model described by a density $f(y \mid \theta)$. More in details, for each locus l, let $Y_l = (Y_{1l}, \ldots, Y_{nl})$, $\theta_{il} = \tau_{ml}$ if $c_i = m$ and $\theta_l = (\theta_{1l}, \ldots, \theta_{nl})$.

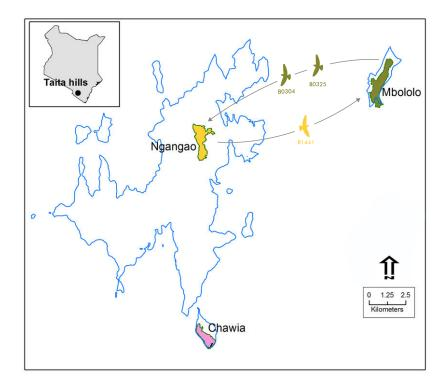


Figure 6: Posterior estimate of the clustering allocation: each colour correspond to a cluster. Note that he two green thrushes have been captured in Ngangao, but have the genetic profile of the Mbololo birds. The opposite is true for thrush B1441.

Let $f(y_l \mid \theta_l)$ be the full general mixture model:

$$f(y_l \mid \theta_l) \propto \prod_{i=1}^n \prod_{j=1}^{J_l} \theta_{ilj}^{y_{ijl}}$$
(26)

We define a model choice hypothesis H_0 through a restriction on the parameter space, i.e. $\theta_l \in \Theta_0 \subset \Theta$, where Θ_0 is the subset of the parameter space such that $\theta_{ilj} = \tilde{\theta}_{lj}$ for each *i*. In our application H_0 represents a fully parametric model for locus *l*. Goutis and Robert (1998) define the projection θ_l^{\perp} of θ_l according to the Kullback-Leibler distance *d* to be the point in Θ_0 that achieves the infimum

$$d\left\{f(\cdot \mid \theta_l), f(\cdot \mid \theta_l^{\perp})\right\} = \inf_{\widetilde{\theta}_l \in \Theta_0} d\left\{f(\cdot \mid \theta_l), f(\cdot \mid \widetilde{\theta}_l)\right\}$$

where $\tilde{\theta}_l = (\tilde{\theta}_{l1}, \ldots, \tilde{\theta}_{lJ_l})$ and $f(\cdot | \theta_l^{\perp})$ is the projection of $f(\cdot | \theta_l)$. Obviously small values of d support H_0 . We opt for this approach because, instead of phrasing the problem in terms of the classical dichotomy between null and alternative hypothesis, it interprets model choice in terms of the approximation efficacy of a more parsimonious model, focusing on whether or not θ_l is far away from the subspace Θ_0 . In Figure 7 we show the posterior distribution of $d\{f(\cdot | \theta_l), f(\cdot | \theta_l^{\perp})\}$ for each locus l. It is evident that locus PC3 contributes the least to the clustering structure as the distance is concentrated near zero, implying the its allele

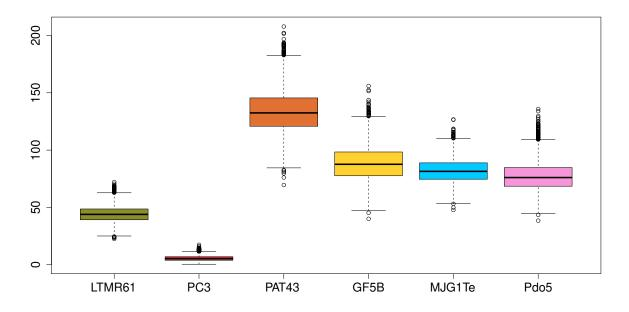


Figure 7: Posterior distribution of the KL divergence for each microsatellite locus.

frequencies are similar across Taita thrush populations. The other loci, in particular PAT43, present allele frequency differences among the three groups, which in our case well correspond to geographical locations.

12 Conclusions

In this work we contribute to the growing understanding of mixture models by providing an unifying framework which encompasses both finite and infinite mixtures. A key concept is the distinction between the number of components and number of clusters, where by components we refer to the number of subpopulations that are likely to have generated the data, while clusters indicate the number of non-empty components in a sample. Already Nobile et al. (2004) had pointed out this difference, noticing that the posterior distribution of the number of components M (corresponding to the data generating process) might assign considerable probability to values greater than k, the number of clusters. More recently, the concept of sparse finite mixtures has been introduced as a first attempt to bridge between finite mixture models and nonparametric mixtures (see Malsiner-Walli et al., 2016, 2017). In this context, Frühwirth-Schnatter and Malsiner-Walli (2018) fix M very large so that they are *close to infinity*, justifying this choice from the asymptotic point of view and then their work focuses on sparse estimation of the number of clusters. Our construction is based on the normalization of a point process, which is a standard trick in Bayesian nonparametrics. We introduce the Norm-IFFP prior process and we provide theoretical results characterizing the induced prior on the partition of the observations and the posterior distribution of this process. Our framework allows for efficient computations (inherited from the nonparametric construction) and for data driven estimation of both number of clusters and components, as well as of any functional of interest.

Acknowledgement

We would like to thank Dr Peter Galbusera at the Royal Zoological Society of Antwerp for sharing the enriched Taita Thrush Dataset. Dr Argiento is grateful to Yale-NUS College, Singapore for the funding provided.

A Appendix: Proofs

A.1 Proof of Theorem 1

Proof. We have

$$\pi(n_1, \dots, n_k) = \sum_{m=1}^{+\infty} \pi(n_1, \dots, n_k | M = m) q_m$$
(A.27)

since $M \sim q_M$ and we have assumed $q_0 = 0$. Then, equation (3) in Pitman (2003) yields

$$\pi(n_1,\ldots,n_k|M=m) = \mathbb{I}_{\{k \le m\}} \sum_{(c_1^\star,\ldots,c_k^\star)} \mathbb{E}\left(\prod_{j=1}^k w_{c_j^\star}^{n_j}\right)$$

where the vector (c_1^*, \ldots, c_k^*) ranges over all permutations of k positive integers in $\{1, \ldots, m\}$. Recall that $w_m = \frac{S_m}{T}$ as defined in Eq.(7). Under the assumptions in Section 3 and Section 4 the joint law of the unnormalized jumps of P is $\mathcal{L}(dS_0, \ldots, dS_m | M = m) = \prod_{l=1}^m h(S_l) dS_l$. Then, using the identity $1/T^n = \int_0^{+\infty} 1/\Gamma(n) u^{n-1} e^{-uT} du$, we have:

$$\begin{aligned} \pi(n_1, ..., n_k | M = m) &= \mathbb{I}_{\{k \le m\}} \sum_{(c_1^*, ..., c_k^*)} \int \prod_{j=1}^k \frac{S_{c_j^*}^{n_j}}{T^{n_j}} \mathcal{L}(dS_1, ..., dS_m | m) \\ &= \mathbb{I}_{\{k \le m\}} \sum_{(c_1^*, ..., c_k^*)} \int_0^{+\infty} \left(\frac{1}{\Gamma(n)} u^{n-1} \prod_{j=1}^k \int_0^{+\infty} S_{c_j^*}^{n_j} e^{-S_{c_j^*} u} h(S_{c_j^*}) dS_{c_j^*} \right) \\ &\qquad \times \prod_{c \notin (c_1^*, ..., c_k^*)} \int_0^{+\infty} e^{-S_c u} h(S_c) dS_c \right) du \\ &= \mathbb{I}_{\{k \le m\}} \sum_{(c_1^*, ..., c_k^*)} \int_0^{+\infty} \frac{1}{\Gamma(n)} u^{n-1} \prod_{j=1}^k \mathbb{E} \left(S_{c_i^*}^{n_j} e^{-S_{c_j^*} u} \right) \prod_{c \notin (c_1^*, ..., c_k^*)} \mathbb{E}(e^{-S_c u}) du \\ &= \mathbb{I}_{\{k \le m\}} \sum_{(c_1^*, ..., c_k^*)} \int_0^{+\infty} \frac{1}{\Gamma(n)} u^{n-1} \prod_{j=1}^k \kappa(n_j, u) \psi(u)^{m-k} du \\ &= \mathbb{I}_{\{k \le m\}} \frac{m!}{(m-k)!} \int_0^{+\infty} \frac{1}{\Gamma(n)} u^{n-1} \prod_{j=1}^k \kappa(n_j, u) \psi(u)^{m-k} du \end{aligned}$$

where $\psi(u) = \int_0^\infty e^{-us} h(s) ds$ is the Laplace transform of the density h(s), while for each integer n, $\kappa(n,u) := \int_0^\infty s^n e^{-us} h(s) ds = (-1)^n \frac{d}{du^n} \psi(u)$. We exploit the fact that in the

second last equation, the summation term does not depend on the indices $(c_1^{\star}, \ldots, c_k^{\star})$, with $\sum_{c_1^{\star}, \ldots, c_k^{\star}} 1 = \frac{m!}{(m-k)!}$ since $(c_1^{\star}, \ldots, c_k^{\star})$ ranges over all permutations of k positive integers between 1 and m.

Now, combining Eq. (A.27) with the equality derived above, we obtain

$$\begin{aligned} \pi(n_1, \dots, n_k) &= \sum_{m=1}^{+\infty} \pi(n_1, \dots, n_k | M = m) q_m \\ &= \sum_{m=1}^{+\infty} \mathbb{I}_{\{k \le m\}} \frac{m!}{(m-k)!} \int_0^{+\infty} \frac{1}{\Gamma(n)} u^{n-1} \prod_{j=1}^k \kappa(n_j, u) \psi(u)^{m-k} du \\ &= \sum_{m=k}^{+\infty} \frac{m!}{(m-k)!} \int_0^{+\infty} \frac{1}{\Gamma(n)} u^{n-1} \prod_{j=1}^k \kappa(n_j, u) \psi(u)^{m-k} du \\ &= \sum_{m=0}^{+\infty} \frac{(m-k)!}{(m)!} \int_0^{+\infty} \frac{1}{\Gamma(n)} u^{n-1} \prod_{j=1}^k \kappa(n_j, u) \psi(u)^m du \end{aligned}$$

which gives Eq. (8) and concludes the proof.

A.2 Proof of Corollary 1

Proof. Let (n_1, \ldots, n_k) be a composition of n, i.e. a vector of k positive integers $(n_j > 0 \ i = 1, \ldots, k)$ such that $n = \sum_{j=1}^k n_j$. There are

$$\binom{n}{n_1,\ldots,n_k}\frac{1}{k!}$$

partitions of $\{1, \ldots, n\}$ such that their cluster size is given by with (n_1, \ldots, n_k) . Thus it is clear that the joint prior probability of sampling a partition (clustering configuration) with k clusters and cluster sizes (n_1, \ldots, n_k) is

$$\binom{n}{n_1,\ldots,n_k} \frac{1}{k!} \pi(n_1,\ldots,n_k)$$

The marginal prior probability of sampling a partition with k cluster is computed summing over all the possible cluster sizes (n_1, \ldots, n_k) :

$$p_{k}^{\star} = \sum_{n_{1},\dots,n_{k}} \binom{n}{n_{1},\dots,n_{k}} \frac{1}{k!} \pi(n_{1},\dots,n_{k})$$
$$= \int_{0}^{+\infty} \frac{u^{n-1}}{\Gamma(n)} \left\{ \sum_{m=0}^{\infty} \frac{(m+k)!}{m!} \psi(u)^{m} q_{m+k} \right\} \frac{n!}{k!} \sum_{n_{1},\dots,n_{k}} \prod_{j=1}^{k} \frac{\kappa(n_{j},u)du}{n_{j}!}$$
$$= \int_{0}^{+\infty} \frac{u^{n-1}}{\Gamma(n)} \left\{ \sum_{m=0}^{\infty} \frac{(m+k)!}{m!} \psi(u)^{m} q_{m+k} \right\} B_{n,k}(\kappa(\cdot,u))$$

where $B_{n,k}(\kappa(\cdot, u))$ is the partial Bell polynomial (Pitman, 2006) for the sequence of coefficient $\{\kappa(n, u), n = 1, 2, ...\}$.

A.3 Proof of Theorem 2

Proof. Let $\boldsymbol{\theta} = (\theta_1, \dots, \theta_n)$ be a sample from $P \sim \text{Norm-IPPF}(h, p_0, q_M)$:

$$\begin{aligned} \theta_1, \dots, \theta_n \mid P & \stackrel{\text{iid}}{\sim} & P \\ P & \sim & \text{Norm-IPPF}(h, p_0, q_M) \end{aligned}$$

With a slight abuse of notation, we use $\mathcal{L}(X)$ to denote the pdf or pmf of a random variable X and $\mathcal{L}(\tilde{P})$ to indicate the Janossy density of a point process. We need to show that the posterior density $\mathcal{L}(\tilde{P}|\theta_1,\ldots,\theta_n)$ is still the Janossy density of a finite point process. Indeed,

$$\mathcal{L}(\tilde{P}|\boldsymbol{\theta}) \propto \mathcal{L}(\boldsymbol{\theta}, \tilde{P}) = \mathcal{L}(\theta_1, \dots, \theta_n \mid \tilde{P}) \mathcal{L}(\tilde{P}) = \prod_{i=1}^n P(\theta_i) \mathcal{L}(\tilde{P})$$

$$= \left\{ \frac{1}{T^n} \prod_{i=1}^n \left(\sum_{m \in \mathcal{M}} S_m \delta_{\tau_m}(\theta_i) \right) \right\} M! p_M \prod_{m \in \mathcal{M}} h(S_m) p_0(\tau_m)$$
(A.28)

We introduce the variable $U_n \in \mathbb{R}^+$ such that the $\mathcal{L}(U_n \mid T)$ is a $\operatorname{Gamma}(n, T)$ and whose marginal distribution is given by Eq. (11). Recall that

$$T = \sum_{m \in \mathcal{M}} S_m$$
$$\frac{1}{T^n} = \int_0^n \frac{1}{\Gamma(n)} u^{n-1} e^{-uT} du$$

Then

$$\mathcal{L}(\tilde{P}, u | \boldsymbol{\theta}) \propto \frac{1}{\Gamma(n)} u^{n-1} e^{-uT} \left\{ \prod_{i=1}^{n} \left(\sum_{m \in \mathcal{M}} S_m \delta_{\tau_m}(\theta_i) \right) \right\} M! q_M \prod_{m \in \mathcal{M}} h(S_m) p_0(\tau_m) \\ = \frac{1}{\Gamma(n)} u^{n-1} e^{-u \sum_{m \in \mathcal{M}} S_m} \left\{ \prod_{i=1}^{n} \left(\sum_{m \in \mathcal{M}} S_m \delta_{\tau_m}(\theta_i) \right) \right\} M! q_M \prod_{m \in \mathcal{M}} h(S_m) p_0(\tau_m) \\ = \frac{1}{\Gamma(n)} u^{n-1} \left\{ \prod_{i=1}^{n} \left(\sum_{m \in \mathcal{M}} S_m \delta_{\tau_m}(\theta_i) \right) \right\} M! p_M \prod_{m \in \mathcal{M}} e^{-uS_m} h(S_m) p_0(\tau_m)$$
(A.29)

Since $(\theta_1, \ldots, \theta_n)$ is a sample from a discrete distribution, there is a positive probability of ties among the θ_i s. We denote with $\theta^* = (\theta_1^*, \ldots, \theta_k^*)$ the vector of distinct values, with $k \leq \min\{M, n\}$. Moreover we denote with (n_1, \ldots, n_k) of induced clusters in the sample $(\theta_1, \ldots, \theta_n)$, i.e. $n_j = \#\{i : \theta_i = \theta_j^*\}, j = 1, \ldots, k$.

Let $\mathcal{M}^{(a)}$ be the set of indexes of the allocated points, $k = M^{(a)} \leq M$. Moreover, conditionally on M, the process $\widetilde{P} = \{(S_1, \tau_1), \ldots, (S_M, \tau_M)\}$ is defined on an M-dimensional space. Note that $M = M^{(a)} + M^{(na)}$. Without loss of generality and for ease of notation, we assume that the set $\mathcal{M}^{(a)}$ is ordered, i.e. $\mathcal{M}^{(a)} = \{1, \ldots, k = M^{(a)}\}$. This assumption is inconsequential as $\mathcal{M}^{(a)}$ is a set of indices and the names of the labels are irrelevant. If $m \in \mathcal{M}^{(a)}$, then $\tau_m = \theta_m^{\star}$ and there is a one to one correspondence between the set $\{\theta_m^{\star}, m = 1, \dots, k\}$ and $\{\tau_m, m = 1, \dots, M^{(a)}\}$. Let $\mathcal{M}^{(na)}$ be the set of indexes corresponding to unallocated jumps. A posteriori, conditionally on $(\theta_1, \dots, \theta_n)$, $\mathcal{M}^{(na)} = \{k + 1, \dots, M\}$ and $\tilde{P} = \tilde{P}^{(a)} \cup \tilde{P}^{(na)}$. If M = k, then $\mathcal{M}^{(na)}$ coincides with the empty set. Conditionally on u, we can now obtain the Janossy measure of the posterior distribution:

$$\mathcal{L}(\widetilde{P}|u,\boldsymbol{\theta}) \propto \mathcal{L}(\widetilde{P}, u \mid \boldsymbol{\theta})$$

$$\propto \left\{ \prod_{m \in \mathcal{M}^{(a)}} S_m^{n_m} \delta_{\tau_m}(\boldsymbol{\theta}_m^{\star}) \right\} (M^{(na)} + k)! q_{M^{(na)}+k} \prod_{m \in \mathcal{M}} e^{-uS_m} h(S_m) p_0(\tau_m)$$

$$= \left\{ \prod_{m \in \mathcal{M}^{(a)}} e^{-uS_m} S_m^{n_m} \delta_{\tau_m}(\boldsymbol{\theta}_m^{\star}) h(S_m) p_0(\tau_m) \right\} (M^{(na)} + k)! q_{M^{(na)}+k}$$

$$\cdot \prod_{m \in \mathcal{M}^{(na)}} e^{-uS_m} h(S_m) p_0(\tau_m)$$

$$= \left(\binom{M^{(na)} + k}{M^{(na)}, k} \right) \left\{ k! \prod_{m \in \mathcal{M}^{(a)}} e^{-uS_m} S_j^{n_m} \delta_{\tau_m}(\boldsymbol{\theta}_m^{\star}) h(S_m) p_0(\tau_m) \right\}$$

$$\times \left\{ M^{(na)}! q_{M^{(na)}+k} \prod_{m \in \mathcal{M}^{(na)}} e^{-uS_m} h(S_m) p_0(\tau_m) \right\}$$
(A.30)

This implies that, conditionally on the auxiliary variable $U_n = u$ and on the sample $(\theta_1, \ldots, \theta_n)$, \tilde{P} is the superposition of two spatial point processes. In fact, the Jannossy density of \tilde{P} can be factorized as

$$\mathcal{L}(\tilde{P}|u,\boldsymbol{\theta}) = \binom{M^{(na)} + k}{M^{(na)}, k} \mathcal{L}(\tilde{P}_a|u,\boldsymbol{\theta}) \times \mathcal{L}(\tilde{P}^{(na)} \mid u,\boldsymbol{\theta})$$
(A.31)

We now determine the density of the two processes, the one corresponding to the allocated jumps and the process defining the unallocated jumps. In the first case, we have that:

$$\mathcal{L}(\widetilde{P}_a \mid \mathcal{M}^{(a)}, u, \boldsymbol{\theta}) \propto k! \prod_{m \in \mathcal{M}^{(a)}} e^{-uS_m} S_j^{n_m} \delta_{\boldsymbol{\theta}_m^{\star}}(\tau_m) h(S_m).$$

This implies that $\widetilde{P}^{(a)}$ is a set of k independent points. In particular, we have $\widetilde{P}^{(a)} = \{(S_1, \theta_1^{\star}), \ldots, (S_k, \theta_k^{\star})\}$, for fixed θ_m^{\star} s. The S_m s have density given by

$$h_{n_m}(s;u) = \left((-1)^{n_m} \frac{d}{du^{n_m}} \psi(u) \right)^{-1} e^{-us} s^{n_m} h(s), \quad s > 0,$$

where

$$\psi(u) := \int_0^\infty e^{-us} h(s) ds, \quad u > 0$$

is the Laplace transform of the density h(s).

We now focus on the process of unallocated jumps. It is straightforward to derive the Janossy density of the process $\tilde{P}^{(na)}$:

$$\mathcal{L}(\widetilde{P}^{(na)} \mid \mathcal{M}^{(na)}, u, \boldsymbol{\theta}) \propto (M^{(na)} + k)! q_{M^{(na)} + k} \prod_{m \in \mathcal{M}_{na}} e^{-uS_m} h(S_m) p_0(\tau_m)$$

$$= \left\{ \frac{(M^{(na)} + k)!}{M^{(na)}!} \psi(u)^{M^{(na)}} q_{M^{(na)} + k} \right\} M^{(na)}! \prod_{m \in \mathcal{M}^{(na)}} \psi(u)^{-1} e^{-uS_m} h(S_m) p_0(\tau_m)$$

$$\propto \widetilde{q}_{M^{(na)}} M^{(na)}! \prod_{m \in \mathcal{M}^{(na)}} \psi(u)^{-1} e^{-uS_m} h(S_m) p_0(\tau_m)$$
(A.32)

where

$$\widetilde{q}_{M^{(na)}} = \frac{1}{C_k} \frac{(M^{(na)} + k)!}{M^{(na)}!} \psi(u)^{M^{(na)}} q_{M^{(na)} + k}$$

Since

$$C_k := \sum_{M^{(na)}=0}^{\infty} \frac{(M^{(na)}+k)!}{M^{(na)}!} \psi(u)^{M^{(na)}} q_{M^{(na)}+k} < \sum_{M^{(na)}=0}^{\infty} \frac{(M^{(na)}+k)!}{M^{(na)}!} \psi(u)^{M^{(na)}} = \frac{k!}{(1-\psi(u))^{k+1}} \psi(u)^{M^{(na)}} \psi(u)^{M^{(na)}} = \frac{k!}{(1-\psi(u))^{k+1}} \psi(u)^{M^{(na)}} \psi(u)^{$$

we can conclude that $\{\widetilde{q}_{M^{(na)}}\}\$ is a discrete probability on $\{0, 1, ...\}\$ and Eq. (A.32) defines a proper Janossy density. A posteriori, conditionally on U_n , $M^{(na)}$ is distributed as $\widetilde{q}_{M^{(na)}}$ and, given $M^{(na)}$, the jumps S_m s are i.i.d. from the exponentially tilted distribution defined by $h(s)e^{-uS}$.

This concludes the proof of item (a) and (b). Proof of item (c) follows directly from Eq. (A.31). Derivation of the posterior distribution of U_n follows from the expression of the eppf obtained in Theorem 1.

A.4 Proof of Eq. (11)

$$f_{U_n}(u,n) = \frac{u^{n-1}}{\Gamma(n)} \mathbb{E}(T^n e^{-Tu}) = \frac{u^{n-1}}{\Gamma(n)} (-1)^n \frac{d}{du^n} \mathbb{E}\left(e^{-Tu}\right)$$
$$= \frac{u^{n-1}}{\Gamma(n)} (-1)^n \frac{d}{du^n} \mathbb{E}\left(\mathbb{E}(e^{-Tu} \mid M)\right)$$
$$= \frac{u^{n-1}}{\Gamma(n)} (-1)^n \frac{d}{du^n} \mathbb{E}\left(\prod_{m=1}^M \mathbb{E}(e^{-S_m u})\right)$$
$$= \frac{u^{n-1}}{\Gamma(n)} (-1)^n \frac{d}{du^n} \mathbb{E}\left(\psi(u)^M\right)$$

A.5 Proof of Proposition 1

Proof. The Laplace transform of S_m can be rewritten via the Lévy-Khintchine formula:

$$\begin{split} \psi(u) &:= \mathbb{E}(\mathrm{e}^{-\lambda T}) = \exp\left\{-\alpha \int_{0}^{+\infty} (1 - \mathrm{e}^{-\lambda s})\rho(s;\beta)ds\right\} \\ &= \exp\left\{-\alpha \left(\log\left(\frac{\beta + \lambda}{\beta}\right) + \sum_{m=1}^{+\infty} \frac{\Gamma(2m)}{2^{2m}(m!)^2\beta^m} - \sum_{m=1}^{+\infty} \frac{\Gamma(2m)}{2^{2m}(m!)^2(\beta + \lambda)^m}\right)\right\} \\ &= \exp\left\{-\alpha \log\left(\frac{\beta + \lambda + \sqrt{(\beta + \lambda)^2 - 1}}{\beta + \sqrt{\beta^2 - 1}}\right)\right\}. \\ &= \left(\frac{\beta + \sqrt{\beta^2 - 1}}{\beta + u + \sqrt{(\beta + u)^2 - 1}}\right)^{\alpha} \end{split}$$

The same expression is obtained when $S_m \sim h(s) = \alpha(\beta + \sqrt{\beta^2 - 1})^{\alpha} \frac{e^{-\beta s}}{s} I_{\alpha}(s)$, s > 0 (see Gradshteyn and Ryzhik, 2007, Equation (17.13.112)) and this proves both item (a) and (b). Note that, when $\beta = 1$, f_T is called *Bessel function density* (Feller, 1971).

To prove (c), we use the definition of the function κ and obtain that for each $n_j \geq 1$

$$\begin{split} \kappa(n_j, u) &= \mathbb{E}(S_j^{n_j} \mathrm{e}^{-uS_j}) = \int_0^\infty s^{n_j} \mathrm{e}^{-us} h(s) ds \\ &= \alpha (\beta + \sqrt{\beta^2 - 1})^\alpha \int_0^\infty s^{n_j - 1} \mathrm{e}^{-(u + \beta)s} I_\alpha(s) ds \\ &= \alpha (\beta + \sqrt{\beta^2 - 1})^\alpha \sum_{m=0}^\infty \frac{1}{m! \Gamma(\alpha + m + 1) 2^{2m + \alpha}} \int_0^\infty s^{2m + \alpha + n_j - 1} \mathrm{e}^{-(u + \beta)s} ds \\ &= \alpha (\beta + \sqrt{\beta^2 - 1})^\alpha \sum_{m=0}^\infty \frac{1}{m! \Gamma(\alpha + m + 1) 2^{2m + \alpha}} \frac{\Gamma(2m + \alpha + n_j)}{(u + \beta)^{2m + \alpha + n_j}} \\ &\frac{\alpha \left(\beta + \sqrt{\beta^2 - 1}\right)^\alpha}{2^\alpha (u + \beta)^{n_j + \alpha}} \frac{\Gamma(\alpha + n_j)}{\Gamma(\alpha + 1)} \ _2F_1\left(\frac{n_j + \alpha}{2}, \frac{n_j + \alpha + 1}{2}; \alpha + 1; \frac{1}{(u + \beta)^2}\right) \end{split}$$

A.6 Proof of Convergence of the Finite DP

To prove convergence of the finite Dirichlet process to the infinite DP when $\gamma = \alpha/\Lambda$ goes to infinity, we need the following results.

• Let $\{P_t\}_{t=1,2...}$ be a sequence of species sampling processes defined on the same space Θ as P. We denote by $\pi_t(n_1,\ldots,n_k)$ the eppf of P_t for each $t = 1, 2, \ldots$ and $\pi_0(n_1,\ldots,n_k)$

the eppf of P_0 . Then, if

a)
$$\pi_t(n_1, ..., n_k) = \int_0^\infty \tilde{\pi}_t(u; n_1, ..., n_k) du$$
, for each t
b) $\pi_0(n_1, ..., n_k) = \int_0^\infty \tilde{\pi}_0(u; n_1, ..., n_k) du$
c) $\lim_{t \to \infty} \pi_t(u, n_1, ..., n_k) = \pi_0(u, n_1, ..., n_k)$ for each $u > 0$ and $n_1, ..., n_k$

then $\lim_{t\to\infty} \pi_t(n_1,\ldots,n_k) = \pi_0(n_1,\ldots,n_k)$ for each n_1,\ldots,n_k , moreover this latter implies that $\{P_t\}$ converges in law to P (see Argiento et al., 2016).

Now let n_1, \ldots, n_k be a composition of n. the eppf of the Dirichlet process is

$$\pi_0(n_1, \dots, n_k) = \frac{\Gamma(\alpha)}{\Gamma(\alpha + n)} \prod_{j=1}^k \alpha \Gamma(n_j)$$
(A.33)

It is trivial to observe that

$$\pi_0(n_1, \dots, n_k) = \int_0^\infty \tilde{\pi}_0(u; n_1, \dots, n_k) du = \int_0^\infty \frac{u^{n-1}(u+1)^{-(\alpha+n)}}{\Gamma(n)} \prod_{j=1}^k \alpha \Gamma(n_j) du \quad (A.34)$$

From Eq. (A.34) we see that condition b) is satisfied. We now check that also condition a) is satisfied. Let $\pi_{\Lambda}(n_1, \ldots, n_k)$ be the eppf of a Finite DP with parameter Λ and $\gamma = \alpha/\Lambda$. From Eq. (A.33) we can easily derive

We observe now that

i.

$$\lim_{\Lambda \to \infty} \frac{\Lambda + k(u+1)^{\alpha/\Lambda}}{\Lambda(u+1)^{\alpha(k+1)/\Lambda}(u+1)^n} = \frac{1}{(u+1)^n}$$

ii.

$$\lim_{\Lambda \to \infty} \exp\left\{-\Lambda \frac{(u+1)^{\alpha/\Lambda} - 1}{(u+1)^{\alpha/\Lambda}}\right\} = \frac{1}{(1+u)^{\alpha}}$$

iii. For each $j = 1, \ldots, k$

$$\lim_{\Lambda \to \infty} \Lambda \frac{\Gamma(\alpha/\Lambda + n_j)}{\Gamma(\alpha/\Lambda)} = \alpha \Gamma(n_j)$$

From the previous three items, we conclude that

$$\lim_{\Lambda \to \infty} \tilde{\pi}_{\Lambda}(u; n_1, \dots, n_k) = \tilde{\pi}_0(u; n_1, \dots, n_k)$$

which proves that condition c) is also verified.

B Appendix: The conditional Gibbs sampler for Finite Dirichlet Mixture model

Here we describe the conditional algorithm for Finite Mixture models in the particular case of Subsection 9.1.1. In what follows we also place a prior on γ and Λ as implemented in the Example of Section 10. The full model is:

$$Y_{i} \mid c_{i}, \tau_{1}, \dots, \tau_{M}, M \sim f(y \mid \tau_{c_{i}})$$

$$\tau_{i} \mid M \stackrel{\text{iid}}{\sim} p_{0}(\tau)$$

$$\mathbf{w} \mid M \sim \text{Dirichlet}_{M}(\gamma, \dots, \gamma)$$

$$c_{i} \mid M, \mathbf{w} \sim \text{Multinomial}_{M}(1, w_{1}, \dots, w_{M})$$

$$\gamma \sim \text{Gamma}(a_{1}, b_{1})$$

$$M \sim \text{Poisson}(\Lambda)$$

$$\Lambda \sim \text{Gamma}(a_{2}, b_{2})$$

We build a blocked Gibbs sampler to update blocks of parameters, which are drawn from multivariate distributions. In particular, the parameters of interest are $(\tilde{P}, \mathbf{c}, U)$, where \tilde{P} is the unnormalized finite point process and U is an auxiliary variable introduced in Theorem 2. Full conditionals can be derived for most of the parameters. The main steps of the algorithms are:

- 1. Sampling from $\mathcal{L}(U|\mathbf{Y}, \mathbf{c}, \widetilde{P})$: by construction, conditionally on \widetilde{P} , the random variable U is distributed as Gamma with parameters (n, T).
- 2. Sampling from $\mathcal{L}(c_i \mid u, Y, \tilde{P})$: each c_i , for i = 1, ..., n, has a discrete law with support $\{1, ..., M\}$, and probabilities $\mathbb{P}(c_i = m) \propto S_m f(Y_i; \tau_m)$. Le $k \leq M$ be the number of allocated components after resampling the entire allocation vector **c**. Rename the allocated components from 1 to k, so that the allocated clusters correspond to the first k components in the mixture and the remaining (M k) are empty for k < M.
- 3. Sampling from $\mathcal{L}(M, \mathbf{w}|u, c, Y)$: first we observe that conditionally on c, the weights \mathbf{w} do not depend on the observations Y. Therefore, we have to sample from $\mathcal{L}(M, \mathbf{w} \mid u, c)$. As stated in Theorem 2, we can split this step into three sub-steps. Recall that we partition the vector $\mathbf{w} = (\mathbf{w}_a, \mathbf{w}_{na})$, where $\mathbf{w}_a = (w_1, \ldots, w_k)$ and $\mathbf{w}_{na}) = (w_{k+1}, \ldots, w_M)$ correspond to the allocated and unallocated components, respectively. Moreover, in our construction k is fixed and determined in Step 2 and $w_j \propto S_j$.
 - 3.a Sampling from $\mathcal{L}(M \mid u, \mathbf{c}, \mathbf{Y})$: Note that $M = k + M^{(na)}$, where $M^{(na)}$ is the number of unallocated components. We sample $M^{(na)}$ from the discrete probability measure defined on $\{0, 1, 2, \ldots\}$:

$$\Pr(M^{(na)} = m) = q_m^*$$

= $\frac{(u+1)^{\gamma}k}{(u+1)^{\gamma}k + \Lambda} \mathcal{P}_0(\Lambda/(u+1)^{\gamma}) + \frac{\Lambda}{(u+1)^{\gamma}k + \Lambda} \mathcal{P}_1(\Lambda/(u+1)^{\gamma})$

which corresponds to a two-components mixture. Here $\mathcal{P}_i(\lambda)$ denotes the shifted Poisson pmf on $\{i, i+1, i+2, \ldots\}$ with mean $i + \lambda$, i = 0, 1.

3.a Sampling from $\mathcal{L}(\mathbf{w}^{(a)}|u, \mathbf{c}, \mathbf{Y})$: the allocated process is a set of independent pairs of variables $\{(S_1, \tau_1), \dots, (S_k, \tau_k)\}$ such that, for $m = 1, \dots, k$:

$$S_m \sim \operatorname{Gamma}(n_m + \gamma, u + 1)$$
$$\mathbb{P}(\tau_m = d\tau_m \mid \mathbf{c}, \mathbf{y}) \propto \prod_{\{i:c_i = m\}} f(y_i \mid \tau_m) p_0(\tau_m) d\tau_m$$

where n_m is the cardinality of the set $\{i : c_i = m\}$, i.e is the number of allocation variables c_i such that $c_i = m$. When the density p_0 and the family of kernels $f(y \mid \tau)$ are conjugate, then all the full conditionals $\mathbb{P}(\tau_m = d\tau_m \mid \mathbf{c}, \mathbf{y})$ are available in closed form, simplifying the implementation of the algorithm.

3.c Sampling from $\mathcal{L}(\mathbf{w}^{(na)} \mid u, \mathbf{c}, \mathbf{Y}, M_{na})$: the weights corresponding to unallocated jumps can be sampled as follows

$$S_m \sim \text{Gamma}(\gamma, u+1)$$

 $\tau_m \mid \mathbf{c}, \mathbf{y} \sim p_0(\tau_m)$

for m = k + 1, ..., M.

4. Sampling from $\mathcal{L}(\Lambda \mid u, k, \gamma)$: this steps involves a conjugate update:

$$\Lambda \mid \text{rest} \sim \frac{\psi(u)}{1+b_2} \text{Gamma}(a_2^{\star}+1, 1-\psi(u)+b_2) + \frac{1-\psi(u)+b_2}{1+b_2} \text{Gamma}(a_2^{\star}, 1-\psi(u)+b_2)$$

$$a_2^{\star} = k+a_2$$

$$\psi(u) = \frac{1}{(u+1)^{\gamma}}$$

where $\psi(u)$ is the Laplace transform of a Gamma(γ , 1) density.

5. Sampling from $\mathcal{L}(\gamma \mid u, k, \mathbf{c}, \Lambda)$: we have to implement a Metropolis-Hasting step to sample from:

$$\pi(\gamma \mid \text{rest}) \propto (\Lambda \psi(u) + k) e^{\Lambda \psi(u)} \frac{1}{\psi(u)^k} \prod_{j=1}^k \frac{\Gamma(\gamma + n_j)}{\Gamma(\gamma)}$$

as the full conditional is not available in closed form. For the example of Section 10, we have used a random walk as proposal distribution. Adaptive strategies can be easily implemented to improve mixing.

We note that we could have opted for a Negative-Binomial distribution as prior on M, with a Beta hyper-prior on the probability of success. The Negative-Binomial can be used to induce more sparsity. In this case step (3.b),(4) and (5) need to modified accordingly.

C Appendix: Additional Figures

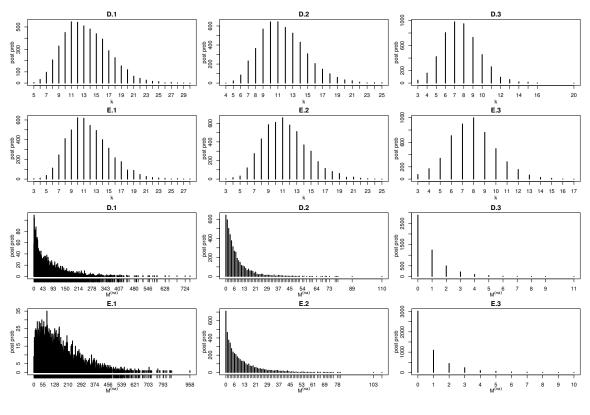


Figure C.8: Posterior distribution of k, when λ and γ are random.

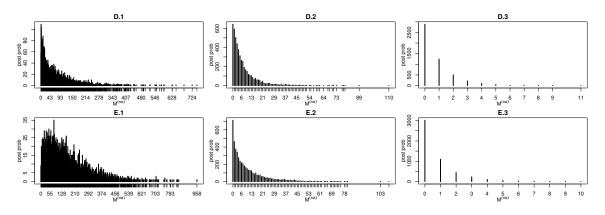


Figure C.9: Posterior distribution of $M^{(na)}$, when λ and γ are random.

References

- Aldous, D. J. (1985) Exchangeability and related topics. In École d'Été de Probabilités de Saint-Flour XIII-1983, 1–198. Springer.
- Argiento, R., Bianchini, I. and Guglielmi, A. (2016) Posterior sampling from ε-approximation of normalized completely random measure mixtures. *Electron. J. Statist.*, **10**, 3516–3547. URL: https://doi.org/10.1214/16-EJS1168.

- Argiento, R., Cremaschi, A. and Vannucci, M. (2019) Hierarchical normalized completely random measures to cluster grouped data. *Journal of the American Statistical Association*, to appear. URL: https://www.carloalberto.org/research/working-papers/.
- Biernacki, C., Celeux, G. and Govaert, G. (2000) Assessing a mixture model for clustering with the integrated completed likelihood. *IEEE transactions on pattern analysis and machine intelligence*, 22, 719–725.
- Callens, T., Galbusera, P., Matthysen, E., Durand, E. Y., Githiru, M., Huyghe, J. R. and Lens, L. (2011) Genetic signature of population fragmentation varies with mobility in seven bird species of a fragmented kenyan cloud forest. *Molecular Ecology*, **20**, 1829–1844.
- Charalambides, C. A. (2005) Combinatorial methods in discrete distributions, vol. 600. John Wiley & Sons.
- Daley, D. J. and Vere-Jones, D. (2007) An introduction to the theory of point processes: volume II: general theory and structure. Springer Science & Business Media.
- Dellaportas, P. and Papageorgiou, I. (2006) Multivariate mixtures of normals with unknown number of components. *Statistics and Computing*, 16, 57–68.
- DeVore, R. A. and Lorentz, G. G. (1993) *Constructive approximation*, vol. 303. Springer Science & Business Media.
- Devroye, L. (2009) Random variate generation for exponentially and polynomially tilted stable distributions. ACM Transactions on Modeling and Computer Simulation (TOMACS), 19, 18.
- Dey, D. D., Müller, P. and Sinha, D. (2012) Practical nonparametric and semiparametric Bayesian statistics, vol. 133. Springer Science & Business Media.
- Eddelbuettel, D. and François, R. (2011) Rcpp: Seamless R and C++ integration. *Journal* of Statistical Software, 40, 1–18. URL: http://www.jstatsoft.org/v40/i08/.
- Erdélyi, A., Magnus, W., Oberhettinger, F., Tricomi, F. G. and Bateman, H. (1953) Higher transcendental functions, vol. 2. McGraw-Hill New York.
- Falush, D., Stephens, M. and Pritchard, J. K. (2003) Inference of population structure using multilocus genotype data: linked loci and correlated allele frequencies. *Genetics*, 164, 1567–1587.
- Favaro, S., Nipoti, B., Teh, Y. W. et al. (2015) Random variate generation for Laguerre-type exponentially tilted α -stable distributions. *Electronic Journal of Statistics*, **9**, 1230–1242.
- Favaro, S. and Teh, Y. W. (2013) MCMC for normalized random measure mixture models. *Statistical Science*, 335–359.
- Feller, W. (1971) An Introduction to Probability Theory and Its Applications, vol. II. John Wiley, New York, second edition edn.

- Ferguson, T. S. (1973) A bayesian analysis of some nonparametric problems. The annals of statistics, 209–230.
- Frühwirth-Schnatter, S. (2006) Finite mixture and Markov switching models. Springer Science & Business Media.
- Fruhwirth-Schnatter, S., Celeux, G. and Robert, C. P. (2019) Handbook of mixture analysis. Chapman and Hall/CRC.
- Frühwirth-Schnatter, S. and Malsiner-Walli, G. (2018) From here to infinity: sparse finite versus dirichlet process mixtures in model-based clustering. Advances in Data Analysis and Classification. URL: https://doi.org/10.1007/s11634-018-0329-y.
- Galbusera, P., Lens, L., Schenck, T., Waiyaki, E. and Matthysen, E. (2000) Genetic variability and gene flow in the globally, critically-endangered taita thrush. *Conservation Genetics*, 1, 45–55.
- Geisser, S. and Eddy, W. F. (1979) A predictive approach to model selection. *Journal of the* American Statistical Association, **74**, 153–160.
- Gelfand, A. E. and Kottas, A. (2002) A computational approach for full nonparametric bayesian inference under dirichlet process mixture models. *Journal of Computational and Graphical Statistics*, **11**, 289–305.
- Goutis, C. and Robert, C. P. (1998) Model choice in generalised linear models: A bayesian approach via kullback-leibler projections. *Biometrika*, **85**, 29–37.
- Gradshteyn, I. and Ryzhik, L. (2007) Table of integrals, series, and products Seventh Edition. San Diego (USA): Academic Press, sixth edn.
- Green, P. J. (1995) Reversible jump markov chain monte carlo computation and bayesian model determination. *Biometrika*, **82**, 711–732.
- Hofert, M. (2011) Sampling exponentially tilted stable distributions. ACM Transactions on Modeling and Computer Simulation (TOMACS), 22, 3.
- Huelsenbeck, J. P. and Andolfatto, P. (2007) Inference of population structure under a dirichlet process model. *Genetics*, **175**, 1787–1802.
- Huelsenbeck, J. P., Andolfatto, P. and Huelsenbeck, E. T. (2011) Structurama: Bayesian inference of population structure. *Evolutionary Bioinformatics*, 7, EBO–S6761.
- Ishwaran, H. and James, L. F. (2001) Gibbs sampling methods for stick-breaking priors. Journal of the American Statistical Association, 96, 161–173.
- (2003) Some further developments for stick-breaking priors: finite and infinite clustering and classification. Sankhyā: The Indian Journal of Statistics, 577–592.
- Ishwaran, H. and Zarepour, M. (2002) Exact and approximate sum representations for the dirichlet process. *Canadian Journal of Statistics*, **30**, 269–283.

- Jacod, J. and Shiryaev, A. (2013) Limit theorems for stochastic processes, vol. 288. Springer Science & Business Media.
- James, L. F., Lijoi, A. and Prünster, I. (2009) Posterior analysis for normalized random measures with independent increments. *Scandinavian Journal of Statistics*, **36**, 76–97.
- Jordan, M. I. (2010) Hierarchical models, nested models and completely random measures. Frontiers of statistical decision making and Bayesian analysis: In honor of James O. Berger. New York: Springer, 207–218.
- Kalli, M., Griffin, J. E. and Walker, S. G. (2011) Slice sampling mixture models. *Statistics and computing*, 21, 93–105.
- Kim, S., Tadesse, M. G. and Vannucci, M. (2006) Variable selection in clustering via dirichlet process mixture models. *Biometrika*, 93, 877–893.
- Komárek, A. (2009) A new r package for bayesian estimation of multivariate normal mixtures allowing for selection of the number of components and interval-censored data. *Computational Statistics & Data Analysis*, **53**, 3932–3947.
- Kong, A. (1992) A note on importance sampling using standardized weights. University of Chicago, Dept. of Statistics, Tech. Rep, 348.
- Lau, J. W. and Green, P. J. (2007) Bayesian model-based clustering procedures. Journal of Computational and Graphical Statistics, 16, 526–558.
- Lijoi, A., Mena, R. H. and Prünster, I. (2007) Controlling the reinforcement in bayesian nonparametric mixture models. Journal of the Royal Statistical Society: Series B (Statistical Methodology), 69, 715–740.
- Lijoi, A., Prünster, I. et al. (2010) Models beyond the dirichlet process. Bayesian nonparametrics, 28, 3.
- Lo, A. Y. (1984) On a class of bayesian nonparametric estimates: I. density estimates. The Annals of Statistics, 351–357.
- Malsiner-Walli, G., Frühwirth-Schnatter, S. and Grün, B. (2016) Model-based clustering based on sparse finite gaussian mixtures. *Statistics and computing*, **26**, 303–324.
- (2017) Identifying mixtures of mixtures using bayesian estimation. Journal of Computational and Graphical Statistics, 26, 285–295.
- McLachlan, G. J., Lee, S. X. and Rathnayake, S. I. (2000) Finite mixture models. Annual Review of Statistics and Its Application.
- Miller, J. W. and Harrison, M. T. (2013) A simple example of dirichlet process mixture inconsistency for the number of components. In *Advances in neural information processing* systems, 199–206.
- (2018) Mixture models with a prior on the number of components. *Journal of the American Statistical Association*, **113**, 340–356.

- Møller, J. and Waagepetersen, R. P. (2003) Statistical inference and simulation for spatial point processes. Chapman and Hall/CRC.
- Muliere, P. and Tardella, L. (1998) Approximating distributions of random functionals of ferguson-dirichlet priors. *Canadian Journal of Statistics*, 26, 283–297.
- Neal, R. M. (2000) Markov chain sampling methods for dirichlet process mixture models. Journal of Computational and Graphical Statistics, 9, 249–265.
- Nobile, A. (1994) Bayesian Analysis of Finite Mixture Distributions. Ph.D. thesis, Department of Statistics, Carnegie Mellon University.
- Nobile, A. et al. (2004) On the posterior distribution of the number of components in a finite mixture. *The Annals of Statistics*, **32**, 2044–2073.
- Pitman, J. (1996) Blackwell-macqueen urn scheme. Statistics, Probability, and Game Theory: Papers in Honor of David Blackwell, 30, 245.
- (2003) Poisson-Kingman Partitions. In Science and Statistics: a Festschrift for Terry Speed, vol. 40 of IMS Lecture Notes-Monograph Series, 1–34. Hayward (USA): Institute of Mathematical Statistics.
- — (2006) Combinatorial stochastic processes. In École d'Été de Probabilités de Saint-Flour XXXII-2002, 1–255. Springer.
- Pollard, H. (1946) The representation of $e^{-x^{\lambda}}$ as Laplace integral. Bulletin of the American Mathematical Society, **52**, 908–910.
- Pritchard, J. K., Stephens, M. and Donnelly, P. (2000) Inference of population structure using multilocus genotype data. *Genetics*, 155, 945–959.
- Pritchard, J. K. and Wen, W. (2003) Documentation for STRUCTURE software: Version 2.3.X. Available at https://web.stanford.edu/group/pritchardlab/structure.html.
- Regazzini, E., Lijoi, A. and Prünster, I. (2003) Distributional results for means of normalized random measures with independent increments. *Annals of Statistics*, 560–585.
- Richardson, S. and Green, P. J. (1997) On bayesian analysis of mixtures with an unknown number of components. Journal of the Royal Statistical Society: Series B (Statistical Methodology), 59, 731–792.
- Roeder, K. (1990) Density estimation with confidence sets exemplified by superclusters and voids in the galaxies. *Journal of the American Statistical Association*, **85**, 617–624.
- Rousseau, J. and Mengersen, K. (2011) Asymptotic behaviour of the posterior distribution in overfitted mixture models. Journal of the Royal Statistical Society: Series B (Statistical Methodology), 73, 689–710.
- Sokal, A. (1997) Monte carlo methods in statistical mechanics: foundations and new algorithms. In *Functional integration*, 131–192. Springer.

- Stephens, M. (2000) Bayesian analysis of mixture models with an unknown number of components-an alternative to reversible jump methods. *Annals of statistics*, 40–74.
- Tadesse, M. G., Sha, N. and Vannucci, M. (2005) Bayesian variable selection in clustering high-dimensional data. Journal of the American Statistical Association, 100, 602–617.
- Wiper, M., Insua, D. R. and Ruggeri, F. (2001) Mixtures of gamma distributions with applications. *Journal of Computational and Graphical Statistics*, **10**, 440–454.