# TOTAL VARIATION REGULARIZED FRÉCHET REGRESSION FOR METRIC-SPACE VALUED DATA

By Zhenhua  $Lin^{1,*}$  and Hans-Georg Müller $^{2,\dagger}$ 

Non-Euclidean data that are indexed with a scalar predictor such as time are increasingly encountered in data applications, while statistical methodology and theory for such random objects are not well developed yet. To address the need for new methodology in this area, we develop a total variation regularization technique for nonparametric Fréchet regression, which refers to a regression setting where a response residing in a metric space is paired with a scalar predictor and the target is a conditional Fréchet mean. Specifically, we seek to approximate an unknown metric-space valued function by an estimator that minimizes the Fréchet version of least squares and at the same time has small total variation, appropriately defined for metric-space valued objects. We show that the resulting estimator is representable by a piece-wise constant function and establish the minimax convergence rate of the proposed estimator for metric data objects that reside in Hadamard spaces. We illustrate the numerical performance of the proposed method for both simulated and real data, including metric spaces of symmetric positive-definite matrices with the affine-invariant distance, of probability distributions on the real line with the Wasserstein distance, and of phylogenetic trees with the Billera-Holmes-Vogtmann metric.

1. Introduction. Regression analysis is a foundational technique in statistics aiming to model the relationship between response variables and covariates or predictor variables. Conventional regression models are designed for Euclidean responses Y and predictors X and include parametric models such as linear or polynomial regression and generalized linear models as well as various nonparametric approaches, such as kernel and spline smoothing. All of these models target the conditional expectation  $\mathbb{E}(Y|X)$ .

In response to the emergence of new types of data, the basic Euclidean regression models have been extended to the case of non-Euclidean data, where a relatively well-studied scenario concerns manifold-valued responses. For instance, Chang (1989); Fisher (1995) studied regression models for spherical and circular data, while Shi et al. (2009); Steinke, Hein and Schölkopf (2010); Davis et al. (2010); Fletcher (2013); Cornea et al. (2017) investigated such models for the case of more general Riemannian manifolds. Also classical local regression techniques, such as Nadaraya—Watson smoothing and local polynomial smoothing, have been generalized to cover responses that lie on manifolds (Pelletier, 2006; Yuan et al., 2012; Hinkle, Fletcher and Joshi, 2014). In this paper, we extend the scope of these previous approaches and study the regression problem for response variables that are situated on a metric space, more specifically, a Hadamard or Alexandrov space. Due to the absence of rich geometric

<sup>&</sup>lt;sup>1</sup>Department of Statistics and Applied Probability, National University of Singapore, linz@nus.edu.sg

<sup>&</sup>lt;sup>2</sup>Department of Statistics, University of California, Davis, hgmueller@ucdavis.edu

arXiv: arXiv:1904.09647

<sup>\*</sup>Research supported by NUS Startup Grant R-155-000-217-133.

<sup>&</sup>lt;sup>†</sup>Research supported by NSF Grant DMS-1712864.

MSC2020 subject classifications: primary 62R20; secondary 62R30.

Keywords and phrases: Brain Imaging, Fréchet Mean, Hadamard Space, Alexandrov Space, Non-Euclidean Data, Symmetric Positive-Definite Matrix, Random Objects, Wasserstein Metric, Phylogenetic Tree.

and algebraic structure in these metric spaces, this problem poses new challenges that go beyond the regression problem for the Euclidean or manifold case.

While regression with metric-space valued responses covers a wide range of random objects and therefore is of intrinsic interest, the literature on this topic so far is quite limited. Existing work includes Faraway (2014), who considered regression for non-Euclidean data by a Euclidean embedding using distance matrices, similar to multidimensional scaling, as well as intrinsic approaches by Hein (2009), who studied Nadaraya–Watson kernel regression for general metric spaces, and by Petersen and Müller (2019), who introduced linear and local linear regression for metric-space valued response variables and approached the regression problem within the framework of conditional Fréchet means.

In this paper we propose a novel regularization approach for nonparametric regression with metric-space valued response variables and a scalar predictor variable. We utilize a total variation based penalty, introducing in Section 3 an appropriate modification of the definition of total variation that covers metric-space valued functions. Specifically, the inclusion of a total variation penalty term in the estimating equation for Fréchet regression leads to a penalized M-estimation approach for metric-space valued data. We refer to the proposed method as total variation regularized Fréchet regression or simply *regularized Fréchet regression*. While regularized Fréchet regression can be developed for any geodesic metric space, we focus here primarily on the family of Hadamard spaces. This family includes the Euclidean space and forms a rich class of metric spaces that have important practical applications; see Examples 1–3 and Section 6 for more details.

Total variation regularization was introduced by Rudin, Osher and Fatemi (1992) for image recovery/denoising. There is a vast literature on this regularization technique from the perspective of image denoising and signal processing; see Chambolle et al. (2010) for a brief introduction and review. From a statistical perspective and for Euclidean data, this method was studied by Mammen and van de Geer (1997) from the viewpoint of locally adaptive regression splines and by Tibshirani et al. (2005), who connected it to the lasso. Recent developments along this line include optimal rates (Hütter and Rigollet, 2016), trend filtering (Kim et al., 2009; Tibshirani, 2014) and total variation regularized regression when predictors are on a tree or graph (Wang et al., 2016; Ortelli and van de Geer, 2018). Extensions to manifold-valued data were first investigated by Pennec, Fillard and Ayache (2006) with a robust variant of the total variation regularization, then by Lellmann et al. (2013); Weinmann, Demaret and Storath (2014) with the first-order total variation, and further by Bergmann et al. (2014); Bergmann and Weinmann (2016) with the second-order total variation, although without asymptotic analysis. Total variation penalties were also shown to confer advantages for regression models in brain imaging (Wang, Zhu and ADNI, 2017). We generalize these approaches to the case of data in a Hadamard space and provide a detailed asymptotic analysis for total variation regularized Fréchet regression for the first time. While the extension of total variation regularization from Euclidean spaces to smooth manifolds is relatively straightforward, as one can take advantage of local diffeomorphisms between manifolds and Euclidean spaces, the generalization to Hadamard spaces, and especially the theoretical analysis, is considerably more challenging.

We tackle these challenges by leveraging the convexity of the Hadamard space, taking advantage of the convexity of the distance function and the strong convexity of the squared distance function; see Section 4. Moreover, to overcome the technical difficulties arising from the lack of vector and analytic structures of Hadamard spaces, we develop new geometric ideas that are relevant for statistical analysis in these spaces, such as Alexandrov inner product, geometric interpolation of metric-space valued functions, and geometric center of functions; see Appendix B for details. Combined with convexity, these new constructions enable us to obtain minimax rates of convergence for the proposed estimator for a family

of Hadamard spaces and functions of bounded variation. In addition, as these geometric constructions apply to general metric spaces and convexity extends to certain subspaces of Alexandrov spaces, the theory also applies for certain non-Hadamard spaces.

The structure of the paper is as follows. A brief introduction to metric geometry is given in Section 2. Total variation regularized Fréchet regression is introduced in Section 3, and asymptotic results are presented in Section 4. Numerical studies for synthetic data are provided in Section 5. In Section 6 we illustrate the application of the proposed method to analyze data on the evolution of human mortality profiles using the Wasserstein distance on the space of probability distributions and to study the dynamics of brain connectivity using task-related functional magnetic resonance imaging (fMRI) signals and the affine-invariant distance on the space of symmetric positive-definite matrices.

2. Concepts and Tools from Metric Geometry. To state the estimation method and theory in Sections 3 and 4, we need to make use of various concepts from metric geometry that are briefly reviewed here; a more comprehensive treatment can be found in Chapters 2, 4 and 9 of Burago, Burago and Ivanov (2001) and Chapter VII of Lang (1995).

*Geodesics.* For a generic metric space  $(\mathcal{M}, d)$  and a closed interval  $\mathcal{T} = [a, b] \subset \mathbb{R}$ , given a curve  $\gamma$  parameterized by  $\mathcal{T}$  on  $\mathcal{M}$ , i.e.,  $\gamma:\mathcal{T}\to\mathcal{M}$ , and a set  $P=\{t_0\leq t_1\leq\cdots\leq t_k\}\subset\mathcal{T}$ consisting of k+1 points in  $\mathcal{T}$ , we use the quantity  $R_d(\gamma, P) = \sum_{j=1}^k d(\gamma(t_j), \gamma(t_{j-1}))$  to define the length of  $\gamma$ , denoted by  $|\gamma|$ , which is given by

(2.1) 
$$|\gamma| = \sup_{P \in \mathcal{P}} R_d(\gamma, P);$$

here  $\mathcal{P}$  is the collection of subsets of  $\mathcal{T}$  whose cardinality is finite. The metric space  $(\mathcal{M},d)$ is a length space if  $d(p,q) = \inf_{\gamma} |\gamma|$ , where the infimum ranges over all curves  $\gamma : \mathcal{T} \to \mathcal{M}$ connecting p and q, i.e.,  $\gamma(a) = p$  and  $\gamma(b) = q$ . A geodesic on  $\mathcal{M}$  is a curve  $\gamma: \mathcal{T} \to \mathcal{M}$ such that  $d(\gamma(s), \gamma(t)) = |t - s|$  for  $s, t \in \mathcal{T}$ . The metric space  $(\mathcal{M}, d)$  is a geodesic space if any pair of points can be connected by a geodesic, and is a uniquely geodesic space if this geodesic is unique. The geodesic connecting p and q in a uniquely geodesic space is denoted by  $\overline{pq}$ . Geodesics in a metric space are the counterpart of straight lines in a Euclidean space. They have been explored for statistical regression of non-Euclidean data, such as geodesic regression (Fletcher, 2013).

Curvature. Unlike Euclidean spaces, a general metric space is often not flat, and curvature is used to measure the amount of deviation from being flat. A standard approach to classifying curvature is to compare geodesic triangles on the metric space to those on the following reference spaces  $M_{\kappa}^2$ :

- When  $\kappa=0$ ,  $M_{\kappa}^2=\mathbb{R}^2$  with the standard Euclidean distance; When  $\kappa<0$ ,  $M_{\kappa}^2$  is the hyperbolic space  $\mathbb{H}^2=\{(x,y,z)\in\mathbb{R}^3:x^2+y^2-z^2=-1\text{ and }z>0\}$  with the hyperbolic distance function  $d(p,q)=\cosh^{-1}(z_pz_q-x_px_q-y_py_q)/\sqrt{-\kappa}$ , where
- $p=(x_p,y_p,z_p)$  and  $q=(x_q,y_q,z_q)$ ; When  $\kappa>0$ ,  $M_\kappa^2$  is the sphere  $\mathbb{S}^2=\{(x,y,z)\in\mathbb{R}^3:x^2+y^2+z^2=1\}$  with the angular distance function  $d(p,q)=\cos^{-1}(x_px_q+y_py_q+z_pz_q)/\sqrt{\kappa}$ .

A geodesic triangle with vertices p,q,r in a uniquely geodesic space  $\mathcal{M}$ , denoted by  $\triangle(p,q,r)$ , consists of three geodesic segments that connect p to q, p to r and q to r, respectively. A comparison triangle of  $\triangle(p,q,r)$  in the reference space  $M_{\kappa}^2$  is a geodesic triangle on  $M_{\kappa}^2$  formed by vertices  $\bar{p}, \bar{q}, \bar{r}$  such that  $d(p,q) = \bar{d}_{\kappa}(\bar{p},\bar{q}), d(p,r) = \bar{d}_{\kappa}(\bar{p},\bar{r}),$  and  $d(q,r) = \bar{d}_{\kappa}(\bar{q},\bar{r})$ , where  $\bar{d}_{\kappa}$  denotes the distance function on  $M_{\kappa}^2$ . In addition, every point x on the geodesic  $\overline{pq}$  ( $\overline{pr}$ , respectively) has a counterpart  $\overline{x}$  on the geodesic segment  $\overline{pq}$  ( $\overline{pr}$ , respectively) of the comparison triangle such that  $d(p,x)=\bar{d}_{\kappa}(\bar{p},\bar{x})$ . We say the (global) curvature of  $\mathcal{M}$  is lower (upper, respectively) bounded by  $\kappa$  if every geodesic triangle with perimeter less than  $2D_{\kappa}$ , where  $D_{\kappa}=\pi/\sqrt{\kappa}$  if  $\kappa>0$  and  $D_{\kappa}=\infty$  otherwise, satisfies the following property: There exists a comparison triangle  $\Delta(\bar{p},\bar{q},\bar{r})$  in  $M_{\kappa}$  such that  $d(x,y)\geq \bar{d}_{\kappa}(\bar{x},\bar{y})$  ( $d(x,y)\leq \bar{d}_{\kappa}(\bar{x},\bar{y})$ , respectively) for all  $x\in \overline{pq}$  and  $y\in \overline{pr}$  and their comparison points  $\bar{x}$  and  $\bar{y}$  on  $\Delta(\bar{p},\bar{q},\bar{r})$ .

Angles. The comparison angle  $\bar{\angle}_p(q,r)$  between q and r at p is defined by

(2.2) 
$$\bar{Z}_p(q,r) = \arccos \frac{d^2(p,q) + d^2(p,r) - d^2(q,r)}{2d(p,q)d(p,r)}.$$

This is utilized to introduce the concept of an (Alexandrov) angle between two geodesics  $\gamma$  and  $\eta$  emanating from p in a uniquely geodesic space, which is denoted by  $\angle_p(\gamma, \eta)$  and defined by

$$\angle_p(\gamma, \eta) = \limsup_{s,t \to 0} \bar{\angle}_p(\gamma(s), \eta(t)).$$

Note that  $\angle_p(\gamma, \eta)$  does not depend on the length of  $\gamma$  or  $\eta$ . For three distinct points p, q, r in a uniquely geodesic subset of  $\mathcal{M}$ , we define the angle  $\angle_p(q, r) = \angle_p(\overline{pq}, \overline{pr})$ .

Alexandrov Spaces and Hadamard Spaces. A geodesic space with lower or upper bounded curvature is called an Alexandrov space, and a complete geodesic space with curvature upper bounded by 0 is called a Hadamard space. Every geodesic triangle  $\triangle(p,q,r)$  in a Hadamard space then satisfies the CAT(0) inequality, i.e.,  $d(x,y) \le \bar{d}_0(\bar{x},\bar{y})$  for all  $x \in \overline{pq}$  and  $y \in \overline{pr}$  and their comparison points  $\bar{x},\bar{y} \in \mathbb{R}^2$ . A geodesic space in which every geodesic triangle satisfies the CAT(0) inequality is called a CAT(0) space; a Hadamard space is a complete CAT(0) space. Moreover, every CAT(0) space is uniquely geodesic. Every Euclidean space is a Hadamard space, while non-Euclidean Hadamard spaces include symmetric positive definite matrices, some Wasserstein spaces and phylogenetic tree spaces and more; see Examples 1–3. These spaces have broad applications in science and statistics.

Riemannian Manifolds. A Riemannian manifold is a smooth manifold with a smooth metric tensor  $\langle \cdot, \cdot \rangle_p$ , such that for each  $p \in \mathcal{M}$ , the tensor  $\langle \cdot, \cdot \rangle_p$  defines an inner product on the tangent space  $T_p\mathcal{M}$  at p. The metric tensor induces a distance function that turns the Riemannian manifold into a metric space. The sectional curvature at p is defined for two linearly independent tangent vectors u and v at  $p \in \mathcal{M}$  and is given by  $\frac{\langle \mathfrak{R}(u,v)v,u\rangle_p}{\langle u,u\rangle_p\langle v,v\rangle_p-\langle u,v\rangle_p^2} \in \mathbb{R}$ , where  $\mathfrak{R}$  is the Riemannian curvature tensor (p.227, Lang, 1995). A complete Riemannian manifold is a Hadamard manifold if it is simply connected and has everywhere nonpositive sectional curvature.

3. Regularized Fréchet Regression with Total Variation. Let  $(\mathcal{M}, d)$  be a metric space and Y a random element in  $\mathcal{M}$ , where d denotes the distance function on  $\mathcal{M}$ . When  $\mathcal{M}$  is a Euclidean space, which is a special metric space, the expectation or mean of Y is an important concept to characterize the average location of Y. For a non-Euclidean metric space, we replace the mean with the Fréchet mean, which is an element of  $\mathcal{M}$  that minimizes the Fréchet function  $F(\cdot) = \mathbb{E}d^2(\cdot, Y)$ ; in the Euclidean case it coincides with the usual mean for random vectors with finite second moments. In a general metric space with a given probability measure, the Fréchet mean might not exist, and even when it exists it might not be unique. We shall assume that Fréchet means exist and are unique for the random objects we consider in the following. This is the case for Hadamard spaces when  $F(p) < \infty$  for some

 $p \in \mathcal{M}$  (Bhattacharya and Patrangenaru, 2003; Sturm, 2003; Afsari, 2011; Patrangenaru and Ellingson, 2015) and Alexandrov spaces with sufficient concentration assumption and/or additional convexity conditions (Lemma S.7, Lin and Müller, 2021).

We consider a curve  $\mu: \mathcal{T} \to \mathcal{M}$  on  $\mathcal{M}$  that is parameterized by an interval  $\mathcal{T} \subset \mathbb{R}$  and that potentially varies with the sample size n. Without loss of generality, we assume  $\mathcal{T} = [0,1]$  throughout. For n > 0 independent observations  $Y_i$  at the designated time point  $t_i$  for  $i = 1, \ldots, n$ , we assume the following model

(3.1) 
$$\mathbb{E}d^2(y, Y_i) < \infty$$
 for some  $y \in \mathcal{M}$ , and  $\mu(t_i) = \underset{y \in \mathcal{M}}{\operatorname{arg min}} \mathbb{E}d^2(y, Y_i)$ ,

and assume that  $0 \le t_1 \le \cdots \le t_n \le 1$  are equally spaced; the assumption of equal spacing that we adopt here for simplicity is not essential, and the results can be easily extended to the non-equally spaced case, by applying the concept of design densities (Sacks and Ylvisaker, 1970).

Our goal is to obtain a mean curve estimate  $\hat{\mu}$  from the given data pairs  $(t_i, Y_i)$  by minimizing the loss function

$$L_{\lambda}(g) = \frac{1}{n} \sum_{i=1}^{n} d^{2}(g(t_{i}), Y_{i}) + \lambda \text{TV}(g),$$

where TV(g) = |g| is the total variation of the curve g, measured by its length as defined by eq. (2.1), and  $\lambda \ge 0$  is a regularization parameter depending on n. The curve estimate is then

(3.2) 
$$\hat{\mu} \in \underset{\mathrm{TV}(g) < \infty}{\arg \min} L_{\lambda}(g),$$

and its deviation from the target  $\mu$  is quantified by the pseudo-metrics

(3.3) 
$$d_n(\hat{\mu}, \mu) = \left\{ n^{-1} \sum_{i=1}^n d^2(\hat{\mu}(t_i), \mu(t_i)) \right\}^{1/2},$$

where  $\tilde{d}$  is a pseudo-metric if  $\tilde{d}(f,g) = \tilde{d}(g,f) \geq 0$  and  $\tilde{d}(f,h) \leq \tilde{d}(f,g) + \tilde{d}(g,h)$  for all f,g,h. In the above, both  $L_{\lambda}$  and  $d_n$  are empirical, in the sense that they compare g and  $\hat{\mu}$  with their respective targets only at the design points  $t_1,\ldots,t_n$ . Nevertheless, the theory developed in the next section implies that with probability tending to one  $\hat{\mu}$  converges to  $\mu$ , in the sense that  $\int_{\mathcal{T}} d^2(\hat{\mu}(t),\mu(t)) \mathrm{d}t \to 0$ , under the assumption  $\mathrm{TV}(\mu) \leq C$  for a fixed constant  $C \geq 0$  and a suitable asymptotic assumption on the spacing of the design points  $t_i$  that will be satisfied for example if these points are equidistantly distributed over an interval.

The estimator  $\hat{\mu}$ , although not unique, has the property that  $\hat{\mu}(t) = \hat{\mu}(t_1)$  for  $t \in [0, t_1]$  and  $\hat{\mu}(t) = \hat{\mu}(t_n)$  for  $t \in [t_n, 1]$ . Otherwise, the following function

$$\check{\mu}(t) = \begin{cases}
\hat{\mu}(t_1) & \text{for } t \in [0, t_1), \\
\hat{\mu}(t) & \text{for } t \in [t_1, t_n], \\
\hat{\mu}(t_n) & \text{for } t \in (t_n, 1]
\end{cases}$$

satisfies  $n^{-1} \sum_{i=1}^{n} d^2(\check{\mu}(t_i), Y_i) = n^{-1} \sum_{i=1}^{n} d^2(\hat{\mu}(t_i), Y_i)$  and  $\mathrm{TV}(\check{\mu}) < \mathrm{TV}(\hat{\mu})$ , which implies  $L_{\lambda}(\check{\mu}) < L_{\lambda}(\hat{\mu})$  and thus contradicts the optimality of  $\hat{\mu}$ . Indeed, the following result shows that  $\hat{\mu}$  can be chosen to have a simple structure.

PROPOSITION 1. For any  $\tilde{\mu}$  that minimizes  $L_{\lambda}(\cdot)$ , there is a step function  $\hat{\mu}$  such that  $\hat{\mu}(t_i) = \tilde{\mu}(t_i)$  for all i = 1, ..., n and  $\mathrm{TV}(\hat{\mu}) \leq \mathrm{TV}(\tilde{\mu})$ .

PROOF. It is clear that  $TV(\tilde{\mu}) \ge \sum_{i=0}^{n} d(\tilde{\mu}(t_{i+1}), \tilde{\mu}(t_i))$ , where  $t_0 = 0$  and  $t_{n+1} = 1$ . Define

$$\hat{\mu}(t) = \begin{cases} \tilde{\mu}(t_i), & t \in [0,1) \text{ and } t \in [t_i, t_{i+1}), \\ \tilde{\mu}(t_n), & t = 1. \end{cases}$$

Then  $\hat{\mu}(t_i) = \tilde{\mu}(t_i)$  for i = 1, ..., n. Also, from the definition,  $\hat{\mu}(t)$  is constant over  $[t_i, t_{i+1})$ . One thus finds  $\text{TV}(\hat{\mu}) = \sum_{i=0}^n d(\hat{\mu}(t_{i+1}), \hat{\mu}(t_i)) = \sum_{i=0}^n d(\tilde{\mu}(t_{i+1}), \tilde{\mu}(t_i)) \leq \text{TV}(\tilde{\mu})$ .

The above proposition shows that one can always choose a step function to minimize the loss function  $L_{\lambda}$ . In the following, we may therefore assume that  $\hat{\mu}$  is a step function. The class of step functions is not only sufficiently powerful to approximate any function of finite total variation, but also advantageous in modeling functions that are discontinuous since it incorporates jumps of the function estimates, in contrast to classical smoothing methods that usually assume a smooth underlying regression function. Incorporating jumps or discontinuities is of interest in many applications (Kolar and Xing, 2012; Zhu, Fan and Kong, 2014; Dubey and Müller, 2020a). Our approach makes it possible to go beyond Euclidean spaces and to fit metric-space valued functions with jumps, as demonstrated in Section 6.2.

The tuning parameter  $\lambda$  controls the number of constant pieces of the estimate  $\hat{\mu}$  and the magnitude of the distance between the pieces. For instance, a large value of  $\lambda$  leads to a small number of constant pieces. In the next section we will show that the choice  $\lambda \times n^{-2/3}$  will optimize the asymptotic performance, where the notation  $\lambda \times n^{-2/3}$  denotes that there are constants  $c_2 \ge c_1 > 0$  such that  $c_1 n^{-2/3} \le \lambda \le c_2 n^{-2/3}$ . In practice,  $\lambda$  can be chosen via cross-validation. In some situations it is useful to choose it as the minimal number that yields a desired number of pieces of  $\hat{\mu}$ ; see Section 6.2. For computation of  $\hat{\mu}$ , we adopt the iterative proximal point algorithm of Weinmann, Demaret and Storath (2014), who showed that this algorithm is convergent for Hadamard spaces; further details are in Appendix A.

### 4. Theory.

4.1. Hadamard Manifolds and Spaces. To study the asymptotic properties of the estimate  $\hat{\mu}$  given in (3.2), we assume uniform sub-Gaussianity of the random quantities  $d(\mu(t_i), Y_i)$ , as follows. A random variable X is sub-Gaussian if  $\mathbb{E}\exp(\beta X^2) < \infty$  for a constant  $\beta > 0$ , and a collection  $\mathcal{X}$  of random variables is uniformly sub-Gaussian, if there are constants  $\beta, \zeta > 0$  such that  $\mathbb{E}\exp(\beta X^2) \le \zeta < \infty$  for all  $X \in \mathcal{X}$ . The following condition states that the distances of random objects  $Y_i$  to their Fréchet means are uniformly sub-Gaussian. This is guaranteed and thus the condition is not needed whenever the diameter of the space  $\mathcal{M}$  is bounded.

(H1) There exist constants  $\beta > 0$  and  $\zeta > 0$  such that for the data  $Y_i$  in model (3.1)

$$\sup_{1 \le i \le n} \mathbb{E}[\exp{\{\beta d^2(\mu(t_i), Y_i)\}}] \le \zeta < \infty,$$

i.e., the random variables  $d(\mu(t_i), Y_i)$  are uniformly sub-Gaussian.

Let  $\mathscr{V}_{\mathcal{M}}$  be the collection of all  $\mathcal{M}$ -valued curves of bounded total variation. We focus on a subcollection  $\mathscr{G}_{\mathcal{M}} \subset \mathscr{V}_{\mathcal{M}}$ , which could correspond to the entire collection  $\mathscr{V}_{\mathcal{M}}$  or a proper subcollection of  $\mathscr{V}_{\mathcal{M}}$  such as the class of Lipschitz continuous curves. Then the pseudo-metric function  $d_n$  in (3.3) turns  $\mathscr{G}_{\mathcal{M}}$  into a pseudo-metric space. Let  $\mathscr{G}_{\mathcal{M}}^R(C) \subset \mathscr{G}_{\mathcal{M}}$  be a collection of functions  $g \in \mathscr{G}_{\mathcal{M}}$  with  $\mathrm{TV}(g) \leq C$ , such that there exists a ball  $\mathcal{B} \subset \mathcal{M}$  of radius R > 0 with  $g(t) \in \mathcal{B}$  for all g and t; we write  $\mathscr{G}_{\mathcal{M}}(C) = \mathscr{G}_{\mathcal{M}}^{\infty}(C)$ . The following result, valid for any (non-unique) minimizer  $\hat{\mu}$  in (3.2), establishes the convergence rate of the estimator  $\hat{\mu}$  for  $\mu$ , where  $\mu$  is allowed to vary with the sample size n.

THEOREM 1. For a family  $\mathcal{R}(p,\kappa)$  of complete and simply connected Riemannian manifolds of dimension no larger than p and with sectional curvature bounded between  $\kappa \leq 0$  and 0, choosing  $\lambda \approx n^{-2/3}$  implies that

$$\lim_{D\to\infty} \limsup_{n\to\infty} \sup_{F\in\mathscr{F}_n} \mathbb{P}_F\{d_n(\hat{\mu},\mu) > Dn^{-1/3}\} = 0,$$

where  $\mu$  is defined in (3.1),  $\hat{\mu}$  is given in (3.2),  $\mathbb{P}_F$  is the probability measure induced by F, and  $\mathscr{F}_n = \mathscr{F}_n(p,\kappa,C,\beta,\zeta)$  for constants  $p,C,\beta,\zeta>0$  and  $\kappa\leq 0$  is the collection of joint probability distributions of  $Y_1,\ldots,Y_n$  on  $\mathcal{M}$  for which  $\mathcal{M}\in\mathscr{R}(p,\kappa)$ ,  $\mathrm{TV}(\mu)\leq C$  and (H1) holds for  $\beta,\zeta>0$ .

The manifold in the above theorem is a Hadamard manifold which is also a Hadamard space according to Theorem 1A.6 of Bridson and Häfliger (1999). This motivates us to generalize the above result to general Hadamard spaces that are not a manifold. To this end, we first observe that Riemannian manifold-valued functions of bounded total variation satisfy an entropy condition, as follows. For a subset  $\mathcal{B}$  of  $\mathcal{G}_{\mathcal{M}}$ , the minimal number of balls of radius  $\delta$  in  $(\mathcal{G}_{\mathcal{M}}, d_n)$  to cover  $\mathcal{B}$  is denoted by  $N(\delta, \mathcal{B}, d_n)$ . The covering number  $N(\delta, \mathcal{B}, d_n)$  depends on  $d_n$ , which in turn depends on the metric d as per (3.3). Proposition 4 in Appendix D shows that manifolds  $\mathcal{M}$  in the family  $\mathcal{R}(p, \kappa)$  of Theorem 1 satisfy the following condition.

**(H2)** For a fixed R > 0, there exists a constant K > 0 that may depend on R, such that  $\log N(\delta, \mathcal{G}_{\mathcal{M}}^r(r), d_n) \le K\delta^{-1}$  for all  $\delta > 0$ ,  $n \ge 1$  and  $0 < r \le R$ .

This condition essentially controls the (local) complexity of the underlying space  $\mathcal{M}$ , and is key for the asymptotic analysis based on empirical process theory, such as Mammen and van de Geer (1997). For those Hadamard spaces and classes  $\mathscr{G}_{\mathcal{M}}$  of functions that satisfy the condition, we have the following result that generalizes Theorem 1.

THEOREM 2. For C > 0, for a family  $\mathcal{H}(K)$  of Hadamard spaces such that for each  $\mathcal{M} \in \mathcal{H}(K)$  the class of functions  $\mathcal{G}_{\mathcal{M}}$  satisfies the condition (H2) for R = 15C, with  $\lambda \approx n^{-2/3}$ , one has

$$\lim_{D\to\infty} \limsup_{n\to\infty} \sup_{F\in\widehat{\mathscr{F}}_n} \mathbb{P}_F\{d_n(\hat{\mu},\mu) > Dn^{-1/3}\} = 0,$$

where  $\mu$  is defined in (3.1),  $\hat{\mu}$  is given in (3.2),  $\mathbb{P}_F$  is the probability measure induced by F, and  $\mathscr{F}_n = \mathscr{F}_n(K, C, \beta, \zeta)$  for constants  $K, C, \beta, \zeta > 0$  is the collection of joint probability distributions of  $Y_1, \ldots, Y_n$  on  $\mathcal{M}$  for which  $\mathcal{M} \in \mathscr{H}(K)$ ,  $\mu \in \mathscr{G}_{\mathcal{M}}(C)$ , and (H1) holds for  $\beta, \zeta > 0$ .

When  $\mathcal{M}$  is the one-dimensional Euclidean space  $\mathbb{R}$ , Donoho and Johnstone (1998) showed that the minimax rate is  $n^{-1/3}$  for the class of uniformly bounded variation; see also Sadhanala, Wang and Tibshirani (2016). Since  $\mathscr{H}(K)$  contains the one-dimensional Euclidean space for the same class of functions, the rate in the above theorem is also the minimax rate for the family  $\mathscr{H}(K)$ ; our result is thus a generalization of the minimax result of Donoho and Johnstone (1998) to Hadamard spaces. In addition, if the entropy condition of (H2) is replaced with  $\log N(\delta, \mathscr{G}_{\mathcal{M}}^r(r), d_n) \leq K\delta^{-\alpha}$  for some constant  $\alpha \in (0, 2)$ , then the proof of Theorem 2 can be modified to show that  $d(\hat{\mu}, \mu) = O_P(n^{-1/(2+\alpha)})$ .

There are various geometric properties of Hadamard spaces that enable the extension in Theorem 2; the most important among these is the convexity outlined in the following proposition.

PROPOSITION 2. For C > 0, let  $\mathcal{M}(K)$  be a family of metric spaces such that for each  $\mathcal{M} \in \mathcal{M}(K)$  the class  $\mathcal{G}_{\mathcal{M}}(C)$  of functions satisfies (H2) with R = 15C. In addition, the following conditions hold for a universal constant  $C_1 > 0$ : For each  $\mathcal{M} \in \mathcal{M}(K)$ ,

- (a)  $d^2(q,r) \ge d^2(p,r) 2d(p,q)d(p,r)\cos \angle_p(q,r) + d^2(p,q)$  for all  $p,q,r \in \mathcal{M}$ ;
- (b) the function  $f(r) = d(p,r) \cos \angle_p(q,r)$  is Lipschitz continuous with a Lipschitz constant no larger than  $C_1$  for all  $p, q \in \mathcal{M}$ ;
- (c)  $\mathbb{E}\{d(\mu(t_i), Y_i)\cos \angle_{\mu(t_i)}(Y_i, q)\} \le 0$  for all  $q \in \mathcal{M}$ ,  $n \ge 1$  and  $1 \le i \le n$ .

For  $\lambda \approx n^{-2/3}$ , it then holds that

(4.1) 
$$\lim_{D \to \infty} \limsup_{n \to \infty} \sup_{F \in \mathscr{F}_n} \mathbb{P}_F \{ d_n(\hat{\mu}, \mu) > Dn^{-1/3} \} = 0,$$

where  $\mu$  is defined in (3.1),  $\hat{\mu}$  is given in (3.2),  $\mathbb{P}_F$  is the probability measure induced by F, and  $\mathscr{F}_n = \mathscr{F}_n(K, C, \beta, \zeta)$  is a collection of joint probability distributions of  $Y_1, \ldots, Y_n$  on  $\mathcal{M} \in \mathscr{M}(K)$  such that  $\mu \in \mathscr{G}_{\mathcal{M}}(C)$ , and the conditions (c) and (H1) hold for  $\beta, \zeta > 0$ .

The first two conditions of the above proposition emerge as properties of Hadamard space. In fact, condition (a) is an alternative characterization of the CAT(0) space, which has non-positive curvature (also known as NPC space). To see this, by Proposition 1.7 in Chapter II.1 of Bridson and Häfliger (1999),  $\mathcal{M}$  is a CAT(0) space if and only if for all  $p,q,r\in\mathcal{M}$ ,  $d(q,r)\geq \bar{d}_0(\bar{q},\bar{r})$ , where  $\bar{p},\bar{q},\bar{r}$  form a triangle in the reference space  $M_0^2=\mathbb{R}^2$  such that  $d(p,q)=\bar{d}_0(\bar{p},\bar{q})$ ,  $d(p,r)=\bar{d}_0(\bar{p},\bar{r})$  and  $\angle_{\bar{p}}(\bar{q},\bar{r})=\angle_p(q,r)$ . Then, by the law of cosines one further has  $d^2(q,r)\geq \bar{d}_0^2(\bar{q},\bar{r})=\bar{d}_0^2(\bar{p},\bar{q})-2\bar{d}_0(\bar{p},\bar{q})\bar{d}_0(\bar{p},\bar{r})\cos\angle_{\bar{p}}(\bar{q},\bar{r})+\bar{d}_0^2(\bar{p},\bar{r})=d^2(p,q)-2d(p,q)d(p,r)\cos\angle_p(q,r)+d^2(p,r)$ . As the condition (a) implies that  $\mathcal{M}$  is a CAT(0) space which is uniquely geodesic, the angles  $\angle_p(q,r)$  and  $\angle_{\mu(t_i)}(Y_i,q)$  in Proposition 2 are well defined. Verification of the Lipschitz condition (b) is nontrivial for a general Hadamard space. Using various properties of the Hadamard space, we show in Lemma S.1 (Lin and Müller, 2021) that condition (b) holds for all Hadamard spaces with the universal constant  $C_1=5$ . Finally, Lemma S.7 (Lin and Müller, 2021) shows that condition (c) also holds for Hadamard spaces. Consequently, Theorem 2 follows directly from Proposition 2, and Theorem 1 follows as a special case of Theorem 2.

The CAT(0) inequality, which holds for Hadamard spaces, implies the convexity of the distance function, i.e.,

$$(4.2) d(\llbracket p, q \rrbracket_{\theta}, \llbracket p, r \rrbracket_{\theta}) \le \theta d(q, r) \text{ for all } \theta \in [0, 1] \text{ and all } p, q, r \in \mathcal{M},$$

where  $[\![p,q]\!]_{\theta}$  denotes the point that sits on the geodesic segment connecting p to q and satisfies  $d(p,[\![p,q]\!]_{\theta}) = \theta d(p,q)$ . This convexity is used to bound the total variation of the geodesically interpolated functions  $\tilde{g}_{\theta}(t) = [\![\mu(t),g(t)]\!]_{\theta}$  by the total variation of the functions  $\mu$  and g; see Section S.1 of the supplementary article (Lin and Müller, 2021). We provide an overview of the main steps of the proof of Proposition 2 demonstrating how it relies on new geometric ideas that are introduced here to establish this key result in Appendix B, while the detailed steps of the proof are provided in Section S.1 of the supplementary materials.

In the following, we discuss three pertinent examples which will also be further investigated in simulations and data applications.

EXAMPLE 1 (Symmetric positive-definite matrices). Symmetric positive-definite (SPD) matrices as random objects arise in many applications that include computer vision (Rathi, Tannenbaum and Michailovich, 2007), medical imaging (Fillard et al., 2005; Arsigny et al., 2006; Pennec, Fillard and Ayache, 2006; Fletcher and Joshi, 2007; Dryden, Koloydenko

and Zhou, 2009) and neuroscience (Friston, 2011). For example, diffusion tensor imaging, which is commonly used to obtain brain connectivity maps based on magnetic resonance imaging (MRI), produces  $3 \times 3$  SPD matrices that characterize the local diffusion (Zhou et al., 2016). For the space of  $m \times m$  SPD matrices, denoted by  $\operatorname{Sym}^+_*(m)$ , the Euclidean distance function  $d_E(A,B) = \|A-B\|_F$  that is based on the Frobenius norm  $\|\cdot\|_F$  suffers from the so-called swelling effect: The determinant of the average SPD matrix is larger than any of the individual determinants (Arsigny et al., 2007). Rectifying this issue motivates the use of more sophisticated distance functions, such as the Log-Euclidean distance  $d_{LE}(A,B) = \|\log A - \log B\|_F$  (Arsigny et al., 2007), the affine-invariant distance  $d_{AI}(A,B) = \|\log(A^{-1/2}BA^{-1/2})\|_F$  (Moakher, 2005; Pennec, Fillard and Ayache, 2006) or the Log-Cholesky distance (Lin, 2019), where  $\log A$  is the matrix logarithm of A. Either of the above distance functions is indeed induced by a Riemannian metric tensor that turns  $\operatorname{Sym}^+_*(m)$  into a complete and simply connected Riemannian manifold of nonpositive and bounded sectional curvature. Therefore, Theorem 1 applies to this case.

EXAMPLE 2 (Wasserstein space  $\mathcal{W}_2(\mathbb{R})$ ). Let  $\mathcal{W}_2(\mathbb{R})$  be the space of probability distributions on the real line  $\mathbb{R}$ , equipped with the Wasserstein distance  $d_W(G_1,G_2)=[\int_0^1 \{G_1^{-1}(s)-G_2^{-1}(s)\}^2 \mathrm{d}s]^{1/2}$ , where  $G_1^{-1}$  and  $G_2^{-1}$  are the (left continuous) quantile functions corresponding to distribution functions  $G_1$  and  $G_2$ . According to Proposition 4.1 of Kloeckner (2010),  $\mathcal{W}_2(\mathbb{R})$  is a CAT(0) space. As  $\mathcal{W}_2(\mathbb{R})$  inherits the completeness of  $\mathbb{R}$ ,  $\mathcal{W}_2(\mathbb{R})$  is also a Hadamard space. We illustrate the utility of  $\mathcal{W}_2(\mathbb{R})$  for data analysis in a study of mortality profiles in Section 6.1. As in the proof of Proposition 1 of Petersen and Müller (2019), one can show that  $\sup_{G\in\mathcal{W}_2(\mathbb{R})}\log N(\epsilon\delta,B_G(\delta),d_W)\leq K\epsilon^{-1}$  for a constant K and all  $\delta,\epsilon>0$ , where  $B_G(\delta)=\{\tilde{G}\in\mathcal{W}_2(\mathbb{R}):d_W(G,\tilde{G}))\leq\delta\}$ . Then, for the function class  $\mathcal{G}$  of Lipschitz continuous  $\mathcal{W}_2(\mathbb{R})$ -valued functions defined on  $\mathcal{T}$ , using Proposition 3 in Appendix  $\mathbb{D}$ , we can establish condition (H2), and therefore the rate in Theorem 2 applies. It is worth noting that  $\mathcal{W}_2(\mathbb{R}^m)$  is not a Hadamard space for  $m\geq 2$  (Section 4, Kloeckner, 2010), so that Theorem 2 does not apply.

EXAMPLE 3 (*Phylogenetic trees*). Phylogenetic trees are central data objects in the field of evolutionary biology, where they are used to represent the evolutionary history of a set of organisms. In a seminal paper by Billera, Holmes and Vogtmann (2001), phylogenetic trees with m leaves are modeled by metric m-trees endowed with a metric that turns the space of phylogenetic m-trees into a metric space, as follows. A leaf is a vertex that is connected by only one edge, and a metric m-tree is a tree with m uniquely labeled leaves and positive lengths on all interior edges, where an edge is called an interior edge if it does not connect to a leaf. A collection of m-trees that have the same tree structure (taking leaf labels into account) but different edge lengths can be identified with the orthant  $(0,\infty)^r$ , where r (determined by the tree structure) is the number of interior edges of each tree in the collection. Collections of different tree structures, identified by different orthants, can be glued together along the common faces of the orthants. With this identification between points and metric m-trees, a natural distance function  $d_T$  on the space  $\mathcal{T}_m$  of all metric m-trees is defined in the following way: For two trees in the same orthant, their distance is the Euclidean distance, while for two trees from different orthants, their distance is the minimum length over all paths that connect them and consist of only connected segments, where a segment is a straight line within an orthant. According to Lemma 4.1 of Billera, Holmes and Vogtmann (2001), the space  $(\mathcal{T}_m, d_T)$  is a CAT(0) space. In addition, as a cubical complex, by Theorem 1.1 of Bridson (1991) it is also a complete metric space and thus a Hadamard space. For a fixed m, from the construction of  $\mathcal{T}_m$ , one can see that the covering number  $N(\epsilon\delta, B_x(\delta), d_T)$  for the ball  $B_x(\delta)$  centered at  $x \in \mathcal{T}_m$  and with radius  $\delta$  is of the same order as the covering number of the unit ball of a finite-dimensional Euclidean space, which is  $O(\epsilon^{-k})$  for a  $k = k(m) \ge 1$ . For the function class  $\mathscr{G}$  of  $\mathscr{T}_m$ -valued Lipschitz continuous functions, using Proposition 3 in Appendix D, one finds that the condition (H2) holds for  $\mathscr{T}_m$  and  $\mathscr{G}$ . Therefore, Theorem 2 applies to this case.

4.2. Extension to Alexandrov Spaces. The development of our main results crucially depends on the convexity of the Hadamard space, characterized by condition (a) of Proposition 2, which is shown to be equivalent to the CAT(0) inequality and implies the convexity (4.2) of the distance function of the Hadamard space. By examining the proofs of Proposition 2 and Lemma S.5 in the supplementary article (Lin and Müller, 2021), one finds that condition (a) can be relaxed to

(4.3) 
$$d^{2}(q,r) \ge d^{2}(p,q) - 2d(p,r)d(p,q)\cos \angle_{p}(q,r) + cd^{2}(p,r)$$

for a universal constant c > 0, where we note that c = 1 for Hadamard spaces. It turns out that inequality (4.3) holds for some subspaces of Alexandrov spaces with positive lower and upper bounded curvature, and thus our main results potentially carry over to such subspaces.

Another key ingredient is the strong convexity of the squared distance function of a Hadamard space. A real-valued function f defined on a convex subset of  $\mathbb{R}^k$  is strongly convex with parameter  $\eta > 0$  if  $f((1-\theta)p + \theta q) \le (1-\theta)f(p) + \theta f(q) - \eta \theta (1-\theta)\|p - q\|^2$  for all p,q in the convex subset and  $\theta \in [0,1]$ . To generalize this concept to functions with geodesicmetric-space valued arguments, we observe that the convex combination  $(1 - \theta)u + \theta v$  lies on the straight line connecting u and v, and is conveniently replaced with a point on the geodesic connecting p and q. Specifically, we refer to a function f defined on a geodesically convex subset  $\mathcal{C}$  of a geodesic space as a strongly convex function on  $\mathcal{C}$  with parameter  $\eta > 0$ if  $f(\llbracket p,q \rrbracket_{\theta}) \leq (1-\theta)f(p) + \theta f(q) - \eta \theta (1-\theta)d^2(p,q)$  for all  $p,q \in \mathcal{C}$  and  $\theta \in [0,1]$ , where a subset in a geodesic space is geodesically convex if for any two points in the subset there exists a unique geodesic contained within the subset that connects those two points. One of the nice properties of strongly convex functions is the existence and uniqueness of a minimizer on a geodesically convex closed subspace when the function is continuous (Proposition 1.7, Sturm, 2003). For any fixed element q of a Hadamard space, the function  $f(\cdot) = d^2(\cdot, q)$  that is defined on this space is continuous and strongly convex with parameter  $\eta = 1$  (Eq (2), Bačák, 2015). This implies the strong convexity of the Fréchet function  $F(\cdot) = \mathbb{E}d^2(\cdot, Y)$ , whence the Fréchet mean of a random object on a Hadamard space always exists and is unique provided that the Fréchet function is finite. For specific Alexandrov spaces, the squared distance function shares the property of being strongly convex over some geodesically convex subspaces; see Example 4 below.

Utilizing strong convexity and the relaxed condition (4.3) makes it possible to extend the main results in Section 4.1 to certain Alexandrov spaces. Let  $\mathcal{M}$  be an Alexandrov space with positive lower and upper bound on curvature, where the upper bound is denoted by  $\kappa$ . The space  $\mathcal{M}$  generally has a finite diameter, according to Theorem 1.9 of Petrunin and Tuschmann (1999). Consequently, the sub-Gaussianity condition (H1) is automatically satisfied for all random objects in  $\mathcal{M}$ . We need the following additional assumptions.

- (A1) There exists Q > 0 such that  $\log N(\delta, \mathcal{G}_{\mathcal{M}}^r(r), d_n) \le rQ\delta^{-1}$  for all  $\delta > 0$  and r > 0. (A2) There exists a geodesically convex closed subset  $\mathcal{C} \subset \mathcal{M}$  of diameter less than  $\pi/(2\sqrt{\kappa})$ such that
  - (A2a)  $Y_i \in \mathcal{C}$  for all  $n \ge 1$  and  $1 \le i \le n$ ,
  - (A2b) the function  $h(x) = d^2(x,y)$  is strongly convex with a universal constant  $C_2 > 0$ for all  $y \in \mathcal{C}$ , and
  - (A2c)  $d^2(q,r) \ge d^2(p,q) 2d(p,r)d(p,q)\cos \angle_p(q,r) + C_3d^2(p,r) \ge 0$  for a universal constant  $C_3 > 0$  and all  $p, q, r \in \mathcal{C}$ .

The entropy condition (A1) is a simplified version of the condition (H2), as now the space  $\mathcal{M}$  is of bounded diameter. The bound on the diameter of the subset  $\mathcal{C}$  implies that  $\mathcal{C}$  is a uniquely geodesic subset of  $\mathcal{M}$  and thus ensures that the angle  $\angle_p(q,r)$  in (A2c) is well defined. As previously mentioned, the strong convexity condition (A2b) implies the existence and uniqueness of the Fréchet mean, and (A2c) is a relaxation of condition (a) of Proposition 2. Then, with an argument similar to the proof of Proposition 2, the following holds.

THEOREM 3. For a family  $\mathscr{A}(R,\kappa)$  of positively curved Alexandrov spaces, all of which have a diameter bounded by R and a curvature upper bounded by  $\kappa > 0$ , with  $\lambda \times n^{-2/3}$ , one has

$$\lim_{D\to\infty} \limsup_{n\to\infty} \sup_{F\in\mathscr{F}_n} \mathbb{P}_F\{d_n(\hat{\mu},\mu) > Dn^{-1/3}\} = 0,$$

where  $\mu$  is defined in (3.1),  $\hat{\mu}$  is given in (3.2),  $\mathbb{P}_F$  is the probability measure induced by a probability distribution F, and  $\mathscr{F}_n = \mathscr{F}_n(R, \kappa, Q, C, C_2, C_3)$  for constants  $R, \kappa, Q, C, C_2, C_3$  is the collection of joint probability distributions of  $Y_1, \ldots, Y_n$  on  $\mathcal{M}$  for which  $\mathcal{M} \in \mathscr{A}(R, \kappa)$ ,  $\mu \in \mathscr{G}_{\mathcal{M}}(C)$ , and conditions (A1)–(A2) hold.

EXAMPLE 4 (*Time-indexed compositional data*). Such data arise in various settings that include longitudinal compositional data (Dai and Müller, 2018). Specifically, for compositional data  $Y_i = (z_{i,1}, \ldots, z_{i,k+1})$  such that  $z_{i,j} \geq 0$  and  $\sum_{j=1}^{k+1} z_{i,j} = 1, i = 1, \ldots, n$ , one may apply the square root transformation on each  $z_{i,j}$  and view  $(\sqrt{z_{i,1}}, \ldots, \sqrt{z_{i,k+1}})$  as elements of the quadrant  $\mathcal{C} = \{(x_1, \ldots, x_{k+1}) \in \mathbb{S}^k : x_j \geq 0 \text{ for } j = 1, \ldots, k+1\}$ . Compositional data can thus be viewed as sampled from the convex subset  $\mathcal{C}$ , where the diameter of this quadrant is  $\pi/2$ . Then, for all  $p, q, r \in \mathcal{C}$ , whenever  $d(q, r) \leq c_1 < \pi/2$  for a universal constant  $c_1 > 0$ , according to the Taylor expansion of the function  $h(\cdot) = d^2(\cdot, r)$  at p and its gradient and Hessian (Supplement A, Pennec, 2018), we find that (4.3) holds for some universal constant  $c = c_2 > 0$  (depending on  $c_1$ ). In addition, the Hessian of h is positive on  $\mathcal{C}$  uniformly for all  $r \in \mathcal{C}$ , which implies the strong convexity of h. Then condition (A2) is satisfied if  $\Pr\{d(\partial \mathcal{C}, Y_i) \geq c_3 \text{ for all } 1 \leq i \leq n\} = 1 \text{ for a universal constant } c_3 > 0$ , where  $\partial \mathcal{C}$  is the boundary of  $\mathcal{C}$  and  $d(\partial \mathcal{C}, p)$  is the distance of p to the set  $\partial \mathcal{C}$ . This requirement corresponds to points being not too close to the boundary of  $\mathcal{C}$ . This is a mild condition, as  $c_3$  can be arbitrarily small. For the class  $\mathscr{G}$  of  $\mathbb{S}^k$ -valued functions of bounded variation defined on  $\mathcal{T}$ , applying Proposition 4 in Appendix D, we find that (A1) is also satisfied, and thus Theorem 3 applies.

In the above example, all data are located in a subset that has a diameter less than  $\pi/2$  and is thus strictly smaller than a hemisphere. If we allow data to be arbitrarily close to the equator, then the constant  $c_2$  approaches to zero, and thus the convexity conditions in (A2) might be violated. As pointed out by a reviewer, the minimal distance to the equator will play a non-ignorable role, and the convergence rate of Theorem 3 is expected to change in dependence on this minimal distance, along with changing constants  $C_2$  and  $C_3$  in (A2). In the extreme case that all data points are located on the equator, the population Fréchet mean  $\mu$  may not be uniquely defined and thus the total variation regularized estimator might not converge. Another extreme case is that the expected Hessian vanishes at the Fréchet mean. For this case Eltzner and Huckemann (2019) show that the empirical Fréchet mean may still converge to the population Fréchet mean, but at a slower rate. Whether the regularized estimator proposed here exhibits a similar behavior is of theoretical interest and could be a topic for future research.

**5. Simulation Studies.** We consider three metric spaces, namely, the SPD matrix space  $\operatorname{Sym}^+_{\star}(m)$  endowed with the affine-invariant distance in Example 1 with m=3, the Wasserstein space  $\mathcal{W}_2(\mathbb{R})$  in Example 2, and the space of phylogenetic trees in Example 3. For each of these metric spaces, two settings are examined. In the first setting, the underlying mean functions  $\mu(t)$ ,  $t \in [0,1]$ , are locally constant, while in the second setting they smoothly vary with  $t \in \mathcal{T}$ . Further details are given in Table 1. The first setting represents a favorable scenario for total variation regularized Fréchet regression, since the estimator is also locally constant, while the second setting is more challenging.

For each setting, we investigated two sample sizes, n=50 and n=150 for the design points  $t_i=(i-1)/(n-1)$  with  $i=1,\ldots,n$ . For the SPD matrix space, data  $Y_i$  were generated as  $Y_i=\mu(t_i)^{1/2}\exp\{\mu(t_i)^{-1/2}S_i\mu(t_i)^{-1/2}\}\mu(t_i)^{1/2}$  with  $\operatorname{vec}(S_i)\stackrel{i.i.d}{\sim} N(0,0.25^2I_6)$ , where  $\mu(t)$  is as in Table 1,  $S_i$  is a  $3\times 3$  symmetric matrix and  $\operatorname{vec}(S)$  is its vector representation, i.e., the 6-dimensional vector obtained by stacking elements in the lower triangular part of S, and  $I_6$  denotes the  $6\times 6$  identity matrix.

For the Wasserstein space, we adopted the method in Petersen and Müller (2019) to generate observations  $Y_i$ , as follows. Let  $a_i = \mathbb{E} Z$  and  $b_i = \{\mathbb{E}(Z - \mathbb{E} Z)^2\}^{1/2}$  for  $Z \sim \mu(t_i)$ , where again the distributions  $\mu(t)$  are as listed in Table 1 for the Wasserstein case. We then first sample  $\nu_i \sim N(a_i,1)$  and  $\sigma_i \sim \operatorname{Gamma}(\alpha,\gamma)$ , with shape parameter  $\alpha = 0.5b_i^2$  and rate parameter  $\gamma = 0.5b_i$ . Note that  $\mathbb{E} v_i = a_i$  and  $\mathbb{E} \sigma_i = b_i$ . Then  $Y_i$  is obtained by transporting the distribution  $N(\nu_i,\sigma_i^2)$  by a transport map  $\mathscr{T}$  that is uniformly sampled from the collection of maps  $\mathscr{T}_k(x) = x - \sin(kx)/|k|$  for  $k \in \{\pm 2, \pm 1\}$ . Note that  $Y_i$  is not a Gaussian distribution due to the transportation. Nevertheless, one can show that the Fréchet mean of  $Y_i$  is exactly  $\mu(t_i)$ .

For the case of phylogenetic trees, we generated each  $Y_i$  by translating  $\mu(t_i)$  along a random geodesic emanating from  $\mu(t_i)$  for a random distance that follows the uniform distribution on [0,0.5]. This requires identification and computation of geodesics in the tree space  $\mathcal{T}_m$  (m=7 in our setting), for which we employed the algorithm by Owen and Provan (2011).

The regularization parameter  $\lambda$  was chosen by five-fold cross-validation. Specifically, we treated the design points as if they were random, and randomly split the data  $\mathcal{D} := \{(t_1, Y_1), \dots, (t_n, Y_n)\}$  into five even partitions  $\mathcal{D}_1, \dots, \mathcal{D}_5$ . For a given value of  $\lambda$ , for each  $k = 1, \dots, 5$ , the proposed estimation procedure was applied to  $\mathcal{D} \setminus \mathcal{D}_k$  to obtain an estimator  $\hat{\mu}_{-k}$ . The cross-validation error for the given  $\lambda$  was calculated by  $\sum_{k=1}^5 \sum_{(t,Y) \in \mathcal{D}_k} d^2(\hat{\mu}_{-k}(t), Y)$ , and the value of  $\lambda$  minimizing the cross-validation error was selected. The results are based on 100 Monte Carlo runs. The estimation quality of  $\hat{\mu}$  is quantified by the root integrated squared error (RISE)

$$\mathrm{RISE}(\hat{\mu}) = \left\{ \int_{\mathcal{T}} d^2_{\mathcal{M}}(\hat{\mu}(t), \mu(t)) \mathrm{d}t \right\}^{1/2}.$$

The results in Table 2 indicate that as sample size grows, the estimation error decreases in both the favorable setting and the challenging setting. Moreover, we observe that the decay rate of the empirical RISE in the table, defined as the ratio of the RISE with n = 150 and the RISE with n = 50, is approximately 0.62. This seems to agree quite well with our theory in Section 4 that suggests a rate of  $(50/150)^{1/3} \approx 0.69$ .

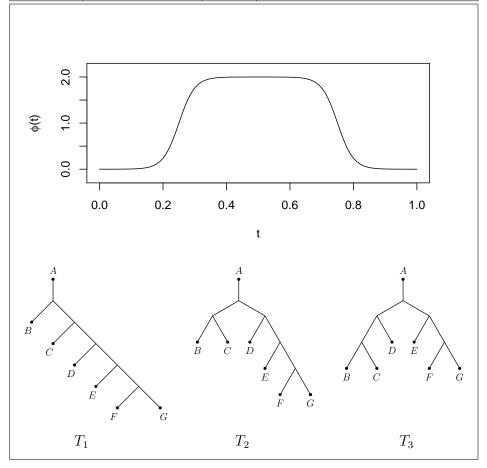
#### 6. Applications.

6.1. *Mortality*. We applied the proposed method to analyze the evolution of the distributions of age-at-death using mortality data from the Human Mortality Database at www.mortality.org. The database contains yearly mortality for 37 countries, grouped by age

TABLE 1

The mean functions for the metric spaces and settings considered in the simulation study, where  $I_3$  is the  $3\times 3$  identity matrix,  $N(\nu,\sigma^2)$  denotes the Gaussian distribution with mean  $\nu$  and variance  $\sigma^2$ ,  $\phi(t) = 2(1+e^{-40(t-0.25)})^{-1} \text{ if } t \in [0,0.5) \text{ and } \phi(t) = 2(1+e^{40(t-0.75)})^{-1} \text{ if } t \in [0.5,1], \text{ where the included figures depict the function } \phi$  that is continuous with rapid changes and is used in Setting II, and phylogenetic trees  $T_1$ ,  $T_2$  and  $T_3$ . The length of each edge of these trees is one.

	Setting I	Setting II	
SPD	$\mu(t) = \begin{cases} I_3 & t \in [0, \frac{1}{3}) \\ 2I_3 & t \in [\frac{1}{3}, \frac{2}{3}) \\ 3I_3 & t \in [\frac{2}{3}, 1] \end{cases}$	$\mu(t) = \{1 + \phi(t)\}I_3$	
Wasserstein	$\mu(t) = \begin{cases} N(0,1) & t \in \left[0, \frac{1}{3}\right) \\ N(1,1.5^2) & t \in \left[\frac{1}{3}, \frac{2}{3}\right) \\ N(2,2^2) & t \in \left[\frac{2}{3}, 1\right] \end{cases}$	$\mu(t) = N(\phi(t), \{1 + \phi(t)\}^2)$	
Tree	$\mu(t) = \begin{cases} T_1 & t \in [0, \frac{1}{3}) \\ T_2 & t \in [\frac{1}{3}, \frac{2}{3}) \\ T_3 & t \in [\frac{2}{3}, 1] \end{cases}$	$\mu(t) = \llbracket T_1, T_3 \rrbracket_{\phi(t)/2}$	



from 0 to 110+. Specifically, the data provide a lifetable with a discretization by year, which can be easily converted into a histogram of age-at-death, one for each country and calendar year. Starting from these fine-grained histograms, a simple smoothing step then leads to the density function of age-at-death for a given country and calendar year. We focus on the adult (age 18 or more) mortality densities of Russia and the calendar years from 1959 to 2014. The time-indexed densities of age-at-death are shown in the form of a heat map in Figure 1(a)

TABLE 2

Simulation results for average Root Integrated Squared Error (RISE) of the total variation regularized estimators for the fitted versus true functions for the two settings considered and random objects corresponding to symmetric positive definite (SPD) matrices, probability distributions with the Wasserstein metric, and phylogenetic trees. The standard errors based on 100 Monte Carlo replicates are given in parentheses.

Setting -	SPD		Wasserstein		Trees	
	n = 50	n = 150	n = 50	n = 150	n = 50	n = 150
I	.210 (.057)	.124 (.042)	.516 (.127)	.321 (.064)	.294 (.116)	.209 (.083)
II	.256 (.054)	.164 (.041)	.604 (.141)	.372 (.073)	.368 (.131)	.235 (.097)

for males and for females in Figure 2(a). The patterns of mortality for males and females are seen to differ substantially.

Applying the proposed total variation regularized Fréchet regression for distributions as random objects with the Wasserstein distance to these data, we employ a fine grid on the interval  $[10^{-2.5}, 10^{-0.1}]$  and use the aforementioned five-fold cross validation to select the regularization parameter  $\lambda$ . The selected values are  $\lambda = 10^{-1.5}$  and  $\lambda = 10^{-1.7}$  for males and females, and the resulting estimates are shown in Figure 1(b) and Figure 2(b), respectively.

This suggests that the proposed total variation regularized Fréchet estimator adapts well to the smoothness of the target function. For example, the female mortality dynamics is seen to be relatively smooth, and the estimator accordingly is also quite smooth. In contrast, male age-at-death distributions exhibit sharp shifts; the proposed estimator reflects this well and preserves the discontinuities in the mortality dynamics. This demonstrates desirable flexibility of total variation regularized Fréchet regression, as it appropriately reflects relatively smooth trajectories, while at the same time preserving edges/boundaries when present. This flexibility has been documented previously for the Euclidean case (Strong and Chan, 2003), and is shown here to extend to the much more complex case of metric-space valued data.

Specifically, a major shift in mortality distributions occurred around 1992 and is well represented in the estimates for both males and females, with a much larger shift for males. The direction of the shift was towards increased mortality for both males and females, as the age-at-death distributions moved left, implying increased mortality at younger ages. A weaker shift that occurred in 2008 is also captured by the estimator for both males and females, and again is more expressed for males. This latter shift was towards decreased mortality.

These findings pinpoint a period from 1992–2008, during which the turmoil following the collapse of the Soviet Union 1988–1991 appears to have had devastating impacts on mortality. The strong shift in 1992 is relatively easy to explain with social ills such as increased alcoholism and joblessness that followed the collapse of the Soviet Union; it affected males more than females.

6.2. Functional Connectivity. We applied the proposed total variation regularization method for random objects also to data on functional connectivity in the human brain from the Human Connectome Project (Essen et al., 2013) that were collected between 2012 and 2015. Out of 970 subjects in the study, for 850 subjects social cognition task related fMRI data are available. In this study, each participant was sequentially presented with five short video clips while in a brain scanner, which recorded a fMRI signal. Each clip showed squares, circles and triangles that either interacted in a certain way or moved randomly. The fMRI signals were recorded at 274 time points spaced 0.72 seconds apart. The starting times for the five video clips are approximately at time points 11, 64, 117, 169 and 222, respectively, with ending times approximately at time points 39, 92, 144, 197 and 250, respectively, so there are overall 10 time points where the nature of the visual input is changing. A natural question is then whether changes in brain connectivity, as quantified by fMRI signals, are associated

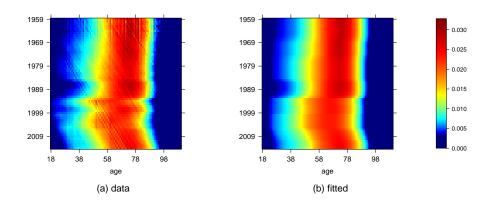


Fig 1: Total variation regularized Fréchet regression for time-indexed mortality distributions of males in Russia, where panel (a) displays the raw yearly mortality density functions, and panel (b) the fitted densities obtained with total variation regularization.

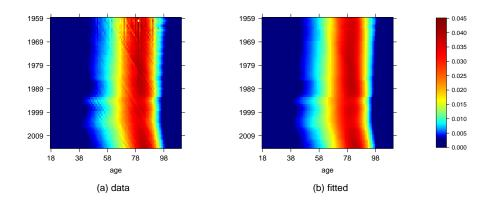


Fig 2: Total variation regularized Fréchet regression for time-indexed mortality distributions of females in Russia, where panels (a) and (b) are as in Figure 1.

with the above time points that indicate changes in visual input. To address this question, we estimated the changes through total variation regularized Fréchet regression without using knowledge about the video clip switch times. As described in Appendix C, we selected 8 brain regions and applied a preprocessing pipeline to obtain the observations  $Y_i \in \operatorname{Sym}^+_{\star}(8)$  at each time point  $t_i$ , for  $i=1,\ldots,n=243$ , which are depicted in Figure 3(a), where for illustration purposes each SPD matrix has been vectorized into an 8(8+1)/2 = 36 (taking symmetry into account) dimensional vector represented by a row in the heat map, indicating the relative values of the vector elements.

This SPD sequence is quite noisy and does not clearly indicate whether the mean brain connectivity changes in accordance with the transition points of the visual input as described above. Thus, to gain insight whether the pattern of brain connectivity follows the pattern of visual inputs, it is necessary to denoise these data. Assuming constant brain connectivity while the visual input is constant (video on or off), this motivates the fitting of locally constant functions with a few knots for SPD random objects and thus the application of the

proposed total variation regularized Fréchet regression. This is due to the fact that the proposed estimator  $\hat{\mu}$  can be viewed as a locally constant function in time with adaptive knot placement, mapping time into metric space, in our case the space of SPD matrices.

When applying total variation regularized Fréchet regression, one has to select the regularization parameter  $\lambda$ . Generally, we recommend to use the aforementioned cross-validation procedure. However, in the particular application at hand, since we may assume that the number of jumps (the discontinuous points of  $\mu$ ) is known to be J=10, we can simply choose the smallest value of  $\lambda$  that yields  $\hat{J}=10$  jumps of  $\hat{\mu}$ . Due to the choice of P=16>11 for computing  $Y_i$  in Appendix C, the sequence does not contain sufficient information about the start time point of the first video clip, which is t=11. Therefore, we target J=9 and choose the smallest value of  $\lambda$  that yields  $\hat{J}=9$ .

Practically, we performed the proposed total variation regularization for the SPD case on the sequence  $Y_i$  for different choices of the regularization parameter  $\lambda$  on a fine grid within the interval [0.01,0.02]. Panels (b)–(i) in Figure 3 display the resulting estimates by using the affine-invariant distance (Moakher, 2005; Pennec, Fillard and Ayache, 2006); results by using the Log-Euclidean distance (Arsigny et al., 2007) are similar. For each panel, the minimal value of the regularization parameter  $\lambda$  was chosen so that the number of jump points ranged from 9 (smaller  $\lambda$ ) to 2 (larger  $\lambda$ ), respectively. From Figure 3(b), where one has 9 jump points of  $\hat{\mu}$ , we find that the detected jump points closely match the times when the videos clips started and ended, with the exception of time points 11 and 250, which is due to insufficient data between these first and last events and the respective boundaries, and the event at time point 197, which is split into two jump points, at time points 181 and 202. As  $\lambda$  increases, the number of jump points of the estimates decreases. Further discussion can be found in Appendix C.

7. Concluding remarks. The theoretical developments of the paper are rooted in convexity of the Hadamard space, which provides key ingredients for establishing the minimax convergence rate for the class of Hadamard spaces. The minimax convergence rate is achieved for the one-dimensional Euclidean space, which is a special case of a Hadamard space. In light of the work Hotz et al. (2013) which shows that the sample Fréchet mean converges to its population counterpart at a rate faster than  $n^{-1/2}$  in some negatively curved spaces, an interesting future topic is to investigate whether a convergence rate faster than  $n^{-1/3}$  is possible for our estimator in some Hadamard spaces of strictly negative curvature. The convexity also entails an extension to some subspaces of positively curved Alexandrov spaces, where distance functions are strongly convex over the subspaces as per condition (A2b). However, a comprehensive treatment for the case of Alexandrov spaces is substantially more challenging, as seen in Example 4 and the related discussion. This requires a theory beyond convexity and thus falls outside of the scope of this paper.

Extensions to multivariate or manifold-valued domains are also interesting and nontrivial. For multivariate domains, one promising direction is to extend the Hardy–Krause total variation that is utilized by Fang et al. (2021) for multidimensional total variation regularization, since it carries over to the multidimensional case most of the features of the one-dimensional case, e.g., it is given by the supremum over partitions. Other interesting and important topics to explore in the future include finite risk bounds and sharp oracle inequalities for the estimated regression function under the setting of Section 4, complementing the asymptotic theory developed in this paper; sharp bounds are very challenging in this setting due to the limited geometric and analytic structure that is available in general metric spaces.

Reviewers have pointed out that the entropy condition (**H2**) is local in nature, in the sense that the constant K might depend on R and it holds only for all  $r \le R$  for an arbitrary but fixed R > 0 and that if the entropy condition were global, i.e.,  $\log N(r\delta, \mathcal{G}_M^r(r), d_n) \le K\delta^{-1}$ 

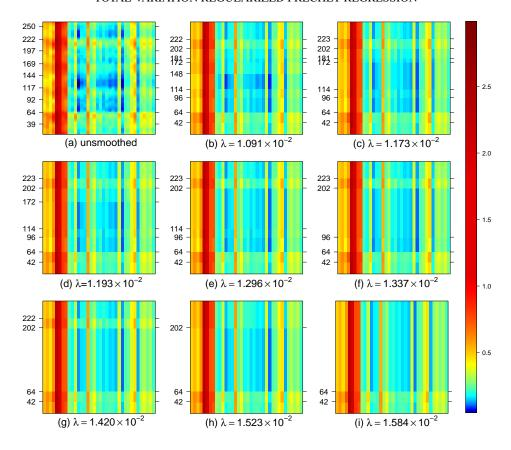


Fig 3: Total variation regularized Fréchet regression for dynamic functional connectivity derived from fMRI data. Time is on the vertical axis and the times where visual input changes are explicitly indicated by the tick labels in Panel (a). The lower triangular portions of the SPD covariance matrices of brain connectivity are shown in vectorized form along the horizontal axis. Panel (a) depicts the raw empirical functional connectivity and panels (b)–(i) depict fitted connectivity, obtained by applying the proposed total variation regularized Fréchet regression. From each panel to the next, the regularization parameter is successively increased such that the number of jump points decreases by one. For each of the panels (b)–(i), the tick labels on the left side indicate the locations of the jump points of the fitted step function. In (b) and (c), labels for time points 172 and 181 are overlapping.

for all  $r, \delta > 0$ , the proof of Proposition 2 could be simplified by using a strategy of van de Geer (2001), where the constant C might also vary with sample size n. It remains however unclear how such a global entropy condition can be verified for the class of general metric-space valued functions of bounded variation. Even for more specific metric spaces such as Riemannian manifolds, Proposition 4 in the supplementary article (Lin and Müller, 2021) suggests that the curvature effect plays an important role in the metric entropy bound. More precise results are left for future study.

An alternative way to allow C to vary with n in Proposition 2, suggested by a reviewer, is to exploit convexity as in Chinot, Lecué and Lerasle (2020), where one does not require a metric entropy condition. However, Chinot, Lecué and Lerasle (2020) and the related work Alquier, Cottet and Lecué (2019) require the concept of Gaussian mean width to characterize complexity of the class of functions under consideration, which is indirectly connected to metric entropy, e.g., via Sudakov's inequality (Theorem 3.18, Ledoux and Talagrand, 2011) and Dudley's inequality (Theorem 11.17, Ledoux and Talagrand, 2011). Generalization of

Gaussian mean width to metric-space valued functions and determining its precise relation with metric entropy is another challenging and interesting topic for future exploration.

#### APPENDIX A: COMPUTATIONAL DETAILS

To compute the total variation regularized estimator defined in (3.2), we adopt a simplified version of the cyclic proximal point algorithm proposed by Weinmann, Demaret and Storath (2014). To find the step function estimator according to Proposition 1, noting that  $TV(\hat{\mu}) = \sum_{i=1}^{n-1} d(\hat{\mu}(t_i), \hat{\mu}(t_{i+1}))$ , it is sufficient to compute  $\hat{\mu}_i \equiv \hat{\mu}(t_i)$  for i = 1, ..., n. This is achieved by minimizing the function

$$\tilde{L}_{\lambda}(p_1,\ldots,p_n) = \frac{1}{2} \sum_{i=1}^n d^2(p_i,Y_i) + \frac{n\lambda}{2} \sum_{j=1}^{n-1} d(p_j,p_{j+1})$$

over the product space  $\mathcal{M}^n$ . For  $\mathbf{p} = (p_1, \dots, p_n)$  and  $G(\mathbf{p}) = \sum_{i=1}^n d^2(p_i, Y_i)$ , the family of proximal mappings of G is defined by

$$\operatorname{prox}_{\alpha G} \mathbf{p} = \underset{\mathbf{q} \in \mathcal{M}^n}{\operatorname{arg \, min}} \left( \alpha G(\mathbf{q}) + \frac{n}{2} d_n^2(\mathbf{p}, \mathbf{q}) \right),$$

where  $\alpha > 0$  is a parameter and  $d_n^2(\mathbf{p}, \mathbf{q}) = n^{-1} \sum_{i=1}^n d^2(p_i, q_i)$ . It is easy to check that the kth component of  $\operatorname{prox}_{\alpha G} \mathbf{p}$  is  $[\![p_k, Y_k]\!]_{\theta}$  with  $\theta = \alpha (1 + \alpha)^{-1}$ , where we recall that  $[\![p, q]\!]_{\theta}$  denotes the point sitting on the geodesic segment connecting p and q that satisfies  $d(p, [\![p, q]\!]_{\theta}) = \theta d(p, q)$ .

For the proximal mappings of the function  $H_j(\mathbf{p}) = d(p_j, p_{j+1})$ , given by

$$\operatorname{prox}_{\alpha H_j} \mathbf{p} = \underset{\mathbf{q} \in \mathcal{M}^n}{\operatorname{arg\,min}} \left( \alpha H_j(\mathbf{q}) + \frac{n}{2} d_n^2(\mathbf{p}, \mathbf{q}) \right),$$

one finds that if  $k \neq j, j+1$ , then the kth component of  $\operatorname{prox}_{\alpha H_j} \mathbf{p}$  is equal to  $p_k$ . It is shown in Weinmann, Demaret and Storath (2014) that the jth component of  $\operatorname{prox}_{\alpha H_j} \mathbf{p}$  is given by  $[\![p_j, p_{j+1}]\!]_{\theta}$ , while the (j+1)th component is  $[\![p_{j+1}, p_j]\!]_{\theta}$ , where  $\theta = \min\{\alpha/d(p_j, p_{j+1}), 1/2\}$  and that the algorithm converges to the minimizer of  $\tilde{L}_{\lambda}$  for Hadamard spaces.

The computational details are summarized in Algorithm 1, where the symbol := denotes the assignment or update operator, evaluating the expression on the right hand side and then assigning the value to the variable on the left hand side.

### APPENDIX B: KEY STEPS AND GEOMETRY IN THE PROOFS

To prove Proposition 2, we develop novel geometric arguments that make it feasible to extend arguments of Mammen and van de Geer (1997) to metric-space valued random objects. We first outline how key arguments used in Mammen and van de Geer (1997) (rephrased in our context in terms of language and notations) can be modified to connect them to the core ideas of our geometric constructions, and then provide a detailed proof of the Proposition in the supplementary article (Lin and Müller, 2021). In this section, the referenced lemmas and equations with labels prefixed by "S" are described in Lin and Müller (2021).

There are three key steps in the proofs of Theorem 9 and 10 of Mammen and van de Geer (1997) that were deployed to study the total variation regularized regression for the traditional situation where  $\mathcal{M} = \mathbb{R}$ . Once these steps have been identified and established, the rest of the proof of Mammen and van de Geer (1997) is standard. However, these key steps were geared to the linear structure and analytic properties of  $\mathbb{R}$ , and there is no possibility to modify them for situations without Euclidean structure. To provide versions for general Hadamard spaces is a serious challenge that we tackle in this paper. To overcome the technical hurdles, we

# Algorithm 1 Cyclic Proximal Point Algorithm for Total Variation Regularized Fréchet Regression

```
Require: \alpha_1, \alpha_2, \ldots such that \sum_{k=1}^{\infty} \alpha_k^2 < \infty and \sum_{k=1}^{\infty} \alpha_k = \infty
  1: for i = 1, ..., n do
                 \hat{\mu}_i \coloneqq Y_i
  3: end for
  4: for r = 1, 2, \dots do
                  for i = 1, ..., n - 1 do
  5:
                          \theta \coloneqq \frac{\alpha_r}{1 + \alpha_r}
  6:
  7:
                          \hat{\mu}_i \coloneqq [\![\hat{\mu}_i, Y_i]\!]_{\theta}
                  end for
  8:
  9:
                  for j = 1, ..., n - 1 do
 10:
                           \theta \coloneqq \min\{\alpha_r \lambda n / \{2d(\hat{\mu}_j, \hat{\mu}_{j+1})\}, 1/2\}
                 \hat{\mu}'_{j} \coloneqq [\![\hat{\mu}_{j}, \hat{\mu}_{j+1}]\!]_{\theta} \text{ and } \hat{\mu}'_{j+1} \coloneqq [\![\hat{\mu}_{j+1}, \hat{\mu}_{j}]\!]_{\theta}
\hat{\mu}_{j} \coloneqq \hat{\mu}'_{j} \text{ and } \hat{\mu}_{j+1} \coloneqq \hat{\mu}'_{j}
end for
11:
12:
13:
14: end for
Output: \hat{\mu}(t_i) = \hat{\mu}_1, \dots, \hat{\mu}(t_n) = \hat{\mu}
```

need to leverage the convexity of Hadamard spaces to obtain geometric versions of these key steps, as follows.

The first key ingredient is the decomposition of  $\mu$  into two orthogonal parts by projecting into a space of polynomials and its orthogonal complement. These two parts are handled separately. The complement part is uniformly bounded whenever  $TV(\mu) < C$ . The problem is then transformed into estimating a uniformly bounded  $\mathbb{R}$ -valued function  $\mu$  (here we reuse the symbol  $\mu$  to conform to the notation used in our proof) with  $TV(\mu) < C$  via total variation regularization. For Hadamard spaces, such projections and the space of polynomials do not exist. To circumvent the difficulty, we introduce the concept of center of an  $\mathcal{M}$ -valued function g, which can be characterized as a Fréchet integral (Petersen and Müller, 2016; Dubey and Müller, 2020b) and is defined to be the minimizer of the function  $F_g(p) = \int_{\mathcal{T}} d^2(p, g(t)) dt$  over  $\mathcal{M}$ , if  $F_g(p) < \infty$  for some  $p \in \mathcal{M}$ . Its discrete version, the center of g at  $t_1, \ldots, t_n$ , is the minimizer of  $F_{q,n}(p) = n^{-1} \sum_{i=1}^n d^2(p, g(t_i))$ . Instead of projection, we show that the centers of  $\hat{\mu}$  and  $\mu$  at  $t_1, \dots, t_n$  are close to each other in Lemma S.6. Consequently, we can restrict our focus on functions whose center is close to the center of  $\mu$ . This makes it possible to bypass the decomposition of  $\mu$  and  $\hat{\mu}$ . Note that  $\mu(t_1), \dots, \mu(t_n)$ themselves are the *centers* of the observed data. The center of  $\mu$  is then the center of these centers.

A second key ingredient in Mammen and van de Geer (1997) is the inequality  $d_n^2(\mu,\hat{\mu}) \leq \lambda \{ \operatorname{TV}(\mu) - \operatorname{TV}(\hat{\mu}) \} + 2n^{-1} \sum_{i=1}^n \varepsilon_i \{ \hat{\mu}(t_i) - \mu(t_i) \}$ , where  $\varepsilon_i = Y_i - \mu(t_i)$ . In Hadamard spaces, neither the  $\varepsilon_i$  nor the differences  $\hat{\mu}(t_i) - \mu(t_i)$  or the products  $\varepsilon_i \{ \hat{\mu}(t_i) - \mu(t_i) \}$  exist, as these notions are all intimately tied to an underlying Euclidean structure that is not present in metric spaces. To address this challenge, we first use the convexity condition (a) in Proposition 2 to obtain a similar inequality. A key step is then to replace the products  $\varepsilon_i \{ \hat{\mu}(t_i) - \mu(t_i) \}$  with  $d(\mu(t_i), \hat{\mu}(t_i)) d(\mu(t_i), Y_i) \cos \angle_{\mu(t_i)}(Y_i, \hat{\mu}(t_i))$ , which we refer to as Alexandrov inner product in this paper, and to replace the assumption of zero mean errors  $\mathbb{E}\varepsilon_i = 0$  with the characterization of Fréchet means in (S.13). These concepts have not been studied previously to the knowledge of the authors and are likely of more general interest.

The third key ingredient is the observation that the function  $\hat{\mu} - \mu$ , after being scaled by  $\mathrm{TV}(\hat{\mu}) + C$ , has total variation bounded by a constant, i.e.,  $\mathrm{TV}((\hat{\mu} - \mu)/(\mathrm{TV}(\hat{\mu}) + C)) \leq 1$ . This eventually enables one to use Lemma 3.5 of van de Geer (1990) for the function  $(\hat{\mu} - \mu)/(\mathrm{TV}(\hat{\mu}) + C)$  in order to bound the term  $n^{-1} \sum_{i=1}^{n} \varepsilon_i \{\hat{\mu}(t_i) - \mu(t_i)\}$  by

 $d^{1/2}(\hat{\mu},\mu)(\mathrm{TV}(\hat{\mu})+C)^{1/2}O_P(n^{-1/2})$ . Then the rate of  $\hat{\mu}$  can be derived by a standard argument that combines this with the inequality obtained for the second key ingredient. In our context, it is difficult to find a geometric counterpart of  $\mathrm{TV}((\hat{\mu}-\mu)/(\mathrm{TV}(\hat{\mu})+C))$  as this involves subtraction and scaling of functions, which are not available in non-Euclidean spaces. To overcome this hurdle, we propose the new idea of geodesic interpolation  $\tilde{g}_{\theta}$  between two functions  $\mu$  and g, defined by  $\tilde{g}_{\theta}(t) = [\mu(t), g(t)]_{\theta}$  for  $\theta \in [0,1]$ . Then the convexity (S.8) suggests  $d(\tilde{g}_{\theta}(s), \tilde{g}_{\theta}(t)) \leq \theta d(g(s), g(t)) + (1-\theta)d(\mu(s), \mu(t))$  and further  $\mathrm{TV}(\tilde{g}_{\theta}) \leq \theta \mathrm{TV}(g) + (1-\theta)\mathrm{TV}(\mu)$ . In other words, the total variation of the interpolated function  $\tilde{g}_{\theta}$  is bounded by the convex combination of the total variations of  $\mu$  and g. If we set  $\theta = C/\{\mathrm{TV}(g) + C\}$ , then  $\mathrm{TV}(\tilde{g}_{\theta}) \leq 2C$  when  $\mathrm{TV}(\mu) \leq C$ . In particular, this interpolation preserves the closeness of the centers, i.e., according to Lemma S.4, if the center of g is close to  $\mu$ , then the center of  $\tilde{g}_{\theta}$  is also close to  $\mu$ . Thus the interpolation simultaneously mimics the subtraction and scaling of  $\mathbb{R}$ -valued functions. This is again a general principle that we expect to be useful for other investigations where one requires a metric-space counterpart of a standardization procedure that involves function subtraction and scaling.

We note that in order to establish the closeness of the centers in Lemma S.6, we first establish a sub-optimal rate for  $\hat{\mu}$  in Lemma S.5 using last two ideas in the above described key ingredients. This is made possible by Lemma S.3, where we use the sub-Gaussianity condition (H1) and convexity of the Hadamard space to show that, with probability tending to one, the image of  $\hat{\mu}$  is encompassed by a ball centered at the center of  $\mu$  with radius of the order  $\log n$ . As the proof of Proposition 2 depends on Lemma S.5 and several other proofs are similar, to avoid repetition, we provide details about the implementation of the above described ideas mainly in the proof of Lemma S.5, and in the proof of Proposition 2 those additional details that are genuinely different from those developed for the proof of Lemma S.5.

## APPENDIX C: FURTHER DETAILS ON THE APPLICATION TO BRAIN CONNECTIVITY

Data Preprocessing. We divided the brain into 68 regions of interest based on the "Desikan-Killiany" atlas (Desikan et al., 2006) and picked eight possible regions that are related to social skills, i.e., the left and right part of superior temporal, inferior parietal, temporal pole and precuneus (Green, Horan and Lee, 2015). The dynamics of functional connectivity for each subject is represented by the changing nature of the cross-covariance between these eight regions, computed by a moving local window that includes 2P time points. Specifically, denoting by  $V_{ij}$  the vector of the BOLD (blood-oxygen-level dependent) fMRI signals of the jth subject at the ith time point, the connectivity at  $i = P + 1, 18, \ldots, 274 - P + 1$  is computed by

$$\Sigma_{ij} = \frac{1}{P} \sum_{k=i-P}^{i+P-1} (V_{kj} - \bar{V}_{ij}) (V_{kj} - \bar{V}_{ij})^T \quad \text{with} \quad \bar{V}_{ij} = \frac{1}{P} \sum_{k=i-P}^{i+P-1} V_{kj}.$$

In a last preprocessing step, we aggregated the information at the same time point across all subjects by computing

$$Y_i = \underset{\Sigma \in \text{Sym}^+(8)}{\text{arg min}} \frac{1}{850} \sum_{j=1}^{850} d^2(\Sigma, \Sigma_{ij}),$$

where d is the affine-invariant distance (Moakher, 2005; Pennec, Fillard and Ayache, 2006) on  $\operatorname{Sym}_{\star}^+(8)$ . The sequence  $Y_1, \ldots, Y_n$  then constituted the observed time-indexed random objects to be analyzed by the proposed regularized Fréchet regression.

We set P=16 and found that the results were not sensitive to the choice of P within the reasonable range [12,20]. This led to a sequence of n=243 time-indexed  $8\times 8$  covariance (symmetric positive definite, SPD) matrices. For better numerical stability, each matrix was scaled by the constant  $10^{-3}$ .

Further discussion of the results. In panel (i) of Figure 3, there are only two jump points left, at time points 42 and 64. This suggests that changes in the fMRI signal caused by early events are more pervasive than those at later events, which is also in line with the fact that the video transition at time point 197 gave rise to two estimated jump points, located slightly before and after. These findings might be due to a stronger brain reaction to the stimulus when the video clip is presented early on in the recording sequence, with subsequent attenuation.

This example demonstrates that changing the penalty can be used as a tool to determine a hierarchy of jump points with the more pronounced jump points persisting even when large penalties are applied. Remarkably, the location of the estimated jump points is hardly affected by the size of the penalty in this example.

#### APPENDIX D: AUXILIARY RESULTS

PROPOSITION 3. Let  $(\mathcal{X},d)$  be a metric space that has a finite diameter and satisfies  $\sup_{x \in \mathcal{X}} \log N(\epsilon \delta, B_x(\delta), d) \leq K \epsilon^{-\alpha}$  for constants  $\alpha, K > 0$  and for all  $\epsilon, \delta > 0$ , where  $B_x(\delta)$  denotes the ball in  $\mathcal{X}$  centered at x and with radius  $\delta$ . For a collection  $\mathcal{B}(L)$  of Lipschitz continuous  $\mathcal{X}$ -valued functions defined on  $\mathcal{T}$  with a common Lipschitz constant  $L < \infty$ , it holds that

$$\log N(\delta, \mathcal{B}(L), d_n) \le 6^{\alpha} K(2L\delta^{-1} + 1) + 4^{\alpha} K R^{\alpha} \delta^{-\alpha},$$

where R denotes the diameter of  $\mathcal{X}$ .

PROPOSITION 4. Let  $(\mathcal{M},d)$  be a connected smooth Riemannian manifold, and  $\Omega \subset \mathcal{M}$  a closed uniquely geodesic subspace of diameter R > 0. Suppose that  $\mathcal{B} \equiv \mathcal{B}(p,D_1,D_2)$  is a collection of  $\Omega$ -valued functions defined on  $\mathcal{T}$  such that  $\sup_t d(g(t),p) \leq D_1$  and  $\mathrm{TV}(g) \leq D_2$  for some  $p \in \Omega$  and all  $g \in \mathcal{B}$ , where  $D_1, D_2$  are constants. Let  $\kappa \geq 0$  be a constant such that the sectional curvature of  $\Omega$  falls into the interval  $[-\kappa,\kappa]$ . Then for all  $D_1 \in (0,R]$  and  $D_2 > 0$ ,

$$\log N(\delta, \mathcal{B}, d_n) \le k \{c_0 k^{1/2} (1 + c_{\kappa} R^2)^2 D_2 \delta^{-1} + \log(D_1 (1 + c_{\kappa} R^2) k^{1/2} \delta^{-1})\},$$

where k is the dimension of  $\mathcal{M}$ ,  $c_0$  is an absolute constant and  $c_{\kappa}$  is a constant depending only on  $\kappa$ .

**Acknowledgments.** We extend our sincere thanks to the editor, associate editor and several referees for their constructive comments that lead to numerous improvements over a previous version. Data were provided in part by the Human Connectome Project, WU-Minn Consortium (PI: David Van Essen and Kamil Ugurbil; 1U54MH091657) funded by the 16 NIH Institutes and Centers that support the NIH Blueprint for Neuroscience Research; and by the McDonnell Center for Systems Neuroscience at Washington University.

#### SUPPLEMENTARY MATERIAL

Supplement to "Total Variation Regularized Fréchet Regression for Metric-Space Valued Data"

(doi: COMPLETED BY THE TYPESETTER; .pdf). We provide proofs for propositions and theorems in Section 4 and Appendix D.

#### REFERENCES

- AFSARI, B. (2011). Riemannian  $L^p$  center of mass: Existence, uniqueness and convexity. *Proceedings of the American Mathematical Society* **139** 655–673.
- ALQUIER, P., COTTET, V. and LECUÉ, G. (2019). Estimation bounds and sharp oracle inequalities of regularized procedures with Lipschitz loss functions. *The Annals of Statistics* **47** 2117–2144.
- ARSIGNY, V., FILLARD, P., PENNEC, X. and AYACHE, N. (2006). Log-Euclidean metrics for fast and simple calculus on diffusion tensors. *Magnetic Resonance in Medicine* **56** 411–421.
- ARSIGNY, V., FILLARD, P., PENNEC, X. and AYACHE, N. (2007). Geometric means in a novel vector space structure on symmetric positive-definite matrices. *SIAM Journal of Matrix Analysis and Applications* **29** 328–347.
- BAČÁK, M. (2015). Convergence of nonlinear semigroups under nonpositive curvature. *Transactions of the American Mathematical Society* **367** 3929–3953.
- BERGMANN, R. and WEINMANN, A. (2016). A second order TV-type approach for inpainting and denoising higher dimensional combined cyclic and vector space data. *Journal of Mathematical Imaging and Vision* 55 401–427.
- BERGMANN, R., LAUS, F., STEIDL, G. and WEINMANN, A. (2014). Second Order Differences of Cyclic Data and Applications in Variational Denoising. *SIAM Journal on Imaging Sciences* **7** 2916–2953.
- BHATTACHARYA, R. and PATRANGENARU, V. (2003). Large sample theory of intrisic sample means on manifolds I. *Annals of Statistics* **31** 1–29.
- BILLERA, L. J., HOLMES, S. P. and VOGTMANN, K. (2001). Geometry of the Space of Phylogenetic Trees. *Advances in Applied Mathematics* **27** 733–767.
- BRIDSON, M. R. (1991). Geodesics and curvature in metric simplicial complexes, PhD thesis, Cornell University.
- BRIDSON, M. R. and HÄFLIGER, A. (1999). *Metric Spaces of Non-Positive Curvature*. Springer-Verlag.
- BURAGO, D., BURAGO, Y. and IVANOV, S. (2001). A Course in Metric Geometry. American Mathematical Society, Providence, RI.
- CHAMBOLLE, A., CASELLES, V., NOVAGA, M., CREMERS, D. and POCK, T. (2010). An introduction to total variation for image analysis In: Theoretical Foundations and Numerical Methods for Sparse Recovery, 263–340. Radon Series on Computational and Applied Mathematics vol. 9.
- CHANG, T. (1989). Spherical Regression with Errors in Variables. Annals of Statistics 17 293-306.
- CHINOT, G., LECUÉ, G. and LERASLE, M. (2020). Robust statistical learning with Lipschitz and convex loss functions. *Probability Theory and Related Fields* **176** 897–940.
- CORNEA, E., ZHU, H., KIM, P. and IBRAHIM, J. G. (2017). Regression models on Riemannian symmetric spaces. *Journal of the Royal Statistical Society: Series B (Statistical Methodology)* **79** 463–482.
- DAI, X. and MÜLLER, H.-G. (2018). Principal Component Analysis for functional data on Riemannian manifolds and spheres. *Annals of Statistics* **46** 3334–3361.
- DAVIS, B. C., FLETCHER, P. T., BULLITT, E. and JOSHI, S. (2010). Population shape regression from random design data. *International Journal of Computer Vision* **90** 255–266.
- DESIKAN, R. S., SÉGONNE, F., FISCHL, B., QUINN, B. T., DICKERSON, B. C., BLACKER, D., BUCKNER, R. L., DALE, A. M., MAGUIRE, R. P. and HYMAN, B. T. (2006). An automated labeling system for subdividing the human cerebral cortex on MRI scans into gyral based regions of interest. *NeuroImage* 31 968–980.
- DONOHO, D. and JOHNSTONE, I. (1998). Minimax estimation via wavelet shrinkage. *The Annals of Statistics* **26** 879–921.
- DRYDEN, I. L., KOLOYDENKO, A. and ZHOU, D. (2009). Non-Euclidean statistics for covariance matrices, with applications to diffusion tensor imaging. *The Annals of Applied Statistics* **3** 1102–1123.
- DUBEY, P. and MÜLLER, H.-G. (2020a). Fréchet change-point detection. Annals of Statistics 48 3312–3335.
- DUBEY, P. and MÜLLER, H.-G. (2020b). Functional models for time-varying random objects. *Journal of the Royal Statistical Society B (Discussion Paper)* **82** 275–327.
- ELTZNER, B. and HUCKEMANN, S. F. (2019). A smeary central limit theorem for manifolds with application to high-dimensional spheres. *The Annals of Statistics* **47** 3360–3381.
- ESSEN, D. C. V., SMITH, S. M., BARCH, D. M., BEHRENS, T. E. J., YACOUB, E., UGURBIL, K. and WU-MINN HCP CONSORTIUM (2013). The Wu-Minn Human Connectome Project: An overview. *NeuroImage* **80** 62–79
- FANG, B., GUNTUBOYINA, A., and SEN, B. (2021). Multivariate extensions of isotonic regression and total variation denoising via entire monotonicity and Hardy–Krause variation. *The Annals of Statistics* to appear.
- FARAWAY, J. J. (2014). Regression for non-Euclidean data using distance matrices. *Journal of Applied Statistics* **41** 2342–2357.

- FILLARD, P., ARSIGNY, V., AYACHE, N. and PENNEC, X. (2005). A Riemannian framework for the processing of tensor-valued images In *International Workshop on Deep Structure, Singularities, and Computer Vision* 112–123.
- FISHER, N. I. (1995). Statistical Analysis of Circular Data. Cambridge University Press.
- FLETCHER, P. T. (2013). Geodesic regression and the theory of least squares on Riemannian manifolds. *International Journal of Computer Vision* **105** 171–185.
- FLETCHER, T. and JOSHI, S. (2007). Riemannian Geometry for the Statistical Analysis of Diffusion Tensor Data. Signal Processing 87 250–262.
- FRISTON, K. J. (2011). Functional and effective connectivity: a review. Brain Connectivity 1 13-36.
- GREEN, M. F., HORAN, W. P. and LEE, J. (2015). Social cognition in schizophrenia. Nature Reviews Neuroscience 16 620–631.
- HEIN, M. (2009). Robust nonparametric regression with metric-space valued output. In *Advances in Neural Information Processing Systems* 718–726.
- HINKLE, J., FLETCHER, P. T. and JOSHI, S. (2014). Intrinsic polynomials for regression on Riemannian manifolds. *Journal of Mathematical Imaging and Vision* **50** 32–52.
- HOTZ, T., HUCKEMANN, S., LE, H., MARRON, J. S., MATTINGLY, J. C., MILLER, E., NOLEN, J., OWEN, M., PATRANGENARU, V. and SKWERER, S. (2013). Sticky central limit theorems on open books. *The Annals of Applied Probability* **23** 2238–2258.
- HÜTTER, J.-C. and RIGOLLET, P. (2016). Optimal rates for total variation denoising. In 29th Annual Conference on Learning Theory (V. FELDMAN, A. RAKHLIN and O. SHAMIR, eds.). Proceedings of Machine Learning Research 49 1115–1146. PMLR, Columbia University, New York, New York, USA.
- KIM, S.-J., KOH, K., BOYD, S. and GORINEVSKY, D. (2009). ℓ<sub>1</sub> trend filtering. SIAM Review 51 339–360.
- KLOECKNER, B. (2010). A geometric study of Wasserstein spaces: Euclidean spaces. Ann. Scuola Norm. Sup. Pisa Cl. Sci IX 297–323.
- KOLAR, M. and XING, E. P. (2012). Estimating networks with jumps. *Electronic Journal of Statistics* **6** 2069. LANG, S. (1995). *Differential and Riemannian Manifolds*. Springer, New York.
- LEDOUX, M. and TALAGRAND, M. (2011). Probability in Banach spaces. Isoperimetry and processes., reprint of the 1991 edition ed. Classics in Mathematics. Springer-Verlag, Berlin.
- LELLMANN, J., STREKALOVSKIY, E., KOETTER, S. and CREMERS, D. (2013). Total variation regularization for functions with values in a manifold. In 2013 IEEE International Conference on Computer Vision 2944–2951. IEEE
- LIN, Z. (2019). Riemannian Geometry of Symmetric Positive Definite Matrices via Cholesky Decomposition. SIAM Journal on Matrix Analysis and Applications 40 1353–1370.
- LIN, Z. and MÜLLER, H.-G. (2021). Supplement to "Total Variation Regularized Fréchet Regression for Metric-Space Valued Data".
- MAMMEN, E. and VAN DE GEER, S. (1997). Locally adaptive regression splines. *Annals of Statistics* **25** 387–413.
- MOAKHER, M. (2005). A differential geometry approach to the geometric mean of symmetric positive-definite matrices. *SIAM Journal on Matrix Analysis and Applications* **26** 735–747.
- ORTELLI, F. and VAN DE GEER, S. (2018). On the total variation regularized estimator over a class of tree graphs. Electronic Journal of Statistics 12 4517–4570.
- OWEN, M. and PROVAN, J. S. (2011). A Fast Algorithm for Computing Geodesic Distances in Tree Space. *IEEE/ACM Transactions on Computational Biology and Bioinformatics* 8 2–13.
- PATRANGENARU, V. and ELLINGSON, L. (2015). Nonparametric Statistics on Manifolds and Their Applications to Object Data Analysis. CRC Press.
- PELLETIER, B. (2006). Non-parametric regression estimation on closed Riemannian manifolds. *Journal of Non-parametric Statistics* **18** 57–67.
- PENNEC, X. (2018). Barycentric subspace analysis on manifolds. Annals of Statistics 46 2711–2746.
- PENNEC, X., FILLARD, P. and AYACHE, N. (2006). A Riemannian framework for tensor computing. *International Journal of Computer Vision* **66** 41–66.
- PETERSEN, A. and MÜLLER, H.-G. (2016). Fréchet integration and adaptive metric selection for interpretable covariances of multivariate functional data. *Biometrika* **103** 103–120.
- PETERSEN, A. and MÜLLER, H.-G. (2019). Fréchet regression for random objects with Euclidean predictors. *The Annals of Statistics* **47** 691–719.
- PETRUNIN, A. and TUSCHMANN, W. (1999). Diffeomorphism finiteness, positive pinching, and second homotopy. *Geometric and Functional Analysis* **9** 736–774.
- RATHI, Y., TANNENBAUM, A. and MICHAILOVICH, O. (2007). Segmenting images on the tensor manifold. In 2007 IEEE Conference on Computer Vision and Pattern Recognition 1–8. IEEE.
- RUDIN, L. I., OSHER, S. and FATEMI, E. (1992). Nonlinear total variation based noise removal algorithms. *Physica D: Nonlinear Phenomena* **60** 259–268.

- SACKS, J. and YLVISAKER, D. (1970). Designs for regression problems with correlated errors III. The Annals of Mathematical Statistics 41 2057–2074.
- SADHANALA, V., WANG, Y.-X. and TIBSHIRANI, R. J. (2016). Total variation classes beyond 1d: minimax rates, and the limitations of linear smoothers. In *Neural Information Processing Systems* 3521–3529.
- SHI, X., STYNER, M., LIEBERMAN, J., IBRAHIM, J. G., LIN, W. and ZHU, H. (2009). Intrinsic regression models for manifold-valued data. In *Medical Image Computing and Computer-Assisted Intervention MICCAI* 12 192–199.
- STEINKE, F., HEIN, M. and SCHÖLKOPF, B. (2010). Nonparametric regression between general Riemannian manifolds. SIAM Journal on Imaging Sciences 3 527–563.
- STRONG, D. and CHAN, T. (2003). Edge-preserving and scale-dependent properties of total variation regularization. *Inverse Problems* **19** S165.
- STURM, K.-T. (2003). Probability measures on metric spaces of nonpositive curvature. In *Heat kernels and analysis on manifolds, graphs, and metric spaces (Paris, 2002), vol. 338 of Contemporary Mathematics* 357–390. American Mathematical Society, Providence, RI.
- TIBSHIRANI, R. J. (2014). Adaptive piecewise polynomial estimation via trend filtering. *The Annals of Statistics* **42** 285–323.
- TIBSHIRANI, R., SAUNDERS, M., ROSSET, S., ZHU, J. and KNIGHT, K. (2005). Sparsity and smoothness via the fused lasso. *Journal of the Royal Statistical Society: Series B (Statistical Methodology)* **67** 91–108.
- VAN DE GEER, S. (1990). Estimating a regression function. Annals of Statistics 18 907–924.
- VAN DE GEER, S. (2001). Least squares estimation with complexity penalties. *Mathematical Methods of Statistics* **10** 355–374.
- WANG, X., ZHU, H. and ADNI (2017). Generalized scalar-on-image regression models via total variation. *Journal of the American Statistical Association* **112** 1156–1168.
- WANG, Y.-X., SHARPNACK, J., SMOLA, A. J. and TIBSHIRANI, R. J. (2016). Trend filtering on graphs. *Journal of Machine Learning Research* 17 1–41.
- WEINMANN, A., DEMARET, L. and STORATH, M. (2014). Total variation regularization for manifold-valued data. SIAM Journal on Imaging Sciences 7 2226–2257.
- Yuan, Y., Zhu, H., Lin, W. and Marron, J. S. (2012). Local polynomial regression for symmetric positive definite matrices. *Journal of Royal Statistical Society, Series B* **74** 697–719.
- ZHOU, D., DRYDEN, I. L., KOLOYDENKO, A. A., AUDENAERT, K. M. and BAI, L. (2016). Regularisation, interpolation and visualisation of diffusion tensor images using non-Euclidean statistics. *Journal of Applied Statistics* 43 943–978.
- ZHU, H., FAN, J. and KONG, L. (2014). Spatially varying coefficient model for neuroimaging data with jump discontinuities. *Journal of the American Statistical Association* 109 1084–1098.

# SUPPLEMENT TO "TOTAL VARIATION REGULARIZED FRÉCHET REGRESSION FOR METRIC-SPACE VALUED DATA"

By Zhenhua Lin<sup>1,\*</sup> and Hans-Georg Müller<sup>2,†</sup>

<sup>1</sup>Department of Statistics and Applied Probability, National University of Singapore, linz@nus.edu.sg

### S.1. Proof of Proposition 2.

PROOF OF PROPOSITION 2. In what follows, terms  $O_P(\cdot)$  are uniform over the family  $\mathscr{F}_n$ , i.e., by  $X_n = O_P(a_n)$  we mean

$$\lim_{D\to\infty}\limsup_{n\to\infty}\sup_{F\in\mathscr{F}_n}\mathbb{P}_F\{|X_n|>Da_n\}=0.$$

With the same argument as in the proof of Lemma S.5, we have

(S.1) 
$$0 \ge d_n^2(\hat{\mu}, \mu) - \frac{2}{n} \sum_{i=1}^n d(\mu(t_i), \hat{\mu}(t_i)) d(\mu(t_i), Y_i) \cos \angle_{\mu(t_i)}(Y_i, \hat{\mu}(t_i)) + \lambda \{ \text{TV}(\hat{\mu}) - \text{TV}(\mu) \},$$

and

$$|V_i(\gamma) - \mathbb{E}V_i(\gamma) - \{V_i(h) - \mathbb{E}V_i(h)\}| \le C_1 M_i d(\gamma_i, h_i),$$

where  $V_i, M_i, \gamma$  and h are defined in the proof of Lemma S.5. Let  $\tilde{\gamma}_{\theta}$  and  $Z_n$  be defined as in the proof of Lemma S.5. If we set  $\theta = C/\{\text{TV}(\gamma) + C\}$ , then  $\text{TV}(\tilde{\gamma}_{\theta}) \leq 2C$  and therefore  $\tilde{\gamma}_{\theta} \in \mathcal{G}_{\mathcal{M}}(2C)$ . In addition, if the center of  $\gamma$  is in  $\bar{B}_{\eta}(C)$ , where  $\eta$  is the center of  $\mu$  and  $\bar{B}_{\eta}(C)$  denotes the closed ball centered at  $\eta$  with radius C, then the center of  $\tilde{\gamma}_{\theta}$  is in  $\bar{B}_{\eta}(11C)$  and further the image of  $\tilde{\gamma}_{\theta}$  is encompassed by  $\bar{B}_{\eta}(15C)$  by utilizing Lemma S.4 and the fact that  $\text{TV}(\tilde{\gamma}_{\theta}) \leq 2C$  and  $0 \leq \theta \leq 1$ . Now using  $\tilde{\gamma} \in \mathcal{G}_{\mathcal{M}}^{15C}(2C) \subset \mathcal{G}_{\mathcal{M}}^{15C}(15C)$  in conjunction with (H2) and Lemma 3.5 of van de Geer (1990), we may conclude that  $\sqrt{n}Z_n(\tilde{\gamma}_{\theta})/d_n(\tilde{\gamma}_{\theta},\mu)^{1/2} = O_P(1)$  for all  $\tilde{\gamma}_{\theta}$  such that the center of  $\gamma$  is contained in  $\bar{B}_{\eta}(C)$ . As  $Z_n(\tilde{\gamma}_{\theta}) = \theta Z_n(\gamma)$ , we further have

$$Z_n(\gamma) = n^{-1/2} \theta^{-1/2} d_n^{1/2}(\gamma, \mu) O_P(1) = d_n^{1/2}(\gamma, \mu) (C + \text{TV}(\gamma))^{1/2} O_P(n^{-1/2}).$$

By Lemma S.6, the center of  $\hat{\mu}$  falls into  $\bar{B}_{\eta}(C)$  with probability tending to one. Therefore we can take  $\gamma = \hat{\mu}$  in the above, and conclude that

(S.2) 
$$Z_n(\hat{\mu}) = \{d_n(\hat{\mu}, \mu)\}^{1/2} (C + \hat{\omega})^{1/2} O_P(n^{-1/2}),$$

where  $\hat{\omega} = TV(\hat{\mu})$ , or equivalently,

$$\frac{1}{n} \sum_{i=1}^{n} d(\hat{\mu}(t_i), \mu(t_i)) d(\mu(t_i), Y_i) \cos \angle_{\mu(t_i)} (\hat{\mu}(t_i), Y_i) - \frac{1}{n} \sum_{i=1}^{n} U_i(\hat{\mu})$$

$$= \{d_n(\hat{\mu}, \mu)\}^{1/2} (C + \hat{\omega})^{1/2} O_P(n^{-1/2}),$$

<sup>&</sup>lt;sup>2</sup>Department of Statistics, University of California, Davis, hgmueller@ucdavis.edu

arXiv: arXiv:1904.09647

<sup>\*</sup>Research supported by Startup Grant R-155-000-217-133.

<sup>&</sup>lt;sup>†</sup>Research supported by NSF Grant DMS-1712864.

where  $U_i(\hat{\mu}) \le 0$  is defined in the proof of Lemma S.5. Together with (S.1) and  $TV(\mu) \le C$ , we have

(S.3) 
$$d_n^2(\hat{\mu}, \mu) \le \{d_n(\hat{\mu}, \mu)\}^{1/2} (C + \hat{\omega})^{1/2} O_P(n^{-1/2}) + \lambda \{C - \hat{\omega}\}.$$

Below we address the cases  $\hat{\omega} > 2C$  and  $\hat{\omega} \le 2C$  separately.

Case I:  $\hat{\omega} > 2C$ . From (S.3), we find  $0 \le \{d_n(\hat{\mu}, \mu)\}^{1/2}(2\hat{\omega})^{1/2}O_P(n^{-1/2}) - \lambda\hat{\omega}/2$ , from which we further deduce that  $\hat{\omega} \le d_n(\hat{\mu}, \mu)\lambda^{-2}O_P(n^{-1})$ . Combining with (S.3), this implies that  $d_n^2(\hat{\mu}, \mu) \le d_n(\hat{\mu}, \mu)\lambda^{-1}O_P(n^{-1})$ . The choice of  $\lambda$  then implies that  $d_n(\hat{\mu}, \mu) = O_P(n^{-1/3})$ .

Case II:  $\hat{\omega} \leq 2C$ . We have  $d_n^2(\hat{\mu}, \mu) \leq \{d_n(\hat{\mu}, \mu)\}^{1/2} O_P(n^{-1/2}) + O(\lambda)$  from (S.3). Either  $\{d_n(\hat{\mu}, \mu)\}^{1/2} O_P(n^{-1/2})$  dominates  $O(\lambda)$ , in which case we have  $d_n^2(\hat{\mu}, \mu) \leq \{d_n(\hat{\mu}, \mu)\}^{1/2} O_P(n^{-1/2})$ , which then is equivalent to  $d_n^2(\hat{\mu}, \mu) = O_P(n^{-1/3})$ , or  $O(\lambda)$  dominates  $\{d_n(\hat{\mu}, \mu)\}^{1/2} O_P(n^{-1/2})$ , in which case we have  $d_n(\hat{\mu}, \mu) = O_P(\lambda^{1/2}) = O_P(n^{-1/3})$ .

#### S.2. Proof of Theorem 3.

PROOF OF THEOREM 3. By Lemma S.7 the Fréchet mean  $\mu(t_i)$  of  $Y_i$  exists and is unique. Also, by (A2c) we obtain the following inequality that is analogous to (S.1),

$$0 \ge C_3 d_n^2(\hat{\mu}, \mu) - \frac{2}{n} \sum_{i=1}^n d(\mu(t_i), \hat{\mu}(t_i)) d(\mu(t_i), Y_i) \cos \angle_{\mu(t_i)}(Y_i, \hat{\mu}(t_i))$$
$$+ \lambda \{ \text{TV}(\hat{\mu}) - \text{TV}(\mu) \}.$$

The assumed upper bound  $\kappa$  on curvature implies that  $\mathcal{M}$  is also a CAT( $\kappa$ ) space. Then, by the CAT( $\kappa$ ) inequality (Defintion 1.1 of Chapter II.1, Bridson and Häfliger, 1999) and Lemma S.2, one can establish the following inequality in analogy to (S.10),

$$d(\tilde{\gamma}_{\theta}(s), \tilde{\gamma}_{\theta}(t)) \leq c_1 \theta d(\gamma(s), \gamma(t)) + c_1 (1 - \theta) d(\mu(s), \mu(t)),$$

for some universal constant  $c_1 > 0$ , where  $s, t, \theta, \gamma$  and  $\tilde{\gamma}_{\theta}$  are defined as in the proofs of Proposition 2 and Lemma S.5.

By Lemma S.7,  $\mathbb{E}\{d(\mu(t_i), Y_i)\cos \angle_{\mu(t_i)}(Y_i, q)\} \le 0$  for all  $q \in C$ , which is analogous to (c) of Proposition 2. By assumption  $\operatorname{diam}(\mathcal{M}) \le R$  and thus Equation (7) of van de Geer (1990) is automatically satisfied. The proof is then completed by arguments that are similar to those given in the proofs of Proposition 2 and Lemma S.5, and hence is omitted.

### S.3. Proofs of Propositions 3 and 4.

PROOF OF PROPOSITION 3. Let  $\{x_1,\ldots,x_J\}$  be a maximal  $\delta/2$ -packing of  $\mathcal{X}$ , i.e., J is the largest integer such that  $d(x_j,x_k)>\delta/2$  for all  $1\leq j\neq k\leq J$ . For any  $x\in\mathcal{X}$ , we then have  $d(x,x_j)\leq\delta/2$  for some j; otherwise,  $\{x,x_1,\ldots,x_J\}$  will form a  $\delta/2$ -packing with J+1 elements, which contradicts with the maximality of J. Thus the sets  $\{x\in\mathcal{X}:d(x,x_j)\leq\delta/2\}$  for  $j=1,\ldots,J$  form a  $\delta/2$ -covering of  $\mathcal{X}$ . Note that  $J=M(\delta/2,\mathcal{X},d)\leq N(\delta/4,\mathcal{X},d)\leq \exp\{K(4R/\delta)^{\alpha}\}$  by the entropy assumption on  $\mathcal{X}$ , where the notation  $M(\delta,\mathcal{X},d)$  denotes the packing number of  $\mathcal{X}$ , i.e., the largest number of points that can be packed into  $\mathcal{X}$  such that the distance between any two of the points is larger than  $\delta$ .

Let  $m_{\delta} = \lceil 2L(b-a)/\delta \rceil$  be the smallest positive integer that is not smaller than  $2L(b-a)/\delta$  and set  $A_j = \lceil a + (b-a)(j-1)/m_{\delta}, a + (b-a)j/m_{\delta} \rceil$  for  $j = 1, \ldots, m_{\delta} - 1$ ,  $A_{m_{\delta}} = \lceil a + (b-a)(m_{\delta} - 1)/m_{\delta}, b \rceil$  and  $a_j = a + (b-a)(2j-1)/(2m_{\delta})$ . Now, for each  $f \in \mathcal{B}(L)$ , define  $\pi_f$  such that  $\pi_f(t) = x_k$  for all  $t \in A_j$ , where k is the smallest index such that  $x_k$  satisfies

 $d(x_k, f(a_j)) \le \delta/2$ . For each  $t_i$ , there exists a  $b_i \in \{a_1, \dots, a_{m_\delta}\}$  such that  $|t_i - b_i| \le \delta/(2L)$  and  $t_i, b_i \in A_j$  for some j. We claim that the set  $\mathscr{L} = \{\pi_f : f \in \mathscr{B}(L)\}$  is a  $\delta$ -covering of  $\mathscr{B}(L)$ , by observing

$$d_{n}(f, \pi_{f}) \leq \left\{ \frac{1}{n} \sum_{i=1}^{n} d^{2}(f(t_{i}), f(b_{i})) \right\}^{1/2} + \left\{ \frac{1}{n} \sum_{i=1}^{n} d^{2}(f(b_{i}), \pi_{f}(b_{i})) \right\}^{1/2}$$

$$+ \left\{ \frac{1}{n} \sum_{i=1}^{n} d(\pi_{f}(b_{i}), \pi_{f}(t_{i})) \right\}^{1/2}$$

$$\leq \left\{ \frac{1}{n} \sum_{i=1}^{n} L^{2} |t_{i} - b_{i}|^{2} \right\}^{1/2} + \left\{ \frac{1}{n} \sum_{i=1}^{n} \frac{\delta^{2}}{2^{2}} \right\}^{1/2} \leq \frac{\delta}{2} + \frac{\delta}{2} = \delta.$$

Now we count the number of elements in  $\mathcal{L}$ . First, we observe that

$$d(\pi_{f}(a_{j}), \pi_{f}(a_{j+1}))$$

$$\leq d(\pi_{f}(a_{j}), f(a_{j})) + d(f(a_{j}), f(a_{j+1})) + d(f(a_{j+1}), \pi_{f}(a_{j+1}))$$

$$\leq \frac{\delta}{2} + \frac{\delta}{2} + \frac{\delta}{2} = \frac{3\delta}{2}.$$

Since  $\pi_f(a_{j+1})$  takes values in  $\{x_1,\ldots,x_J\}$  and  $d(x_k,x_\ell) > \delta/2$  for  $k \neq \ell$ ,  $\pi_f(a_{j+1})$  can only take at most  $c_3 \coloneqq \sup_{x \in \mathcal{X}} M(\delta/2, B_x(3\delta/2), d)$  possible values once  $\pi_f(a_j)$  is given. Using  $M(\delta/2, B_x(3\delta/2), d) \le N(\delta/4, B_x(3\delta/2), d)$  and by the entropy assumption on  $\mathcal{X}$ , we deduce that

$$\sup_{x \in \mathcal{X}} N(\delta/4, B_x(3\delta/2), d) = \sup_{x \in \mathcal{X}} N((1/6)(3\delta/2), B_x(3\delta/2), d) \le \exp\{6^{\alpha}K\}.$$

This implies that  $c_3 \leq \exp\{6^{\alpha}K\}$ . Then, the cardinality of  $\mathscr L$  is at most  $Jc_3^{m_{\delta}}$ , and  $\log N(\delta,\mathscr B,d_n) \leq m_{\delta}\log c_3 + \log J \leq 6^{\alpha}K\{2L(b-a)/\delta+1\} + K(4R/\delta)^{\alpha}$ .

PROOF OF PROPOSITION 4. As  $\Omega$  is uniquely geodesic, the Riemannian logarithmic map  $\operatorname{Log}_p y$ , which is the inverse of the corresponding Riemannian exponential map, is defined for all  $y \in \Omega$ . Define  $\phi(y) = \operatorname{Log}_p y$  and represent each  $\operatorname{Log}_p y = \sum_{j=1}^k a_j(y)b_j$ , where  $b_1, \ldots, b_k$  form an orthonormal basis of the tangent space at p, and  $\mathbf{a}(y) \coloneqq (a_1(y), \ldots, a_k(y))$  is the coefficient vector of  $\operatorname{Log}_p y$ . In this way, y is identified with its coefficient vector  $\mathbf{a}(y) \in \mathbb{R}^k$ . In addition, any  $\gamma \in \mathcal{B}$  may be viewed as a  $\mathbb{R}^k$ -valued function, i.e.,  $\check{\gamma}(t) \coloneqq (\check{\gamma}_1(t), \ldots, \check{\gamma}_k(t)) \coloneqq \mathbf{a}(\phi(\gamma(t)))$ . Write  $\Phi(\gamma) = \check{\gamma}$ .

By Lemma 4 of Sun, Flammarion and Fazel (2019),

$$(1+c_2(\kappa)R^2)^{-1}d(x,y) \le \|\phi(x)-\phi(y)\|_p \le (1+c_3(\kappa)R^2)d(x,y),$$

where  $\|\cdot\|_p$  denotes the norm induced by  $\langle\cdot,\cdot\rangle_p$  on  $T_p\mathcal{M}$  and  $c_2(\kappa),c_3(\kappa)$  are constants depending on  $\kappa$ . To simplify notation, write  $A_2=1+c_2(\kappa)R^2$ . Then the above inequalities imply that  $\mathrm{TV}(\gamma) \leq A_2\mathrm{TV}(\check{\gamma})$ . In addition, the pre-image of an  $(A_2^{-1}\delta)$ -covering for  $\mathscr{G}_{\mathbb{R}^k}^{D_1}(D_2A_2)$  under the map  $\Phi$  can be transformed into a  $\delta$ -covering of  $\mathscr{B}$ , since  $d_n(\gamma,f) \leq A_2\check{d}_n(\check{\gamma},\check{f})$ , where  $\check{d}_n(\check{\gamma},\check{f}) \coloneqq \sqrt{n^{-1}\sum_{i=1}^n \|\check{\gamma}(t_i) - \check{f}(t_i)\|_2^2}$ . Therefore,

$$N(\delta, \mathcal{B}, d_n) \leq N(A_2^{-1}\delta, \mathcal{G}_{\mathbb{R}^k}^{D_1}(A_2D_2), \check{d}_n).$$

It remains to bound  $N(A_2^{-1}\delta, \mathcal{G}_{\mathbb{R}^k}^{D_1}(A_2D_2), \check{d}_n)$ .

Due to  $\max_{1 \leq j \leq k} \check{d}_n(\check{\gamma}_j, \check{f}_j) \leq \check{d}_n(\check{\gamma}, \check{f}) \leq \sqrt{k} \max_{1 \leq j \leq k} \check{d}_n(\check{\gamma}_j, \check{f}_j)$  and  $\max_{1 \leq j \leq k} \mathrm{TV}(\check{\gamma}_j) \leq \mathrm{TV}(\check{\gamma}) \leq k \max_{1 \leq j \leq k} \mathrm{TV}(\check{\gamma}_j)$ , if  $\mathcal{A}$  is a  $(k^{-1/2}\delta)$ -covering of  $\mathscr{G}_{\mathbb{R}}^{D_1}(A_2D_2)$ , then  $\mathcal{A}^k := 0$ 

 $\{\prod_{j=1}^k E_j : E_j \in \mathcal{A}\}\$  can be transformed into a  $\delta$ -covering of the space  $\prod_{j=1}^k \mathscr{G}^{D_1}_{\mathbb{R}}(A_2D_2) \supset \mathscr{G}^{D_1}_{\mathbb{R}^k}(A_2D_2)$ . This shows that

$$N(A_2^{-1}\delta, \mathcal{G}_{\mathbb{R}^k}^{D_1}(A_2D_2), \check{d}_n) \leq \{N(k^{-1/2}A_2^{-1}\delta, \mathcal{G}_{\mathbb{R}}^{D_1}(A_2D_2), \check{d}_n)\}^k.$$

As in Section 5 of Mammen (1991), it can be shown that for some absolute constant  $c_0$  and for all  $D_1$ , D and  $\delta$ ,

$$\log N(\delta, \mathcal{G}_{\mathbb{D}}^{D_1}(D), \check{d}_n) \leq c_0 D \delta^{-1} + \log(D_1 \delta^{-1}).$$

This implies that

$$\log N(\delta, \mathcal{B}, d_n) \leq \log N(A_2^{-1}\delta, \mathcal{G}_{\mathbb{R}^k}^{D_1}(A_2D_2), \check{d}_n)$$

$$\leq k \log N(k^{-1/2}A_2^{-1}\delta, \mathcal{G}_{\mathbb{R}}^{D_1}(A_2D_2), \check{d}_n)$$

$$\leq k \{c_0k^{1/2}A_2^2D_2\delta^{-1} + \log(D_1A_2k^{1/2}\delta^{-1})\},$$

which completes the proof.

### S.4. Technical Lemmas.

LEMMA S.1. For a Hadamard space  $\mathcal{M}$ , for all  $p, q, r, u \in \mathcal{M}$ ,

$$|d(p,q)\cos \angle_p(u,q) - d(p,r)\cos \angle_p(u,r)| \le 5d(q,r).$$

PROOF. If 
$$d(q,r) > d(p,q)/2$$
, then

$$|d(p,q)\cos \angle_{p}(u,q) - d(p,r)\cos \angle_{p}(u,r)|$$

$$\leq d(p,q)|\cos \angle_{p}(u,q)| + d(p,r)|\cos \angle_{p}(u,r)|$$

$$\leq d(p,q) + d(p,r) \leq d(p,q) + d(p,q) + d(q,r)$$

$$\leq 5d(q,r).$$

Now consider the case  $d(q,r) \le d(p,q)/2$ . We first observe that

$$|d(p,q)\cos \angle_{p}(u,q) - d(p,r)\cos \angle_{p}(u,r)|$$

$$\leq |d(p,q)\cos \angle_{p}(u,q) - d(p,q)\cos \angle_{p}(u,r)|$$

$$+ |d(p,q)\cos \angle_{p}(u,r) - d(p,r)\cos \angle_{p}(u,r)|,$$

where the second term is bounded by

(S.6) 
$$|d(p,q)\cos \angle_p(u,r) - d(p,r)\cos \angle_p(u,r)| \le |d(p,q) - d(p,r)| \le d(q,r).$$

For the first term,

(S.4)

$$|d(p,q)\cos \angle_p(u,q) - d(p,q)\cos \angle_p(u,r)|$$

$$= d(p,q)|\cos \angle_p(u,q) - \cos \angle_p(u,r)|$$

$$\leq d(p,q)|\angle_p(u,q) - \angle_p(u,r)|$$

$$\leq d(p,q)\angle_pqr,$$

where the first inequality is due to the Lipschitz continuity of  $\cos$  and the last inequality is due to the fact that the (Alexandrov) angle  $\angle_p$  induces a pseudo-metric on the space of geodesics leaving p and thus satisfies the triangle inequality. According to Theorem 3.2

of Holopainen (2009),  $\angle_p(q,r) \le \bar{\angle}_p(q,r) = \angle_{\bar{p}}(\bar{q},\bar{r})$ , where  $\triangle(\bar{p},\bar{q},\bar{r})$  is the comparison triangle of  $\triangle(p,q,r)$  in  $\mathbb{R}^2$ . Since  $d(\bar{q},\bar{r}) = d(q,r) \le d(p,q)/2 = d(\bar{p},\bar{q})/2$ , we have  $0 \le \angle_{\bar{p}}(\bar{q},\bar{r}) \le \pi/6$ , and further  $\sin \angle_{\bar{p}}(\bar{q},\bar{r}) \le d(\bar{q},\bar{r})/d(\bar{p},\bar{q}) \le 1/2$ . The monotonicity of arcsin and the Taylor expansion of arcsin at 0 then imply that

$$\angle_{\bar{p}}(\bar{q},\bar{r}) \leq \arcsin\{d(\bar{q},\bar{r})/d(\bar{p},\bar{q})\} = \frac{1}{\sqrt{1-\theta^2}} \frac{d(\bar{q},\bar{r})}{d(\bar{p},\bar{q})},$$

where  $\theta \in [0, d(\bar{q}, \bar{r})/d(\bar{p}, \bar{q})] \subset [0, 1/2]$ . Thus,

$$d(p,q) \angle_{p}(q,r) \le d(\bar{p},\bar{q}) \angle_{\bar{p}}(\bar{q},\bar{r}) \le \frac{1}{\sqrt{1-\frac{1}{4}}} d(\bar{p},\bar{q}) \frac{d(\bar{q},\bar{r})}{d(\bar{p},\bar{q})}$$
$$= \frac{2}{\sqrt{3}} d(\bar{q},\bar{r}) = \frac{2}{\sqrt{3}} d(q,r).$$

This combined with (S.4)–(S.6) completes the proof.

LEMMA S.2. For  $\kappa > 0$  and any  $R \in (0, D_{\kappa}/2)$  with  $D_{\kappa} = \pi/\sqrt{\kappa}$ , there exists c > 0 such that for all  $p, q, r \in B_p(R) = \{x \in M_{\kappa}^2 : d(p, x) < R\}$ , one has  $\bar{d}_{\kappa}(\llbracket p, q \rrbracket_{\theta}, \llbracket p, r \rrbracket_{\theta}) \le c\theta \bar{d}_{\kappa}(q, r)$  for all  $0 \le \theta \le 1$ .

PROOF. It is sufficient to prove the lemma for  $\theta \in (0,1]$ . By the definition of  $D_{\kappa}$ , we have  $R < \pi/(2\sqrt{\kappa})$ , or equivalently,  $\sqrt{\kappa}R < \pi/2$ . Let  $c = 1/\cos(\sqrt{\kappa}R) \in [1, \infty)$ . We first claim that

(S.7) 
$$\theta^{-1}\sin(x) \le c\sin(x/\theta)$$

for  $\theta \in (0,1]$  and  $x \in [0, \theta \sqrt{\kappa} R)$ . This is implied by  $c\cos(x/\theta) \ge c\cos(\sqrt{\kappa} R) = 1$ , since  $(\theta^{-1}\sin(x))' = \theta^{-1}\cos(x) \le \theta^{-1} = c\theta^{-1}\cos(\sqrt{\kappa} R) \le c\theta^{-1}\cos(x/\theta) = (c\sin(x/\theta))'$  and  $\theta^{-1}\sin(0) = c\sin(0/\theta) = 0$ .

Let  $\eta$  be the geodesic connecting q and r. Using polar coordinates at p, we can write  $\eta(s) = (\phi(s), \varphi(s))$  indexed by an interval [0,a] with  $a \ge 0$ . As the curve  $\chi(s) = (\theta\phi(s), \varphi(s))$  for  $s \in [0,a]$  connects  $[\![p,q]\!]_\theta$  and  $[\![p,r]\!]_\theta$ , the distance  $\bar{d}_\kappa([\![p,q]\!]_\theta,[\![p,r]\!]_\theta)$  is bounded by the length of  $\chi$ . Note that  $\phi(s) < R$  and  $\theta\phi(s) < R$ , and thus  $\sqrt{\kappa}\phi(s) < \sqrt{\kappa}R$  and  $\theta\sqrt{\kappa}\phi(s) < \sqrt{\kappa}R$ 

$$\begin{split} \bar{d}_{\kappa}(\llbracket p,q \rrbracket_{\theta},\llbracket p,r \rrbracket_{\theta}) &\leq |\chi| = \int_{0}^{a} |\dot{\chi}|(s) \mathrm{d}s \\ &= \int_{0}^{a} \sqrt{\theta^{2} \{\phi'(s)\}^{2} + \kappa^{-1} \sin^{2}(\theta \sqrt{\kappa} \phi(s)) \{\varphi'(s)\}^{2}} \mathrm{d}s \\ &= \theta \int_{0}^{a} \sqrt{\{\phi'(s)\}^{2} + \kappa^{-1} \theta^{-2} \sin^{2}(\theta \sqrt{\kappa} \phi(s)) \{\varphi'(s)\}^{2}} \mathrm{d}s \\ &\leq \theta \int_{0}^{a} \sqrt{c^{2} \{\phi'(s)\}^{2} + \kappa^{-1} c^{2} \sin^{2}(\sqrt{\kappa} \phi(s)) \{\varphi'(s)\}^{2}} \mathrm{d}s \\ &\leq c \theta \bar{d}_{\kappa}(q,r), \end{split}$$

where the second inequality is due to  $c \ge 1$  and (S.7) with  $x = \theta \sqrt{\kappa} \phi(s) < \theta \sqrt{\kappa} R$ .

LEMMA S.3. Assume the conditions of Proposition 2. For the center  $\eta$  of  $\mu$ , we have  $\max_{1 \le i \le n} d(\eta, \hat{\mu}(t_i)) = O_P(\log n)$  uniformly over  $\mathscr{F}_n$ . Consequently,  $d(\hat{\eta}, \eta) = O_P(\log n)$  for the center  $\hat{\eta}$  of  $\hat{\mu}$ .

PROOF. The center of a function is as defined in Appendix B. First, the assumption that  $\mathrm{TV}(\mu) \leq C$  implies that  $\mu$  is bounded, in the sense that the image of  $\mu$  is encompassed by a ball of radius at most C. Combined with the sub-Gaussianity assumption (H1), which implies  $\max_{1\leq i\leq n}d(\mu(t_i),Y_i)=O_P(\log n)$ , this suggests  $\max_{1\leq i\leq n}d(\eta,Y_i)=O_P(\log n)$ . Therefore, if R>0 is the smallest number such that  $\{Y_1,\ldots,Y_n\}\subset \bar{B}_\eta(R)$ , then  $R=O_P(\log n)$ , where  $\bar{B}_\eta(R)$  denotes the closed ball centered at  $\eta$  and with radius R. Below we show that  $\max_{1\leq i\leq n}d(\eta,\hat{\mu}(t_i))\leq R$  and thus establish the lemma.

The argument is by contradiction. Assume  $A = \{i : d(\hat{\mu}(t_i), \eta) = \max_{p \in \mathcal{I}_n} d(p, \eta)\} \neq \emptyset$  but  $\{\hat{\mu}(t_i) : i \in A\} \cap \bar{B}_{\eta}(R) = \emptyset$ , where  $\mathcal{I}_n = \{\hat{\mu}(t_i) : 1 \le i \le n\}$ . Let  $A_0$  be a nonempty subset of A such that the numbers in  $A_0$  are consecutive, and  $A_0$  is maximal in the sense that both  $-1 + \min A_0$  and  $1 + \max A_0$  are not in A. We define a new estimate  $\tilde{\mu}$  by initially setting  $\tilde{\mu}(t_i) = [\![\eta, \hat{\mu}(t_i)]\!]_{\theta_i}$  with  $\theta_i = R/d(\eta, \hat{\mu}(t_i)) \in (0, 1)$  for all  $i \in A_0$ .

First, observe  $\mathrm{MSE}(\tilde{\mu}) < \mathrm{MSE}(\hat{\mu})$ , where  $\mathrm{MSE}(\gamma) = n^{-1} \sum_{i=1}^n d^2(\gamma(t_i), Y_i)$  for a  $\mathcal{M}$ -valued function  $\gamma$ . To see this, fix  $i \in A_0$ . By assumption,  $d(\eta, \hat{\mu}(t_i)) > R \ge d(Y_i, \eta)$ . Let  $\bar{\Delta}$  be the comparison triangle of  $\Delta(\eta, Y_i, \hat{\mu}(t_i))$  in  $\mathbb{R}^2$  and  $\bar{z}$  the comparison point of  $\tilde{\mu}(t_i)$ . Then, by the CAT(0) inequality,  $d(Y_i, \tilde{\mu}(t_i)) \le d(\bar{z}, \bar{Y}_i) < d(Y_i, \hat{\mu}(t_i))$ , since the angle at  $\bar{z}$  in the comparison triangle  $\bar{\Delta}(z, \eta, Y_i)$  is less than  $\pi/2$ , and hence the angle at  $\bar{z}$  in the triangle  $\bar{\Delta}(Y_i, \hat{\mu}(t_i), \tilde{\mu}(t_i))$  is larger than  $\pi/2$ .

Second, we observe that  $\mathrm{TV}(\tilde{\mu}) < \mathrm{TV}(\hat{\mu})$ . To see this, suppose that  $A_0 = \{i+1,\ldots,i+k\}$ . Applying the same argument as above shows that  $d(\tilde{\mu}(t_i),\tilde{\mu}(t_{i+1})) < d(\hat{\mu}(t_i),\hat{\mu}(t_{i+1}))$  (if  $i \geq 1$ ) and  $d(\tilde{\mu}(t_{i+k}),\tilde{\mu}(t_{i+k+1})) < d(\hat{\mu}(t_i),\hat{\mu}(t_{i+1}))$  (if i+k < n). In addition, the fact that  $\theta_j < 1$  for  $j \in A_0$  and the convexity imply that  $d(\tilde{\mu}(t_j),\tilde{\mu}(t_{j+1})) < d(\hat{\mu}(t_j),\hat{\mu}(t_{j+1}))$  for  $j = i+1,\ldots,i+k-1$  (if k > 1).

The above two observations together imply that  $L_{\lambda}(\hat{\mu}) < L_{\lambda}(\hat{\mu})$ , a contradiction with the minimality of  $\hat{\mu}$ . An argument similar to the above then leads to  $d(\eta, \hat{\eta}) \le R$  and thus  $d(\hat{\eta}, \eta) = O_P(\log n)$ .

LEMMA S.4. For functions f and  $\gamma$  defined on  $\mathcal{T}$  that take values in a Hadamard space  $\mathcal{M}$ , define  $\tilde{\gamma}_{\theta}$  by  $\tilde{\gamma}_{\theta}(t) = [\![f(t), \gamma(t)]\!]_{\theta}$  and let  $\eta_{\theta}$ ,  $\eta_{f}$  and  $\eta_{\gamma}$  be the centers of  $\tilde{\gamma}_{\theta}$ , f and  $\gamma$ , respectively. Then  $d(\eta_{\theta}, \eta_{f}) \leq 2 \operatorname{TV}(\tilde{\gamma}_{\theta}) + 2(1 + \theta) \operatorname{TV}(f) + \theta d(\eta_{f}, \eta_{\gamma}) + 2\theta \operatorname{TV}(\gamma)$ .

PROOF. For any fixed  $t \in \mathcal{T}$ ,

$$d(\eta_{\theta}, \eta_f) \leq d(\eta_{\theta}, \tilde{\gamma}_{\theta}(t)) + d(\tilde{\gamma}_{\theta}(t), f(t)) + d(f(t), \eta_f).$$

Let B(f) a ball of diameter R(f) that contains the image of f. By an argument similar to that of Lemma S.3, one can show that  $\eta_f \in B(f)$  and  $R(h) \leq 2\mathrm{TV}(h)$  for any  $\mathcal{M}$ -valued function h. Therefore,  $d(\eta_\theta, \tilde{\gamma}_\theta(t)) \leq R(\tilde{\gamma}_\theta) \leq 2\mathrm{TV}(\tilde{\gamma}_\theta)$  and  $d(f(t), \eta_f) \leq R(f) \leq 2\mathrm{TV}(f)$ . Finally we observe

$$d(\tilde{\gamma}_{\theta}(t), f(t)) = \theta d(f(t), \gamma(t)) \le \theta d(f(t), \eta_f) + \theta d(\eta_f, \eta_{\gamma}) + \theta d(\eta_{\gamma}, \gamma(t))$$
  
$$\le 2\theta \text{TV}(f) + \theta d(\eta_f, \eta_{\gamma}) + 2\theta \text{TV}(\gamma),$$

which concludes the proof.

LEMMA S.5. Under the conditions of Proposition 2,  $d_n(\hat{\mu}, \mu) = O_P((\frac{\log n}{n})^{\frac{1}{3}})$  uniformly over  $\mathscr{F}_n$ .

PROOF. We first require several inequalities for the distance function. According to Proposition 1.7 of Chapter II.1 of Bridson and Häfliger (1999), condition (a) implies the CAT(0) inequality, which in turn implies (4.2). We now show that (4.2) further implies that

(S.8) 
$$d([[p,q]]_{\theta}, [[x,y]]_{\theta}) \le \theta d(q,y) + (1-\theta)d(p,x)$$

for all  $\theta \in [0,1]$  and all  $p,q,x,y \in \mathcal{M}$ . By (4.2), we have  $d([\![x,q]\!]_{\theta},[\![x,y]\!]_{\theta}) \leq \theta d(q,y)$  and  $d([\![p,q]\!]_{\theta},[\![x,q]\!]_{\theta}) = d([\![q,p]\!]_{1-\theta},[\![q,x]\!]_{1-\theta}) \leq (1-\theta)d(p,x)$ . Now (S.8) follows from the triangle inequality  $d([\![p,q]\!]_{\theta},[\![x,y]\!]_{\theta}) \leq d([\![p,q]\!]_{\theta},[\![x,q]\!]_{\theta}) + d([\![x,q]\!]_{\theta},[\![x,y]\!]_{\theta})$ .

Next we establish the convergence rate in the lemma. In what follows, the constants only depend on  $K, C, \beta, \zeta$ , and  $O_P(\cdot)$  denotes a uniform bound over the family  $\mathscr{F}_n(K, C, \beta, \zeta)$ . Also, it is sufficient to consider  $n \ge 2$ . The first key observation is

$$0 \ge \frac{1}{n} \sum_{i=1}^{n} d^{2}(\hat{\mu}(t_{i}), Y_{i}) + \lambda \text{TV}(\hat{\mu}) - \frac{1}{n} \sum_{i=1}^{n} d^{2}(\mu(t_{i}), Y_{i}) - \lambda \text{TV}(\mu)$$

$$\ge \frac{1}{n} \sum_{i=1}^{n} \{d^{2}(\mu(t_{i}), Y_{i}) + d^{2}(\mu(t_{i}), \hat{\mu}(t_{i}))\}$$

$$- \frac{2}{n} \sum_{i=1}^{n} d(\mu(t_{i}), \hat{\mu}(t_{i})) d(\mu(t_{i}), Y_{i}) \cos \angle_{\mu(t_{i})}(Y_{i}, \hat{\mu}(t_{i}))$$

$$- \frac{1}{n} \sum_{i=1}^{n} d^{2}(\mu(t_{i}), Y_{i}) + \lambda \{\text{TV}(\hat{\mu}) - \text{TV}(\mu)\}$$

$$= d_{n}^{2}(\hat{\mu}, \mu) - \frac{2}{n} \sum_{i=1}^{n} d(\mu(t_{i}), \hat{\mu}(t_{i})) d(\mu(t_{i}), Y_{i}) \cos \angle_{\mu(t_{i})}(Y_{i}, \hat{\mu}(t_{i}))$$

$$+ \lambda \{\text{TV}(\hat{\mu}) - \text{TV}(\mu)\},$$

where the first inequality is due to the optimality of  $\hat{\mu}$  for  $L_{\lambda}$  and the second follows from the convexity condition (a).

For  $\gamma \in \mathscr{G}_{\mathcal{M}}$ , let  $V_i(\gamma) = d(\mu(t_i), \gamma_i) d(\mu(t_i), Y_i) \cos \angle_{\mu(t_i)}(Y_i, \gamma_i)$  and  $Z_n(\gamma) = n^{-1} \sum \{V_i(\gamma) - \mathbb{E}V_i(\gamma)\}$ , where  $\gamma_i$  denotes  $\gamma(t_i)$ . Then  $\mathbb{E}Z_n(\gamma) = 0$  for all  $\gamma$ . Also for functions  $\gamma$  and h,

$$|V_{i}(\gamma) - V_{i}(h)|$$

$$= d(\mu(t_{i}), Y_{i})|d(\mu(t_{i}), \gamma_{i})\cos \angle_{\mu(t_{i})}(Y_{i}, \gamma_{i}) - d(\mu(t_{i}), h_{i})\cos \angle_{\mu(t_{i})}(Y_{i}, h_{i})|$$

$$\leq C_{1}d(\mu(t_{i}), Y_{i})d(\gamma_{i}, h_{i})$$

according to condition (b), where  $h_i$  denotes  $h(t_i)$ . This also implies that  $|\mathbb{E}V_i(\gamma) - \mathbb{E}V_i(h)| \le C_1 \{ \mathbb{E}d(\mu(t_i), Y_i) \} d(\gamma_i, h_i)$ , and further  $|V_i(\gamma) - \mathbb{E}V_i(\gamma) - \{V_i(h) - \mathbb{E}V_i(h)\} | \le C_1 M_i(\gamma_i, h_i)$ , where  $M_i := d(\mu(t_i), Y_i) + \mathbb{E}d(\mu(t_i), Y_i)$  is also uniformly sub-Gaussian since  $d(\mu(t_i), Y_i)$  is uniformly sub-Gaussian.

Define  $\tilde{\gamma}_{\theta}(t) = [\![\mu(t), \gamma(t)]\!]_{\theta}$  for  $t \in \mathcal{T}$ . The curve  $\tilde{\gamma}_{\theta}$  is viewed as a geodesic interpolation between the curves  $\mu$  and  $\gamma$  with the parameter  $\theta$ . The next key observation is that the total variation of  $\tilde{\gamma}_{\theta}$  is bounded by the convex combination of the total variation of  $\mu$  and  $\gamma$ : From convexity (S.8),

$$(S.10) d(\tilde{\gamma}_{\theta}(s), \tilde{\gamma}_{\theta}(t)) \leq \theta d(\gamma(s), \gamma(t)) + (1 - \theta) d(\mu(s), \mu(t)),$$

and thus  $\mathrm{TV}(\tilde{\gamma}_{\theta}) \leq \theta \mathrm{TV}(\gamma) + (1-\theta)\mathrm{TV}(\mu)$ . If we set  $\theta = C/\{\mathrm{TV}(\gamma) + C + c_1 \log n\}$  for some constant  $c_1 > 0$  to be determined later, then  $\mathrm{TV}(\tilde{\gamma}_{\theta}) \leq 2C$  and therefore  $\tilde{\gamma}_{\theta} \in \mathscr{G}_{\mathcal{M}}(2C)$ . Also, according to Lemma S.4 and the value of  $\theta$ , we can show that, if the image of  $\gamma$  is in  $B_{\eta}(c_1 \log n)$  and hence the distance between  $\eta$  and the center of  $\gamma$  is bounded by  $c_1 \log n$ , then the center of  $\tilde{\gamma}_{\theta}$  is within  $\bar{B}_{\eta}(11C)$  and further the image of  $\tilde{\gamma}_{\theta}$  is contained in  $\bar{B}_{\eta}(15C)$ , where  $\eta$  is the center of  $\mu$ . Hence,  $\tilde{\gamma}_{\theta} \in \mathscr{G}^{15C}_{\mathcal{M}}(2C) \subset \mathscr{G}^{15C}_{\mathcal{M}}(15C)$ . Using this fact in conjunction with (H2) and Lemma 3.5 of van de Geer (1990) leads to  $\sqrt{n}Z_n(\tilde{\gamma}_{\theta})/d_n(\tilde{\gamma}_{\theta},\mu)^{1/2} = O_P(1)$  for all  $\tilde{\gamma}_{\theta}$  such that  $\gamma \in \{h:$  the image of h is in  $B_{\eta}(c_1 \log n)\}$ . The last key observation is that by construction of  $\tilde{\gamma}_{\theta}$ , we have  $d_n(\tilde{\gamma}_{\theta},\mu) = \theta d_n(\gamma,\mu)$  and  $Z_n(\tilde{\gamma}_{\theta}) = \theta Z_n(\gamma)$ ,

which further implies  $Z_n(\gamma) = n^{-1/2} \theta^{-1/2} d_n^{1/2}(\gamma,\mu) O_P(1) = d_n^{1/2}(\gamma,\mu) (C + \mathrm{TV}(\gamma) + c_1 \log n)^{1/2} O_P(n^{-1/2})$ . Lemma S.3 enables us to take  $\gamma = \hat{\mu}$  in the above by setting  $c_1$  to be a sufficiently large constant depending on  $C,\beta,\zeta$  and the constant in  $O_P(\cdot)$  and to satisfy  $c_1 \log 2 > 2C$ . Then

$$Z_n(\hat{\mu}) = \{d_n(\hat{\mu}, \mu)\}^{1/2} (C + \hat{\omega} + c_1 \log n)^{1/2} O_P(n^{-1/2}),$$

where  $\hat{\omega} = TV(\hat{\mu})$ , or equivalently,

(S.11) 
$$\frac{1}{n} \sum_{i=1}^{n} d(\hat{\mu}(t_i), \mu(t_i)) d(\mu(t_i), Y_i) \cos \angle_{\mu(t_i)} (\hat{\mu}(t_i), Y_i) - \frac{1}{n} \sum_{i=1}^{n} U_i(\hat{\mu})$$
$$= \left\{ d_n(\hat{\mu}, \mu) \right\}^{1/2} (C + \hat{\omega} + c_1 \log n)^{1/2} O_P(n^{-1/2}),$$

where  $U_i(\gamma) = \mathbb{E} V_i(\gamma) \le 0$  according to Lemma S.7 for all  $\gamma$ , in particular, for  $\gamma = \hat{\mu}$ . This implies that  $n^{-1} \sum_{i=1}^n U_i(\hat{\mu}) \le 0$ . Combining this with (S.9), (S.11) and  $\mathrm{TV}(\mu) \le C$ , we conclude that

(S.12) 
$$d_n^2(\hat{\mu}, \mu) \le \{d_n(\hat{\mu}, \mu)\}^{1/2} (C + \hat{\omega} + c_1 \log n)^{1/2} O_P(n^{-1/2}) + \lambda \{C - \hat{\omega}\}.$$

Next we handle the cases  $\hat{\omega} \ge c_1 \log n$ ,  $c_1 \log n > \hat{\omega} > C$  and  $\hat{\omega} \le C$  separately.

Case I:  $\hat{\omega} \ge c_1 \log n$ . From (S.12), we have  $0 \le \{d_n(\hat{\mu}, \mu)\}^{1/2} \hat{\omega}^{1/2} O_P(n^{-1/2}) - \lambda \hat{\omega}/2$ , whence  $\hat{\omega} \le d_n(\hat{\mu}, \mu) \lambda^{-2} O_P(n^{-1})$ . In combination with (S.12) and the choice of  $\lambda$ , this implies  $d_n(\hat{\mu}, \mu) = O_P(n^{-1/3} \log^{1/3} n)$ .

Case II:  $c_1 \log n > \hat{\omega} > C$ . We have  $d_n^2(\hat{\mu}, \mu) \le \{d_n(\hat{\mu}, \mu)\}^{1/2}(\log n)^{1/2}O_P(n^{-1/2})$  based on (S.12), whence with the choice of  $\lambda$ ,  $d_n(\hat{\mu}, \mu) = O_P(n^{-1/3}\log^{1/3}n)$ .

Case III:  $\hat{\omega} \leq C$ . We have  $d_n^2(\hat{\mu}, \mu) = \{d_n(\hat{\mu}, \mu)\}^{1/2} O_P(n^{-1/2} \log^{1/2} n) + O(\lambda)$  from (S.12). Either the term  $O(\lambda)$  dominates  $\{d_n(\hat{\mu}, \mu)\}^{1/2} O_P(n^{-1/2} \log^{1/2} n)$ , in which case  $d_n(\hat{\mu}, \mu) = O_P(\lambda^{1/2}) = O_P(n^{-1/3})$ , or the term  $\{d_n(\hat{\mu}, \mu)\}^{1/2} O_P(n^{-1/2} \log^{1/2} n)$  dominates  $O(\lambda)$ , in which case we have  $d_n^2(\hat{\mu}, \mu) = \{d_n(\hat{\mu}, \mu)\}^{1/2} O_P(n^{-1/2} \log^{1/2} n)$ , whence  $d_n^2(\hat{\mu}, \mu) = O_P(n^{-1/3} \log^{1/3} n)$ .

LEMMA S.6. Under the conditions of Proposition 2, the center  $\hat{\eta}$  of  $\hat{\mu}$  at  $t_1, \ldots, t_n$  converges to the center  $\eta$  of  $\mu$  at  $t_1, \ldots, t_n$  in probability, uniformly over  $\mathscr{F}_n$ .

PROOF. Writing  $x_i = \mu(t_i)$  and  $\hat{x}_i = \hat{\mu}(t_i)$ , by condition (a), we have

$$\frac{1}{n} \sum_{i=1}^{n} d^{2}(\hat{x}_{i}, \eta) \ge \frac{1}{n} \sum_{i=1}^{n} d^{2}(\hat{x}_{i}, \hat{\eta}) - \frac{2}{n} \sum_{i=1}^{n} d(\hat{x}_{i}, \hat{\eta}) d(\eta, \hat{\eta}) \cos \angle_{\hat{\eta}}(\eta, \hat{x}_{i}) + d^{2}(\eta, \hat{\eta})$$

and

$$\frac{1}{n} \sum_{i=1}^{n} d^{2}(x_{i}, \hat{\eta}) \geq \frac{1}{n} \sum_{i=1}^{n} d^{2}(x_{i}, \eta) - \frac{2}{n} \sum_{i=1}^{n} d(x_{i}, \eta) d(\eta, \hat{\eta}) \cos \angle_{\eta}(\hat{\eta}, x_{i}) + d^{2}(\eta, \hat{\eta}).$$

We now use Lemma S.7 to deduce that  $-n^{-1}\sum_{i=1}^n d(\hat{x}_i, \hat{\eta})\cos \angle_{\hat{\eta}}(\eta, \hat{x}_i) \ge 0$  and  $-n^{-1}\sum_{i=1}^n d(x_i, \eta)\cos \angle_{\eta}(\hat{\eta}, x_i) \ge 0$ . Then, combining the above displayed inequalities leads to

$$d^{2}(\hat{\eta}, \eta) \leq n^{-1} \sum_{i=1}^{n} \{d^{2}(\hat{x}_{i}, \eta) - d^{2}(x_{i}, \eta) + d^{2}(x_{i}, \hat{\eta}) - d^{2}(\hat{x}_{i}, \hat{\eta})\}$$

$$\leq n^{-1} \sum_{i=1}^{n} d(\hat{x}_{i}, x_{i}) \{d(\hat{x}_{i}, \eta) + d(x_{i}, \eta) + d(x_{i}, \hat{\eta}) + d(\hat{x}_{i}, \hat{\eta})\}$$

$$\leq \{n^{-1} \sum_{i=1}^{n} d^{2}(\hat{x}_{i}, x_{i})\}^{1/2} \Delta,$$

where  $\Delta = \{n^{-1} \sum_{i=1}^{n} [d(\hat{x}_i, \eta) + d(x_i, \eta) + d(x_i, \hat{\eta}) + d(\hat{x}_i, \hat{\eta})]^2\}^{1/2}$ . Using the triangle inequalities  $d(x_i, \hat{\eta}) \leq d(x_i, \eta) + d(\eta, \hat{\eta})$ ,  $d(\hat{x}_i, \hat{\eta}) \leq d(\hat{x}_i, \eta) + d(\eta, \hat{\eta})$ , and  $d(\hat{x}_i, \eta) \leq d(\hat{x}_i, x_i) + d(x_i, \eta)$ , we obtain

$$\Delta \leq \left\{ n^{-1} \sum_{i=1}^{n} \left[ 2d(\hat{x}_{i}, x_{i}) + 4d(x_{i}, \eta) + 2d(\eta, \hat{\eta}) \right]^{2} \right\}^{1/2}$$

$$\leq \left\{ 4n^{-1} \sum_{i=1}^{n} \left[ 3d^{2}(\hat{x}_{i}, x_{i}) + 12d^{2}(x_{i}, \eta) + 3d^{2}(\eta, \hat{\eta}) \right] \right\}^{1/2}$$

$$= \left\{ 12n^{-1} \sum_{i=1}^{n} \left[ d^{2}(\hat{x}_{i}, x_{i}) + 4d^{2}(x_{i}, \eta) + d^{2}(\eta, \hat{\eta}) \right] \right\}^{1/2}$$

$$\equiv \left\{ \Delta_{1} + \Delta_{2} + \Delta_{3} \right\}^{1/2}.$$

By Lemma S.5,  $\Delta_1 = O_P(n^{-1/3}\log^{1/3}n)$ . The boundedness of  $\mu$  implies that  $\Delta_2 = O(1)$ . Therefore,

$$d^{2}(\hat{\eta}, \eta) = O_{P}(n^{-1/3} \log^{1/3} n) \{ O_{P}(n^{-1/3} \log^{1/3} n) + O(1) + d^{2}(\hat{\eta}, \eta) \}^{1/2},$$
 which implies that  $d(\hat{\eta}, \eta) = O_{P}(n^{-1/6} \log^{1/6} n)$ .

LEMMA S.7. Suppose  $(\mathcal{M}, d)$  is either

- (a) a Hadamard space, or
- (b) a geodesically convex closed subset of an Alexandrov space with curvature in the interval  $[0, \kappa]$ , such that the diameter of  $\mathcal{M}$  is less than  $\pi/\sqrt{\kappa}$  and the function  $h_y(x) = d^2(x, y)$  is strongly convex with a universal positive constant for all  $y \in \mathcal{M}$ .

Then, for a random element  $Z \in \mathcal{M}$  such that  $\mathbb{E}d^2(q,Z) < \infty$  for some  $q \in \mathcal{M}$ , its Fréchet mean  $\eta$  exists, is unique, and satisfies

$$\mathbb{E}\{d(\eta, Z)\cos \angle_{\eta}(p, Z)\} \le 0$$

for all  $p \in \mathcal{M}$  and  $p \neq \eta$ .

PROOF. The continuity of the squared distance function implies the continuity of the Fréchet function F. For a Hadamard space the function  $h_y(\cdot) = d(\cdot, y)$  is strongly convex with parameter 1. Therefore, by the assumptions, the function  $h_y$  is strongly convex with a universal positive constant on  $\mathcal{M}$  for all  $y \in \mathcal{M}$ . This also implies the strong convexity of F with the same parameter, and thus the Fréchet mean  $\eta$  of Z exists and is unique (Proposition 1.7, Sturm, 2003).

The proof of (S.13) requires the concepts of directions and directional derivatives on metric spaces. To introduce directions, we observe that the angle  $\angle_q$  induces a pseudo-distance on the space  $\mathcal{G}_q$  of geodesics leaving p. The relation  $\gamma_1 \sim \gamma_2$  if and only if  $\angle_q(\gamma_1, \gamma_2) = 0$  defines an equivalence relation on  $\mathcal{G}_q$  and the associated quotient space is denoted by  $\Sigma_q^*\mathcal{M}$ , and its completion, also called the space of directions at q, is denoted by  $\Sigma_q \mathcal{M}$ . The quotient space  $([0, +\infty) \times \Sigma_q^*\mathcal{M})/(\{0\} \times \Sigma_q^*\mathcal{M})$  is called the tangent cone of  $\mathcal{M}$  at q and denoted by  $C_q^*\mathcal{M}$ ; we use the notation  $C_q\mathcal{M}$  for the quotient space  $([0, +\infty) \times \Sigma_q\mathcal{M})/(\{0\} \times \Sigma_q\mathcal{M})$ , and identify the subspace  $\{1\} \times \Sigma_q \mathcal{M}$  of  $C_q\mathcal{M}$  with  $\Sigma_q \mathcal{M}$ . We also write elements (t, u) in  $C_q\mathcal{M}$  by tu and define |tu| = t.

For a convex function f defined on  $\mathcal{M}$ , the directional derivative at q along the direction tu is defined by

(S.14) 
$$(\mathcal{D}_q f)(tu) \coloneqq \lim_{s \to 0^+} \frac{f \circ \gamma_u(s) - f \circ \gamma_u(0)}{s} t,$$

where  $\gamma_u$  is a geodesic emanating from q (i.e.,  $\gamma(0) = q$ ) with unit speed and direction u. As convex functions have right derivatives at all points, the above limit is guaranteed to exist by the convexity of f.

If q is a minimizer of f, then  $f \circ \gamma_u(s) - f \circ \gamma_u(0) \ge 0$  for all  $s \ge 0$  and u, and consequently,  $(\mathcal{D}_q f)(tu) \ge 0$  for all directions tu. Now we apply this observation to the function  $F(\cdot) = \mathbb{E} d^2(\cdot, Z)$ . According to Theorem 4.5.6 of Burago, Burago and Ivanov (2001),  $(\mathcal{D}_\eta h_y)(u) = -\cos \angle_\eta(p,y)$ , where  $u \in \Sigma_\eta \mathcal{M}$  such that p is on the geodesic emanating from  $\eta$  with direction u; such a geodesic exists and is unique, as in case (b) the condition on the diameter ensures that  $\mathcal{M}$  is uniquely geodesic. With  $(\mathcal{D}_\eta h_y^2)(u) = 2d(\eta,y)(\mathcal{D}_\eta h_y)(u)$ , this implies that

$$(\mathcal{D}_{\eta}F)(u) = \mathbb{E}\{(\mathcal{D}_{\eta}h_Z^2)(u)\} = -2\mathbb{E}\{d(\eta, Z)\cos \angle_{\eta}(p, Z)\} \ge 0,$$

which completes the proof.

#### **REFERENCES**

BRIDSON, M. R. and HÄFLIGER, A. (1999). Metric Spaces of Non-Positive Curvature. Springer-Verlag.

BURAGO, D., BURAGO, Y. and IVANOV, S. (2001). A Course in Metric Geometry. American Mathematical Society, Providence, RI.

HOLOPAINEN, I. (2009). Metric Geometry Technical Report.

MAMMEN, E. (1991). Nonparametric regression under qualitative smoothness assumptions. *The Annals of Statistics* **19** 741–759.

STURM, K.-T. (2003). Probability measures on metric spaces of nonpositive curvature. In *Heat kernels and analysis on manifolds, graphs, and metric spaces (Paris, 2002), vol. 338 of Contemporary Mathematics* 357–390. American Mathematical Society, Providence, RI.

SUN, Y., FLAMMARION, N. and FAZEL, M. (2019). Escaping from saddle points on Riemannian manifolds In 33rd Conference on Neural Information Processing Systems (NeurIPS 2019).

VAN DE GEER, S. (1990). Estimating a regression function. Annals of Statistics 18 907–924.