Ranking-Based Autoencoder for Extreme Multi-label Classification

Bingyu Wang Khoury College of CS Northeastern University rainicy@ccs.neu.edu

Kechen Qin Khoury College of CS Northeastern University qin.ke@husky.neu.edu Li Chen JD.com Inc. li.chen@jd.com

Wei Sun Department of ECE North Carolina State University wsun12@ncsu.edu

Kefeng Li JD.com Inc. likefeng@jd.com Hui Zhou JD.com Inc. hui.zhou@jd.com

Abstract

Extreme Multi-label classification (XML) is an important yet challenging machine learning task, that assigns to each instance its most relevant candidate labels from an extremely large label collection, where the numbers of labels, features and instances could be thousands or millions. XML is more and more on demand in the Internet industries, accompanied with the increasing business scale / scope and data accumulation. The extremely large label collections yield challenges such as computational complexity, inter-label dependency and noisy labeling. Many methods have been proposed to tackle these challenges, based on different mathematical formulations. In this paper, we propose a deep learning XML method, with a word-vector-based self-attention, followed by a ranking-based AutoEncoder architecture. The proposed method has three major advantages: 1) the autoencoder simultaneously considers the inter-label dependencies and the feature-label dependencies, by projecting labels and features onto a common embedding space; 2) the ranking loss not only improves the training efficiency and accuracy but also can be extended to handle noisy labeled data; 3) the efficient attention mechanism improves feature representation by highlighting feature importance. Experimental results on benchmark datasets show the proposed method is competitive to state-of-the-art methods.

1 Introduction and Related Work

In multi-label classification (Tsoumakas and Katakis, 2007; Zhang and Zhou, 2014), one assigns multiple labels to each instance. Multi-label classification has many real-word applications: for example, a movie may be associated with multiple genres, a web page may contain several topics, and an image can be tagged with a few objects. In these classification tasks, labels often exhibit complex dependencies: for example, Documentary and Sci-Fi are usually mutually exclusive movie genres, while Horror and Thriller are typically highly correlated. Predicting labels independently fails to capture these dependencies and suffers suboptimal performance (Tsoumakas and Katakis, 2007; Ghamrawi and McCallum, 2005; Li et al., 2016). Several methods that capture label dependencies have been proposed, including Conditional Random Fields (CRF) (Lafferty et al., 2001; Ghamrawi and McCallum, 2005), Classifier Chains (CC) (Read et al., 2011; Dembczynski et al., 2010), Conditional Bernoulli Mixtures (CBM) (Li et al., 2016), and Canonical Correlated AutoEncoder (C2AE) (Yeh et al., 2017). However, these methods typically only work well on smallto-medium scale datasets.

Extreme multi-label classification (XML) is a multi-label classification task in which the number of instances, features and labels are very large, often on the order of thousands to millions (Zubiaga, 2012; Bhatia et al., 2015). It has numerous real-world applications such as merchandise tagging and text categorization. Although the label vocabulary is large, typically each instance only matches a few labels. The scale of the classification task, the inter-dependent labels, and label sparsity all pose significant challenges for accurate and efficient classification.

Many methods have been proposed for extreme multi-label classification. We group them into different categories and describe representative methods in each category.

Independent Classification: A popular method is to divide the multi-label classification problem into multiple binary classification problems (Tsoumakas and Katakis, 2007; Hariharan et al., 2012; Babbar and Schölkopf, 2017; Yen et al., 2016, 2017). A typical implementation is to treat labels independently and train one-vs-all classifiers for each of the labels. These independent classifiers can be trained in parallel and thus are computationally efficient in practice. Ignoring the inter-label dependency also enables efficient optimization algorithm, which further reduces computational cost. However, ignoring label dependency inherently limits prediction accuracy. A competitive method in this category is called PD-Sparse (Yen et al., 2016), with a variant of the Block-Coordinate Frank-Wolfe training algorithm that exploits data sparsity and achieves complexity sub-linear in the number of primal and dual variables. PD-Sparse (Yen et al., 2016) shows better performance with less training and prediction time than 1-vs-all Logistic Regression or SVM on extreme multi-label datasets.

Tree Based Classifiers: Following the success of tree-based algorithms in binary classification problems, people also proposed tree-based algorithms for multi-label classification (Agrawal et al., 2013; Weston et al., 2013; Prabhu and Varma, 2014), which achieve promising prediction accuracy. Similar to decision trees, these methods make classification decisions in each branch split. Different from decision trees, each split evaluates all features, instead of one, to make a decision. Also, each decision is for a subset of labels rather than one label. Finally, via ensembling and parallel implementation, trees can boost their prediction accuracy with practically affordable computational cost. Among these tree based classifiers, FastXML (Prabhu and Varma, 2014) further optimizes an nDCG-based ranking loss function and achieves significantly higher accuracy than other peer methods.

Embedding: A major difficulty of extreme multilabel classification is the large number of labels. When labels are inter-dependent, one can attempt to find a lower dimensional latent label space from which one can fully reconstruct the original label space. Over the past decade, many methods were proposed to find this latent label space. In early work, methods were proposed to linearly project the original label space into a lowerdimension space and reconstruct predictions from that space (Tai and Lin, 2012; Balasubramanian and Lebanon, 2012). However, there are two assumptions: (1) the label dependency is linear and (2) the label matrix is low-rank, which do not always hold, as reflected by the low prediction accuracy of these methods. To overcome the limitation of the linear assumption, different methods were proposed using non-linear embeddings, including kernels, sub-sampling (Yu et al., 2014), feature-aware (Lin et al., 2014; Yeh et al., 2017) and pairwise distance preservation (Bhatia et al., 2015). Among these methods, SLEEC (Bhatia et al., 2015) stands out for less training time and higher accuracies. SLEEC introduces a method for learning a small ensemble of local pairwise distance preserving embeddings which allows it to avoid the low-rank and linear-dependency assumption.

Deep Learning: Deep learning has not been well studied for XML, although it has achieved great successes in binary and multi-class classification problems (Lin et al., 2017; Kim, 2014).

FastText (Grave et al., 2017) reconstructs a document representation by averaging the embedding of the words in the document, followed by a softmax transformation. It is a simple but very effective and accurate multi-class text classifier, as demonstrated in both sentiment analysis and multi-class classification (Grave et al., 2017). However, FastText may not be directly applicable for more complicated problems, like XML.

BoW-CNN (Johnson and Zhang, 2014) learns powerful embedding of small text regions by applying CNN to high-dimensional text data. The embedding of all regions are sent to one or multiple convolutional layers, a pooling layer and the output layer at the end.

XML-CNN (Liu et al., 2017) achieves computational efficiency by training a deep neural network with a hidden bottleneck layer much smaller than the output layer. However, this method has a few drawbacks. First, it is trained using the binary cross entropy loss. This loss tends to be sensitive to label noise, which is frequently observed in extreme multi-label data. Since the label vocabulary is large, it is quite common for human annotator to miss relevant tags. When the classifier's prediction (which might be correct) disagrees with the annotation, the cross entropy loss can potentially assign an unbounded penalty to the classifier during training procedure. The second issue is that because labels are trained independently as separate binary classification tasks, their prediction probabilities/scores may not be directly comparable. This is problematic because in many applications the requirement is to rank all labels according to their relevance, as opposed to making an independent binary decision on each label. The third defect is that XML-CNN requires raw documents as input since it adopts the CNN structure on top of sentences (Kim, 2014); this is problematic when datasets are given in other formats such as bag-of-words for text.

C2AE (Yeh et al., 2017) uses a ranking loss as the training objective. But the ranking loss employed there needs to compare all (positive label, negative label) pairs, and therefore does not scale well to extreme data. Furthermore, C2AE only takes the bag-of-words representation (onehot encoding) as the input, which makes it harder to learn powerful representations from extreme multi-label dataset.

Our Contribution In this paper, we propose a new deep learning method to address extreme multi-label classification. Our contributions are as follows:

- Motivated by the recent success of attention techniques, we propose an efficient attention mechanism that can learn rich representations from any type of input features, including but not limited to bag-of-words, raw documents and images.
- Inspired by C2AE, our proposed model projects both features and labels onto common latent spaces wherein correlations between features and labels are exploited. By decoding this latent space into the original label space in the prediction stage, the dependencies between labels are implicitly captured.
- We propose a margin-based ranking loss that is simultaneously more effective for extreme settings and more tolerant towards noisy labeling.

2 The Proposed Method (Rank-AE)

In this section, we introduce the data format in XML, and the proposed networks, including the marginal-based ranking loss and attentions.

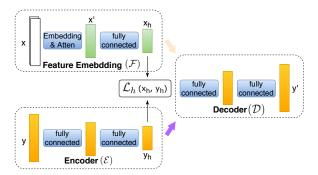


Figure 1: Ranking-based AutoEncoder for XML.

2.1 Data Format

In XML, we are given a set of label candidates $\mathcal{Y} = \{1, 2, ..., L\}$. The dataset D consists of features and labels: $D = \{(x_i, y_i)\}_{i=1}^N$, wherein N is number of data, and each instance $x \in \mathbb{R}^V$ (V is the feature dimension) matches a label subset $y \subseteq \mathcal{Y}$, which can be written as a binary vector $y = \{0, 1\}^L$, with each bit y_l representing the presence or absence of label l. Given such dataset, our goal is to build a classifier $c: \mathbb{R}^V \to \{0, 1\}^L$, mapping an instance to a subset of labels with arbitrary size.

2.2 Auto-Encoder Network

Inspired by the C2AE (Yeh et al., 2017), we propose a Ranking-based Auto-Encoder (Rank-AE), as depicted in Figure 1. Similar to C2AE, Rank-AE includes three mapping functions to be trained: a mapping from input features x to feature embeddings x_h , denoted as $\mathcal{F}(x)$, where h is the embedding size; an encoder from output labels y to label embeddings y_h as $\mathcal{E}(y)$; a decoder from label embeddings y_h to output labels y', written as $\mathcal{D}(y_h)$. The proposed model is built on two assumptions: first, each instance can be represented from two different aspects, features x and labels y, so there exists a common latent space between x and y; second, labels can be reproduced by an autoencoder. Based on these two assumptions, we design the object function as below:

$$\mathcal{L}(D) = \min_{\mathcal{F}, \mathcal{E}, \mathcal{D}} \mathcal{L}_h(x_h, y_h) + \lambda \mathcal{L}_{ae}(y, y') \quad (1)$$

wherein loss $\mathcal{L}_h(x_h, y_h)$ aims to find the common latent space for input x and output y and $\mathcal{L}_{ae}(y, y')$ enforces the output to be reproducible. λ is a hyper-parameter to balance these two losses. During the training, the model learns a joint network including \mathcal{F}, \mathcal{E} and \mathcal{D} to minimize the empirical loss Eq (1). During inference, a given input \hat{x} will be first transformed into a vector in latent space $\hat{x}_h = \mathcal{F}(\hat{x})$, which will then be fed into the label decoder to compute the predictions $\hat{y} = \mathcal{D}(\hat{x}_h)$. It is worth mentioning that although the label encoder \mathcal{E} is ignored during the prediction, it is able to exploit cross-label dependency during the label embedding stage (Yeh et al., 2017). Recent work also shows that using co-occurring labels information to initialize the neural network can further improve accuracy in multi-label classification (Kurata et al., 2016; Baker and Korhonen, 2017).

2.3 \mathcal{L}_h and \mathcal{L}_{ae} Loss Functions

Learning Common Embedding (\mathcal{L}_h). Minimizing the common hidden space loss \mathcal{L}_h has been proposed based on different considerations (Zhang and Schneider, 2011; Yeh et al., 2017; Shen et al., 2018), ranging from canonical correlation analysis to alignment of two spaces with a perspective of cross-view. Since the hidden space is usually small and requires less computational cost, we simply employ the mean squared loss for \mathcal{L}_h .

Reconstructing Output (\mathcal{L}_{ae}). Unlike \mathcal{L}_h with small space, \mathcal{L}_{ae} loss usually involves a large number of labels. Moreover, \mathcal{L}_{ae} also directly affects the classification performance significantly since different loss functions lead to their own properties (Hajiabadi et al., 2017). Accordingly, solving such problems with large scale and desirable properties presents open challenges in three aspects: 1) how to improve time efficiency, 2) how to produce comparable labels scores and 3) how to deal with noise labels. Unfortunately, most of the related deep learning methods only target one or two aspects. C2AE attempts to minimize the number of misclassified pairs between relevant and irrelevant labels, as a result its computational complexity is quadratic with number of labels in the worst case; also it fails to scale well on large number of input features or labels due to its inefficient implementation¹. XML-CNN (Liu et al., 2017) achieves computational efficiency by training a deep neural network with hidden layers much smaller than the output layer with binary cross-entropy loss (BCE), which has linear complexity in number of labels. Despite this, BCE loss could neither capture label dependencies nor produce directly comparable label scores, since each label is treated independently. Moreover, BCE loss tends to be sensitive to label noise, which is frequently observed in XML data (Reed et al., 2014; Ghosh et al., 2017).

To void the aforementioned issues, we propose a marginal-based ranking loss in AutoEncoder:

$$\mathcal{L}_{ae}(y,y') = \mathcal{L}_P(y,y') + \mathcal{L}_N(y,y')$$
(2)

$$\mathcal{L}_{P}(y,y') = \sum_{n \in N(y)} \max_{p \in P(y)} (m + y'_{n} - y'_{p})_{+} \quad (3)$$

$$\mathcal{L}_{N}(y,y') = \sum_{p \in P(y)} \max_{n \in N(y)} (m + y'_{n} - y'_{p})_{+} \quad (4)$$

wherein N(y) is the set of negative label indexes, P(y) is the complement of N(y), and margin $m \in$ [0, 1] is a hyper-parameter for controlling the minimal distance between positive and negative labels. The loss consists of two parts: 1) \mathcal{L}_P targets to raise the minimal score from positive labels over all negative labels at least by m; 2) \mathcal{L}_N aims to penalize the most violated negative label under all positive labels by m. The proposed loss has the following attractive properties: 1) having linear complexity in number of labels $\mathcal{O}(L)$; 2) capturing the relative rankings between positive and negative labels; 3) tolerating the noisy labels with a tunable hyper-parameter m. To explain the last property, assume y'_n and y'_p are the predicted probabilities bounded in [0, 1], then on one extreme case with noise-free labels and m = 1, all positive labels are raised to probability 1, while negatives are penalized to 0; on the other extreme case with all random labels, e.g. from i.i.d. Bernoulli distribution, setting m = 0 indicates that the annotated labels are completely random noises.

2.4 Dual Attention

Extracting rich feature representations in XML is helpful for predicting more complicated labels structures, but on the other hand, requires an efficient and feasible method. A recent work (CBAM) (Woo et al., 2018) proposes a block attention module, with a Channel-Attention and a Spatial Attention for images tasks only, wherein Channel-Attention emphasizes information from channels, e.g. RBG, and Spatial-Attention pays attention to partial areas in an image. By sequentially applying channel and spatial attentions, CBAM is shown to be effective in images classification and object detection. We take advantage of the attentions in CBAM and apply it on textual data.

¹https://github.com/dhruvramani/ C2AE-Multilabel-Classification

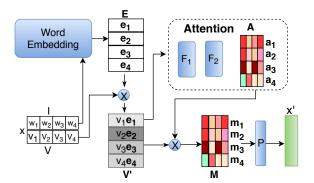


Figure 2: Dual-Attention in Feature Embedding.

In our proposed attention module, it also consists of spatial-wise and channel-wise attentions. First, we force spatial-wise attention to attend on a list of important words in a way that simply multiply word embeddings by term-frequency or tf-idf (whichever is provided in the feature matrix). It is worth noting that spatial-wise module does not involve any parameters, but it efficiently captures the importance of words with numerical statistics, like tf-idf. We demonstrate spatial-wise attention on the left side of Figure 2, where the input x = (I, V) contains bag-of-words vector $I = (w_1, w_2, \dots, w_n)^T \in \mathbb{R}^n$ and tf-idf vector $V = (v_1, v_2, \dots, v_n)^T \in \mathbb{R}^n$. Bag-ofwords I are fed into an embedding layer \mathbf{E} = $(\mathbf{e}_1, \mathbf{e}_2, \dots, \mathbf{e}_n)^T \in \mathbb{R}^{n \times C}$ to get the word embeddings, where $\mathbf{e}_j \in \mathbb{R}^C$ is word embedding vector of w_j . Then we multiply word embeddings by V to obtain weighted word embeddings: $\mathbf{V}' = (v_1 \mathbf{e}_1, v_2 \mathbf{e}_2, \dots, v_n \mathbf{e}_n)^T \in \mathbb{R}^{n \times C}.$

The channel attention is designed to emphasize the significant aspects by assigning different weights on bits in a word embedding. For example, in the word embedding of "apple", some of the bits may reflect fruit, while others may indicate the company name. To achieve this, we adopt the excitation network from the SENet (Hu et al., 2017) with a slight increase in model complexity. The excitation network includes two fully connected layers with a non-linearity activation function in between, see the top-right part in Figure 2:

$$\mathbf{A}^{T} = \sigma \left(F_2 \delta(F_1 \mathbf{V}^{T}) \right) = (\mathbf{a}_1, \mathbf{a}_2, \dots, \mathbf{a}_n) \quad (5)$$

wherein $\mathbf{A} \in \mathbb{R}^{n \times C}$, δ and σ refer to the two activation functions, *ReLU* and *Sigmoid*, $F_1 \in \mathbb{R}^{\frac{C}{r} \times C}$ and $F_2 \in \mathbb{R}^{C \times \frac{C}{r}}$ are the two fully connected layers, with word embedding size C and

Dataset	train	test	label	feature	cardinality	inst/L
Delicious*	12,920	3,185	983	500	19.03	312
Mediamill*	30,993	12,914	101	120	4.38	1,902
RCV*	623,847	155,962	2,456	47,236	4.79	1,219
IMDb	27,417	6,740	28	115,554	2.4	2,937
EURLex	15,539	3,909	3,993	5,000	5.31	26
Wiki10	14,146	6,616	30,938	101,938	18.64	9

Table 1: Dataset Characteristics: **train**, **test**, **label** and **feature** are the numbers of training, testing, labels and features respectively; **cardinality** is the average number of label per instance; **inst**/L is the average number of instances per label. * indicates only feature matrix is provided and no raw document.

reduction ratio r. After obtaining the attention matrix \mathbf{A} , we can apply those attentions to the weighted word embeddings to get a re-scaled word embedding matrix \mathbf{M} : $\mathbf{M} = \mathbf{V}' \circ \mathbf{A} = (\mathbf{m}_1, \mathbf{m}_2, \dots, \mathbf{m}_n)^T \in \mathbb{R}^{n \times C}$, which is computed via the element-wise product. The obtained attention matrix \mathbf{A} introduces dynamics conditioned on the input weighted word embeddings and further boosts feature discriminability. The last step is to feed the re-scaled embedding matrix into an average pooling to obtain the feature embedding $x' \in \mathbb{R}^C$. With the proposed spatial-wise and channel-wise attentions, Rank-AE can learn rich feature representations in an efficient way.

3 Experiments & Analysis

3.1 Dataset & Experiment Setup

Dataset. Our experiments are conducted on six extreme multi-label datasets and their characteristics are shown in Table 1, among which IMDb is crawled from online movie database² and the rest five datasets are downloaded from the extreme classification repository³. For datasets from the repository, we adopt the provided train/test split, and for IMDb we randomly choose 20% of the data as test set and the rest of 80% as training set. For all datasets, we reserve another 20% of training data as validation for tuning hyper-parameters. After tuning, all models are trained on the entire training set.

Among these datasets, three of them are only provided with BoW feature matrix: Delicious, Mediamill (dense feature matrix extracted from image data) and RCV, which are only feasible for the non-deep learning methods (SLEEC, FastXML, PDSparse) and Rank-AE. We provide

²https://www.imdb.com/

³http://manikvarma.org/downloads/XC/ XMLRepository.html

both feature matrix and raw documents for IMDb, EURLex and Wiki10, which are feasible for both deep learning and non-deep learning methods. For those data with both formats, we remove the words from the raw documents that do not have corresponding BoW features so that the vocabulary size is the same for both deep and non-deep learning methods.

Evaluation Metrics. To evaluate the performances of each model, we adopt the metrics that have been widely used in XML: Precision at top k (P@k), and the Normalized Discounted Cummulated Gains at top k (n@k) (Bhatia et al., 2015; Prabhu and Varma, 2014; Yen et al., 2016; Liu et al., 2017). P@k is a measure based on the fraction of correct predictions in the top k predicted scoring labels and n@k is a normalized metric for Discounted Cumulative Gain:

$$P@K = \frac{1}{k} \sum_{l \in rank_k(\hat{y})} y_l \tag{6}$$

$$DCG@K = \sum_{l \in rank_k(\hat{y})} \frac{y_l}{\log(l+1)}$$
(7)

$$nDCG@K = \frac{DCG@K}{\sum_{l=1}^{\min(k,|y|)} \frac{1}{\log(l+1)}}$$
(8)

wherein the $rank_k$ returns k largest indices of the prediction \hat{y} in a descending order, and |y| is the number of positive labels in ground truth. In the results, we report the average P@k and n@k on testing set with k = 1, 3, 5 respectively.

Hyper-parameters. In Rank-AE, we use the fixed neural network architecture, with two fully connected layers in both Encoder and Decoder, and one fully connected layer following Embedding & Atten network in Feature Embedding. We also fix most of the hyper-parameters, including hidden dimension h (100 for small number of labels data and 200 for large ones), word embedding size C = 100, and reduction ratio r = 4. The remaining hyper-parameters, such as balance λ between \mathcal{L}_h and \mathcal{L}_{ae} , margin m in \mathcal{L}_{ae} , and others (decay, learning rate) in the optimization algorithms, are tuned on validation set. In addition, if the vocabulary for BoW is available, e.g. IMDb and Wiki10, the Word Embedding component is initialized by Glove⁴, a pre-trained word embeddings of 100 dimensions; if it is not, e.g. Mediamill, Delicious and RCV, a random initialization is employed.

For the existing methods with the same train/test split, we take the scores from the original papers for SLEEC, FastXML and PD-Sparse directly. For the new datasets and splits, the hyperparameters are tuned on the validation set for all methods, as suggested in their papers.

3.2 Comparisons with Related Methods

We evaluate the proposed Rank-AE with other six state-of-the-art methods, SLEEC, FastXML, PD-Sparse, FastText, Bow-CNN and XML-CNN, which are the leading methods among their categories. Among them, FastText, Bow-CNN and XML-CNN only take raw documents, which are not available for Delicious, Mediamill and RCV datasets. For Rank-AE, we adopt the raw text as the input for IMDb, and feature matrix for the rest.

The performances evaluated on P@k and n@kwith k = 1, 3, 5 are summarized in Table 2 (a) and (b) separately. As reported, Rank-AE reaches the best performances on two datasets (IMDb and EURLex) out of 6 datasets, while SLEEC achieves the best performances on Mediamill and Wiki10, and FastXML performs the best on Delicious and RCV. In general, SLEEC and FastXML are very competitive to each other in non-deep learning methods, but PD-Sparse performs worse. Rank-AE always performs better than PD-Sparse with at least 1% increase, up to almost 20% improvement on Delicious data. When compared with FastXML, Rank-AE outperforms on 4 datasets with 1% to 10% growth, but underperforms on Delicious and RCV with 1% decrease. SLEEC, as the best non-deep learning method in our experiments, performs almost identical to Rank-AE, but on IMDb data, it performs $7\% \sim 15\%$ less than non-deep methods, and even worse than Rank-AE.

Comparing Rank-AE with deep learning methods, we narrow down to three datasets with available raw documents: IMDb, EURLex and Wiki10. As shown in Table 2, FastText and Bow-CNN, not planned for XML but for multi-class, perform much worse than XML-CNN and Rank-AE as expected. On the other hand, XML-CNN achieves close performance to Rank-AE: with similar performance on IMDb dataset, but lower scores on EURLex and Wiki10 with 2% drop in P@k and n@k. In spite of this, Rank-AE, trained on feature matrix for EURLex and Wiki10, surprisingly performs better than XML-CNN on raw data.

In the comparisons, there is no such method that

⁴https://nlp.stanford.edu/projects/
glove/

Dataset	Metrics	SLEEC	FastXML	PD-Sparse	FastText	Bow-CNN	XML-CNN	Rank-AE
	P@1	67.59	69.61	51.82	-	-	-	69.26
Delicious	P@3	61.38	64.12	44.18	-	-	-	62.72
	P@5	56.56	59.27	38.95	-	-	-	57.63
	P@1	87.82	84.22	81.86	-	-	-	86.53
Mediamill	P@3	73.45	67.33	62.52	-	-	-	70.17
	P@5	59.17	53.04	45.11	-	-	-	55.44
	P@1	90.25	91.23	90.08	-	-	-	90.9
RCV	P@3	72.42	73.51	72.03	-	_	-	72.82
	P@5	51.88	53.31	51.09	-	_	-	52.05
	P@1	51.37	66.45	66.84	69.55	66.59	75.55	75.91
IMDb	P@3	34.46	48.32	46.29	48.76	48.42	52.59	52.66
INIDO	P@5	27.34	36.28	35.04	36.53	36.56	38.90	38.48
	P@1	79.26	71.36	76.43	71.51	64.99	76.38	79.52
EURLex	P@3	64.30	59.90	60.37	60.37	51.68	62.81	65.14
LUKLEX	P@5	52.33	50.39	49.72	50.41	42.32	51.41	53.14 53.18
	P@3 P@1							
11/11 110		85.88	83.03	81.03	68.86	81.16	84.11	83.6
Wiki10	P@3	72.98	67.47	57.36	54.65	50.67	70.24	72.07
	P@5	62.70	57.76	44.10	47.61	36.03	59.87	62.07
Rank Score	avg	2.83	3.33	4.56	4.56	5.78	2.56	1.78
1	Table (a): 1	P@k: Prec	ision at top	k and average	e ranking so	cores for diffe	erent methods	
Dataset	Metrics	SLEEC	FastXML	PD-Sparse	FastText	Bow-CNN	XML-CNN	Rank-AE
	n@1	67.59	69.61	51.82	-	-	-	69.26
Delicious	n@3	62.87	65.47	46.00	-	-	-	64.16
	n@5 n@1	59.28 87.82	61.90 84.22	42.02 81.86	-	-	-	60.39 86.53
Mediamill	n@1 n@3	87.82 81.50	84.22 75.41	70.21	-	-	-	80.53 78.36
Wieuramm	n@5	79.22	72.37	63.71	-	-	-	75.28
	n@1	90.25	91.23	90.08	-	-	-	90.9
RCV	n@3	88.86	89.63	88.50	-	-	-	89.29
	n@5	89.49	90.33	88.79	-	-	-	89.75
	n@1	51.37	66.45	66.84	69.55	66.59	75.55	75.91
IMDb	n@3	49.75	67.14	64.84	68.47	67.26	74.02	73.5
	n@5	54.43	71.72	69.69	72.99	72.07	78.48	77.37
	n@1	79.26	71.36	76.43	71.51	64.99 55.02	76.38	79.52
EURLex	n@3 n@5	68.13 61.60	62.87 58.06	64.31 58.78	63.32 58.56	55.03 49.92	66.28 60.32	68.76 62.33
	n@3	85.88	83.00	81.03	68.86	81.16	84.11	83.6
Wiki10	n@3	65.66 76.02	75.35	62.62	56.72	56.14	73.52	74.78
	n@5	68.13	63.36	52.03	51.19	45.29	65.50	67.18
Rank Score	avg	2.83	3.22	4.33	4.67	5.78	2.56	1.89
- and Score	<u> </u>	2.05		1.55	1.07	<u> </u>	2.50	1.02

Table (b): n@k: nDCG at top k and average ranking scores for different methods.

Table 2: Comparisons with other methods. '-' indicates unavailable due to raw documents are not available for these deep learning methods, and number in **bold** is the best result in the line.

could perform the best on all datasets. We discover that each dataset has its own intrinsic properties, such as diversity of labels, number of features, average number of relevant labels per instance and average number of training instances per label, see Table 1. All those properties will affect training procedure, for example, how much flexibility a model should be in order to explain labels well by the given training data. Because those factors are always changing from data to data, they also influence the performances on different models. In order to have a reasonable comparisons, we report the average ranking score for each method. To compute the average ranks, we first rank the methods based on their performance in each row in Table (a) and Table (b), then average them through all rows, and report the final ranking scores in the last row of each table. The average ranking scores show that Rank-AE is the best model with ranking scores 1.78 in P@k and 1.89 in n@k.

3.3 Comparisons with Noise Labels

As mentioned previously, noisy labels in XML are a quite common issue in the real-world applications (Yeh et al., 2017; Ghosh et al., 2017), but our proposed marginal ranking loss naturally mitigates this problem. Since IMDb is a real-world dataset with relatively clean labels, we conduct the noise experiments on it. In the experiments, we control the noise labels in two different ways: 1) missing labels: changing each positive label from $y_l = 1$ to $y_l = 0$ with certain rate, 2) both

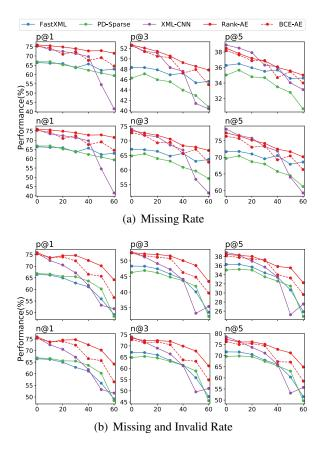


Figure 3: Comparisons on noisy labelling IMDb data.

missing and invalid labels: flipping either from positive to negative or from negative to positive with a noise rate. The noise rates are varied from 0% to 60% on 80% of the training set, and the rest of 20% is noise-free validation set for model selection. We select five algorithms: FastXML, PD-Sparse, XML-CNN, Rank-AE and BCE-AE, wherein BCE-AE is our proposed method but using binary cross-entropy loss in $\mathcal{L}_{ae}(y, y')$. Comparing BCE-AE with Rank-AE can be used to verify whether the robustness to label noise is due to the use of marginal ranking loss.

The performances are reported on the same clean test set, shown in Figure 3. Rank-AE consistently outperforms other four approaches and has the best robustness tolerating noise labels. Besides, FastXML and PD-Sparse are more tolerant to missing noises than XML-CNN, which may due to XML-CNN has greater capacity and thus more prone to over-fitting the noise. Furthermore, when comparing Rank-AE with BCE-AE, both of which share the same structure but have different loss functions, the proposed marginal-based ranking loss seems to be robuster than binary crossentropy loss.

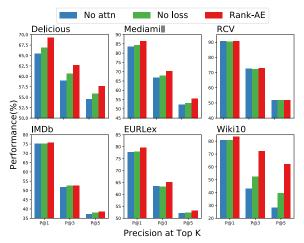


Figure 4: Precision at top k comparisons: No attn is no attention Rank-AE; No loss is using binary cross entropy lose instead of marginal ranking loss; Rank-AE is our proposed model.

3.4 More Analysis in Rank-AE

Ablation Study. The effectiveness and robustness of Rank-AE have been demonstrated in the previous section. However, it is not clear to us yet that if the effectiveness benefits from the proposed components, such as attention mechanism and marginal ranking loss. To further understand the impacts from these two factors, we conduct a controlling experiment with three different settings: 1) removing the Attention component Ain Figure 2 from Rank-AE, in which case V' is directly passed to the average pooling to obtain x', called **No attn**; or 2) examining the performances by replacing the marginal ranking loss (\mathcal{L}_{ae}) with a binary cross entropy loss, named No loss; or 3) keeping the original Rank-AE without any change. In Figure 4, P@k is reported on the six datasets for the ablation experiment, because n@k is similar to P@k, thus eliminated here. The comparisons results show that Rank-AE without any change works better than the other two on all datasets consistently, especially on Wiki10. First, channel-attention extracts richer information from the word embeddings by introducing the channel Thus, it is more suitable when clasweights. sification tasks become more complicated and a word more likely represents multiple aspects. Second, Rank-AE gains some advantage of tolerating noise labels with marginal ranking loss comparing to BCE loss. We could even further infer that IMDb and RCV may have relatively less noise labels since the performance does not benefit much from the marginal ranking loss.

Labels:[Crime_Thriller]

52 secret fling between a man and his mistress leads to blackmail and murder an manufacturer with a fancy car a nice house and a wife running for city council has his lifeoverturned when three masked blackmailers appear with a video tape of and his young mistress been set up and they want 105000 protect his wifes political ambitions wont goto the police instead he shines them on and then doesnt pay up their demands so he goes on the offensive tracking them down and trying to turn one against the othersociopathic leader responds with violence toward the mistress and menace toward wife let up and pay off or can he find some other solution

Labels:[Drama_Romance_Sci-Fi]

2046 women who enter a science fiction authors life over the course of a few years after the author loses the woman he considers his one true love story evolves around the maincharacter who writes a novel about a mysterious train that leaves for a place called 2046 every once in a while who boards that train has the same intention which is to recapture their lost memories is said that in 2046 nothing ever changed knows for sure if it was true because nobody who went there had ever come back except for one had been there butchose to leave wanted to change

Labels:[Drama_History_War]

drama centered on the final battle that will determine the border between north and south the end of the an uneasy ceasefire is ordered but out on the front line of the fiercefighting continues race to capture a strategic point to determine a **new border between** the two is the ultimate prize bullet is then found in the body of dead company commander of the army bullet that killed the company commander belongs to the army of the is ordered to go out into the front line and investigate the murder arrives in the he is surprised to findhis old friend commanding troops in the believed was dead their younger years was a meek student but he eventually became the leader of company as a lieutenant situation inthe company raises many flags in the eyes of wear uniforms inside due to the cold weather a 20yearold leads troops as a captain and the reappearance of his old friendcountdown to the ceasefire begins as the lives of countless soldiers fall to the wayside

Figure 5: Visualization for Attention in Rank-AE. The labels are movie genres split by underline, and the input is a movie story line.

Channel-Attention Visualization. Our channelattention is implemented by an excitation network, which is adopted from SENet (Hu et al., 2017) and only applied to images before. To demonstrate its effectiveness and feasibility on textual data, we employ the visualization tool (Lin et al., 2017) to highlight important words based on the attention output. Specifically, we run our method on IMDb dataset, wherein each instance is a movie story associated with relevant genres as labels. Instead of extracting \mathbf{V}' matrix using the proposed spatialwise attention, we obtain a fixed size embeddings from a bidirectional LSTM on variable length of sentence, fed to our channel-attention network. Through the channel-attention network, we can observe the attention matrix A for each input document. By summing up the attention weights of each word embedding vector, we can visualize the overall attention for that word with the visualization tool⁵. We randomly select three movies from IMDb testing set (See Figure 5). By looking at the highlighted regions, we can see that the proposed channel-attention is able to focus more on the words that are highly related to the topics.

4 Conclusion

In this paper, we propose a marginal ranking loss, which not only predicts comparable labels scores between labels, more suitable for ranking metrics, but also consistently performs better on noisy labeling data, with both missing and invalid labels. In addition, the dual-attention component allows Rank-AE to learn more powerful feature representations efficiently. By integrating those components, Rank-AE usually achieves the best or the second best on six benchmark XML datasets comparing with other outstanding methods in state-ofthe-art.

Acknowledgements

Most of this work was done when Bingyu Wang and Wei Sun were interning at JD.Com Inc. We thank Javed Aslam, Virgil Pavlu and Cheng Li from Khoury College of Computer Sciences at Northeastern University for comments that greatly improved the manuscript. We would also like to show our gratitude to our anonymous NAACL-HLT reviwers for the helpful suggestions to make the paper better.

⁵The visualization tool is provided by https://github.com/kaushalshetty/ Structured-Self-Attention

References

- Rahul Agrawal, Archit Gupta, Yashoteja Prabhu, and Manik Varma. 2013. Multi-label learning with millions of labels: Recommending advertiser bid phrases for web pages. In *Proceedings of the 22nd international conference on World Wide Web*, pages 13–24. ACM.
- Rohit Babbar and Bernhard Schölkopf. 2017. Dismec: distributed sparse machines for extreme multi-label classification. In *Proceedings of the Tenth ACM International Conference on Web Search and Data Mining*, pages 721–729. ACM.
- Simon Baker and Anna Korhonen. 2017. Initializing neural networks for hierarchical multi-label text classification. *BioNLP 2017*, pages 307–315.
- Krishnakumar Balasubramanian and Guy Lebanon. 2012. The landmark selection method for multiple output prediction. *arXiv preprint arXiv:1206.6479*.
- Kush Bhatia, Himanshu Jain, Purushottam Kar, Manik Varma, and Prateek Jain. 2015. Sparse local embeddings for extreme multi-label classification. In *Ad*vances in Neural Information Processing Systems, pages 730–738.
- Krzysztof Dembczynski, Weiwei Cheng, and Eyke Hüllermeier. 2010. Bayes optimal multilabel classification via probabilistic classifier chains. In *ICML*, volume 10, pages 279–286.
- Nadia Ghamrawi and Andrew McCallum. 2005. Collective multi-label classification. In *Proceedings of the 14th ACM international conference on Information and knowledge management*, pages 195–200. ACM.
- Aritra Ghosh, Himanshu Kumar, and PS Sastry. 2017. Robust loss functions under label noise for deep neural networks. In *AAAI*, pages 1919–1925.
- Edouard Grave, Tomas Mikolov, Armand Joulin, and Piotr Bojanowski. 2017. Bag of tricks for efficient text classification. In *Proceedings of the 15th Conference of the European Chapter of the Association for Computational Linguistics, EACL*, pages 3–7.
- Hamideh Hajiabadi, Diego Molla-Aliod, and Reza Monsefi. 2017. On extending neural networks with loss ensembles for text classification. *arXiv preprint arXiv:1711.05170*.
- Bharath Hariharan, SVN Vishwanathan, and Manik Varma. 2012. Efficient max-margin multi-label classification with applications to zero-shot learning. *Machine learning*, 88(1-2):127–155.
- Jie Hu, Li Shen, and Gang Sun. 2017. Squeezeand-excitation networks. *arXiv preprint arXiv:1709.01507*, 7.
- Rie Johnson and Tong Zhang. 2014. Effective use of word order for text categorization with convolutional neural networks. *arXiv preprint arXiv:1412.1058*.

- Yoon Kim. 2014. Convolutional neural networks for sentence classification. *arXiv preprint arXiv:1408.5882*.
- Gakuto Kurata, Bing Xiang, and Bowen Zhou. 2016. Improved neural network-based multi-label classification with better initialization leveraging label cooccurrence. In Proceedings of the 2016 Conference of the North American Chapter of the Association for Computational Linguistics: Human Language Technologies, pages 521–526.
- John Lafferty, Andrew McCallum, and Fernando CN Pereira. 2001. Conditional random fields: Probabilistic models for segmenting and labeling sequence data.
- Cheng Li, Bingyu Wang, Virgil Pavlu, and Javed Aslam. 2016. Conditional bernoulli mixtures for multi-label classification. In *International Conference on Machine Learning*, pages 2482–2491.
- Zhouhan Lin, Minwei Feng, Cicero Nogueira dos Santos, Mo Yu, Bing Xiang, Bowen Zhou, and Yoshua Bengio. 2017. A structured self-attentive sentence embedding. arXiv preprint arXiv:1703.03130.
- Zijia Lin, Guiguang Ding, Mingqing Hu, and Jianmin Wang. 2014. Multi-label classification via featureaware implicit label space encoding. In *International conference on machine learning*, pages 325– 333.
- Jingzhou Liu, Wei-Cheng Chang, Yuexin Wu, and Yiming Yang. 2017. Deep learning for extreme multi-label text classification. In *Proceedings of the* 40th International ACM SIGIR Conference on Research and Development in Information Retrieval, pages 115–124. ACM.
- Yashoteja Prabhu and Manik Varma. 2014. Fastxml: A fast, accurate and stable tree-classifier for extreme multi-label learning. In *Proceedings of the 20th ACM SIGKDD international conference on Knowledge discovery and data mining*, pages 263–272. ACM.
- Jesse Read, Bernhard Pfahringer, Geoff Holmes, and Eibe Frank. 2011. Classifier chains for multi-label classification. *Machine learning*, 85(3):333.
- Scott Reed, Honglak Lee, Dragomir Anguelov, Christian Szegedy, Dumitru Erhan, and Andrew Rabinovich. 2014. Training deep neural networks on noisy labels with bootstrapping. *arXiv preprint arXiv:1412.6596*.
- Xiaobo Shen, Weiwei Liu, Ivor Wai-Hung Tsang, Quansen Sun, and Yew-Soon Ong. 2018. Compact multi-label learning. In *AAAI*.
- Farbound Tai and Hsuan-Tien Lin. 2012. Multilabel classification with principal label space transformation. *Neural Computation*, 24(9):2508–2542.

- Grigorios Tsoumakas and Ioannis Katakis. 2007. Multi-label classification: An overview. *International Journal of Data Warehousing and Mining* (*IJDWM*), 3(3):1–13.
- Jason Weston, Ameesh Makadia, and Hector Yee. 2013. Label partitioning for sublinear ranking. In *International Conference on Machine Learning*, pages 181–189.
- Sanghyun Woo, Jongchan Park, Joon-Young Lee, and In So Kweon. 2018. Cbam: Convolutional block attention module. In *Proc. of European Conf. on Computer Vision (ECCV)*.
- Chih-Kuan Yeh, Wei-Chieh Wu, Wei-Jen Ko, and Yu-Chiang Frank Wang. 2017. Learning deep latent space for multi-label classification. In *AAAI*, pages 2838–2844.
- Ian EH Yen, Xiangru Huang, Wei Dai, Pradeep Ravikumar, Inderjit Dhillon, and Eric Xing. 2017. Ppdsparse: A parallel primal-dual sparse method for extreme classification. In *Proceedings of the 23rd* ACM SIGKDD International Conference on Knowledge Discovery and Data Mining, pages 545–553. ACM.
- Ian En-Hsu Yen, Xiangru Huang, Pradeep Ravikumar, Kai Zhong, and Inderjit Dhillon. 2016. Pdsparse: A primal and dual sparse approach to extreme multiclass and multilabel classification. In *International Conference on Machine Learning*, pages 3069–3077.
- Hsiang-Fu Yu, Prateek Jain, Purushottam Kar, and Inderjit Dhillon. 2014. Large-scale multi-label learning with missing labels. In *International conference on machine learning*, pages 593–601.
- Min-Ling Zhang and Zhi-Hua Zhou. 2014. A review on multi-label learning algorithms. *IEEE transactions on knowledge and data engineering*, 26(8):1819–1837.
- Yi Zhang and Jeff Schneider. 2011. Multi-label output codes using canonical correlation analysis. In *Proceedings of the fourteenth international conference on artificial intelligence and statistics*, pages 873–882.
- Arkaitz Zubiaga. 2012. Enhancing navigation on wikipedia with social tags. *arXiv preprint arXiv:1202.5469*.