Relational Knowledge Distillation

Wonpyo Park^{*} POSTECH Dongju Kim POSTECH Yan Lu Microsoft Research Minsu Cho POSTECH

http://cvlab.postech.ac.kr/research/RKD/

Abstract

Knowledge distillation aims at transferring knowledge acquired in one model (a teacher) to another model (a student) that is typically smaller. Previous approaches can be expressed as a form of training the student to mimic output activations of individual data examples represented by the teacher. We introduce a novel approach, dubbed relational knowledge distillation (RKD), that transfers mutual relations of data examples instead. For concrete realizations of RKD, we propose distance-wise and angle-wise distillation losses that penalize structural differences in relations. Experiments conducted on different tasks show that the proposed method improves educated student models with a significant margin. In particular for metric learning, it allows students to outperform their teachers' performance, achieving the state of the arts on standard benchmark datasets.

1. Introduction

Recent advances in computer vision and artificial intelligence have largely been driven by deep neural networks with many layers, and thus current state-of-the-art models typically require a high cost of computation and memory in inference. One promising direction for mitigating this computational burden is to transfer knowledge in the cumbersome model (a teacher) into a small model (a student). To this end, there exist two main questions: (1) 'what constitutes the knowledge in a learned model?' and (2) 'how to transfer the knowledge into another model?'. Knowledge distillation (or transfer) (KD) methods [3, 4, 11] assume the knowledge as a learned mapping from inputs to outputs, and transfer the knowledge by training the student model with the teacher's outputs (of the last or a hidden layer) as targets. Recently, KD has turned out to be very effective not only in training a student model [1, 11, 12, 27, 47] but also in improving a teacher model itself by self-distillation [2, 9, 45]. In this work, we revisit KD from a perspective of the lin-

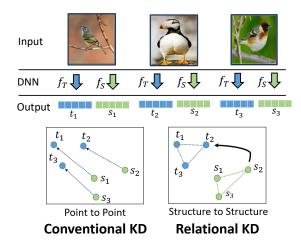


Figure 1: Relational Knowledge Distillation. While conventional KD transfers individual outputs from a teacher model (f_T) to a student model (f_S) point-wise, our approach transfers relations of the outputs structure-wise. It can be viewed as a generalization of conventional KD.

guistic structuralism [19], which focuses on structural relations in a semiological system. Saussure's concept of the relational identity of signs is at the heart of structuralist theory; "In a language, as in every other semiological system, what distinguishes a sign is what constitutes it" [30]. In this perspective, the meaning of a sign depends on its relations with other signs within the system; a sign has no absolute meaning independent of the context.

The central tenet of our work is that what constitutes the knowledge is better presented by *relations* of the learned representations than individuals of those; an individual data example, *e.g.*, an image, obtains a meaning in relation to or in contrast with other data examples in a system of representation, and thus primary information lies in the structure in the data embedding space. On this basis, we introduce a novel approach to KD, dubbed *Relational Knowledge Distillation* (RKD), that transfers structural relations of outputs rather than individual outputs themselves (Figure 1). For its concrete realizations, we propose two RKD losses: distance-wise (second-order) and angle-wise (third-

^{*}The work was done when Wonpyo Park was an intern at MSR.

order) distillation losses. RKD can be viewed as a generalization of conventional KD, and also be combined with other methods to boost the performance due to its complementarity with conventional KD. In experiments on metric learning, image classification, and few-shot learning, our approach significantly improves the performance of student models. Extensive experiments on the three different tasks show that knowledge lives in the relations indeed, and RKD is effective in transferring the knowledge.

2. Related Work

There has been a long line of research and development on transferring knowledge from one model to another. Breiman and Shang [3] first proposed to learn singletree models that approximate the performance of multipletree models and provide better interpretability. Similar approaches for neural networks have been emerged in the work of Bucilua *et al.* [4], Ba and Caruana [1], and Hinton et al. [11], mainly for the purpose of model compression. Bucilua et al. compress an ensemble of neural networks into a single neural network. Ba and Caruana [1] increase the accuracy of a shallow neural network by training it to mimic a deep neural network with penalizing the difference of logits between the two networks. Hinton et al. [11] revive this idea under the name of KD that trains a student model with the objective of matching the softmax distribution of a teacher model. Recently, many subsequent papers have proposed different approaches to KD. Romero et al. [27] distill a teacher using additional linear projection layers to train a relatively narrower students. Instead of imitating output activations of the teacher, Zagoruyko and Komodakis [47] and Huang and Wang [12] transfer an attention map of a teacher network into a student, and Tarvainen and Valpola [36] introduce a similar approach using mean weights. Sau et al. [29] propose a noise-based regularizer for KD while Lopes et al. [17] introduce data-free KD that utilizes metadata of a teacher model. Xu et al. [43] propose a conditional adversarial network to learn a loss function for KD. Crowley et al. [8] compress a model by grouping convolution channels of the model and training it with an attention transfer. Polino et al. [25] and Mishra and Marr [20] combine KD with network quantization, which aims to reduce bit precision of weights and activations.

A few recent papers [2, 9, 45] have shown that distilling a teacher model into a student model of identical architecture, *i.e.*, self-distillation, can improve the student over the teacher. Furlanello *et al.* [9] and Bagherinezhad *et al.* [2] demonstrate it by training the student using softmax outputs of the teacher as ground truth over generations. Yim *et al.* [45] transfers output activations using Gramian matrices and then fine-tune the student. We also demonstrate that RKD strongly benefits from self-distillation.

KD has also been investigated beyond supervised learn-

ing. Lopez-Paz *et al.* [18] unify two frameworks [11, 38] and extend it to unsupervised, semi-supervised, and multitask learning scenarios. Radosavovic *et al.* [26] generate multiple predictions from an example by applying multiple data transformations on it, then use an ensemble of the predictions as annotations for omni-supervised learning.

With growing interests in KD, task-specific KD methods have been proposed for object detection [5, 6, 37], face model compression [24], and image retrieval and Re-ID [7]. Notably, the work of Chen *et al.* [7] proposes a KD technique for metric learning that transfers similarities between images using a rank loss. In the sense that they transfer relational information of ranks, it has some similarity with ours. Their work, however, is only limited to metric learning whereas we introduce a general framework for RKD and demonstrate its applicability to various tasks. Furthermore, our experiments on metric learning show that the proposed method outperforms [7] with a significant margin.

3. Our Approach

In this section we first revisit conventional KD and introduce a general form of RKD. Then, two simple yet effective distillation losses will be proposed as instances of RKD.

Notation. Given a teacher model T and a student model S, we let f_T and f_S be functions of the teacher and the student, respectively. Typically the models are deep neural networks and in principle the function f can be defined using output of any layer of the network (*e.g.*, a hidden or softmax layer). We denote by \mathcal{X}^N a set of N-tuples of distinct data examples, *e.g.*, $\mathcal{X}^2 = \{(x_i, x_j) | i \neq j\}$ and $\mathcal{X}^3 = \{(x_i, x_j, x_k) | i \neq j \neq k\}$.

3.1. Conventional knowledge distillation

In general, conventional KD methods [1, 2, 8, 11, 12, 25, 27, 45, 47] can commonly be expressed as minimizing the objective function:

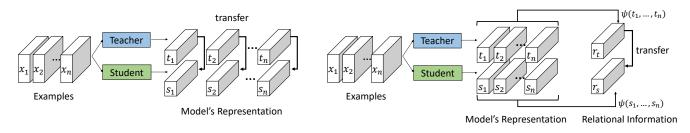
$$\mathcal{L}_{\text{IKD}} = \sum_{x_i \in \mathcal{X}} l\big(f_T(x_i), f_S(x_i)\big),\tag{1}$$

where l is a loss function that penalizes the difference between the teacher and the student.

For example, the popular work of Hinton *et al.* [11] uses pre-softmax outputs for f_T and f_S , and puts softmax (with temperature τ) and Kullback-Leibler divergence for *l*:

$$\sum_{x_i \in \mathcal{X}} \mathrm{KL}\left(\mathrm{softmax}\left(\frac{f_T(x_i)}{\tau}\right), \mathrm{softmax}\left(\frac{f_S(x_i)}{\tau}\right)\right).$$
(2)

The work of Romero *et al.* [27] propagates knowledge of hidden activations by setting f_T and f_S to be outputs of hidden layers, and l to be squared Euclidean distance. As



Individual Knowledge Distillation

Relational Knowledge Distillation

Figure 2: Individual knowledge distillation (IKD) vs. relational knowledge distillation (RKD). While conventional KD (IKD) transfers individual outputs of the teacher directly to the student, RKD extracts relational information using a relational potential function $\psi(\cdot)$, and transfers the information from the teacher to the student.

the hidden layer output of the student usually has a smaller dimension than that of the teacher, a linear mapping β is introduced to bridge the different dimensions:

$$\sum_{x_i \in \mathcal{X}} \left\| f_T(x_i) - \beta \big(f_S(x_i) \big) \right\|_2^2.$$
(3)

Likewise, many other methods [1, 2, 8, 12, 25, 45, 47] can also be formulated as a form of Eq. (1). Essentially, conventional KD transfers *individual* outputs of the teacher to the student. We thus call this category of KD methods as *Individual KD* (IKD).

3.2. Relational knowledge distillation

RKD aims at transferring structural knowledge using mutual relations of data examples in the teacher's output presentation. Unlike conventional approaches, it computes a relational potential ψ for each *n*-tuple of data examples and transfers information through the potential from the teacher to the student.

For notational simplicity, let us define $t_i = f_T(x_i)$ and $s_i = f_S(x_i)$. The objective for RKD is expressed as

$$\mathcal{L}_{\text{RKD}} = \sum_{(x_1,...,x_n)\in\mathcal{X}^N} l\big(\psi(t_1,...,t_n),\psi(s_1,...,s_n)\big), \quad (4)$$

where $(x_1, x_2, ..., x_n)$ is a *n*-tuple drawn from \mathcal{X}^N , ψ is a relational potential function that measures a relational energy of the given *n*-tuple, and *l* is a loss that penalizes difference between the teacher and the student. RKD trains the student model to form the same relational structure with that of the teacher in terms of the relational potential function used. Thanks to the potential, it is able to transfer knowledge of high-order properties, which is invariant to lower-order properties, even regardless of difference in output dimensions between the teacher and the student. RKD can be viewed as a generalization of IKD in the sense that Eq. (4) above reduces to Eq. (1) when the relation is unary (N = 1) and the potential function ψ is identity. Figure 2 illustrates comparison between IKD and RKD.

As expected, the relational potential function ψ plays a crucial role in RKD; the effectiveness and efficiency of RKD relies on the choice of the potential function. For example, a higher-order potential may be powerful in capturing a higher-level structure but be more expensive in computation. In this work, we propose two simple yet effective potential functions and corresponding losses for RKD, which exploit pairwise and ternary relations of examples, respectively: *distance-wise* and *angle-wise* losses.

3.2.1 Distance-wise distillation loss

Given a pair of training examples, *distance-wise* potential function ψ_D measures the Euclidean distance between the two examples in the output representation space:

$$\psi_{\rm D}(t_i, t_j) = \frac{1}{\mu} \left\| t_i - t_j \right\|_2, \tag{5}$$

where μ is a normalization factor for distance. To focus on relative distances among other pairs, we set μ to be the average distance between pairs from \mathcal{X}^2 in the mini-batch:

$$\mu = \frac{1}{|\mathcal{X}^2|} \sum_{(x_i, x_j) \in \mathcal{X}^2} \|t_i - t_j\|_2.$$
 (6)

Since distillation attempts to match the distance-wise potentials between the teacher and the student, this mini-batch distance normalization is useful particularly when there is a significant difference in scales between teacher distances $||t_i - t_j||_2$ and student distances $||s_i - s_j||_2$, e.g., due to the difference in output dimensions. In our experiments, we observed that the normalization provides more stable and faster convergence in training.

Using the distance-wise potentials measured in both the teacher and the student, a distance-wise distillation loss is defined as

$$\mathcal{L}_{\text{RKD-D}} = \sum_{(x_i, x_j) \in \mathcal{X}^2} l_\delta \big(\psi_{\text{D}}(t_i, t_j), \psi_{\text{D}}(s_i, s_j) \big), \quad (7)$$

where l_{δ} is Huber loss, which is defined as

$$l_{\delta}(x,y) = \begin{cases} \frac{1}{2}(x-y)^2 & \text{for } |x-y| \le 1, \\ |x-y| - \frac{1}{2}, & \text{otherwise.} \end{cases}$$
(8)

The distance-wise distillation loss transfers the relationship of examples by penalizing distance differences between their output representation spaces. Unlike conventional KD, it does not force the student to match the teacher's output directly, but encourages the student to focus on distance structures of the outputs.

3.2.2 Angle-wise distillation loss

Given a triplet of examples, an angle-wise relational potential measures the angle formed by the three examples in the output representation space:

$$\psi_{\mathbf{A}}(t_i, t_j, t_k) = \cos \angle t_i t_j t_k = \langle \mathbf{e}^{ij}, \mathbf{e}^{kj} \rangle$$
(9)
where $\mathbf{e}^{ij} = \frac{t_i - t_j}{\|t_i - t_j\|_2}, \mathbf{e}^{kj} = \frac{t_k - t_j}{\|t_k - t_j\|_2}.$

Using the angle-wise potentials measured in both the teacher and the student, an angle-wise distillation loss is defined as

$$\mathcal{L}_{\text{RKD-A}} = \sum_{(x_i, x_j, x_k) \in \mathcal{X}^3} l_\delta \big(\psi_{\text{A}}(t_i, t_j, t_k), \psi_{\text{A}}(s_i, s_j, s_k) \big),$$
(10)

where l_{δ} is the Huber loss. The *angle-wise* distillation loss transfers the relationship of training example embeddings by penalizing angular differences. Since an angle is a higher-order property than a distance, it may be able to transfer relational information more effectively, giving more flexibility to the student in training. In our experiments, we observed that the angle-wise loss often allows for faster convergence and better performance.

3.2.3 Training with RKD

During training, multiple distillation loss functions, including the proposed RKD losses, can be used either alone or together with task-specific loss functions, *e.g.*, cross-entropy for classification. Therefore, the overall objective has a form of

$$\mathcal{L}_{\text{task}} + \lambda_{\text{KD}} \cdot \mathcal{L}_{\text{KD}}, \qquad (11)$$

where \mathcal{L}_{task} is a task-specific loss for the task at hand, \mathcal{L}_{KD} is a knowledge distillation loss, and λ_{KD} is a tunable hyperparameter to balance the loss terms. When multiple KD losses are used during training, each loss is weighted with a corresponding balancing factor. In sampling tuples of examples for the proposed distillation losses, we simply use all possible tuples (*i.e.*, pairs or triplets) from examples in a given mini-batch.

3.2.4 Distillation target layer

For RKD, the distillation target function f can be chosen as output of any layer of teacher/student networks in principle. However, since the distance/angle-wise losses do not transfer individual outputs of the teacher, it is not adequate to use them *alone* to where the individual output values themselves are crucial, *e.g.*, softmax layer for classification. In that case, it needs to be used together with IKD losses or task-specific losses. In most of the other cases, RKD is applicable and effective in our experience. We demonstrate its efficacy in the following section.

4. Experiments

We evaluate RKD on three different tasks: metric learning, classification, and few-shot learning. Throughout this section, we refer to RKD with the distance-wise loss as RKD-D, that with angle-wise loss as RKD-A, and that with two losses together as RKD-DA. When the proposed losses are combined with other losses during training, we assign respective balancing factors to the loss terms. We compare RKD with other KD methods, *e.g.*, FitNet [27]¹, Attention [47] and HKD (Hinton's KD) [11]. For metric learning, we conduct an additional comparison with Dark-Rank [7] which is a KD method specifically designed for metric learning. For fair comparisons, we tune hyperparameters of the competing methods using grid search.

Our code used for experiments is available online: http://cvlab.postech.ac.kr/research/RKD/.

4.1. Metric learning

We first evaluate the proposed method on metric learning where relational knowledge between data examples appears to be most relevant among other tasks. Metric learning aims to train an embedding model that projects data examples onto a manifold where two examples are close to each other if they are semantically similar and otherwise far apart. As embedding models are commonly evaluated on image retrieval, we validate our approach using image retrieval benchmarks of CUB-200-2011 [40], Cars 196 [14], and Stanford Online Products [21] datasets and we follow the train/test splits suggested in [21]. For the details of the datasets, we refer the readers to the corresponding papers.

For an evaluation metric, recall@K is used. Once all test images are embedded using a model, each test image is used as a query and top K nearest neighbor images are retrieved from the test set excluding the query. Recall for the query is considered 1 if the retrieved images contain the same category with the query. Recall@K are computed by taking the average recall over the whole test set.

¹When FitNet is used, following the original paper, we train the model with two stages: (1) train the model with FitNet loss, and (2) fine-tune the model with the task-specific loss at hand.

Table 1: Recall@1 on CUB-200-2011 and Cars 196. The teacher is based on ResNet50-512. Model-*d* refers to a network with *d* dimensional embedding. 'O' indicates models trained with ℓ^2 normalization, while 'X' represents ones without it.

	Baseline (Triplet [31])	FitNet [27]	Attention [47]	DarkRank [7]	RKD-D	Ours RKD-A	RKD-DA
$\ell 2$ normalization	0	0	0	0	0 / X	0 / X	0 / X
ResNet18-16	37.71	42.74	37.68	46.84	46.34 / 48.09	45.59 / 48.60	45.76/48.14
ResNet18-32	44.62	48.60	45.37	53.53	52.68 / 55.72	53.43 / 55.15	53.58 / 54.88
ResNet18-64	51.55	51.92	50.81	56.30	56.92 / 58.27	56.77 / 58.44	57.01 / 58.68
ResNet18-128	53.92	54.52	55.03	57.17	58.31 / 60.31	58.41 / 60.92	59.69 / 60.67
ResNet50-512	61.24		-				
			(b) Pecults on ($C_{are} = 106 [14]$			

(a) Results on CUB-200-2011 [40]

(b)	Results	on Cars	196	[14]

	Baseline (Triplet [31])	FitNet [27]	Attention [47]	DarkRank [7]	RKD-D	Ours RKD-A	RKD-DA
$\ell 2$ normalization	0	0	0	0	O / X	O / X	0 / X
ResNet18-16	45.39	57.46	46.44	64.00	63.23 / 66.02	61.39 / 66.25	61.78 / 66.04
ResNet18-32	56.01	65.81	59.40	72.41	73.50 / 76.15	73.23 / 75.89	73.12 / 74.80
ResNet18-64	64.53	70.67	67.24	76.20	78.64 / 80.57	77.92 / 80.32	78.48 / 80.17
ResNet18-128	68.79	73.10	71.95	77.00	79.72 / 81.70	80.54 / 82.27	80.00 / 82.50
ResNet50-512	77.17						

For training, we follows the protocol of [42]. We obtain training samples by randomly cropping 224×224 images from resized 256×256 images and applying random horizontal flipping for data augmentation. During evaluation, we use a single center crop. All models are trained using Adam optimizer with batch size of 128 for all datasets. For effective pairing, we follow batch construction from FaceNet [31], and sample 5 positive images per category in a mini-batch.

For a teacher model, ResNet50 [10], which is pre-trained on ImageNet ILSVRC dataset [28], is used. We take layers of the network upto avgpool and append a single fullyconnected layer with embedding size of 512 followed by $\ell 2$ normalization. For a student model, ResNet18 [10], which is also ImageNet-pretrained, is used in a similar manner but with different embedding sizes. The teacher models are trained with the triplet loss [31], which is the most common and also effective in metric learning.

Triplet [31]. When an anchor x_a , positive x_p and negative x_n are given, the triplet loss enforces the squared euclidean distance between anchor and negative to be larger than that between anchor and positive by margin m:

$$\mathcal{L}_{\text{triplet}} = \left[\|f(x_a) - f(x_p)\|_2^2 - \|f(x_a) - f(x_n)\|_2^2 + m \right]_+.$$
(12)

We set the margin m to be 0.2 and use distance-weighted sampling [42] for triplets. We apply $\ell 2$ normalization at the final embedding layer such that the embedding vectors have a unit length, *i.e.*, ||f(x)||=1. Using $\ell 2$ normalization is known to stabilize training of the triplet loss by restricting the range of distances between embedding points to [0, 2]. Note that $\ell 2$ normalization for embedding is widely used in deep metric learning [7, 13, 21, 22, 34, 41].

RKD. We apply RKD-D and RKD-A on the final embedding outputs of the teacher and the student. Unlike the triplet loss, the proposed RKD losses are not affected by range of distance between embedding points, and do not have sensitive hyperparameters to optimize such as margin m and triplet sampling parameters. To show the robustness of RKD, we compare RKD without ℓ^2 normalization to RKD with ℓ^2 normalization. For RKD-DA, we set $\lambda_{\text{RKD-D}} = 1$ and $\lambda_{\text{RKD-A}} = 2$. Note that for metric learning with RKD losses, we do not use the task loss, *i.e.*, the triplet loss, so that the model is thus trained purely by teacher's guidance without original ground-truth labels; using the task loss does not give additional gains in our experiments.

Attention [47]. Following the original paper, we apply the method on the output of the second, the third, and the fourth blocks of ResNet. We set $\lambda_{\text{Triplet}} = 1$ and $\lambda_{\text{Attention}} = 50$.

FitNet [27]. Following the original paper, we train a model in two stages; we first initialize a model with FitNet loss, and then fine-tune the model, in our case, with Triplet. We apply the method on outputs of the second, the third, and the fourth blocks of ResNet, as well as the final embedding.

DarkRank [7] is a KD method for metric learning that transfers similarity ranks between data examples. Among two losses proposed in [7], we use the HardRank loss as it is computationally efficient and also comparable to the other

in performance. The DarkRank loss is applied on final outputs of the teacher and the student. In training, we use the same objective with the triplet loss as suggested in the paper. We carefully tune hyperparameters of DarkRank to be optimal: $\alpha = 3$, $\beta = 3$, and $\lambda_{\text{DarkRank}} = 1$, and $\lambda_{\text{Triplet}} = 1$; we conduct a grid search on α (1 to 3), β (2 to 4), $\lambda_{\text{DarkRank}}$ (1 to 4). In our experiment, our hyperparameters give better results than those used in [7].

4.1.1 Distillation to smaller networks

Table 1 shows image retrieval performance of student models with different embedding dimensions on CUB-200-2011 [38] and Cars 196 [14]. RKD significantly improves the performance of student networks compared to the baseline model, which is directly trained with Triplet, also outperforms DarkRank by a large margin. Recall@1 of Triplet decreases dramatically with smaller embedding dimensions while that of RKD is less affected by embedding dimensions; the relative gain of recall@1 by RKD-DA increases from 12.5, 13.8, 23.0, to 27.7 on CUB-200-2011, and from 20.0, 24.2, 33.5 to 45.5 on Cars 196. The results also show that RKD benefits from training without ℓ^2 normalization by exploiting a larger embedding space. Note that the absence of $\ell 2$ normalization has degraded all the other methods in our experiments. Surprisingly, by RKD on Cars 196, students with the smaller backbone and less embedding dimension even outperform their teacher, e.g., 77.17 of ResNet50-512 teacher vs. 82.50 of ResNet18-128 student.

4.1.2 Self-distillation

As we observe that RKD is able to improve smaller student models over its teacher, we now conduct self-distillation experiments where the student architecture is identical to the teacher architecture. Here, we do not apply $\ell 2$ normalization on students to benefit from the effect as we observe in the previous experiment. The students are trained with RKD-DA over generations by using the student from the previous generation as a new teacher. Table 2 shows the result of self-distillation where 'CUB', 'Cars', and 'SOP' refer to CUB-200-2011 [40], Cars 196 [14], and Stanford Online Products [21], respectively. All models consistently outperform initial teacher models, which are trained with the triplet loss. In particular, student models of CUB-200-2011 and Cars 196 outperform initial teachers with a significant gain. However, the performances do not improve from the second generation in our experiments.

4.1.3 Comparison with state-of-the art methods

We compare the result of RKD with state-of-the art methods for metric learning. Most of recent methods adopt GoogLeNet [35] as a backbone while the work of [42] uses a variant of ResNet50 [10] with a modified number of channels. For fair comparisons, we train student models on both Table 2: Recall@1 of self-distilled models. Student and teacher models have the same architecture. The model at Gen(n) is guided by the model at Gen(n-1).

	CUB [40]	Cars [14]	SOP [21]
ResNet50-512-Triplet	61.24	77.17	76.58
ResNet50-512@Gen1	65.68	85.65	77.61
ResNet50-512@Gen2	65.11	85.61	77.36
ResNet50-512@Gen3	64.26	85.23	76.96

GoogLeNet and ResNet50 and set the embedding size as the same as other methods. RKD-DA is used for training student models. The results are summarized in Table 3 where our method outperforms all the other methods on CUB-200-2011 regardless of backbone networks. Among those using ResNet50, our method achieves the best performance on all the benchmark datasets. Among those using GoogLeNet, our method achieves the second-best performance on Car 196 and Stanford Online Products, which is right below ABE8 [13]. Note that ABE8 [13] requires additional multiple attention modules for each branches whereas ours is GoogLeNet with a single embedding layer.

4.1.4 Discussion

RKD performing better without ℓ^2 **normalization.** One benefit of RKD over Triplet is that the student model is stably trained without ℓ^2 normalization. ℓ^2 norm forces output points of an embedding model to lie on the surface of unit-hypersphere, and thus a student model without ℓ^2 norm is able to fully utilize the embedding space. This allows RKD to better perform as shown in Table 1. Note that Dark-Rank contains the triplet loss that is well known to be fragile without ℓ^2 norm. For example, ResNet18-128 trained with DarkRank achieves recall@1 of 52.92 without ℓ^2 norm (vs. 77.00 with ℓ^2 norm) on Cars 196.

Students excelling teachers. The similar effect has also been reported in classification [2, 9, 45]. The work of [2, 9] explains that the soft output of class distribution from the teacher may carry additional information, *e.g.*, cross-category relationships, which cannot be encoded in one-hot vectors of ground-truth labels. Continuous target labels of RKD (*e.g.*, distance or angle) may also carry useful information, which cannot properly be encoded in binary (positive/negative) ground-truth labels used in conventional losses, *i.e.*, the triplet loss.

RKD as a training domain adaptation. Both Cars 196 and CUB-200-2011 datasets are originally designed for finegrained classification, which is challenging due to severe intra-class variations and inter-class similarity. For such datasets, effective adaptation to specific characteristics of the domain may be crucial; recent methods for fine-grained classification focus on localizing discriminative parts of target-domain objects [23, 44, 48]. To measure the degree

Table 3: Recall@K comparison with state of the arts on CUB-200-2011, Car 196, and Stanford Online Products. We divide methods into two groups according to backbone networks used. A model-*d* refers to model with *d*-dimensional embedding. Boldfaces represent the best performing model for each backbone while underlines denote the best among all the models.

		CUB-200-2011 [40]			Cars 196 [14]			Stanford Online Products [21]					
	K	1	2	4	8	1	2	4	8	1	10	100	1000
	LiftedStruct [21]-128	47.2	58.9	70.2	80.2	49.0	60.3	72.1	81.5	62.1	79.8	91.3	97.4
	N-pairs [34]-64	51.0	63.3	74.3	83.2	71.1	79.7	86.5	91.6	67.7	83.8	93.0	97.8
	Angular [41]-512	54.7	66.3	76.0	83.9	71.4	81.4	87.5	92.1	70.9	85.0	93.5	98.0
GoogLeNet [35]	A-BIER [22]-512	57.5	68.7	78.3	86.2	82.0	89.0	93.2	96.1	74.2	86.9	94.0	97.8
	ABE8 [13]-512	60.6	71.5	79.8	87.4	<u>85.2</u>	90.5	94.0	96.1	76.3	88.4	94.8	98.2
	RKD-DA-128	60.8	72.1	81.2	89.2	81.7	88.5	93.3	96.3	74.5	88.1	95.2	98.6
	RKD-DA-512	61.4	73.0	81.9	89.0	82.3	89.8	94.2	96.6	75.1	88.3	95.2	98.7
	Margin [42]-128	63.6	74.4	83.1	90.0	79.6	86.5	91.9	95.1	72.7	86.2	93.8	98.0
ResNet50 [10]	RKD-DA-128	<u>64.9</u>	<u>76.7</u>	<u>85.3</u>	<u>91.0</u>	84.9	<u>91.3</u>	<u>94.8</u>	<u>97.2</u>	77.5	<u>90.3</u>	<u>96.4</u>	<u>99.0</u>

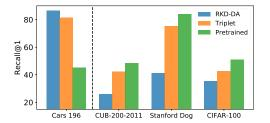


Figure 3: Recall@1 on the test split of Cars 196, CUB-200-2011, Stanford Dog and CIFAR-100. Both Triplet (teacher) and RKD-DA (student) are trained on Cars 196. The left side of the dashed line shows results on the training domain, while the right side presents results on other domains.

of adaptation of a model trained with RKD losses, we compare recall@1 on a training data domain with those on different data domains. Figure 3 shows the recall@1 results on different datasets using a student model trained on Cars 196. The student (RKD) has much lower recall@1 on different domains while the recall@1 of the teacher (Triplet) remains similarly to pretrained feature (an initial model). These results reveal an interesting effect of RKD that it strongly adapts models on the training domain at the cost of sacrificing generalization to other domains.

4.2. Image classification

We also validate the proposed method on the task of image classification by comparing RKD with IKD methods, *e.g.*, HKD [11], FitNet [27] and Attention [47]. We conduct experiments on CIFAR-100 and Tiny ImageNet datasets. CIFAR-100 contains 32×32 sized images with 100 object categories, and Tiny ImageNet contains 64×64 sized images with 200 classes. For both datasets, we apply FitNet and Attention on the output of the second, the third, and the fourth blocks of CNN, and set $\lambda_{\text{Attention}} = 50$. HKD is applied on the final classification layer on the teacher and the student, and we set temperature τ of HKD to be 4 and

Table 4: Accuracy (%) on CIFAR-100 and Tiny ImageNet.

	CIFAR-100 [15]	Tiny ImageNet [46]
Baseline	71.26	54.45
RKD-D	72.27	54.97
RKD-DA	72.97	56.36
HKD [11]	74.26	57.65
HKD+RKD-DA	74.66	58.15
FitNet [27]	70.81	55.59
FitNet+RKD-DA	72.98	55.54
Attention [47]	72.68	55.51
Attention+RKD-DA	73.53	56.55
Teacher	77.76	61.55

 λ_{HKD} to be 16 as in [11]. RKD-D and RKD-A are applied on the last pooling layer of the teacher and the student, as they produce the final embedding before classification. We set $\lambda_{\text{RKD-D}} = 25$ and $\lambda_{\text{RKD-A}} = 50$. For all the settings, we use the cross-entropy loss at the final loss in addition. For both the teacher and the student, we remove fully-connected layer(s) after the final pooling layer and append a single fully-connected layer as a classifier.

For CIFAR-100, we randomly crop 32×32 images from zero-padded 40×40 images, and apply random horizontal flipping for data augmentation. We optimize the model using SGD with mini-batch size 128, momentum 0.9 and weight decay 5×10^{-4} . We train the network for 200 epochs, and the learning rate starts from 0.1 and is multiplied by 0.2 at 60, 120, 160 epochs. We adopt ResNet50 for a teacher model, and VGG11 [32] with batch normalization for a student model.

For Tiny ImageNet, we apply random rotation, color jittering, and horizontal flipping for data augmentation. We optimize the model using SGD with mini-batch 128 and momentum 0.9. We train the network for 300 epochs, and the learning rate starts from 0.1, and is multiplied by 0.2 at 60, 120, 160, 200, 250 epochs. We adopt ResNet101 for a teacher model and ResNet18 as a student model.

Table 4 shows the results on CIFAR-100 and Tiny Im-




Figure 4: Retrieval results on CUB-200-2011 and Cars 196 datasets. The top eight images are placed from left to right. Green and red bounding boxes represent positive and negative images, respectively. \mathbf{T} denotes the teacher trained with the triplet loss while \mathbf{S} is the student trained with RKD-DA. For these examples, the student gives better results than the teacher.

ageNet. On both datasets, RKD-DA combined with HKD outperforms all configurations. The overall results reveal that the proposed RKD method is complementary to other KD methods; the model further improves in most cases when RKD is combined with another KD method.

4.3. Few-shot learning

Finally, we validate the proposed method on the task of few-shot learning, which aims to learn a classifier that generalizes to new unseen classes with only a few examples for each new class. We conduct experiments on standard benchmarks for few-shot classification, which are Omniglot [16] and miniImageNet [39]. We evaluate RKD using the prototypical networks [33] that learn an embedding network such that classification is performed based on distance from given examples of new classes. We follow the data augmentation and training procedure of the work of Snell et al. [33] and the splits suggested by Vinyals et al. [39]. As the prototypical networks build on shallow networks that consist of only 4 convolutional layers, we use the same architecture for the student model and the teacher, *i.e.*, self-distillation, rather than using a smaller student network. We apply RKD, FitNet, and Attention on the final embedding output of the teacher and the student. We set $\lambda_{\text{RKD-D}} = 50$ and $\lambda_{\text{RKD-A}} = 100$. When RKD-D and RKD-A are combined together, we divide the final loss by 2. We set $\lambda_{\text{Attention}} = 10$. For all the settings, we add the prototypical loss at the final loss. As the common evaluation protocol of [33] for few-shot classification, we compute accuracy by averaging over 1000 randomly generated episodes for Omniglot, and 600 randomly generated episodes for miniImageNet. The Omniglot results are summarized in Table 5 while the miniImageNet results are reported with 95% confidence intervals in Table 6. They show that our method consistently improves the student over the teacher.

Table 5: Accuracy (%) on Omniglot [16].

	5-Wa	y Acc.	20-Way Acc.			
	1-Shot	5-Shot	1-Shot	5-Shot		
RKD-D	98.58	99.65	95.45	98.72		
RKD-DA	98.64	99.64	95.52	98.67		
Teacher	98.55	99.56	95.11	98.68		

Table 6: Accuracy (%) on *mini*ImageNet [39].

	1-Shot 5-Way	5-Shot 5-Way
RKD-D	49.66 ± 0.84	67.07 ± 0.67
RKD-DA	50.02 ± 0.83	$\textbf{68.16} \pm 0.67$
FitNet	50.38 ± 0.81	68.08 ± 0.65
Attention	34.67 ± 0.65	46.21 ± 0.70
Teacher	49.1 ± 0.82	66.87 ± 0.66

5. Conclusion

We have demonstrated on different tasks and benchmarks that the proposed RKD effectively transfers knowledge using mutual relations of data examples. In particular for metric learning, RKD enables smaller students to even outperform their larger teachers. While the distance-wise and angle-wise distillation losses used in this work turn out to be simple yet effective, the RKD framework allows us to explore a variety of task-specific RKD losses with highorder potentials beyond the two instances. We believe that the RKD framework opens a door to a promising area of effective knowledge transfer with high-order relations.

Acknowledgement: This work was supported by MSRA Collaborative Research Program and also by Basic Science Research Program and Next-Generation Information Computing Development Program through the National Research Foundation of Korea funded by the Ministry of Science, ICT (NRF-2017R1E1A1A01077999, NRF-2017M3C4A7069369).

References

- Jimmy Ba and Rich Caruana. Do deep nets really need to be deep? In Advances in Neural Information Processing Systems. 2014. 1, 2, 3
- [2] Hessam Bagherinezhad, Maxwell Horton, Mohammad Rastegari, and Ali Farhadi. Label refinery: Improving imagenet classification through label progression. arXiv preprint arXiv:1805.02641, 2018. 1, 2, 3, 6
- [3] Leo Breiman and Nong Shang. Born again trees. University of California, Berkeley, Berkeley, CA, Technical Report, 1996. 1, 2
- [4] Cristian Buciluă, Rich Caruana, and Alexandru Niculescu-Mizil. Model compression. In Proceedings of the 12th ACM SIGKDD International Conference on Knowledge Discovery and Data Mining, 2006. 1, 2
- [5] W. Cao, J. Yuan, Z. He, Z. Zhang, and Z. He. Fast deep neural networks with knowledge guided training and predicted regions of interests for real-time video object detection. *IEEE Access*, 2018. 2
- [6] Guobin Chen, Wongun Choi, Xiang Yu, Tony Han, and Manmohan Chandraker. Learning efficient object detection models with knowledge distillation. In Advances in Neural Information Processing Systems. 2017. 2
- [7] Yuntao Chen, Naiyan Wang, and Zhaoxiang Zhang. Darkrank: Accelerating deep metric learning via cross sample similarities transfer. AAAI Conference on Artificial Intelligence, 2018. 2, 4, 5, 6
- [8] Elliot J Crowley, Gavin Gray, and Amos Storkey. Moonshine: Distilling with cheap convolutions. Advances in Neural Information Processing Systems, 2018. 2, 3
- [9] Tommaso Furlanello, Zachary Chase Lipton, Michael Tschannen, Laurent Itti, and Anima Anandkumar. Bornagain neural networks. In *Proceedings of the 35th International Conference on Machine Learning, ICML*, 2018. 1, 2, 6
- [10] Kaiming He, Xiangyu Zhang, Shaoqing Ren, and Jian Sun. Deep residual learning for image recognition. In *The IEEE Conference on Computer Vision and Pattern Recognition* (CVPR), 2016. 5, 6, 7
- [11] Geoffrey Hinton, Oriol Vinyals, and Jeff Dean. Distilling the knowledge in a neural network. *arXiv preprint arXiv:1503.02531*, 2015. 1, 2, 4, 7
- [12] Zehao Huang and Naiyan Wang. Like what you like: Knowledge distill via neuron selectivity transfer. arXiv preprint arXiv:1707.01219, 2017. 1, 2, 3
- [13] Wonsik Kim, Bhavya Goyal, Kunal Chawla, Jungmin Lee, and Keunjoo Kwon. Attention-based ensemble for deep metric learning. In *The European Conference on Computer Vision (ECCV)*, 2018. 5, 6, 7
- [14] Jonathan Krause, Michael Stark, Jia Deng, and Li Fei-Fei. 3d object representations for fine-grained categorization. In 4th International IEEE Workshop on 3D Representation and Recognition (3dRR-13), 2013. 4, 5, 6, 7
- [15] A. Krizhevsky and G. Hinton. Learning multiple layers of features from tiny images. *Master's thesis, Department of Computer Science, University of Toronto*, 2009. 7

- [16] Salakhutdinov Ruslan Lake, Brenden M and Joshua B Tenenbaum. Human-level concept learning through probabilistic program induction. *Science*, 350(6266), 2015. 8
- [17] Raphael Gontijo Lopes, Stefano Fenu, and Thad Starner. Data-free knowledge distillation for deep neural networks. *CoRR*, abs/1710.07535, 2017. 2
- [18] D. Lopez-Paz, B. Schölkopf, L. Bottou, and V. Vapnik. Unifying distillation and privileged information. In *International Conference on Learning Representations*, 2016. 2
- [19] Peter Hugoe Matthews and Peter Matthews. A short history of structural linguistics. Cambridge University Press, 2001.
- [20] Asit Mishra and Debbie Marr. Apprentice: Using knowledge distillation techniques to improve low-precision network accuracy. In *International Conference on Learning Representations*, 2018. 2
- [21] Hyun Oh Song, Yu Xiang, Stefanie Jegelka, and Silvio Savarese. Deep metric learning via lifted structured feature embedding. In *The IEEE Conference on Computer Vision* and Pattern Recognition (CVPR), 2016. 4, 5, 6, 7
- [22] M. Opitz, G. Waltner, H. Possegger, and H. Bischof. Deep metric learning with bier: Boosting independent embeddings robustly. *IEEE Transactions on Pattern Analysis and Machine Intelligence*, 2018. 5, 7
- [23] Yuxin Peng, Xiangteng He, and Junjie Zhao. Object-part attention model for fine-grained image classification. *IEEE Transactions on Image Processing*, 2018. 6
- [24] Ziwei Liu Xiaogang Wang Ping Luo, Zhenyao Zhu and Xiaoou Tang. Face model compression by distilling knowledge from neurons. In AAAI Conference on Artificial Intelligence, 2016. 2
- [25] Antonio Polino, Razvan Pascanu, and Dan Alistarh. Model compression via distillation and quantization. In *International Conference on Learning Representations*, 2018. 2, 3
- [26] Ilija Radosavovic, Piotr Dollr, Ross Girshick, Georgia Gkioxari, and Kaiming He. Data distillation: Towards omnisupervised learning. In *The IEEE Conference on Computer Vision and Pattern Recognition (CVPR)*, 2018. 2
- [27] Adriana Romero, Nicolas Ballas, Samira Ebrahimi Kahou, Antoine Chassang, Carlo Gatta, and Yoshua Bengio. Fitnets: Hints for thin deep nets. *International Conference on Learning Representations*, 2015. 1, 2, 4, 5, 7
- [28] Olga Russakovsky, Jia Deng, Hao Su, Jonathan Krause, Sanjeev Satheesh, Sean Ma, Zhiheng Huang, Andrej Karpathy, Aditya Khosla, Michael Bernstein, Alexander C. Berg, and Li Fei-Fei. ImageNet Large Scale Visual Recognition Challenge. *International Journal of Computer Vision (IJCV)*, 2015. 5
- [29] Bharat Bhusan Sau and Vineeth N Balasubramanian. Deep model compression: Distilling knowledge from noisy teachers. arXiv preprint arXiv:1610.09650, 2016. 2
- [30] Ferdinand de Saussure. Course in general linguistics. 1916. Trans. Roy Harris. London: Duckworth, 1983. 1
- [31] Florian Schroff, Dmitry Kalenichenko, and James Philbin. Facenet: A unified embedding for face recognition and clustering. In *The IEEE Conference on Computer Vision and Pattern Recognition (CVPR)*, 2015. 5

- [32] Karen Simonyan and Andrew Zisserman. Very deep convolutional networks for large-scale image recognition. arXiv preprint arXiv:1409.1556, 2014. 7
- [33] Jake Snell, Kevin Swersky, and Richard Zemel. Prototypical networks for few-shot learning. In Advances in Neural Information Processing Systems, 2017. 8
- [34] Kihyuk Sohn. Improved deep metric learning with multiclass n-pair loss objective. In Advances in Neural Information Processing Systems. 2016. 5, 7
- [35] Christian Szegedy, Wei Liu, Yangqing Jia, Pierre Sermanet, Scott Reed, Dragomir Anguelov, Dumitru Erhan, Vincent Vanhoucke, and Andrew Rabinovich. Going deeper with convolutions. In *Proceedings of the IEEE conference on computer vision and pattern recognition*, 2015. 6, 7
- [36] Antti Tarvainen and Harri Valpola. Mean teachers are better role models: Weight-averaged consistency targets improve semi-supervised deep learning results. In Advances in Neural Information Processing Systems. 2017. 2
- [37] Jasper Uijlings, Stefan Popov, and Vittorio Ferrari. Revisiting knowledge transfer for training object class detectors. In *The IEEE Conference on Computer Vision and Pattern Recognition (CVPR)*, 2018. 2
- [38] Vladimir Vapnik and Rauf Izmailov. Learning using privileged information: Similarity control and knowledge transfer. J. Mach. Learn. Res., 2015. 2, 6
- [39] Oriol Vinyals, Charles Blundell, Tim Lillicrap, Daan Wierstra, et al. Matching networks for one shot learning. In Advances in Neural Information Processing Systems, 2016.
- [40] C. Wah, S. Branson, P. Welinder, P. Perona, and S. Belongie. The Caltech-UCSD Birds-200-2011 Dataset. Technical Report CNS-TR-2011-001, California Institute of Technology, 2011. 4, 5, 6, 7
- [41] Jian Wang, Feng Zhou, Shilei Wen, Xiao Liu, and Yuanqing Lin. Deep metric learning with angular loss. In *The IEEE International Conference on Computer Vision (ICCV)*, 2017. 5, 7
- [42] Chao-Yuan Wu, R. Manmatha, Alexander J. Smola, and Philipp Krahenbuhl. Sampling matters in deep embedding learning. In *The IEEE International Conference on Computer Vision (ICCV)*, 2017. 5, 6, 7
- [43] Zheng Xu, Yen-Chang Hsu, and Jiawei Huang. Training shallow and thin networks for acceleration via knowledge distillation with conditional adversarial networks, 2018. 2
- [44] Ze Yang, Tiange Luo, Dong Wang, Zhiqiang Hu, Jun Gao, and Liwei Wang. Learning to navigate for fine-grained classification. In *The European Conference on Computer Vision* (ECCV), 2018. 6
- [45] Junho Yim, Donggyu Joo, Jihoon Bae, and Junmo Kim. A gift from knowledge distillation: Fast optimization, network minimization and transfer learning. 2017 IEEE Conference on Computer Vision and Pattern Recognition (CVPR), 2017. 1, 2, 3, 6
- [46] Tiny imagenet visual recognition challenge. https: //tiny-imagenet.herokuapp.com/. [Accessed; 2018-11-01]. 7
- [47] Sergey Zagoruyko and Nikos Komodakis. Paying more attention to attention: Improving the performance of convolutional neural networks via attention transfer. *International*

Conference on Learning Representations, 2017. 1, 2, 3, 4, 5, 7

[48] Xiaopeng Zhang, Hongkai Xiong, Wengang Zhou, Weiyao Lin, and Qi Tian. Picking deep filter responses for fine-grained image recognition. In *Proceedings of the IEEE Conference on Computer Vision and Pattern Recognition*, 2016.
 6