Measuring Human Perception to Improve Handwritten Document Transcription

Samuel Grieggs, Bingyu Shen, *Student Member, IEEE*, Greta Rauch, Pei Li, Jiaqi Ma, David Chiang, Brian Price, and Walter J. Scheirer, *Senior Member, IEEE*

Abstract-In this paper, we consider how to incorporate psychophysical measurements of human visual perception into the loss function of a deep neural network being trained for a recognition task, under the assumption that such information can reduce errors. As a case study to assess the viability of this approach, we look at the problem of handwritten document transcription. While good progress has been made towards automatically transcribing modern handwriting, significant challenges remain in transcribing historical documents. Here we describe a general enhancement strategy, underpinned by the new loss formulation, which can be applied to the training regime of any deep learning-based document transcription system. Through experimentation, reliable performance improvement is demonstrated for the standard IAM and RIMES datasets for three different network architectures. Further, we go on to show feasibility for our approach on a new dataset of digitized Latin manuscripts, originally produced by scribes in the Cloister of St. Gall in the the 9th century.

Index Terms—Document Transcription, Visual Recognition, Visual Psychophysics, Deep Learning, Digital Humanities.

I. INTRODUCTION

In archives scattered around the globe, old manuscripts can be found piled up to the ceiling and spread out as far as the eye can see. The amount of writing produced on physical media since antiquity is staggering, and very little of it has been digitized and transcribed into plain text for researchers to study using modern data mining tools [1]. Work in the digital humanities has sought to address this problem by deploying everything from off-the-shelf optical character recognition (OCR) tools [2] to state-of-the-art convolutional neural network-based transcription pipelines [3]. However, such work has been underpinned by the long-standing, yet incorrect, belief that computer vision has solved handwritten document transcription [4], [5]. The open nature of this problem, coupled with a difficult data domain that has largely remained the realm of specialist scholars, makes it a fascinating case study for testing the capabilities of artificial intelligence.

For historical documents, work is ongoing in computer vision [4], [6], [7] and natural language processing (NLP) [5], [8] to produce a method that operates with little human intervention. However, to solve this problem, it helps to take a closer look at the behavior of reading. In this paper we seek out a fresh perspective by addressing three understudied aspects of the problem related to the way humans perceive handwritten documents: (1) the need in some cases to collect annotations

```
B. Price is with Adobe Research.
```

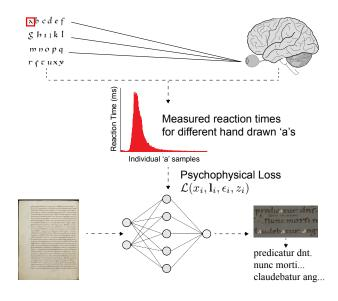


Fig. 1. In this work we introduce a novel loss formulation for deep learning that incorporates measurements of human vision, which can be applied to different processing pipelines for handwritten document transcription.

for supervised learning from experts, (2) a loss formulation that makes use of behavioral measurements from people, and (3) a recognition pipeline that can successfully operate in a purely visual mode when it is not possible to train a language model on the statistics of language for post-correction.

The conventional wisdom in machine learning says that to improve performance on a task, more data should be collected. However, when it comes to document analysis tasks that require some form of expertise to produce supervised labels, it is not possible to turn to workers on Amazon's Mechanical Turk service to annotate a dataset. For example, if the task is to transcribe a parchment manuscript written in Latin, one will observe a large difference in behavior between the novice and experienced reader, with the novice producing an unreliable transcription. Researchers within the digital humanities have been struggling with the problem of a lower annotation yield for years [9]. In this work, we explore a new data annotation regime that allows us to collect more information from fewer annotators. The key is in the data we collect: images with more information-rich annotations.

Turning to the study of perception, annotations that are not basic labels, but instead measurements of the internal processes of the human visual system, have been shown to be effective for improving supervised machine learning [10]. The strategy relies on the use of visual psychophysics, a set of methods and procedures from psychology that are used to study the relationships between physical stimuli and mental phenomena. For instance, the amount of time it takes a subject to recognize a handwritten character is correlated with the quality of the handwriting under scrutiny. Including this information into the training regime of a machine learning algorithm gives the resulting model some notion of what is difficult, and what is easy. This is critical for problems that contain images of varying degrees of difficulty. Previous work has looked at conditioning classifiers on psychophysical data [10], but has not considered using such information for

S. Grieggs, B. Shen, G. Rauch, D. Chiang, and W. Scheirer are with the Department of Computer Science and Engineering, University of Notre Dame, Notre Dame, IN, 46556.

Corresponding Author's E-mail: walter.scheirer@nd.edu.

P. Li is with Zoom Video Communications.

J. Ma is with the Department of Classics, Yale University.

representation learning. Here we introduce a loss formulation for deep networks based on perceptual measurements (Fig. 1).

The goal of current work in handwritten document transcription is to produce a useful tool that can generalize to new documents, given appropriate training data. Prior approaches have focused on individual aspects of the problem (e.g., image restoration [11], character segmentation [3], word recognition [12], data augmentation [13], language modeling [14]). However, NLP components that require dictionaries and other comprehensive corpora are problematic in some contexts. For instance, a separate neural language model is often trained to match the source language of the documents being considered. It takes the output of a vision-based transcription network and makes corrections based on a learned probability distribution of character- or word-level sequences. For historical documents, a challenge exists in training language models under circumstances where incomplete knowledge of the lexicon is always present (e.g., a complete dictionary of Medieval Latin has never been compiled). In spite of this, we show that it is still possible to improve the performance of an imperfect vision system by making use of psychophysical measurements.

Contributions. To summarize, the contributions of this paper are: (1) An open source software platform for collecting crowdsourced psychophysical and conventional annotations for historical documents, designed with the humanities scholar in mind. (2) A novel loss formulation incorporating measurements of human vision into the training process of three different deep neural networks. (3) A new collection of data for transcription evaluation including psychophysical annotations for partitions of the IAM [15] and RIMES [16] datasets, as well as a new dataset of open access Medieval Latin manuscript images and annotations. (4) Experiments showing that the proposed loss formulation reliably improves the performance of different network architectures on IAM, RIMES, and the new Latin manuscript set.

II. PRIOR WORK

Recent Advances in Document Transcription. For general use, off-the-shelf OCR packages like Tesseract [17], OCRopus [18], and ABBYY FineReader PDF [19] remain popular. These packages are often the first choice of scholars working with historical documents because they are easy to use [20]. However, because they have been designed for use with modern print documents, their performance is often very poor on documents outside of that domain. This can be seen in Table I, which contains results for a transcription task that used the Latin manuscript dataset described in Sec. IV to evaluate these packages. Tesseract in this case was trained with Latin data [21], and FineReader configured to process Latin. Even with these capabilities, the performance is unacceptably low.

The most important recent advances in document transcription are based on deep learning or probabilistic generative models. Poznanski and Wolf [12] introduced a feedforward Convolutional Neural Network (CNN) that estimates the lexical attributes (*i.e.*, n-gram features) of a word for transcription purposes. Doetsch et al. [22] and Bluche et al. [23] explored recurrent approaches for sequence processing

	Performance on Latin Dataset from Sec. IV								
	Validat	ion Set	Test Set						
	CER	WER							
Tesseract [17]	49.65%	105.40%	44.42%	104.80%					
Ocropus [18]	53.02%	113.17%	53.02%	113.17%					
FineReader [19]	66.11%	98.48%	70.19%	97.25%					
Ocular [25]	103.84%	114.23%	96.32%	115.64%					
	т	ABLEI							

Examples of off-the-shelf tools that could be used for a handwritten Latin transcription task. Character (CER) and word (WER) error rates above 100% can occur when the predicted strings are longer than the correct solution, causing more insertion errors than the length of the string.

by using Bidirectional Long Short-Term Memory (LSTM) in different input and architectural configurations. Bukhari et al. [24] addressed the problem of labeled data scarcity in historical document datasets by using image segmentation and character clustering to automatically generate data for LSTM training. With respect to generative models, Berg-Kirkpatrick proposed jointly modeling the text of the document and the noisy process of rendering glyphs in an unsupervised manner [8]. The implementation is available as an open source software package called Ocular [25], but is better suited to print documents (see Table I).

When it comes to the state-of-the-art on standard benchmark datasets for document transcription like IAM and RIMES, neural networks are combined with domain-specific heuristics for the target language and writing style. For instance, Multidimensional LSTM (MDLSTM) networks have been paired with n-gram language models trained over large-scale corpora containing a comprehensive lexicon [26], [27]. Some of the very best results on historical documents [13], [28] have been achieved using the Convolutional Recurrent Neural Network (CRNN) architecture of Shi et al. [29] and a Connectionist Temporal Classification (CTC) loss [30] for training as a basis. The CRNN is able to support image-based sequence recognition in an end-to-end trainable fashion. Xiao et al. [31] proposed a number of improvements to CRNN including rectification that corrects the character distortions that are prevalent in the IAM dataset, as well as post-processing by a word beam search language model. We will show that training with our proposed loss function can improve CRNN performance without comprehensive knowledge of the target language or changes to the architecture.

Computer Vision for Manuscript Studies. Images of Medieval manuscripts provide a unique challenge for computer vision algorithms, given the prevalence of poor image quality, inconsistent handwriting, and often incomplete knowledge about the language at hand. Work on this problem is highly interdisciplinary, where the end goal is to provide a useful tool to scholars in the humanities. Thus engineering has gone into creating end-to-end processing pipelines that are accessible to paleographers [3], [6], [32]–[34]. Early work in computer vision for manuscript studies articulated the problem as one of sequence processing over lines from the images, where approaches like HMMs apply if trained on the target language [35], [36]. Secondary problems in data quality were noted, and various approaches to fix them have been proposed [11], [37], [38].

As in automated transcription for modern texts, neural

network-based approaches are now routinely deployed for manuscript analysis. Fischer et al. [39] demonstrated the effectiveness of a Bidirectional LSTM in transcribing a 13th century manuscript written in Middle High German. Firmani et al. [3] showed over a corpus of manuscripts from the Vatican Apostolic Archive that if character segmentation is accurate, a CNN can be used to classify characters with high accuracy. Related work was undertaken to classify Medieval handwriting for archival cataloguing [7]. But error rates remain stubbornly high, thus leaving humans in the loop to make corrections.

Visual Psychophysics for Computer Vision. Work in this direction has looked at the sensitivity of different visual systems to the local statistics of natural images [40], the behavioral consistency of deep networks to human vision [41], [42], and human vs. non-human primate vs. deep network object recognition performance [43], [44]. A psychophysicsinspired evaluation framework has been proposed for object recognition in computer vision [45]. Most closely related to the work in this paper is that of Scheirer et al. [10], where a loss function that applies penalties based on psychophysical annotations attached to individual examples during classifier training is used to improve classification accuracy. In contrast to classification methods that gradually emphasize more difficult examples like boosting [46], a psychophysical loss function exploits precise measurements of human vision that are common in psychology, but not in computer vision.

There are four key distinctions between our work and that of Scheirer et al. [10]. (1) We extend their strategy, which was limited to Support Vector Machine (SVM) classifiers, to representation learning by introducing a loss formulation for deep networks that makes use of psychophysical measurements. (2) The proposed loss function is more sophisticated than the loss function introduced by Scheirer et al., operating in two modes depending on what type of examples (easy or hard) should be prioritized during training. (3) This work looks at the collection of psychophysical measurements from experts (in this case readers of Latin), as opposed to non-experts on a crowdsourcing platform. (4) This work concentrates on the specific application of handwritten document transcription, while prior work has limited itself to face detection.

III. A LOSS FORMULATION THAT MAKES USE OF MEASUREMENTS FROM HUMAN READERS

The approach for handwritten document transcription we consider assumes an end-to-end pipeline composed of a set of distinct modules for computer vision and natural language processing. We begin with a data collection process incorporating expert readers making use of a custom psychophysical data collection tool. This provides data that can be used by a standard handwritten text recognition model, but also allows us to collect additional data that measures the process of reading. These psychophysical measurements of human vision can be incorporated into a loss function that improves performance. Here we describe the new loss formulation, explaining how to go from psychophysics experiments to a training strategy for any CTC-based transcription pipeline¹.

Psychophysical Data Collection. Historical documents present unique challenges for handwritten document transcription algorithms. For instance, while there are thousands of high-quality images of Medieval manuscripts available on the Internet, very few of those documents have been annotated for transcription tasks. Even more problematic, such documents cannot be annotated by just anyone - paleographic experience is often required. In a pilot study, we had a reader who was unfamiliar with the Latin language transcribe a manuscript page from the 9th century. This reader's result was scored against the transcription produced by a knowledgeable reader of Latin, and had a character error rate of 35%. Therefore, this task cannot simply be farmed out to Amazon's Mechanical Turk service. It requires significant subject matter knowledge. Furthermore, even when an expert does take the time to transcribe manuscript images, they often make editorial changes to expand abbreviations, and correct spelling errors and other abnormalities in the text, making the resulting ground-truth transcription unsuitable for training a system that can produce an exact (i.e., diplomatic) transcription.

To address these challenges we developed a web-based tool to leverage expert reading behavior that not only produces exact ground-truth data, but also collects psychophysical measurements of the process of reading. The tool is based on a version of the Image Citation Tool from the Homer Multitext Project [47], which provides a familiar interface to non-technical annotators working on digital data curation for historical documents. An additional stage was added to collect psychophysical annotations. In terms of the workflow, an expert reader is shown a screen in which they are prompted to identify a single character that has been hand-segmented from the page. The reader is then timed as they select which character is represented in the image from a pre-defined set of characters that cover all of the possibilities for a dataset. Each character can be shown to multiple readers, with their reaction times averaged to account for environmental differences.

This type of psychophysical data collection is not just constrained to expert reading problems. Psychophysical annotations for modern languages such as English or French can be collected in a manner similar to the above process, but with a bit more flexibility. Since most people who are fluent in a Western language can easily read print and cursive handwriting, there is no need to present them with segmented characters. For modern languages, the reader types out a candidate line as they parse it. While each line is being transcribed, the individual keystrokes were timed and recorded. The data are collected in small batches of 25 images, with 5 control images that the rest of the measurements are normalized against to control for environmental factors across readers, such as different typing speeds. Supp. Mat. Sec. 1 contains additional details and screenshots of the platform.

Psychophysical Loss Function. The tools described above can measure timing information at the character- or line-level. In this work, we choose to operate at the line-level with respect to input to the transcription system. Character-level measurements are averaged across a line to normalize for length. Thus each line image has an associated average reaction time r (see Supp. Table 1). This form of psychophys-

¹All code and data will be released after publication.

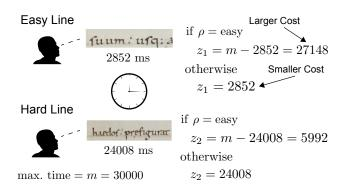


Fig. 2. An example of how the psychophysical penalty z_i is calculated when the priority (ρ) is on easy or hard examples.

ical measurement is inspired by the work of Scheirer et al. [10], which demonstrated that utilizing reaction time as a psychophysical measurement can improve the performance of SVM. Other psychophysical measurements could be used as well, including accuracy (if ground-truth is available before the behavioral measurements are taken) and eye movements.

In this work, we propose a loss formulation for training CNNs to perform handwritten document transcription. In order to facilitate this, we collect psychophysical measurements from a subset of lines from each dataset and use them to derive penalties that will be applied by the loss function during training. In practice, these measurements can help the network prioritize the importance of examples that are easier or harder for humans to transcribe, depending on the application.

In order to make use of the psychophysical data that was collected, we designed a new loss function that is a variation of the commonly used CTC loss function originally introduced by Graves et al. [30]. This is the standard loss function for transcription tasks. CTC loss is the negative logarithm of the probability of the ground-truth given a predicted text sequence. After calculating this loss for a specific training image, our method adds a psychophysical penalty that is scaled to the character error rate of the output.

Assume we have a training data set $\mathcal{X} = \{x_i, \mathbf{l}_i, \epsilon_i, z_i\}$, where x_i is the training image, \mathbf{l}_i is the associated ground-truth label sequence, ϵ_i is the associated character error rate, and z_i is an associated psychophysical penalty. The objective when using CTC loss is to minimize the negative log-likelihood of the conditional probability of the ground-truth:

$$\mathcal{L}_{\text{CTC}} = -\sum_{x_i, \mathbf{l}_i \in \mathcal{X}} \log p(\mathbf{l}_i | \mathbf{y}_i)$$
(1)

where y_i is the sequence produced by the recurrent and convolutional layers of a network when processing x_i .

To reformulate the above loss to incorporate the psychophysical measurements, we must first calculate a psychophysical penalty for each image that matches our assumptions about visual perception and reading (Fig. 2). Assume that we have a set $R = \{r_1, \ldots, r_n\}$ of sorted average reaction time measurements from an experiment. The maximum value of that set is $m = \max(R)$. Also assume that images with a short measured reaction time (in ms.) are easy for a human observer to recognize characters in, and images with a long measured reaction time are more difficult. To calculate a psychophysical penalty z_i that prioritizes easy examples during training, an average reaction time r_i is subtracted from m. To prioritize hard examples (as in hard example mining [48], [49]), z_i is simply assigned to r_i .

$$z_i = \begin{cases} m - r_i, & \text{if easy examples prioritized} \\ r_i, & \text{otherwise} \end{cases}$$
(2)

A loss function conditioned on the psychophysical measurements should have the effect of pushing the training in a direction that will perform better on the prioritized examples, with priority specified by a parameter ρ . It should also preserve the penalties for incorrect predicted text sequences. Thus we combine the CTC loss (as defined in Eq. 1) with an additional loss term derived from the psychophysical measurements and the character error rate associated with an image:

$$\mathcal{L}_{psych} = -\sum_{x_i, \mathbf{l}_i, \epsilon_i, z_i \in \mathcal{X}} \left(\log p(\mathbf{l}_i | \mathbf{y}_i) + (-\epsilon_i \times z_i) \right) \quad (3)$$

IV. EXPERIMENTAL SETUP

Datasets. As a baseline for assessing the effect of training with the proposed loss function, we consider two standard databases: IAM [15] for English and RIMES [16] for French. The IAM database contains more than 10,000 images of handwritten lines of text created by 657 writers. The texts those writers transcribed are from the Lancaster-Oslo/Bergen Corpus of British English [50]. The dataset has been split according what is known as the Aachen split, specifically the Aachen split as defined by Puigcerver et al. in [51]. It has a training set (6, 161 lines), a validation set (966 lines), and a test set (2,915 lines). The RIMES database consists of images of lines of text from letters composed by volunteers. While the dataset does not have an official training and validation split, we used the same split described by Puigcerver et al. [51], which is standard practice in the literature. This split has a training set (1,0171 line), validation set (1,161 images), and testing set (778 images). For the challenging historical documents that we are primarily concerned with, we created a new set of open access Latin language documents. Our Latin dataset comes from e-codices, which is the Virtual Manuscript Library of Switzerland [52]. The specific codex selected is from the Cloister of St. Gall [53]. We collected 1,861 images of handwritten lines that were split into a training set (1, 479)images), a validation set (196 images), and a test set (186 images) in a page disjoint fashion. It is not known how many writers this set consists of, but in practice, all scribes wrote in a deliberately similar script.

We collected psychophysical annotations for 2,132 text lines from IAM, which is approximately 35% of the training set. For RIMES, we collected psychophysical annotations for 1,257 lines, which is approximately 12% of the training set. These numbers reflect the amount of data that we were able to collect through psychophysics experiments during the time period this research was conducted. The psychophysical annotations for IAM were collected from graduate students fluent in English. The RIMES annotations were collected from graduate students with a working knowledge of French. With respect to the Latin dataset, the texts were annotated by graduate students who were fluent in Latin and trained in paleography. We asked our annotators to create exact transcriptions from the lines they were provided. This dataset has psychophysical annotations across the entire training set of 1,479 images.

Handwritten Text Recognition Networks. In order to demonstrate improvement across different neural network architectures, we ran our experiments with three different handwritten text recognition networks. The first is the standard CRNN architecture. The implementation we used was identical to the one used by Puigcerver in [27]. It consists of five convolutional layers and three bidirectional LSTM layers. The second architecture was a variation on the CRNN, where the convolutional layers were replaced with a U-Net [54] segmentation module. Because of the added complexity of adding the U-Net, the number of LSTM layers was reduced to two. We refer to this architecture as URNN. The third architecture was also a variant of CRNN, where the recurrent layers were replaced with a transformer encoder [55] with eight heads. This model is referred to as CTransformer. Additional details for these architectures can be found in Supp. Mat. Sec. 2.

For the CRNN and CTransformer networks, we generated five random initializations and trained each network with both the standard CTC loss function and our proposed psychophysical loss. The URNN model takes an order of magnitude longer to train, so we followed the same procedure, but with only three random initalizations. Each experiment uses the same training configuration, stopping after 80 epochs without improvement. For the CRNN and CTransformer, we cut the learning rate in half every 15 epochs without improvement, but we found that this made the URNN fail to converge, so we increased this interval to 30 epochs for that network. For each architecture we used the optimizer found to be most effective, which was RMSProp for CRNN, Adadelta for URNN, and Adam for CTransformer. A difference from other setups found in the literature for the experiments performed on IAM and RIMES is that we reduced the image height to 64 from the typically used 128 to increase processing speed. This had a slight negative impact on overall performance, but did not affect the assessment of the loss function effect.

V. EXPERIMENTAL RESULTS

Measurable Effect of the Psychophysical Loss. The primary set of experiments assessed the change in network performance after the move to the new loss function. An overview of the results with priority on easy examples can be seen in Tables II and III. These tables show the average results for each set of experiments by model and dataset. A complete set of the 88 individual experiments that were run is included in Supp. Mat. Sec. 3. We also include tables in the Supp. Mat. that show the best result from each experiment. With respect to the overall measurable effect, we find that the psychophysical loss function with priority on easy examples gives a consistent (across datasets and architectures) and repeatable (across trials within a dataset for an architecture) improvement to handwritten text recognition performance.

Across the 44 pairs of experiments we performed on identical initializations with and without the psyschophysical loss function, we found that the models trained using the new loss preformed better (in terms of Test Set CER) set in 40 of them. Every error rate is improved on average with the psychophysical loss, except for the WER of the CTransformer on the Latin validation set. It is also worth noting that the best overall result on the test sets from each set of experiments was always from a model trained using the psychophysical loss function (see Supp. Tables 2, 3 and 4).

Experiments were also performed putting the priority on hard examples for the psychophysical loss function (Supp. Tables 7 & 8). The results for this mode of the proposed loss function are mixed compared to putting the priority on easy examples. In some cases lower error rates are achieved (*e.g.*, CRNN on all datasets), but in other cases the error rates are higher than the baseline (*e.g.*, CTransformer on all datasets). One possible explanation for the consistent improvement observed for easy priority may be the normalizing effect induced by subtracting every measurement from the maximum average reaction time. Another possible explanation is that the hard examples are not as reliably correctable as the easy examples during training. The loss function priority should be treated as a hyperparameter, with a decision on the priority made after evaluating both modes using a validation set.

There are two key differences in these experiments compared to other recent work in document transcription. The results shown in Tables II and III do not make use of a language model as part of the transcription pipeline. The primary reason for excluding a language model is that due to our specific interest in historical documents with large amounts of novel language content, it is not possible to train an effective one. Further, these experiments do not make use of any pre-training on synthetic data, since it is not possible to gather psychophysical annotations for synthetic handwritten text images generated on the fly. Nevertheless, the raw improvement counts are substantial, and represent a marked improvement for the reader of the transcriptions. Qualitative examples can be found in Supp. Mat. Sec. 5.

Given the frequent need in the digital humanities to transcribe very large archives of documents, we also made some decisions that optimize for speed rather than overall performance. This helped in processing the large number of folds run for these experiments. As mentioned earlier, we used an image height of 64 pixels rather than the more standard 128. This had a notable impact on reducing computation time. Using a smaller network size to process smaller input images cuts the computation time from approximately 600 seconds per epoch to about 250. At inference time, the 64 pixel input height allows for the processing of 31 images per second, while the 128 pixel input height yields 16 images per second. These numbers were calculated using one NVIDIA Titan Xp GPU.

Control Experiments. We performed a series of control experiments to further verify that psychophysical measurements carry a useful signal for machine learning (with and without the proposed loss function), and to investigate if the proposed loss function is useful for penalties derived from data other than psychophysical measurements. All of the following experiments were run from the same five random initializations of the CRNN architecture from the set of experiments described

					Average	Results on	Validation Set	s				
						CRNN	[
	W	ithout Psych	ophysical Los	ss	With Ps	ychophysical	Loss (Easy l	Priority)	% Imp.		Raw Imp.	
	CER (%)	ERR (%)	WER (%)	ERR (%)	CER (%)	ERR (%)	WER (%)	ERR (%)	CER (%)	WER (%)	CE	WE
Ι	6.38	± 0.11	20.60	±0.31	6.16	±0.13	19.96	±0.32	3.39	3.04	111.4	40.2
R	7.29	± 0.36	18.61	± 0.95	6.13	± 0.16	15.41	± 0.58	15.52	16.89	997.4	526.4
L	8.65	± 0.07	36.69	± 0.18	8.37	± 0.05	36.25	±0.39	3.17	1.19	17.6	3.8
	URNN											
	Without Psychophysical Loss				With Psychophysical Loss (Easy Priority)				% Imp.		Raw Imp.	
	CER (%)	ERR (%)	WER (%)	ERR (%)	CER (%)	ERR (%)	WER (%)	ERR (%)	CER (%)	WER (%)	CE	WE
Ι	9.20	±3.59	28.91	±9.26	8.74	± 3.23	28.04	± 8.56	3.48	2.18	155.3	68.3
R	6.66	± 0.31	18.55	± 1.11	6.53	± 0.45	17.94	±1.53	2.05	3.58	44.3	43
L	12.37	± 0.55	49.16	± 2.01	11.64	± 0.81	47.88	±2.95	6.08	2.77	60	16.3
						CTransfor	mer					
	W	ithout Psych	ophysical Los	ss	With Ps	sychophysical	Loss (Easy l	Priority)	%	lmp.	Raw	Imp.
	CER (%)	ERR (%)	WER (%)	ERR (%)	CER (%)	ERR (%)	WER (%)	ERR (%)	CER (%)	WER (%)	CE	WE
Ι	10.52	±0.19	34.86	±0.51	10.27	± 0.12	34.47	±0.32	2.33	1.07	17.6	3.8
R	7.41	± 0.16	21.06	± 0.55	7.07	± 0.10	18.86	±0.87	4.53	10.08	187.6	443
L	12.13	± 0.15	54.93	±0.33	11.88	± 0.12	55.39	± 0.92	2.05	-0.85	10	-7.6

TABLE II

A COMPARISON OF THE AVERAGE RESULTS ON THE VALIDATION SET OF EACH DATASET FOR EACH SET OF EXPERIMENTS. "I" STANDS FOR IAM, "R" FOR RIMES, AND "L" FOR THE LATIN DATASET. "RAW IMPROVEMENT" REFERS TO THE NUMBER OF CHARACTERS OR WORDS THAT PERFORMANCE IMPROVED BY WHEN USING THE PSYCHOPHYSICAL LOSS. "ERR" IS STANDARD ERROR. IMPROVEMENT IS OBSERVED IN ALL BUT ONE CASE.

					Aver	age Results c	on Test Sets					
						CRNN						
	W	ithout Psych	ophysical Los	SS	With Psychophysical Loss (Easy Priority)				%	lmp.	Raw Imp.	
	CER (%)	ERR (%)	WER (%)	ERR (%)	CER (%)	ERR (%)	WER (%)	ERR (%)	CER (%)	WER (%)	CE	WE
Ι	8.00	± 0.10	24.49	±0.29	7.76	± 0.14	23.70	±0.37	2.95	3.19	445.6	285.6
R	7.47	± 0.36	19.28	± 0.95	6.33	±0.15	16.15	± 0.67	16.37	16.04	961.8	558.6
L	6.78	± 0.06	32.11	±0.29	6.45	± 0.04	30.80	±0.31	4.77	4.06	40.4	25.2
	URNN											
	W	ithout Pysch	ophysical Los	38	With Pyschophysical Loss (Easy Priority)				% Imp.		Raw Imp.	
	CER (%)	ERR (%)	WER (%)	ERR (%)	CER (%)	ERR (%)	WER (%)	ERR (%)	CER (%)	WER (%)	CE	WE
Ι	11.28	± 4.09	33.03	± 9.60	10.93	± 3.80	32.48	± 8.99	2.25	1.00	93	109
R	6.75	±0.31	18.86	± 1.00	6.66	± 0.47	18.36	±1.61	1.56	3.03	485.7	182.7
L	8.98	± 0.29	41.18	±1.11	8.59	± 0.40	40.07	±1.74	4.40	2.76	60.3	25.3
						CTransfor	mer					
	W	ithout Pysch	ophysical Los	38	With Py	/schophysical	Loss (Easy I	Priority)	%	lmp.	Raw	Imp.
	CER (%)	ERR (%)	WER (%)	ERR (%)	CER (%)	ERR (%)	WER (%)	ERR (%)	CER (%)	WER (%)	CE	WE
Ι	13.06	±0.21	39.93	±0.47	12.79	± 0.11	39.49	± 0.28	1.98	1.05	461	164.4
R	7.58	± 0.18	21.68	± 0.62	7.27	± 0.12	20.62	± 0.48	4.01	4.76	309.8	200
L	9.81	±0.16	49.59	± 0.68	8.96	± 0.07	47.17	± 0.48	8.57	4.82	99.6	46.8

TABLE III

A COMPARISON OF THE AVERAGE RESULTS ON THE TEST SET OF EACH DATASET FOR EACH SET OF EXPERIMENTS. ALL CASES IMPROVE.

above for the IAM dataset. Full details for the setup of each of these experiments can be found in Supp. Mat. Sec. 6. All results are in Table IV, with the baseline results in the row labeled 'B', and the results using the psychophysical loss with psychophysical measurements labeled 'E' for priority on easy examples and 'H' for priority on hard examples.

The first control experiment examined the use of algorithmic hard example mining instead of psychophysical measurements using the proposed loss function. Hard examples have proved to be useful in other vision applications (*e.g.*, [48], [49]), and their compatibility with the proposed loss formulation makes them an interesting test case. To do this, we took the baseline CRNN results from each fold, averaged the character error rates for each image, and used those averages as the associated penalties for the images. The results (the row labeled 'M') show that by using hard examples, improvement over the baseline CRNN ('B') is possible. However, next to the new loss function with psychophysical measurements ('E' & 'H'), the results are comparable (*i.e.*, within the error of 'E' and close to 'H') for CER, and a bit worse for WER. Thus the new loss works for data other than psychophysical measurements.

The second control experiment assessed the utility of psychophysical measurements in a curriculum learning regime [56], which also considers example difficulty. A curriculum was defined by taking all of the available psychophysical measurements for the IAM dataset, sorting them by reaction time per character, and then dividing them into five groups based on this ordering of difficulty. Groups were incrementally introduced in training after performance on the validation set did not improve for 20 epochs. The results (the row labeled 'C') show improvement over the baseline CRNN results ('B'). This demonstrates that the psychophysical measurements can help machine learning training without the need of a specialized loss function. The results are also comparable to the psychophysical loss function ('E' & 'H'), which is promising for future work combining psychophysics with machine learning.

The third control experiment assessed another measure of example difficulty. We replaced the psychophysical measurements for IAM with the text length of each example (shorter assumed to be easier). We then trained using the psychophysical loss as we did for the experiments reported

	IA	M Vali	dation (9	%)	IAM Test (%)				
	CER	ERR	WER	ERR	CER	ERR	WER	ERR	
В	6.38	±.11	20.60	±.31	8.00	±.10	24.49	±.29	
E	6.16	±.13	19.96	$\pm.32$	7.76	±.14	23.70	±.37	
Η	6.00	±.03	19.62	$\pm .08$	7.56	$\pm .02$	23.41	±.03	
Μ	6.16	±.06	20.33	±.19	7.76	±.07	24.02	±.21	
С	5.73	±.10	19.11	$\pm .27$	7.68	±.11	23.92	±.29	
L	6.28	±.11	20.33	±.21	7.92	$\pm .08$	24.21	±.19	

TABLE IV Average results for the control experiments on the IAM dataset using the CRNN architecture.

for the psychophysical data. The results (the row labeled 'L') show some improvement over the baseline CRNN ('B') — but not significant improvement. The results from this measure were not as good as those using psychophysical measurements ('E' & 'H'), or the hard example mining approach ('M').

Larger Input, Language Model and Synthetic Pre-Training. While the previously described networks tradeoff speed for accuracy by using a small image height, their performance gets closer to the current state-of-the art results on modern language datasets when using a larger image height (128 pixels) and adding language model post-correction and synthetic pre-training. Language models are an important strategy for achieving good performance on modern language datasets like IAM, but do not work well for languages where we lack a comprehensive lexicon — like Medieval Latin. This is not our primary use case, but is included for comparison.

The language model we used is a word beam search [57]. Synthetic data for the transcription network was generated using the same methodology as Xiao et al. [31]. Training details for the language model and transcription network can be found in Supp. Mat. Sec. 7. As can be seen in Table V, our approach (hard priority 'H') yields the third best overall results on the IAM validation and test sets. This is achieved with a far simpler architecture (the original CRNN) than the approach proposed by Xiao et al. The proposed loss reduced error as expected (with easy 'E' and hard 'H' priority).

In Table V, comparison results are reported as they appear in published papers. This means that things like the language models used for post-correction and pre-possessing steps differ between approaches. Also, with the exception of the experiments reported by Puigcerver et al. [27], error bars are not reported, making it difficult to tell what the effect of changing the seed for initialization is (a major motivation for the use of multiple folds in our experiments above). For instance, our CRNN model without using the psychophysical loss is identical to the "baseline" and "Recogm" models used in the ablation studies by Puigcerver et al. and Xiao et al. [31] but all three implementations differ somewhat in performance.

	IAM '	Val. (%)	IAM Test (%)		
	CER	WER	CER	WER	
Voigtlander et al. [26]	2.4	7.1	3.5	9.3	
Puigcerver et al. [27]	2.9	9.2	4.4	12.2	
Xiao et al. [31]	1.96	6.63	3.03	8.66	
CRNN w/o Psych. Loss	3.00	8.72	4.71	12.6	
CRNN w/ Psych. Loss (E)	2.79	8.19	4.35	11.09	
CRNN w/ Psych. Loss (H)	2.88	8.29	4.21	10.68	

TABLE V

COMPARISON TO OTHER WORK ON HANDWRITTEN DOCUMENT TRANSCRIPTION WITH LANGUAGE MODEL POST-CORRECTION.

VI. DISCUSSION

The motivation for this work has been the general need for a useful handwritten document transcription tool for the user who is not familiar with computer vision, but may be an expert in another field looking at challenging or unusual images. What did we do differently than previous approaches to get closer to fulfilling this need? In essence, we studied the reading behavior of experts using the methods and procedures of visual psychophysics from the field of psychology. By measuring the time it took experts to recognize particular characters, we gained a better sense of which ones are easy to recognize and which are more difficult. Considering historical documents, small, yet consequential, mistakes can completely alter the meaning of important lines, possibly leading to misinterpretations of literature and history. Avoiding these mistakes is essential for making transcription tools more useful.

To operationalize the above idea, we avoided creating a transcription pipeline for a specific language or style of writing, and instead opted to formulate a general loss strategy for CNNs. We demonstrated that collected psychophysical measurements could be incorporated into the training regime of a character recognition network to improve the accuracy of the transcriptions. With respect to the evaluation of neural network-based handwritten document transcription pipelines, we suggested a strategy that makes use of multiple folds with different random seeds as a form of sensitivity analysis, showing before and after results for changes to the loss function across different languages and many different writers. We also recommended decoupling the vision and language components of transcription pipelines, because for many historical documents the lack of complete dictionaries for the target language leads to less effective language models.

Even with these advances, there is still a ways to go in the development of an off-the-shelf tool like Tesseract for this problem. Subtle shifts in orthographic conventions within a language create ambiguity for current segmentation models. An alternative approach is to make pixel-level annotations available at training time, similar to segmentation in medical imaging applications. This might provide more information from which to disambiguate characters. With respect to language model improvements, there is a need to handle the abbreviations that are common for certain historical periods. In Latin manuscripts, paleographers expand these to the original word when producing transcriptions. For example, in Fig. 1, the abbreviation dnt. should be expanded to the word dicunt. A language model that can do this automatically is needed. Quite to the contrary of common belief, there is still significant and challenging work to be done on handwritten documents.

ACKNOWLEDGMENT

This work was supported in part by the following organizations within the University of Notre Dame: Notre Dame Research, the College of Arts and Letters, the Medieval Institute, the Office of Mission Engagement, and the Office of Digital Learning. Additional support was provided by Adobe Systems and the NVIDIA Corporation. We thank Cana Short, Mihow McKenny, Melody Wauke, Curtis Wigington and Christopher Tensmeyer for their help preparing data and invaluable advice.

REFERENCES

- M. Terras, "Digitization and digital resources in the humanities," in Digital Humanities in Practice, J. N. Claire Warwick, Melissa Terras, Ed. Facet Publishing, 2012, ch. 3, pp. 47–70.
- [2] F. Boschetti, M. Romanello, A. Babeu, D. Bamman, and G. Crane, "Improving OCR accuracy for classical critical editions," in *International Conference on Theory and Practice of Digital Libraries*, 2009.
- [3] D. Firmani, M. Maiorino, P. Merialdo, and E. Nieddu, "Towards knowledge discovery from the Vatican Secret Archives. In Codice Ratio – episode 1: Machine transcription of the manuscripts," in ACM KDD, 2018.
- [4] C. Wigington, C. Tensmeyer, B. Davis, W. Barrett, B. Price, and S. Cohen, "Start, follow, read: End-to-end full-page handwriting recognition," in *ECCV*, 2018.
- [5] D. A. Smith and R. Cordell, "A research agenda for historical and multilingual optical character recognition," Northeastern University, Tech. Rep., 2018.
- [6] L. Wolf, L. Potikha, N. Dershowitz, R. Shweka, and Y. Choueka, "Computerized paleography: tools for historical manuscripts," in *IEEE ICIP*, 2011.
- [7] D. Stutzmann, V. Eglin, N. Vincent, F. Cloppet, and M. Helias-Baron, "ICFHR2016 competition on the classification of medieval handwritings in Latin script," in *ICFHR*, 2016.
- [8] T. Berg-Kirkpatrick, G. Durrett, and D. Klein, "Unsupervised transcription of historical documents," in ACL, 2013.
- [9] G. Crane, B. Almas, A. Babeu, L. Cerrato, M. Harrington, D. Bamman, and H. Diakoff, "Student researchers, citizen scholars and the trillion word library," in ACM/IEEE-CS Joint Conf. on Digital Libraries, 2012.
- [10] W. J. Scheirer, S. E. Anthony, K. Nakayama, and D. D. Cox, "Perceptual annotation: Measuring human vision to improve computer vision," *IEEE T-PAMI*, vol. 36, pp. 1679–1686, August 2014.
- [11] M. S. Brown, M. Sun, R. Yang, L. Yun, and W. B. Seales, "Restoring 2d content from distorted documents," *IEEE T-PAMI*, vol. 29, no. 11, pp. 1904–1916, 2007.
- [12] A. Poznanski and L. Wolf, "CNN-N-gram for handwriting word recognition," in *IEEE CVPR*, 2016.
- [13] C. Wigington, S. Stewart, B. Davis, B. Barrett, B. Price, and S. Cohen, "Data augmentation for recognition of handwritten words and lines using a CNN-LSTM network," in *ICDAR*, 2017.
- [14] M. Wüthrich, M. Liwicki, A. Fischer, E. Indermühle, H. Bunke, G. Viehhauser, and M. Stolz, "Language model integration for the recognition of handwritten Medieval documents," in *ICDAR*, 2009.
- [15] U.-V. Marti and H. Bunke, "The IAM-database: an english sentence database for offline handwriting recognition," *IJDAR*, vol. 5, no. 1, pp. 39–46, 2002.
- [16] E. Augustin, M. Carré, E. Grosicki, J.-M. Brodin, E. Geoffrois, and F. Prêteux, "RIMES evaluation campaign for handwritten mail processing," in *IWFHR*, 2006.
- [17] R. Smith, "An overview of the Tesseract OCR engine," in ICDAR, 2007.
- [18] T. M. Breuel, "The OCRopus open source OCR system," in *Document Recognition and Retrieval XV*, 2008.
- [19] ABBYY, "Finereader PDF," 2021, https://pdf.abbyy.com/.
- [20] U. Springmann, D. Najock, H. Morgenroth, H. Schmid, A. Gotscharek, and F. Fink, "OCR of historical printings of Latin texts: problems, prospects, progress," in *DATeCH*, 2014.
- [21] "Latin OCR for Tesseract," 2020, https://ryanfb.github.io/latinocr/.
- [22] P. Doetsch, M. Kozielski, and H. Ney, "Fast and robust training of recurrent neural networks for offline handwriting recognition," in *ICFHR*, 2014.
- [23] T. Bluche, H. Ney, and C. Kermorvant, "A comparison of sequencetrained deep neural networks and recurrent neural networks optical modeling for handwriting recognition," in SLSP, 2014.
- [24] S. S. Bukhari, A. Kadi, M. A. Jouneh, F. M. Mir, and A. Dengel, "anyOCR: An open-source OCR system for historical archives," in *ICDAR*, 2017.
- [25] T. Berg-Kirkpatrick, "Ocular," 2017, https://github.com/tberg12/ocular.
- [26] P. Voigtlaender, P. Doetsch, and H. Ney, "Handwriting recognition with large multidimensional long short-term memory recurrent neural networks," in *ICFHR*, 2016.
- [27] J. Puigcerver, "Are multidimensional recurrent layers really necessary for handwritten text recognition?" in *ICDAR*, 2017.
- [28] J. A. Sanchez, V. Romero, A. H. Toselli, and E. Vidal, "ICFHR2016 competition on handwritten text recognition on the read dataset," in *ICFHR*, 2016.

- [29] B. Shi, X. Bai, and C. Yao, "An end-to-end trainable neural network for image-based sequence recognition and its application to scene text recognition," *IEEE T-PAMI*, vol. 39, no. 11, pp. 2298–2304, 2017.
- [30] A. Graves, S. Fernández, F. Gomez, and J. Schmidhuber, "Connectionist temporal classification: labelling unsegmented sequence data with recurrent neural networks," in *ICML*, 2006.
- [31] S. Xiao, L. Peng, R. Yan, and S. Wang, "Deep network with pixel-level rectification and robust training for handwriting recognition," in *ICDAR*, 2019.
- [32] A. Abbott, "The 'time machine' reconstructing ancient Venice's social networks," *Nature News*, vol. 546, no. 7658, p. 341, 2017.
- [33] P. Kahle, S. Colutto, G. Hackl, and G. Mühlberger, "Transkribus a service platform for transcription, recognition and retrieval of historical documents," in *ICDAR*, 2017.
- [34] D. Stutzmann, C. Kermorvant, E. Vidal, S. Chanda, S. Hamel, J. P. Perez, L. Schomaker, and A. H. Toselli, "Handwritten text recognition, keyword indexing, and plain text search in Medieval manuscripts," in *Digital Humanities*, 2018.
- [35] J. Edwards, Y. W. Teh, R. Bock, M. Maire, G. Vesom, and D. A. Forsyth, "Making Latin manuscripts searchable using gHMM's," in *NeurIPS*, 2005.
- [36] A. Fischer, V. Frinken, A. Fornés, and H. Bunke, "Transcription alignment of Latin manuscripts using hidden Markov models," in Workshop on Historical Document Imaging and Processing, 2011.
- [37] M. S. Brown and W. B. Seales, "Image restoration of arbitrarily warped documents," *IEEE T-PAMI*, vol. 26, no. 10, pp. 1295–1306, 2004.
- [38] Z. Lu, Z. Wu, and M. S. Brown, "Directed assistance for ink-bleed reduction in old documents," in *IEEE CVPR*, 2009.
- [39] A. Fischer, M. Wuthrich, M. Liwicki, V. Frinken, H. Bunke, G. Viehhauser, and M. Stolz, "Automatic transcription of handwritten Medieval documents," in VSMM, 2009.
- [40] H. E. Gerhard, F. A. Wichmann, and M. Bethge, "How sensitive is the human visual system to the local statistics of natural images?" *PLoS Computational Biology*, vol. 9, no. 1, p. e1002873, 2013.
- [41] S. Eberhardt, J. G. Cader, and T. Serre, "How deep is the feature analysis underlying rapid visual categorization?" in *NeurIPS*, 2016.
- [42] E. Taylor, S. Shekhar, and G. W. Taylor, "Response time analysis for explainability of visual processing in CNNs," in *IEEE/CVF CVPR Workshops*, June 2020.
- [43] R. Geirhos, D. H. J. Janssen, H. H. Schütt, J. Rauber, M. Bethge, and F. A. Wichmann, "Comparing deep neural networks against humans: object recognition when the signal gets weaker," *arXiv preprint* 1706.06969, 2017.
- [44] R. Rajalingham, E. B. Issa, P. Bashivan, K. Kar, K. Schmidt, and J. J. DiCarlo, "Large-scale, high-resolution comparison of the core visual object recognition behavior of humans, monkeys, and state-of-the-art deep artificial neural networks," *Journal of Neuroscience*, vol. 38, no. 33, pp. 7255–7269, 2018.
- [45] B. RichardWebster, S. E. Anthony, and W. J. Scheirer, "Psyphy: A psychophysics driven evaluation framework for visual recognition," *IEEE T-PAMI*, vol. 41, no. 9, pp. 2280–2286, 2019.
- [46] R. E. Schapire, "The boosting approach to machine learning: An overview," *Nonlinear estimation and classification*, pp. 149–171, 2003.
- [47] C. W. Blackwell and D. N. Smith, "The Homer multitext and RDF-based integration," in *ISAW Papers*, 2014.
- [48] A. Shrivastava, A. Gupta, and R. Girshick, "Training region-based object detectors with online hard example mining," in *IEEE CVPR*, 2016.
- [49] T.-Y. Lin, P. Goyal, R. Girshick, K. He, and P. Dollar, "Focal loss for dense object detection," in *IEEE ICCV*, 2017.
- [50] G. Leech, S. Johansson, and K. Hofland, *The Lancaster-Oslo/Bergen Corpus of British English, for Use with Digital Computers.*, 1978.
- [51] J. Puigcerver, D. Martin-Albo, and M. Villegas, "Laia: A deep learning toolkit for HTR," https://github.com/jpuigcerver/Laia, 2016.
- [52] "e-codices virtual manuscript library of Switzerland." [Online]. Available: https://www.e-codices.ch/en
- [53] "St. Gallen, Stiftsbibliothek, Cod. Sang. 159: Hieronymus, epistolae; Origenes, sermones; Cassiodorus, de anima," https://www.e-codices. unifr.ch/en/list/one/csg/0159.
- [54] O. Ronneberger, P. Fischer, and T. Brox, "U-net: Convolutional networks for biomedical image segmentation," in *MICCAI*, 2015.
- [55] A. Vaswani, N. Shazeer, N. Parmar, J. Uszkoreit, L. Jones, A. N. Gomez, Ł. Kaiser, and I. Polosukhin, "Attention is all you need," in *NeurIPS*, 2017.
- [56] Y. Bengio, J. Louradour, R. Collobert, and J. Weston, "Curriculum learning," in *ICML*, 2009.
- [57] H. Scheidl, S. Fiel, and R. Sablatnig, "Word beam search: A connectionist temporal classification decoding algorithm," in *ICFHR*, 2018.

Supplemental Material: Measuring Human Perception to Improve Handwritten Document Transcription

1 Data Annotation Platform

Here we provide some additional details about, and some screenshots of, our data annotation platform. The platform is very user-friendly, and can be accessed via a web browser. We built the tool on top of the Homer Multitext Project's Image Citation tool [1], which is used to generate CITE2 URNs¹ that can be used to reference specific portions of scanned document images. The transcriber segments the document into lines and words (Fig. 1), and the tool generates the appropriate CITE2 URNs that reference the associated regions of the images. This process facilitates scholarly archiving for projects involving collections of digital artifacts, as well as provides us with the training data necessary for a deep learning-based handwritten document transcription pipeline.

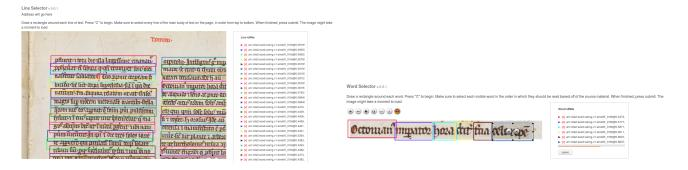


Figure 1: A screenshot of the line and word selection feature of our annotation platform being used with a document from the e-codices archive (Einsiedeln, Stiftsbibliothek, Codex 629(258), f. 4r – [Jacobus de Voragine] *Legenda aurea sive lombardica*, http://www.e-codices.unifr.ch/en/list/one/sbe/0629)

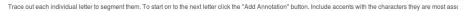
After segmenting the document into words, the platform prompts the user to segment and annotate each word letter by letter. Instead of using a bounding box, we have the user trace over each character in the word using a pen tool. This gives us a pixel-by-pixel segmentation mask of the document image. At this stage the user (leaning on any expert knowledge they possess) will also select which letter best represents each character from an array of buttons representing a predefined list of letter classes, as shown in Fig. 2.

The final stage collects the psychophysical measurements of reading. The platform brings up individual characters, as shown in Fig. 3, and asks the transcriber to pick a label for a character without word-level context. The software times the user and also asks them to objectively state how difficult a particular character was to read.

The annotation platform also possesses a simpler tool to more quickly collect data from existing datasets, as shown in Fig. 4. It displays an image and asks the user to type out any text contained within it. This feature times how long it takes the reader to type each line, and keeps track of the keystrokes logged in the process of typing out the text. Example lines from each dataset that the human annotators found easy and difficult can be seen in Table 1.

¹http://cite-architecture.org/cite2/

Character Selector v.0.0.1






Figure 2: A screenshot of a word being traced out using our annotation platform.

Character Annotator v.0.0.1






Figure 3: The tool used to measure the performance of trained paleographers on Medieval manuscripts. It keeps track of reaction time as an annotator performs the task.

Quick Annotate	or						
Foots	Line	w.//	be	that	2.5	Labour	MPS
				[
				Submit			

Figure 4: The tool for measuring reading performance for modern handwritten languages (*e.g.*, the text in IAM and RIMES). Since most people who are fluent in a Western language can read print and cursive handwriting, there is no need to present them with segmented characters. For modern languages, the reader types out a candidate line as they parse it. While each line is being transcribed, the individual keystrokes were timed and recorded.

Dataset	Easier for Humans	r	Harder for Humans			
IAM	this unity of concep	0.162	incredibly ancient as, surrounded	30.99		
RIMES	actions boursières. Je vous lais	0.072	remboursemente de divers frete, comme	51.06		
Latin	cam Equamum pattar. qetame tam	2.655	er credentes exist., Quiaignur iniquit.	218.7		

Table 1: Examples of lines from each dataset that our human annotators found easy and difficult. The r columns contain the average reaction times associated with the lines in milliseconds.

2 CRNN, URNN and CTransformer Diagrams

Included here are diagrams that describe the CRNN, URNN, and CTransformer architectures that were used for the experiments in this paper. CRNN was originally proposed by Shi et al. [2], and modified versions were also used by Puigcerver et al. [3] and Xiao et al. [4]. Ours is structurally the same as the architecture used by Puigcerver et al. URNN and CTransformer are both modified versions of the CRNN architecture. In URNN, the convolutional layers at the beginning are replaced with a U-Net, which is a segmentation model originally proposed for biomedical image segmentation by Ronneberger et al. [5]. The network is structured such that the U-Net attempts to predict which character class each image segment belongs to, and then passes that information into the bidirectional LSTM layers to refine the prediction with the surrounding context. Similarly, CTransformer is a CRNN, but the LSTM layers are replaced with Transformer encoders, as specified by Vaswani et al. [6]. The transformer layers serve the same purpose as the LSTM layers do in the original model.

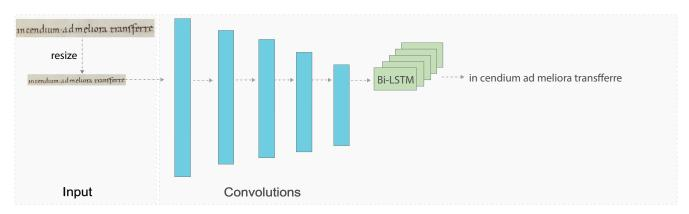


Figure 5: The complete network structure of the CRNN architecture. At the *input stage*, an image of text is fed into the network at the line level. In the *convolutional stage*, convolutional layers extract features from the input image. The *RNN stage* extracts plaintext from the feature maps of the convolutional layers using a Bidirectional LSTM.

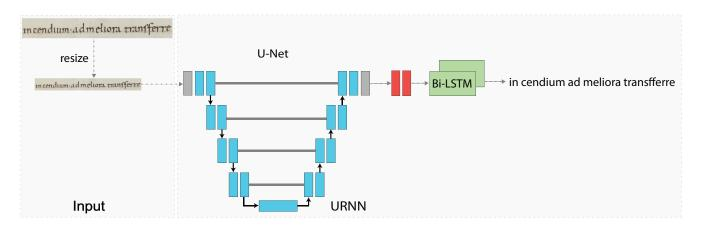


Figure 6: The complete network structure of the URNN architecture. At the *input stage*, an image of text is fed into the network at the word or line level. In the *U-Net stage*, characters are segmented based on visual appearance. The *RNN stage* extracts plaintext from the feature maps of the U-Net using a Bidirectional LSTM.

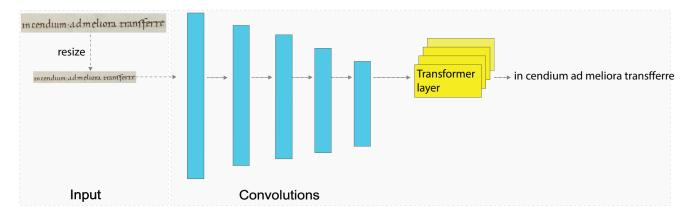


Figure 7: The complete network structure of the Ctransformer architecture. At the *input stage*, an image of text is fed into the network at the word or line level. In the *convolution stage*, characters are recognized based on visual appearance. The *transformer stage* extracts plaintext from the feature maps of the network by using a transformer encoder with eight heads.

3 Detailed Breakdown of all Folds for Tables II & III in Main Paper

Here we have included the results for all of the individual experiments run for the proposed loss function prioritizing easy examples. Each row in Tables 2, 3 and 4 contains the experiments using the CRNN, URNN, and CTransformer models respectively. The Init. column specifies which randomized initialization was used as a starting point. The "V. CER", "V. WER", "T. CER", and "T. WER" Columns refer to the Validation Character and Word Error Rates, and Test Character and Word Error Rates respectively. The "Error" row is the Standard Error of each set of experiments. The best result for each set of experiments is listed in bold. Tables 5 and 6 contain aggregations similar to the average results shown in Tables II and III of the main paper, but for the best results (highlighted in bold in Tables 2, 3 and 4) on each dataset by each type of model.

		IAM Aachen Split										
	Witho	ut Psychop	hysical Lo	oss (%)	With	n Psychoph		s (%)		Improve	ment (%)	
Init.	V. CER	V. WER	T. CER	T. WER	V. CER	V. WER	T. CER	T. WER	V. CER	V. WER	T. CER	T. WER
1	6.10	19.75	7.73	23.54	6.28	20.26	7.79	23.72	-2.85	-2.57	-0.80	-0.77
2	6.40	20.63	8.20	24.91	6.15	20.31	7.71	23.69	3.92	1.54	5.99	4.91
3	6.79	21.70	8.24	25.17	6.57	20.79	8.27	25.03	3.20	4.19	-0.37	0.55
4	6.37	20.52	8.04	24.67	5.86	19.05	7.48	22.83	8.00	7.15	6.92	7.48
5	6.25	20.38	7.81	24.13	5.95	19.38	7.57	23.23	4.70	4.88	3.01	3.75
Avg.	6.38	20.60	8.00	24.49	6.16	19.96	7.76	23.70	3.39	3.04	2.95	3.19
Error	±0.11	±0.31	±0.10	±0.29	±0.13	±0.32	±0.14	±0.37				
					R	aw IAM A	achen Spli	t*				
	Witho	ut Psychop	hysical Lo	oss (%)	With	n Psychoph	ysical Los	s (%)		Improve	ment (%)	
Init.	V. CER	V. WER	T. CER	T. WER	V. CER	V. WER	T. CER	T. WER	V. CER	T. CER	T. WER	
1	7.77	21.92	11.83	25.37	6.98	20.92	11.01	24.14	10.23	4.57	6.87	4.85
2	7.26	20.78	11.10	24.15	6.73	21.11	10.17	24.76	7.27	-1.56	8.35	-2.53
3	7.35	21.41	11.60	25.11	7.28	20.42	11.17	24.23	0.91	4.65	3.69	3.50
4	8.11	22.74	12.30	26.40	6.40	21.05	10.82	24.32	21.16	7.40	12.03	7.89
5	8.02	22.64	12.28	26.48	7.03	20.40	11.04	23.83	12.25	9.90	10.13	10.00
Avg.	7.70	21.90	11.82	25.50	6.88	20.78	10.84	24.25	10.36	4.99	8.21	4.74
Error	±0.17	±0.37	±0.23	±0.43	±0.15	±0.15	±0.18	±0.15				
						RIN	1ES					
	Witho	ut Psychop			With Psychophysical Loss (%)					Improve	ment (%)	
Init.	V. CER	V. WER	T. CER	T. WER	V. CER	V. WER	T. CER	T. WER	V. CER	V. WER	T. CER	T. WER
1	7.56	19.64	7.80	20.31	6.23	15.82	6.53	16.84	17.56	19.47	16.3	17.10
2	6.37	15.78	6.47	16.39	5.79	14.39	5.94	14.81	9.11	8.80	8.26	9.64
3	6.95	17.79	7.20	18.47	5.83	14.15	5.93	14.77	16.09	20.46	17.57	20.02
4	7.05	18.35	7.23	19.10	6.10	15.28	6.31	15.99	13.42	16.77	12.72	16.30
5	8.51	21.47	8.64	22.12	6.69	17.40	6.93	18.33	21.40	18.95	26.97	17.14
Avg.	7.29	18.61	7.47	19.28	6.13	15.41	6.33	16.15	15.52	16.89	16.37	16.04
Error	±0.36	± 0.95	±0.36	±0.95	±0.16	± 0.58	±0.15	±0.67				
						La						
		ut Psychop	-			n Psychoph				Improve		
Init.	V. CER	V. WER	T. CER	T. WER	V. CER	V. WER	T. CER	T. WER	V. CER	V. WER	T. CER	T. WER
1	8.56	36.44	6.77	31.99	8.51	37.35	6.51	31.53	0.62	-2.50	3.81	1.45
2	8.60	36.37	6.88	32.27	8.42	36.96	6.52	31.56	2.09	-1.63	5.19	2.20
3	8.85	37.18	6.91	32.98	8.40	35.97	6.51	30.47	5.06	3.26	5.82	7.60
4	8.46	36.40	6.57	31.19	8.27	35.32	6.33	30.23	2.17	2.97	3.67	3.06
5	8.77	37.07	6.75	32.12	8.25	35.65	6.39	30.20	5.91	3.85	5.36	5.98
Avg.	8.65	36.69	6.78	32.11	8.37	36.25	6.45	30.80	3.17	1.19	4.77	4.06
Error	± 0.07	± 0.18	±0.06	±0.29	± 0.05	±0.39	±0.04	±0.31				

Table 2: All results for experiments using the CRNN architecture.

*This set includes results for an alternate version of the Aachen split. We found that the numbers of lines in the published datasets do not line up with the Aachen split as published. This is because there is often spurious text from the forms that IAM was originally written on, found in the last lines of each page. We corrected for this, and presented results from this more commonly used version in the main paper. However, since we had run experiments on the original split using CRNN, we include them here.

						IAM Aac	hen Split					
	Witho	ut Psychop	hysical Lo	oss (%)	With	n Psychoph	ysical Los	s (%)		Improver	ment (%)	
Init.	V. CER	V. WER	T. CER	T. WER	V. CER	V. WER	T. CER	T. WER	V. CER	V. WER	T. CER	T. WER
1	5.30	19.08	6.99	22.91	5.36	18.97	6.92	22.71	-1.12	0.55	0.98	0.87
2	5.92	20.24	7.41	23.98	5.67	20.00	7.33	24.28	4.32	1.21	1.00	-1.27
3	16.37	47.42	19.45	52.22	15.19	45.16	18.52	50.45	7.24	4.77	4.76	3.39
Avg.	9.20	28.91	11.28	33.03	8.74	28.04	10.93	32.48	3.48	2.18	2.25	1.00
Error	±3.59	±9.26	±4.09	±9.60	±3.23	± 8.56	±3.80	±8.99				
						RIN	1ES					
	Witho	ut Psychop	hysical Lo	oss (%)	With Psy	chophysica	al Loss (%)		Improver	ment (%)	
Init.	V. CER	V. WER	T. CER	T. WER	V. CER	V. WER	T. CER	T. WER	V. CER	V. WER	T. CER	T. WER
1	6.35	17.15	6.43	17.77	5.88	15.75	6.03	16.15	7.38	8.19	6.21	9.12
2	7.27	20.73	7.37	20.87	7.39	20.89	7.56	21.50	-1.54	-0.78	-2.63	-3.03
3	6.35	17.77	6.45	17.95	6.33	17.18	6.38	17.41	0.30	3.35	1.09	2.99
Avg.	6.66	18.55	6.75	18.86	6.53	17.94	6.66	18.36	2.05	3.58	1.56	3.03
Error	±0.31	±1.11	±0.31	±1.00	±0.45	±1.53	±0.47	±1.61				
						La						
	Witho	ut Psychop	hysical Lc	oss (%)	With	n Psychoph	ysical Los	s (%)		Improver	ment (%)	
Init.	V. CER	V. WER	T. CER	T. WER	V. CER	V. WER	T. CER	T. WER	V. CER	V. WER	T. CER	T. WER
1	11.91	47.24	8.89	41.21	10.76	44.20	8.28	39.11	9.65	6.44	6.91	5.10
2	13.47	53.19	9.53	43.10	13.26	53.72	9.38	43.44	1.54	-1.00	1.54	-0.81
3	11.73	47.06	8.52	39.24	10.90	45.71	8.12	37.67	7.04	2.87	4.75	3.99
Avg.	12.37	49.16	8.98	41.18	11.64	47.88	8.59	40.07	6.08	2.77	4.40	2.76
Error	± 0.55	± 2.01	±0.29	±1.11	±0.81	± 2.95	± 0.40	±1.74				

Table 3: All results for experiments using the URNN architecture.

						IAM Aac	hen Split						
	Witho	ut Psychop	hysical Lo	oss (%)	With	n Psychoph	ysical Los	s (%)		Improver	ment (%)		
Init.	V. CER	V. WER	T. CER	T. WER	V. CER	V. WER	T. CER	T. WER	V. CER	V. WER	T. CER	T. WER	
1	10.52	34.63	13.17	40.44	10.30	34.46	12.90	39.76	2.09	0.48	2.05	1.68	
2	10.04	33.77	12.66	38.92	9.82	33.25	12.37	38.44	2.21	1.53	2.34	1.25	
3	10.18	33.86	12.56	38.86	10.58	35.06	13.04	39.97	-3.99	-3.54	-3.78	-2.87	
4	11.10	36.34	13.72	41.36	10.28	34.60	12.83	39.36	7.37	4.80	6.44	4.83	
5	10.78	35.71	13.18	40.07	10.36	34.96	12.81	39.92	3.96	2.10	2.83	0.36	
Avg.	10.52	34.86	13.06	39.93	10.27	34.47	12.79	39.49	2.33	1.07	1.98	1.05	
Error	±0.19	± 0.51	±0.21	±0.47	±0.12	±0.32	±0.11	±0.28					
						RIM							
	Witho	ut Psychop	hysical Lo	oss (%)	With Psy	chophysica	al Loss (%)		Improvement (%)			
Init.	V. CER	V. WER	T. CER	T. WER	V. CER	V. WER	T. CER	T. WER	V. CER	V. WER	T. CER	T. WER	
1	7.66	21.51	7.77	21.92	7.20	20.73	7.47	21.92	6.01	3.63	3.92	0.03	
2	6.84	19.29	6.95	19.68	6.81	19.19	6.93	19.53	0.44	0.52	0.39	0.77	
3	7.72	22.41	7.99	23.23	7.30	15.68	7.49	21.09	5.44	30.03	6.17	9.23	
4	7.25	20.36	7.41	21.02	6.86	18.62	7.05	19.50	5.38	8.55	4.85	7.20	
5	7.59	21.74	7.79	22.54	7.18	20.07	7.42	21.06	5.40	7.68	4.73	6.57	
Avg.	7.41	21.06	7.58	21.68	7.07	18.86	7.27	20.62	4.53	10.08	4.01	4.76	
Error	±0.16	± 0.55	±0.18	±0.62	±0.10	± 0.87	±0.12	± 0.48					
						La							
		ut Psychop	•			n Psychoph				Improver			
Init.	V. CER	V. WER	T. CER	T. WER	V. CER	V. WER	T. CER	T. WER	V. CER	V. WER	T. CER	T. WER	
1	12.29	55.80	10.39	52.05	11.62	56.52	8.82	47.33	5.46	-1.29	15.12	9.06	
2	12.05	54.42	9.86	49.82	11.86	53.70	8.88	46.25	1.57	1.33	9.93	7.16	
3	12.54	55.51	9.69	48.34	12.21	56.24	9.18	47.66	2.69	-1.31	5.25	1.42	
4	12.15	54.91	9.52	48.30	11.63	52.79	8.88	45.97	4.28	3.86	6.66	4.81	
5	11.63	54.01	9.61	49.44	12.07	57.71	9.04	48.63	-3.73	-6.86	5.88	1.64	
Avg.	12.13	54.93	9.81	49.59	11.88	55.39	8.96	47.17	2.05	-0.85	8.57	4.82	
Error	±0.15	±0.33	±0.16	± 0.68	±0.12	±0.92	±0.07	± 0.48					

Table 4: All results for experiments using the CTransformer architecture.

		Best R	esults on Val	idation Sets			
			CRNN				
	Without Ps	sychophysical Loss	With Psych	nophysical Loss	% Improvement		
	CER (%)	WER (%)	CER (%)	WER (%)	CER	WER	
IAM	6.10	19.75	5.86	19.05	3.89	3.54	
RIMES	6.37	15.78	5.79	14.15	9.11	10.34	
LATIN	8.46	36.37	8.25	35.32	2.39	2.87	
·			URNN				
	Without Ps	sychophysical Loss	With Psych	nophysical Loss	% Improvement		
	CER (%)	WER (%)	CER (%)	WER (%)	CER	WER	
IAM	5.30	19.08	5.36	18.97	-1.12	0.55	
RIMES	6.35	17.15	5.88	15.75	7.33	8.19	
LATIN	11.73	47.06	10.76 44.20		8.24	6.08	
			CTransform	ner			
	Without Ps	sychophysical Loss	With Psych	nophysical Loss	% Imp	rovement	
	CER (%)	WER (%)	CER (%)	WER (%)	CER	WER	
IAM	10.04	33.77	9.82	33.25	2.21	1.53	
RIMES	6.84	19.29	6.81	15.68	0.44	18.71	
LATIN	11.63	54.01	11.62	52.79	0.12	2.25	

Table 5: A comparison of the models from each set of experiments with the lowest validation set CER.

		Best	t Results on '	Test Sets			
			CRNN				
	Without Ps	ychophysical Loss	With Psych	nophysical Loss	% Improvement		
	CER (%)	WER (%)	CER (%)	WER (%)	CER	WER	
IAM	7.73	23.54	7.48	22.83	3.19	3.04	
RIMES	6.47	16.39	5.93	14.77	8.29	9.90	
LATIN	6.57	31.19	6.33	30.20	3.67	3.15	
<u>.</u>			URNN	· · · · ·			
	Without Ps	ychophysical Loss	With Psych	nophysical Loss	% Improvement		
	CER (%)	WER (%)	CER (%)	WER (%)	CER	WER	
IAM	6.99	22.91	6.92	22.71	0.98	0.87	
RIMES	6.43	17.77	6.03	16.15	6.21	9.12	
LATIN	8.52	39.24	8.12	37.67	4.75	3.99	
<u></u>			CTransform	ner			
	Without Ps	ychophysical Loss	With Psych	nophysical Loss	% Imp	rovement	
	CER (%)	WER (%)	CER (%)	WER (%)	CER	WER	
IAM	12.56	38.86	12.37	38.44	1.53	1.08	
RIMES	6.95	19.68	6.93	19.50	0.39	0.89	
LATIN	9.52	48.30	8.82	45.97	7.30	4.81	

Table 6: A comparison of the models from each set of experiments with the lowest test set CER.

4 Results for Putting the Priority on the Hard Examples

The following tables correspond to Tables II and III in the main paper. Here the proposed psychophysical loss function (Eqs. 2 & 3 in the main paper) is applied during training with the priority on hard examples (as determined by measured human reaction time), instead of the easy examples. Comparing these results to those with the priority on easy examples, we see mixed performance. In some cases there is a reduction in the error rates (*e.g.*, CRNN on all datasets), while in other cases the error is higher than the baseline (*e.g.*, CTransformer on all datasets). The loss function priority should be treated as a hyperparameter, with a decision on the priority made after evaluating both modes using a validation set.

	Average Results on Validation Sets											
	CRNN											
	Without Psychophysical Loss				With Psychophysical Loss (Hard Priority)				% Imp.		Raw Imp.	
	CER (%)	ERR (%)	WER (%)	ERR (%)	CER (%)	ERR (%)	WER (%)	ERR (%)	CER (%)	WER (%)	CE	WE
Ι	6.38	± 0.11	20.60	±0.31	6.00	± 0.03	19.62	± 0.08	5.92	4.65	296.4	89.2
R	7.29	± 0.36	18.61	±0.95	5.64	± 0.10	13.82	±0.25	22.06	25.17	800.2	452
L	8.65	± 0.07	36.69	±0.18	8.59	± 0.07	36.03	±0.23	0.60	1.82	4.8	4.6
	URNN											
	Without Psychophysical Loss				With Psychophysical Loss (Hard Priority)				% Imp.		Raw Imp.	
	CER (%)	ERR (%)	WER (%)	ERR (%)	CER (%)	ERR (%)	WER (%)	ERR (%)	CER (%)	WER (%)	CE	WE
Ι	9.20	± 3.59	28.91	±9.26	5.62	± 0.30	19.69	± 0.88	21.76	19.30	1497.7	842.7
R	6.66	±0.31	18.55	±1.11	6.37	±0.37	17.39	± 1.11	3.46	5.01	141.7	99.7
L	12.37	± 0.55	49.16	±2.01	18.85	± 6.96	56.79	± 9.70	-55.67	-16.87	-459.7	-99.7
	CTransformer											
	Without Psychophysical Loss				With Psychophysical Loss (Hard Priority)				% Imp.		Raw Imp.	
	CER (%)	ERR (%)	WER (%)	ERR (%)	CER (%)	ERR (%)	WER (%)	ERR (%)	CER (%)	WER (%)	CE	WE
Ι	10.52	±0.19	34.86	±0.51	10.52	± 0.27	35.06	± 0.58	-0.09	-0.64	-12.2	-38.6
R	7.41	± 0.16	21.06	± 0.55	7.56	± 0.05	21.52	±0.16	-2.13	-2.39	-72.4	-46
L	12.13	± 0.15	49.16	±0.33	12.36	± 0.09	56.54	±0.61	-1.94	-2.94	-7.6	-27.6

Table 7: A comparison of the average results on the Validation Set of each dataset for each set of experiments. "I" stands for IAM, "R" for RIMES, and "L" for the Latin dataset. "Raw Improvement" refers to the number of characters or words that performance improved by when using the psychophysical loss. "ERR" is standard error.

	Average Results on Test Sets											
	CRNN											
	Without Psychophysical Loss				With Psychophysical Loss (Hard Priority)				% Imp.		Raw Imp.	
	CER (%)	ERR (%)	WER (%)	ERR (%)	CER (%)	ERR (%)	WER (%)	ERR (%)	CER (%)	WER (%)	CE	WE
Ι	8.00	± 0.10	24.49	±0.29	7.56	± 0.02	23.41	± 0.03	5.50	4.36	556.4	271
R	7.47	± 0.36	19.28	± 0.95	5.76	± 0.10	14.28	± 0.25	22.36	25.40	1406.8	793
L	6.78	± 0.06	32.11	±0.29	6.58	± 0.08	30.82	±0.34	2.81	3.96	25.4	22.6
	URNN											
	Without Pyschophysical Loss				With Pyschophysical Loss (Hard Priority)				% Imp.		Raw Imp.	
	CER (%)	ERR (%)	WER (%)	ERR (%)	CER (%)	ERR (%)	WER (%)	ERR (%)	CER (%)	WER (%)	CE	WE
Ι	11.28	± 4.09	33.03	±9.60	7.22	± 0.37	23.68	±1.14	20.57	17.48	6830.7	3321.7
R	6.75	±0.31	18.86	±1.00	6.49	±0.36	17.88	±1.09	2.94	4.16	211.3	164.7
L	8.98	± 0.29	41.18	±1.11	14.25	±14.25	49.23	±9.75	-62.12	-20.94	-708.7	-191
	CTransformer											
	Without Pyschophysical Loss				With Pyschophysical Loss (Hard Priority)				% Imp.		Raw Imp.	
	CER (%)	ERR (%)	WER (%)	ERR (%)	CER (%)	ERR (%)	WER (%)	ERR (%)	CER (%)	WER (%)	CE	WE
Ι	13.06	± 0.21	39.93	±0.47	13.07	± 0.24	40.05	± 0.48	-0.09	-0.33	-5.6	-24
R	7.58	± 0.18	21.68	± 0.62	7.80	± 0.04	22.49	± 0.16	-3.08	-4.05	-167.2	-108
L	9.81	±0.16	49.59	± 0.68	9.93	± 0.09	50.61	± 0.81	-1.27	-2.15	-10.2	-26.6

Table 8: A comparison of the average results on the Test Set of each dataset for each set of experiments.

5 Qualitative Examples

This section includes qualitative examples from a number of selections from the Test Sets of the IAM [7] (Table 9), RIMES [8] (Table 10), and Latin (Table 11) datasets. The "Psych" and "No Psych" rows include the prediction from models trained from the same initialization with the standard CTC loss and the psychophysical loss (prioritizing easy examples) respectively. The "GT" row shows the ground-truth annotation from the dataset.

	for a man did obligingly present him self									
Input	3									
No Psych	for a man did obligingly present himself									
Psych	for a man did obligingly present himself									
GT	for a man did obligingly present himself									
Input	loved her, was already firsting with a girl									
No Psych	lonedher, was already feirting vite a givl									
Psych	loved her, was already flirting with a girl									
GT	loved her, was already flirting with a girl									
T	loved her, was already flirting with a girl / would not want to either, but if she wants to get through									
Input										
No Psych	I would not want to either, but if she writs to get though									
Psych	I would not want to either, but if she wants to get though									
GT	I would not want to either, but if she wants to get through									
Input	which have survived the centuries is ample evidence of									
No Psych	which have survived the centrries is ample evidence of									
Psych	which have survived the centuries is ample evidence of									
GT	which have survived the centuries is ample evidence of									
Input	the poor - but this was only a pions hope									
No Psych	the for-but Misturooly afinshupe									
Psych	the paur-bue this tews only a finshage									
GT	the poor - but this was only a pious hope									
Input	"Thanks," he said. "If ever my missus									
No Psych	"Thanks , he said (f evermy missus									
Psych	"Thanks," he said. "If ever my missus									
GT	"Thanks," he said. "If ever my missus									

Table 9: Sample outputs for handwritten English lines from the IAM dataset.

	Province - Alper - Côte - d'Azur, je dois naturellement envisager un déménagement						
Input	Mounde-Might- alle a Mize, je was have another outsige un demensioned						
No Psych	Prvonce . Ayen Cote diAu , je dos racturellement envisayer un déménagement.						
Psych	prvance . Ayen - Vote d' Ajour , je dois naturellement envisager un déménagement						
GT	Province - Alpes - Côte - d' Azur , je dois naturellement envisager un déménagement						
Input	VHDEP71.						
No Psych	URDER7.						
Psych	UHDEPTR.						
GT	V H D E P 7 1.						
	sur l'éfficacité de vos services. J'auais icé besoin que vous me couvriez au titre de						
Input							
No Psych	sus l'offracité de vos services. J' avais ca beunque vous ne cousegantre de						
Psych	sour l'offcacité de vos sonvices . J' avais i bessir que vous me courriez au titre de						
GT	sur l'efficacité de vos services . J' aurais ici besoin que vous me couvriez au titre de						
Input	Voisine. Celle a tenant beaucoup à son chien, a été particulièrement affectée par l'accident						
No Psych	voisine . Celle - ci - demant baucoup à sonchier , a ét portialièsement fficde par l'accident .						
Psych	voisire . Celle - ci - tenent beaucoup à son chien , a été portialièrement affectée par l'accident						
GT	voisine . Celle - ci , tenant beaucoup à son chien , a été particulièrement affectée par l' accident						
Input	correspond pas à la description.						
No Psych	corspond pas à la désciption.						
Psych	correspond pas à la description .						
GT	correspond pas à la description .						
Input	sous dentaires.						
No Psych	fais dertainer.						
Psych	sains denairers .						
GT	soins dentaires.						

Table 10: Sample outputs for handwritten French lines from the RIMES dataset.

Input	Et duab. uolabant; Mediatantum
No Psych	et duab. uolabant mediatantum
Psych	et duab. uolabant media tantum
GT	et duab. uolabant media tantum
Input	prouocare hospicio lenire blan,
No Psych	prucare hospicio lexire blaur
Psych	prbouocare hospicio lenire blany
GT	prouocare hospicio lenire blan
Input	extimplicaer confacere, Aug. IN
No Psych	# simpliciter confiteri atq in
Psych	e#_ simpliciter confiteri atq. in
GT	e#_ simpliciter confiteri; atq. in
Input	coequales primus inopere extre
No Psych	coquales primus inopere extre
Psych	coequales primus in opere extre
GT	coe'quales primus in opere ex tre
Input	uero post quam domum se contre
No Psych	uero postquam domum se cortu
Psych	uero post quam domum se contu
GT	uero post quam domum se contu
Input	dram e faceamur: quae sola po
No Psych	ditam ee_ fateamur ; quae soli po cortu
Psych	ditam ee_ fateamur quae sola po
GT	ditam ee_ fateamur quae sola po

Table 11: Sample outputs from the Medieval Latin Manuscripts collected from e-codices that make up our Latin dataset.

6 Control Experiments

Supplemental Information on the Hard Example Mining Experiment in Sec. V of the Main Paper. Hard example mining, found in popular vision approaches like OHEM [9] and Focal Loss [10], attempts to algorithmically identify examples that are routinely misclassified, and reweights them accordingly during training to improve performance. This approach can be used as an alternative way to determine the difficulty of individual examples, for use with the proposed loss function in this paper. We performed an experiment to assess the suitability of our loss function with algorithmically identified hard examples. To do this, we took the baseline CRNN results from each fold (there are five total folds), averaged the character error rates for each example (where *m* in Eq. 2 of the Main Paper is the largest character error rate), and used those averages as the associated penalties for the examples. For a fair comparison against the psychophysical loss function using psychophysical measurements, approximately 35% of the data were considered to carry additional penalties for the loss function. In this case, the fraction that was most difficult. Training then proceeded using the psychophysical loss function in the same manner as the experiments reported for the psychophysical data, with priority placed on the least difficult of the hard examples (*i.e.*, characters that are difficult, but likely not illegible). The major difference from the original experiment is that we are emphasizing the same examples the networks specifically have trouble with in training, as opposed to the examples humans have trouble with. A potential advantage of using hard examples instead of psychophysical annotations is that it is much easier to algorithmically calculate penalties, compared to running behavioral experiments with people.

The results in Table IV of the Main Paper (in the row labeled 'M') show that by using hard examples in conjunction with the proposed psychophysical loss function, results that are better than those from the baseline CRNN (in the row labeled 'B') can be achieved. However, next to the new loss function with psychophysical measurements ('E' & 'H'), the results are comparable (*i.e.*, within the error of 'E' and close to 'H') for CER, and a bit worse for WER. This experiment demonstrates that the proposed loss function is useful for data other than psychophysical measurements.

Supplemental Information on the Curriculum Learning Experiment in Sec. V of the Main Paper. This approach, as introduced by Bengio et al. [11], was specifically designed with artificial neural networks in mind. This makes it a good candidate as a comparison to our proposed loss function for training. Further, it also presents an opportunity to see if we can make use of psychophysical measurements in a different training setting.

We performed an experiment with the CRNN architecture that defined a curriculum by taking all of the available psychophysical measurements for the IAM dataset, sorting them by reaction time per character, and then dividing them into five groups based on this ordering of difficulty. The first group was twice as large as the others, with 875 examples (to provide a sufficient initial basis for training), and was shown right away at the beginning of training. Each subsequent group, containing 437 examples, was introduced after performance on the validation set did not improve for 20 epochs. Groups were added cumulatively during training. This experiment is an alternative way to use the psychophysical measurements outside of the loss function we propose.

The results in Table IV of the Main Paper (in the row labeled 'C') show improvement over the baseline CRNN results (in the row labeled 'B'). This confirms that the psychophysical measurements help machine learning training without the need of a specialized loss function. Compared to using the same data with the psychophysical loss function with easy examples prioritized (in the row labeled 'E'), this curriculum training leads to a lower character error rate on the test set, but a worse word error rate on that same set. Compared to the psychophysical loss function with hard examples prioritized (in the row labeled 'H'), it results in slightly higher errors for the test set. The results from both approaches are close, however. In summary, we see curriculum learning with psychophysical data to be a promising future direction of work, including the formulation of new curricula, as well as new compatible loss functions.

Supplemental Information on the Experiment Using Text Length in Place of Psychophysical Measurements with the Proposed Loss Function in Sec. V of the Main Paper. While we show that psychophysical measurements lead to good performance improvement with the proposed loss function, the loss function does not require that we use just those measurements as annotations. To assess another measure of example difficulty, we replaced the psychophysical measurements for IAM with the text length of each example (shorter assumed to be easier). Because it is trivial to collect this type of data (CTC loss requires the text length as a parameter, thus it was readily available), we did this across all of the examples. We then trained using the psychophysical loss as we did for the experiments reported for the psychophysical data.

The results in Table IV of the Main Paper (in the row labeled 'L') showed some improvement over the baseline CRNN ('B') — but not significant improvement. Even with having annotations for all of the data, these results were not nearly as good as those using psychophysical measurements ('E' and 'H'), or a hard example mining approach ('M').

7 Incorporation of a Language Model and Synthetic Pre-Training

The language model described in Sec. V of the Main Paper was trained on the Wellington [12], LoB [13] and Brown Corpora [14], with the sections of the LoB Corpus that make up the Test and Validation sets of IAM removed. We used an n-gram

forecasting language model with a word beam search [15] to decode the raw predictions, with smoothing set to 0.01, and a beam size of 60.

In addition to the language model, we also find that by increasing the image size to 128 pixels, which is approximately the average height in the dataset, and adding synthetic pre-training, the results become much closer to the state-of-the-art on IAM. The synthetic pre-training was done by generating 186, 488 line images from the corpus used to train the language model. We generated synthetic data using the same methodology as Xiao et al. [4], albeit their model used 1,000,000 lines of text for synthetic data generation.

References

- [1] C. W. Blackwell and D. N. Smith, "The Homer multitext and RDF-based integration," in ISAW Papers, 2014.
- [2] B. Shi, X. Bai, and C. Yao, "An end-to-end trainable neural network for image-based sequence recognition and its application to scene text recognition," *IEEE T-PAMI*, vol. 39, no. 11, pp. 2298–2304, 2017.
- [3] J. Puigcerver, "Are multidimensional recurrent layers really necessary for handwritten text recognition?" in ICDAR, 2017.
- [4] S. Xiao, L. Peng, R. Yan, and S. Wang, "Deep network with pixel-level rectification and robust training for handwriting recognition," in *ICDAR*, 2019.
- [5] O. Ronneberger, P. Fischer, and T. Brox, "U-net: Convolutional networks for biomedical image segmentation," in MICCAI, 2015.
- [6] A. Vaswani, N. Shazeer, N. Parmar, J. Uszkoreit, L. Jones, A. N. Gomez, Ł. Kaiser, and I. Polosukhin, "Attention is all you need," in *NeurIPS*, 2017.
- [7] U.-V. Marti and H. Bunke, "The IAM-database: an english sentence database for offline handwriting recognition," *IJDAR*, vol. 5, no. 1, pp. 39–46, 2002.
- [8] E. Augustin, M. Carré, E. Grosicki, J.-M. Brodin, E. Geoffrois, and F. Prêteux, "RIMES evaluation campaign for handwritten mail processing," in *IWFHR*, 2006.
- [9] A. Shrivastava, A. Gupta, and R. Girshick, "Training region-based object detectors with online hard example mining," in *IEEE CVPR*, 2016.
- [10] T.-Y. Lin, P. Goyal, R. Girshick, K. He, and P. Dollar, "Focal loss for dense object detection," in IEEE ICCV, 2017.
- [11] Y. Bengio, J. Louradour, R. Collobert, and J. Weston, "Curriculum learning," in ICML, 2009.
- [12] L. Bauer, "The Wellington corpus of written New Zealand English," Victoria University of Wellington, Tech. Rep., 1993.
- [13] S. Johansson, G. N. Leech, and H. Goodluck, *Manual of information to accompany the Lancaster-Oslo/Bergen Corpus of British English, for use with digital computer.* Dept. of English, University of Oslo, 1978.
- [14] W. N. Francis and H. Kucera, Brown corpus manual, 1979.
- [15] H. Scheidl, S. Fiel, and R. Sablatnig, "Word beam search: A connectionist temporal classification decoding algorithm," in *ICFHR*, 2018.