## A code for square permutations and convex permutominoes

Enrica Duchi\*1

<sup>1</sup>IRIF, Université Paris Diderot, Paris

**Abstract.** In this article we consider square permutations, a natural subclass of permutations defined in terms of geometric conditions, that can also be described in terms of pattern avoiding permutations, and convex permutoninoes, a related subclass of polyominoes. While these two classes of objects arised independently in various contexts, they play a natural role in the description of certain random horizontally and vertically convex grid configurations.

We propose a common approach to the enumeration of these two classes of objets that allows us to explain the known common form of their generating functions, and to derive new refined formulas and linear time random generation algorithms for these objects and the associated grid configurations.

Keywords: Bijection; Encoding; Enumeration; Random sampling

## 1 Introduction

Square permutations and convex permutominoes are natural subclasses of permutations and polyominoes that were introduced independently in the last ten years and have been shown to enjoy remarkably simple and similar enumerative formulas: their respective generating functions Sq(t) and Cp(t) are

$$Sq(t) = \frac{t^2}{1 - 4t} \left( 2 + \frac{2t}{1 - 4t} \right) - \frac{4t^3}{(1 - 4t)^{3/2}}$$
(1.1)

$$Cp(t) = \frac{t^2}{1 - 4t} \left( 2 + \frac{2t}{1 - 4t} \right) - \frac{t^2}{(1 - 4t)^{3/2}}$$
(1.2)

Equivalently, the number  $Sq_n$  of square permutations with n points and the number  $Cp_n$  of convex permutominoes with size n are respectively

$$(n+2) 2^{2n-5} - 4(2n-5) \binom{2n-6}{n-3}$$
$$(n+2) 2^{2n-5} - (2n-3) \binom{2n-4}{n-2}$$

<sup>\*</sup>enrica.duchi@irif.fr.

These results were first obtained by Mansour *et al* [8], Duchi *et al* [7] and Albert *et al* [1] for Sq(t), and by Boldi *et al* [3] and Disanto *et al* [6] for Cp(t). Known proofs of these formulas rely on writing recursive decompositions resulting into linear equations with one catalytic variable that can be easily solved via the kernel method. An explicit connection between the two classes of objects was obtained by Bernini *et al* [2], resulting in a composition relation of the form Cp(t) = ISq(t, 2) where ISq(t, u) is the generating function of certain indecomposable square permutations counted by their size and number of free fixed points (see below for definitions and precise statements).

While relatively simple, none of these known proofs explain, as far as we know, the common shape of the formulas, nor its particular form as a difference between an asymptotically dominant rational term and a simple subdominant algebraic term.

We give here a common proof of the two formulas that explains their form and allows to generalize them to take into account natural parameters extending the Naranaya refinement for Catalan numbers. In order to state our result let us consider the following rational sets of words: Let  $W = A^*$  denote the set of (bi)words on the alphabet  $A = \{U, D\} \times \{L, R\}$ , and let M denote the set of marked words (w, m) consisting of

- a word  $w = (u_1, v_1) \cdots (u_n, v_n) \in \{(X, Y)\} \cdot W \cdot \{(X, Y)\}$
- and a mark *m* with  $1 \le m \le n$  and  $v_m \in \{L, Y\}$ .

Let moreover M(t; x, y) and W(t; x, y) be respectively the generating functions of  $\mathcal{M}$  and  $\mathcal{W}$  with respect to the length (var. t), number of U and X (var. x) and number of L and Y (var. y). Then

$$W(t; x, y) = \frac{1}{(1 - (1 + x)(1 + y)t)}$$

and, upon dealing separately with the case  $m \in \{1, n\}$  where the mark is on a letter *Y* from the case 1 < m < n where the mark is on a letter *L*, we have that

$$M(t;x,y) = 2 \cdot txy \cdot W(t;x,y) \cdot txy + (txy) \cdot W(t;x,y) \cdot t(1+x)y \cdot W(t;x,y) \cdot txy.$$

In particular M(t, 1, 1) gives an *a priori unrelated* combinatorial interpretation of the dominant rational term in Formula (1.1) and (1.2) since

$$W(t;1,1) = \frac{1}{1-4t}$$
 and  $M(t;1,1) = \frac{t^2}{1-4t} \left(2 + \frac{2t}{1-4t}\right)$ 

Then we define in Section 3 the *horizontal/vertical encoding* of square permutations and of convex permutominoes by words of  $\mathcal{M}$  and in Sections 4 and 6 we prove the following theorem:

**Theorem 1.** The horizontal/vertical encoding defines bijections

$$Sq \equiv \mathcal{M} - \mathcal{T}^{\prec} \cdot \{(D,L), (D,R)\} \cdot \mathcal{W} \cdot \{(X,Y)\} - \mathcal{T}^{\prec} \cdot \{(U,R), (D,L)\} \cdot \mathcal{W} \cdot \{(X,Y)\}$$
$$Cp \equiv \mathcal{M} - \mathcal{D}^{\checkmark} \cdot \{(D,L)\} \cdot \mathcal{W} \cdot \{(X,Y)\} - \mathcal{D}^{\prec +} \cdot \mathcal{W} \cdot \{(X,Y)\}$$

where  $\mathcal{T}^{\checkmark}$  and  $\mathcal{T}^{\land}$  are languages encoding particular classes of triangular permutations, while  $\mathcal{D}^{\checkmark}$  and  $\mathcal{D}^{\land+}$  are languages encoding particular classes of directed convex permutominoes.

From Theorem 1 it already appears that the two sets of *non-coding words* for Sq and for Cp have a similar structure. In fact the analogy between the two results goes further since the languages  $\mathcal{T}^{\checkmark}$  and  $\mathcal{T}^{\wedge}$ ,  $\mathcal{D}^{\checkmark}$ ,  $\mathcal{D}^{\wedge+}$  have essentially the same univariate generating functions:

$$T^{\checkmark}(t) = T^{\curvearrowleft}(t) = (2D^{\checkmark}(t) + 1)t = 2D^{\backsim^+}(t) - t = \frac{t}{\sqrt{1 - 4t}}$$
(1.3)

and these results together with Theorem 1 immediately imply Formulas (1.1) and (1.2).

The evaluations (1.3) can be obtained from algebraic decompositions of the respective classes of objects, but we choose also to obtained them by re-using the same horizon-tal/vertical encoding to relate all these four generating functions to the generating series N(t; x, y) of Naranaya numbers, defined by the equation

$$N(t; x, y) = t \cdot (1 + xN(t; x, y))(1 + yN(t; x, y)).$$

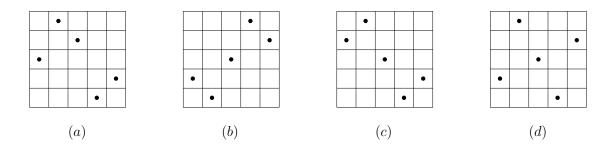
From this analysis we obtain the refinements of Formulas (1.1) and (1.2):

**Corollary 2.** Let Sq(t, x, y) be the generating function of square permutations with respect to the size (t), the number of upper points (x) and the number of left points (y), and let Cp(t; x, y) be the generating function of convex permutominoes with respect to the size (t), the number of upper sides (x) and the number of left sides (y). Then

$$\begin{aligned} Sq(t;x,y) &= M(t;x,y) - \widetilde{T}^{\checkmark}(t,x,y) \cdot t \cdot (y+1) \cdot W(t,x,y) \cdot txy \\ &- T^{\curvearrowleft}(t,x,y) \cdot t \cdot (x+y) \cdot W(t,x,y) \cdot txy \\ Cp(t;x,y) &= M(t;x,y) - D^{\checkmark}(t,x,y) \cdot t \cdot y \cdot W(t,x,y) \cdot txy \\ &- D^{\heartsuit+}(t,x,y) \cdot W(t,x,y) \cdot txy \end{aligned}$$

where the auxiliary series are explicit rational functions of x, y and the Naranaya function evaluations N(t; x, y) and N(t; xy, 1). In particular

$$T^{(t;x,y)} = \frac{xyN(t;x,y)}{(1 - xyN(t;x,y))(1 + (x + y - xy)N(t;x,y))}$$
$$\widetilde{T}^{(t;x,y)} = \frac{xyN(t;xy,1)}{(1 - yN(t;xy,1))(1 + N(t;xy,1))}.$$



**Figure 1:** (*a*) The square permutation 3,5,4,1,2. (*b*) A square permutation with an upper-left record which is also a bottom-right record. (*c*) A square permutation with an upper-right record which is also a bottom-left record. (*d*) A permutation that is not square.

**Remark 3.** Observe that, when specializing x = y = 1, we obtain  $\widetilde{T}(t; 1, 1) = T(t; 1, 1)$ .

In the proof of Theorem 1 we provide a linear time decoding procedure that given a word of  $\mathcal{M}$  output the corresponding square permutation or convex polyomino. As a consequence, since Formulas (1.1–1.2) immediately imply that  $Sq_n$  and  $Cp_n$  are equivalent as n goes to infinity to the number of words of size n in  $\mathcal{M}$ , we also have the following corollary:

**Corollary 4.** There is a random sampling algorithm to generate uniform random square permutations with n points or uniform random convex permutominoes of size n in expected time linear in n.

This result implies in turn that there is an algorithm to produce in linear time generic random horizontally and vertically convex configurations of points and self-avoiding polygons on a large grid.

The rest of the paper is organized as follows. In Section 2 we provide an original motivation for the definitions of convex permutominoes and square permutations. In Section 3 we state the known relation between convex permutominoes and square permutations and we describe our encoding and its consequences for random generation. In Section 4 we describe the non-coding words for square permutations and in Section 6 we describe the non-coding words for convex permutominoes.

## 2 Definitions and motivations

**Square permutations** Let *S* be a set of points of the plane. A point of *S* is a *upper-right record* if there is no point in *S* that is both over it and to its right. In other terms,

(*x*, *y*) ∈ *S* is a upper-right record of *S* if for all (*x'*, *y'*) ∈ *S*, either *x'* ≤ *x* or *y'* ≤ *y* (or both).

One defines similarly *upper-left*, *bottom-left* and *bottom-right records*. Finally a point of *S* that is a record in one of these four directions is called a *exterior point* of *S*, otherwise it is an *interior point*.

Recall that the geometric representation of a permutation  $\sigma$  of the set  $\{1, ..., n\}$  is the set of points  $R(\sigma) = \{(i, \sigma(i)) \mid i = 1, ..., n\}$ . Observe that the records of  $R(\sigma)$ corresponds to the records of  $\sigma$  in the usual combinatorial sense: upper-right records of  $R(\sigma)$  are right-left maxima of  $\sigma$ , bottom-right records are right-left minima, and so on for other types of records (see Figure 1).

We would like to stress the fact that in the rest of the paper we identify a permutation with its geometric representation: in particular a geometric point  $(i, \sigma(i))$  will be denoted as the corresponding point  $\sigma(i)$  of the permutation  $\sigma$  for the sake of simplicity.

Then we have the following definition:

• A permutation is a *square permutation* if its geometric representation has no interior point.

Equivalently:

• A *square permutation* is a permutation such that each point belongs either to to the left-upper path, the right-upper path, the right-lower path or the right-upper path.

In order to explicit the parallel between square permutations and convex permutominoes we are going to introduce two differents subclasses of square permutations.

#### Triangular and parallel permutations

- A *triangular permutation* is a square permutation such that each point belongs either to the left-upper path, the right-upper path, or the right-lower path (see Figure 2 (a)).
- A *parallel permutation* is a square permutation such that all points belong to the left-upper or the right-lower path (see Figure 2 (b)).

Remark 5. We would like to point out that:

• Square permutations can be characterized in terms of avoiding patterns. In particular Waton proved [9] that they are all the permutations avoinding the following sixteen patterns of length five:

ſ	14325	14352	15324	15342	24315	24351	25314	25341	)
Ì	41325	41352	42315	42351	51324	51342	52314	52341	Ì

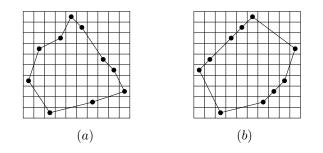


Figure 2: (a) A triangular permutation. (b) A parallel permutation.

• Triangular permutations are all the permutations avoiding the following four patterns of length four:

{ 3214 3241 4213 4231 }

• Parallel permutations are permutations avoiding 321, indeed they can be seen as two interleaved increasing sequences of points.

The size of a permutation is the number of its points. We let  $S_q$  denote the class of square permutations and  $S_{q_n}$  denote the number of square permutations of size *n*. We let  $\mathcal{T}^{\wedge}$  denote the class of triangular permutations and  $\mathcal{T}_n^{\wedge}$  denote the class of triangular permutations of size *n*. We let  $\mathcal{P}^{\wedge}$  denote the class of parallel permutations and  $\mathcal{P}_n^{\wedge}$  denote the class of parallel permutations of size *n*.

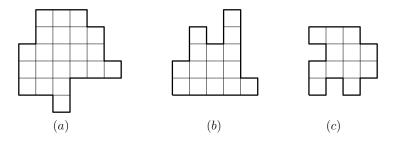
Equivalently we can define:

- The classes  $\mathcal{T}^{\searrow}$ ,  $\mathcal{T}^{\swarrow}$ ,  $\mathcal{T}^{\nwarrow}$  of permutations obtained from  $\mathcal{T}^{\nearrow}$  by doing three ninety degree rotations in clockwise order and their corresponding  $\mathcal{T}_n^{\searrow}$ ,  $\mathcal{T}_n^{\swarrow}$ ,  $\mathcal{T}_n^{\searrow}$ . Observe that these classes have the same generating function:  $T^{\checkmark}(t) = T^{\searrow}(t) = T^{\curvearrowleft}(t) = T^{\curvearrowleft}(t)$ .
- The classes *P*<sup>∨</sup> of permutations obtained from *P*<sup>×</sup> by doing a 180 degree rotation in clockwise order and their corresponding *P*<sup>∨</sup><sub>n</sub>. Observe that these classes have the same generating function: *P*<sup>×</sup>(t) = *P*<sup>∨</sup>(t).

**Convex permutominoes** As for square permutations we can use the same approach in terms of points in the plane in order to introduce convexity in the context of self-avoiding polygons:

• A closed self-avoiding walk on the square lattice is a *convex polygon* if, as set of points, it has no interior point.

This notion of convexity for polygon is equivalent to the one used in the context of polyomino enumeration (see [4], and more precisely [5] for convex polygons).



**Figure 3:** (*a*) A convex permutomino of size 7. (*b*) A permutomino that is not convex. (*c*) A polygon that is not a permutomino.

The *turnpoints* of a polygon on the square lattice are the vertices of the lattice at which the underlying walk changes direction. The *sides* of a polygon are the sequences of steps between turnpoints: any polygon on the square lattice has the same number of sides and turnpoints and they are both even. The *upper walk* of a convex polygon is the sub-walk of the polygon starting from the highest of its leftmost points with a horizontal step and ending at the highest of its rightmost point with a horizontal step. An *upper side* of a polygon is a horizontal side that belongs to the upper walk of the polygon. One defines similarly the *left walk* and the *left sides* of a polygon.

We are interested in the subclass of polygons that are "generic" in the sense that they do not have two sides in the same column or line, and "reduced" in the sense that each line or column that they intersect contains a side:

• A polygon *P* on the square lattice is a *permutomino* of size *n* if each line of abscissa or ordinate *i* contains exactly one side of *P* for *i* = 0,...,*n*.

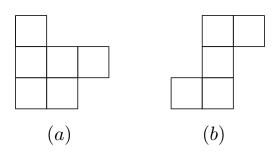
Finally a *convex permutomino* is a permutomino which is convex (see Figure 3). Equivalently:

• A convex permutomino is a permutomino such that each point of the boundary is a record.

#### Directed convex and parallelogram permutominoes

- A *directed convex permutomino* is a permutomino such that each point of the boundary is either a left-upper, a right-upper, or a right-lower record (see Figure 4 (a)).
- A *parallelogram permutomino* is a permutomino such that each point of the boundary is either a left-upper or a right-lower record (see Figure 4 (b)).

**Remark 6.** We would like to point out that permutominoes could be viewed as particular collections of unit squares cells glued together such that the interior is connected, that is they are a subclass of polyominoes.



**Figure 4:** (*a*) a directed convex permutomino; (*b*) a parallelogram permutomino.

We let  $C_p$  denote the class of convex permutominoes and  $C_{p_n}$  the class of convex permutominoes of size *n*. We let  $D_p$  denote the class of directed convex permutominoes and  $D_{p_n}$  denote the class of directed convex permutominoes of size *n*. We let  $P_p$  be the class of parallelogram permutominoes and  $P_{p_n}$  the class of parallelogram permutominoes of size *n*. Finally, we let  $D_p(t)$  and  $P_p(t)$  denote respectively the generating functions of triangular and parallelogram permutominoes.

**Square permutations versus convex permutominoes** It is known that, besides the similarities between Formulas (1.1) and (1.2) for square permutations and convex permutominoes, the parallel between these two classes extends also to their subclasses. In particular, we have that:

$$T^{\scriptscriptstyle \nearrow}(t)=B(t)$$
 and  $D_p(t)=rac{B(t)}{2}$ 

where

$$B(t) = \frac{1}{\sqrt{1 - 4t}}$$

is the generating function of central binomial coefficients, and

$$P^{\scriptscriptstyle \nearrow}(t) = P_p(t) = C(t)$$

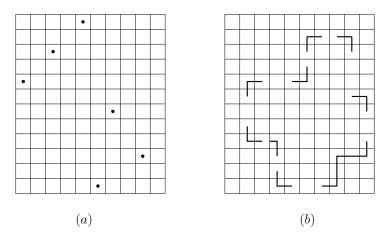
where

$$C(t) = \frac{1 - 2t - \sqrt{1 - 4t}}{2t}$$

is the generating function of Catalan numbers.

A link with random grid configurations. The relevance of the number  $Sq_n$  of square permutations and  $Cp_n$  of convex permupolygons is highlighted by the following propositions (see Figure 5):

Square permutations and convex permutominoes



**Figure 5:** (*a*) A set of 6 exterior points on a grid of size  $M \times N$ . (*b*) A convex polygon with 12 turnpoints on a grid of size  $M \times N$ .

**Proposition 7.** The number  $E_{M,N}(n)$  of configurations of n exterior points on a  $M \times N$  grid satisfies

$$E_{M,N}(n) \underset{M,N\to\infty}{\sim} Sq_n \cdot \binom{M}{n} \binom{N}{n}.$$

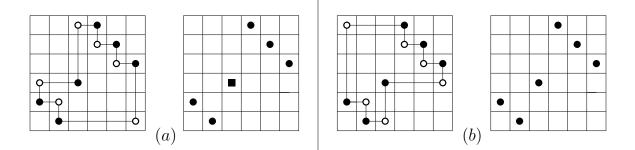
*Proof.* Given a configuration of *n* exterior points on a grid  $M \times N$  it can be uniquely decomposed into a square permutation giving its reduced shape and a selection of *n* of the *N* columns and *n* of the *M* rows that are used by the points.

A similar result holds for convex polygons on the square lattice with a fixed number of turnpoints.

**Proposition 8.** The number  $C_{M,N}(n)$  of convex polygons with 2n turnpoints on a  $M \times N$  grid satisfies

$$C_{M,N}(n) \underset{M,N\to\infty}{\sim} Cp_n \cdot \binom{M}{n} \binom{N}{n}.$$

*Proof.* Given a non degenerate convex polygon it can be uniquely decomposed into a convex permutomino giving its reduced shape and a selection of n of the N columns and n of the M rows that are used by the turnpoints.



**Figure 6:** (*a*) A permutomino and its corresponding square permutation with a colored fixed point (represented with a little square). (*b*) A permutomino and its corresponding square permutation with a non-colored fixed point.

## 3 Horizontal/vertical encoding

#### 3.1 Convex permutominoes versus square permutations

A permutation  $\sigma$  of  $\{1, ..., n\}$  is *co-decomposable* if there exists two permutations  $\pi$  of  $\{1, ..., k\}$  and  $\pi'$  of  $\{1, ..., \ell\}$  with  $k + \ell = n$  such that  $\sigma$  is the permutation  $\pi_1 + \ell, \pi_2 + \ell, ..., \pi_k + \ell, \pi'_1, \pi'_2, ..., \pi'_\ell$ .

A *fixed point* of a permutation  $\sigma$  is an entry *i* such that  $\sigma(i) = i$ . It is a *free fixed point* if the point ( $\sigma(i) = i$ ) is not a bottom-left or upper-right record. Let  $f(\sigma)$  denote the number of free fixed point of  $\sigma$ .

A square permutation is *colored* if a subset of its free fixed points is colored.

**Theorem 9.** (Bernini et al [2]) There is a bijection  $\phi$  between

- convex permutominoes of size n, and
- colored square permutations of size *n* that are co-indecomposable.

To obtain the colored permutation associated to a convex permutomino *P*, one should first color the bottom turnpoint on the leftmost edge of *P* in black, and then alternatively color all other turnpoints of *P* in white or black, following the boundary of *P* in clockwise order, so that adjacent turnpoints have different colors. Then  $\phi(P)$  is the permutation represented by black points, with fixed points that belong to the upper walk of *P* as colored fixed points (resp. belonging to the lower boundary of *P* as non-colored fixed points). See an example in Figure 6.

As announced in the introduction this theorem leads to a relation between the generating function of convex permutominoes with respect to the size and the generating

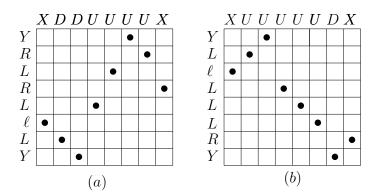


Figure 7: Two square permutations with their code.

function of co-indeconposable square permutations with respect to the size and number of free fixed points. However this relation does not explain the similarity between Formulas (1.1) and (1.2).

#### 3.2 The encoding

Let us say that a point (x, y) in a set *S* is an *upper point* if it is a upper-left or un upper-right record of *S*, and it is *left point* if it is a upper-left or bottom-left record of *S*.

Given a square permutation  $\sigma$ , we let denote by  $H(\sigma) = Xu_2 \dots u_{n-1}X$  the horizontal profile of  $\sigma$ , where

$$u_i = \begin{cases} U, & \text{if } \sigma(i) \text{ is an upper point;} \\ D, & \text{otherwise} \end{cases}$$

with  $i \in \{2, ..., n-1\}$ , where the letter *X* stands for the extremal points of  $\sigma$ , and we denote by

 $V(\sigma) = \Upsilon v_2 \dots v_{n-1} \Upsilon$  the vertical profile of  $\sigma$ , where

$$v_j = \begin{cases} L, & \text{if } (\sigma^{-1}(j), j) \text{ is a left point;} \\ R, & \text{otherwise;} \end{cases}$$

with  $j \in \{2, ..., n-1\}$ .

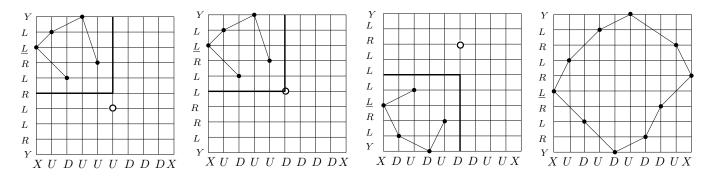
Finally let the *code* of a permutation  $\sigma$  be the triple  $(H(\sigma), V(\sigma), \sigma(1))$  (see Figure 7 for an example): we will see later that the encoding  $\sigma \mapsto (H(\sigma), V(\sigma), \sigma(1))$  is indeed injective. Observe that the triple  $(H(\sigma), V(\sigma), \sigma(1))$  can alternatively be viewed as a marked biword (w, m) of W by taking  $w = (X, Y)(u_2, v_2) \dots (u_{n-1}, v_{n-1})(X, Y)$  and  $m = \sigma(1)$ .

## 4 A decoding algorithm for square permutations

We already pointed out that the set of triples coding square permutations of size n forms a subset of  $\mathcal{M}$ . However this subset is not easy to describe directly. We provide an algorithmic description via the following decoding algorithm.

Let us take an element of  $\mathcal{M}$  of length n, viewed as a triple  $(u, v, \ell)$ . We are going to construct a partial permutation  $\sigma = \sigma(1) \dots \sigma(k)$ , with  $k \leq n$ . The idea is to insert each point on the grid from left to right as long as a compatible decoding is possible. The rules to construct  $\sigma$  depend on the letters of u and v: the letter L (resp. R, U, D) means that the point of the permutation we are constructing belongs to a left path (resp. right, lower, upper path) of the corresponding permutation, while the letters X or Y means that this point is extremal. Then (see Figure 8):

- Write *u* (resp. *v*) along the upper edge (resp. left edge) of the grid *n* × *n* starting from the left (resp. starting from the bottom).
- Start reading the word u:  $u_1$  is necessarily an X and it should correspond to the leftmost point of the permutation. Accordingly insert a point  $\sigma(1)$  in the leftmost column and in row  $\ell$  (the row of the marked letter of v).
- Continue reading each letter  $u_i$  of u, for  $i \ge 2$ :
- 1. If i = n then insert the point  $\sigma(n)$  in the unique remaining empty row and end the algorithm.
- 2. If  $u_i = U$  and we have not yet inserted the highest point of the permutation, then take the first row *j* above  $\sigma(i 1)$  that is labeled with *L* or *Y* and insert the point  $\sigma(i) = j$ .
- 3. If  $u_i = U$  and we have already inserted the highest point of the permutation, there are two cases:
  - if σ(1)...σ(i − 1) is contained in the grid (i − 1) × (i − 1) attached to the upper-left corner of the grid n × n then the insertion is valid only if the row n − i is labeled with L or Y, and then σ(i) = n − i; otherwise the insertion is invalid and the algorithm stops (see the first case in Figure 8, where the invalid insertion is represented with a white bullet);
  - otherwise take the first row *j* under *σ*(*i*−1) that is labeled with *R* or *Y* and insert the point *σ*(*i*) = *j*.
- 4. If  $u_i = D$  and we have not yet inserted the lowest point of the permutation, then take the first row *j* that is labeled with *L* or *Y* under  $\sigma(i 1)$  and insert the point  $\sigma(i) = j$ : if  $\sigma(1) \dots \sigma(i 1)$  is contained in the grid  $(i 1) \times (i 1)$  attached to the



**Figure 8:** Four examples of triples  $(u, v, \ell)$ , only the fourth represents an encoding of a square permutation.

upper-left corner of the grid  $n \times n$  and j = i then the insertion is invalid and the algorithm stops (see the second case in Figure 8).

5. If  $u_i = D$  and we have already inserted the lowest point of the permutation, then take the first row *j* that is labeled with *R* or *Y* above  $\sigma(i-1)$  and insert the point  $\sigma(i) = j$ : if  $\sigma(1) \dots \sigma(i-1)$  is contained in the grid  $(i-1) \times (i-1)$  attached to the bottom-left corner of the grid  $n \times n$  then the insertion is invalid and the algorithm stops (see the third case in Figure 8).

Let us suppose that the algorithm ends after reading *i* letters of *u* and *v*, *i*  $\in$  {1, . . . , *n*}. Then we can state the following proposition :

**Proposition 10.** *Given an element*  $(w, \ell)$  *of*  $\mathcal{M}$  *of size n viewed as triple*  $(u, v, \ell)$  *the algorithm stops and yields:* 

- (in case of success) a permutation  $\sigma(1) \dots \sigma(n) \in Sq_n$  whose code is  $(w, \ell)$ , or
- (in Cases 3 and 4 above) a triple  $(\rho, (u_i, v_{n-i}), (u'', v''))$ , where  $\rho = \text{Standard}(\sigma(1) \dots \sigma(i-1)) \in T_{i-1}^{\sim}$ , with  $2 \leq i \leq n$ , is the standardization of  $\sigma$  on  $\{1, \dots, i-1\}$ , i.e.,  $\rho_l = \sigma(l) n + i 1$  with  $l \in \{1, \dots, i-1\}$ ,  $(u_i, v_{n-i}) \in \{(U, R), (D, L)\}$ , and (u'', v'') is a pair of words of length n i 1 where  $u'' = u_{i+1} \dots u_{n-1}X$  and  $v'' = Yv_2 \dots v_{n-i-1}$ , or
- (in Case 5 above) a triple  $(\rho, (u_i, v_i), (u'', v''))$ , where  $\rho = \sigma(1) \dots \sigma(i-1) \in T_{i-1}^{\vee}$  with  $2 \le i \le n, (u_i, v_i) \in \{(D, L), (D, R)\}$ , and (u'', v'') is a pair of words of length n i 1, where  $u'' = u_{i+1} \dots u_{n-1} X$  and  $v'' = v_{i+1} \dots v_{n-1} Y$ .

*Proof of Proposition* 10. By construction the permutation obtained by applying the algorithm is uniquely determined and it has no interior points. Indeed the first point  $\sigma_1$  is determined by the marked letter and Case 2 (resp. 3,4,5) of the previous algorithm uniquely describes the insertion of a point in the left-upper path (resp. right-upper path,

left-lower path, right-lower path) of  $\sigma$ . We just need to prove that row *j* in Case 2 (resp. 3, 4, 5) does exist. Suppose that it does not, then for Case 2 (resp. 4) it means that the point at the row labeled by *Y*, i.e., the higher (resp. lower) point of the permutation it has already been inserted, thus contradicting the hypothesis that it has not. For Case 3 (resp. 5) we have two possibilities:

- the lower (resp. higher ) point of the permutation has already been inserted, therefore the leftmost left-upper and left-lower paths have been constructed, i.e., there is no *L* row free, thus contradicting the hypothesis that there is no *R* or *Y* row free;
- the lower (resp. higher ) point of the permutation has not been inserted, therefore the lower (resp. higher) row, labeled by *Y*, is still free, thus contradicting the hypothesis.

Now we have to distinguish the two ways in which the algorithm can stop:

- 1. i = n. In this case we obtain by construction a permutation in  $Sq_n$  and  $(u, v, \ell)$  is the code of  $\sigma$ .
- 2. *i* < *n*. In this case we obtain from the previous algorithm a partial permutation *σ* of size *i* − 1 and a pair of words (*u*", *v*") of length *n* − *i* − 2. If the algorithm stops in Case 3 or 4 then the partial permutation *σ* of the grid *n* × *n* is contained in the grid (*i*−1) × (*i*−1) on the upper-left corner. Since *σ* is contained in the *i*−1 upper row, the lowest row has not been touched and the construction of a right-lower path has not started: *ρ* = Standard(*σ*) is a rotated triangular permutation ∈ *T*<sup>∧</sup><sub>*i*−1</sub>. If the algorithm stops in Case 5, *ρ* = *σ*<sub>1</sub> ... *σ*<sub>*i*−1</sub> is directly a permutation of {1,...,*i*−1} and similarly as above *ρ* ∈ *T*<sup>∧</sup><sub>*i*−1</sub> since the construction of a right-upper path has not started.

This yields a bijection corresponding to the first statement in Theorem 1:

 $\mathcal{M} \equiv \mathcal{S}q + \mathcal{T}^{\prec} \cdot \{(D,L), (D,R)\} \cdot \mathcal{W} \cdot \{(X,Y)\} + \mathcal{T}^{\prec} \cdot \{(U,R), (D,L)\} \cdot \mathcal{W} \cdot \{(X,Y)\}$ 

In turn this bijection implies an equation for refined generating series:

$$M(t;x,y) = Sq(t;x,y) + \overline{T}(t;x,y) \cdot t \cdot (1+y) \cdot W(t;x,y) \cdot txy + T(t;x,y) \cdot t \cdot (x+y) \cdot W(t;x,y) \cdot txy$$

where  $\widetilde{T}_{x}(t; x, y) = (txy)^{-1}T_{1}(t; x, y) - 1$  is a modified version of the bivariate generating series of south west triangular permutation in which the rightmost point contributes to the parameter x only if it is maximal, and  $T_{1}(t; x, y)$  denotes the generating series of south west triangular permutations ending with a maximal point. More generally we use the subscript 1 to indicate that a subset of triangular or parallel permutations having a unique (extremal) point on the trivial face.

#### Corollary 11.

$$\{(w,n)\in\mathcal{M}\} \equiv (\bullet\mathcal{T}^{\searrow}) + (\bullet\mathcal{P}^{\searrow}) \times \{(U,R), (D,L)\} \times \mathcal{W} \times \{(X,Y)\},$$
(4.1)

*Proof.* Indeed observe that the permutations of  $T^{\searrow}$  of size n - 1 are exactly the permutations of *Sq* that can be obtained from permutations of *Sq* of size n that start with the maximal value n. Moreover, the permutations of  $\mathcal{P}^{\searrow}$  of size k - 1 are exactly the permutations that can be obtained from permutations of  $T^{\nearrow}$  of size k that start with the maximal value. Then by applying Theorem 1 we obtain the result.

As consequence,

$$txy \cdot W(t;x,y) \cdot txy = (T_1(t;x,y) - txy) + P_1(t;x,y) \cdot t(x+y) \cdot W(t;x,y) \cdot txy.$$
(4.2)

These relations are enough to compute the univariate generating functions (with x = y = 1): indeed by symmetry of the various classes of triangular permutations and by knowing that  $\mathcal{P}^{\searrow}$  are counted by Catalan numbers we directly obtain a proof of Formula 1.1.

In order to obtain the refined generating series a bit more information is necessary because the four symmetry classes of triangular permutations have different refined generating series: the symmetry along the co-diagonal exchanges the parameter counted by *x* and *y*, so that  $T_1^{(t)}(t; x, y) = T_1^{(t)}(t; y, x)$  and  $T_1^{(t)}(t; x, y) = T_1^{(t)}(t; y, x)$  while  $T_1^{(t)}(t; x, y) = T_1^{(t)}(t; y, x)$ , but symmetries do not imply such direct relations between these three classes of series.

Forcing the initial point to be in row one yields a second equation that allows to compute the refined generating series  $T_1^{\downarrow}(t; x, y)$  (and  $T_1^{\downarrow}(t; x, y)$ ):

#### Corollary 12.

$$\{(w,1)\in\mathcal{M}\} \equiv (\bullet\mathcal{T}) + (\bullet\mathcal{P}) \times \{(D,L), (D,R)\} \times \mathcal{W} \times \{(X,Y)\},$$
(4.3)

As consequence,

$$txy \cdot W(t;x,y) \cdot txy = (T_1^{(t;x,y)} - txy) + \widetilde{P_1}(t;x,y) \cdot t(1+y) \cdot W(t;x,y) \cdot txy, \quad (4.4)$$

where  $\widetilde{P}_1(t; x, y) = \widetilde{P}_1(t; xy, 1)$ .

However the approach has to be modified in order to deal with the last series  $T^{(x,y)}$ : by symmetry with respect to the main diagonal this amounts to counting elements of  $\mathcal{T}^{(x,y)}$  with respect to the number of bottom points and right points; however note that it is not possible to simply change the encoding into *D* for lower points and *R* for right points while keeping the left to right decoding procedure because the later becomes ambiguous. Instead one can resort on the fact that  $\mathcal{T}^{(x)}$  can be described in terms of  $\mathcal{P}^{(x)}$  and the set  $C^{\searrow}$  of co-indecomposable elements of  $\mathcal{T}^{\searrow}$ , and similarly for  $\mathcal{T}_1^{\searrow}$  and  $\mathcal{C}^{\searrow}$ : more precisely we have

$$\mathcal{T}^{\scriptscriptstyle \wedge} \equiv \mathcal{C}^{\scriptscriptstyle \wedge} \times (1 + \mathcal{P}^{\scriptscriptstyle \wedge}), \qquad \mathcal{T}_1^{\scriptscriptstyle \searrow} \equiv \bullet + \mathcal{P}_1^{\scriptscriptstyle \searrow} \times \mathcal{C}^{\scriptscriptstyle \curlyvee}. \tag{4.5}$$

These decompositions yields the refined identities:

$$T^{\scriptscriptstyle \wedge}(t;x,y) = C^{\scriptscriptstyle \wedge}(t;x,y)(1+\widetilde{P}^{\scriptscriptstyle \wedge}(t;x,y)) = C^{\scriptscriptstyle \wedge}(t;x,y)P_1^{\scriptscriptstyle \wedge}(t;x,y)$$
(4.6)

$$T_1^{\searrow}(t;x,y) = txy + P_1^{\searrow}(t;x,y)\widetilde{C}^{\searrow}(t;x,y)$$

$$(4.7)$$

Then due to the fact that co-indecomposable permutations have no points that are simultaneously upper and left points, apart from their uppermost and leftmost points (which are distinct), we have  $C^{\setminus}(t; x, y) = \widetilde{C}^{\setminus}(txy; \frac{1}{y}, \frac{1}{x})xy$ .

As a conclusion,

$$T^{\scriptscriptstyle \smallsetminus}(t;x,y) = P_1^{\scriptscriptstyle \searrow}(t;x,y) \frac{T_1^{\scriptscriptstyle \searrow}(txy,\frac{1}{y},\frac{1}{x})xy - txy}{P_1^{\scriptscriptstyle \curlyvee}(txy,\frac{1}{y},\frac{1}{x})}$$

In order to finish the computation we need to identify the various refinement of the Catalan generating series: let N(t; x, y) be the Naranaya generating series, unique formal power series solution of the equation

$$N(t; x, y) = t(1 + xN(t; x, y))(1 + yN(t; x, y)),$$

then

$$P_1^{(t)}(t;x,y) = \frac{xyN(t;x,y)}{1 + (x + y - xy)N(t;x,y)}$$

Observe also that  $N(txy, \frac{1}{y}, \frac{1}{x}) = xyN(t; x, y)$  so that  $\widetilde{P}_1^{\times}(t; x, y) = P_1^{\times}(t; xy, 1) = txy(1 + xyN(t; xy, 1))$ , so that all expressions are rational in terms of x, y, N(t; x, y) and N(t; xy, 1).

In particular we obtain that


$$T^{\sim}(t;x,y) = \frac{xyN(t;x,y)}{(1 - xyN(t;x,y))(1 + (x + y + xy)N(t;x,y))}$$
(4.8)

$$\widetilde{T}'(t;x,y) = \frac{xyN(t;xy,1)}{(1-yN(t;xy,1))(1+N(t;xy,1))}$$
(4.9)

which together with

$$Sq(t;x,y) = M(t;x,y) - \widetilde{T}(t;x,y) \cdot t \cdot (1+y) \cdot W(t;x,y) \cdot txy - T(t;x,y) \cdot t \cdot (x+y) \cdot W(t;x,y) \cdot txy$$

gives the result.



**Figure 9:** Three examples of triples  $(u, v, \ell)$ . Only the third one gives a square permutation that is indecomposable and co-indecomposable.

#### **Corollary 13.** Uniform random square permutations can be generated in expected linear time.

*Proof.* To generate a permutation of size n, one generates triples  $(u, v, \ell)$  from  $\mathcal{M}_n$  and applies the decoding algorithm until a square permutation of size n is obtained. Each generation and decoding step takes linear time in n. The probability of rejection goes to zero as n goes to infinity since it corresponds to partially decoded permutations that are asymptotically negligible with respect to the total number of square permutations.

# 5 A decoding algorithm for fully indecomposable square permutations

By using the previous encoding for square permutations we can specialize the bijection of Theorem 1 to the class of indecomposable square permutations, co-indecomposable square permutations (*i.e.* square permutations that are both indecomposable and co-indecomposable). The idea is to adapt the previous decoding algorithm in order to remove triples that do not correspond to objects of these class: each resulting algorithm is similar to the decoding algorithm for square permutations, with slightly different stopping conditions. We present here the case of fully indecomposable square permutations (see Figure 9 for an example):

- in Case 2 above one should stop as soon as  $\sigma_1 \dots \sigma_{i-1}$  is contained in the grid  $(i-1) \times (i-1)$  attached to the lower-left corner, regardless of the other conditions;
- in Cases 3 and 4 above, one should stop as soon as  $\sigma_1 \dots \sigma_{i-1}$  is contained in the grid  $(i-1) \times (i-1)$  attached to the upper-left corner, regardless of the other conditions.

Let  $\mathcal{F}$  be the class of fully indecomposable square permutations, then from this decoding algorithm we obtain the following bijection:

$$\mathcal{M} \equiv \mathcal{F} + \mathcal{C} \cdot \mathcal{W} \cdot \{(X, Y)\} + \mathcal{C} \cdot \mathcal{W} \cdot \{(X, Y)\}$$

and consequently the following equation for its refined generating function:

$$M(t;x,y) = F(t;x,y) + \widetilde{C}(t;x,y) \cdot W(t;x,y) \cdot txy + C(t;x,y) \cdot W(t;x,y) \cdot txy$$

where  $\widetilde{C}(t; x, y)$  and C(t; x, y) can obtained by Formula (4.9)–(4.8) via Equation (4.6). In particular for x = y = 1 we see that the (known) can be written in a similar form as Sq(t) and Cp(t):

$$F(t;1,1) = \frac{t^2}{1-4t} \left(1 + \frac{2t}{1-4t}\right) - \frac{t^2}{(1-4t)^{3/2}}$$

## 6 The encoding for convex permutominoes and a decoding algorithm

We can adapt the previous encoding for square permutations to convex permutominoes by using the bijection  $\phi$  between convex permutominoes and colored co-indecomposable square permutations 9. Given a colored co-indecomposable permutation  $\sigma$  its horizontal profile  $H(\sigma) = Xu_2 \dots u_{n-1}X$  and its vertical profile  $V(\sigma) = Yv_2 \dots v_{n-1}Y$  are defined as follows:

 $u_i = \begin{cases} U, & \text{if } (i, \sigma(i)) \text{is an upper point that is not colored;} \\ D, & \text{otherwise,} \end{cases}$ 

with  $i \in \{2, ..., n - 1\}$ , and

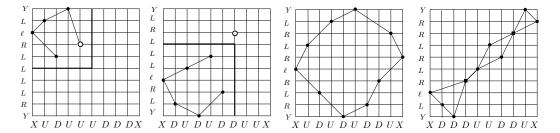
 $v_i = \begin{cases} L, & \text{if } (\sigma(i), i) \text{ is a left point which is not colored;} \\ R, & \text{otherwise,} \end{cases}$ 

with  $i \in \{2, ..., n-1\}$ .

**Remark 14.** We would like to point out that we still encode fixed points with (U, L) as we did for square permutations and we encode colored fixed points with (D, R).

The decoding algorithm for convex permutominoes, viewed as colored co-indecomposable square permutations, is similar to the decoding algorithm for square permutations, with slightly different stopping conditions (see Figure 10 for an example):

- in Cases 3 and 4 above, one should stop as soon as σ<sub>1</sub>...σ<sub>i−1</sub> is contained in the grid (i − 1) × (i − 1) attached to the upper-left corner, regardless of the other conditions, to eliminate co-decomposable permutations;
- in Case 5 above, one should declare the insertion invalid only if *j* ≠ *i*, to allow for colored fixed points.



**Figure 10:** Four examples of triples  $(u, v, \ell)$ . The third one and the fourth one belong to the class of colored co-indecomposable square permutations.

As a result we obtain the bijection

$$\mathcal{M} \equiv \mathcal{C}p + \mathcal{D}^{\varsigma +} \cdot W \cdot \{(X, Y)\} + \mathcal{D}^{\checkmark} \cdot \{(D, L)\} \cdot W \cdot \{(X, Y)\}$$

where  $\mathcal{D}^{\checkmark}$  denotes the subclass of colored permutations that can be obtained from colored square permutations ending with a maximal value by removing this maximal value, and  $\mathcal{D}^{\varsigma+}$  denotes the subclass of co-indecomposable colored permutations that can be obtained from colored co-indecomposable square permutations ending with a minimal value by removing this last value and standardizing the permutation.

In order to deal with  $\mathcal{D}^{\vee+}$  and  $\mathcal{D}^{\vee}$  we use again that the symmetric permutation classes  $\mathcal{D}^{\vee+}$  and  $\mathcal{D}^{\vee}$  can be obtained as adapted special cases of the above construction of Cp:

*D*<sup>¬+</sup>, co-indecomposable colored square permutations starting with the maximal value (σ<sub>1</sub> = *n* for a permutation of size *n*):

$$\{(w,n) \in \mathcal{M}\} \equiv (\bullet \mathcal{D}^{\searrow +}) + (\bullet \mathcal{Q}^{\searrow +}) \cdot W \cdot \{(X,Y)\} + \bullet \cdot \{(D,L), (D,R)\} \cdot W \cdot \{(X,Y)\}$$

where  $Q^{>+}$  denotes the class of permutations obtained from co-indecomposable permutations of Cp that start with the maximal value and end with the minimal value by removing these extremal values.

•  $\mathcal{D}^{\gamma}$ , colored square permutations starting with the minimal value ( $\sigma \in Sq$  s.t.  $\sigma_1 = 1$ ), are obtained when the decoding is applied to pairs (w, 1):

$$\{(w,1)\in\mathcal{M}\}\equiv (\bullet\mathcal{D}^{\scriptscriptstyle \gamma})+(\bullet(1+\mathcal{Q}^{\scriptscriptstyle \gamma}))\cdot\{(D,L)\}\cdot W\cdot\{(X,Y)\}$$

where  $Q^{\nearrow}$  denotes the class of permutations that are obtained from colored permutations of Cp that start with the minimal value and end with the maximal value by removing these extremal values.

Finally the classes  $Q^{\searrow}$  and  $Q^{\nearrow}$  are again simple variants of the class of permutations avoiding the pattern 123, that for which various algebraic decompositions or bijective constructions are available.

**Generating functions** Taking into account the *U*, *X*, *L* and *Y*s, the above bijection translate into generating function relations. For convex permutominoes:

$$M(t;x,y) = Cp(t;x,y) + \widetilde{D}^{\checkmark}(t;x,y) \cdot ty \cdot W(t;x,y) \cdot txy + D^{\checkmark+}(t;x,y) \cdot W(t;x,y) \cdot txy.$$

For the set  $D^{\searrow}$ , and  $\mathcal{D}^{\nearrow+}$ , the bijection yields

$$txy \cdot W(t;x,y) \cdot txy = D_1^{\scriptscriptstyle (\lambda)}(t;x,y) + Q^{\scriptscriptstyle (\lambda)}(t;x,y) \cdot ty \cdot W(t;x,y) \cdot txy$$
  
$$txy \cdot W(t;x,y) \cdot txy = D_1^{\scriptscriptstyle (\lambda)+}(t;x,y) + txy \cdot t(1+y) \cdot W(t;x,y) \cdot txy + Q^{\scriptscriptstyle (\lambda)+}(t;x,y) \cdot W(t;x,y) \cdot txy$$

The rest of the computation is analogous to the case of square permutations using symmetries, and leads again to a parametrization in terms of the same refined Naranaya series N(t; x, y) and N(t; xy, 1).

## Acknowledgements

Gilles Schaeffer is warmly thank for his help during the preparation of this paper.

## References

- M. H. Albert, S. Linton, N. Ruškuc, V. Vatter, and S. Waton, On convex permutations, *Discrete Math.***311** (2011), 715–722.
- [2] A. Bernini, F. Disanto, R. Pinzani, and S. Rinaldi, Permutations defining Convex Permutominoes, *Journal of Integer Sequences*, **10** (2007), Article 07.9.7
- [3] Boldi, P., Lonati, V., Radicioni, R., Santini, M., The number of convex permutominoes, Proc. of *LATA 2007*, *International Conference on Language and Automata Theory and Applications*, Tarragona, Spain, (2007).
- [4] M. Bousquet-Mélou, R. Brak, Exactly Solved Models, in A. J. Guttmann (Ed.), *Poly-gons, Polyominoes and Polycubes*, Lecture Notes in Physics (2009) Springer–Verlag 43–78.
- [5] M. Bousquet-Mélou, A. J. Guttmann, Enumeration of three-dimensional convex polygons, *Ann. Comb.* 1 (1997) 27–53.
- [6] Disanto, F., Frosini, A., Pinzani, R., Rinaldi, S., A closed formula for the number of convex permutominoes, *El. J. Combinatorics*, 14 (2007) #R57.

- [7] E. Duchi, D. Poulalhon, On square permutations, in *Fifth Colloquium on Mathematics and Computer Science: Proc. MathInfo 2008* Discrete Math. Theor. Comput. Sci., Vol. 97, 2008, pp. 207–222.
- [8] T. Mansour, S. Severini, Grid polygons from permutations and their enumeration by the kernel method, in *Proc. of the 19-th International Conference on Formal Power Series and Algebraic Combinatorics*, 2007.
- [9] On permutation classes generated by token passing networks, gridding Matrices and pictures: three flavours of involvement, *PhD Thesis*, University of St. Andrews, Scotland, 2007.