# **DFANet: Deep Feature Aggregation for Real-Time Semantic Segmentation**

Hanchao Li\*, Pengfei Xiong\*, Haoqiang Fan, Jian Sun Megvii Technology

{lihanchao, xiongpengfei, fhq, sunjian}@megvii.com

# Abstract

This paper introduces an extremely efficient CNN architecture named DFANet for semantic segmentation under resource constraints. Our proposed network starts from a single lightweight backbone and aggregates discriminative features through sub-network and sub-stage cascade respectively. Based on the multi-scale feature propagation, DFANet substantially reduces the number of parameters, but still obtains sufficient receptive field and enhances the model learning ability, which strikes a balance between the speed and segmentation performance. Experiments on Cityscapes and CamVid datasets demonstrate the superior performance of DFANet with  $8 \times less$  FLOPs and  $2 \times faster$ than the existing state-of-the-art real-time semantic segmentation methods while providing comparable accuracy. Specifically, it achieves 70.3% Mean IOU on the Cityscapes test dataset with only 1.7 GFLOPs and a speed of 160 FPS on one NVIDIA Titan X card, and 71.3% Mean IOU with 3.4 GFLOPs while inferring on a higher resolution image.

#### 1. Introduction

Semantic segmentation, which aims to assign dense labels for all pixels in the image, is a fundamental task in computer vision. It has a number of potential applications in the fields of autonomous driving, video surveillance, robot sensing and so on. For most such applications, how to keep efficient inference speed and high accuracy with highresolution images is a critical question.

Previous real-time semantic segmentation approaches [1][25][27][29][33][22] have already obtained promising performances on various benchmarks[10][9][18][36][2]. However, the operations on the high-resolution feature maps consume significant amount of time in the U-shape structures. Some works reduce the computation complexity by restricting the input image size[27], or pruning the redundant channels in the network to boost the inference

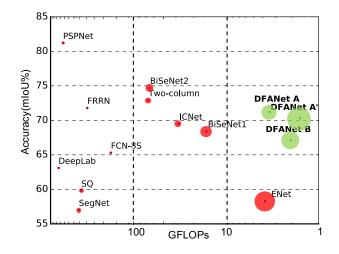


Figure 1. Inference speed, FLOPs and mIoU performance on Cityscapes *test* set. The bigger the circle, the faster the speed. Results of existing real-time methods, including ICNet[33], ENet[22], SQ[25], SegNet[1], FRRN[24], FCN-8S[19], Two-Column[27], BiSeNet[29]. Two classical networks DeepLab[7] and PSPNet[34] are displayed. Also, Our DFANet based on two backbone networks and two input sizes are compared.

speed[1][22]. Though these methods seem effective, they easily lose the spatial details around boundaries and small objects. Also, a shallow network weakens feature discriminative ability. In order to overcome these drawbacks, other methods [33][29] adopt a multi-branch framework to combine the spatial details and context information. Nevertheless, the additional branches on the high-resolution image limit the speed, and the mutual independence between branches limits the model learning ability in these methods.

Commonly, semantic segmentation task usually borrows 'funnel' backbone pretrained from image classification task, such as ResNet[11], Xception[8], DenseNet[13] and so on. For real-time inference, we adopt a lightweight backbone model and investigate how to improve the segmentation performance with limited computation. In mainstream semantic segmentation architectures, a pyramid-style feature combination step like Spatial Pyramid Pooling[34][5]

<sup>\*</sup>The first two authors contribute equally to this work. This work is done when Hanchao Li is an intern at Megvii Technology.

is used to enrich features with high-level context, while leading a sharp increase in computational cost. Moreover, traditional methods usually enrich the feature maps from the final output of a single path architecture. In this kind of design, the high-level context is lacking in incorporation with the former level features which also retain the spatial detail and semantic information in the network path. In order to enhance the model learning capacity and increase the receptive field simultaneously, feature reuse is an immediate thought. This motivates us to find a lightweight method to incorporate multi-level context into encoded features.

In our work, we deploy two strategies to implement cross-level feature aggregation in our model. First, we reuse high-level features extracted from the backbone to bridge gap between semantic information and structure details. Second, we combine features of different stages in the processing path of the network architecture to enhance feature representation ability. These ideas are visualized in Figure 2.

In detail, we replicate the lightweight backbone to verify our feature aggregation methods. Our proposed Deep Feature Aggregation Network (DFANet) contains three parts: the lightweight backbones, sub-network aggregation and sub-stage aggregation modules. Because depthwise separable convolution is proved to be one of the most efficient operation in real-time inference, we modify the Xception network as the backbone structure. In pursuit of better accuracy, we append a fully-connected attention module in the tail of the backbone to reserve the maximum receptive field. Sub-network aggregation focuses on upsampling the highlevel feature maps of the previous backbone to the input of the next backbone to refine the prediction result. From another perspective, sub-network aggregation can be seen as a coarse-to-fine process for pixel classification. Sub-stage aggregation assembles feature representation between corresponding stages through "coarse" part and "fine" part. It delivers the receptive field and high dimension structure details by combining the layers with the same dimension. After these three modules, a slight decoder composed of convolution and bilinear upsampling operations is adopted to combine the outputs of each stage to generate the coarse-tofine segmentation results. The architecture of the proposed network is shown in Figure 3.

We test the proposed DFANet on two standard benchmarks, Cityscapes and CamVid. With a  $1024 \times 1024$  input, DFANet achieves 71.3% Mean IOU with 3.4G FLOPs and speed of 100 FPS on a NVIDIA Titan X card. While implemented on a smaller input size and a lighter backbone, the Mean IOU still stays in 70.3% and 67.1% with only 1.7G FLOPs and 2.1G FLOPs respectively, better than most of the state-of-the-art real-time segmentation methods.

Our main contributions are summarized as follows:

• We set a new record for the real-time and low calcu-

lation semantic segmentation. Compared to existing works, our network can be up to  $8 \times$  smaller FLOPs and  $2 \times$  faster with better accuracy.

- We present a brand new segmentation network structure with multiple interconnected encoding streams to incorporate high-level context into the encoded features.
- Our structure provides a better way to maximize the usage of multi-scale receptive fields and refine high-level features several times while computation burden increases slightly.
- We modify the Xception backbone by adding a FC attention layer to enhance receptive field with little additional computation.

### 2. Related Work

Real-time Segmentation: Real-time semantic segmentation algorithms are aiming to generate the high-quality prediction under limited calculation. SegNet[1] utilizes a small architecture and pooling indices strategy to reduce network parameters. ENet[22] considers reducing the number of downsampling times in pursuit of an extremely tight framework. Since it drops the last stages of the model, the receptive field of this model is too small to segment larger objects correctly. ESPNet[26] performs new spatial pyramid module to make computation efficient. ICNet[33] uses multi-scale images as input and a cascade network to raise efficiency. BiSeNet[29] introduces spatial path and semantic path to reduce calculation. Both in ICNet and BiSeNet, only one branch is deep CNN for feature extraction, and other branches are designed to make up resolution details. Different from these methods, we enhance a single model capacity in feature space to reserve more detail information.

**Depthwise Separable Convolution:** Depthwise separable convolution (a depthwise convolution followed by a pointwise convolution), is a powerful operation adopted in many recent neural network designs. This operation reduces the computation cost and the number of parameters while maintaining similar (or slightly better) performance. In particular, our backbone network is based on the Xception model[8], and it shows efficiency in terms of both accuracy and speed for the task of semantic segmentation.

**High-level Features:** The key issues in segmentation task are about the receptive field and the classification ability. In a general encoder-decoder structure, high-level feature of the encoder output depicts the semantic information of the input image. Based on this, PSPNet[34], DeepLab series[7][5][4], PAN[16] apply an additional operation to combine more context information and multi-scale feature representation. Spatial pyramid pooling has been widely employed to provide a good descriptor for overall scene

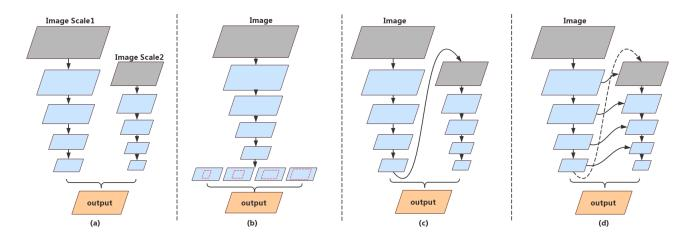


Figure 2. Structure Comparison. From left to right: (a) Multi-branch. (b) Spatial pyramid pooling. (c) Feature reuse in network level. (d) Feature reuse in stage level. As a comparison, the proposed feature reuse methods enrich features with high-level context in another aspect.

interpretation, especially for various objects in multiple scales. These models have shown high-quality segmentation results on several benchmarks while usually need huge computing resources.

**Context Encoding:** As SE-Net[12] explores the channel information to learn a channel-wise attention and has achieved state-of-the-art performance in image classification, attention mechanism becomes a powerful tool for deep neural networks[3]. It can be seen as a channel-wise selection to improve module features representation. EncNet[32][20][6] introduces context encoding to enhance per-pixel prediction that is conditional on the encoded semantics. In this paper, we also propose a fully-connected module to enhance backbone performance, which has little impact on calculation.

**Feature Aggregation:** Traditional approaches implement a single path encoder-decoder network to solve pixelto-pixel prediction. As the depth of network increase, how to aggregate features between blocks deserves further attention. Instead of simple skip connection design, RefineNet[17] introduces a complicated refine module in each upsampling stage between the encoder and decoder to extract multi-scale features. Another aggregation approach is to implement dense connection. The idea of dense connections has been recently proposed for image classification in [13] and extended to semantic segmentation in [14] [28]. DLA[31] extent this method to develop deeper aggregation structures to enhance feature representation ability.

## **3. Deep Feature Aggregation Network**

We start with our observation and analysis of calculation volume when applying current semantic segmentation methods in the real-time task. This motivates our aggregation strategy to combine detail and spatial information in different depth position of the feature extraction network to achieve comparable performance. The whole architecture of *Deep Feature Aggregation Network* (DFANet) is illustrated in Figure 3.

### 3.1. Observations

We take a brief overview of the segmentation network structures, shown in Figure 2.

For real-time inference, [33][29] apply multiple branches to perform multi-scale extraction and preserve image spatial details. For example, BiSeNet[29] proposed a shallow network process for high-resolution images and a deep network with fast downsampling to strike a balance between classification ability and receptive filed. This structure is displayed in Figure 2(a). Nevertheless, the drawback of these methods is obvious that these models are short of dealing with high-level features combined from parallel branches, since it merely implements convolution layers to fuse features. Moreover, features lack communication between parallel branches. Also, the additional branches on high-resolution images limit the acceleration of speed.

In semantic segmentation task, spatial pyramid pooling (SPP) module is a common approach to deal with highlevel features [5] (Figure 2(b)). The ability of spatial pyramid module is to extract high-level semantic context and increase receptive field, such as [4][34][16]. However, implementing spatial pyramid module is usually time-consuming.

Inspired by the above methods, we firstly replace the high-level operation by upsampling the output of a network and refining the feature map with another sub-network, as shown in Figure 2(c). Different from SPP module, the feature maps are refined on a larger resolution and sub-pixel details are learned simultaneously. However, as the whole structure depth grows, high-dimension features and receptive field usually suffer precision loss since the feature flow

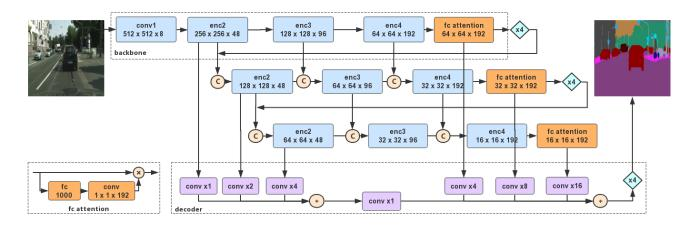


Figure 3. Overview of our Deep Feature Aggregation Network: sub-network aggregation, sub-stage aggregation, and dual-path decoder for multi-level feature fusion. In the figure, "C" means concatenation, "xN" is  $N \times$  up-sampling operation.

is a single path.

Pushing a bit further, we propose stage-level method (Figure 2(d)) to deliver low-level features and spatial information to semantic understanding. Since all these subnetworks have the similar structure, stage-level refinement can be produced by concatenating the layers with the same resolution to generate the multi-stage context. Our proposed *Deep Feature Aggregation Network* aims to exploit features combined from both network-level and stage-level.

#### **3.2. Deep Feature Aggregation**

We focus on making the fusion of different depth features in networks. Our aggregation strategy is composed of sub-network aggregate and sub-stage aggregate methods. The structure of DFANet is illustrated in Figure 3.

Sub-network Aggregation. Sub-network aggregation implements combination of high-level features at the network level. Based on the above analysis, we implement our architecture as a stack of backbones by feeding the output of the previous backbone to the next. From another perspective, sub-network aggregation could be seen as a refinement process. A backbone process is defined as  $y = \Phi(x)$ , the output of encoder  $\Phi_n$  is the input of encoder  $\Phi_{n+1}$ , so sub-network aggregate can be formulated as:  $Y = \Phi_n(\Phi_{n-1}(...\Phi_1(X)))$ .

A similar idea has been introduced in [21]. The structure is composed with a stack of encoder-decoder "hourglass" network. Sub-network aggregation allows these high-level features to be processed again to further evaluate and reassess higher order spatial relationships.

**Sub-stage Aggregation.** Sub-stage aggregation focuses on fusing semantic and spatial information in stage-level between multiple networks. As the depth of network grows, spatial details suffer losing. Common approaches, like Ushape, implement skip connection to recover image details in the decoder module. However, the deeper encoder blocks lack low-level features and spatial information to make judgments in large-scale various objects and precise structure edge. Parallel-branch design uses original and decreased resolution as input, and the output is the fusion of large-scale branch and small-scale branch results, while this kind of design has a lack of information communication between parallel branches.

Our sub-stage aggregation is proposed to combine features through encoding period. We make the fusion of different stages in the same depth of sub-networks. In detail, the output of a certain stage in the previous sub-network is contributed to the input of the next sub-network in the corresponding stage position.

For a single backbone  $\Phi_n(x)$ , a stage process can be defined as  $\phi_n^i$ . The stage in the previous backbone network is  $\phi_{n-1}^i$ . *i* means the index of the stage. Sub-stage aggregation method can be formulated as:

$$x_n^i = \begin{cases} x_n^{i-1} + \phi_n^i(x_n^{i-1}) & \text{if } n = 1, \\ [x_n^{i-1}, x_{n-1}^i] + \phi_n^i([x_n^{i-1}, x_{n-1}^i]) & \text{otherwise,} \end{cases}$$
(1)

While,  $x_{n-1}^i$  is coming from:

$$x_{n-1}^{i} = x_{n-1}^{i-1} + \phi_{n-1}^{i}(x_{n-1}^{i-1})$$
(2)

Traditional approaches are learning a mapping of  $\mathcal{F}(x)$ + x for  $x_n^{i-1}$ . In our proposed method, sub-stage aggregation method is learning a residual formulation of  $[x_n^{i-1}, x_{n-1}^i]$ , at the beginning of each stage.

For n > 1 situation, the input of *i*th stage in *n*th network is given by combining the *i*th stage output in (n - 1)th network with the (i - 1)th stage output in *n*th network, then the *i*th stage learns a residual representation of  $[x_n^{i-1}, x_{n-1}^i]$ .  $x_n^{i-1}$  has the same resolution as  $x_{n-1}^i$ , and we implement concatenation operation to fuse features. We keep the feature always flow from high-resolution into the low-resolution. Our formulation not only learns a new mapping of *n*th feature maps but also preserves (n - 1)th features and receptive field. Information flow can be transferred through multiple networks.

## **3.3. Network Architecture**

The whole architecture is shown in Figure 3. In general, our semantic segmentation network could be seen as an encoder-decoder structure. As discussed above, the encoder is an aggregation of three Xception backbones, composed with sub-network aggregate and sub-stage aggregate methods. For real-time inference, we don't put too much focus on the decoder. The decoder is designed as an efficient feature upsampling module to fuse low-level and high-level features. For convenience to implement our aggregate strategy, our sub-network is implemented by a backbone with single bilinear upsampling as a naive decoder. All these backbones have the same structure and are initalized with same pretrained weight.

Backbone. The basic backbone is a lightweight Xception model with little modification for segmentation task, we will discuss the network configuration in the next section. For semantic segmentation, not only providing dense feature representation, how to gain semantic context effectively remains a problem. Therefore, we preserve fullyconnected layers from ImageNet pretraining to enhance semantic extraction. In classification task, fully-connected (FC) layer is followed by global pooling layers to make final probability vectors. Since classification task dataset [15] provides large amount of categories than segmentation datasets [10][36]. Fully-connected layer from ImageNet pretraining could be more powerful to extract category information than training from segmentation datasets. We apply a  $1 \times 1$  convolution layer followed with FC layer to reduce channels to match the feature maps from Xception backbone. Then  $N \times C \times 1 \times 1$  encoding vector is multiplied with original extracted features in channel-wise manner.

**Decoder.** Our proposed decoder module is illustrated in Figure 3. For real-time inference, we don't put too much focus on designing complicated decoder module. According to DeepLabV3+[7], not all the features of the stages are necessary to contribute to decoder module. We propose to fuse high-level and low-level features directly. Because our encoder is composed of three backbones, we firstly fuse high-level representation from the bottom of three backbones. Then the high-level features are bilinearly upsampled by a factor of 4, and low-level information from each backbone that have the same spatial resolution is fused respectively. Then the high-level features and low-level details are added together and upsampled by a factor of 4 to make the final prediction. In decoder module, we only implement a few convolution calculations to reduce the number of channels.

#### 4. Experiments

While our proposed network is effective for high resolution images, we evaluate it on two challenging benchmarks: **Cityscapes** and **CamVid**. The image resolution of these two datasets are up to  $2048 \times 1024$  and  $960 \times 720$  respecitivaly, which makes it a big challenge for real-time semantic segmentation. In the following, we first investigate the effects of the proposed architecture, then conduct the accuracy and speed results on Cityscapes and CamVid compared with the existing real-time segmentation algorithms.

All the networks mentioned below follow the same training strategy. They are trained using mini-batch stochastic gradient descent (SGD) with batch size 48, momentum 0.9 and weight decay 1e - 5. As common configuration, the "poly" learning rate policy is adopted where the initial rate is multiplied by  $(1 - \frac{iter}{max\_iter})^{power}$  with power 0.9 and the base learning rate is set as 2e - 1. The cross-entropy error at each pixel over the categories is applied as our loss function. Data augmentation contains mean subtraction, random horizontal flip, random resizing with scale ranges in [0.75, 1.75], and random cropping into fix size for training.

#### 4.1. Analysis of DFA Architecture

We adopt Cityscapes to conduct the quantitative and qualitative analysis of experiments firstly. The Cityscapes is comprised of a large, diverse set of stereo video sequences recorded in streets from 50 different cities, containing 30 classes, and 19 of them are considered for training and evaluation. The dataset contains 5,000 finely annotated images and 19,998 images with coarse annotation, which all have a high resolution of  $2048 \times 1024$ . Following the standard setting of Cityscapes, the fine annotated images are split into training, validation and testing sets with 2,979, 500 and 1,525 images respectively. We only use the fine annotated images during training and stop the training process after 40K iterations.

The model performance is evaluated on Cityscapes validation set. For fair comparison, we make the ablation study under  $1024 \times 1024$  crop size. In this process, we don't employ any testing augmentation, like multi-scale or multi-crop testing for the best result quality. For quantitative evaluation, the mean of class-wise intersection over union (mIoU), and the number of float-point operations (FLOPs) are applied to investigate the accuracy and computation complexity measurement respectively.

#### 4.1.1 Lightweight Backbone Networks

As mentioned above, backbone network is one of the major limitations of model acceleration. However, too small backbone networks lead to serious degradation of segmentation accuracy. Xception, designed with lightweight architecture, is known as achieving better speed-accuracy trade-

stage	Xception A		Xception B			
conv1	$3 \times 3$ , 8, strid	$3 \times 3$ , 8, stride 2		$3 \times 3$ , 8, stride 2		
enc2	$\begin{bmatrix} 3 \times 3, 12 \\ 3 \times 3, 12 \\ 3 \times 3, 48 \end{bmatrix}$	$\times 4$	$\begin{bmatrix} 3 \times 3, 8\\ 3 \times 3, 8\\ 3 \times 3, 32 \end{bmatrix}$	$\times 4$		
enc3	$ \begin{array}{c} 3 \times 3, 24 \\ 3 \times 3, 24 \\ 3 \times 3, 96 \end{array} $	$\times 6$	$ \begin{array}{c c} 3 \times 3, 16 \\ 3 \times 3, 16 \\ 3 \times 3, 64 \end{array} $	$\times 6$		
enc4	$ \begin{array}{c} 3 \times 3, 48 \\ 3 \times 3, 48 \\ 3 \times 3, 192 \end{array} $	$\times 4$	$\begin{bmatrix} 3 \times 3, 32 \\ 3 \times 3, 32 \\ 3 \times 3, 128 \end{bmatrix}$	$\times 4$		

Table 1. Modified Xception architecture. Building blocks are shown in brackets with the numbers of blocks stacked.  $3 \times 3$  means a *depthwise separable convolution* except "conv1". In "conv1" stage, we only implement a  $3 \times 3$  convolution layer.

off. We implement two modified Xception network (Xception A, Xception B) with even less computation complexity to pursue the inference speed of our proposed method. The detailed architectures of these two models are summarized in Table 1.

The proposed Xception networks are pretrained on ImageNet-1k dataset with similar training protocol in [15][7]. Specifically, we adopt Nesterov momentum optimizer with momentum = 0.9, initial learning rate = 0.3, and weight decay 4e - 5. After training with 30 epoches, we set learning rate = 0.03 for another 30 epoches. Our batch size is 256 and image size is  $224 \times 224$ . We did not tune the hyper-parameters very hard as the goal is to pretrain the model on ImageNet for semantic segmentation.

We evaluate proposed modified Xception on Cityscapes val dataset. To make prediction resolution equal with original images, the features are bilinearly upsampled by a factor of 16. Taken as comparison, we reproduce ResNet-50, which adopts dilated convolution to make 1/16 downsample. As can be seen, when taking Xception A instead of ResNet-50, the segmentation accuracy decrease from 68.3% to 59.2%. However, the performance decreases less when implementing with ASPP[5] (72.1% of ResNet-50 +  $ASPP \rightarrow 67.1\%$  of Xception A + ASPP), which proves the effectiveness of ASPP module on lightweight backbone. Followed by ASPP module, Xception A achieves 67.1% mIoU, which is comparable with 68.3% of ResNet-50, while the computational complexity of the former is far less than the latter. That supports us to apply a lightweight model accompanied by a high-level contextual module for semantic segmentation under resource constraints.

We also consider decreasing the resolution of input images to accelerate computation. In the previous methods, researchers try to apply the lower resolution input to achieve real-time inference. However, when scaling ratio is 0.25, the corresponding mIoU is intolerably low. While infer-

Model	Scale	FLOPs	mIoU(%)
ResNet-50	0.25	9.3G	64.5
ResNet-50	1.0	149.2G	68.3
ResNet-50 + ASPP	1.0	214.4G	72.1
Xception A	1.0	1.6G	59.2
Xception A + ASPP	1.0	6.9G	67.1
Xception B	1.0	0.83G	55.4
Xception B + ASPP	1.0	4.4G	64.7
Backbone A	1.0	1.6G	65.4
Backbone B	1.0	0.83G	59.2

Table 2. Different structure followed with or without ASPP, evaluate on Cityscapes *val* dataset. 'Backbone' means Xception network followed with FC attention module. 'Scale' means scaling ratio of input image.

ring with a much smaller size input, the FLOPs of original model is still markedly bigger than a small backbone  $(9.3G \text{ of ResNet-50} \rightarrow 1.6G \text{ of Xception A})$ . With the ASPP following, Xception A easily achieves better accuracy than the traditional ResNet-50. Even applied on another smaller backbone Xception B, the accuracy is comparable and the FLOPs is half. Despite the usefulness of ASPP module, the computational complexity is obviously too large. As an alternative to the global pooling attention module, we evaluate the influence of FC attention module introduced in Section 3.3. As shown in Table 2, for both Xception A and B, FC attention can gain 4 - 6% accuracy improvement, which is notable while the amount of computation is almost unchanged. FC attention provides evidence for the effect of high-dimensional context, and implements a simple and effective method to fuse the image contextual information from a global perspective. In the following experiments, we take Backbone A and B as our basic unit to construct the performance of our DFANet.

### 4.1.2 Feature Aggregation

In this subsection, we investigate the effect of aggregation strategy in our proposed network. Our feature aggregation is composed of sub-network aggregation and sub-stage aggregation. We replicate backbones to show the performance on Cityscapes *val* set.

As shown in Table 3, based on the proposed Backbone A, the segmentation accuracy is improved from 65.4%to 66.3%, while applying sub-network aggregation once. When applying aggregation twice('×3'), the accuracy is slightly decreased from 66.3% to 65.1%. We think that the receptive field of Backbone A x2 is already bigger than the whole image, so another aggregation introduces some noise. As the output is directly upsampled to the original size, the noise is amplified as well. Although it brings more details, noise also brings negative interference. When aggregation

Model	FLOPs	Params	mIoU(%)
Backbone A	1.6G	2.1M	65.4
Backbone A x2	2.4G	4.9M	66.3
Backbone A x3	2.6G	7.6M	65.1
Backbone A x4	2.7G	10.2M	50.8
Backbone B	0.83G	1.4M	59.2
Backbone B x2	1.2G	3.1M	62.1
Backbone B x3	1.4G	4.7M	58.2
Backbone B x4	1.5G	6.3M	50.7

Table 3. Detailed performance comparison of our proposed aggregation strategy. ' $\times N$ ' means that we replicate N backbones to implement feature aggregation.

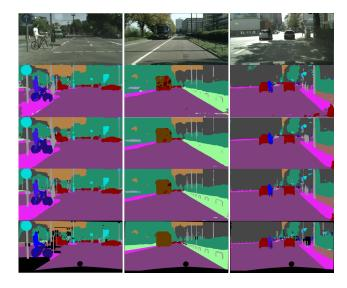


Figure 4. Results of the proposed DFANet on Cityscapes validation set. The first line is input images, and Line  $2\sim4$  display the output of each backbone in DFANet. The final line is ground truth.

number is '×4', we don't gain much benefit on the accuracy. Because the final output resolution is  $8 \times 8$  when input resolution is  $1024 \times 1024$ , the features are too small to make category classification.

Figure 4 displays the results of three stacked backbones. As can be seen, the prediction of first backbone has a lot of noise, then it becomes smoother in the next stage with spatial detail corruption. This result proves that the receptive field is enlarged and global context is introduced after sub-stage learning. Then, processed by the third aggregation backbone, the structure details become more precise in the result. Both the detail and contextual information are combined in the prediction result after the third refinement. We believe that, sub-stage aggregation brings the combination of multi-scale information. Based on our cascaded model, more discriminative features are learned, and subpixel learning is processed progressively.

Model	FLOPs	Params	mIoU
Backbone A x2	2.4G	4.9M	66.3
Backbone A x2+HL	2.5G	5.0M	67.1
Backbone A x2+HL+LL	3.2G	5.1M	69.4
Backbone A x3	2.6G	7.6M	65.1
Backbone A x3+HL	2.7G	7.7M	69.6
Backbone A x3+HL+LL	3.4G	7.8M	71.9
Backbone B x3	1.4G	4.7M	58.2
Backbone B x3+HL	1.5G	4.9M	67.6
Backbone B x3+HL+LL	2.1G	4.9M	68.4

Table 4. Detailed performance comparison of our proposed decoder module. 'HL' means that fusing high-level features. 'LL' means fusing low-level features.

#### 4.1.3 The Whole DFA Architecture

Finally, we conduct the whole results of the proposed DFA architecture. In Section 3.3, our decoder module is designed as effective and simple to combine high-level and low-level features. Different from directly upsampling, the convolutions in decoder module further smooth the combined results. The performance of the aggregation encoder is shown in Table 4.

Although the performance of Backbone A x3 is slightly worse than Backbone A x2, the final aggregation encoder is composed of three backbones, as shown in Figure 3. Based on the decoder operation, the accuracy of Backbone A x3 is much better than Backbone A x2. As with the previous conclusion, it also illustrates that details are learned in substage 3, while noises are ablated in the combination of different scale outputs.

Since our aggregation methods can provide dense features, we do not pursue complicated decoder module design as inference speed requirements. Based on the two types of backbones, all of the high-level and low-level decoders have further improved the performance with slight increase in computational effort. Based on all the above analysis, we obtain the final result on Cityscapes *val* set with 71.9% mIoU and only 3.4 GFLOPs. Furthermore, the computation of the whole architecture based on Backbone B is decreased to 2.1 GFLOPs, but it still achieves 68.4% mIoU.

#### 4.2. Speed and Accuracy Comparisons

The overall speed comparison is demonstrated in Table 5. Speed is a vital factor of an algorithm, we try to test our model under the same status thorough comparison. The network inference time is applied here to investigate the effectiveness. All experiments are developed on a virtual machine with a single Titan X GPU card. For the proposed method, we report the average time from running through the all test images from Cityscapes using our best performing networks. The resolutions of the input image are also

Model	InputSize	FLOPs	Params	Time(ms)	Frame(fps)	mIoU(%)
PSPNet[34]	713 × 713	412.2G	250.8M	1288	0.78	81.2
DeepLab[4]	$512 \times 1024$	457.8G	262.1M	4000	0.25	63.1
SegNet[1]	$640 \times 360$	286G	29.5M	16	16.7	57
ENet[22]	$640 \times 360$	3.8G	0.4M	7	135.4	57
SQ[25]	$1024 \times 2048$	270G	-	60	16.7	59.8
CRF-RNN[35]	$512 \times 1024$	-	-	700	1.4	62.5
FCN-8S[19]	$512 \times 1024$	136.2G	-	500	2	63.1
FRRN[24]	$512 \times 1024$	235G	-	469	0.25	71.8
ICNet[33]	$1024 \times 2048$	28.3G	26.5M	33	30.3	69.5
TwoColumn[27]	$512 \times 1024$	57.2G	-	68	14.7	72.9
BiSeNet1[29]	$768 \times 1536$	14.8G	5.8M	13	72.3	68.4
BiSeNet2[29]	768 × 1536	55.3G	49M	21	45.7	74.7
DFANet A	$1024 \times 1024$	<b>3.4G</b>	7.8M	10	100	71.3
DFANet B	$1024 \times 1024$	2.1G	4.8M	8	120	67.1
DFANet A'	$512 \times 1024$	1.7G	7.8M	6	160	70.3

Table 5. Speed analysis on Cityscapes test dataset. "-" indicates that the corresponding result is not provided by the methods.

listed for comparison in the table. In this process, we don't employ any testing augmentation.

As can be observed, while the inference speed of the proposed method significantly outperforms state-of-the-art methods, the accuracy performance is kept comparable, attributing to the simple and efficient pipeline. The baseline of the proposed method achieves mIoU 71.3% on Cityscapes test set with 100 FPS inference speed. We extend the proposed method in two aspects that the input size and the channel dimension. When the backbone model is decreases to a simplied one, the accuracy performance of DFANet is decreased to 67.1% corresponding with still 120 FPS inference speed, which is comparable with the previous state-of-the-art with 68.4% of bisenet[29]. However, while the height of input image is downsampled to half, the FLOPs of the DFANet A drops to 1.7G, but the accuracy is still good enough to better than several existing methods. The fastest setting of our method runs at a speed of 160 FPS at mIoU 70.3%, while the previous fastest results[22] is only 135 FPS at mIoU 57%. Compared with the previous state-of-the-art model[29], the proposed DFANet A, B, A' has  $1.38 \times, 1.65 \times$  and  $2.21 \times$  speed acceleration and only 1/4, 1/7 and 1/8 FLOPs, with even slightly better segmentation accuracy. Some visual results of the proposed DFANet A is showed in Figure 4. With the proposed feature aggregation structure, we produce decent prediction results on Cityscapes.

#### 4.3. Comparison on Other Datasets

We also evaluate our DFANet on CamVid dataset. CamVid contains images extracted from video sequences with resolution up to  $960 \times 720$ . It contains 701 images in total, in which 367 for training, 101 for validation and 233 for testing. We adopt the same setting as [23]. The

Model	Time(ms)	Frame(fps)	mIoU(%)
SegNet[1]	217	46	46.4
DPN[30]	830	1.2	60.1
DeepLab[4]	203	4.9	61.6
ENet[22]	-	-	51.3
ICNet[33]	36	27.8	67.1
BiSeNet1[29]	-	-	65.6
BiSeNet2[29]	-	-	68.7
DFANet A	8	120	64.7
DFANet B	6	160	59.3

Table 6. Results on CamVid test set.

image resolution for training and evaluation are both 960  $\times$  720. The results are reported in Table 6. DFANets get much faster inference speed 120 FPS and 160 FPS than other methods on this high resolution with slightly worse than the state-of-the-art methods[33].

### **5.** Conclusion

In this paper, we propose deep feature aggregation to tackle real-time semantic segmentation on high resolution image. Aggregation strategy connects a set of convolution layers to effectively refine high-level and low-level features, without any specifically designed operation. Analysis and quantitative experimental results on Cityscapes and CamVid dataset are presented to demonstrate the effectiveness of our method.

Acknowledgements This research was supported by National Key R&D Program of China (No. 2017YFA0700800), and The National Key Research and Development Program of China (2018YFC0831700).

### References

- Vijay Badrinarayanan, Alex Kendall, and Roberto Cipolla. Segnet: A deep convolutional encoder-decoder architecture for image segmentation. *IEEE transactions on pattern analysis and machine intelligence*, 39(12):2481–2495, 2017.
- [2] Gabriel J. Brostow, Jamie Shotton, Julien Fauqueur, and Roberto Cipolla. Segmentation and recognition using structure from motion point clouds. In ECCV (1), pages 44–57, 2008.
- [3] Long Chen, Hanwang Zhang, Jun Xiao, Liqiang Nie, Jian Shao, Wei Liu, and Tat-Seng Chua. Sca-cnn: Spatial and channel-wise attention in convolutional networks for image captioning. arXiv preprint arXiv:1611.05594, 2016.
- [4] Liang-Chieh Chen, George Papandreou, Iasonas Kokkinos, Kevin Murphy, and Alan L Yuille. Deeplab: Semantic image segmentation with deep convolutional nets, atrous convolution, and fully connected crfs. *IEEE transactions on pattern analysis and machine intelligence*, 40(4):834–848, 2018.
- [5] Liang-Chieh Chen, George Papandreou, Florian Schroff, and Hartwig Adam. Rethinking atrous convolution for semantic image segmentation. *arXiv preprint arXiv:1706.05587*, 2017.
- [6] Liang-Chieh Chen, Yi Yang, Jiang Wang, Wei Xu, and Alan L Yuille. Attention to scale: Scale-aware semantic image segmentation. In *Proceedings of the IEEE conference on computer vision and pattern recognition*, pages 3640–3649, 2016.
- [7] Liang-Chieh Chen, Yukun Zhu, George Papandreou, Florian Schroff, and Hartwig Adam. Encoder-decoder with atrous separable convolution for semantic image segmentation. arXiv preprint arXiv:1802.02611, 2018.
- [8] François Chollet. Xception: Deep learning with depthwise separable convolutions. *arXiv preprint*, pages 1610–02357, 2017.
- [9] Marius Cordts, Mohamed Omran, Sebastian Ramos, Timo Rehfeld, Markus Enzweiler, Rodrigo Benenson, Uwe Franke, Stefan Roth, and Bernt Schiele. The cityscapes dataset for semantic urban scene understanding. In *Proceedings of the IEEE conference on computer vision and pattern recognition*, pages 3213–3223, 2016.
- [10] Mark Everingham, Luc Van Gool, Christopher KI Williams, John Winn, and Andrew Zisserman. The pascal visual object classes (voc) challenge. *International journal of computer* vision, 88(2):303–338, 2010.
- [11] Kaiming He, Xiangyu Zhang, Shaoqing Ren, and Jian Sun. Deep residual learning for image recognition. In *Proceedings of the IEEE conference on computer vision and pattern recognition*, pages 770–778, 2016.
- [12] Jie Hu, Li Shen, and Gang Sun. Squeeze-and-excitation networks. *arXiv preprint arXiv:1709.01507*, 2017.
- [13] Gao Huang, Zhuang Liu, Kilian Q Weinberger, and Laurens van der Maaten. Densely connected convolutional networks. In Proceedings of the IEEE conference on computer vision and pattern recognition, volume 1, page 3, 2017.
- [14] Simon Jégou, Michal Drozdzal, David Vazquez, Adriana Romero, and Yoshua Bengio. The one hundred layers

tiramisu: Fully convolutional densenets for semantic segmentation. In *Computer Vision and Pattern Recognition Workshops (CVPRW), 2017 IEEE Conference on*, pages 1175–1183. IEEE, 2017.

- [15] Alex Krizhevsky, Ilya Sutskever, and Geoffrey E Hinton. Imagenet classification with deep convolutional neural networks. In Advances in neural information processing systems, pages 1097–1105, 2012.
- [16] Hanchao Li, Pengfei Xiong, Jie An, and Lingxue Wang. Pyramid attention network for semantic segmentation. arXiv preprint arXiv:1805.10180, 2018.
- [17] Guosheng Lin, Anton Milan, Chunhua Shen, and Ian Reid. Refinenet: Multi-path refinement networks for highresolution semantic segmentation. In *IEEE Conference on Computer Vision and Pattern Recognition (CVPR)*, 2017.
- [18] Tsung-Yi Lin, Michael Maire, Serge Belongie, James Hays, Pietro Perona, Deva Ramanan, Piotr Dollár, and C Lawrence Zitnick. Microsoft coco: Common objects in context. In *European conference on computer vision*, pages 740–755. Springer, 2014.
- [19] Jonathan Long, Evan Shelhamer, and Trevor Darrell. Fully convolutional networks for semantic segmentation. In *Proceedings of the IEEE conference on computer vision and pattern recognition*, pages 3431–3440, 2015.
- [20] Volodymyr Mnih, Nicolas Heess, Alex Graves, et al. Recurrent models of visual attention. In Advances in neural information processing systems, pages 2204–2212, 2014.
- [21] Alejandro Newell, Kaiyu Yang, and Jia Deng. Stacked hourglass networks for human pose estimation. In *European Conference on Computer Vision*, pages 483–499. Springer, 2016.
- [22] Adam Paszke, Abhishek Chaurasia, Sangpil Kim, and Eugenio Culurciello. Enet: A deep neural network architecture for real-time semantic segmentation. arXiv preprint arXiv:1606.02147, 2016.
- [23] Philip H. S. Torr Paul Sturgess, Karteek Alahari. Combining appearance and structure from motion features for road scene understanding. In *BMVC*, 2009.
- [24] Tobias Pohlen, Alexander Hermans, Markus Mathias, and Bastian Leibe. Full-resolution residual networks for semantic segmentation in street scenes. arXiv preprint, 2017.
- [25] Michael Treml, José Arjona-Medina, Thomas Unterthiner, Rupesh Durgesh, Felix Friedmann, Peter Schuberth, Andreas Mayr, Martin Heusel, Markus Hofmarcher, Michael Widrich, et al. Speeding up semantic segmentation for autonomous driving. In *MLITS, NIPS Workshop*, 2016.
- [26] Shinji Watanabe, Takaaki Hori, Shigeki Karita, Tomoki Hayashi, Jiro Nishitoba, Yuya Unno, Nelson Enrique Yalta Soplin, Jahn Heymann, Matthew Wiesner, Nanxin Chen, et al. Espnet: End-to-end speech processing toolkit. arXiv preprint arXiv:1804.00015, 2018.
- [27] Zifeng Wu, Chunhua Shen, and Anton van den Hengel. Realtime semantic image segmentation via spatial sparsity. arXiv preprint arXiv:1712.00213, 2017.
- [28] Maoke Yang, Kun Yu, Chi Zhang, Zhiwei Li, and Kuiyuan Yang. Denseaspp for semantic segmentation in street scenes.
- [29] Changqian Yu, Jingbo Wang, Chao Peng, Changxin Gao, Gang Yu, and Nong Sang. Bisenet: Bilateral segmentation

network for real-time semantic segmentation. *arXiv preprint arXiv:1808.00897*, 2018.

- [30] Changqian Yu, Jingbo Wang, Chao Peng, Changxin Gao, Gang Yu, and Nong Sang. Learning a discriminative feature network for semantic segmentation. arXiv preprint arXiv:1804.09337, 2018.
- [31] Fisher Yu, Dequan Wang, Evan Shelhamer, and Trevor Darrell. Deep layer aggregation. *arXiv preprint arXiv:1707.06484*, 2017.
- [32] Hang Zhang, Kristin Dana, Jianping Shi, Zhongyue Zhang, Xiaogang Wang, Ambrish Tyagi, and Amit Agrawal. Context encoding for semantic segmentation. arXiv preprint arXiv:1803.08904, 2018.
- [33] Hengshuang Zhao, Xiaojuan Qi, Xiaoyong Shen, Jianping Shi, and Jiaya Jia. Icnet for real-time semantic segmentation on high-resolution images. *arXiv preprint arXiv:1704.08545*, 2017.
- [34] Hengshuang Zhao, Jianping Shi, Xiaojuan Qi, Xiaogang Wang, and Jiaya Jia. Pyramid scene parsing network. In *IEEE Conf. on Computer Vision and Pattern Recognition* (CVPR), pages 2881–2890, 2017.
- [35] Shuai Zheng, Sadeep Jayasumana, Bernardino Romera-Paredes, Vibhav Vineet, Zhizhong Su, Dalong Du, Chang Huang, and Philip HS Torr. Conditional random fields as recurrent neural networks. In *Proceedings of the IEEE International Conference on Computer Vision*, pages 1529–1537, 2015.
- [36] Bolei Zhou, Hang Zhao, Xavier Puig, Sanja Fidler, Adela Barriuso, and Antonio Torralba. Semantic understanding of scenes through the ade20k dataset. arXiv preprint arXiv:1608.05442, 2016.