Version of the preprint of the paper published in Superconductor Science & Technology **32**, (2019) 045009 with an extended introduction and more references.

The conductivity and the magnetization around T_c in optimally-doped YBa₂Cu₃O_{7- δ} revisited: quantitative analysis in terms of fluctuating superconducting pairs

R I Rey[‡], C Carballeira, J M Doval[§], J Mosqueira, M V Ramallo, A Ramos-Álvarez^{||}, D Sóñora, J A Veira, J C Verde, F Vidal

Quantum Materials and Photonics Research Group, Particle Physics Department, University of Santiago de Compostela, ES-15782 Santiago de Compostela, Spain

July 2018

Abstract. We first present detailed measurements of the rounding behavior around the superconducting transition temperature, T_c , of the in-plane electrical conductivity, magnetoconductivity and magnetization, including the low and moderate magnetic field regimes, in a high-quality single crystal and a thin film of the prototypical optimally-doped YBa₂Cu₃O_{7- δ} (OPT Y-123), in which the inhomogeneity effects are minimized. Then, it is presented a comparison of these experimental data with the phenomenological Ginzburg-Landau (GL) approach that takes into account the unavoidable contribution of the fluctuating pairs, the only theoretical scenario allowing at present to analyze these roundings at the quantitative level. These analyses demonstrate that the measured rounding effects around T_c may be explained quantitative and consistently in terms of the GL scenario, even up to the rounding onset temperatures if the quantum localization, associated with the shrinkage of the superconducting wavefunction, is taken into account. The implications of our results on the pseudogap physics of optimally-doped cuprates are also discussed.

1. Introduction

The phenomenological descriptions of the superconducting transition of the hightemperature cuprate superconductors (HTSC) remain at present not well settled, despite their interest being considerably enhanced by the absence of a well-established understanding of the microscopic pairing mechanism for these superconductors. [1, 2]

[‡] Present address: Clinical Neurosciences Research Laboratory, Clinical University Hospital, Health Research Institute of Santiago de Compostela (IDIS), Universidade de Santiago de Compostela, Spain § Present address: Clinical Neurosciences Research Laboratory, Clinical University Hospital, Health Research Institute of Santiago de Compostela (IDIS), Universidade de Santiago de Compostela, Spain ∥ Present address: ICFO-Institut de Ciencies Fotòniques, The Barcelona Institute of Science and Technology, 08860 Castelldefels (Barcelona), Spain

A central still open issue concerning this phenomenology is the description of the rounding behavior shown around the superconducting critical temperature, T_c , by different observables. It was early proposed that at least in optimally-doped cuprates (OPT HTSC) these roundings are due to the presence of conventional superconducting fluctuations, i.e., to the presence of fluctuating superconducting pairs created by the unavoidable thermal agitation energy [3–8]. In fact, in a wide temperature interval, above but not too close to T_c (above the so-called Ginzburg-Levanyuk temperature) and well below the rounding onset temperature, these effects in OPT HTSC were well described in terms of the phenomenological mean-field Gaussian-Ginzburg-Landau (GGL) approach for the superconducting fluctuations of both the amplitude and the phase of the order parameter in multilayered superconductors [3–8]. This conclusion was supported, e.g., by measurements of the magnetization rounding above T_c (the socalled precursor diamagnetism) [7-10] and of the in-plane electrical resistivity rounding (the so-called paraconductivity) [7, 8, 11-24]. These two observables are not only crucial to characterize the superconducting transition but, in addition, in HTSC they present an excellent ratio between the extent of the rounding effects and the corresponding background or bare contributions (orders of magnitude bigger than, for instance, in the heat capacity) [3,8].

In applying the mean field GGL approach to the roundings observed above the superconducting transition in HTSC, it was used as critical temperature, T_c , the experimental transition temperature at which both the Meissner and the resistivity transitions occur. Moreover, as first stressed in Ref. [25], this approach predicts that in the mean-field-like region where it is applicable, the fluctuations effects on both observables, the paraconductivity and the precursor diamagnetism, will have the same dependence on the reduced temperature, $\varepsilon \equiv \ln(T/T_c)$. The confirmation of this prediction by measurements in different OPT HTSC (a result that will be extended in our present work to the high reduced temperature region, $\varepsilon > 0.1$) not only provided further support to the GGL scenario but also was an early indication of the absence of the so-called indirect fluctuation effects on both observables [25]. This conclusion concerns in particular the Maki-Thompson contribution to the in-plane paraconductivity [3–5,8,25], in agreement with the enhanced pair-breaking effects expected for the non- s_0 wave pairing in the HTSC [26, 27]. The GL scenario was further supported by early scaling analyses of the electrical conductivity and the diamagnetism measured around $T_c(H)$ in the so-called critical region [28–32]. This GL scenario was also found compatible with the existence close to the zero-field T_c of a full-critical region where the mean-field-like approaches are no longer applicable. In this full-critical region the superconducting fluctuations have been described in terms of the XY model [11, 12, 33–35].

The GL scenario for multilayered superconductors was afterward applied to some HTSC with doping levels different from the optimal, although the conclusions could be deeply affected by the unavoidable presence of appreciable chemical inhomogeneities. [36, 37] Importantly, the applicability of the mean field GGL approaches was then extended to the high reduced temperature region by empirically introducing a socalled total-energy cutoff, [38–40] that takes into account the unavoidable Heisenberg localization energy associated with the shrinkage of the superconducting wavefunction when the temperature increases above the superconducting transition. [41] However, the corresponding early calculations predicted a different temperature behavior for the paraconductivity and the precursor diamagnetism in the high reduced temperature region, an erroneous conclusion that is corrected now in our present work (a result that in turn is, as we will see, confirmed at a quantitative level by the high quality experimental data presented here). Other aspects of these comparisons with the GGL approaches may be seen in Refs. [42] and [43].

Mainly in the last ten years, however, different research groups, including some of the most influential, have proposed other physical mechanisms, different from the presence of conventional superconducting fluctuations, to account for the entire or a part of the measured rounding effects above T_c in all the HTSC, including in those compounds where (as is the case of the optimally-doped YBa₂Cu₃O_{7- δ}, OPT Y-123), the rounding onsets are located relatively close to T_c , below twice the measured superconducting critical temperature. [1, 2, 44–66] In some cases, these proposals were fueled by the observation in different HTSC, even in OPT Y-123, of seemingly intrinsic anomalous roundings around T_c , non-describable in terms of the GL approaches summarized above. These anomalous roundings concern not only the in-plane magnetization [44–47] and the dc in-plane electrical conductivity [48, 49], but also other observables, as the Nernst effect [47, 50–66]. Although some of these anomalies could in fact be attributed to T_c inhomogeneities, associated with the presence of chemical disorder with long characteristics lengths (larger than the superconducting coherence length amplitude), unavoidable in non-stoichiometric compounds [67–73], most of the works published since then on that issue still attribute the measured rounding effects above T_c to the opening of a pseudogap in the normal state. [44–91] In this last scenario, the most popular mechanism is based on phase disordering. [1,2,44–65,74–91] In these so-called phase incoherent superconductivity approaches the true pairing temperature will be well above the measured T_c (where the Meissner and the resistivity transitions occurs), in some cases up to the temperature at which the normal state pseudogap opens. Such a seemingly broad region of short-range phase stiffness above the measured T_c , and up to the pseudogap temperature, would support large vorticity, and the corresponding effects should be then much more important than those predicted by the conventional approaches based on the presence of fluctuating pairs above the mean-field critical temperature. [1, 2, 44, 74-91]

The difficulties to discriminate between these very different theoretical scenarios proposed for the rounding effects around T_c in HTSC are to some extent related to the unavoidable experimental uncertainties that arise when extracting the intrinsic roundings from the measurements. These uncertainties have in turn various, and often entangled, sources: First at all, those associated with the always somewhat arbitrary approximations needed to determine both the T_c of each theoretical approach and the background or bare contributions, associated with the normal state behavior, to each observable, a difficulty that concerns the descriptions of any phase transition. \P Secondly, the presence of T_c -inhomogeneities, mainly those associated with chemical disorder, these last being in some cases intrinsic-like, due to the unavoidable random distribution of dopant atoms. [68–73] In addition, the layered nature of the HTSC and the complexity of their chemistry increases the relevance of these T_c -inhomogeneities, whose influence may be particularly dramatic in compounds with doping different from the optimal. [67–73] Indeed, in the case of the theoretical approaches associated with the opening of a pseudogap in the normal state, these difficulties are further enhanced by the scarcity until now of quantitative theoretical proposals for the observed effects, in contrast with the GL approaches for the fluctuations of superconducting pairs. [3–10,28–32] Moreover, in the temperature region where these superconducting fluctuations, thermodynamiclike, are always present (typically below $2T_c$), the corresponding rounding effects should be taken into account when considering other possible effects.

The difficulties commented before, some of them unavoidable, affect even the discrimination between the different versions of the GL scenarios proposed until now. In fact, in spite of earlier detailed measurements and analyses, [4–43] aspects so central within these approaches as the possible presence of indirect fluctuation effects, the multilayering influence and the estimations of the corresponding effective periodicity lengths, the role of the chemical disorder and of the corresponding T_c -inhomogeneities, the behavior at high reduced temperatures and magnetic fields, or the physical origin of the corresponding cutoffs, are still controversial. [49–73, 93–101]

In this paper, the experimental uncertainties commented above are strongly mitigated by measuring the rounding behavior of the in-plane electrical conductivity, the magnetoconductivity and the magnetization around T_c in high quality OPT Y-123 samples. These measurements extend up to 300 K in temperature and up to 9 T in applied magnetic field amplitudes, that when analyzed on the grounds of the GL approaches cover both their low magnetic field limit (Schmidt regime) and moderate fields (or Prange) regime. In addition to their relevance to probe the superconducting transition, these observables were chosen because, as noted before, in HTSC they present an excellent ratio between the amplitudes of the rounding effects and the corresponding background or bare contributions associated with the normal state behavior. In turn, as also stressed before, the choice of the OPT Y-123 superconductor was first motivated by the high chemical and structural quality of the samples that may be prepared, what minimizes the T_c -inhomogeneities. In addition, the normal-state resistivity and the magnetic susceptibility are linear in an extended temperature region, allowing a simple and reliable extraction of the background. In fact, these characteristics make OPT Y-

¶ The uncertainties associated with the background or bare contributions affect all the comparisons with the theoretical approaches for any second order phase transition in any system, and they have their origin in the fact that these approaches calculate the fluctuation contributions separately from the non-critical contributions [see, *e.g.*, Ref. [92]]. So, these uncertainties are to some extent intrinsic to any experimental background estimation, included those obtained by trying to quench the superconductivity by high reduced magnetic fields.

123 the prototypical compound to analyze the rounding effects in HTSC, and in the last twenty years these effects were extensively measured on it and analyzed in terms of superconducting fluctuations. [7–41,44–67,93,94,96] However, as stressed before, our present experimental results on so central observables are performed in high quality samples and cover different magnetic field regimes and reduced temperatures, including the rounding onset temperature itself. They are, therefore, unique and particularly useful to discriminate between the different theoretical scenarios proposed until now. The presentation of these high-precision experimental data and the corresponding model-independent conclusions, that include a direct determination of the roundings' onset temperatures, is the first aim of this paper.

Our second central aim is to present quantitative and consistent analyses of these experimental results in terms of the phenomenological Ginzburg-Landau (GL) approaches that take into account the fluctuating pairs contribution, by introducing thermal fluctuations of both the amplitude and the phase of the superconducting order parameter. Two main reasons justify the choice of these comparisons: The presence of fluctuating superconducting pairs is unavoidable around any superconducting transition and, in addition, until now the GL approaches provide the only scenario in which the current state of the theoretical calculations allows fully quantitative and simultaneous confrontations with explicit expressions for these rounding effects on so central observables. The comparisons summarized here include the extended (with a total-energy cutoff) Gaussian-Ginzburg-Landau (GGL) approach for multilayered superconductors above but not too close to T_c (above the Ginzburg-Levanyuk reduced temperature) and, consistently, the GL scaling in the lowest-Landau-level (GL-LLL) approach for 3D superconductors in the critical region around $T_c(H)$. The total energy cutoff takes into account the quantum localization energy, associated with the shrinkage of the superconducting wavefunction, and allows us to extend the comparisons with the GL scenario up to the rounding onset itself. Two first conclusions for this GL scenario are going to be obtained by just comparing to each other the measured observables: the absence of indirect fluctuation effects on the in-plane paraconductivity and of non-local electrodynamic effects on the precursor diamagnetism, including the high reduced-temperature region. These analyses are going to demonstrate at a quantitative level, and for the first time up to the rounding onset temperatures, that the measured roundings around T_c in the prototypical OPT Y-123 may be explained consistently in terms of the phenomenological GL scenario, based on the presence of fluctuating pairs. They will provide also precise information on the corresponding parameters arising in this GL scenario, including the effective interlayer periodicity length, the in-plane superconducting coherence length amplitude, the rounding onset temperature and the corresponding cutoff, and the relaxation time of the superconducting pairs relative to the BCS value.

The importance of the results presented here, as well as the unique role played by the prototypical OPT Y-123, are further enhanced by the fact that they provide some compelling thermodynamic constraints for the different scenarios being proposed to understand the so-called pseudogap of the HTSC, at present a debated issue and whose implications concern some of the proposals for the superconducting pairing origin. [1, 2, 44–66, 102, 103] For instance, our results indicate that in OPT Y-123 the superconducting fluctuations are conventional and, therefore, at odds with pseudogap scenarios that assume, for OPT doping, unconventionally large roundings due to anomalous phase-dominated superconducting fluctuations. In this paper we will also briefly comment on some of the scenarios for the pseudogap that are instead compatible with our present results, including, e.g., those in which the pseudogap temperature, T^* , falls at optimal doping below the superconducting dome. Some other proposed scenarios for the measured rounding effects, such as the possibility of charge density wave effects [103–105], are also going to be briefly discussed.

The paper is organized as follows. In Sect. 2, we summarize the main aspects of the samples fabrication and details of the experimental procedures to perform the measurements of the in-plane electrical conductivity, the magnetoconductivity and the magnetization. In Sect. 3, we provide information on the procedures used to characterize the rounding effects around T_c and to extract the model and background-independent results on the paraconductivity, magnetoconductivity and diamagnetism. The analyses at a quantitative level of these experimental results in terms of the GL approaches extended to high reduced temperatures is summarized in Sect. 4. We also propose a schematic H - T phase diagram for the superconducting fluctuation scenario around $T_c(H)$ in OPT Y-123. In Section 5, it is briefly commented on other possible scenarios for the observed rounding effects, in particular those associated with the presence of charge density waves and, mainly, with the pseudogap. In Sect. 6, these different results are summarized, stressing that they do not support that in OPT Y-123 the rounding effects above but near T_c are, total or partially, due to the opening of a pseudogap in the normal state, as it is being proposed by different relevant research groups. On the contrary, our results, in particular in the high reduced temperature region, further support that these roundings are originated by the presence of fluctuating superconducting pairs, as in conventional low T_c superconductors and, then, that in OPT Y-123 the pseudogap will open well below T_c . It will be also stressed in that Section that, nevertheless, these conclusions not only cannot be extrapolated to the underdoped and overdoped HTSC but, in fact, that the in-plane resistivity roundings observed well above $2T_c$ in underdoped HTSC cannot be attributed to superconducting fluctuations. Finally, in the Appendix, it is presented the extension to high reduced-temperatures of the GGL approach for the fluctuation conductivity and the precursor diamagnetism in 2D and layered superconductors.

2. Fabrication of the samples and details of the measurements

2.1. Thin film and measurements of the electrical conductivity and magnetoconductivity

To determine the electrical conductivity and the magnetoconductivity roundings around T_c we have grown OPT Y-123 thin films over (100) SrTiO₃ substrates by high-pressure dc sputtering. Details of the growth and characterization of these films are similar to those described elsewhere. [107] Microbridges were patterned on those films by photolithography and wet chemical etching into a four-probe configuration suitable for the electrical measurements. Au pads were then deposited onto the current and voltage terminals. The final contact resistance achieved was less than 0.1 Ω /contact. The in-plane resistivity (ρ_{ab}) was measured in presence of magnetic fields up to 9 T perpendicular to the ab-layers with a Quantum Design's physical property measurement system (PPMS) by using an excitation current of ~ 50 μ A at 23 Hz. The uncertainties in the geometry and dimensions of the microbridges lead to an uncertainty in the $\rho_{ab}(T)$ amplitude below 20%.

An example of the $\rho_{ab}(T)$ curves obtained in the microbridge studied in our present work is shown in Fig. 1(a). This microbridge was 2.1 mm long, 90 nm thick, and 40 μ m wide. A detail of the resistive transition is presented in Fig. 1(b), where the solid line is $d\rho_{ab}(T)/dT$. The superconducting transition temperature T_c , and the resistive transition width, ΔT_c , are obtained as the temperature location of the maximum of the derivative peak and, respectively, its width at half maximum. For this microbridge, $T_c = 91.10$ K and $\Delta T_c = 0.55$ K. Complementarily, the temperature at which the resistance becomes unobservable is denoted $T_{\rho=0}$, and is of the order of 90.5 K. These results are summarized in Table I.

The linear temperature dependence of the normal-state resistivity well above T_c , between 150 K and 300 K, further confirms the high quality of our Y-123 film. This is illustrated in Figs. 1(a) and (c). Such a linear behaviour was already observed in high-quality OPT Y-123 single-crystals and epitaxial thin films by different groups. [7, 8, 11–25, 28–36, 40, 108, 109] In addition, our microbridges present a normal-state resistivity ratio $\rho_{ab}(300\text{K})/\rho_{ab}(100\text{K})$ around 3.1, as expected for OPT Y-123 [110]. Also, the extrapolation to T = 0 K of the normal state resistivity leads to very low residual values, as shown in Fig. 1(a). These results already suggest the absence of appreciable T_c -inhomogeneities in our microbridges. In fact, the possible presence of a small amount of non-superconducting domains uniformly distributed in the samples could just affect the paraconductivity amplitude, a relatively small effect that may be expected to remain well below the uncertainties associated with the microbridges dimensions. [111]⁺

⁺ Note that an incomplete superconducting volume fraction (f < 1) would affect both the electrical resistivity and the magnetization, and then the extraction of the corresponding paraconductivity and precursor diamagnetism. In the case of the magnetization, independently of the spatial distribution of the non-superconducting domains, their presence will manifest only in the corresponding $\Delta \chi(T, H)$ amplitude (and then only the $H_{c2}(0)$ value resulting from the comparison with the GGL approach will be affected). The effects of the non-superconducting domains are more difficult to evaluate when

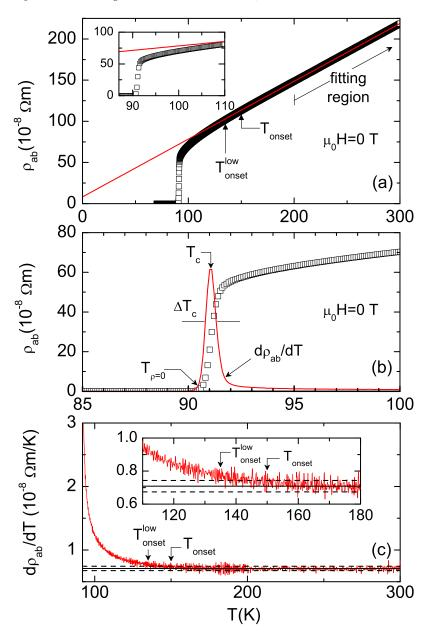


Figure 1. (a) The in-plane resistivity versus temperature under zero applied magnetic field measured in the microbridge described in the main text. The solid line is the background contribution. Inset: Detail around T_c . (b) $\rho_{ab}(T)$ curve around T_c together with its temperature derivative (in arbitrary units). (c) Overview of $d\rho_{ab}(T)/dT$ showing the onset temperature of the resistivity rounding (T_{onset}) and its lower limit $(T_{\text{onset}}^{\text{low}})$. Inset: Detail around T_{onset} .

Some examples of the in-plane resistivity (for magnetic fields, H, applied

extracting $\Delta \sigma_{ab}(\varepsilon)$. Assuming that there are non-superconducting domains uniformly distributed, probably the most usual case, the effective electrical conductivity may be approximated by using an effective medium approach [111]

$$\int \frac{\sigma - \sigma_{\text{eff}}}{\sigma + 2\sigma_{\text{eff}}} Q(\sigma) d\sigma = 0, \tag{1}$$

The conductivity and the magnetization around T_c in OPT Y-123...

	T_c (K)	$\Delta T_c(\mathbf{K})$	T_{onset} (K)	ΔT_{onset} (K)
$\sigma_{ab}(T)$	91.1	0.6	150	15
$\chi(T)_{H\to 0}$	90.5	1	150	15

Table 1. The critical temperature, T_c , and the onset temperature of the rounding effects, T_{onset} , together with the corresponding dispersions, ΔT_c and ΔT_{onset} , of the two optimally doped (OPT) Y-123 samples studied in this work. The data obtained from the resistivity measurements correspond to a thin film, whereas those obtained from the magnetization correspond to a single-crystal. For details see the main text.

perpendicularly to the superconducting *ab*-layers) are presented in Figs. 2(a) and (b). The data of Fig. 2(a) show that above 150 K the magnetoresistivity is inappreciable. This behaviour contrasts with the important magnetoresistivity observed near T_c , as illustrated by the results summarized in Fig. 2(b).

2.2. Single-crystal and measurements of the magnetization

To measure the magnetization with H applied perpendicular to the superconducting ab-layers, M(T, H), we have used a high-quality OPT Y-123 single-crystal prepared following a previously reported self-flux technique. [12] It has a quite regular plate-like shape, with dimensions $2.3 \times 2.9 \text{ mm}^2$ in the ab plane and a thickness of 40 μ m. The mass of this sample is 1.74 mg. The magnetization measurements were performed with a magnetometer based in the superconducting quantum interference (Quantum Design, model MPMS-XL).

A first magnetic characterization of our crystal was obtained through the temperature dependence of the zero-field-cooling (ZFC) magnetic susceptibility (χ) under a low magnetic field (0.25 mT) perpendicular to the *ab* layers (Fig. 3(a)). From this curve one may obtain the diamagnetic transition temperature, T_c , as the temperature at which $d\chi/dT$ is maximum ($T_c = 90.5$ K). Also, the diamagnetic transition width, ΔT_c , is estimated as the width at half maximum of the $d\chi/dT$ peak, and for this example $\Delta T_c = 1$ K. These results are also summarized in Table I. The differences between these T_c and ΔT_c values and the ones corresponding to the

where $Q(\sigma)$ is the conductivity volume distribution. This expression may be recast into

$$\sigma_{\rm eff} = \int \sigma Q(\sigma) d\sigma - \int \frac{(\sigma - \sigma_{\rm eff})^2}{\sigma + 2\sigma_{\rm eff}} Q(\sigma) d\sigma.$$
⁽²⁾

Then, to the first order in $(\sigma - \sigma_{\text{eff}})/\sigma_{\text{eff}}$ the effective conductivity will be the volume-weighted average of the local conductivity. By assuming the presence of two types of domains, one with $\sigma_1 = 1/\rho_B + \Delta\sigma$ and a superconducting volume fraction f, and other non superconducting with $\sigma_2 = 1/\rho_B$ and a volume fraction 1 - f it follows $\sigma_{\text{eff}} = f\sigma_1 + (1 - f)\sigma_2$. Then the effective paraconductivity would be given by $\Delta\sigma_{\text{eff}} \equiv \sigma_{\text{eff}} - \sigma_B = f\Delta\sigma$ *i.e.*, it is also modulated in amplitude by f (a fact that could affect the τ_{rel} value resulting from the comparison with the experimental data, see subsection 4.2). Therefore, the quantity $-\Delta\chi(\varepsilon)_H/T\Delta\sigma_{ab}(\varepsilon)$ would be almost unaffected by a possible incomplete superconducting volume fraction.

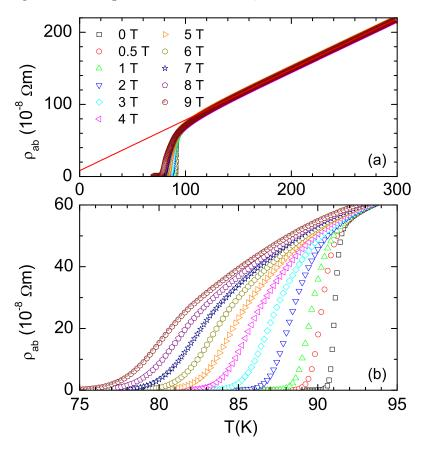


Figure 2. (a) Temperature dependence of the in-plane resistivity measured under magnetic fields up to 9 T applied perpendicularly to the *ab*-layers. The solid line is the background contribution. (b) Detail around T_c .

microbridge studied in the previous subsection are well within the dispersion expected for different high-quality OPT Y-123 samples. [8–25, 28–41]

The magnetic susceptibility rounding above T_c , that following the conventional denomination will already be called *precursor diamagnetism*, is orders of magnitude smaller than in the Meissner region. [3,8] Therefore, to measure these roundings one must apply magnetic fields orders of magnitude larger than those used in the ZFC measurements. Figure 3(b) provides an example of these measurements, performed under a field amplitude of 1 T. To assure a complete temperature stabilization, data are taken after waiting ~ 5 minutes since the temperature was within 0.5% the target temperature. In the case of the isothermal curves, it is waited around 5 minutes after setting the magnetic field in permanent mode. In both cases, the measurements were performed with the reciprocating sample option (RSO), that performs sinusoidal oscillations of the sample about the centre of the detection system, and improves the resolution with respect to the conventional dc option. Each data point is the average of 4-6 individual measurements, each one consisting in 10 cycles at 1 Hz. The final resolution in magnetic moment was in the 10^{-8} emu range.

Two aspects of these measurements deserve to be commented. First, as earlier

stressed elsewhere, [68] the presence in our crystal of a relatively small amount on non-superconducting domains with large characteristic lengths (much larger than the superconducting coherence length amplitude) will, independently of their spatial distribution, just affect the amplitude of the magnetization rounding observed above T_c , *i.e.*, the precursor diamagnetism amplitude. Therefore, to simplify the analyses presented in the next sections (in particular when comparing with the paraconductivity) these possible effects will be neglected. When comparing with the GGL approaches, this approximation will in turn mainly affect the value of the amplitude of the upper critical field, but the corresponding uncertainties are expected to be comparable with those associated with the sample volume. Note also that the linear temperature dependence of the normal-state magnetic susceptibility observed well above T_c in the inset of Fig. 3(b) further confirms the high quality of our crystal. These last data correspond to measurements under an applied magnetic field of 1 T but, as shown by the data in Fig. 4, this linearity remains for field amplitudes up to 5 T.

3. Characterization of the rounding effects: Model- and background-independent results

3.1. Onset temperature of the rounding effects

As shown in the precedent Section, well above T_c and up to at least 250 K both the normal-state resistivity and the magnetic susceptibility depend linearly on temperature. For each observable, one may define the onset temperature of the rounding effects above T_c , denoted T_{onset} , as the temperature below which the measured behavior separates from the one that may be extrapolated from the high temperature region. At the practical level, T_{onset} may be determined as the temperature at which either $d\rho_{ab}/dT$ or $d\chi/dT$ begin to rise above the extrapolated normal-state behavior beyond the noise level, as illustrated in Figs. 1(c) and 3(c). We have also defined a lower bound for T_{onset} , denoted $T_{\text{onset}}^{\text{low}}$, as the temperature below which practically all the $d\chi/dT$ or $d\rho/dT$ data fall outside the extrapolated (normal-state) noise band. Under this criteria, we have found that $T_{\text{onset}} \approx 150 \pm 15$ K for both the paraconductivity and the precursor diamagnetism, the latter for $\mu_0 H = 1$ T (a field small enough to still correspond to the so-called zero field limit, see next Section).

We have checked that the T_{onset} value determined from our resistivity measurements by using a background-independent procedure agrees, well within the corresponding experimental uncertainties, with those that may be inferred from the measurements of other research groups in the best available OPT Y-123 single-crystals and epitaxial films. [11–25, 28–35] Similarly, we have checked that the T_{onset} we propose here from our magnetization measurements in the zero-field limit agrees with the results on the precursor diamagnetism onset that may be inferred from the $\chi(T)_H$ measurements of other authors in single-crystal and polycrystalline OPT Y-123 superconductors. [8–10, 39–41]

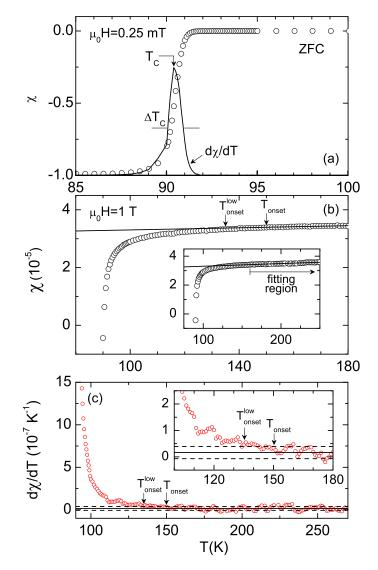


Figure 3. (a) Detail around the superconducting transition of the magnetic susceptibility measured in the single crystal described in the main text. These measurements were performed by using a low amplitude magnetic field (0.25 mT) applied perpendicularly to the *ab*-layers after zero-field-cooling (ZFC). The solid curve is $d\chi/dT$ in arbitrary units. The corresponding T_c , and the transition width, ΔT_c , are also indicated. (b) An example of the magnetic susceptibility versus temperature measured with a 1 T magnetic field applied perpendicularly to the *ab*-layers. An overview up to room temperature is shown in the inset. The background contribution is represented as a solid line. As in the example for $\rho_{ab}(T)$ shown in Fig. 1, the background fitting region extends up to well above the onset of the fluctuation effects (T_{onset}) . It is also indicated here, as $T_{\text{onset}}^{\text{low}}$, the lower limit for this onset. (c) Temperature dependence of $d\chi/dT$ for $\mu_0 H = 1$ T, and the corresponding T_{onset} and $T_{\text{onset}}^{\text{low}}$.

In Table I we summarize the above results on T_{onset} , together with those on T_c , obtained from the $\rho_{ab}(T)$ and $\chi(T)_H$ curves [in this last case under field amplitudes small enough so that $\chi(T)_H$ is field-independent, see Subsection 3.4]. Let us further

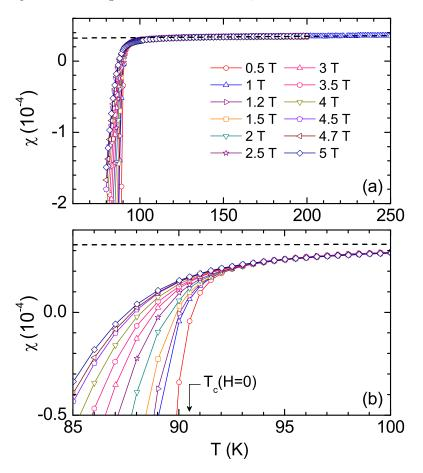


Figure 4. (a) Temperature dependence of the magnetic susceptibility measured under magnetic fields up to 5 T applied perpendicularly to the *ab*-layers. (b) Detail around T_c . The dashed line is the background contribution.

stress here that these results are independent not only of a specific model for the superconducting fluctuations but also of a background substraction. This robustness enhances the importance of the agreement, well within the experimental uncertainties, of the T_{onset} values for these two observables. It is also remarkable the universality of the T_{onset}/T_c ratio, which takes a value similar to the one found in other OPT HTSC and in conventional low- T_c superconductors. [38, 41, 112]

3.2. Paraconductivity

The rounding effect on the zero-field in-plane electrical conductivity, which following the conventional denomination will already be called *paraconductivity*, is defined as [3]

$$\Delta\sigma_{ab}(T) \equiv \sigma_{ab}(T) - \sigma_{abB}(T) = \frac{1}{\rho_{ab}(T)} - \frac{1}{\rho_{abB}(T)}.$$
(3)

Here $\rho_{abB}(T)$ is the background resistivity, estimated by linear extrapolation of the $\rho_{ab}(T)$ data above T_{onset} , as shown in Fig. 1(a). In this figure, the background fitting region is 200 - 250 K (*i.e.*, $2.2 - 2.7T_c$), thus avoiding the possible superlinear behavior

associated with the CuO chains near room temperature [113]. The resulting $\Delta \sigma_{ab}(\varepsilon)$, where $\varepsilon \equiv \ln(T/T_c)$ is the reduced temperature, is shown in Fig. 5(a).

To probe the robustness of these paraconductivity data, we have first checked that they are stable against changes of both the extension and the location of the background fitting region, if this region remains between T_{onset} and 300 K. We have also checked that $\Delta \sigma_{ab}(\varepsilon)$ remains stable when changing the critical temperature between T_c and $T_c \pm \Delta T_c$. All these $\Delta \sigma_{ab}(\varepsilon)$ uncertainties correspond to the shadowed region in Fig. 5(a) (that around T_{onset} , *i.e.*, $\varepsilon \approx 0.55$, covers the uncertainties estimated for T_{onset} in the precedent subsection).

The $\Delta \sigma_{ab}(\varepsilon)$ data of Fig. 5(a) agree at a quantitative level with most of the measurements published by different authors in OPT Y-123, [8, 11–24, 38, 48, 49, 93–96] although in general these previous results may be not so accurate in the high- ε region. Two aspects make our new data of particular interest: First, they already provide a further but robust experimental demonstration, also model-independent, of the sharp fall-off of $\Delta \sigma_{ab}(\varepsilon)$ when approaching T_{onset} from below. Moreover, in contrast with other proposals, [95, 97] our present results confirm that such a fall-off does not follow a power-law in reduced temperature. Second, these results may be confronted with the magnetoconductivity roundings measured in the same film and with the precursor diamagnetism measured in a single-crystal. We will see in the last subsection the important, model-independent, information that those comparisons may provide.

3.3. Magnetoconductivity rounding

The magnetoconductivity rounding, $\Delta \tilde{\tilde{\sigma}}_{ab}(\varepsilon, H)$, is defined as the change of the paraconductivity under a magnetic field, *i.e.*,

$$\Delta \tilde{\sigma}_{ab}(\varepsilon, H) \equiv \Delta \sigma(\varepsilon, H) - \Delta \sigma(\varepsilon, 0)$$

= $[\sigma_{ab}(\varepsilon, H) - \sigma_{abB}(\varepsilon, H)] - [\sigma_{ab}(\varepsilon) - \sigma_{abB}(\varepsilon)].$ (4)

The important point here is that in OPT Y-123, for magnetic fields below 10 T the normal-state magnetoconductivity may be neglected, [7,8,49,114–116] i.e., $\sigma_{abB}(\varepsilon, H) \approx \sigma_{abB}(\varepsilon, 0)$, as confirmed at a quantitative level by the results summarized in Fig. 2. Then $\Delta \tilde{\sigma}_{ab}(\varepsilon, H)$ may be approximated as the total magnetoconductivity, $\Delta \tilde{\sigma}_{ab}(\varepsilon, H)$:

$$\Delta \tilde{\widetilde{\sigma}}_{ab}(\varepsilon, H) \approx \Delta \tilde{\sigma}_{ab}(\varepsilon, H) \equiv \sigma_{ab}(\varepsilon, H) - \sigma_{ab}(\varepsilon).$$
(5)

Therefore, $\Delta \tilde{\tilde{\sigma}}_{ab}(\varepsilon, H)$ may be estimated as the difference between two directly measurable observables.

Examples of the ε - and H-dependences of the paraconductivity, for the same microbridge as in Figs. 1 and 5(a), are summarized in Figs. 6(a) and (b). The H-dependence of the fluctuation-induced magnetoconductivity, $-\Delta \tilde{\tilde{\sigma}}_{ab}(\varepsilon, H)$, obtained from the same measurements by using Eq. 5, is presented in Fig. 6(c). To better appreciate their general behavior, in this last case we have represented only the data points of three isotherms. These last results do not depend of any background choice and they provide a further, model-independent, indication of the sharp decrease of the

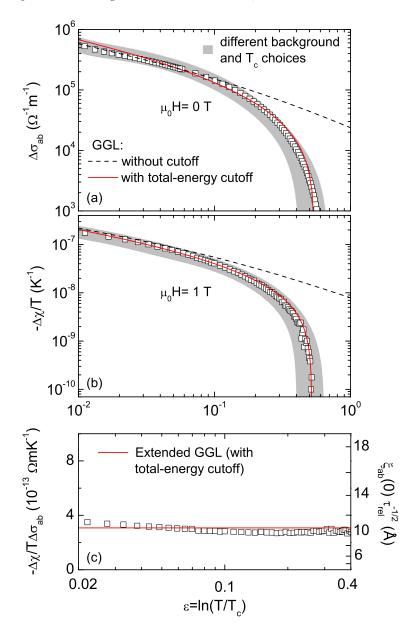


Figure 5. (a) ε -dependence of $\Delta \sigma_{ab}$ extracted from the results shown in Fig. 1(a). The dashed line corresponds to the GGL approach in the zero field limit without cutoff [Eq. 12] with $\tau_{\rm rel} = 1$ and $\xi_c(0) = 0.13$ nm. The solid line corresponds to Eq. 10 (which includes a total-energy cutoff) with $\tau_{\rm rel} = 1$, $\xi_c(0) = 0.10$ nm and $\varepsilon^c = 0.55$. (b) The $-\Delta \chi/T$ dependence on ε for the OPT Y-123 single-crystal in the zero-magnetic-field. The dashed and solid lines are the GGL approaches for layered superconductors: without any cutoff [Eq. 13, dashed line] and with a total-energy cutoff [Eq. 11, solid line], using $\xi_c(0) = 0.11$ nm, $\xi_{ab}(0) = 1.1$ nm and $\varepsilon^c = 0.52$. (c) ε -dependence of $-\Delta \chi/T \Delta \sigma$ compared with Eq. 14 (solid line), with $\xi^2_{ab}(0)/\tau_{\rm rel} \approx 1.1$ nm² as the only free parameter. The uncertainties associated with the background contribution and T_c are represented by the shaded areas.

superconducting fluctuations above $\varepsilon \approx 0.3$, in agreement with the paraconductivity under zero [Fig. 5(a)] and finite applied magnetic fields [Figs. 6(a) and 6(b)].

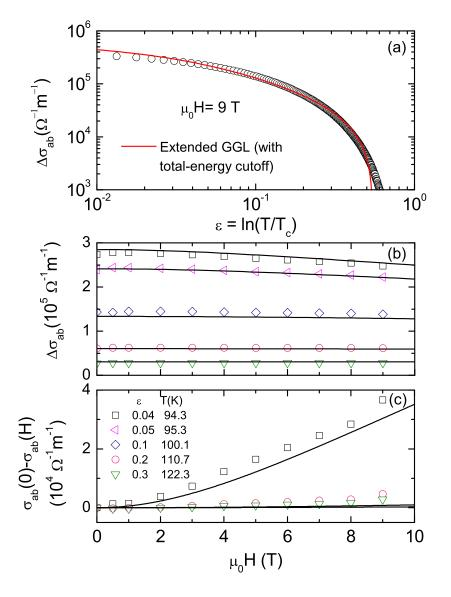


Figure 6. (a) ε -dependence of the in-plane paraconductivity measured under an external magnetic field of 9 T. The line corresponds to the best fit of Eq. 8 with the same $\xi_c(0)$ and ε^c values that those obtained before from the paraconductivity for H = 0 (Fig. 5(a)), and with $\xi_{ab}(0)$ as free parameter. This leads to $\xi_{ab}(0)=1.2$ nm. (b) and (c) Magnetic field dependence of the paraconductivity and the magnetoconductivity for different temperatures above T_c . The lines correspond to $\Delta \sigma_{ab}(\varepsilon, H)$ and, respectively $\Delta \sigma_{ab}(\varepsilon) - \Delta \sigma_{ab}(\varepsilon, H)$, evaluated by using Eq. 8 with the same $\xi_{ab}(0)$ and $\xi_c(0)$ values as before. The agreement is reasonable taking into account that $\sigma_{ab}(\varepsilon, 0) - \sigma_{ab}(\varepsilon, H)$ is typically one order of magnitude smaller than $\Delta \sigma$, and that it is affected by the individual uncertainties of both $\sigma_{ab}(\varepsilon, 0)$ and $\sigma_{ab}(\varepsilon, H)$.

3.4. Precursor diamagnetism

The rounding effects on the magnetic susceptibility for $H \perp ab$ above T_c , called precursor diamagnetism, may be parameterized as:

$$\Delta \chi(T)_H \equiv \frac{M(T,H)}{H} - \frac{M_B(T,H)}{H},\tag{6}$$

where M(T, H) and $M_B(T, H)$ are the as-measured and, respectively, background magnetizations. As an example, the $\Delta \chi(\varepsilon)_H$ data obtained from the results of Fig. 3(b) are shown in Fig. 5(b). The corresponding T_c was estimated from the low-field ZFC magnetic susceptibility versus temperature curves, as illustrated in Fig. 3(a), whereas the background susceptibility [the solid line in Fig. 3(b)] was estimated by a linear fit between 160 – 275 K (approximately $1.8 - 3 T_c$). We have checked that the resulting $-\Delta \chi(\varepsilon)_H/T$ curve is stable to changes of the background fitting region, and to changes of the critical temperature between T_c and $T_c \pm \Delta T_c$. These different uncertainties are represented by the shaded area in Fig. 5(b) which, as it was the case for the paraconductivity, around T_{onset} (*i.e.*, $\varepsilon \approx 0.5$) also covers the uncertainties estimated for T_{onset} in the precedent subsection.

We have checked at a quantitative level that, as already suggested by the results summarized in Fig. 4, the magnetization above T_{onset} is temperature-independent at the scales of the rounding effects around T_c . So, the results presented in Fig. 7(a) for $\Delta M(H)_T$ were obtained by using as background the magnetization isotherm measured at 135 K, which is relatively near T_{onset} . A relevant aspect of these isotherms is their linear dependence on H in the so-called low field (or Schmidt, see next section) regime, defined by the condition $H/H_{c2}(0) \ll \varepsilon$. This is further illustrated by the precursor diamagnetism data summarized in Figs. 7(b) and 7(c). One may conclude then that the $\Delta \chi(\varepsilon, H)$ curve plotted in Fig. 5(b), measured under a field amplitude of 1 T, represents well the ε -dependence of the precursor diamagnetism in the zero-field limit. This will allow the comparison, presented in the next subsection, with the paraconductivity, this last measured in absence of a magnetic field.

3.5. The ratio between the precursor diamagnetism and the paraconductivity

The ε -dependence of the ratio between the precursor diamagnetism in the zero field limit and the paraconductivity may be directly obtained from the results presented in Figs. 5(a) and 5(b). The resulting data points are presented in Fig. 5(c), and they cover the ε -region between 0.02 and 0.4. Above this reduced temperature the results are no longer reliable, due to the combination of the uncertainties of each observable.

The ratio between $\Delta \chi(\varepsilon)_H$ and $\Delta \sigma_{ab}(\varepsilon)$ has been earlier determined in Ref. [25] (only up to $\varepsilon \approx 0.1$) and Ref. [40] (in this case up to $\varepsilon \approx 0.4$). Our present data agree at a quantitative level with these earlier results up to $\varepsilon \approx 0.1$. However, the increase of the $-\Delta \chi/T\Delta \sigma_{ab}$ ratio for $\varepsilon > 0.1$ proposed in Ref. [40] is not confirmed here, where the ε -independent behavior is observed up to the highest accessible reduced temperature. These differences may be attributed to the procedure used to determine the background contribution, which in the present work is more accurate than in Ref. [40], mainly in the high- ε region.

It is useful to comment already here that on the grounds of the GGL scenario that is going to be detailed in the next Section, our present results on the ε -dependence of the $-\Delta\chi/T\Delta\sigma_{ab}$ ratio already provide direct, model-independent, information on the superconducting fluctuation effects on $\Delta\sigma_{ab}(\varepsilon)$ and $\Delta\chi(\varepsilon)$: In spite of their very different nature, both observables have, at a quantitative level, the same ε -behavior. This finding excludes possible contributions associated to their specific nature, like indirect fluctuation effects in the case of $\Delta\sigma_{ab}(\varepsilon)$, or the presence of appreciable nonlocal electrodynamic effects in the case of $\Delta\chi(\varepsilon)$ (see, e.g., Ref. [3]). The other central information in Fig. 5(c) is the value itself of the $-\Delta\chi/T\Delta\sigma_{ab}$ quotient, found to be $\simeq 3 \times 10^{-13} \ \Omega m K^{-1}$. We will see in the next Section that, when combined, this double information provides a crucial experimental check for any theoretical proposal for both the paraconductivity and the precursor diamagnetism.

4. Quantitative analyses of the measured roundings in terms of the GL approach with superconducting fluctuations

The experimental data summarized in the precedent Section will be first used to probe the T_{onset} associated with the limits imposed by the Heisenberg uncertainty principle to the shrinkage of the superconducting coherence length when the temperature increases above T_c . Then, most of this Section will be devoted to probe the meanfield Ginzburg-Landau scenario with superconducting fluctuations around the transition. This comparison will include the extended (with a total-energy cutoff, that takes into account the quantum localization) Gaussian-Ginzburg-Landau (GGL) approach for multilayered superconductors above T_c and, consistently, the GL scaling in the lowest-Landau-level (GL-LLL) approximation for 3D superconductors under finite applied magnetic fields in the critical region around $T_c(H)$.* Detailed descriptions of these theoretical results may be seen in the original works. [4–10, 36, 41–43, 121, 122] An extension of the GGL calculations to the finite magnetic field regime will be summarized in Appendix A. Here we will just comment briefly on some aspects of the GL scenario that are still controversial, as the influence of the multilayering or the adequacy of the total-energy cutoff.

* The relevance of other contributions to the in-plane paraconductivity and magnetoconductivity in Y-123 (Maki-Thomson, regular Maki-Thomson, and DOS, see Ref. [117]) were studied in detail in Ref. [118]. It was concluded that there is no consistent set of values for the parameters involved in these contributions that produce a simultaneous agreement with the experiments. Therefore, these contributions do not seem to give a good description of the effects of fluctuations in planar transport, regardless of whether they are useful or not to describe transport in the direction perpendicular to the planes, which is the purpose of the DOS effects, as initially proposed in Ref. [119]. For detailed measurements of the fluctuation conductivity normal to the *ab* layers see Ref. [120]. Other aspects are commented in subsection 5.1.

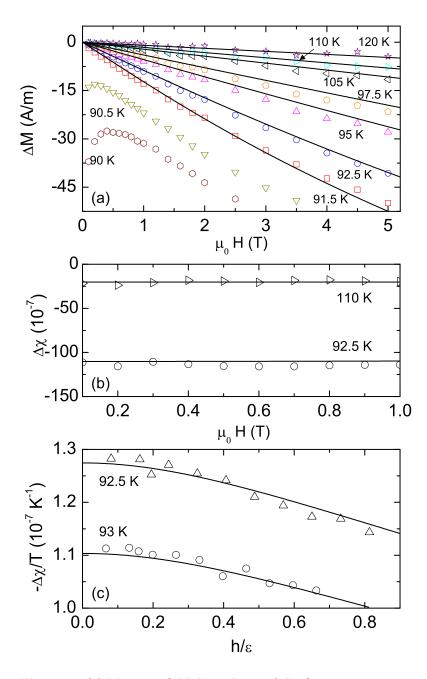


Figure 7. (a) Magnetic field dependence of the fluctuation magnetization for several temperatures around T_c . The lines were calculated from Eq. 9 by using the same parameters as in the previous analyses (see the main text). (b) Detail to better appreciate the linear behavior of $\Delta\chi(H)$ below 1 T. (c) Examples of the $-\Delta\chi/T$ dependence on h/ε . The lines are the GGL prediction under a total-energy cutoff for the Prange regime [Eq. 9] with the same $\xi_c(0), \xi_{ab}(0)$ and ε^c values as in the Schmidt limit.

4.1. Onset temperature of the superconducting fluctuations

As earlier discussed in the pioneering work of Gollub and coworkers [123] (see also Refs. [3] and [8]), the mean-field GGL approaches are formally valid only in the ε -region $\varepsilon_{LG} \leq \varepsilon \ll 1$, where ε_{LG} is the so-called Levanyuk-Ginzburg reduced temperature. Since then, different attempts have been proposed to extend to high- ε these meanfield descriptions, including the introduction of different versions of the conventional momentum cutoff, [8–24, 49–65, 67, 93–101, 124] or an *ad hoc* penalization (not a cutoff) of the short-wavelength fluctuation modes that already takes into account the quantum localization. [125, 126] However, none of these earlier proposals lead to the vanishing of all fluctuation modes above a well-defined temperature, T_{onset} . Such a T_{onset} was proposed in Ref. [41] by just taking into account the limits imposed by the Heisenberg uncertainty principle to the shrinkage, when the temperature increases above T_c , of the superconducting coherence length, $\xi(T)$, that cannot be smaller than $\xi_{T=0K}$, the actual coherence length at zero temperature first introduced by Pippard, [3, 127] *i.e.*,

$$\xi(T) \gtrsim \xi_{T=0K}.\tag{7}$$

This condition directly leads to a well-defined T_{onset} , given by $\xi(T_{\text{onset}}) = \xi_{T=0\text{K}}$, above which all fluctuation modes vanish, independently of their wavelength. The corresponding cutoff reduced temperature is then just $\varepsilon^c \equiv \ln(T_{\text{onset}}/T_c)$. Note also that the above condition is indeed compatible with the existence of superconductivity in samples with sizes smaller than the value of $\xi_{T=0\text{K}}$ in the bulk. This is because, as earlier commented elsewhere (second paper in Ref. [41]), in such small superconductors the Pippard coherence length looses its conventional meaning (from a crude point of view, in these small superconductors the coherence length amplitude is also reduced with respect to the bulk value).

As also stressed in Ref. [41], the above condition is general, and must apply to any theoretical description of the superconducting transition. Only the value of ε^c will depend, through the temperature dependence of $\xi(T)$ and the relationship between $\xi(T)$ and $\xi_{T=0K}$, of each particular approach. A relevant example will correspond to the combination of the mean-field temperature dependence of the coherence length, $\xi(T) = \xi(0)\varepsilon^{-1/2}$ [and then $\varepsilon^c = (\xi(0)/\xi_{T=0K})^2$], with the relationship between $\xi(T)$ and $\xi_{T=0K}$ proposed by the mean-field BCS theory, which in the clean limit is $\xi(0)= 0.74\xi_{T=0K}$. [127] This leads then to $\varepsilon^c \approx 0.55$, *i.e.*, $T_{\text{onset}} \approx 1.7T_c$, in excellent agreement with our present experimental results for the onset of the resistivity and the magnetization roundings in the zero-field limit presented in Figs. 1(c) and, respectively, 3(c), and summarized in Table I.

The total-energy cutoff reduced-temperature, ε^c , may also be affected by the application of a magnetic field large enough as to reduce the superconducting coherence length amplitude, *i.e.*, of the order of $H_{c2}(0)$. [41] This effect was observed experimentally in low- T_c superconductors, [112] and in a low- T_c cuprate. [128] However, in our experiments the maximum field amplitude was 9 T, much lower than the $\mu_0 H_{c2}(0)$ value for OPT Y-123, and thus one might expect that ε^c will remain field independent.

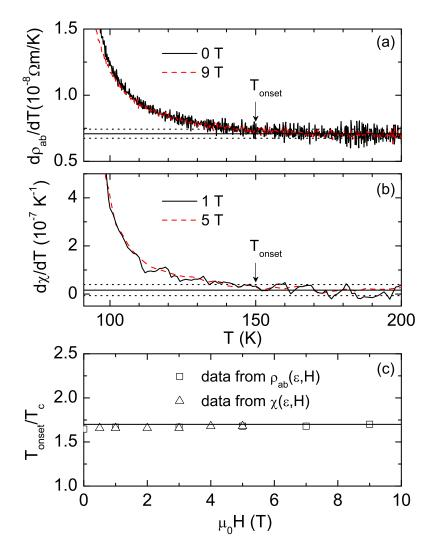


Figure 8. (a)-(b) Temperature dependence of $d\rho_{ab}/dT$ and $d\chi/dT$ from measurements under two different magnetic fields. These data illustrate that T_{onset} is field independent, up to 9 T and, respectively, 5 T. The dotted lines delimit the noise level (see the main text for details). (c) T_{onset}/T_c for the two observables as a function of the applied magnetic field amplitude. The solid line corresponds to $T_{\text{onset}}/T_c = 1.7$.

The results summarized in Fig. 8 fully confirm this prediction. Other aspects of ε^c will be commented in the next Section.

4.2. Comparison of the fluctuation-induced conductivity, magnetoconductivity and diamagnetism in the mean-field region above T_c with the GGL model equations

As stressed above, the experimental finding that the ratio between the precursor diamagnetism and the paraconductivity does not depend on temperature, a modelindependent result, strongly suggests the absence of indirect fluctuation effects on the electrical conductivity and of non-local electrodynamic effects on the precursor diamagnetism. These effects may be then neglected, providing a first simplification when analyzing the experimental data. Another relevant simplification concerns the effective distance, s, between adjacent superconducting ab-layers. As explained in detail in Refs. [7, 8, 72], in the GGL approach above T_c in bilayered superconductors with two alternate interlayer distances s_1 and s_2 (such as Y-123) the effective s becomes equal to the bilayer periodicity s_1+s_2 only if the corresponding Josephson interlayer couplings, γ_1 and γ_2 , differ among them by orders of magnitude, *i.e.*, $\gamma_1/\gamma_2 \rightarrow \infty$. Instead, $\gamma_1/\gamma_2 \leq 30$ in OPT Y-123, and in this case $s = (s_1 + s_2)/2$ is an excellent approximation. [42, 129]. Then, in what follows we will use $s = (s_1 + s_2)/2$ as effective interlayer distance. The detailed analyses presented below will fully confirm the adequacy of these two starting simplifications.

To probe the GGL approach we will then use the expressions for the direct fluctuation effects on the in-plane paraconductivity and the precursor diamagnetism in layered superconductors in a finite field $H \perp ab$, and under a total-energy cutoff. The calculations of these expressions are summarized in Appendix A. The in-plane paraconductivity is given by:

$$\Delta\sigma_{ab}(\varepsilon,h) = \frac{\tau_{\rm rel}e^2}{64\hbar\pi h} \int_{-\pi/s}^{\pi/s} \left[\psi^{(1)}\left(\frac{h+\varepsilon+\omega_{k_z}}{2h}\right) - \psi^{(1)}\left(\frac{h+\varepsilon^c+\omega_{k_z}}{2h}\right)\right] \,\mathrm{d}k_z, \ (8)$$

whereas the precursor diamagnetism is:

$$\frac{\Delta\chi(\varepsilon,h)}{T} = \frac{-k_B}{2\pi\phi_0 h H_{c2}(0)} \int_{-\pi/s}^{\pi/s} \left[-\frac{\varepsilon^c + w_{k_z}}{2h} \psi\left(\frac{h + \varepsilon^c + w_{k_z}}{2h}\right) -\ln\Gamma\left(\frac{h + \varepsilon + w_{k_z}}{2h}\right) + \ln\Gamma\left(\frac{h + \varepsilon^c + w_{k_z}}{2h}\right) + \frac{\varepsilon + w_{k_z}}{2h} \psi\left(\frac{h + \varepsilon + w_{k_z}}{2h}\right) + \frac{\varepsilon^c - \varepsilon}{2h} dk_z.$$
(9)

Here $\tau_{\rm rel} \equiv \tau_0(0)/\tau_0^{BCS}$ is the GL amplitude of the relaxation time of the fluctuating Cooper pairs for a wave vector $\mathbf{k} = 0$, expressed in adimensional units relative to the BCS amplitude $\tau_0^{BCS} = \pi \hbar/(8k_BT_c)$, [130] e is the electron charge, \hbar is the reduced Planck constant, k_B is the Boltzmann constant, ϕ_0 is the magnetic flux quantum, $h \equiv H/H_{c2}(0)$ is the reduced magnetic field, $w_{k_z} = B_{LD}(1 - \cos(k_z s))/2$ is the out-of-plane spectrum of the fluctuations, $B_{LD} = (2\xi_c(0)/s)^2$ is the so-called Lawrence-Doniach (LD) parameter, Γ, ψ and $\psi^{(1)}$ are the gamma, digamma and trigamma functions, and $\xi_c(0)$ and $\xi_{ab}(0)$ are the amplitudes of the transverse and in-plane GL coherence lengths. As indicated above, for the superconducting layers' periodicity length we will use $s = (s_1 + s_2)/2 = 0.59$ nm. In principle the total-energy cutoff constant, ε^c , could be directly determined from the T_{onset} obtained in the previous subsection. However, as a further check of consistency, here we will leave ε^c free and we will compare the result with $\ln(T_{\text{onset}}/T_c)$.

In the low magnetic field limit (*i.e.*, for $h \ll \varepsilon, \varepsilon^c$) Eqs. 8 and (9) reduce to

$$\Delta \sigma_{ab}(\varepsilon) = \frac{\tau_{\rm rel} e^2}{16\hbar s} \left[\frac{1}{\varepsilon} \left(1 + \frac{B_{LD}}{\varepsilon} \right)^{-1/2} - \frac{1}{\varepsilon^c} \left(1 + \frac{B_{LD}}{\varepsilon^c} \right)^{-1/2} \right],\tag{10}$$

The conductivity and the magnetization around T_c in OPT Y-123...

and, respectively,

$$\frac{\Delta\chi(\varepsilon)}{T} = -\frac{\pi k_B \mu_0 \xi_{ab}^2(0)}{3\phi_0^2 s} \left[\frac{1}{\varepsilon} \left(1 + \frac{B_{LD}}{\varepsilon} \right)^{-1/2} - \frac{1}{\varepsilon^c} \left(1 + \frac{B_{LD}}{\varepsilon^c} \right)^{-1/2} \right], \quad (11)$$

where μ_0 is the vacuum permeability. In turn, for $\varepsilon \ll \varepsilon^c$ (that corresponds then to a region outside the short-wavelength fluctuation regime), Eqs. 10 and (11) reduce to

$$\Delta\sigma_{ab}(\varepsilon) = \frac{\tau_{\rm rel}e^2}{16\hbar s} \frac{1}{\varepsilon} \left(1 + \frac{B_{LD}}{\varepsilon}\right)^{-1/2},\tag{12}$$

that is the well-known Aslamazov-Larkin (AL) expression for the paraconductivity in the LD scenario, [131] and to

$$\frac{\Delta\chi(\varepsilon)}{T} = -\frac{\pi k_B \mu_0 \xi_{ab}^2(0)}{3\phi_0^2 s} \frac{1}{\varepsilon} \left(1 + \frac{B_{LD}}{\varepsilon}\right)^{-1/2},\tag{13}$$

that is the GGL prediction for the fluctuation diamagnetism in the Schmidt limit for layered superconductors, first proposed by Lawrence and Doniach [131] (and, independently, by Tsuzuki [132] and by Yamaji [133]).

Another relevant result of the GGL scenario, which may be directly obtained by just combining Eqs. 10 and (11), is that the relationship between the precursor diamagnetism and the paraconductivity in the low field (Schmidt) limit is temperature-independent,

$$\frac{-\Delta\chi(\varepsilon)}{T\Delta\sigma_{ab}(\varepsilon)} = \frac{16\mu_0 k_B}{3\pi\hbar} \frac{\xi_{ab}^2(0)}{\tau_{\rm rel}} = 2.79 \times 10^5 \frac{\xi_{ab}^2(0)}{\tau_{\rm rel}} \text{ (SI units)}, \tag{14}$$

a result that extends to the high- ε region our earlier proposal. [25,40] \sharp Equation (14) agrees with the experimental results summarized in Section 3.5 and in Fig. 5(c). This agreement further suggests the absence of indirect fluctuation effects on the paraconductivity and of non-local electrodynamic effects on the precursor diamagnetism. [3] The solid line in Fig. 5(c) corresponds to the best fit of Eq. 14 to the data, with $\xi_{ab}^2(0)/\tau_{\rm rel}$ as the only free parameter. This leads to $\xi_{ab}^2(0)/\tau_{\rm rel} \simeq 1.1 \text{ nm}^2$ a value that provides a relevant constraint to the remaining free parameters of the GGL scenario.

In order to disentangle the values of $\tau_{\rm rel}$ and $\xi_c(0)$, and also to determine the remaining free parameters entering the GGL expressions, *i.e.*, $\xi_c(0)$ and ε^c , we need to simultaneous and consistently fit Eqs. (8) to (11) to our full set of $\Delta\sigma_{ab}(\varepsilon)$, $\Delta\sigma_{ab}(\varepsilon, H)$, $\Delta\chi(\varepsilon)$ and $\Delta M(\varepsilon, h)$ data. The combined fit to all our data above $\varepsilon = 0.02$ is presented in Figs. 5 to 7. The values for the fitting parameters are summarized in Table II.

It may be illustrative to discuss some of those observables separately in specific (ε, h) ranges of particular interest. For instance, Fig. 5(a) shows that for the zero-field paraconductivity $\Delta \sigma_{ab}(\varepsilon)$ it is not necessary to take cutoff effects into account for $\epsilon \lesssim 0.1$, where Eq. 12 (dashed line in that figure) accounts for the data. This same equation fails, however, to account for the rapid fall of fluctuations at larger ε -values, for which the

 $[\]sharp$ The relationship between $\Delta \chi(\varepsilon)_H$ and $\Delta \sigma_{ab}(\varepsilon)$, first proposed in Ref. [25], was since then applied by different authors to analyze the superconducting fluctuations around T_c in different high- T_c superconductors (see, *e.g.*, Ref. [8]). Examples of recent works using such a relationship are the second work in Ref. [59], and Refs. [64, 67].

The conductivity and the magnetization around T_c in OPT Y-123...

$\xi_c(0)$	$\xi_{ab}(0)$	$ au_{\mathrm{rel}}$	ε^c
(nm)	(nm)		
0.11 ± 0.02	1.1 ± 0.2	1.0 ± 0.2	0.55 ± 0.15

Table 2. Values of the parameters arising in the mean-field Ginzburg-Landau scenario. With these values, the GL approaches explain at a quantitative level, simultaneous and consistently, the precursor diamagnetism in the low magnetic field limit (Schmidt regime) and under moderate fields (Prange regime), the paraconductivity and the fluctuation-induced magnetoconductivity.

use of Eq. 10 is needed (continuous line in the same figure). A similar situation happens for the low-field fluctuation magnetic susceptibility, displayed in Fig. 5(b): While for $\epsilon \lesssim 0.1$ Eq. 13 without a cutoff accounts for the data, at larger ε values Eq. 11 is needed.

Concerning the effects of a finite magnetic field on the fluctuation-induced observables, Figs. 6 and 7 illustrate the *H*-dependence of both $\Delta \sigma_{ab}(\varepsilon, H)$ and $\Delta M(\varepsilon, h)$. It is evident in these figures that Eqs. 8 and (9) account very well for these data, using the parameter values summarized in Table II.

4.3. GL scaling of the fluctuation diamagnetism and conductivity in the critical region around $T_c(H)$

Although the analysis of the rounding effects in OPT Y-123 in terms of the GL scenario presented in this paper focuses on the behavior in the Gaussian mean-field-like region above T_c , and they were done on the grounds of the extended GGL approximation, for completeness in this subsection we will analyze the critical region around the $T_c(H)$ line, where the Gaussian approximation is no longer valid. For that we will use the GL approach for 3D superconductors proposed by Ullah and Dorsey, [6] based on the lowest-Landau-level (LLL) approximation. The adequacy of this GL-LLL approach to explain the fluctuation diamagnetism and conductivity observed around T_c in OPT Y-123 was also earlier demonstrated [28–32] (see also Ref. [134]). In the framework of this approach, $\Delta M(T, H)$ and $\Delta \sigma_{ab}(T, H)$ follow a scaling behavior, [6]

$$\Delta M(T,H)_{3D} = (TH)^{2/3} F_M\left(\frac{T - T_c(H)}{(TH)^{2/3}}\right)$$
(15)

and

$$\Delta \sigma_{ab}(T,H)_{3D} = \left(\frac{T^2}{H}\right)^{1/3} F_{\sigma}\left(\frac{T - T_c(H)}{(TH)^{2/3}}\right),$$
(16)

where F_M and F_{σ} are scaling functions. [135] In applying Eqs. 15 and (16) to the experimental data, $T_c(H)$ was determined from the GL relation

$$T_c(H) = T_c \left[1 - \frac{H}{\phi_0 / 2\pi\mu_0 \xi_{ab}^2(0)} \right],$$
(17)

by using the T_c and $\xi_{ab}(0)$ values resulting from the analysis in the Gaussian region. The resulting scalings are shown in Figs. 9(a) and 9(b), where the corresponding unscaled

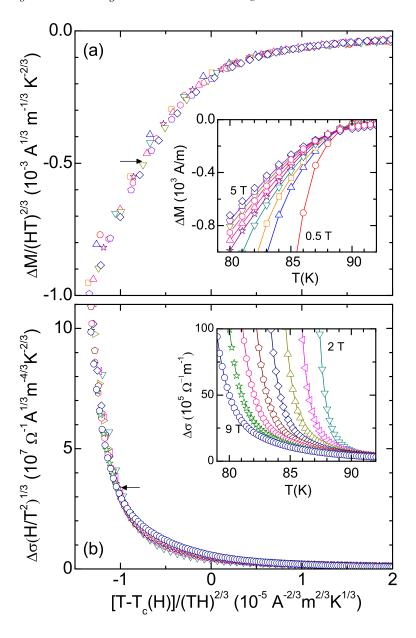


Figure 9. (a)-(b) 3D-LLL scaling of the magnetization (for magnetic fields between 0.5 T and 5 T in steps of 0.5 T) and of the fluctuation conductivity (for magnetic fields between 2 T and 9 T in steps of 1 T) for temperatures around $T_c(H)$. The scaling variables were evaluated by using the superconducting parameters resulting from the analysis in the Gaussian region. The arrows indicate the limit of applicability of the scalings. Insets: Temperature dependence of the raw fluctuation magnetization and conductivity.

 $\Delta M(T, H)$ and $\Delta \sigma_{ab}(T, H)$ data are also presented in the insets. As it may be seen, the scaling is excellent for both observables down to $(T - T_c(H))/(TH)^{2/3} \sim -10^{-5}$ $A^{-2/3}m^{2/3}K^{1/3}$ (indicated by an arrow), in agreement with previous works. [28–32, 134] The present results nicely extend the applicability of the GL-LLL approaches to fields as large as 9 T, and represent a stringent consistency check of the analysis in the Gaussian region. It is also worth noticing the existence of self-consistent calculations of ΔM and $\Delta \sigma$ in layered superconductors based on the GL-LD model, [101, 136, 137] that agree with the experimental data near $T_c(H)$. [101, 137]

4.4. Phase diagram for the superconducting fluctuations scenario

A schematic H - T phase diagram of the GL scenario showing the different regions for the superconducting fluctuations is presented in Fig. 10. The regions covered by our measurements of the rounding effects on the electrical conductivity and magnetization (shaded area) is presented in Fig. 10(a). In Figs. 10(b) and 10(c) the color scale represents the fluctuation-induced conductivity. In Fig. 10(b), the diamonds show the experimental onset temperature for each field and the solid line near them is the estimate $\xi_{ab}(T_{\text{onset}}, H) = \xi_{T=0\text{K}}$ (that for the low fields in this figure corresponds to $T_{\text{onset}} \approx$ $1.7T_c$). To better appreciate the critical region, Fig. 10(c) shows a detail centered on $T_c(H)$. In this figure, squares and circles represent the lower limit of applicability of the GL-LLL scalings of $\Delta M(T, H)$ and, respectively, $\Delta \sigma_{ab}(T, H)$. The critical region boundary (dashed line) was evaluated by fitting to these data the behavior predicted by the so-called H-dependent Ginzburg criterion for 3D superconductors, [138]

$$\frac{|T - T_c(H)|}{T_c} \propto \left(\frac{H}{H_{c2}(0)}\right)^{2/3}.$$
(18)

Within the Gaussian region the dotted line represents the condition $h \approx 0.2\varepsilon$, roughly separating the Prange regime from the low-*H* Schmidt regime. For completeness, we also indicate the experimental irreversibility line (triangles) obtained from the temperatures at which $\rho_{ab}(T)_H = 0$ [see Fig. 2(b)].

It is worth noting that direct application of Eq. (18) leads to a null width of the critical region in the limit $H \to 0$. This arises from the failure at low fields of the LLL approximation used by Eq. (18). At H = 0, the width of the full-critical region (where the mean-field-like approaches are no longer applicable and the superconducting fluctuations are described instead in terms of the XY model) may be approximated by the well-known Ginzburg criterion originally calculated for 3D superconductors by Levanyuk [139] and Ginzburg [140] (for an extension to layered superconductors, see Ref. [141]). The precise field-dependence of the critical region at low fields, and how it merges with the low-field full-critical region, is still unknown. Other still open issues concerning the full-critical region at zero field include the behavior of the fluctuation conductivity and magnetization: As already mentioned, the uncertainties in the determination of T_c (and also the large effect of even a small T_c distribution due to inhomogeneities, unavoidable in real samples) difficult determining the bare critical exponents in the very close vicinity of $T_c(H=0)$. In moderately anisotropic superconductors such as OPT Y-123, the 3D XY model is expected to provide a first approximation to the fluctuations in the full-critical region. But it could also be expected that the layered structure may induce extra fluctuation contributions arising from vortex-antivortex effects akin to those first proposed by Berezinskii [142] and by

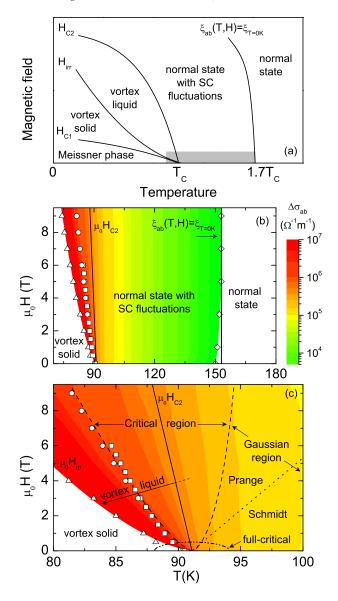


Figure 10. (a) Schematic H - T phase diagram of the GL scenario with superconducting fluctuations showing the regions covered by the measurements summarized in this paper (shaded area). The color scale in (b) represents the fluctuation-induced conductivity, and the diamonds show the onset temperature for each field (the solid line over them is $T_{\text{onset}} \approx 1.7T_c$). A detail around T_c is presented in (c). Circles and squares are the limit of applicability of the GL-LLL scalings of $\Delta \sigma_{ab}$ and, respectively, ΔM . The dashed line is a fit to the *H*-dependent Ginzburg criterion, Eq. 18. The solid line is the upper critical field given by Eq. 17. The dotted line in the Gaussian region corresponds to $h \approx 0.2\varepsilon$, and roughly separates the Prange regime and the low-*H* region (Schmidt regime). The irreversibility line (triangles) was obtained from the temperatures at which $\rho_{ab}(T)_H = 0$. Closer to T_c and in the zero field limit is the so-called full-critical region, indicated by the dashed-dotted line.

Kosterlitz and Thouless [143] for 2D superfluids (for a theoretical discussion of the effect in layered superconductors see, *e.g.*, Refs. [81, 144, 145], and for a measurement in the much more anisotropic $La_{2-x}Sr_xCuO_4$ see Ref. [146]). For OPT Y-123, partial evidences of 3D XY exponents in the zero-field fluctuation conductivity for $\varepsilon < 0.02$ have been in fact early reported in, *e.g.*, Ref. [12], while some indications of a behaviour of the Berezinskii-Kosterlitz-Thouless type were suggested by measurements in, *e.g.*, Ref. [147]. Further work will be clearly needed to fully understand these aspects.

5. On the application to the rounding effects measured in the OPT Y-123 of the scenarios associated with the presence of charge density waves and with the pseudogap.

As already noted in the Introduction, different unconventional (non-Ginzburg-Landau like) scenarios have been proposed for the rounding effects measured above T_c in cuprate superconductors, the most popular being those based on the possible existence of a region of phase disordering up to the temperature where a pseudogap opens. [44,46–65,67–91] Unfortunately, to the best of our knowledge, up to now the theoretical approaches to account for these rounding effects in terms of non-GL scenarios are still not well settled. Nevertheless, for completeness in this Section we will briefly present some comments on the role that could play on these effects the possible presence of charge density waves (CDW) and also the pseudogap opening. In this last case, we have already commented, in particular in Refs. [69,71–73], various aspects of their confrontation with the Gaussian-Ginzburg-Landau (GGL) scenarios for the conventional, thermodynamiclike, superconducting fluctuations. Let us stress already that our comments here will mainly address the application of these scenarios to the rounding effects around T_c in OPT Y-123 and, therefore, our conclusions will not exclude the relevance of these unconventional effects in overdoped and underdoped HTSC. In fact, the entanglement between superconducting fluctuations and pseudogap effects could arise in many of the rounding behaviors measured above T_c in underdoped HTSC, enhancing the interest of our present results when using the resistivity roundings to locate T^* in these compounds.

5.1. On the presence of charge density waves

In what concerns the CDW, as shown, e.g., in Ref. [148], their coexistence and mutual interaction with the superconducting order may be described in terms of two simultaneous order parameters, namely, the homogeneous superconducting order parameter associated with the superconducting gap and the periodic order parameter characteristic of the CDW-state. However, for the CDW to have a significant influence on the SC-state, several conditions are required. First of all, if the wave vector of the CDW differs significantly from $2k_F$, their influence on the stability of the Cooper pairs pairing becomes negligible. [148] Once this constrain is fulfilled, the possible effects of the CDW on the superconducting phase can be described by means of a modified Ginzburg-Landau functional that just differs from the conventional one by the presence of a coupling term between both order parameters. A rough estimate of the influence of the CDW on the superconductivity can be done through the first order correction of a perturbative treatment of such coupling term. For $H \perp ab$ this results in a renormalization of the reduced temperature given by [149]

$$\varepsilon \to \varepsilon + K \exp\left[-\frac{Q^2 \xi_{ab}^2(0)}{4h}\right].$$
 (19)

Here K is a coupling constant expected to be of the order of magnitude of T_c/T_{CDW} , and Q is the wavevector of the CDW. For OPT Y-123 $Q \approx 0.3$ (r.l.u.) $\approx 5 \text{ nm}^{-1}$, [104] and $\xi_{ab}(0) \approx 1 \text{ nm}$. Subsequently, the exponential in the above equation is negligible even for the highest reduced magnetic field used in our experiments ($h \approx 0.15$). This suggests the absence of appreciable effects of the CDW on the rounding observed in the range of temperatures and magnetic fields accessible in our experiments (see also the comments in the introduction of Section 4).

5.2. On the presence of a pseudogap

In what concerns the influence of the possible opening of a pseudogap on the measured rounding effects above T_c , the most popular scenarios are those based on the existence of a region of phase disordering up to T^* , the temperature where a pseudogap opens. [44, 46–65, 67–91] These proposals are still at present a debated issue and, as noted before, in Refs. [69, 71–73] we have commented in some detail various aspects of their confrontation with the GGL scenarios. These previous comments include the role that could play in some measurements the presence of chemical inhomogeneities (see also, Ref. [70]). So, to complement these analyses, we will focus here on two particular but interesting points: i) First, the seemingly inaccessibility of the upper critical field line, $H_{c2}(T)$, that is in contrast with the case of conventional low- T_c superconductors. In a Reply (see the second paper in Ref. [47]) to one of our Comments, [72] this behavior has been presented as a crucial new support of the phase fluctuation scenario (see also Ref. [86]). ii) Secondly, the implications of our present results indicating that superconducting fluctuations in OPT Y-123 are conventional, GL-type, and that fluctuating superconducting pairs do not exist above $\sim 2T_c$ at OPT doping.

The first point noted above was then the absence in the cuprates, in particular in OPT Y-123, of the characteristic changes in slope in the magnetization versus temperature curves that may be observed in low- T_c superconductors when approaching the superconducting transition. In Ref. [47], these changes were claimed to be an universal fingerprint of the conventional (Ginzburg-Landau like) superconducting transitions at the $H_{c2}(T)$ line. However, the differences between high- T_c cuprates and low- T_c metallic superconductors may be easily attributed to the important differences between their superconducting parameter values, differences which, as is well known, lead already to a much important amplitudes of the own conventional, thermodynamic like, superconducting fluctuations (fluctuations of both the phase and the amplitude of the superconducting order parameter). A direct consequence is that the critical region around the $H_{c2}(T)$ line (where the GGL approximation is no longer valid) is much wider in high- T_c cuprates. In fact, these differences were earlier accounted for in Ref. [6] as a consequence of the differences between the superconducting parameter values: By using a self-consistent Hartree approximation to treat the quartic term in the Lawrence-Doniach free energy functional, these authors showed that, in contrast with the low- T_c superconductors, in the cuprate superconductors the transport and thermodynamic observables must interpolate smoothly through the $H_{c2}(T)$ line (see also Ref. [101]).

We comment now on the second point indicated above, the implications of our results on the much debated issue of the so-called pseudogap line of the temperaturedoping phase diagram of HTS. First of all, we have to note that various criteria have been suggested for the determination of the pseudogap temperature T^* , leading to significantly different results for OPT doping. In particular, some authors (see, e.g., Refs. [52, 102, 103, 105] and references therein) suggest that the pseudogap temperature would lie well below T_c in OPT Y-123, while other authors (see, e.g., Refs. [1,2,47,60,66,86,150]) locate T^* in OPT Y-123 well above T_c (near $1.7T_{c,OPT}$, i.e., close to our T_{onset}).

Evidently, the first scenario ($T^* < T_c$ for OPT doping) is straightforwardly compatible with our present results, as the pseudogap physics at that doping level would not be related to, or entangled with, superconducting fluctuations. This localization in OPT Y-123 of T^* inside the superconducting dome would suggest a pseudogap not directly related to the superconducting phase, with the corresponding implications for the pairing mechanisms in cuprates. [1,2,44–66] For instance, in Ref. [102], that finds $T^* < T_c$ for OPT doping by using high-resolution resonant ultrasound spectroscopy, it is proposed that such result would confirm a quantum-critical origin for both the strange metallic behavior observed above the pseudogap line in the normal state and the superconducting pairing mechanism.

Concerning the second scenario $(T^* > T_c \text{ for OPT doping})$, our present results provide an interesting thermodynamic constraint for the corresponding explanations of the pseudogap. In particular, our results (like, importantly, the constant ratio $-\Delta\chi/T\Delta\sigma_{ab}$, the accordance of T_{onset} with the value $1.7T_c$, or the excellent agreement of $\Delta\sigma(\varepsilon)$, $\Delta\tilde{\sigma}(\varepsilon, H)$, $\Delta\chi(\varepsilon)$ and $\Delta M(\varepsilon, H)$ with the quantitative predictions of the GGL and GL-LLL equations) provide compelling evidence that, in OPT Y-123, the roundings above the transition are already accounted for by fluctuations conventional for both the phase and the amplitude of the superconducting order parameter. This strongly suggests that any uncoventional fluctuation scenario for underdoped cuprates should evolve as doping approaches the OPT level, in particular recovering a conventional GGL fluctuation behaviour at OPT doping. Fluctuation-pseudogap theories should be, therefore, worked out to introduce this new constraint. In fact, this has been done in part in works such as Refs. [151–153] that include variations of strong phase fluctuations theories for the pseudogap that have the capability to recover GGL-type fluctuations in the OPT doping limit.

Let us also briefly dicuss on an additional difficulty affecting the conclusions of

some authors that define the pseudogap temperature as the temperature onset for the resistivity rounding above T_c (see, e.g., Ref. [66] and references therein). As is well known, the application of such a criterion is a hazardous task when the in plane resistivity rounding onset manifests, as it is the case of the OPT Y-123, between T_c and $2T_c$, because of the unavoidable presence of appreciable superconducting fluctuation effects in this temperature region. [3–25] In fact, under this criterion, T^* in OPT Y-123 will coincide also with the temperature onset of the rounding effects above T_c in other observables, including the magnetization and the Nernst coefficient. An illustrative example for this last observable may be seen in Fig. 2 of Ref. [66]. By comparing the interesting and precise experimental results presented there with those summarized in Fig. 3 of our present paper, one may see that the proposed T^* also agrees with the temperature onset of the rounding effects in the measured magnetization above T_c . In fact, as the excellent measurements summarized in Ref. [66] were performed in detwinned crystals, it could be useful to note here that the rounding behavior observed in earlier resistivity measurements, performed also in a detwinned OPT Y-123 crystal, were explained at a quantitative level in terms of the GGL approach for conventional superconducting fluctuations. [12] By introducing a total energy cutoff, in our present paper we have extended such an agreement up to the own temperature onset of the measured roundings.

Let us further stress that the comments on the T^* location presented above just concerns the OPT Y-123 superconductor. What origin could have these discrepancies? Contrarily to the entangled difficulties that, as we have briefly commented in the Introduction of our present paper, may arise when analyzing the rounding effects on the in-plane resistivity above T_c in overdoped or underdoped compounds and also in other observables, in this case the answer seems quite direct: The main argument proposed in Ref. [66] (and also by other authors; see, e.g., Ref. [50] and our comments therein) to discard the conventional superconducting fluctuations as the physical origin of the rounding effects they measure above T_c , in particular in the resistivity, is based on the questionable hypothesis that these conventional fluctuations may be quenched by relatively low reduced magnetic fields, $h = H/H_{c2}(0)$.^{††} However, such a criterion is questionable because the field amplitudes used in these measurements are not important enough as to quench the conventional superconducting fluctuations above T_c . For instance, in the case of the OPT Y-123 even the highest field amplitudes used correspond to reduced fields well below 0.1 which, as one may easily check by using any version of the GGL approach, [3] is too small to efficiently diminish the Gaussian fluctuations of the superconducting order parameter. In fact, one could arrive to this conclusion by just taking a look to direct experimental results obtained under much larger reduced

 $[\]dagger$ An illustrative example may be seen in Ref. [66], where such an hypothesis was explicitly used to separate between two different contributions to the negative Nernst coefficient measured above T_c : One contribution, only observable just near T_c and "strongly field-dependent", which these authors attribute to superconducting fluctuations; and a second contribution, magnetic field-independent, which extends up to the onset of the negative Nernst effect and attributed to quasiparticles in the pseudogap phase.

fields in low- T_c and high- T_c superconductors (see our comment to Ref. [50] and the corresponding references we suggest therein).

5.3. On the seeming discrepancies with the thermomagnetic effects around T_c

As the onset of the negative Nernst coefficient measured above T_c in cuprate superconductors was related to a pseudogap by different research groups (see, e.g., Ref. [66]), and taking also into account the importance, stressed above, of the precise localization of T^* in the OPT Y-123 superconductor, it could also be useful to briefly comment here on this aspect. Note first that the own nature of this anomalous Nernst effect is still at present a debated issue. [1, 55, 80, 100, 153] In fact, the discrepancies manifest already in the procedures proposed to separate the superconducting effects from the normal state (background) behavior: Well above T_c , some authors attribute the decrease of the Nernst coefficient, often observed in different cuprate superconductors, to the normal state behavior. Then, the superconducting effects are extracted by using a baseline background that eliminates that decrease. This procedure was used by different authors, [150, 154] and it is illustrated, for instance, in Fig. 3 of the early paper of Xu and coworkers. [150] In contrast, other authors obtain the background of the Nernst coefficient by extrapolating up to T_c its normal state behavior at high reduced temperatures. Such a procedure may be appreciated in Fig. 1 of the first paper of Ref. [66], where the corresponding Nernst effect was attributed to quasiparticles in the pseudogap region.

The discrepancies and shortcomings when analyzing the thermomagnetic effects above T_c in cuprate superconductors are to some extent similar to those already encountered, many years ago, in the case of the low- T_c superconductors (see, e.g., Refs. [155–158]): There was a large consensus in attributing the origin of the thermomagnetic effects observed below T_c to the movement of magnetic vortices and to its corresponding entropy flux. This consensus extends also to a similar origin of these effects, also below T_c , in the cuprate superconductors, as already stressed when analyzing earlier measurements in the cuprates (see, e.g., Refs. [47, 159], and references therein). In contrast, also in low- T_c superconductors there was not consensus on the origin of the thermomagnetic effects observed above T_c , the mechanisms proposed being as different as surface superconductivity, conventional superconducting fluctuations or normal state effects. [155–158] These discrepancies remain until now, but they do not have prevented a large consensus when attributing to conventional superconducting fluctuations the measured resistivity and magnetization rounding effects. [3] A particularly illustrative example of this situation is provided by the results obtained in Pb-In alloys: Early detailed measurements of the Ettingshausen effect show an appreciable signal up to $1.25H_{c2}(0)$, whose origin is not yet well settled [158]. In contrast, the rounding effects on the magnetization measured in these alloys extend only up $1.1H_{c2}(0)$, this last result being in excellent agreement with the GGL approach under a total energy cutoff for the conventional superconducting fluctuations. [112, 160]

The rounding effects on the electrical conductivity and on the magnetization have been measured on both sides of the critical transition temperature, T_c , in a high-quality single-crystal and in a thin film of the prototypical optimally-doped $YBa_2Cu_3O_{7-\delta}$ high- T_c superconductor, including the high reduced-temperature region above T_c and the low and moderate magnetic field regimes. An aspect particularly remarkable of our present measurements is that the high chemical and structural quality of our samples has considerably reduced the ambiguities associated with the corresponding T_c -inhomogeneities. In addition, the comparison between both observables provides an useful consistency check. The direct experimental information, model and background independent, provided by our measurements includes the temperature location of the rounding onset above T_c , that is found to be $T_{\text{onset}}/T_c = 1.7 \pm 0.2$ for all the studied observables. When analyzing in the fourth part of our paper these measurements in terms of the GL scenario with superconducting fluctuations, the comparisons between the roundings of the resistivity and of the magnetization in the zero field limit provide an experimental demonstration of the absence of indirect fluctuation effects on the paraconductivity (in particular, Maki-Thomson or DOS effects), and of nonlocal electrodynamic effects on the precursor diamagnetism, even in the high reducedtemperature region.

The analyses of the high quality experimental data summarized here in terms of the GL scenario include the extended (with a total-energy cutoff) Gaussian-Ginzburg-Landau (GGL) approach for multilayered superconductors above T_c and, consistently, the GL-lowest-Landau-level (GL-LLL) scaling for 3D superconductors in the critical region around $T_c(H)$. Our results confirm at a quantitative level the adequacy of these phenomenological descriptions, and they strongly suggest that the possible presence of other, unconventional, mechanisms do not appreciably affect the rounding of the different observables above T_c in OPT Y-123. These analyses contribute to clarify two central aspects, still open and debated until now, of the GGL scenario: They support at a quantitative level that the effective interlayer distance in this multilayered superconductor may be approximated as one half of the crystallographic periodicity length, as proposed in Ref. [7] by studying at a theoretical level the GGL approach for multilayered superconductors; and they show the adequacy of the so-called total energy cutoff, that takes into account the Heisenberg quantum localization energy associated with the shrinkage of the superconducting wave function when the temperature increases well above T_c . This total-energy cutoff not only accounts for the observed rounding onset temperatures but also explains at a quantitative level the behavior of these roundings below their onsets, in the so-called high reduced-temperature region for the superconducting fluctuations.

Complementarily, the comparisons between our present experimental results and the GL approach provide precise information on the parameters arising in that scenario, including the in-plane and perpendicular superconducting coherence length amplitudes, or the relative (to the BCS prediction) relaxation time of the fluctuating superconducting pairs, $\tau_{\rm rel}$. Our present results also further confirm that both $T_{\rm onset}/T_c$ and $\tau_{\rm rel}$ arising in this extended GGL scenario take values similar to those that have been measured in conventional low- T_c superconductors, [112] which in turn are similar to those that may be estimated from the conventional BCS approach.

Finally, we have also briefly commented on some existing proposals to explain these rounding effects in terms of two unconventional (non-GL) scenarios: the charge density waves and the presence of a pseudogap. We conclude that, in the case of OPT Y-123, at present the experiments do not unambiguously support that these effects are the origin of the rounding above T_c . On the contrary, the results summarized in our present paper, in particular in the high reduced-temperature region, support that the measured roundings are originated by the presence of conventional fluctuations of the superconducting order parameter, well described by the Gaussian-Ginzburg-Landau approaches. As we have stressed above, these conclusions directly concern some of the proposals for the pairing mechanisms in cuprates. Moreover, the interest of our present results, in particular the extensions of the theoretical GGL scenario to high reduced temperatures, is also enhanced by their usefulness in future analyses at a quantitative level of the rounding effects around T_c in underdoped and overdoped samples. However, as also stressed above, the unavoidable presence of chemical inhomogeneities [37, 67, 73], that lead to important inhomogeneities of T_c , and also the possible entanglement with the effects associated with the opening of a pseudogap well above the measured T_c , will add further difficulties when performing these analyses. In turn, these last conclusions further enhance the relevance of the prototypical OPT Y-123 to probe the phenomenological descriptions of the superconducting transition in cuprates.

7. Acknowledgments

This work was supported by project FIS2016-79109-P (AEI/FEDER, UE), and the Xunta de Galicia (projects GPC2014/038 and AGRUP 2015/11). JCV acknowledges financial support from the Spanish Ministry of Education (grant FPU14/00838). We acknowledge S. Blanco-Canosa for useful conversations about CDW in OPT Y-123.

Appendix A. Extension to high reduced-temperatures of the GGL approach for the fluctuation conductivity and the precursor diamagnetism in 2D and layered superconductors

Appendix A.1. Fluctuation conductivity

Recently [161] the fluctuation-induced conductivity and magnetoconductivity have been calculated in the finite magnetic field regime in 3D superconductors by combining the standard GL expression for the thermal-averaged current density of the superconducting condensate with the generalized Langevin equation of the order parameter, taking into account a total-energy cutoff to include the short-wavelength effects expected to be important when $\varepsilon \gtrsim 0.1$. [161] This procedure is similar to the one earlier proposed by A. Schmid in his pioneering calculations in the zero field limit and without cutoff. [122] Here, we briefly summarize a similar extension of these calculations to the 2D and the layered scenarios.

We first consider the 2D case, *i.e.*, a superconductor with thickness d in the perpendicular (or z-) direction much smaller than the superconducting coherence length amplitude in that direction [*i.e.*, $d \ll \xi_c(0)$]. Under this condition the spectrum of the fluctuations appearing in the formalism of Ref. [161] becomes frustrated along the z-direction (with the corresponding component of the fluctuations wavevector, k_z , bound between $-\pi/d$ and π/d and verifying $\xi_c(0)k_z \ll 1$). When applied to Eqs. (B.17) and (B.18) of Ref. [161], this leads to

$$\Delta\sigma_{2D}(\varepsilon,h,\varepsilon^c) = \frac{e^2}{32\hbar d} \frac{1}{h} \left[\psi^1 \left(\frac{\varepsilon+h}{2h} \right) - \psi^1 \left(\frac{\varepsilon^c+h}{2h} \right) \right]$$
(A.1)

for the fluctuation-induced conductivity in the finite magnetic field regime with a totalenergy cutoff, and to

$$\Delta\sigma_{2D}(\varepsilon,h) = \frac{e^2}{32\hbar d} \frac{1}{h} \psi^{(1)}\left(\frac{\varepsilon+h}{2h}\right) \tag{A.2}$$

in absence of cutoff.

In the zero field limit (*i.e.* for $h \ll \varepsilon, \varepsilon^c$), from Eq. A.1 it results that the paraconductivity with a total-energy cutoff in a 2D superconductor is

$$\Delta\sigma_{2D}(\varepsilon,\varepsilon^c) = \frac{e^2}{16\hbar d} \left(\frac{1}{\varepsilon} - \frac{1}{\varepsilon^c}\right) , \qquad (A.3)$$

that in absence of cutoff leads to the well-known Aslamazov-Larkin (AL) expression for $\Delta \sigma$ in a 2D superconductor [162]

$$\Delta \sigma_{2D}(\varepsilon) = \frac{e^2}{16\hbar d\varepsilon} . \tag{A.4}$$

Let us note here that, as done in the classical paper by Hikami and Larkin [114] for the low- ε , no-cutoff case, we could expand Eqs. A.1 and (A.2) in powers of h up to quadratic order. Our Eq. A.2 would then produce for $\Delta \tilde{\sigma}$ an extra prefactor 2/3 with respect to the result in Ref. [114], which origin may be traced back to a different use of the Langevin equation for the order parameter in both calculations. (This prefactor difference exist also in the layered case, presented later in this Appendix). It does not seem feasible in practice to determine what use of the Langevin equation produces better accordance with experiments at low fields, given that the prefactor may be compensated with a change of only ~ 10% in the value of $\xi_{ab}(0)$ [because $h \propto \xi_{ab}^2(0)$] and this is below the uncertainty in any determination of the experimental value of $\xi_{ab}(0)$. However, direct introduction of the cutoff in the formalism of Ref. [114] leads to some unphysical inconsistencies in the resulting equations; we favor, therefore, our present formalism when analyzing the data including the $\varepsilon \gtrsim 0.1$ region.

We now summarize here the extension of these results to layered superconductors. [163] We shall consider here only layered superconductors with a single interlayer distance, s. For that, we first adapt Eq. (B.18) of Ref. [161] (giving the fluctuationinduced conductivity in 3D as a sum over the contributions of different Landau levels) to the layered case by introducing the appropriate out-of-plane spectrum of the fluctuations [114] (*i.e.*, substituting $\omega_{k_z}^{3D} = \xi_c^2(0)k_z^2$ by $\omega_{k_z}^{\text{LD}} = B_{LD}[1 - \cos(k_z s)]/2)$ and taking into account the structural cutoff in the z-direction through $|k_z| \leq \pi/s$. This leads to

$$\Delta \sigma_{LD} = \frac{e^2 h}{16\pi\hbar} \int_{-\pi/s}^{\pi/s} \mathrm{d}k_z \sum_n [\varepsilon + h(2n+1) + \omega_{k_z}^{LD}]^{-2}, \tag{A.5}$$

where the sum over Landau-levels is to be performed up to $n_{max} = (\varepsilon^c - \varepsilon)/(2h) - 1.$ [†] Then, we obtain

$$\Delta\sigma_{LD}(\varepsilon,h,\varepsilon^c) = \frac{e^2}{64\pi\hbar h} \int_{-\pi/s}^{\pi/s} \mathrm{d}k_z \left[\psi^1\left(\frac{\varepsilon+h+\omega_{k_z}^{LD}}{2h}\right) - \psi^1\left(\frac{\varepsilon^c+h+\omega_{k_z}^{LD}}{2h}\right)\right] \quad (A.6)$$

for the fluctuation-induced conductivity in layered superconductors under an applied magnetic field with a total-energy cutoff. The paraconductivity in the same scenario corresponds to the limit $h \ll \varepsilon, \varepsilon^c$ of the above expression, given by

$$\Delta \sigma_{LD}(\varepsilon, \varepsilon^c) = \frac{e^2}{16\hbar s} \left[\frac{1}{\varepsilon} \left(1 + \frac{B_{LD}}{\varepsilon} \right)^{-1/2} - \frac{1}{\varepsilon^c} \left(1 + \frac{B_{LD}}{\varepsilon^c} \right)^{-1/2} \right].$$
(A.7)

In 2D and 3D superconductors, in the long-wavelength regime (*i.e.*, for $h, \varepsilon \ll \varepsilon^c$) Eqs. A.6 and (A.7) become cutoff independent and they reduce to

$$\Delta \sigma_{LD}(\varepsilon, h) = \frac{e^2}{64\pi\hbar} \frac{1}{h} \int_{-\pi/s}^{\pi/s} \mathrm{d}k_z \psi^1\left(\frac{\varepsilon + h + \omega_{k_z}^{LD}}{2h}\right),\tag{A.8}$$

and, respectively,

$$\Delta \sigma_{LD}(\varepsilon) = \frac{e^2}{16\hbar s} \frac{1}{\varepsilon} \left(1 + \frac{B_{LD}}{\varepsilon} \right)^{-1/2} . \tag{A.9}$$

This last being the well-known AL-like expression for the paraconductivity in the LD-scenario. [131]

As already commented in detail for the 3D case in Ref. [161], the high- ε behaviour of the zero-field paraconductivity produced by our present formalism is slightly different from our previous results for $\Delta \sigma_{ab}(\varepsilon, \varepsilon^c)$ in Ref. [38]. These small differences are only quantitative, not qualitative: In both cases it is predicted a rapid falloff of the fluctuation-induced effects above $\varepsilon \simeq 0.1$, and a vanishing of these fluctuations at $\varepsilon = \varepsilon^c$. In fact, in our present analysis these differences could be absorbed by a small change in the ε^c value.

† Previous calculations of different fluctuation-induced observables under a total energy cutoff in layered superconductors were obtained from the corresponding 2D results by applying the substitution $\varepsilon \to \varepsilon + \omega_{k_z}^{LD}$ even to the maximum Landau level index, that leads to $n_{max} = \frac{\varepsilon^c - \varepsilon - \omega_{k_z}}{2h} - 1$. [38–40] In the 3D limit $\omega_{k_z}^{LD} \to \omega_{k_z}^{3D}$ and the condition on n_{max} is somehow equivalent to cut the k-space considering only the fluctuating modes inside a sphere. However, to be consistent with our own 3D calculations of $\Delta\sigma(\varepsilon, h)$ and of other fluctuation-induced observables (see Ref. [161] and references therein), we have performed the total energy cutoff in the form of a finite cylinder, that leads to $n_{max} = \frac{\varepsilon^c - \varepsilon}{2h} - 1$. The difference between the two ways to apply the total energy cutoff in the LD-scenario lead to small quantitative differences that can be absorbed by a small change in the cutoff amplitude in materials where $B_{LD} \ll \varepsilon^c$, as it is the case of OPT Y-123.

Appendix A.2. Fluctuation-induced diamagnetism

Let us here summarize the ΔM expressions calculated as described in Ref. [39] but under the cutoff prescriptions described in the previous subsection. We obtain for layered and 2D superconductors respectively:

$$\Delta M_{LD}(\varepsilon, H) = \frac{-k_B T}{2\pi\phi_0} \int_{-\pi/s}^{\pi/s} \left[-\frac{\varepsilon^c + w_{k_z}^{\rm LD}}{2h} \psi\left(\frac{h + \varepsilon^c + w_{k_z}^{\rm LD}}{2h}\right) -\ln\Gamma\left(\frac{h + \varepsilon + w_{k_z}^{\rm LD}}{2h}\right) + \ln\Gamma\left(\frac{h + \varepsilon^c + w_{k_z}^{\rm LD}}{2h}\right) + \frac{\varepsilon + w_{k_z}^{\rm LD}}{2h} \psi\left(\frac{h + \varepsilon + w_{k_z}^{\rm LD}}{2h}\right) + \frac{\varepsilon^c - \varepsilon}{2h} \right] dk_z, \qquad (A.10)$$

and

$$\Delta M_{2D}(\varepsilon, H) = \frac{-k_B T}{\phi_0 s} \left[-\frac{\varepsilon^c}{2h} \psi \left(\frac{h + \varepsilon^c}{2h} \right) - \ln \Gamma \left(\frac{h + \varepsilon}{2h} \right) + \ln \Gamma \left(\frac{h + \varepsilon^c}{2h} \right) + \frac{\varepsilon}{2h} \psi \left(\frac{h + \varepsilon}{2h} \right) + \frac{\varepsilon^c - \varepsilon}{2h} \right].$$
(A.11)

By applying $h \ll \varepsilon, \varepsilon^c$ in the above equations, we obtain the Schmidt limit under a total-energy cutoff

$$\Delta M_{LD}(\varepsilon) = \frac{-k_B T}{6\phi_0 s} h \left[\frac{1}{\varepsilon} \left(1 + \frac{B_{LD}}{\varepsilon} \right)^{-1/2} - \frac{1}{\varepsilon^c} \left(1 + \frac{B_{LD}}{\varepsilon^c} \right)^{-1/2} \right], \quad (A.12)$$

and

$$\Delta M_{2D}(\varepsilon) = \frac{-k_B T}{6\phi_0 s} h\left(\frac{1}{\varepsilon} - \frac{1}{\varepsilon^c}\right). \tag{A.13}$$

In the limit $\varepsilon \ll \varepsilon^c$ these expressions recover the classical expressions for the Schmidt limit for layered and 2D superconductors respectively: [7, 8, 39, 130–133]

$$\Delta M_{LD}(\varepsilon) = -\frac{k_B T}{6\phi_0 s} \frac{h}{\varepsilon} \left(1 + \frac{B_{LD}}{\varepsilon}\right)^{-1/2},\tag{A.14}$$

and

$$\Delta M_{2D}(\varepsilon) = -\frac{k_B T}{6\phi_0 s} \frac{h}{\varepsilon}.$$
(A.15)

References

[1] See, *e.g.*,

Norman M R 2011 Science $\mathbf{332}$ 196

Barišić N et al. 2013 Nat. Phys. 9 761

Tafti F F, Laliberté F, Dion M, Gaudet J, Fournier P and Taillefer L 2014 *Phys. Rev. B* **90** 024519

Yu G, Xia D -D, Barišić N, He R -H, Kaneko N, Sasagawa T, Li Y, Zhao X, Shekhter A and Greven M, arXiv:1210.6942v1

See also Ref. [2] and references therein.

Basov D N and Chubukov A V 2011 Nat. Phys. 7 272
 Hashimoto M, Vishik I M, He R-H, Devereaux T P and Shen Z-X 2014 Nat. Phys. 10 483

- [3] For an introduction of the phenomenological Gaussian-Ginzburg-Landau (GGL) descriptions of the superconducting fluctuations see, e.g.,
 M. Tinkham, Introduction to Superconductivity, (McGraw-Hill, New York, 1996), Chaps. 8 and 9, and references therein.
 A.I. Larkin and A.A. Varlamov, Theory of Fluctuations in Superconductors, Clarendon Press, Oxford, (2005)
- [4] Maki K and Thompson R S 1989 Phys. Rev. B 39 2767
- [5] Klemm R A 1990 Phys. Rev. B 41 2073
 For earlier theoretical results on fluctuation effects in layered superconductors see R. A. Klemm, M. R. Beasley, and A. Luther, Phys. Rev. B 8, 5072 (1973) and R. A. Klemm, J. Low Temp. Phys. 16, 381 (1974).
- [6] Ullah S and Dorsey A T 1990 Phys. Rev. Lett. 65 2066
 Ullah S and Dorsey A T 1991 Phys. Rev. B 44 262
 Ikeda R, Ohmi T and Tsuneto T 1991 J. Phys. Soc. Jap. 60 1051
- [7] Ramallo M V, Torrón C, and Vidal F 1994 Physica C 230 97
 Ramallo M V, Pomar A, and Vidal F 1996 Phys. Rev. B 54 4341
 Ramallo M V and Vidal F 1999 Phys. Rev. B 59 4475
- [8] For a review of early experimental results on the superconducting fluctuations in OPT HTSC and of their description in terms of the GGL approach for multilayered superconductors, see F. Vidal and M.V. Ramallo, in *The Gap Symmetry and Fluctuations in High-T_c Superconductors*, edited by J. Bok *et al.* (Plenum, London, 1998), p. 443
- [9] Lee W C, Klemm R A, and Johnston D C 1989 Phys. Rev. Lett. 63 1012
 Lee W C and Johnston D C 1990 Phys. Rev. B 41 1904
- [10] Baraduc C, Buzdin A, Brison J-P and Puech L 1995 Physica C 248 138
- [11] Friedmann T A, Rice J P, Giapintzakis J, and Ginsberg D M 1989 Phys. Rev. B 39 4258
- [12] Pomar A, Díaz A, Ramallo M V, Torrón C, Veira J A, and Vidal F 1993 Physica C 218 257
- [13] For other early analyses of the in-plane paraconductivity in optimally-doped Y-123 in terms of the GGL approach, including some non-intrinsic aspects, as the influence of chemical and structural inhomogeneities, see, e.g.,

Freitas P P, Tsuei C C, and Plaskett T S 1987 Phys. Rev. B 36 833

- [14] Goldenfeld N et al. 1988 Solid State Commun. 65 465
- [15] Oh B, Char K, Kent A D, Naito M, Beasley M R, Geballe T H, Hammond R H, Kapitulnik A, Graybeal J M 1988 Phys. Rev. B 37 7861
- [16] Hagen S J, Wang Z Z, and Ong N P 1988 Phys. Rev. B 38 7137
- [17] Vidal F, Veira J A, Maza J, Miguélez F, Morán E and Alario M A 1988 Solid State Comm. 66 421
 - Vidal F et al. 1988 J. Phys. C 21 L599
- [18] Vidal F, Veira J A, Maza J, Ponte J, Amador J, Cascales J, Casais M T, Rasines I 1988 Physica C 156 165
- [19] Ausloos M and Laurent Ch1988 Phys. Rev. B 37 611
- [20] Veira J A and Vidal F 1989 *Physica* C **159** 468
- [21] Veira J A and Vidal F 1990 Phys. Rev. B 42 8748
- [22] Hopfengärtner R, Hensel B, Saemann-Ischenko G 1991 Phys. Rev. B 44 741
- [23] Gauzzi A and Pavuna D 1995 Phys. Rev. B 51 15420
- [24] Han S H, Eltsev Y, and Rapp O 1998 Phys. Rev. B 57 7510
- [25] Vidal F, Torrón C, Veira J A, Miguelez F, and Maza J 1991 J. Phys.: Condens. Matter 3 5219 Torrón C, Díaz A, Pomar A, Veira J A, and Vidal F 1994 Phys. Rev. B 49 13143
- [26] Yip S K 1990 Phys. Rev. B 41 2612
- [27] Béal-Monod M T and Maki K 1996 Europhys. Lett. 33 309
- [28] Welp U, Fleshler S, Kwok W K, Klemm R A, Vinokur V M, Downey J, Veal B, and Crabtree G W1991 Phys. Rev. Lett. 67 3180

- [29] Kim D H, Gray K E and Trochet M D 1992 Phys. Rev. B 45 10801
- [30] Jeandupeux O, Schilling A, Ott H R, and van Otterlo A 1996 Phys. Rev. B 53 12475
- [31] Wahl A, Hardy V, Warmont F, Maignan A, Delamare M P and Simon Ch 1997 Phys. Rev. B 55 3929
- [32] Pierson S W, Valls O T, Tešanović Z, and Lindemann M A 1998 Phys. Rev. B 57 8622
- [33] Veira J A, Maza J, and Vidal F 1988 Phys. Lett. A 131 310
- [34] Holm W, Eltsev Yu, and Rapp O 1995 Phys. Rev. B 51 11992
- [35] Kim J T, Goldenfeld N, Giapintzakis J and Ginsberg D M 1997 Phys. Rev. B 56 118
- [36] Carballeira C, Mosqueira J, Revcolevschi A and Vidal F 2000 Phys. Rev. Lett. 84 3157; 2003 Physica C 384 185
- [37] Currás S R, Ferro G, González M T, Ramallo M V, Ruibal M, Veira J A, Wagner P and Vidal F 2003 Phys. Rev. B 68 094501 and references therein.
- [38] Carballeira C, Currás S R, Viña J, Veira J A, Ramallo M V and Vidal F 2001 Phys. Rev. B 63 144515.

Viña J, Campá J A, Carballeira C, Currás S R, Maignan A, Ramallo M V, Rasines I, Veira J A, Wagner P and Vidal F 2002 *Phys. Rev.* B **65** 212509

- [39] Mosqueira J, Carballeira C, Ramallo M V, Torrón C, Veira J A and Vidal F 2001 Europhys. Lett. 53 632
- [40] Carballeira C, Ramallo M V and Vidal F 2001 J. Phys.: Condens. Matter 13 2573
- [41] Vidal F, Carballeira C, Currás S R, Mosqueira J, Ramallo M V, Veira J A and Viña J 2002 Europhys. Lett. 59 754 See also, Vidal F, Ramallo M V, Mosqueira J and Carballeira C 2003 J. Mod. Phys. B 17 3470 and Sect. 4.1 here. Note that the total-energy cutoff is inherent to the quantum character of the superconducting transition, and it will affect the superconducting fluctuations even in the presence of other possible but less fundamental cutoff mechanisms.
- [42] Ramallo M V 2004 Europhys. Lett. 65 249
- [43] Ramallo M V, Carballeira C, Viña J, Veira J A, Mishonov T, Pavuna D and Vidal F 1999 Europhys. Lett. 48 79 and references therein.
- [44] For earlier results see, Carretta P, Lascialfari A, Rigamonti A, Rosso A and Varlamov A 2000 Phys. Rev. B 61 12420
 Lascialfari A, Rigamonti A, Romano L, Tedesco P, Varlamov A and Embriaco D 2002 Phys. Rev. B 65 144523
- [45] Bernardi E, Lascialfari A, Rigamonti A, Romanò L, Scavini M and Oliva C 2010 Phys. Rev. B 81 064502

Lascialfari A, Rigamonti A and Romanò A, arXiv:1005.1139 (unpublished) See also the comments on these papers in Ref. [69].

- [46] Doria M M and Salem-Sugui S 2008 Phys. Rev. B 78 134527
- [47] Li L, Wang Y, Komiya S, Ono S, Ando Y, Gu G D and Ong N P 2010 Phys. Rev. B 81 054510 Li L, Wang Y and Ong N P 2013 Phys. Rev. B 87 056502 and references therein. See also the comments on these papers in Sec. 5 and in Ref. [72].
- [48] Ando Y and Segawa K 2002 Phys. Rev. Lett. 88 167005
- [49] Rullier-Albenque F, Alloul H and Rikken G 2011 Phys. Rev. B 84 014522, and references therein. Our comments to this paper (see Ref. [73] here) were answered in a Reply by Rullier-Albenque F, Alloul H and Rikken G 2012 Phys. Rev. B 85 106502 However, their arguments in this Reply are still questionable. For instance, contrarily to their claims it is the relative and not the absolute coupling between superconducting layers what controls the effective periodicity length in multilayered superconductors. [4, 5, 7] It is also erroneous to propose that the non observation of appreciable chemical inhomogeneity effects on T_c implies the absence of these effects on T_{onset} (see, e.g., Ref. [68] here).

[50] See, *e.g.*,

Grbić M S, Požek M, Paar D, Hinkov V, Raichle M, Haug D, Keimer B, Barišić N and Dulčić

A 2011 Phys. Rev. B 83 144508, and references therein.

To determine T_{onset} , in this paper it is assumed that the superconducting fluctuations are suppressed at all temperatures above T_c by an applied magnetic field of amplitude 16 T, which for the compound studied in their work correspond to reduced fields well below 0.1. This is in contradiction with the GGL approaches and with direct experimental results in different superconductors, see, e.g.,

Soto F, Carballeira C, Mosqueira J, Ramallo M V, Ruibal M, Veira J A and F. Vidal 2004 *Phys. Rev.* B **70** 060501

Leridon B, Vanacken J, Wambecq T and Moshchalkov V V 2007 Phys. Rev. B 76 012503

Rullier-Albenque F, Alloul H, Colson D and Forget A 2013 Journal of Physics: Conf. Series 449 012010

- [51] Tallon J L, Storey J G and Loram J W 2011 Phys. Rev. B 83, 092502
- [52] Dubroka A et al. 2011 Phys. Rev. Lett. 106 047006
 Alloul H et al. 2010 Europhys. Lett. 91 37005
- [53] Barišić, Chan M K, Li Y, Yu G, Zhao X, Dressel M, Smontara A and Greven M 2013 Proc. Natl. Acad. Sci. U.S.A. 110 12235
- [54] Uykur E, Tanaka K, Masui T, Miyasaka S and Tajima S 2014 Phys. Rev. Lett. 112 127003
- [55] That debate also remains open in other cuprate superconductors and also when analyzing the fluctuations through other observables. See, e.g., Pourret A, Aubin H, Lesueur J, Marrache-Kikuchi C A, Bergé L, Dumoulin L and Behnia K 2006 Nature Physics 2 683

Pourret A, Aubin H, Lesueur J, Marrache-Kikuchi C A, Bergé L, Dumoulin L and Behnia K 2007 *Phys. Rev.* B **76** 214504

Pourret A, Spathis P, Aubin H and Behnia K 2009 New J. Phys. 11 055071 See also Refs. [56–65,67].

- [56] Serbyn M N, Skvortsov M A, Varlamov A A and Galitski V 2009 Phys. Rev. Lett. 102 067001 Serbyn M N, Skvortsov M A, Varlamov A A and Galitski V 2011 Phys. Rev. Lett. 106 139702
- [57] Michaeli K and Finkel'stein A M 2009 Europhys. Lett. 86 27007
- [58] Okada Y, Kuzuya Y, Kawaguchi T and Ikuta H 2010 Phys. Rev. B 81 214520
- [59] Bilbro L S, Valdés Aguilar R, Logvenov G, Pelleg O, Božović I and Armitage N P 2011 Nat. Phys. 7 298
 Bilbro L S, Valdés Aguilar R, Logvenov G, Božovic I and Armitage N P 2011 Phys. Rev. B 84 100511(R)
 Bollinger A T, Dubuis G, Yoon J, Pavuna D, Misewich J and Božović I 2011 Nature 472 458
 Sato Y et al. 2017 Nat. Phys. 13, 1074
- [60] Rourke P M C et al. 2011 Nat. Phys. 7 455 The conclusions of this article are probably invalidated by the presence of appreciable inhomogeneity effects (see Ref. [71] here).
- [61] Sergeev A, Reizer M and Mitin V 2011, Phys. Rev. Lett. 106 139701
- [62] Nakamura D, Imai Y, Maeda A and Tsukada I 2012 J. Phys. Soc. Jpn. 8.1 044709
- [63] Drachuck G, Shay M, Bazalitsky G, Berger J and Keren A 2012 Phys. Rev. B 85 184518
- [64] Fanfarillo L, Benfatto L and Castellani C 2012 Phys. Rev. B 85 024507
- [65] Nakamura D, Isusi Y, Maeda A and Tsukada I 2012 J. Phys. Soc. Jap. 81 044709
- [66] Daou R et al. 2010 Nature 463 519
 - O. Cyr-Choinière et al. 2018 Phys. Rev. B 97 064502
- [67] Dancausa J D, Cotón N, Doval J M, Mosqueira J, Ramallo M V, Ramos-Álvarez A, Rey R I and Vidal F 2013 J. Supercond. Nov. Magn. 26 1115
- [68] For a review and early references on the effects of the T_c -inhomogeneities with long characteristic lengths (larger than the superconducting coherence length amplitude) on the measurements around the average T_c in cuprate superconductors, see Videl E *et al.* in Material Science, Fundamental properties and Future Electronic applications

Vidal F et al. in Material Science, Fundamental properties and Future Electronic applications

of High- T_c Superconductors, edited by Dreschler S L and Mishonov T (Kluver, Dordrech, 1999), p. 289 This review article is also available as e-print arXiv:con-mat/0510467 See also,

- Mosqueira J, Pomar A, Díaz A, Veira J A and Vidal F 1994 Physica C 225 34
- [69] Cabo L, Soto F, Ruibal M, Mosqueira J and Vidal F 2006 Phys. Rev. B 73 184520 Cabo L, Mosqueira J and Vidal F 2007 Phys. Rev. Lett. 98 119701
- [70] Mosqueira J, Cabo L and Vidal F 2009 Phys. Rev. B 80 214527
 Mosqueira J, Dancausa J D and Vidal F 2011 Phys. Rev. B 84 174518
- [71] Mosqueira J, Ramallo M V and Vidal F 2011 arXiv:1112.6104 (unpublished).
- [72] Rey R I, Ramos-Álvarez A, Mosqueira J, Ramallo M V and Vidal F 2013 Phys. Rev. B 87 056501
- [73] Ramallo M V, Carballeira C, Rey R I, Mosqueira J and Vidal F 2012 Phys. Rev. B 85 106501
- [74] For introductory accounts and some references see, e.g., Franz M 2007 Nat. Phys. 3 686
 See also Refs. [75, 76]
- [75] Levi B G 2007 Phys. Today 60 (12) 17
- [76] Hoffman J E 2010 Nat. Phys. 6 404
- [77] Curty P and Beck H 2003 Phys. Rev. Lett. 91 257002
 Sewer A and Beck H 2001 Phys. Rev. B 64 014510
- [78] Oganesyan V, Huse D A and Sondhi S L 2006 Phys. Rev. 73 094503
- [79] Salem-Sugui, Jr. S, Doria M M, Alvarenga A D, Vieira V N, Farinas P F and Sinnecker J P 2007 Phys. Rev. B 76 132502
- [80] Podolsky D, Raghu S and Vishwanath A 2007 Phys. Rev. Lett. 99 117004
 Raghu S, Podolsky D, Vishwanath A and Huse D A 2008 Phys. Rev. B 78 184520
- [81] Benfatto L, Castellani C and Giamarchi T 2007 Phys. Rev. Lett. 98 117008
- [82] Anderson P W 2008 Phys. Rev. Lett. 100 215301
- [83] Tešanović Z 2008 Nat. Phys. 4 408
- [84] Yuli O, Asulin I, Millo O, Orgad D, Iomin L and Koren G 2008 Phys. Rev. Lett. 101 057005
- [85] Martin I and Panagopoulos C 2010 Europhys. Lett. 91 67001
- [86] Kivelson S A and Fradkin E H 2010 Physics 3 15 Some of our comments in Refs. [69] and mainly [72] also apply to this article.
- [87] Tsvelik A M and Essler F H L 2010 Phys. Rev. Lett. 105 027002
- [88] Dubroka A et al. 2011 Phys. Rev. Lett. 106 047006
- [89] Sentef M, Werner P, Gull E and Kampf A P 2011 Phys. Rev. Lett. 107 126401
- [90] Sau J D and Tewari S 2011 Phys. Rev. Lett. 107 177006
- [91] Schneider T and Weyeneth S 2011 Phys. Rev. B 83 144527
- [92] Wilson K G and Kogut J 1974 Phys. Rep. 12 75
- [93] Leridon B, Défossez A, Dumont J, Lesueur J and Contour J P 2001 Phys. Rev. Lett. 87 197007 Caprara S, Grilli M, Leridon B and Lesueur J 2005 Phys. Rev. B 72 104509 See also,

Luo C W, Juang J Y, Lin J -Y, Wu K H, Uen T M and Gou Y S 2003 *Phys. Rev. Lett.* **90** 179703

Leridon B, Défossez A, Dumont J, Lesueur J and Contour J P 2003 Phys. Rev. Lett. **90** 179704 Leridon B, Monod P, Colson D and Forget A 2009 *Europhys. Lett.* **87**, 17011

Alloul H, Rullier-Albenque F, Vignolle B, Colson D and Forget A 2010 *Europhys. Lett.* **91**, 37005

- [94] Naqib S H, Cooper J R, Tallon J L, Islam R S and Chakalov R A 2005 Phys. Rev. B 71 054502
- [95] See Fig. 7.6 and the corresponding references in, Larkin A I and Varlamov A A, Theory of Fluctuations in Superconductors, Clarendon Press, Oxford, (2005)
 M.R. Cimberle, C. Forderhini, F. Ciannini, D. Marro, M. Putti, A. Siri, F. Foderici, and A.

M.R. Cimberle, C. Ferdeghini, E. Giannini, D. Marre, M. Putti, A. Siri, F. Federici, and A.

Varlamov, Phys. Rev. B 55, 14745 (1997).

- [96] Mori N 2009 Physica C 469 970, and references therein.
- [97] Glatz A, Varlamov A A and Vinokur V M 2011 Phys. Rev. B 84 104510
 Adachi K and Ikeda R 2016 Phys. Rev. B 93 134503
- [98] Wen J et al. 2012 Phys. Rev. B 85 134512 Stegen Z, Han S J, Wu J, Pramanik A K, Hücker M, Gu G, Li Q, Park J H, Boebinger G S and Tranquada J M 2013 Phys. Rev. B 87 064509
- [99] Kokanovic I, Hills D J, Sutherland M L, Liang R and Cooper J R 2013 Phys. Rev. B 88 060505
- [100] Chen Y J, Lin P J, Wu K H, Rosenstein B, Luo C W, Juang J Y and Lin J Y 2013 Supercond. Sci. Technol. 26 105029
- [101] Jiang X, Li D and Rosenstein B 2014 Phys. Rev. B 89 064507
- [102] Shekhter A, Ramshaw B J, Liang R, Hardy W N, Bonn D A, Balakirev F F, McDonald R D, Betts J B, Riggs S C and Migliori A 2013 Nature 498 75
- [103] Badoux S et al. 2016 Nature **531** 210
- [104] Blanco-Canosa S, Frano A, Schierle E, Porras J, Loew T, Minola M, Bluschke M, Weschke E, Keimer B and Le Tacon M 2014 Phys. Rev. B 90 054513
- [105] Wu T, Mayaffre H, Krämer S, Horvatić M, Berthier C, Hardy W N, Liang R, Bonn D A and Julien M-H 2015 Nat. Commun. 6 6438
- [106] For a review see, Timusk T and Stats B 1999 Rep. Prog. Phys. **62** 61 See also,

Ando Y, Komiya S, Segawa K, Ono S and Kurita Y 2004 Phys. Rev. Lett. 93 267001

- [107] Currás S R, Wagner P, Ruibal M, Viña J, Osorio M R, Gonzalez M T, Veira J A, Maza J and Vidal F 2001 Supercond. Sci. Technol. 14 748
- [108] Kim J-T and Ginsberg D M 1996 J. Low Temp. Phys. 103 576
- [109] Ito T, Takenaka K and Uchida S 1993 Phys. Rev. Lett. 70 3995
- [110] Wuyts B, Moshchalkov V V and Bruynseraede Y 1996 Phys. Rev. B 53 9418
- [111] Maza J and Vidal F 1991 Phys. Rev. B 43 10560
- [112] Soto F, Carballeira C, Mosqueira J, Ramallo M V, Ruibal M, Veira J A and Vidal F 2004 Phys. Rev. B 70 060501(R)
- [113] Gagnon R, Lupien C and Taillefer L 1994 Phys. Rev. B 50, 3458
- [114] Hikami S and Larkin A I 1988 Mod. Phys. Lett. 2 693
- [115] Aronov A G, Hikami S and Larkin A I 1989 Phys. Rev. Lett. 62 965
- [116] Pomar A, Ramallo M V, Maza J and Vidal F 1994 Physica C 225 287
- [117] Dorin V V, Klemm R A, Varlamov A A, Buzdin A I and Livanov D V 1993 Phys. Rev. B 48 12951
- [118] Ramallo M V, Pomar A and Vidal F 1996 Phys. Rev. B 54 4341
- [119] Ioffe L B, Larkin A I, Varlamov A A and Yu L 1993 Phys. Rev. B 47 8936
- [120] Axnäs J, Eltsev Y and Rapp Ö 1999 J. Low Temp. Phys. 117 1247
 Axnäs J, Lundquist B and Rapp Ö 2000 Phys. Rev. B 61 14844
 Björnängen T, Axnäs J, Eltsev Y, Rydh A and Rapp Ö 2001 Phys. Rev. B 63 224518
- [121] Schmidt H 1968 Z. Phys. 43 336
- [122] Schmid A 1968 Z. Phys. 215 210
 Schmid A 1969 Phys. Rev. 180 527
- [123] Gollub J P, Beasley M R, Newbower R S and Tinkham M 1969 Phys. Rev. Lett. 22 1288
- [124] Aslamazov L G and Varlamov A A 1980 J. Low Temp. Phys. 38 223
- [125] Patton B R, Ambegaokar V and Wilkins J W 1969 Solid State Commun. 7 1287 See also the comments in the note 19 of Ref. [126].
- [126] Mosqueira J, Ramallo M V, Currás S R, Torrón C and Vidal F 2002 Phys. Rev. B 65 174522
- [127] P.G. de Gennes, Superconductivity of Metals and Alloys (W.A. Benjamin, New York 1966, Sects. 1-4).

- [128] Salem-Sugui Jr. S, Alvarenga A D, Mosqueira J, Dancausa J D, Salazar Mejia C, Sinnecker E, Luo H and Wen H-H 2012 Supercond. Sci. Technol. 25 105004
- [129] Ling D C, Yong G, Chen J T and Wenger L E 1995 Phys. Rev. Lett. 75 2011
- [130] Schmid A 1966 Phys. Kondens. Mater. 5 302
- [131] W.E. Lawrence and S. Doniach, in Proceedings of Twelfth International Conference on Low-Temperature Physics, Kyoto, Japan, 1970, edited by E. Kanda (Keigatu, Tokyo, 1971), p.361.
- [132] Tsuzuki T 971 Phys. Lett. A **37** 159
- [133] Yamaji K 1972 Phys. Lett. A 38 43
- [134] Cabo L, Mosqueira J, Torrón C and Vidal F 2006 Physica C 437-438 38
- [135] It is worth noting that an explicit expression for F_M was obtained in Tešanović Z *et al.*, 1994 *Phys. Rev.* B **49** 4064
- [136] Puica I and Lang W 2003 Phys. Rev. B 68 212503
- [137] Wang R and Li D-P 2016 Chin. Phys. B 25 097401
- [138] Ikeda R, Ohmi T and Tsuneto T 1989 J. Phys. Soc. Jpn. 58 1377
 Ikeda R, Ohmi T and Tsuneto T 1990 J. Phys. Soc. Jpn. 59 1397
- [139] Levanyuk A P, Sov. Phys. JETP 1959 36 571
- [140] Ginzburg V L 1960 Sov. Phys. Solid State 2 1824
- [141] Ramallo M V and Vidal F 1997 Europhys. Lett. 39 177
- [142] Berezinskii V L 1971 Sov. Phys. JETP **32** 493
- [143] Kosterlitz J M and Thouless D J 1973 J. Phys. C: Solid State Phys. 6 1181
- [144] Chattopadhyay B and Shenoy S R 1994 Phys. Rev. Lett. 72 400
- [145] Buzdin A and Feinberg D 1990 J. Phys. (Paris) 51 1971
 Feinberg D 1994 J. Phys. III France 4 169
- [146] Cotón N, Ramallo M V and Vidal F 2013 arXiv:1309.5910 [cond-mat.supr-con].
- [147] Ying Q Y and Kwok H S 1990 Phys. Rev. B 42 2242
- [148] Machida K, Kōyama T and Matsubara T 1981 Phys. Rev. B 23 99
- [149] Soto F, Berger H, Cabo L, Carballeira C, Mosqueira J, Pavuna D and Vidal F 2007 Phys. Rev. B 75 094509
- [150] Xu Z A, Ong N P, Wang Y, Kakeshita T and Uchida S 2000 Nature 406 486
- [151] Chen Q, Stajic J, Tan S and Levin K 2005 Phys. Rep. 412 1
 Chen Q and Levin K 2008 Phys. Rev. B 78 020513
- [152] Geshkenbein V B, Ioffe L B and Larkin A I 1997 Phys. Rev. B 55 3173
- [153] Ussishkin I, Sondhi S L and Huse D A 2002 Phys. Rev. Lett. 89 287001
- [154] Rullier-Albenque F, Tourbot R, Alloul H, Lejay P, Colson D and Forget A 2006 Phys. Rev. Lett. 96 067002
- [155] Solomon P R and Otter F A 1967 Phys. Rev. 164 608
- [156] Fiory A T and Serin B 1967 Phys. Rev. Lett. 19 227
- [157] Huebener R P and Seher A 1969 Phys. Rev. 181 701
- [158] Vidal F 1973 Phys. Rev. B 8 1982
- [159] Palstra T T M, Batlogg B, Schneemeyer L F and Waszczak J V 1990 Phys. Rev. Lett. 64 3090
- [160] Mosqueira J, Carballeira C and Vidal F 2001 Phys. Rev. Lett. 87 167009
- [161] Rey R I, Carballeira C, Mosqueira J, Salem-Sugui Jr. S, Alvarenga A D, Luo H-Q, Lu X Y, Chen Y C and Vidal F 2013 Supercond. Sci. Technol. 26 055004
- [162] Aslamazov L G and Larkin A I 1968 Phys. Lett. A 26 238
- [163] Sóñora D, Carballeira C, Ponte J J, Xie T, Luo H, Li S and Mosqueira J 2017 Phys. Rev. B 96 014516