# Query the model: precomputations for efficient inference with Bayesian Networks

Cigdem Aslay Aarhus University Aarhus, Denmark cigdem@cs.au.dk

Martino Ciaperoni Aalto University Espoo, Finland martino.ciaperoni@aalto.fi Aristides Gionis KTH Royal Institute of Technology Stockholm, Sweden argioni@kth.se Michael Mathioudakis University of Helsinki Helsinki, Finland michael.mathioudakis@helsinki.fi

*Abstract*—Variable Elimination is a fundamental algorithm for probabilistic inference over Bayesian networks. In this paper, we propose a novel materialization method for Variable Elimination, which can lead to significant efficiency gains when answering inference queries. We evaluate our technique using real-world Bayesian networks. Our results show that a modest amount of materialization can lead to significant improvements in the running time of queries. Furthermore, in comparison with junction tree methods that also rely on materialization, our approach achieves comparable efficiency during inference using significantly lighter materialization.

## I. INTRODUCTION

Research in *machine learning* has led to powerful methods for building probabilistic models which are used to carry out general predictive tasks [1]. In a typical setting, a model is trained offline from available data and it is subsequently employed online for processing probabilistic inference queries. For example, a joint-probability model trained offline over the attributes of a relational database can be employed by the DBMS at query time to produce selectivity estimates for each query, for the purpose of query optimization [2]. For efficiency in such a setting, it is important to consider computational costs not only for training the model, but also for performing inference at query time. In this paper, we focus on the efficiency of inference in Bayesian networks.

Bayesian networks are probabilistic models that capture the joint distribution of a set of variables through local dependencies between small groups of variables [3]. They have an intuitive representation in terms of a directed acyclic graph (each directed edge between two variables represents a dependency of the child on the parent variable) and probabilities can be evaluated with compact sum-of-products computations. Being intuitive and modular makes Bayesian networks suitable for general settings where one wishes to represent the joint distribution of a large number of variables, e.g., the column attributes of a large relational table as the one shown in Figure 1. Nevertheless, inference in Bayesian networks is **NP**hard and one cannot preclude the possibility that the evaluation of some queries becomes expensive for cases of interest.

How can we mitigate this risk? Our approach is to consider the anticipated workload of probabilistic queries, and materialize the results of selected computations, so as to enable fast answers to costly inference queries. Moreover, we choose to work with a specific inference algorithm for Bayesian networks, namely variable elimination [5], [6]. While there exist several inference algorithms for Bayesian networks (e.g., junction trees, arithmetic circuits, and others [7]–[11]), variable elimination is arguably the most straightforward algorithm for inference with Bayesian networks and is used as subroutine in other algorithms (e.g., junction trees [7]). Since, to the best of our knowledge, this is the first work on *workload-aware materialization* for inference in Bayesian networks, we opt to use variable elimination as the inference algorithm, and demonstrate results to motivate the same approach for other inference algorithms as future work.

Our key observations are the following: first, the execution of variable elimination involves intermediate results, in the form of relational tables, some of which might be very costly to compute every time a query requires them; second, the same intermediate tables can be used for the evaluation of many different queries. Therefore, we set to precompute and materialize the intermediate tables that bring the largest computational benefit, i.e., those that are involved in the evaluation of many expensive queries. The problem formulation is general enough to accommodate arbitrary query workloads and takes as input a budget constraint on the number or space requirements of the materialized tables (Section III).

Our contributions are the following:

- An exact polynomial-time algorithm to choose a materialization for the variable elimination algorithm under cardinality constraints; the choice is optimal for a fixed ordering of variables. (Section IV)
- A greedy approximation algorithm. (Section IV)
- A pseudo-polynomial algorithm for the problem under a budget constraint on the space used for materialization and an extension to deal with redundant variables. (Section V)
- Experiments over real data, showing that modest materialization can significantly improve the running time of variable elimination, with an average gain of 70%, and reaching up to a gain of 99%, over a uniform workload of queries. In addition, for large datasets and query sizes, our approach achieves competitive inference speeds using much lighter materialization compared with junction tree methods, which also rely on materialization. (Section VI)

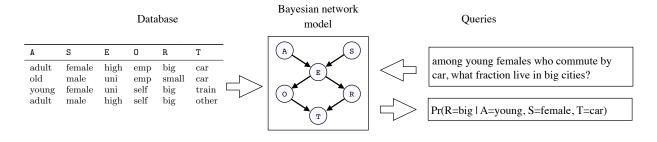


Fig. 1. The Bayesian network learned from the survey dataset [4]. The database consists of a single table with variables A (age), S (sex), E (education level), O (occupation), R (size of residence city), and T (means of transportation). The corresponding Bayesian network model can be used to answer probabilistic queries over the data, such as the query shown above.

#### II. RELATED WORK

For exact inference on Bayesian networks, i.e., exact computation of marginal and conditional probabilities, the conceptually simplest algorithm is VARIABLE ELIMINATION [5], [6]. Another common algorithm for exact inference is the junction tree algorithm [7], [8]. Obtaining the junction tree of a Bayesian network requires building the triangulated moral graph of the Bayesian network, extracting the maximal cliques of that graph, and assigning each clique to one node of the junction tree. The junction tree is then "calibrated" via a message-passing procedure that precomputes and materializes potentials that correspond to joint probability distributions of the variables belonging to each of its nodes. This way, a query that involves variables in the same node can be answered directly by marginalizing those variables from the potential of that node. For queries whose query variables reside in more than one node, referred to as "out-of-clique" queries, additional message passing is performed between the nodes containing the query variables. To improve the efficiency of handling out-of-clique queries, Kanagal and Deshpande [12] proposed to materialize additional probability distributions arising from a hierarchical partitioning of the calibrated junction tree. We compare experimentally our proposal with the aforementioned junction tree algorithms [8], [12].

Additionally, there have been several data structures proposed for efficient exact inference with graphical models in the knowledge-compilation literature [9]-[14]. Darwiche [9] showed that every Bayesian network can be interpreted as an exponentially-sized multi-linear function whose evaluation and differentiation solves the exact inference problem. Accordingly, several techniques were proposed to efficiently factor these multi-linear functions into more compact representations, such as arithmetic circuits and sum-product networks, by taking advantage of possible sparsity in conditional probabilities and context-specific independence for a given query [10], [11], [14]. We note that optimizing for a given workload is orthogonal to these efforts: our cost-benefit framework could be extended to account for other concise representations of the conditional-probability tables used by inference algorithms. As this paper is the first work to address budget-constrained and workload-aware materialization for query evaluation on Bayesian networks, we opt to work with the variable-elimination algorithm [5] over tabular-factor representations due to its conceptual simplicity.

Model-based inference finds application in many settings, including tasks related to data management. For example, models like Bayesian networks can naturally be used for selectivity estimation, as explained by Getoor et al. [2] and Tzoumas et al. [15], and today there is renewed interest in approximate query processing (AQP) based on probabilistic approaches [16]–[20]. For tasks such as selectivity estimation and AQP, where inference queries are repeatedly executed over a learned model, it is important to consider the efficiency of online inference and the role that careful materialization can play to increase efficiency. Our work can be viewed as a step in this direction. Note, however, that we focus on the efficiency of VARIABLE ELIMINATION for Bayesian network inference and not on any specific application such as AQP.

#### **III. SETTING AND PROBLEM STATEMENT**

In this section we formally define the materialization problem we study. We first provide an overview of Bayesiannetwork inference and VARIABLE ELIMINATION algorithm, which is central to our contribution.

A Bayesian network  $\mathcal{N}$  is a directed acyclic graph (DAG), where nodes represent variables and edges represent dependencies among variables. Each node is associated with a table quantifying the probability that the node takes a particular value, conditioned on the values of its parent nodes. For instance, if a node associated with a  $\nu$ -ary variable a has  $\ell$ parents, all of which are  $\nu$ -ary variables, the associated probability distribution for a is a table with  $\nu^{\ell+1}$  entries.

A key property of Bayesian networks is that each variable is conditionally independent of all its non-descendants given the value of its parents. Due to this property, the joint probability of all the variables can be factorized into marginal and conditional probabilities associated with the nodes of the network. Using the network of Figure 1 as our running example, the joint probability of all the variables is given by

$$\begin{aligned} \Pr(\mathsf{A},\mathsf{S},\mathsf{E},\mathsf{O},\mathsf{R},\mathsf{T}) &= & \Pr(\mathsf{T}\mid\mathsf{O},\mathsf{R})\Pr(\mathsf{O}\mid\mathsf{E})\Pr(\mathsf{R}\mid\mathsf{E})\\ & & \Pr(\mathsf{E}\mid\mathsf{A},\mathsf{S})\Pr(\mathsf{A})\Pr(\mathsf{S}). \end{aligned} \tag{1}$$

Each factor on the right-hand side of Equation (1) is part of the specification of the Bayesian network and represents the marginal and conditional probabilities of its variables.

In what follows, we assume we are given a Bayesian network  $\mathcal{N}$  that is discrete, i.e., all variables are categorical; numerical variables can be discretized in categorical intervals.

Querying the Bayesian network. We consider the task of answering probabilistic queries over a Bayesian network  $\mathcal{N}$ . Specifically, we consider queries of the form

$$q = \Pr(X_q, Y_q = \mathbf{y}_q), \tag{2}$$

where  $X_q \subseteq X$  is a set of free variables and  $Y_q \subseteq X$  is a set of bound variables with corresponding values  $\mathbf{y}_q$ . Notice that free variables  $X_q$  indicate that the query requests a probability for *each* of their possible values. In the example of Figure 1,  $\Pr(S = \text{female}, E = \text{uni})$  and  $\Pr(T, A = \text{young})$  are instances of such queries.

We denote by  $Z_q = X \setminus (X_q \cup Y_q)$  the set of variables that do not appear in the query q. The variables in the set  $Z_q$  are those that need to be *summed out* in order to compute the query q. Specifically, query q is computed via the summation

$$\Pr(X_q, Y_q = \mathbf{y}_q) = \sum_{Z_q} \Pr(X_q, Y_q = \mathbf{y}_q, Z_q).$$
(3)

The answer to the query  $Pr(X_q, Y_q = \mathbf{y}_q)$  is a table indexed by the combinations of values of variables in  $X_q$ . Note that conditional probabilities of the form  $Pr(X_q | Y_q = \mathbf{y}_q)$  can be computed from the corresponding joint probabilities by

$$\Pr(X_q \mid Y_q = \mathbf{y}_q) = \frac{\Pr(X_q, Y_q = \mathbf{y}_q)}{\sum_{X_q} \Pr(X_q, Y_q = \mathbf{y}_q)}.$$

In addition, for variables with discrete numerical domain, range-queries of the form  $Pr(X_q, \mathbf{y}_{\ell} \leq Y_q \leq \mathbf{y}_u)$  can be computed from the corresponding joint probabilities by

$$\Pr(X_q, \mathbf{y}_{\ell} \le Y_q \le \mathbf{y}_u) = \sum_{\mathbf{y}_{\ell} \le \mathbf{y}_q \le \mathbf{y}_u} \Pr(X_q, Y_q = \mathbf{y}_q),$$

where ' $\leq$ ' here denotes an element-wise operator over variable vectors. So without loss of generality, we focus on queries of type (2).

Answering queries. A query q can be computed by *brute-force* approach as follows. First, compute the joint probability of all the variables in the network via a natural join over the tables of the factors of Equation (1). Let H be the resulting table, indexed by the combination of values of all variables. Then, select those entries of H that satisfy the corresponding equality condition  $Y_q = \mathbf{y}_q$ . Finally, for each  $a \in Z_q$ , compute a sum over each *group* of values of a (i.e., "sum out" a). The table that results from this process is the answer to query q.

**Variable elimination.** The VARIABLE ELIMINATION algorithm proposed by Zhang et al. [5] improves upon the bruteforce approach by taking advantage of the factorization of the joint probability, hence, avoiding the computation of H. Given a total order  $\sigma$  on variables, the VARIABLE ELIMINATION algorithm computes the quary q by summing out the variables

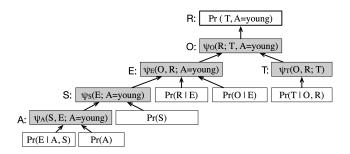


Fig. 2. The elimination tree T for the query  $q = \Pr(T, A = young)$  and order of variables  $\sigma = (A, S, T, E, O, R)$ , for the dataset and Bayesian network shown in Figure 1.

in  $Z_q$ , one at a time, from the intermediate tables obtained via natural join of the *relevant* factors.

For example, consider the Bayesian network of Figure 1, the query  $q = \Pr(T, A = young)$ , and the order  $\sigma = \langle A, S, T, E, O, R \rangle$ . Note that for this query q, we have  $X_q = \{T\}, Y_q = \{A\}$ , and  $Z_q = \{S, E, O, R\}$ . The first variable in  $\sigma$  is  $A \in Y_q$ . The VARIABLE ELIMINATION algorithm considers only the tables of those factors that include variable A and select the rows that satisfy the equality condition (A = young); then it performs the natural join over the resulting tables. This computation corresponds to the following two equations:

$$\psi_{A}(S, E; A = young) = Pr(E \mid A = young, S) Pr(A = young),$$
$$Pr(A = young, S, E, O, R, T) = \psi_{A}(S, E; A = young) Pr(T \mid O, R)$$
$$Pr(O \mid E) Pr(R \mid E) Pr(S).$$

Note that the computation involves only two factors that contain the variable A, resulting in a table  $\psi_A(S, E; A = young)$ , which is indexed by S and E, and replaces these factors in the factorization of the joint probability.

The algorithm then proceeds with the next variables in the elimination order  $\sigma$ , each time considering the current set of relevant factors in the factorization, until there are no more variables left to eliminate. The answer to the query is given by the final remaining factor upon all the variables in  $\sigma$  are processed this way.

Elimination tree. The VARIABLE ELIMINATION algorithm gives rise to a graph, like the one shown in Figure 2 for the example of Figure 1. Each node is associated with a factor and there is a directed edge between two factors if one is used for the computation of the other. In particular, each *leaf node* corresponds a factor, which is a conditional probability table in the Bayesian network. In our running example, these are the factors that appear in Equation (1). Each *internal node* corresponds to a factor that is computed from its children (i.e., the factors of its incoming edges), and is computed during the execution of the VARIABLE ELIMINATION algorithm. Moreover, each internal node corresponds to one variable. The last factor computed is the answer to the query.

Notice that the graph constructed in this manner is either a tree or a forest. It is not difficult to see that *the elimination* 

graph is a tree if and only if the corresponding Bayesian network is a weakly connected DAG. To simplify our discussion, we will focus on connected Bayesian networks and deal with an *elimination tree* T for each query. All results can be directly extended to the case of forests.

We note that the exact form of the factor for each internal node of T depends on the query. For the elimination tree in Figure 2, we have factor  $\psi_A(S, E; A = young)$  on the node that corresponds to variable A. However, if the query contained variable A as a free variable rather than bound to value (A = young), then the same node in T would contain a factor  $\psi_A(S, E; A)$ . And if the query did not contain variable A, then the same node in T would contain a factor  $\psi_A(S, E; A)$ . On the other hand, the structure of the tree, the factors that correspond to leaf nodes and the variables that index the variables of the factors that correspond to internal nodes are query independent.

Note. The elimination algorithm we use here differs slightly from the one presented by Zhang et al. [5]. Specifically, the variable-elimination algorithm of Zhang et al. computes the factors associated with the bound variables  $Y_q$  at a special initialization step, which leads to benefits in practice (even though the running time remains super-polynomial in the worst case). On the other hand, we compute factors in absolute accordance with the elimination order. This allows us to consider the variable-elimination order fixed for all variables independently of the query.

Materialization of factors. Materializing factor tables for internal nodes of the elimination tree T can speed up the computation of queries that require those factors. As we saw earlier, factors are computed in a sequence of steps, one for each variable. Each step involves the natural join over other factor tables, followed by: (i) either variable summation (to sum-out variables  $Z_q$ ; or (ii) row selection (for variables  $Y_q$ ); or (iii) no operation (for variables  $X_q$ ). In what follows, we focus on materializing factors that involve only variable summation, the first out of these three types of operations. Materializing such factors is often useful for multiple queries q and sufficient to make the case for the materialization of factors that lead to the highest performance gains over a given query workload. Dealing with the materialization of general factors is a straightforward but somewhat tedious extension which is left for future work.

To formalize our discussion, we introduce some notation. Given a node  $u \in V$  in an elimination tree T, we write  $T_u$  to denote the subtree of T that is rooted at node u. We also write  $X_u$  to denote the subset of variables of X that are associated with the nodes of  $T_u$ . Finally, we write  $A_u$  to denote the set of ancestors of u in T, that is, all nodes between u and the root of the tree T, excluding u.

Computing a factor for a query q incurs a computational cost. We distinguish two notions of cost: first, if the children factors of a node u in the elimination tree T are given as input, computing u incurs a *partial* cost of computing the factor of u from its children; second, starting from the factors associated

with conditional probability tables in the Bayesian network, the *total* cost of computing a node includes the partial costs of computing all intermediate factors, from the *leaf* nodes to u. Formally, we have the following definitions.

**Definition 1** (Partial-Cost). The partial cost c(u) of a node  $u \in V$  in the elimination tree T = (V, E) is the computational cost required to compute the corresponding factor given the factors of its children nodes.

**Definition 2** (Total-Cost). The total cost of a node  $u \in V$  in the elimination tree T = (V, E) is the total cost of computing the factor at node u, i.e.,

$$b(u) = \sum_{x \in T_u} c(x) \,,$$

where c(x) is the partial cost of node x.

When we say that we materialize a node  $u \in V$ , we mean that we precompute and store the factor that is the result of summing out all variables below it on *T*. When is a materialized factor useful for a query q? Intuitively, it is useful if it is one of the factors computed during the evaluation of q, in which case we save the total cost of computing it from scratch, provided that there is no other materialized factor that could be used in its place, with greater savings in cost. The following definition of usefulness formalizes this intuition.

**Definition 3** (Usefulness). Let  $q = Pr(X_q, Y_q = \mathbf{y}_q)$  be a query, and  $R \subseteq V$  a set of nodes of the elimination tree T that are materialized. We say that a node  $u \in V$  is useful for the query q with respect to the set of nodes R, if (i)  $u \in R$ ; (ii)  $X_u \subseteq Z_q$ ; and (iii) there is no other node  $v \in A_u$  for which conditions (i) and (ii) hold.

To indicate that a node u is *useful* for the query q with respect to a set of nodes R with materialized factors, we use the indicator function  $\delta_q(u; R)$ . That is,  $\delta_q(u; R) = 1$  if node  $u \in V$  is useful for the query q with respect to the set of nodes R, and  $\delta_q(u; R) = 0$  otherwise. When a materialized node is useful for a query q, it saves us the total cost of computing it from scratch. Considering a query workload, where different queries appear with different probabilities, we define the benefit of a set of materialized nodes R as the total cost we save in expectation.

**Definition 4** (Benefit). Consider an elimination tree T = (V, E), a set of nodes  $R \subseteq V$ , and query probabilities Pr(q) for the set of all possible queries q. The benefit B(R) of the node set R is defined as:

$$B(R) = \sum_{q} \Pr(q) \sum_{u \in R} \delta_q(u; R) b(u)$$
  
$$= \sum_{u \in R} \Pr(\delta_q(u; R) = 1) b(u)$$
  
$$= \sum_{u \in R} \operatorname{E}[\delta_q(u; R)] b(u).$$

**Problem definition.** We can now define formally the problem we consider: for a space budget K, our goal is to select a set of factors to materialize to achieve optimal benefit.

**Problem 1.** Given a Bayesian network  $\mathcal{N}$ , an elimination tree T = (V, E) for answering probability queries over  $\mathcal{N}$ , and budget K, select a set of nodes  $R \subseteq V$  to materialize, whose total size is at most K, so as to optimize B(R).

For simplicity, we also consider a version of the problem where we are given a total budget k on the number of nodes that we can materialize. We first present algorithms for Problem 2 in Section IV, and discuss how to address the more general Problem 1 in Section V.

**Problem 2.** Given a Bayesian network  $\mathcal{N}$ , an elimination tree T = (V, E) for answering probability queries over  $\mathcal{N}$ , and an integer k, select at most k nodes  $R \subseteq V$  to materialize so as to optimize B(R).

Note that the factors to materialize are chosen under the assumption that the queries will follow a given probability distribution  $\mathcal{P} = \{\Pr(q)\}$ . If the queries that are eventually encountered follow a different distribution  $\mathcal{P}'$ , then query answering may be faster or slower on average than under  $\mathcal{P}$ ; this depends on whether  $\mathcal{P}'$  assigns higher or lower probability to queries that are favorable or not for the chosen materialization. Notice, however, that even when the materialization has been optimized for a different workload, the runtime cost of queries can never be worse than the runtime without materialization. The worst case arises when the chosen materialization is useful for no query with non-zero probability in  $\mathcal{P}'$ . In such a case the benefit of the materialization is zero.

#### **IV. ALGORITHMS**

In this section we present our algorithms for Problem 2: Section IV-A presents an exact polynomial-time dynamicprogramming algorithm; Section IV-B presents a greedy algorithm, which yields improved time complexity but provides only an approximate solution, yet with quality guarantee.

## A. Dynamic programming

We discuss our dynamic-programming algorithm in three steps. First, we introduce the notion of *partial benefit* that allows us to explore partial solutions for the problem. Second, we demonstrate the optimal-substructure property of the problem, and third, we present the algorithm.

**Partial benefit.** In Definition 4 we defined the (total) *benefit* of a subset of nodes  $R \subseteq V$  (i.e., a potential solution) for the whole elimination tree T. Here we define the *partial benefit* of a subset of nodes R for a subtree  $T_u$  of a given node u of the elimination tree T.

**Definition 5** (partial benefit). Consider an elimination tree T = (V, E), a subset of nodes  $R \subseteq V$ , and probabilities

Pr(q) for the set of all possible queries q. The partial benefit  $B_u(R)$  of the node set R at a given node  $u \in V$  is

$$B_u(R) = \sum_{v \in R \cap T_u} \mathbb{E}[\delta_q(v; R)] b(v)$$

The following lemma states that, given a set of nodes R, and a node  $u \in R$ , the probability that u is useful for a random query with respect to R depends only on the lowest ancestor of u in R.

**Lemma 1.** Consider an elimination tree T = (V, E) and a set  $R \subseteq V$  of nodes. Let  $u, v \in R$  such that  $v \in A_u$  and  $path(u, v) \cap R = \emptyset$ . Then we have:

$$\mathbf{E}[\delta_q(u;R)] = \mathbf{E}[\delta_q(u;v)],$$

where the expectation is taken over a distribution of queries q.

*Proof.* To prove the lemma, we will show that for any query q, it is  $\delta_q(u; R) = 1$  if and only if  $\delta_q(u; v) = 1$ .

We first show that  $\delta_q(u; R) = 1$  implies  $\delta_q(u; v) = 1$ . From Definition 3, we have that  $\delta_q(u; R) = 1$  if  $X_u \subseteq Z_q$  and there is no  $w \in A_u \cap R$  such that  $X_w \subseteq Z_q$ . Given that  $\delta_q(u; R) = 1$ and  $v \in A_u \cap R$ , it follows that  $X_v \not\subseteq Z_q$ , hence,  $\delta_q(u; v) = 1$ . Reversely, we show that  $\delta_q(u; v) = 1$  implies  $\delta_q(u; R) = 1$ . Notice that  $\delta_q(u; v) = 1$  if  $X_u \subseteq Z_q$  and  $X_v \not\subseteq Z_q$ . This means that, for all  $w \in R \cap A_v$  we have  $X_w \not\subseteq Z_q$  since  $X_v \subseteq X_w$ . Given also that  $path(u, v) \cap R = \emptyset$ , we have that for all  $w \in R \cap A_u$  it is  $X_w \not\subseteq Z_q$ , hence,  $\delta_q(u; R) = 1$ .

Given the one-to-one correspondence between the set of queries in which  $\delta_q(u; R) = 1$  and the set of queries in which  $\delta_q(u; v) = 1$ , we have  $\sum_q \Pr(q) \, \delta_q(u; R) = \sum_q \Pr(q) \, \delta_q(u; v)$ , hence, the result follows.

Building on Lemma 1, we arrive to Lemma 2 below, which states that the partial benefit  $B_u(R)$  of a node-set R at a node u depends only on (i) the nodes of  $T_u$  that are included in R, and (ii) the lowest ancestor v of u in R, and therefore it does not depend on what other nodes "above" v are included in R.

For the proof of Lemma 2, we introduce some additional notation. Let T = (V, E) be an elimination tree, u a node of T, and  $T_u$  the subtree of T rooted at u. Let  $R \subseteq V$  be a set of nodes. For each node  $w \in T_u \cap R$ , we define  $a_w^R$  to be the lowest ancestor of w that is included in R.

**Lemma 2.** Consider an elimination tree T = (V, E) and a node  $u \in V$ . Let  $v \in A_u$  be an ancestor of u. Consider two sets of nodes R and R' for which (i)  $v \in R$  and  $v \in R'$ ; (ii)  $T_u \cap R = T_u \cap R'$ ; and (iii)  $path(u, v) \cap R = path(u, v) \cap R' = \emptyset$ . Then, we have:  $B_u(R) = B_u(R')$ .

*Proof.* From direct application of Lemma 1, we have

$$\mathbf{E}[\delta_q(w; R)] = \mathbf{E}[\delta_q(w; a_w^R)], \text{ for all } w \in T_u \cap R,$$

and similarly,

$$\mathbf{E}[\delta_q(w;R')] = \mathbf{E}\left[\delta_q\left(w;a_w^{R'}\right)\right], \text{ for all } w \in T_u \cap R'.$$

Now, given that  $T_u \cap R = T_u \cap R'$  and  $path(u, v) \cap R = path(u, v) \cap R' = \emptyset$ , we have  $a_w^R = a_w^{R'}$ , for all  $w \in T_u \cap R$ ;

and similarly  $a_w^R = a_w^{R'}$ , for all  $w \in T_u \cap R'$ . It then follows that for all  $w \in T_u \cap R$ , we have  $E[\delta_q(w; R)] = E[\delta_q(w; R')]$ . Putting everything together, we get

$$B_u(R) = \sum_{w \in R \cap T_u} \mathbb{E}[\delta_q(w; R)] b(w)$$
  
= 
$$\sum_{w \in R' \cap T_u} \mathbb{E}[\delta_q(w; R')] b(w) = B_u(R').$$

Let  $\epsilon$  be a special node, which we will use to denote that no ancestor of a node u is included in a solution R. We define  $\overline{A}_u = A_u \cup \{\epsilon\}$  as the *extended set of ancestors* of u, which adds  $\epsilon$  into  $A_u$ . Notice that  $path(u, \epsilon)$  corresponds to the set of ancestors of u including the root r, i.e.,  $path(u, \epsilon) = A_u$ .

**Optimal substructure.** Next, we present the optimal-substructure property for Problem 2. Lemma 3 states that the subset of nodes of an optimal solution that fall in a given subtree depends only on the nodes of the subtree and the lowest ancestor of the subtree that is included in the optimal solution.

**Lemma 3** (Optimal Substructure). Given an elimination tree T = (V, E) and an integer budget k, let  $R^*$  denote the optimal solution to Problem 2. Consider a node  $u \in V$  and let  $v \in \overline{A}_u$  be the lowest ancestor of u that is included in  $R^*$ . Let  $R_u^* = T_u \cap R^*$  denote the set of nodes in the optimal solution that reside in  $T_u$  and let  $\kappa_u^* = |T_u \cap R^*|$ . Then,

$$R_u^* = \underset{\substack{R_u \subseteq T_u \\ |R_u| = \kappa_u^*}}{\operatorname{arg\,max}} \{B_u(R_u \cup \{v\})\}$$

*Proof.* First, notice that the sets  $R^*$  and  $R_u^* \cup \{v\}$  satisfy the pre-conditions of Lemma 2, and thus,

$$B_u(R^*) = B_u(R_u^* \cup \{v\}).$$
(4)

Now, to achieve a contradiction, assume that there exists a set  $R'_u \neq R^*_u$  such that  $|R'_u| = \kappa^*_u$  and

$$B_u(R_u^* \cup \{v\}) < B_u(R_u' \cup \{v\}).$$
(5)

Let  $R' = (R^* \setminus R_u^*) \cup R'_u$  denote the solution obtained by replacing the node set  $R_u^*$  in  $R^*$  by  $R'_u$ . Again R' and  $R'_u \cup \{v\}$  satisfy the preconditions of Lemma 2, and thus,

$$B_u(R') = B_u(R'_u \cup \{v\}).$$
 (6)

As before, for  $w \in R^* \setminus R_u^*$  we define  $a_w^{R^*}$  and  $a_w^{R'}$  to be the lowest ancestor of w in  $R^*$  and in R', respectively. Given that  $w \notin T_u$ , we have  $a_w^{R^*} = a_w^{R'}$ , hence, for all  $w \in R^* \setminus R_u^*$ :

$$\mathbf{E}[\delta_q(w; R^*)] = \mathbf{E}[\delta_q(w; R')].$$
(7)

Putting together Equations (4-7) we get

B(

$$\begin{split} R') &= \sum_{w \in R'} E[\delta_q(w; R')] \, b(w) \\ &= \sum_{w \in R'_u} E[\delta_q(w; R')] \, b(w) + \sum_{w \in R^* \setminus R^*_u} E[\delta_q(w; R')] \, b(w) \\ &= B_u(R'_u \cup \{v\}) + \sum_{w \in R^* \setminus R^*_u} E[\delta_q(w; R')] \, b(w) \\ &= B_u(R'_u \cup \{v\}) + \sum_{w \in R^* \setminus R^*_u} E[\delta_q(w; R^*)] \, b(w) \\ &> B_u(R^*_u \cup \{v\}) + \sum_{w \in R^* \setminus R^*_u} E[\delta_q(w; R^*)] \, b(w) \\ &= \sum_{w \in R^*_u} E[\delta_q(w; R^*)] \, b(w) + \sum_{w \in R^* \setminus R^*_u} E[\delta_q(w; R^*)] \, b(w) \\ &= B(R^*) \end{split}$$

which is a contradiction since  $R^*$  is the optimal solution of Problem 2, and thus,  $B(R') \leq B(R^*)$ .

The following lemma provides a bottom-up approach to combine partial solutions computed on subtrees. We note that in the rest of the section, we present our results on *binary trees*. This assumption is made *without any loss of generality* as any *d*-ary tree can be converted into a binary tree by introducing dummy nodes; furthermore, by assigning appropriate cost to dummy nodes, we can ensure that they will not be selected by the algorithm.

**Lemma 4** (Additivity). Consider an elimination tree T = (V, E), a node  $u \in V$ , and a set  $R_u$  of nodes in  $T_u$ . Let r(u) and  $\ell(u)$  be the right and left children of u, and let  $R_{r(u)} = T_{r(u)} \cap R_u$  and  $R_{\ell(u)} = T_{\ell(u)} \cap R_u$ . Then, for  $v \in \overline{A_u}$ :

$$B_{u}(R_{u} \cup \{v\}) = \begin{cases} B_{u}(\{u, v\}) + B_{r(u)}(R_{r(u)} \cup \{u\}) \\ + B_{\ell(u)}(R_{\ell(u)} \cup \{u\}), & \text{if } u \in R_{u} \\ B_{r(u)}(R_{r(u)} \cup \{v\}) + B_{\ell(u)}(R_{\ell(u)} \cup \{v\}), & \text{otherwise.} \end{cases}$$

*Proof.* We show the result in the case of  $u \in R_u$ : notice that since  $u \in R_u$  the node v cannot be the lowest solution ancestor of any node in  $R_{r(u)} \cup R_{\ell(u)}$ . Given also that no node in  $R_{r(u)}$  can have an ancestor in  $R_{\ell(u)}$  and vice versa, following Lemma 1, we have:

$$\begin{split} B_u(R_u \cup \{v\}) \\ &= \sum_{w \in R_u} \mathbf{E}[\delta_q(w; R_u \cup \{v\})] \, b(w) \\ &= \mathbf{E}[\delta_q(u; v)] \, b(u) + \sum_{w \in R_{r(u)}} \mathbf{E}[\delta_q(w; R_{r(u)} \cup \{u\})] \, b(w) \\ &+ \sum_{w \in R_{\ell(u)}} \mathbf{E}[\delta_q(w; R_{\ell(u)} \cup \{u\})] \, b(w) \\ &= B_u(\{u, v\}) + B_{r(u)} \big(R_{r(u)} \cup \{u\}\big) + B_{\ell(u)} \big(R_{\ell(u)} \cup \{u\}\big) \end{split}$$

The case  $u \notin R_u$  is similar and we omit the details for brevity.

**Dynamic programming.** Finally, we discuss how to use the structural properties shown above in order to devise the dynamic-programming algorithm. We first define the data structures that we use. Consider a node u in the elimination tree, a node  $v \in \overline{A}_u$ , and an integer  $\kappa$  between 1 and  $\min\{k, |T_u|\}$ . We define  $F(u, \kappa, v)$  to be the optimal value of partial benefit  $B_u(R)$  over all sets of nodes R that satisfy the following three conditions: (i)  $|T_u \cap R| \le \kappa$ ; (ii)  $v \in R$ ; and (iii)  $path(u, v) \cap R = \emptyset$ . Condition (i) states that the node set R has at most  $\kappa$  nodes in the subtree  $T_u$ ; condition (ii) states that node v is contained in R; and condition (iii) states that no other node between u and v is contained in R, i.e., node v is the lowest ancestor of u in R.

For all  $u, v, \kappa$ , and sets R that satisfy conditions (i)-(iii) we also define  $F^+(u, \kappa, v)$  and  $F^-(u, \kappa, v)$  to denote the optimal partial benefit  $B_u(R)$  for the cases when  $u \in R$  and  $u \notin R$ , respectively. Hence, we have

$$F(u,\kappa,v) = \max\left\{F^+(u,\kappa,v), F^-(u,\kappa,v)\right\}.$$

We assume that the special node  $\epsilon$  belongs in all solution sets R but does not count towards the size of R. Notice that  $F(u, \kappa, \epsilon)$  is the optimal partial benefit  $B_u(R)$  for all sets R that have at most  $\kappa$  nodes in  $T_u$  and no ancestor of ubelongs to R. We now show how to compute  $F(u, \kappa, v)$  for all  $u \in V$ ,  $\kappa \in \{1, \ldots, \min\{k, |T_u|\}\}$ , and  $v \in \overline{A}_u$  by a bottom-up dynamic-programming algorithm:

1. If u is a leaf of the elimination tree then

$$F^{-}(u, 1, v) = 0, \text{ for all } v \in A_u,$$
  
$$F^{+}(u, 1, v) = -\infty, \text{ for all } v \in \overline{A}_u.$$

This initialization enforces leaf nodes not to be selected, as they correspond to factors that define the Bayesian network and are part of the input.

2. If u is not a leaf of the elimination tree then

$$F^{+}(u,\kappa,v) = B_{u}(\{u,v\}) + \max_{\kappa_{\ell}+\kappa_{r}=\kappa-1} \{F(\ell(u),\kappa_{\ell},u) + F(r(u),\kappa_{r},u)\}$$

and

$$F^{-}(u,\kappa,v) = \max_{\kappa_{\ell}+\kappa_{r}=\kappa} \left\{ F(\ell(u),\kappa_{\ell},v) + F(r(u),\kappa_{r},v) \right\}.$$

The value of the optimal solution is returned by  $F(r, k, \epsilon) = \max\{F^+(r, k, \epsilon), F^-(r, k, \epsilon)\}$ , where r is the root of the elimination tree. To compute the entries of the table  $F(u, \kappa, v)$ , for all  $u \in V$ ,  $\kappa \in \{1, \ldots, \min\{k, |T_u|\}\}$ , and  $v \in \overline{A}_u$ , we proceed in a bottom-up fashion. For each node u, once all entries for the nodes in the subtree of u have been computed, we compute  $F(u, \kappa, v)$ , for all  $\kappa \in \{1, \ldots, \min\{k, |T_u|\}\}$ , and all  $v \in \overline{A}_u$ . Hence, computing each entry  $F(u, \kappa, v)$ , requires only entries that are already computed. Once all the entries  $F(u, \kappa, v)$  are computed, we construct the optimal solution by backtracking – specifically, invoking the subroutine ConstructSolution $(r, k, \epsilon)$ ; pseudocode as Algorithm 1.

# Algorithm 1 ConstructSolution $(u, \kappa, v)$

1: if  $F(u, \kappa, v) = F^+(u, \kappa, v)$  then print u2: if  $\kappa = 1$  then 3: 4: return 5:  $(\kappa_{\ell}^*, \kappa_r^*) \leftarrow \arg \max F(\ell(u), \kappa_{\ell}, u) + F(r(u), \kappa_r, u)$ ConstructSolution( $\ell(u), \kappa_{\ell}^*, u$ ) 6: 7: ConstructSolution $(r(u), \kappa_r^*, u)$ 8: **else**  $(\kappa_{\ell}^*, \kappa_r^*) \leftarrow \arg \max F(\ell(u), \kappa_{\ell}, v) + F(r(u), \kappa_r, v)$ 9:  $\begin{array}{c} \kappa_{\ell} + \kappa_{r} = \kappa \\ \text{ConstructSolution}(\ell(u), \kappa_{\ell}^{*}, v) \end{array}$ 10: ConstructSolution $(r(u), \kappa_r^*, v)$ 11:

**Theorem 1.** The dynamic-programming algorithm described above computes correctly the optimal solution  $R^*$ .

*Proof.* The correctness of the bottom-up computation of  $F^+(u, \kappa, v)$  and  $F^-(u, \kappa, v)$  follows from Lemmas 3 and 4. Once we fill the table, we have, for each node u, the optimal partial benefit for all possible combinations of partial solution size  $\kappa \in \{1, \ldots, \min\{k, |T_u|\}\}$  and lowest solution ancestor  $v \in \bar{A}_u$  of u

$$F(u,\kappa,v) = \max_{\substack{R_u \subseteq T_u \\ |R_u| = \kappa}} B_u(R_u \cup \{v\}).$$

Moreover, each entry  $F(u, \kappa, v)$  indicates whether u would be included in any solution R in which (i)  $\kappa$  nodes are selected from  $T_u$  into R and (ii)  $v \in R$  and  $path(u, v) \cap R = \emptyset$ . Once we fill all the entries of the table, the optimal solution is constructed by Algorithm 1 that performs a BFS traversal of the tree: the decision to select each visited node into  $R^*$ is given based on its inclusion state indicated by the entry  $F(u, \kappa_u^*, a_u^{R^*})$ , where  $a_u^{R^*}$  is the lowest ancestor of u in solution  $R^*$  that is added to the solution before visiting uand  $\kappa_u^*$  is the optimal partial budget allowance for  $T_u$ , which are both determined by the decisions taken in previous layers before visiting node u.

We note that optimality holds for the elimination order  $\sigma$ which, as explained in Section III is given as an input to the problem. Notice that for each node u the computation of the entries  $F(u, \kappa, v)$  requires the computation of partial benefit values  $B_u(\{u, v\})$  for pairs of nodes (u, v), which in turn, require access to or computation of values  $E[\delta_q(u; v)]$ . As Lemma 5 below shows, the latter quantity can be computed from  $E[\delta_q(u; \emptyset)]$  and  $E[\delta_q(v; \emptyset)]$ , for all  $u \in V$  and  $v \in A_u$ . In practice, it is reasonable to consider a setting where one has used historical query logs to learn empirical values for  $E[\delta_q(u; \emptyset)]$  and thus for  $E[\delta_q(u; v)]$ .

**Lemma 5.** Let  $u \in V$  be a given node in an elimination tree T and let  $v \in A_u$  denote an ancestor of u. Then,

$$\mathbf{E}[\delta_q(u;v)] = \mathbf{E}[\delta_q(u;\emptyset)] - \mathbf{E}[\delta_q(v;\emptyset)] + \mathbf{E}$$

*Proof.* Notice that for any possible query q, whenever  $X_v \subseteq Z_q$ , we also have  $X_u \subseteq Z_q$ , since  $T_u \subseteq T_v$ . This suggests

that given any query q for which  $\delta_q(v; \emptyset) = 1$ , we also have  $\delta_q(u; \emptyset) = 1$ . On the other hand, when  $\delta_q(u; \emptyset) = 1$ , there can be two cases: (i)  $X_v \subseteq Z_q$ , which implies  $\delta_q(u; v) = 0$ , and (ii) there exists a node  $w \in T_v \setminus T_u$  such that  $X_w \not\subseteq Z_q$ , which implies  $\delta_q(u; v) = 1$ . The latter suggests that the event  $[\delta_q(v; \emptyset) = 1]$  occurs for a subset of queries q for which the event  $[\delta_q(u; \emptyset) = 1]$  occurs. The lemma follows.

Finally, the running time of the algorithm can be easily derived by the time needed to compute all entries of the dynamic-programming table. We note that the efficiency of the algorithm, as analyzed in Theorem 2, makes it practical to update the materialized factors whenever the input Bayesian network is updated.

**Theorem 2.** The running time of the dynamic-programming algorithm is  $O(nhk^2)$ , where n is the number of nodes in the elimination tree, h is its height, and k is the number of nodes to materialize.

*Proof.* Notice that we have  $\mathcal{O}(nhk)$  subproblems, where each subproblem corresponds to an entry  $F(u, \kappa, v)$  of the threedimensional table. To fill each entry of the table, we need to compute the two distinct values of  $\kappa_r$  and  $\kappa_\ell$  that maximize  $F^+(u, \kappa, v)$  (subject to  $\kappa_r + \kappa_\ell = \kappa - 1$ ) and  $F^-(u, \kappa, v)$  (subject to  $\kappa_r + \kappa_\ell = \kappa$ ), respectively. Thus, it takes  $\mathcal{O}(k)$  time to fill each entry of the table in a bottom-up fashion, hence, the overall running time is  $\mathcal{O}(nhk^2)$ .

## B. Greedy algorithm

In this section, we first point out that the benefit function  $B: 2^V \to \mathbb{R}_{\geq 0}$  is monotone and submodular. We then exploit these properties to provide a greedy algorithm that achieves an approximation guarantee of  $(1 - \frac{1}{e})$ . In the discussion that follows, we'll be using the notion of *marginal benefit* to refer to the benefit we gain by adding one extra node to the solution set.

**Definition 6** (Marginal Benefit). Consider an elimination tree T = (V, E), a set of nodes  $R \subseteq V$ , a node  $u \in V \setminus R$ , and a probability distribution Pr(q) over the set of all possible queries. The marginal benefit  $B(u \mid R)$  of the node u with respect to the solution set R is defined as:

$$B(u \mid R) = B(R \cup \{u\}) - B(R)$$

Marginal benefits can be computed via the closed-form expression provided by the following Lemma.

**Lemma 6.** Consider an elimination tree T = (V, E), a set of nodes  $R \subseteq V$ , a node  $u \in V \setminus R$ , and a probability distribution Pr(q) over the set of all possible queries. Let  $\overline{D}_u^R = \{v \mid v \in$  $T_u \cap R$  and  $path(v, u) \cap R = \emptyset\}$  denote the set of descendants of u in set R whose lowest ancestor in  $R \cup \{u\}$  is u, and let  $a_u^R \in \overline{A}_u$  denote the lowest ancestor of u in R. Then, the marginal benefit  $B(u \mid R)$  of node u with respect to the set R is given by:

$$B(u \mid R) = \mathbb{E}\left[\delta_q\left(u; a_u^R\right)\right] \left(b(u) - \sum_{v \in \bar{D}_u^R} b(v)\right).$$
(8)

*Proof.* Notice that for all nodes  $v \in R \setminus \overline{D}_u^R$  the lowest ancestor  $a_v^R$  of v in R remains unchanged in  $R \cup \{u\}$ . On the other hand, for each node  $v \in \overline{D}_u^R$  we have  $a_v^R = a_u^R$ . Thus, using Lemmas 1 and 5, we have:

$$\begin{split} B(u \mid R) &= B(R \cup \{u\}) - B(R) \\ &= \sum_{v \in R \cup \{u\}} E[\delta_q(v; R \cup \{u\})] \, b(v) \\ &- \sum_{v \in R} E[\delta_q(v; R)] \, b(v) \\ &= E[\delta_q(u; R \cup \{u\})] \, b(u) \\ &+ \sum_{v \in \bar{D}_u^R} (E[\delta_q(v; R \cup \{u\})] - E[\delta_q(v; R)]) \, b(v) \\ &+ \sum_{v \in R \setminus \bar{D}_u^R} (E[\delta_q(v; R \cup \{u\})] - E[\delta_q(v; R)]) \, b(v) \\ &\stackrel{L.1}{=} E[\delta_q(u; a_u^R)] \, b(u) \\ &+ \sum_{v \in \bar{D}_u^R} (E[\delta_q(v; u)] - E[\delta_q(v; a_u^R)]) \, b(v) \\ &\stackrel{L.5}{=} E[\delta_q(u; a_u^R)] \left( b(u) - \sum_{v \in \bar{D}_u^R} b(v) \right). \end{split}$$

The main result of this section is the following.

**Lemma 7.** The benefit function  $B : 2^V \to \mathbb{R}_{\geq 0}$  is monotone and submodular.

*Proof.* We will first show that the benefit function B is monotone, i.e.,  $B(u | R) \ge 0$  for any given  $R \subseteq V$  and  $u \in V \setminus R$ . In light of Lemma 6, it suffices to show that  $b(u) \ge \sum_{v \in \bar{D}_u^R} b(v)$  for any u and for any possible set  $\bar{D}_u^R$  of its descendants whose lowest ancestor in  $R \cup \{u\}$  is u. Notice that for any node  $v \in \bar{D}_u^R$ , by definition we have  $path(v, u) \cap R = \emptyset$ , which means that no ascendant or descendant of v can be in  $\bar{D}_u^R$ . Now, remember that by definition we have:

$$b(u) = \sum_{x \in T_u} c(x) \,.$$

Using this definition, we equivalently have

$$b(u) = c(u) + b(\ell(u)) + b(r(u)), \qquad (9)$$

which implies that the utility of a parent node is always greater than the sum of the utilities of its children. Given also that for any  $v \in \overline{D}_u^R$ , no ascendant or descendant of v can be in  $\overline{D}_u^R$ , we have

$$\sum_{v\in \bar{D}^R_u\cap T_{\ell(u)}} b(v) \leq b(\ell(u)) \ \text{ and } \ \sum_{v\in \bar{D}^R_u\cap T_{r(u)}} b(v) \leq b(r(u)) \,.$$

and therefore

$$\begin{split} b(u) &\geq b(\ell(u)) + b(r(u)) \\ &\geq \sum_{v \in \bar{D}_u^R \cap T_{\ell(u)}} b(v) + \sum_{v \in \bar{D}_u^R \cap T_{r(u)}} b(v) = \sum_{v \in \bar{D}_u^R} b(v) \,, \end{split}$$

concluding the proof of monotonicity.

We proceed to show that B is submodular, i.e., that for any  $R \subseteq S \subseteq V$  and  $u \in V \setminus S$ , we have  $B(u \mid R) \geq B(u \mid S)$ . For any given R and node  $w \notin R$ , let  $S = R \cup \{w\}$ . We consider two cases: (i)  $w \in A_u$ , or (ii)  $w \in T_u$ . Notice that the case of w being neither an ancestor or descendant of u is trivial, since we would then have  $B(u \mid R) = B(u \mid S)$ .

First consider the case  $w \in A_u$ . In this case, it could be that either (i)  $w \in path(u, a_u^R)$ , which implies  $w = a_u^S$ , or (ii)  $w \in path(a_u^R, \epsilon)$  which means that the lowest ancestor of node u in S is the same as in R. It is easy to see that in the latter case we have  $B(u \mid R) = B(u \mid S)$ , hence, we only consider the case in former. Notice that  $w = a_u^S$  implies that  $a_u^R \in A_w$ , which, by Lemma 5, further implies that  $E[\delta_q(a_u^R; \emptyset)] \leq E[\delta_q(w; \emptyset)]$ . Then we have:

$$\begin{split} \mathbf{E} \Big[ \delta_q \big( u; a_u^R \big) \Big] &= \mathbf{E} [\delta_q (u; \emptyset)] - \mathbf{E} \Big[ \delta_q \big( a_u^R; \emptyset \big) \Big] \\ &\geq \mathbf{E} [\delta_q (u; \emptyset)] - \mathbf{E} [\delta_q (w; \emptyset)] \\ &= \mathbf{E} [\delta_q (u; w)] \,. \end{split}$$

Hence, by Lemma 6 we have:

$$B(u \mid R) = \mathbf{E} \left[ \delta_q \left( u; a_u^R \right) \right] \left( b(u) - \sum_{v \in \bar{D}_u^R} b(v) \right)$$
  
$$\geq \mathbf{E} \left[ \delta_q(u; w) \right] \left( b(u) - \sum_{v \in \bar{D}_u^R} b(v) \right)$$
  
$$= B(u \mid S) \, .$$

Now we consider the case  $w \in T_u$ . In this case, if  $w \notin \overline{D}_u^S$  then it trivially follows that  $B(u \mid R) = B(u \mid S)$ , hence, we only consider the case in which  $w \in \overline{D}_u^S$ . Notice that if  $w \in \overline{D}_u^S$  then either (i)  $T_w \cap \overline{D}_u^R = \emptyset$ , or (ii)  $T_w \cap \overline{D}_u^R \neq \emptyset$ . First, consider the case  $T_w \cap \overline{D}_u^R = \emptyset$  which implies that  $\overline{D}_u^S = \overline{D}_u^R \cup \{w\}$ . Then we have:

$$B(u \mid R) = \mathbf{E} \left[ \delta_q \left( u; a_u^R \right) \right] \left( b(u) - \sum_{v \in \bar{D}_u^R} b(v) \right)$$
  

$$\geq \mathbf{E} \left[ \delta_q \left( u; a_u^R \right) \right] \left( b(u) - \sum_{v \in \bar{D}_u^R \cup \{w\}} b(v) \right)$$
  

$$= B(u \mid S).$$

Next, consider the case  $T_w \cap \overline{D}_u^R \neq \emptyset$ . In this case, it holds that  $\overline{D}_w^R = \{v \in \overline{D}_u^R : path(v, u) \cap S = w\}$  and  $\overline{D}_u^S = (\overline{D}_u^R \setminus \overline{D}_w^R) \cup \{w\}$ . Remember that, as given by Eq. 9, the utility of a parent node is always greater than the sum of

# Algorithm 2 Greedy Algorithm

1:  $R \leftarrow \emptyset$ 2: while |R| < k do 3:  $u \leftarrow \underset{v \in V \setminus R}{\operatorname{arg max}} B(R \cup \{v\}) - B(R)$ 4:  $R \leftarrow R \cup \{u\}$ 5: return R

utilities of its children. Given also that, for any  $v \in \overline{D}_w^R$ , no ascendant or descendant of v can be in  $\overline{D}_w^R$ , we have

$$b(w) \geq \sum_{v \in \bar{D}_w^R} b(v) \,,$$

which implies that  $\sum_{v \in \bar{D}_u^R} b(v) \leq \sum_{v \in \bar{D}_u^S} b(v)$ , since we have  $\bar{D}_u^S = (\bar{D}_u^R \setminus \bar{D}_w^R) \cup \{w\}$ . Thus, we have:

$$B(u \mid R) = E\left[\delta_q(u; a_u^R)\right] \left(b(u) - \sum_{v \in \bar{D}_u^R} b(v)\right)$$
  

$$\geq E\left[\delta_q(u; a_u^R)\right] \left(b(u) - \sum_{v \in \bar{D}_u^S} b(v)\right)$$
  

$$= B(u \mid S).$$

This concludes the proof.

Consider now the greedy algorithm that creates a solution set incrementaly, each time adding the node with the highest marginal benefit into the solution set until the cardinality budget is consumed, as shown in Algorithm 2. It is easy to show that the algorithm comes with a constant factor approximation guarantee.

**Theorem 3.** Algorithm 2 achieves an approximation guarantee of (1 - 1/e).

*Proof.* As shown in Lemma 7, the non-negative benefit function B is monotone and submodular. Hence, the (1 - 1/e) approximation guarantee for the greedy method follows from the classic result of Nemhauser et al. [21].

## V. EXTENSIONS

## A. Space budget constraints

The algorithms presented in the previous section address Problem 2, where budget k specifies the number of nodes to materialize. A more practical scenario is Problem 1, where a budget K is given on the total space required to materialize the selected nodes. In this case, for each node u of the elimination tree T the space  $s_u$  required to materialize the probability table at node u is given as input. Both algorithms, dynamic-programming and greedy, are extended to address this more general version of the problem. The extension is fairly standard, and thus we describe it here only briefly.

For the dynamic-programming algorithm the idea is to create an entry  $F(u, \kappa, v)$  for nodes u and v, and with index  $\kappa$  taking values from 1 to min{ $K, S_u$ }, where  $S_u$  is the total

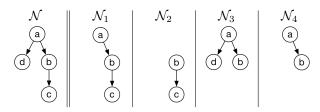


Fig. 3. The input Bayesian network  $\mathcal{N}$  and some of its sub-networks. Some variables in  $\mathcal{N}$  may be redundant for the evaluation of some queries, allowing us to perform computations over "shrunk" networks.

space required to materialize the probability tables of all nodes in  $T_u$ . We then evaluate  $F(u, \kappa, v)$  as the maximum benefit over all possible values  $\kappa_\ell$  and  $\kappa_r$  such that  $\kappa_\ell + \kappa_r = \kappa - s_u$ , where  $s_u$  is the space required to materialize node u.

The modified algorithm provides the exact solution in  $\mathcal{O}(nhK^2)$  running time. Note, however, that unlike the previous case (Problem 2) where k is bounded by n, the value of K is not bounded by n. As the running time is polynomial in the value of K, which is specified by  $\mathcal{O}(\log K)$  bits, it follows that the algorithm is *pseudo-polynomial*. However, the technique can be used to obtain a fully-polynomial approximation scheme (FPTAS) by rounding all space values into a set of smaller granularity and executing the dynamic programming algorithm using these rounded values.

For the greedy algorithm, in each iterative step we select to materialize the node u that maximizes the *normal-ized marginal gain*  $(B(R \cup \{u\}) - B(R))/s_u$ . The modified greedy algorithm has the same running time and approximation guarantee  $(1 - \frac{1}{e})$  [22].

#### B. Accounting for redundant variables

In our algorithms so far we have considered a *fixed* elimination tree T and elimination order  $\sigma$ . The elimination tree T specifies the order in which sums-of-products evaluations are performed, with one summation for *every variable* in  $\mathcal{N}$ . One can observe, however, that it is *not* necessary to involve *every variable* in the evaluation of a query. For example, for the Bayesian network  $\mathcal{N}$  shown in Figure 3, the query  $q_1 = \Pr(b = b_0, c)$  can be computed from the sub-network  $\mathcal{N}_1 \subseteq \mathcal{N}$ , while the query  $q_2 = \Pr(c \mid b = b_0)$  can be computed from the sub-network  $\mathcal{N}_2 \subseteq \mathcal{N}$ .

Previous work [5], [8], [23] provides methods to determine the variables that are *redundant* for the evaluation of a query q allowing us to perform computations based on a "shrunk" Bayesian network. The characterization of variables into redundant and non-redundant is given in Theorem 4, based on the following two definitions.

**Definition 7** (Moral graph [5]). The moral graph  $\mathcal{M}$  of a Bayesian network  $\mathcal{N}$  is the undirected graph that results from  $\mathcal{N}$  after dropping edge directions and adding one edge for all pairs of nodes that share a common child.

#### **Definition 8** (*m*-separated variables [5]). *Two*

variables a and b in a Bayesian network N are said to be *m*-separated by variables U if removing U from the moral

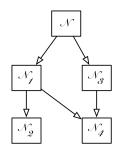


Fig. 4. Instance of a lattice of Bayesian networks, for the networks that appear in Figure 3.

graph  $\mathcal{M}$  of  $\mathcal{N}$  leaves no (undirected) path between a and b in  $\mathcal{M}$ . This property is denoted as sep(a, b, U).

**Theorem 4** (Redundant Variables [5]). Let  $\mathcal{N}$  be a Bayesian network and  $q = \Pr(X_q, Y_q = \mathbf{y}_q \mid Y'_q = \mathbf{y}'_q)$  a query. Let Abe the union of ancestors in  $\mathcal{N}$  of all variables in q:

$$A = \bigcup_{x \in X_q \cup Y_q \cup Y_q'} A_x.$$

Also, let  $R_m$  be all variables outside A, i.e.,  $R_m = X \setminus A$ , and  $R_c$  all ancestor nodes A that are m-separated from  $X_q \cup Y_q$  by  $Y'_q$ , i.e.,

$$R_c = \{a \in A \mid \text{sep}(a, b, Y'_a) \text{ for all } b \in X_q \cup Y_q\}.$$

The variables in  $R = R_m \cup R_c$  are redundant, and no other variables are redundant.

Given a Bayesian network  $\mathcal{N}$  and a query q we write  $\operatorname{shrink}(q, \mathcal{N})$  (or  $\operatorname{shrink}(q)$  when  $\mathcal{N}$  is understood from the context) to denote the Bayesian network that results from the removal of all redundant variables as per Theorem 4. We can evaluate the query q on a shrunk Bayesian network  $\mathcal{N}_s$ , such that  $\operatorname{shrink}(q) \subseteq \mathcal{N}_s \subseteq \mathcal{N}$ , by building an elimination tree T' on  $\mathcal{N}_s$  and obtain immediate efficiency gains. However, the elimination tree T' that is built on  $\mathcal{N}_s$  codifies different computations than the tree T built on  $\mathcal{N}$ , even if  $T' \subseteq T$ . Therefore, the tables of factors we materialize for T using the algorithms of Section IV do not generally correspond to factor tables for T'. In the next section we discuss how to address the issue of evaluating different queries while accounting for redundant variables.

**Redundancy-aware scheme.** The main idea of our *redundancy-aware scheme* is to materialize different probability tables for a set of "shrunk" Bayesian networks obtained through removal of redundant variables. The scheme consists of the following components:

Lattice of Bayesian networks. Consider a set of Bayesian networks  $\mathcal{L} = \{\mathcal{N}_0, \mathcal{N}_1, \mathcal{N}_2, \dots, \mathcal{N}_\ell\}$  that includes the input Bayesian network  $\mathcal{N} = \mathcal{N}_0$  and  $\ell$  of its subnetworks, each of which is induced by a subset of variables:

$$\mathcal{N}_0 = \mathcal{N}; \ \mathcal{N}_i \subseteq \mathcal{N}, \text{ for all } i = 1, \dots, \ell.$$

The set  $\mathcal{L}$  can be represented as a lattice where edges are added between each network and its maximal subnetworks in  $\mathcal{L}$  (see an example in Figure 4).

# Algorithm 4 Map( $\mathcal{L}, q$ )

1: Let  $S := \operatorname{shrink}(q)$ 2: Let  $Q := [\mathcal{N}]$ 3: Let  $\mathcal{N}_s := \mathcal{N}$ 4: while  $Q \neq \emptyset$  do 5:  $\mathcal{N}' = \operatorname{deque}(Q)$ 6: if  $||\mathcal{N}'|| < \mathcal{N}_s$  then 7: if  $S \subseteq \mathcal{N}'$  then 8:  $\mathcal{N}_s := \mathcal{N}'$ 9: for  $\mathcal{N}'' \in \operatorname{children}(\mathcal{N}')$  do 10: enque $(\mathcal{N}'', Q)$ 

**Query-network mapping.** Consider a function  $M : \mathcal{Q} \to \mathcal{L}$ (where  $\mathcal{Q}$  is the set of all possible queries) that maps a query  $q \in \mathcal{Q}$  to a Bayesian network  $\mathcal{N}_i \in \mathcal{L}$  from which the answer to q can be computed exactly. Notice that there is always such a Bayesian network in the lattice, namely the input Bayesian network  $\mathcal{N}_0 = \mathcal{N}$ .

Query workloads. Each Bayesian network  $\mathcal{N}_i \in \mathcal{L}$  is associated with a query workload, characterized by: (i) the probability  $\pi_i$  that a random query is mapped to  $\mathcal{N}_i$ ; (ii) a probability distribution  $\Pr_i(q) = \Pr(q \mid \mathcal{N}_i)$  over the queries that are mapped to  $\mathcal{N}_i$ .

We now discuss how the scheme operates and how its components are built. When a query arrives it is mapped to one network in the lattice from which its value is computed exactly. As we discuss below, this mapping operation can be performed efficiently. In this scheme, offline optimization considerations include the choice of networks to include in the lattice, as well as the materialization of factors for each network. We discuss them below.

An algorithm for query-network mapping. Algorithm 4 finds the smallest Bayesian network  $\mathcal{N}_s$  in the lattice such that  $\operatorname{shrink}(q) \subseteq \mathcal{N}_s \subseteq \mathcal{N}$  that can be used to answer a query q. The algorithm proceeds as follows: first, at line 3, it computes the smallest shrunk network  $\mathcal{S} = \operatorname{shrink}(q)$  that can be used to answer query q exactly; then, it performs a breadth-first-search on the lattice  $\mathcal{L}$  starting from the top element but does not extend search paths on which it encounters networks  $\mathcal{N}'$  that do not include  $\mathcal{S}$  as subnetwork.

To test whether  $S \subseteq N'$ , it is sufficient to test whether the intersection of the (labeled) edge-sets of the two networks is not empty, which can be done in time  $\mathcal{O}(|E|\log(|E|))$ . The algorithm finds the correct network in the lattice since, by construction, if it has visited a Bayesian network N' that contains the target  $N_s$  as subnetwork, there is a path from N'to  $N_s$ , and this condition holds for the best (smallest Bayesian network that contains S) discovered up to any point during the execution of the algorithm. The total running time in terms of subnetwork tests is  $\mathcal{O}(\ell |E| \log(|E|))$ .

**Building the lattice.** We build the lattice  $\mathcal{L}$  off-line, in three phases. During the first phase, we consider the full lattice  $\mathcal{L}^+$  that includes all sub-networks of  $\mathcal{N}$  and estimate the probability  $\rho_i$  that a random query q has  $\mathcal{N}_i = \operatorname{shrink}(q) \in \mathcal{L}^+$ 

as its corresponding "shrunk" network. Notice that, for the full lattice,  $\rho_i$  is also the probability that a random query is mapped by Algorithm 4 to Bayesian network  $\mathcal{N}_i \in \mathcal{L}^+$ . In practice, we consider a sample of queries q (either from a query-log or a probabilistic model) and estimate  $\rho_i$  as the relative frequency with which network  $\mathcal{N}_i$  is the "shrunk" network that can be used to evaluate q.

During the second phase, we choose a small number  $\ell$  of networks from  $\mathcal{L}^+$  to form lattice  $\mathcal{L}$ . We want to build a lattice of networks that captures well the distribution  $\rho$ . In practice, we use a greedy approach, successively choosing to add to  $\mathcal{L}$  the network that optimizes the utility of the lattice. During the third phase, we follow an approach similar to the first phase to estimate anew the probability  $\pi_i$  that a random query q has  $\mathcal{N}_i = \operatorname{shrink}(q) \in \mathcal{L}$  as its corresponding "shrunk" Bayesian network, as well as the probability distribution  $\operatorname{Pr}_i(q) = \operatorname{Pr}(q \mid \mathcal{N}_i)$  over the queries q that are mapped to  $\mathcal{N}_i$ .

**Optimal materialization.** Given the set  $\mathcal{L}$  of networks contained in the lattice, a query workload  $(\pi_i, \Pr_i(q))$  over the networks, and a budget k, we wish to materialize  $k_i$  factors for Bayesian network  $\mathcal{N}_i$ , with  $\sum_{i=0}^{\ell} k_i \leq k$ , so that  $G(\{k_i\}) = \sum_{i=0}^{\ell} \pi_i B_i(k_i)$  is maximized, where  $B_i(k_i)$  is the optimal benefit obtained by solving problem 2 for Bayesian network  $\mathcal{N}_i$  with budget  $k_i$ . Let  $OPT_{m,k}$  be the optimal value of  $G(\cdot)$  for the first m networks of  $\mathcal{L}$ , with budget k. Then the following equation holds

$$OPT_{m+1,k} = \max\{\pi_{m+1}B_i(\kappa) + OPT_{m,k-\kappa}\},\$$

and defines a dynamic-programming algorithm to compute the optimal materialization over a set of networks  $\mathcal{L}$ .

## VI. EXPERIMENTS

Our empirical evaluation has two parts. In the first part, we evaluate the benefits of materialization for variable elimination. As explained in Section III, we consider materializing only factors resulting from joins and variable summations. In the second part, we compare our approach with two junction tree-based inference algorithms, which also rely on materialization. In what follows, we first describe the experimental setup (Sec. VI-A) and then the results (Sec. VI-B).

## A. Setup

**Datasets.** We use real-world Bayesian networks (see Table I for statistics). Column "parameters" refers to the number of entries of the factors that define the corresponding Bayesian network. PATHFINDER [24] is used in an expert system that assists surgical pathologists with the diagnosis of lymph-node diseases. DIABETES [26] models insulin dose adjustment. MILDEW is used to predict the necessary amount of fungicides against mildew in wheat. LINK [27] models the linkage between a gene associated with a rare heart disease (the human LQT syndrome) and a genetic marker gene. MUNIN [28] is used in an expert electromyography assistant. MUNIN#1 and MUNIN#2 are two subnetworks of MUNIN. ANDES [25] is

TABLE I STATISTICS OF BAYESIAN NETWORKS.

Network	nodes	edges	parameters	avg. degree
MILDEW	35	46	$547\mathrm{K}$	2.63
PATHFINDER [24]	109	195	98 K	2.96
MUNIN#1	186	273	19 K	2.94
ANDES [25]	220	338	$2.3 \mathrm{K}$	3.03
DIABETES [26]	413	602	461 K	2.92
Link [27]	714	1125	20 K	3.11
MUNIN#2 [28]	1003	1244	84 K	2.94
MUNIN [28]	1041	1397	98 K	2.68
TPCH#1	17	17	$1.5 \mathrm{K}$	2.00
TpcH#2	31	31	$7.4\mathrm{K}$	2.00
ТрсН#З	38	39	$355\mathrm{K}$	2.05
TPCH#4	35	37	$27\mathrm{K}$	2.11

used in an intelligent tutoring system that teaches Newtonian physics to students. The TPCH Bayesian networks were learned from TPCH data, following Tzoumas et al. [15]. When necessary due to the page limit, we show results only on a subset of datasets, implying that the results are similar on the rest. All datasets are publicly available online.<sup>1</sup>

Elimination order. As explained in Section III, elimination trees are determined by the given variable-elimination order. However, finding the optimal order is NP-hard [29], and several heuristics have been proposed. Among these heuristics, greedy algorithms perform well in practice [30]. Given a Bayesian network  $\mathcal{N}$ , a greedy algorithm begins by initializing a graph  $\mathcal{H}$  from the "moralization" of  $\mathcal{N}$ , i.e., by connecting the parents of each node and dropping the direction of the edges. Then at the *i*-th iteration, a node that minimizes a heuristic cost function is selected as the *i*-th variable in the ordering. The selected variable is then removed from  $\mathcal{H}$  and undirected edges are introduced between all its neighbors in  $\mathcal{H}$ . In this paper, we consider heuristics where the cost of a node is: min-neighbors (MN): the number of neighbors it has in  $\mathcal{H}$ ; *min-weight* (MW): the product of domain cardinalities of its neighbors in H; min-fill (MF): the number of edges that need to be added to  $\mathcal{H}$  due to its removal; and weighted-minfill (WMF): the sum of the weights of the edges that need to be added to  $\mathcal{H}$  due to its removal, where the weight of an edge is the product of the domain cardinalities of its endpoints [29].

Table II shows statistics for the factors in the elimination trees created under orders generated by the aforementioned heuristics. For each Bayesian network, we select the elimination order that induces the smallest average parameter size and use the maximum parameter size as a tie-breaker. Table III reports statistics of the elimination trees obtained from the chosen elimination order for each dataset.

**Query workload.** The problem we consider assumes a query workload, i.e., a probability distribution Pr(q) of queries q. In practice, it is reasonable to consider a setting where one has access to a historical query log. In the absence of such a log for the networks of Table I, we consider queries  $q = Pr(X_q, Y_q = \mathbf{y}_q)$ , where  $Y_q = \emptyset$  and all variables are either free  $(X_q)$ 

TABLE II PARAMETER SIZE OF FACTORS CREATED WITH DIFFERENT ELIMINATION ORDERS (K: THOUSAND, M: MILLION, T: TRILLION).

	М	MN MF		IF	WMF		MW	
Network	avg	max	avg	max	avg	max	avg	max
MILDEW	15 K	170 K	10 K	170 K	57 K	1 M	966 K	19 M
PATHFINDER	570	16 K	568	16 K	643	16 K	$> 1 \mathrm{T}$	$> 1 \mathrm{T}$
Munin#1	749 K	59 M	375 K	39 M	367 K	39 M	$> 1 \mathrm{T}$	$> 1 \mathrm{T}$
ANDES	2 K	131 K	1.4 K	66 K	1.4 K	66 K	> 1  T	$> 1 \mathrm{T}$
DIABETES	9 K	194 K	4 K	194 K	325 K	33 M	$> 1 \mathrm{T}$	$> 1 \mathrm{T}$
Link	109 K	17 M	31 K	4 M	633 K	268 M	$> 1 \mathrm{T}$	$> 1 \mathrm{T}$
Munin#2	40 K	31 M	1.7 K	168 K	1.8 K	168 K	> 1  T	$> 1 \mathrm{T}$
MUNIN	9.5 K	588 K	5 K	392 K	3 K	112 K	$> 1 \mathrm{T}$	$> 1 \mathrm{T}$
TpcH#1	144	48	144	48	144	48	144	39
Трсн#2	400	60	400	60	400	60	280	39
Трсн#3	937 K	30 K	937 K	30 K	112 K	6 K	4 K	300
TPCH#4	1 K	230	1 K	230	1 K	195	1 K	176

TABLE III STATISTICS OF ELIMINATION TREES.

Tree	nodes	height	max.# children
MILDEW (MF)	70	17	3
PATHFINDER (MF)	218	12	54
MUNIN#1 (WMF)	372	23	7
ANDES (MF)	440	38	5
DIABETES (MF)	826	77	4
LINK (MF)	1 4 2 8	56	15
MUNIN#2 (MF)	2006	23	8
MUNIN (WMF)	2082	24	8
TPCH#1 (MW)	34	8	3
TPCH#2 (MW)	62	11	5
TPCH#3 (MW)	76	13	5
TPCH#4 (MW)	70	11	4

or summed-out  $(Z_q)$ . Note that the setting  $Y_q = \emptyset$  is a worstcase scenario that leads to computationally intensive queries, since, by not selecting any subsets of rows associated with  $Y_a = \mathbf{y}_a$  we need to generate larger factors. We consider two workload schemes. In the first scheme we consider uniform workloads, where each variable has equal probability to be a member of  $X_q$ . For each dataset, we generate a total of 250 random queries, with 50 queries for each query size  $r_q$ , i.e.,  $r_q = |X_q| \in [1, 5]$ . In the second scheme we consider skewed workloads, where the variables appearing earlier in the elimination ordering are more likely to appear among the summed-out variables  $Z_q$ . Specifically, a variable that appears  $\ell$  levels above another in T is  $\ell$  times more likely to be placed among the free variables  $X_q$ . We do not show results for workload distributions with opposite skew: since we focus on materialized tables that involve only summed-out variables, it is easy to see that having free variables close to the leaves of the elimination tree T would usually render them not useful.

**Cost values.** To solve Problem 2, we must assign partial cost values c(u) to the nodes u of elimination trees. Cost must represent the running time of computing the corresponding factor from its children in the elimination tree. Following the time-complexity analysis of Koller et al. [29] for tabular-factor representations, we estimate c(u) to be proportional to the cost of the corresponding natural join operation. We implement

<sup>&</sup>lt;sup>1</sup>See https://github.com/aslayci/qtm for the TPCH datasets and http://www. bnlearn.com/bnrepository/ [4] for the rest.

TABLE IV AVERAGE QUERY PROCESSING TIMES IN SECONDS IN UNIFORM-WORKLOAD SCHEME, WHEN NO MATERIALIZATION IS USED.

Network	$r_q = 1$	$r_q = 2$	$r_q = 3$	$r_q = 4$	$r_q = 5$	all
MILDEW	11.2	33.5	97.5	122.7	177.3	77.0
PATHFINDER	0.2	0.2	0.2	0.3	0.4	0.2
Munin#1	319.4	408.4	474.7	656.6	767.2	438.2
ANDES	1.1	1.6	2.6	4.8	7.6	3.5
DIABETES	18.0	95.7	332.3	621.0	801.9	162.3
Link	119.4	215.8	313.8	391.1	532.0	287.1
Munin#2	7.1	11.6	14.5	12.9	25.8	14.4
MUNIN	15.1	16.7	25.8	30.3	38.5	25.3
TpcH#1	0.1	0.1	0.1	0.2	2.1	0.5
TpcH#2	0.1	0.1	0.6	2.9	15.5	3.8
TpcH#3	3.7	5.9	37.3	81.9	183.7	50.9
TpcH#4	0.2	0.7	2.9	25.5	28.2	8.7

joins using the one-dimensional representation of factor tables described by Murphy [31]. For this implementation, the cost of the natural join operation is twice the resulting size of join, which can be calculated from the sizes of the joined tables without actually performing the join. We confirm empirically that the cost estimates align almost perfectly with the corresponding execution times (Pearson  $\rho \geq 0.99$ ).

Algorithms. We compare with other inference algorithms:

(i) Junction tree (JT). Following Lauritzen et al. [8] the tree is calibrated by precomputing and materializing the joint probability distributions for each of its nodes. As discussed in Section II, this supports efficient evaluation of all the queries in which the query variables belong to the same tree node.

(ii) Indexed junction tree (IND). We implement the approach of Kanagal and Deshpande [12], which makes use of a hierarchical index built on the calibrated junction tree. As discussed in Section II, this index contains additional (materialized) joint probability distributions for speeding up "out-of-clique" queries. Index construction requires to specify a parameter denoting the maximum possible size for a potential to be materialized. We set this parameter in terms of total number of entries in a potential by considering candidate values  $\{250, 10^3, 10^5\}$  and selecting the one resulting in smallest median query processing cost for each dataset under uniform workload. We compute the cost of these algorithms as done for variable elimination following Koller et al. [29] and confirm that the cost estimates align perfectly with the execution times (Pearson  $\rho \ge 0.98$ ).

**Execution system.** Experiments were executed on a 64-bit SUSE Linux Enterprise Server with Intel Xeon 2.90 GHz CPU and 264 GB memory. Our implementation is online.<sup>2</sup>

## B. Results

**Improvement over Variable Elimination.** We first report the performance gains that materialization brings to variable elimination. Results for the uniform scheme are shown in Figure 5. Each plot corresponds to one dataset, with the x-axis showing the number of factors that are materialized (budget k) and the y-axis showing the cost savings in query time, expressed as a percentage of the query time when no materialization is used. The reported savings are averages over the query workload and each bar within each plot corresponds to a different query size  $r_q$ . The numbers on the bars indicate the percentage of cost savings relative to the materialization of all the factors in the tree in the uniform-workload scheme.

We observe in Figure 5 that, consistently in all datasets, a small number of materialized factors can achieve cost savings almost as high as in the case of materializing all factors. This result is expected as the submodularity property of the benefit function implies a diminishing-returns behavior. This result is also desirable as it shows that we can achieve significant benefit by materializing only a small number of factors. Another observation, common to all datasets, is that, as the number  $r_q$  of variables in a query increases, the savings from materialization decrease. Given our choice of limiting the materialization operation to factors that involve only joins and variable summation, this trend is expected: with higher  $r_q$ , the probability that a materialized factor does not contain any free variable in its subtree decreases, limiting the benefit.

The datasets where we observe considerably small savings are MUNIN#1, ANDES, LINK, and DIABETES. In all these datasets except DIABETES, we find that a small number of factors contribute to the largest part of the computational cost when k = 0, due to their large number of entries: we observe that 5 out of 372 factors in MUNIN#1 and 6 out of 1428 factors in LINK contribute to almost 90% of the computational cost, while for ANDES, 5 out of 440 factors contribute to 75%. This suggests that the same computational burden of creating these large factor tables carries to the case of k > 0 whenever none of the materialized factors are useful. We indeed observe that the average cost savings, among the queries in which the variables associated to these large factors are summed out, is greater than 90% in these datasets. On the other hand, for DIABETES, we find that the number of entries in the factor tables are almost uniformly distributed, however, the structure of the elimination tree has large chain components, as reflected by its larger height relative to other similar-sized trees, which makes it rare for any chosen factor to be useful. In Table IV we report the average query-processing times when no materialization is used (i.e., k = 0) under the uniform-workload scheme. We observe that the running time increases with the number  $r_q$  of free variables in a query. This is expected as free variables lead to larger factor tables during variable elimination. Figure 6 reports the average cost savings per query size for varying number of materialized factors in the skewed-workload scheme. As in the case of uniform-workload scheme, we observe that a small number of materialized factors can achieve cost savings almost as well as in the case of materializing all the factors of the elimination tree in the skewed-workload scheme. We also observe that, while the relative performance of materialization, indicated by the numbers on the bars, does not differ significantly between the uniform- and skewed-workload schemes, the savings over the case of no materialization significantly improves in the

<sup>&</sup>lt;sup>2</sup>https://github.com/aslayci/qtm

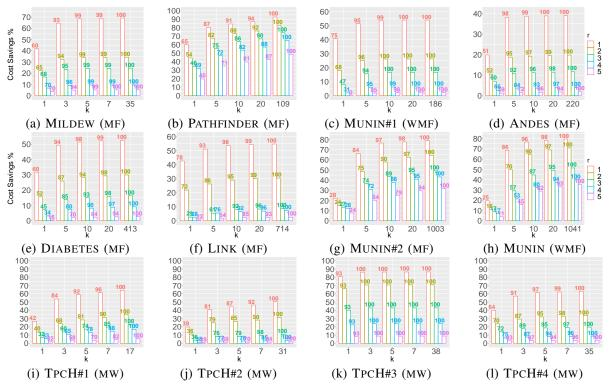


Fig. 5. Cost savings per query size  $r_q$  in uniform-workload scheme. x-axis: number of materialized factors (budget k). y-axis: cost savings in query running time compared to no materialization. Numbers on the bars: the percentage of cost savings relative to the materialization of all factors.

skewed-workload scheme.

We report the overall comparison between the uniformand skewed-workload schemes in Figure 7. We observe that the performance gains due to materialization in the skewedworkload scheme are significantly higher than in the uniformworkload scheme for all the datasets. This trend is especially visible for the datasets MUNIN#1, ANDES, and LINK, all of which contain only a small number of factors contributing to the majority of the computational cost as explained before: we observed that these large factors reside in middle layers of their elimination trees, hence, are less likely to be associated to free variables in the skewed-workload scheme. Since a random set of free variables in the skewed-workload scheme are more likely to be associated to the ancestors of the materialized factors, it is expected that the skewed-workload scheme can obtain higher benefit from materialization. This observation suggests that constructing an elimination order that is tuned to a given query workload can provide significant boost to the query-processing performance. For MILDEW, average savings are slightly higher than 10% under the uniform-workload scheme: when we drill down to savings specific to query size, as provided in Figure 5, we see that for queries of size 1, 2, and 3, the savings are around 70%, 35%, and 25% respectively, and have a sharp decrease to under 10%for queries of size 4 and 5, resulting to an average around 10% over all queries. We remind that MILDEW has only 35 variables, which translate to a small elimination tree, making it especially hard to find useful factors for large value of  $r_q$ 

under the uniform workload. Savings improve significantly to an average of 50% in the skewed-workload scheme for MILDEW. On the other hand, for DIABETES, average savings under both workload schemes remain around 10%, due to the elimination tree having large chain components, limiting the extent we can exploit materialization. For the rest of the datasets, PATHFINDER, MUNIN#2, and MUNIN, we observe relatively high savings under both workload schemes, where average savings for k = 20 is 70% for PATHFINDER and 50% for the other two Bayesian networks. Overall, we observe that it is possible to obtain up to 99% savings with a small number of materialized factors in both schemes for each dataset.

**Comparison with junction tree algorithms.** We begin by comparing the computational costs for inference, i.e., query answering. Results for the uniform scheme are shown in Figure 8, where variable elimination with different levels of materialization is indicated by VE-k. The reported costs are averages over the query workload per query size  $r_q$ .

Figure 8 demonstrates that, for all the datasets, our proposed variable elimination with different levels of materialization is competitive with the junction tree algorithms (JT and IND) for  $r_q > 1$ , even with a very small materialization budget of k = 1. When  $r_q = 1$ , i.e., when there is only one query variable, JT and IND perform significantly better. This is expected, since the distribution of any single variable is readily available from the materialized junction tree. However for  $r_q > 1$ , VE-*k* has comparable performance to JT and IND – and, in fact, VE-*k* significantly outperforms the other algorithms in half of the

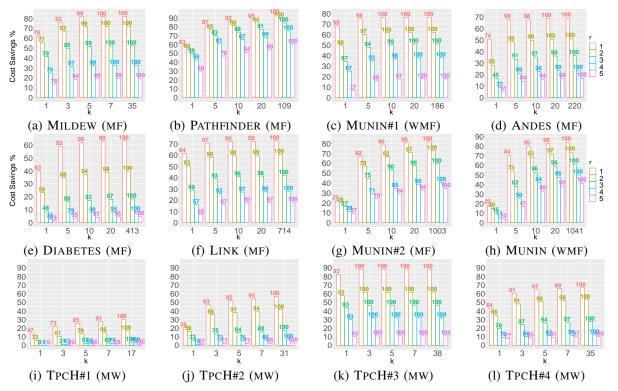


Fig. 6. Cost savings per query size  $r_q$  in skewed-workload scheme. x-axis: number of materialized factors (budget k). y-axis: cost savings in query running time compared to no materialization. Numbers on the bars: the percentage of cost savings relative to the materialization of all factors.

datasets, including the largest Bayesian networks MUNIN#2 and MUNIN. This is because in this case it is unlikely for the junction tree to have the joint distribution of  $r_q > 2$  variables readily available. Specifically, it is unlikely for the junction tree to contain a materialized joint distribution of exactly the  $r_q$ variables included in a given query. In such cases, the junction tree algorithm JT essentially performs variable elimination over the junction tree.

Figure 9 reports the comparison of the costs in the skewedworkload scheme. As in the case of uniform-workload scheme, we observe that for all the datasets, our proposed variable elimination with different levels of materialization is competitive with the junction tree algorithms (JT and IND) for  $r_q > 1$ , even with a very small materialization budget of k = 1. Figure 10 reports aggregate comparison of the algorithms in the uniform- and skewed-workload schemes.

Note that JT and IND are quite sensitive to the query variables, as indicated by the high variability in the costs for answering different queries. This is expected, as their performance depends on how far apart the query variables are located on the junction tree. On the other hand, VE-k is more robust under both workload schemes.

Additionally, we report the computational costs for the offline materialization phase in Table V. In particular, we report the disk space occupied by the materialized structures, along with the running time required for materialization. For our method, we report the results for VE-n, i.e., for the maximum possible budget k = n, where all the factors are materialized.

TABLE V MATERIALIZATION PHASE STATISTICS.

	Disk Space (MB)			Time (seconds)			
Network	VE-n	JT	IND	VE-n	JT	IND	
MILDEW	1.7	373	1354	5	18360	18360	
PATHFINDER	< 1	17	23	< 1	302	305	
Munin#1	317	NA	NA	270	NA	NA	
ANDES	4.1	70	78	2	3682	3686	
DIABETES	15	945	3286	2	41228	41247	
Link	245	3735	3824	100	98533	98647	
Munin#2	9	480	573	8	21348	21635	
MUNIN	14	2866	2972	16	110342	110645	
TpcH#1	< 1	< 1	< 1	0.01	0.306	0.322	
TpcH#2	< 1	< 1	< 1	0.02	1.866	1.882	
TpcH#3	< 1	NA	NA	0.02	NA	NA	
TPCH#4	< 1	4.7	6.9	0.02	106	107	

For JT, the costs concern the precomputation of the junction tree (the "calibration" phase). For IND, the costs concern both the junction tree and the additional index.

Table V demonstrates that VE-k significantly outperforms JT and IND both in terms of precomputation time and materialization volume. In fact, for MUNIN#1 and TPCH#3, the junction tree algorithms did not terminate after a two-daylong execution (NA entries in Table V). We conclude that, for settings that include large Bayesian networks and modest to large query sizes, a small level of materialization for variable elimination offers a significant advantage over junction tree based algorithms, as it provides efficient inference (Figures 8-10), as well as faster and lighter precomputation (Table V).

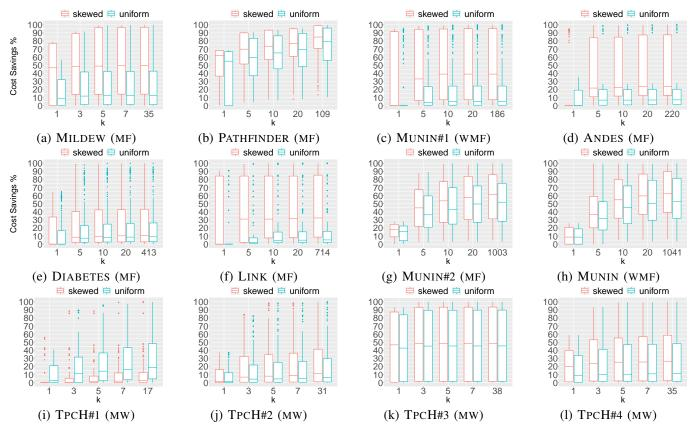


Fig. 7. Cost savings for uniform and skewed workloads. x-axis: budget k. y-axis: cost savings in query running time compared to no materialization.

Robustness. We experiment with settings where materialization is optimized for a training query workload  $\mathcal{P}$ , but the test queries are drawn from a different workload  $\mathcal{P}'$ . Specifically, we set  $\mathcal{P}$  to be either (i) uniform or (ii) skewed workload; and  $\mathcal{P}'$  to consist of queries from the uniform workload in proportion  $\lambda$  and from the skewed workload in proportion  $(1 - \lambda)$ , with varying  $\lambda \in [0, 1]$ . The results for both settings (i) and (ii) are shown in Figure 11 and 12, respectively. In both cases, we see that the performance decreases smoothly for increasingly uniform workload  $\mathcal{P}'$  (larger values of  $\lambda$ ). This happens because in both cases the materialized factors that benefit the queries are the ones that dominate the skewed workload, i.e., queries with variables near the root of the elimination tree. Overall, the results suggest that our approach is fairly robust to changes in the query distribution for both settings (i) and (ii). We see that the difference between the cost of VE-0 and VE-5 does not deviate drastically across the five workloads corresponding to different values of  $\lambda$ .

Despite the robustness of the proposed method, it is certainly appropriate to recompute the optimal materialization whenever the query distribution changes significantly. Thus, implementing a query-distribution drift-detection mechanism, which automatically prompts an update in the materialization strategy, would be a valuable extension of our framework.

**Sensitivity to elimination order.** Finally, we demonstrate the impact of elimination order on the quality of materialization.

We remind that the choice of elimination order is made heuristically based on factor sizes in the resulting elimination tree, i.e., before queries are actually executed. Figure 13 shows the query-answering cost for different orders. Boxplots are shown for VE-k with k = 0 (no materialization) and k = 5. Our results suggest that the choice of elimination order has significant impact on the performance of the variable elimination algorithm, with or without materialization. For example, MW often provides the poorest performance, and in some cases results in factors with trillion parameters as given in Table II, thus is not shown in Figure 13), while in TPCH networks the same order works remarkably well. Figure 13 shows that our heuristic choice of order based on average parameter size works well: the chosen order is frequently the best performing or close to the best. This means that a good order can be identified and bad orders avoided before queries are actually executed. Most importantly, notice that the *relative* performance of our method is not significantly affected by such choice. For instance, in the MILDEW dataset, MF is the best order and the difference with the other orders is considerable, but the relative savings do not vary considerably for different orders. A similar observation applies to other Bayesian networks.

#### VII. CONCLUSIONS

In this paper, we studied the problem of materializing intermediate relational tables created during the evaluation of

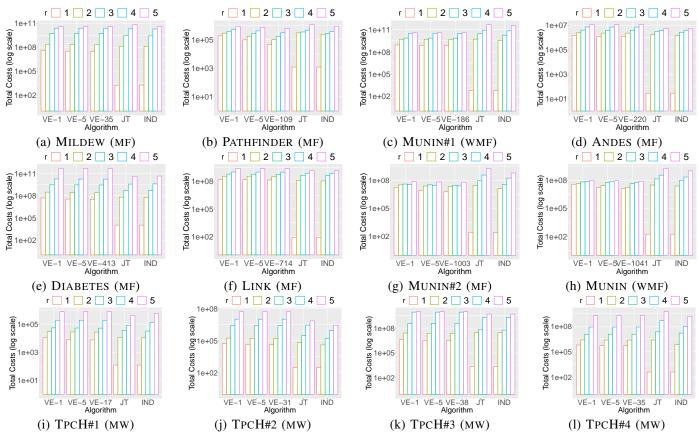


Fig. 8. Total costs per query size  $r_q$  in uniform-workload scheme for different algorithms.

queries over a Bayesian network using variable elimination. We presented efficient algorithms to choose the optimal tables under a budget constraint for a given query workload and variable-elimination order. Our experiments show that appropriate materialization can offer significant inference speed-up and competitive advantages over junction-tree algorithms.

Our work contributes to the growing research on datamanagement issues in machine-learning systems [32]. One direction for future work is to adapt our framework to other concise factor representations, such as arithmetic circuits [10], [14] and sum-product networks [11] or junction trees [12]. Moreover, in the context of specific applications such as AQP, it is crucial to investigate the maintenance of the materialized factors in the presence of updates. Finally, while the proposed method is shown to be quite robust with respect to changes of the query distribution, it will be valuable to implement a driftdetection mechanism, which automatically prompts an update in the materialization strategy.

#### REFERENCES

- [1] C. Bishop, "Model-based machine learning," *Philosophical Transactions of the Royal Society A*, vol. 371, no. 1984, 2013.
- [2] L. Getoor, B. Taskar, and D. Koller, "Selectivity estimation using probabilistic models," in ACM SIGMOD Record, vol. 30, 2001.
- [3] J. Pearl, Probabilistic reasoning in intelligent systems: Networks of plausible inference. Elsevier, 2014.
- [4] M. Scutari and J.-B. Denis, Bayesian networks with examples in R, 2014.
- [5] N. Zhang and D. Poole, "A simple approach to Bayesian network computations," in *Canadian Conference on Artificial Intelligence*, 1994.

- [6] —, "Exploiting causal independence in Bayesian network inference," Journal of Artificial Intelligence Research, vol. 5, 1996.
- [7] F. Jensen et al., An introduction to Bayesian networks, 1996.
- [8] S. Lauritzen and D. Spiegelhalter, "Local computations with probabilities on graphical structures and their application to expert systems," *Journal of the Royal Statistical Society*, vol. 50, no. 2, 1988.
- [9] A. Darwiche, "A differential approach to inference in Bayesian networks," *Journal of the ACM*, vol. 50, no. 3, 2003.
- [10] M. Chavira and A. Darwiche, "Compiling Bayesian networks using variable elimination." in *IJCAI*, 2007.
- [11] H. Poon and P. Domingos, "Sum-product networks: A new deep architecture," in *ICCV Workshops*, 2011.
- [12] B. Kanagal and A. Deshpande, "Indexing correlated probabilistic databases," in SIGMOD, 2009.
- [13] R. Dechter, "Bucket elimination: A unifying framework for reasoning," *Artificial Intelligence*, vol. 113, no. 1-2, 1999.
- [14] M. Chavira and A. Darwiche, "Compiling Bayesian networks with local structure," in *IJCAI*, vol. 5, 2005.
- [15] K. Tzoumas, A. Deshpande, and C. S. Jensen, "Efficiently adapting graphical models for selectivity estimation," *The VLDB Journal*, vol. 22, no. 1, pp. 3–27, 2013.
- [16] S. Chaudhuri, B. Ding, and S. Kandula, "Approximate query processing: No silver bullet," in *SIGMOD*, 2017.
- [17] T. Kraska, "Approximate query processing for interactive data science," in SIGMOD, 2017.
- [18] Q. Ma and P. Triantafillou, "Dbest: Revisiting approximate query processing engines with machine learning models," in *Proceedings of the* 2019 International Conference on Management of Data. ACM, 2019, pp. 1553–1570.
- [19] B. Mozafari, "Approximate query engines: Commercial challenges and research opportunities," in SIGMOD, 2017.
- [20] B. Hilprecht, A. Schmidt, M. Kulessa, A. Molina, K. Kersting, and C. Binnig, "Deepdb: Learn from data, not from queries!" 2020.

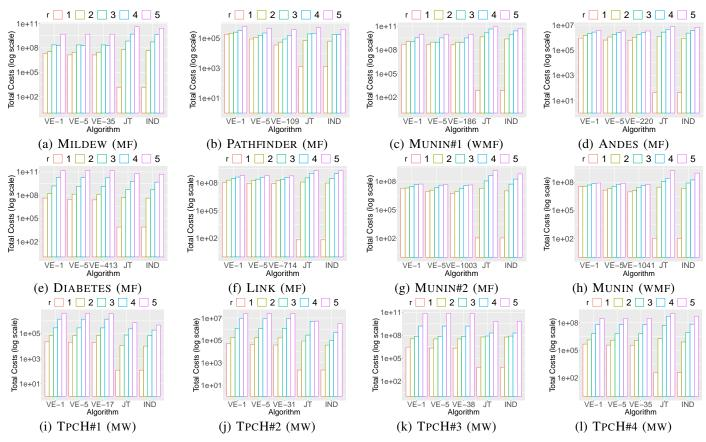
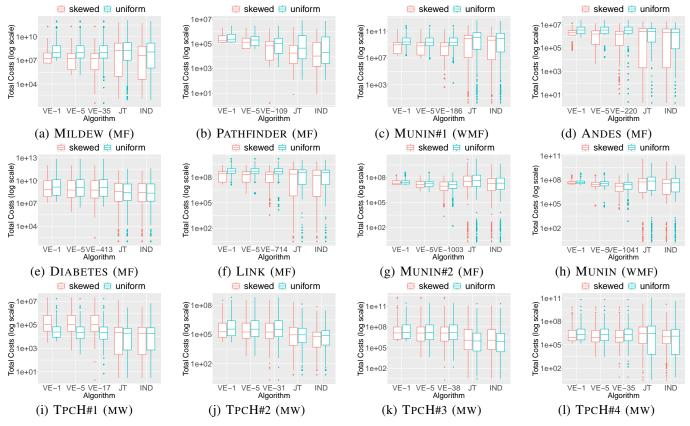


Fig. 9. Total costs per query size  $r_q$  in skewed-workload scheme for different algorithms.

- [21] G. L. Nemhauser, L. A. Wolsey, and M. L. Fisher, "An analysis of approximations for maximizing submodular set functions I," *Mathematical programming*, vol. 14, no. 1, 1978.
- [22] M. Sviridenko, "A note on maximizing a submodular set function subject to a knapsack constraint," *Operations Research Letters*, vol. 32, 2004.
- [23] D. Geiger, T. Verma, and J. Pearl, "d-separation: From theorems to algorithms," in *Machine Intelligence and Pattern Recognition*, 1990, vol. 10.
- [24] D. Heckerman, E. Horvitz, and B. Nathwani, "Toward normative expert systems; Part I; The pathfinder project," *Methods of information in medicine*, vol. 31, no. 2, 1992.
- [25] C. Conati, A. Gertner, K. VanLehn, and M. Druzdzel, "On-line student modeling for coached problem solving using Bayesian networks," in *User Modeline*, 1997.
- [26] S. Andreassen, R. Hovorka, J. Benn, K. G. Olesen, and E. R. Carson,

"A model-based approach to insulin adjustment," in AIME 91, 1991.

- [27] C. Jensen and A. Kong, "Blocking Gibbs sampling for linkage analysis in large pedigrees with many loops," *The American Journal of Human Genetics*, vol. 65, no. 3, 1999.
- [28] S. Andreassen et al., "Munin: An expert emg assistant," in Computeraided electromyography and expert systems, 1989.
- [29] D. Koller, N. Friedman, and F. Bach, Probabilistic graphical models: Principles and techniques. MIT press, 2009.
- [30] M. Fishelson and D. Geiger, "Optimizing exact genetic linkage computations," *Journal of Computational Biology*, vol. 11, no. 2-3, 2004.
- [31] K. Murphy, "Fast manipulation of multi-dimensional arrays in Matlab," Technical report, MIT AI Lab, Tech. Rep., 2002.
- [32] S. Hasani, S. Thirumuruganathan, A. Asudeh, N. Koudas, and G. Das, "Efficient construction of approximate ad-hoc ML models through materialization and reuse," *VLDB Endowment*, vol. 11, no. 11, 2018.





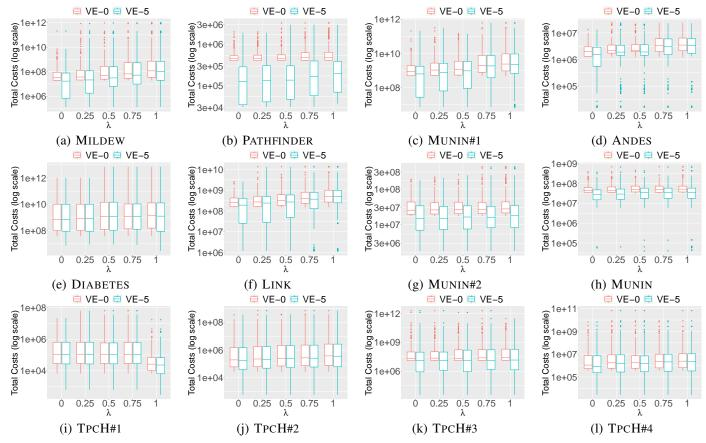


Fig. 11. Robustness of materialization strategy with respect to drifts in query distribution when  $\mathcal{P}$  is set to uniform workload. The value of  $\lambda$  on the x-axis denotes the proportion of queries sampled from the uniform workload scheme, and  $1 - \lambda$  is the proportion of queries sampled from the skewed workload scheme. The y-axis shows on a logarithmic scale the total cost associated with VE-0 and VE-5 in each workload.

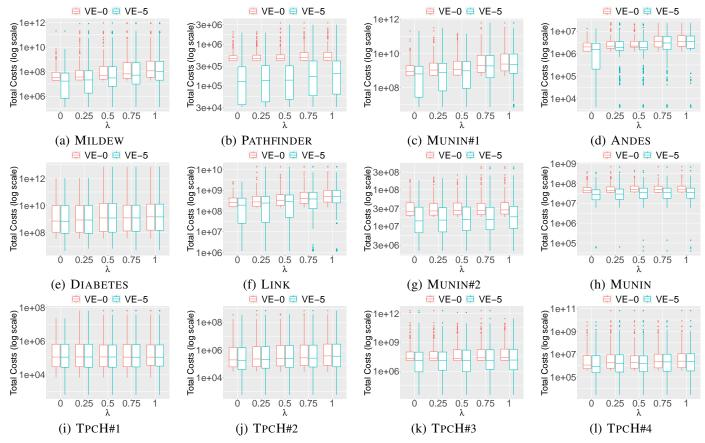


Fig. 12. Robustness of materialization strategy with respect to drifts in query distribution under when  $\mathcal{P}$  is set to skewed workload. The value of  $\lambda$  on the *x*-axis denotes the proportion of queries sampled from the uniform workload scheme, and  $1 - \lambda$  is the proportion of queries sampled from the skewed workload scheme. The *y*-axis shows on a logarithmic scale the total cost associated with VE-0 and VE-5 in each workload.

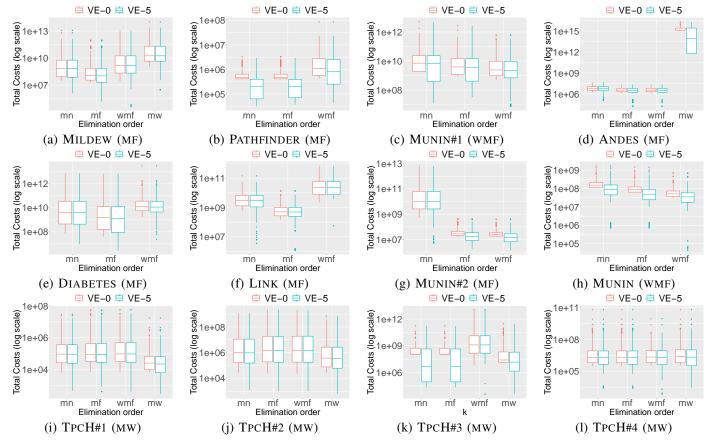


Fig. 13. Impact of elimination order on materialization. Each pair of box-plots shows the total cost on the logarithmic scale associated with VE-0 and VE-5 under a given elimination order. The chosen order is shown in parenthesis.

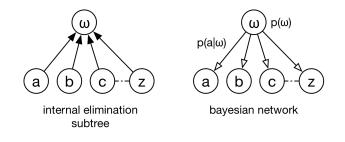
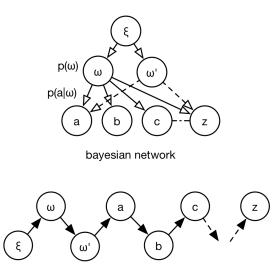


Fig. 14. The tree on the left represents  $T_{in}$ , the subtree of elimination tree T induced by its internal nodes. The Bayesian Network in the figure, constructed by reversing the direction of edges in  $T_{in}$ , along with its post-order traversal  $(a, b, \ldots, z, \omega)$  define T as the elimination tree.



internal elimination subtree

Fig. 15. Consider the Bayesian Network in the figure, along with its preorder traversal  $\sigma = (\xi, \omega, \omega', a, b, \dots, z)$ . The two define the elimination tree shown in the figure, which includes a linear graph over the internal nodes.

#### APPENDIX

#### Generality of Problem Setting.

We formulated Problems 1 and 2 in terms of an elimination tree, without specifying any constraints on its structure. However, in the context where we're addressing Problem 2, elimination trees are defined by a Bayesian network and an elimination order. At this point, we should consider the question of whether the elimination trees that are input to Problem 1 and 2 are of general structure — if they were not, then this would leave room for faster algorithms that take advantage of the special structure.

Lemma 8 states that the internal nodes of an elimination tree form a tree of general structure. Note that we use the term "internal subtree" to refer to the subgraph of a tree that is indiced by internal (non-leaf) nodes. For an elimination tree T, its internal subtree corresponds to the nodes that correspond to the variables of the Bayesian network.

**Lemma 8.** Consider any tree T and its internal subtree  $T_{in}$ . There is a Bayesian network and an elimination order that

# define an elimination tree T' with $T'_{in} \simeq T_{in}$ .

*Proof.* Assume that  $T_{in}$  is rooted at node  $\omega$  with subtrees rooted at nodes  $u_a, u_b, \ldots, u_z$ . Consider a Bayesian Network  $\mathcal{N}$  that has one corresponding variable  $\omega$ , a, b, ..., z for each node of  $T_{in}$ , and conditional probabilities in the opposite direction compared to the respective edges of  $T_{in}$ — i.e., if  $T_{in}$ contains a directed edge  $(u_a, u_\omega)$ , the Bayesian network  $\mathcal{N}$ contains the edge  $(\omega, a)$  with associated conditional probability  $Pr(a \mid \omega)$ . Let  $\sigma$  be the elimination ordering of variables corresponding to the post-order traversal of  $\mathcal{N}$ . Consider the directed edges  $(\omega, a), (\omega, b), (\omega, c)$  etc, coming out of  $\omega$  (see Figure 14). The elimination ordering we chose ensures that variables a, b, c, etc, are eliminated before  $\omega$ . It also ensures that the factor that results from the elimination of variable a is a function of  $\omega$  but of none of the other variables b, c, etc, that depend on  $\omega$ , by construction. The elimination of  $\omega$ happens after that of each variable a, b, c, etc, it connects to, leading to an elimination tree T' with an edge from each of those variables to  $\omega$  — and therefore to an internal subtree  $T'_{in}$  that is isomorphic of  $T_{in}$ . 

We can also show, however, that if we limit ourselves to elimination orderings that follow a pre-order traversal (pot) of the Bayesian network, we end up with elimination trees of linear structure. Note that the Bayesian network  $\mathcal{N}$  we consider is generally a *directed acyclic graph* (DAG) and not necessarily a tree. It is therefore possible to have multiple roots in  $\mathcal{N}$ — i.e., multiple variables that do not depend on other variables. For any variable  $\omega$ , consider the set of variables a,  $b, \ldots, z$  that depend on  $\omega$ . A pot of  $\mathcal{N}$  is any ordering of its variables such that  $\omega$  precedes  $a, b, \ldots, z$ . The breadth-firstsearch of  $\mathcal{N}$  that starts from the roots of  $\mathcal{N}$  is a pot.

**Lemma 9.** For a Bayesian Network  $\mathcal{N}$ , let T be the elimination tree obtained for the elimination order defined by any pre-order traversal of  $\mathcal{N}$ . The internal subgraph  $T_{in}$  of T is linear.

*Proof.* For any variable  $\omega$ , let us consider the set of variables  $\{a, b, \dots, z\}$  that depend on  $\omega$  — as well as "co-dependents" of  $\omega$ , i.e., variables  $\{\omega'\}$  that depend on variables that overlap with the variables that  $\omega$  depends on (see Figure 15). Notice that, in a pre-order traversal of  $\mathcal{N}$ , these are the only variables that can follow  $\omega$  in the traversal. During elimination, node  $\omega$  passes along a potential that involves all its dependents  $\{a, b, \ldots, z\}$  and co-dependents  $\{\omega'\}$  that have not been eliminated yet. As a result, at every transition in the pre-order traversal, the factor that results from the latest elimination is a function of the next variable in the traversal, until the traversal of the last variable. This leads to a directed edge in T from the current node in the elimination tree to the node that corresponds to the next variable in the traversal. These directed edges form the subgraph of internal nodes of T— which is thus a linear graph that follows the pre-order traversal of  $\mathcal{N}$ exactly.