Data Amplification: A Unified and Competitive Approach to Property Estimation

Yi Hao Dept. of Electrical and Computer Engineering University of California, San Diego La Jolla, CA 92093 yih179@eng.ucsd.edu

> Ananda T. Suresh Google Research, New York New York, NY 10011 theertha@google.com

Alon Orlitsky Dept. of Electrical and Computer Engineering University of California, San Diego La Jolla, CA 92093 alon@eng.ucsd.edu

Yihong Wu Dept. of Statistics and Data Science Yale University New Haven, CT 06511 yihong.wu@yale.edu

Abstract

Estimating properties of discrete distributions is a fundamental problem in statistical learning. We design the first unified, linear-time, competitive, property estimator that for a wide class of properties and for all underlying distributions uses just 2n samples to achieve the performance attained by the empirical estimator with $n\sqrt{\log n}$ samples. This provides off-the-shelf, distribution-independent, "amplification" of the amount of data available relative to common-practice estimators. We illustrate the estimator's practical advantages by comparing it to existing estimators for a wide variety of properties and distributions. In most cases, its performance with n samples is even as good as that of the empirical estimator with $n \log n$ samples, and for essentially all properties, its performance is comparable to that of the best existing estimator designed specifically for that property.

1 Distribution Properties

Let $D_{\mathcal{X}}$ denote the collection of distributions over a countable set \mathcal{X} of finite or infinite cardinality k. A distribution *property* is a mapping $f : D_{\mathcal{X}} \to \mathbb{R}$. Many applications call for estimating properties of an unknown distribution $p \in D_{\mathcal{X}}$ from its samples. Often these properties are *additive*, namely can be written as a sum of functions of the probabilities. Symmetric additive properties can be written as

$$f(p) \stackrel{\text{def}}{=} \sum_{x \in \mathcal{X}} f(p_x),$$

and arise in many biological, genomic, and language-processing applications:

- **Shannon entropy** $\sum_{x \in \mathcal{X}} p_x \log \frac{1}{p_x}$, where throughout the paper log is the natural logarithm, is the fundamental information measure arising in a variety of applications [1].
- Normalized support size $\sum_{x \in \mathcal{X}} \frac{1}{k} \mathbb{1}_{p_x > 0}$ plays an important role in population [2] and vocabulary size estimation [3].
- **Normalized support coverage** $\sum_{x \in \mathcal{X}} \frac{1-e^{-mp_x}}{m}$ is the normalized expected number of distinct elements observed upon drawing $\operatorname{Poi}(m)$ independent samples, it arises in ecological [4], genomic [5], and database studies [6].

32nd Conference on Neural Information Processing Systems (NeurIPS 2018), Montréal, Canada.

Power sum $\sum_{x \in \mathcal{X}} p_x^a$, arises in Rényi entropy [7], Gini impurity [8], and related diversity measures. **Distance to uniformity** $\sum_{x \in \mathcal{X}} |p_x - \frac{1}{k}|$, appears in property testing [9].

More generally, non-symmetric additive properties can be expressed as

$$f(p) \stackrel{\text{def}}{=} \sum_{x \in \mathcal{X}} f_x(p_x),$$

for example distances to a given distribution, such as:

- L1 distance $\sum_{x \in \mathcal{X}} |p_x q_x|$, the L_1 distance of the unknown distribution p from a given distribution q, appears in hypothesis-testing errors [10].
- **KL divergence** $\sum_{x \in \mathcal{X}} p_x \log \frac{p_x}{q_x}$, the KL divergence of the unknown distribution p from a given distribution q, reflects the compression [1] and prediction [11] degradation when estimating p by q.

Given one of these, or other, properties, we would like to estimate its value based on samples from an underlying distribution.

2 Recent Results

In the common property-estimation setting, the unknown distribution p generates n i.i.d. samples $X^n \sim p^n$, which in turn are used to estimate f(p). Specifically, given property f, we would like to construct an *estimator* $\hat{f} : \mathcal{X}^* \to \mathbb{R}$ such that $\hat{f}(X^n)$ is as close to f(p) as possible. The standard *estimation loss* is the expected squared loss

$$\mathbb{E}_{X^n \sim p^n} \left(\hat{f}(X^n) - f(p) \right)^2.$$

Generating exactly n samples creates dependence between the number of times different symbols appear. To avoid these dependencies and simplify derivations, we use the well-known *Poisson sampling* [12] paradigm. We first select $N \sim Poi(n)$, and then generate N independent samples according to p. This modification does not change the statistical nature of the estimation problem since a Poisson random variables is exponentially concentrated around its mean. Correspondingly the estimation loss is

$$L_{\hat{f}}(p,n) \stackrel{\text{def}}{=} \mathbb{E}_{N \sim \text{Poi}(n)} \left[\mathbb{E}_{X^N \sim p^N} \left(\hat{f}(X^N) - f(p) \right)^2 \right].$$

For simplicity, let N_x be the number of occurrences of symbol x in X^n . An intuitive estimator is the plug-in *empirical estimator* f^E that first uses the N samples to estimate $p_x = N_x/N$ and then estimates f(p) as

$$f^{E}(X^{N}) \stackrel{\text{def}}{=} \begin{cases} \sum_{x \in \mathcal{X}} f_{x}\left(\frac{N_{x}}{N}\right) & N > 0, \\ 0 & N = 0. \end{cases}$$

Given an error tolerance parameter $\delta > 0$, the (δ, p) -sample complexity of an estimator \hat{f} in estimating f(p) is the smallest number of samples n allowing for estimation loss smaller than δ ,

$$n_{\hat{f}}(\delta, p) \stackrel{\text{def}}{=} \min_{n \in \mathbb{N}} \{ L_{\hat{f}}(p, n) < \delta \}.$$

Since p is unknown, the common *min-max* approach considers the worst case (δ, p) -sample complexity of an estimator \hat{f} over all possible p,

$$n_{\hat{f}}(\delta) \stackrel{\text{def}}{=} \max_{p \in D_{\mathcal{X}}} n_{\hat{f}}(\delta, p).$$

Finally, the estimator minimizing $n_{\hat{f}}(\delta)$ is called the *min-max estimator* of property f, denoted $f^{\mathcal{M}}$. It follows that $n_{f^{\mathcal{M}}}(\delta)$ is the smallest Poisson parameter n, or roughly the number of samples, needed for any estimator \hat{f} to estimate f(p) to estimation loss δ for all p. There has been a significant amount of recent work on property estimation. In particular, it was shown that for all seven properties mentioned earlier, f^M improves the sample complexity by a logarithmic factor compared to f^E . For example, for Shannon entropy [13], normalized support size [14], normalized support coverage [15], and distance to uniformity [16], $n_{f^E}(\delta) = \Theta_{\delta}(k)$ while $n_{f^M}(\delta) = \Theta_{\delta}(k/\log k)$. Note that for normalized support size, $D_{\mathcal{X}}$ is typically replaced by $D_k := \{p \in D_{\mathcal{X}} : p_x \ge 1/k, \forall x \in \mathcal{X}\}$, and for normalized support coverage, k is replaced by m.

3 New Results

While the results already obtained are impressive, they also have some shortcomings. Recent state-ofthe-art estimators are designed [13, 14, 16] or analyzed [15, 19] to estimate each individual property. Consequently these estimators cover only few properties. Second, estimators proposed for more general properties [15, 20] are limited to symmetric properties and are not known to be computable in time linear in the sample size. Last but not least, by design, min-max estimators are optimized for the "worst" distribution in a class. In practice, this distribution is often very different, and frequently much more complex, than the actual underlying distribution. This "pessimistic" worst-case design results in sub-optimal estimation, as born by both the theoretical and experimental results.

In Section 6, we design an estimator f^* that addresses all these issues. It is *unified* and applies to a wide range of properties, including all previously-mentioned properties (a > 1 for power sums)and all *Lipschitz properties* f where each f_x is Lipschitz. It can be computed in *linear-time* in the sample size. It is *competitive* in that it is guaranteed to perform well not just for the worst distribution in the class, but for each and every distribution. It "*amplifies*" the data in that it uses just Poi(2n) samples to approximate the performance of the empirical estimator with Poi $(n\sqrt{\log n})$ samples *regardless of the underlining distribution* p, thereby providing an off-the-shelf, distributionindependent, "amplification" of the amount of data available relative to the estimators used by many practitioners. As we show in Section 8, it also works well in practice, outperforming existing estimator and often working as well as the empirical estimator with even $n \log n$ samples.

For a more precise description, let o(1) represent a quantity that vanishes as $n \to \infty$ and write $a \leq b$ for $a \leq b(1 + o(1))$. Suppressing small ϵ for simplicity first, we show that

$$L_{f^*}(p, 2n) \lesssim L_{f^E}(p, n\sqrt{\log n}) + o(1),$$

where the first right-hand-side term relates the performance of f^* with 2n samples to that of f^E with $n\sqrt{\log n}$ samples. The second term adds a small loss that diminishes at a rate independent of the support size k, and for fixed k decreases roughly as 1/n. Specifically, we prove,

Theorem 1. For every property f satisfying the smoothness conditions in Section 5, there is a constant C_f such that for all $p \in D_X$ and all $\epsilon \in (0, \frac{1}{2})$,

$$L_{f^*}(p,2n) \le \left(1 + \frac{3}{\log^{\epsilon} n}\right) L_{f^E}(p,n\log^{\frac{1}{2}-\epsilon} n) + C_f \min\left\{\frac{k}{n}\log^{\epsilon} n + \tilde{\mathcal{O}}\left(\frac{1}{n}\right), \frac{1}{\log^{\epsilon} n}\right\}.$$

The *O* reflects a multiplicative polylog(*n*) factor unrelated to *k* and *p*. Again, for normalized support size, $D_{\mathcal{X}}$ is replaced by D_k , and we also modify f^* as follows: if k > n, we apply f^* , and if $k \le n$, we apply the corresponding min-max estimator [14]. However, for experiments shown in Section 8, the original f^* is used without such modification. In Section 7, we note that for several properties, the second term can be strengthened so that it does not depend on ϵ .

4 Implications

Theorem 1 has three important implications.

Data amplification Many modern applications, such as those arising in genomics and naturallanguage processing, concern properties of distributions whose support size k is comparable to or even larger than the number of samples n. For these properties, the estimation loss of the empirical estimator f^E is often much larger than $1/\log^{\epsilon} n$, hence the proposed estimator, f^* , yields a much better estimate whose performance parallels that of f^E with $n\sqrt{\log n}$ samples. This allows us to amplify the available data by a factor of $\sqrt{\log n}$ regardless of the underlying distribution. Note however that for some properties f, when the underlying distributions are limited to a fixed small support size, $L_{f^E}(p,n) = \Theta(1/n) \ll 1/\log^{\epsilon} n$. For such small support sizes, f^* may not improve the estimation loss.

Unified estimator Recent works either prove efficacy results individually for each property [13, 14, 16], or are not known to be computable in linear time [15, 20].

By contrast, f^* is a linear-time estimator well for all properties satisfying simple Lipschitz-type and second-order smoothness conditions. All properties described earlier: Shannon entropy, normalized support size, normalized support coverage, power sum, L_1 distance and KL divergence satisfy these conditions, and f^* therefore applies to all of them.

More generally, recall that a property f is Lipschitz if all f_x are Lipschitz. It can be shown, e.g. [21], that with $\mathcal{O}(k)$ samples, f^E approximates a k-element distribution to a constant L_1 distance, and hence also estimates any Lipschitz property to a constant loss. It follows that f^* estimates any Lipschitz property over a distribution of support size k to constant estimation loss with $\mathcal{O}(k/\sqrt{\log k})$ samples. This provides the first general sublinear-sample estimator for all Lipschitz properties.

Competitive optimality Previous results were geared towards the estimator's worst estimation loss over all possible distributions. For example, they derived estimators that approximate the distance to uniformity of any k-element distribution with $O(k/\log k)$ samples, and showed that this number is optimal as for some distribution classes estimating this distance requires $\Omega(k/\log k)$ samples.

However, this approach may be too pessimistic. Distributions are rarely maximally complex, or are hardest to estimate. For example, most natural scenes have distinct simple patterns, such as straight lines, or flat faces, hence can be learned relatively easily.

More concretely, consider learning distance to uniformity for the collection of distributions with entropy bounded by $\log \log k$. It can be shown that for sufficiently large k, f^E can learn distance to uniformity to constant estimation loss using $\mathcal{O}((\log k)^{\Theta(1)})$ samples. Theorem 1 therefore shows that the distance to uniformity can be learned to constant estimation loss with $\mathcal{O}((\log k)^{\Theta(1)}/\sqrt{\log \log k})$ samples. (In fact, without even knowing that the entropy is bounded.) By contrast, the original min-max estimator results would still require the much larger $\Omega(k/\log k)$ samples.

The rest of the paper is organized as follows. Section 5 describes mild smoothness conditions satisfied by many natural properties, including all those mentioned above. Section 6 describes the estimator's explicit form and some intuition behind its construction and performance. Section 7 describes two improvements of the estimator addressed in the supplementary material. Lastly, Section 8 describes various experiments that illustrate the estimator's power and competitiveness. For space considerations, we relegate all the proofs to the appendix.

5 Smooth properties

Many natural properties, including all those mentioned in the introduction satisfy some basic smoothness conditions. For $h \in (0, 1]$, consider the Lipschitz-type parameter

$$\ell_f(h) \stackrel{\text{def}}{=} \max_{x} \max_{u,v \in [0,1]: \max\{u,v\} \ge h} \frac{|f_x(u) - f_x(v)|}{|u - v|},$$

and the second-order smoothness parameter, resembling the modulus of continuity in approximation theory [17, 18],

$$\omega_f^2(h) \stackrel{\text{def}}{=} \max_{x} \max_{u,v \in [0,1]: |u-v| \le 2h} \left\{ \left| \frac{f_x(u) + f_x(v)}{2} - f_x\left(\frac{u+v}{2}\right) \right| \right\}$$

We consider properties f satisfying the following conditions: (1) $\forall x \in \mathcal{X}, f_x(0) = 0$; (2) $\ell_f(h) \leq \text{polylog}(1/h)$ for $h \in (0, 1]$; (3) $\omega_f^2(h) \leq S_f \cdot h$ for some absolute constant S_f .

Note that the first condition, $f_x(0) = 0$, entails no loss of generality. The second condition implies that f_x is continuous over [0, 1], and in particular right continuous at 0 and left-continuous at 1. It is easy to see that continuity is also essential for consistent estimation. Observe also that these conditions are more general than assuming that f_x is Lipschitz, as can be seen for entropy where $f_x = x \log x$, and that all seven properties described earlier satisfy these three conditions. Finally, to ensure that L_1 distance satisfies these conditions, we let $f_x(p_x) = |p_x - q_x| - q_x$.

6 The Estimator f^*

Given the sample size n, define an *amplification parameter* t > 1, and let $N'' \sim \text{Poi}(nt)$ be the amplified sample size. Generate a sample sequence $X^{N''}$ independently from p, and let N''_x denote the number of times symbol x appeared in $X^{N''}$. The empirical estimate of f(p) with Poi(nt) samples is then

$$f^{E}(X^{N''}) = \sum_{x \in \mathcal{X}} f_{x}\left(\frac{N''_{x}}{N''}\right).$$

Our objective is to construct an estimator f^* that approximates $f^E(X^{N''})$ for large t using just $\operatorname{Poi}(2n)$ samples.

Since N'' sharply concentrates around nt, we can show that $f^E(X^{N''})$ can be approximated by the *modified empirical estimator*,

$$f^{ME}(X^{N''}) \stackrel{\text{def}}{=} \sum_{x \in \mathcal{X}} f_x\left(\frac{N''_x}{nt}\right),$$

where $f_x(p) \stackrel{\text{def}}{=} f_x(1)$ for all p > 1 and $x \in \mathcal{X}$.

Since large probabilities are easier to estimate, it is natural to set a threshold parameter s and rewrite the modified estimator as a separate sum over small and large probabilities,

$$f^{ME}(X^{N''}) = \sum_{x \in \mathcal{X}} f_x\left(\frac{N''_x}{nt}\right) \mathbb{1}_{p_x \le s} + \sum_{x \in \mathcal{X}} f_x\left(\frac{N''_x}{nt}\right) \mathbb{1}_{p_x > s}.$$

Note however that we do not know the exact probabilities. Instead, we draw two independent sample sequences X^N and $X^{N'}$ from p, each of an independent $\operatorname{Poi}(n)$ size, and let N_x and N'_x be the number of occurrences of x in the first and second sample sequence respectively. We then set a *small/large-probability threshold* s_0 and classify a probability p_x as large or small according to N'_x :

$$f_S^{ME}(X^{N^{\prime\prime}}, X^{N^{\prime}}) \stackrel{\text{def}}{=} \sum_{x \in \mathcal{X}} f_x\left(\frac{N_x^{\prime\prime}}{nt}\right) \mathbbm{1}_{N_x^{\prime} \le s_0}$$

is the modified small-probability empirical estimator, and

$$f_L^{ME}(X^{N^{\prime\prime}}, X^{N^{\prime}}) \stackrel{\text{def}}{=} \sum_{x \in \mathcal{X}} f_x\left(\frac{N_x^{\prime\prime}}{nt}\right) \mathbbm{1}_{N_x^{\prime} > s_0}$$

is the modified large-probability empirical estimator. We rewrite the modified empirical estimator as

$$f^{ME}(X^{N''}) = f_S^{ME}(X^{N''}, X^{N'}) + f_L^{ME}(X^{N''}, X^{N'}).$$

Correspondingly, we express our estimator f^* as a combination of small- and large-probability estimators,

$$f^*(X^N, X^{N'}) \stackrel{\text{def}}{=} f^*_S(X^N, X^{N'}) + f^*_L(X^N, X^{N'}).$$

The large-probability estimator approximates $f_L^{ME}(X^{N^{\prime\prime}},X^{N^\prime})$ as

$$f_L^*(X^N, X^{N'}) \stackrel{\text{def}}{=} f_L^{ME}(X^N, X^{N'}) = \sum_{x \in \mathcal{X}} f_x\left(\frac{N_x}{nt}\right) \mathbb{1}_{N'_x > s_0}.$$

Note that we replaced the length-Poi(nt) sample sequence $X^{N''}$ by the independent length-Poi(n) sample sequence X^N . We can do so as large probabilities are well estimated from fewer samples.

The small-probability estimator $f_S^*(X^N, X^{N'})$ approximates $f_S^{ME}(X^{N''}, X^{N'})$ and is more involved. We outline its construction below and details can be found in Appendix G. The expected value of f^{ME} for the small probabilities is

$$\mathbb{E}[f_S^{ME}(X^{N''}, X^{N'})] = \sum_{x \in \mathcal{X}} \mathbb{E}[\mathbb{1}_{N_x \le s_0}] \mathbb{E}\left[f_x\left(\frac{N''_x}{nt}\right)\right]$$

Let $\lambda_x \stackrel{\text{def}}{=} np_x$ be the expected number of times symbol x will be observed in X^N , and define

$$g_x(v) \stackrel{\text{def}}{=} f_x\left(\frac{v}{nt}\right) \left(\frac{t}{t-1}\right)^v.$$

Then

$$\mathbb{E}\left[f_x\left(\frac{N_x''}{nt}\right)\right] = \sum_{v=0}^{\infty} e^{-\lambda_x t} \frac{(\lambda_x t)^v}{v!} f_x\left(\frac{v}{nt}\right) = e^{-\lambda_x} \sum_{v=1}^{\infty} e^{-\lambda_x (t-1)} \frac{(\lambda_x (t-1))^v}{v!} g_x\left(v\right).$$

As explained in Appendix G.1, the sum beyond a truncation threshold

$$u_{\max} \stackrel{\text{def}}{=} 2s_0t + 2s_0 - 1$$

is small, hence it suffices to consider the truncated sum

$$e^{-\lambda_x} \sum_{v=1}^{u_{\max}} e^{-\lambda_x(t-1)} \frac{(\lambda_x(t-1))^v}{v!} g_x(v) \,.$$

Applying the *polynomial smoothing technique* in [22], Appendix G approximates the above summation by

$$e^{-\lambda_x} \sum_{v=1}^{\infty} h_{x,v} \lambda_x^v,$$

where

$$h_{x,v} = (t-1)^v \sum_{u=1}^{(u_{\max} \wedge v)} \frac{g_x(u)(-1)^{v-u}}{(v-u)!u!} \left(1 - e^{-r} \sum_{j=0}^{v+u} \frac{r^j}{j!}\right),$$

and

$$r \stackrel{\text{def}}{=} 10s_0t + 10s_0.$$

Observe that $1 - e^{-r} \sum_{j=0}^{v+u} \frac{r^j}{j!}$ is the tail probability of a $\operatorname{Poi}(r)$ distribution that diminishes rapidly beyond r. Hence r determines which summation terms will be attenuated, and serves as a *smoothing parameter*.

An unbiased estimator of
$$e^{-\lambda_x} \sum_{v=1}^{\infty} h_{x,v} \lambda_x^v$$
 is

$$\sum_{v=1}^{\infty} h_{x,v} v! \cdot \mathbbm{1}_{N_x=v} = h_{x,N_x} \cdot N_x!.$$

Finally, the small-probability estimator is

$$f_S^*(X^N, X^{N'}) \stackrel{\text{def}}{=} \sum_{x \in \mathcal{X}} h_{x, N_x} \cdot N_x! \cdot \mathbb{1}_{N'_x \le s_0}.$$

7 Extensions

In Theorem 1, for fixed n, as $\epsilon \to 0$, the final slack term $1/\log^{\epsilon} n$ approaches a constant. For certain properties it can be improved. For normalized support size, normalized support coverage, and distance to uniformity, a more involved estimator improves this term to

$$C_{f,\gamma} \min\left\{\frac{k}{n\log^{1-\epsilon}n} + \frac{1}{n^{1-\gamma}}, \frac{1}{\log^{1+\epsilon}n}\right\}$$

for any fixed constant $\gamma \in (0, 1/2)$.

For Shannon entropy, correcting the bias of f_L^* [23] and further dividing the probability regions, reduces the slack term even more, to

$$C_{f,\gamma} \min\left\{\frac{k^2}{n^2 \log^{2-\epsilon} n} + \frac{1}{n^{1-\gamma}}, \frac{1}{\log^{2+2\epsilon} n}\right\}.$$

Finally, the theorem compares the performance of f^* with 2n samples to that of f^E with $n\sqrt{\log n}$ samples. As shown in the next section, the performance is often comparable to that of $n \log n$ samples. It would be interesting to prove a competitive result that enlarges the amplification to $n \log^{1-\epsilon} n$ or even $n \log n$. This would be essentially the best possible as it can be shown that for the symmetric properties mentioned in the introduction, amplification cannot exceed $\mathcal{O}(n \log n)$.

8 **Experiments**

We evaluated the new estimator f^* by comparing its performance to several recent estimators [13–15, 22, 27]. To ensure robustness of the results, we performed the comparisons for all the symmetric properties described in the introduction: entropy, support size, support coverage, power sums, and distance to uniformity. For each property, we considered six underlying distributions: uniform, Dirichlet-drawn-, Zipf, binomial, Poisson, and geometric. The results for the first three properties are shown in Figures 1–3, the plots for the final two properties can be found in Appendix I. For nearly all tested properties and distributions, f^* achieved state-of-the-art performance.

As Theorem 1 implies, for all five properties, with just n (not even 2n) samples, f^* performed as well the empirical estimator f^E with roughly $n\sqrt{\log n}$ samples. Interestingly, in most cases f^* performed even better, similar to f^E with $n \log n$ samples.

Relative to previous estimators, depending on the property and distribution, different previous estimators were best. But in essentially all experiments, f^* was either comparable or outperformed the best previous estimator. The only exception was PML that attempts to smooth the estimate, hence performed better on uniform, and near-uniform Dirichlet-drawn distributions for several properties.

Two additional advantages of f^* may be worth noting. First, underscoring its competitive performance for each distribution, the more skewed the distribution the better is its relative efficacy. This is because most other estimators are optimized for the worst distribution, and work less well for skewed ones.

Second, by its simple nature, the empirical estimator f^E is very stable. Designed to emulate f^E for more samples, f^* is therefore stable as well. Note also that f^E is not always the best estimator choice. For example, it always underestimates the distribution's support size. Yet even for normalized support size, Figure 2 shows that f^* outperforms other estimators including those designed specifically for this property (except as above for PML on near-uniform distributions).

The next subsection describes the experimental settings. Additional details and further interpretation of the observed results can be found in Appendix I.

Experimental settings

We tested the five properties on the following distributions: uniform distribution; a distribution randomly generated from Dirichlet prior with parameter 2; Zipf distribution with power 1.5; Binomial distribution with success probability 0.3; Poisson distribution with mean 3,000; geometric distribution with success probability 0.99.

With the exception of normalized support coverage, all other properties were tested on distributions of support size k = 10,000. The Geometric, Poisson, and Zipf distributions were truncated at k and re-normalized. The number of samples, n, ranged from 1,000 to 100,000, shown logarithmically on the horizontal axis. Each experiment was repeated 100 times and the reported results, shown on the vertical axis, reflect their mean squared error (MSE).

We compared the estimator's performance with n samples to that of four other recent estimators as well as the empirical estimator with n, $n\sqrt{\log n}$, and $n\log n$ samples. We chose the amplification parameter t as $\log^{1-\alpha} n + 1$, where $\alpha \in \{0.0, 0.1, 0.2, ..., 0.6\}$ was selected based on independent data, and similarly for s_0 . Since f^* performed even better than Theorem 1 guarantees, α ended up between 0 and 0.3 for all properties, indicating amplification even beyond $n\sqrt{\log n}$. The graphs denote f^* by NEW, f^E with n samples by Empirical, f^E with $n\sqrt{\log n}$ samples by Empirical+, f^E with $n\log n$ samples by Empirical++, the pattern maximum likelihood estimator in [15] by PML, the Shannon-entropy estimator in [27] by JVHW, the normalized-support-size estimator in [14] and the entropy estimator in [13] by WY, and the smoothed Good-Toulmin Estimator for normalized support coverage estimation [22], slightly modified to account for previously-observed elements that may appear in the subsequent sample, by SGT.

While the empirical and the new estimators have the same form for all properties, as noted in the introduction, the recent estimators are property-specific, and each was derived for a subset of the properties. In the experiments we applied these estimators to all the properties for which they were derived. Also, additional estimators [28–34] for various properties were compared in [13, 14, 22, 27] and found to perform similarly to or worse than recent estimators, hence we do not test them here.

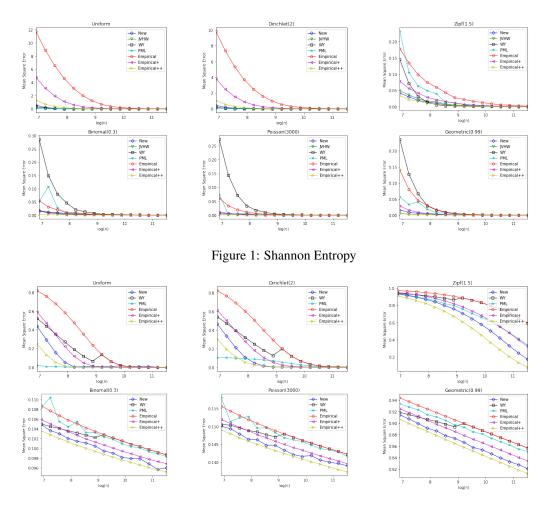


Figure 2: Normalized Support Size

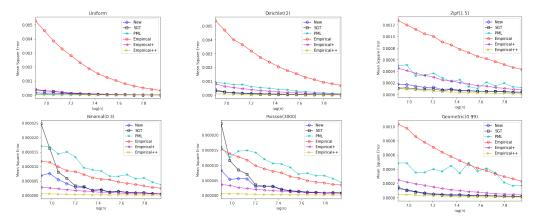


Figure 3: Normalized Support Coverage

9 Conclusion

In this paper, we considered the fundamental learning problem of estimating properties of discrete distributions. The best-known distribution-property estimation technique is the "empirical estimator" that takes the data's empirical frequency and plugs it in the property functional. We designed a general estimator that for a wide class of properties, uses only n samples to achieve the same accuracy as the plug-in estimator with $n\sqrt{\log n}$ samples. This provides an off-the-shelf method for *amplifying* the data available relative to traditional approaches. For all the properties and distributions we have tested, the proposed estimator performed as well as the best estimator(s). A meaningful future research direction would be to verify the optimality of our results: the amplification factor $\sqrt{\log n}$ and the slack terms. There are also several important properties that are not included in our paper, for example, Rényi entropy [35] and the generalized distance to uniformity [36, 37]. It would be interesting to determine whether *data amplification* could be obtained for these properties as well.

A Smooth properties

Theorem 1 holds for a wide class of properties f. For $h \in (0,1]$, consider the Lipschitz-type parameter

$$\ell_f(h) \stackrel{\text{def}}{=} \max_{x} \max_{u,v \in [0,1]: \max\{u,v\} \ge h} \frac{|f_x(u) - f_x(v)|}{|u - v|}$$

and the second-order smoothness parameter, resembling similar approximation-theory terms [17, 18],

$$\omega_f^2(h) \stackrel{\text{def}}{=} \max_{x} \max_{u,v \in [0,1]: |u-v| \le 2h} \left\{ \left| \frac{f_x(u) + f_x(v)}{2} - f_x\left(\frac{u+v}{2}\right) \right| \right\}$$

We assume that f satisfies the following conditions:

- $\forall x \in \mathcal{X}, f_x(0) = 0;$
- $\ell_f(h) \leq \operatorname{polylog}(1/h)$ for $h \in (0, 1]$;
- $\omega_f^2(h) \leq S_f \cdot h$ for some absolute constant S_f .

Note that the first condition, $f_x(0) = 0$, entails no loss of generality. The second condition implies that f_x is continuous over [0, 1], and in particular right continuous at 0 and left-continuous at 1. It is easy to see that continuity is also essential for consistent estimation. Observe also that these conditions are more general than assuming that f_x is Lipschitz, as can be seen for entropy where $f_x = x \log x$, and that all seven properties described earlier satisfy these three conditions. Finally, to ensure that L_1 distance satisfies these conditions, we let $f_x(p_x) = |p_x - q_x| - q_x$. Observe also that these conditions are more general than assuming that f_x is Lipschitz, as can be seen for entropy where $f_x = x \log x$.

For normalized support size, we modify our estimator f^* as follows: if k > n, we apply the estimator f^* , and if $k \le n$, we apply the corresponding min-max estimator [14]. However, for experiments shown in Section I, the original estimator f^* is used without such modification.

Table 1 below summarizes the results on the quantity $\ell_f(h)$ and S_f for different properties. Note that for a given property, $\ell_f(h)$ is unique while S_f is not.

$f_x(p_x)$	$\ell_f(h)$	S_f
$p_x \log \frac{p_x}{q_x}$	$-\min_{x\in\mathcal{X}}\log(hq_x)$	$\log 2$
$ p_x - q_x^{\prime x} - q_x$	1	1
$p_x \log \frac{1}{p_x}$	$-\log(h)$	$\log 2$
$p_x^a \ (a \ge 1)$	1	a
$\frac{1-e^{-mp_x}}{m}$	1	1
$\left p_x - \frac{1}{k}\right - \frac{1}{k}$	1	1
	$p_x \log \frac{p_x}{q_x}$ $ p_x - q_x - q_x$ $p_x \log \frac{1}{p_x}$ $p_x^a (a \ge 1)$ $\frac{1 - e^{-mp_x}}{m}$	$p_x \log \frac{p_x}{q_x} - \min_{x \in \mathcal{X}} \log(hq_x)$ $ p_x - q_x - q_x = 1$ $p_x \log \frac{1}{p_x} - \log(h)$ $p_x^a (a \ge 1) = 1$ $\frac{1 - e^{-mp_x}}{m} = 1$

Table 1: Values of $\ell_f(h)$ and S_f for different properties

For simplicity, we denote the *partial expectation* $\mathbb{E}_Y[X] \stackrel{\text{def}}{=} \mathbb{E}[X\mathbb{1}_Y]$, and $a \wedge b \stackrel{\text{def}}{=} \min\{a, b\}$. To simplify our proofs and expressions, we assume that the number of samples $n \geq 150$, the amplification parameter t > 2.5, and $0 < \epsilon \leq 0.1$. Without loss of generality, we also assume that s_0 , u_{max} and r are integers. Finally, set $t = c_1 \log^{1/2-\epsilon} n + 1$ and $s_0 = c_2 \log^{2\epsilon} n$, where c_1 and c_2 are fixed constants such that $1 \geq c_1, c_2 > 0$ and $c_1 \sqrt{c_2} \leq 1/11$.

B Outline

The rest of the appendix is organized as follows.

In Section C.1, we present a few concentration inequalities for Poisson and Binomial random variables that will be used in subsequent proofs. In Section C.2, we analyze the performance of the modified empirical estimator f^{ME} that estimates p_x by N_x/n instead of N_x/N . We show that f^{ME} performs nearly as well as the original empirical estimator f^E , but is significantly easier to analyze.

In Section D, we partition the loss of our estimator, $L_{f^*}(p, nt)$, into three parts: $\mathbb{E}[A^2]$, $\mathbb{E}[B^2]$, and $\mathbb{E}[C^2]$, corresponding to a quantity which is roughly $L_{f^E}(p, nt)$, the loss incurred by f_L^* , and the loss incurred by f_S^* , respectively.

In Section E, we bound $\mathbb{E}[A^2]$ by roughly $L_{f^E}(p, nt)$. In Section F, we bound $\mathbb{E}[B^2]$: in Section F.1 and F.2, we bound the squared bias and variance of f_L^* respectively.

In Section G.1, we partition the series to be estimated in $\mathbb{E}[C^2]$ into R_f and K_f , and show that it suffices to estimate the quantity K_f . In Section G.2, we outline how we construct the linear estimator f_S^* based on K_f . Then, we bound term $\mathbb{E}[C^2]$: in Section G.3 and G.4, we bound the variance and squared bias of f_S^* respectively. In Section G.5, we derive a tight bound on $\mathbb{E}[C^2]$.

In Section H, we prove Theorem 1 based on our previous results.

In Section I, we demonstrate the practical advantages of our methods through experiments on different properties and distributions. We show that our estimator can even match the performance of the $n \log n$ -sample empirical estimator in estimating various properties.

C Preliminary Results

C.1 Concentration Inequalities for Poisson and Binomial

The following lemma gives tight tail probability bounds for Poisson and Binomial random variables. Lemma 1. [24] Let X be a Poisson or Binomial random variable with mean μ , then for any $\delta > 0$,

$$\mathbb{P}(X \ge (1+\delta)\mu) \le \left(\frac{e^{\delta}}{(1+\delta)^{(1+\delta)}}\right)^{\mu} \le e^{-(\delta^2 \wedge \delta)\mu/3}$$

and for any $\delta \in (0, 1)$,

$$\mathbb{P}(X \le (1-\delta)\mu) \le \left(\frac{e^{-\delta}}{(1-\delta)^{(1-\delta)}}\right)^{\mu} \le e^{-\delta^2 \mu/2}.$$

We have the following corollary by choosing different values of δ .

Lemma 2. Let X be a Poisson or Binomial random variable with mean μ ,

$$\mathbb{P}(X \le \frac{1}{2}\mu) \le e^{-0.15\mu}, \ \mathbb{P}(X \le \frac{1}{3}\mu) \le e^{-0.30\mu},$$
$$\mathbb{P}(X \le \frac{1}{5}\mu) \le e^{-0.478\mu}, \text{ and } \mathbb{P}(X \le \frac{1}{16}\mu) \le e^{-0.76\mu}.$$

Lemma 3. Let $N \sim \operatorname{Poi}(n)$,

$$\mathbb{E}\left[\sqrt{\frac{n}{N}} \middle| N \ge 1\right] \le 1 + \frac{3}{n}.$$

Proof. For $N \ge 1$,

$$\frac{n}{N} \le \frac{n}{N+1} + \frac{3n}{(N+1)(N+2)},$$

hence,

$$\begin{split} \mathbb{E}\left[\frac{n}{N}\middle|N\geq 1\right] &\leq \mathbb{E}\left[\frac{n}{N+1}\middle|N\geq 1\right] + \mathbb{E}\left[\frac{3n}{(N+1)(N+2)}\middle|N\geq 1\right] \\ &\leq \mathbb{E}\left[\frac{n}{N+1}\right] + \mathbb{E}\left[\frac{3n}{(N+1)(N+2)}\right] \\ &= \mathbb{P}[N\geq 1] + \frac{3}{n}\mathbb{P}[N\geq 2] \\ &\leq 1 + \frac{3}{n}, \end{split}$$

where the second inequality follows from the fact that $\frac{1}{N+1}$ and $\frac{3n}{(N+1)(N+2)}$ decrease with N and the equality follows as $N \sim \text{Poi}(n)$.

C.2 The Modified Empirical Estimator

The modified empirical estimator

$$f^{ME}(X^N) = \sum_{x \in \mathcal{X}} f_x\left(\frac{N_x}{n}\right)$$

estimates the probability of a symbol not by the fraction N_x/N of times it appeared, but by N_x/n , where n is the parameter of the Poisson sampling distribution.

We show that the original and modified empirical estimators have very similar performance. Lemma 4. For all $n \ge 1$,

$$\mathbb{E}\left[\left(f^{E}(X^{N}) - f^{ME}(X^{N})\right)^{2}\right] \leq \frac{\ell_{f}^{2}\left(1/n\right)}{n}.$$

Proof. By the definition of $\ell_f(h)$, if $N_x \ge 1$,

$$\left| f_x\left(\frac{N_x}{n}\right) - f_x\left(\frac{N_x}{N}\right) \right| \le \ell_f\left(\frac{1}{n}\right) \left| \frac{N_x}{n} - \frac{N_x}{N} \right| = \ell_f\left(\frac{1}{n}\right) \frac{N_x}{N} \frac{|N-n|}{n},$$

and if $N_x = 0$,

$$\left| f_x\left(\frac{N_x}{n}\right) - f_x\left(\frac{N_x}{N}\right) \right| = 0 \le \ell_f\left(\frac{1}{n}\right) \frac{N_x}{N} \frac{|N-n|}{n}.$$

Therefore,

$$\mathbb{E}\left[\left(\sum_{x\in\mathcal{X}} f_x\left(\frac{N_x}{n}\right) - f_x\left(\frac{N_x}{N}\right)\right)^2\right] \le \mathbb{E}\left[\left(\sum_{x\in\mathcal{X}} \ell_f\left(\frac{1}{n}\right)\frac{N_x}{N}\frac{|N-n|}{n}\right)^2\right]$$
$$\le \mathbb{E}\left[\left(\ell_f\left(\frac{1}{n}\right)\frac{|N-n|}{n}\right)^2\right]$$
$$= \frac{\ell_f^2\left(1/n\right)}{n^2}\mathbb{E}\left[(N-n)^2\right]$$
$$= \frac{\ell_f^2\left(1/n\right)}{n},$$

where the last step follows as $N \sim \text{Poi}(n)$ and $\mathbb{E}\left[(N-n)^2\right] = \text{Var}[N] = n$.

D Large and Small Probabilities

Recall that f^* has the following form

$$f^*(X^N, X^{N'}) = f^*_S(X^N, X^{N'}) + f^*_L(X^N, X^{N'}).$$

We can rewrite the property as follows

$$f(p) = f(p) - \mathbb{E}[f^{ME}(X^{N''})] + \mathbb{E}[f^{ME}_S(X^{N''}, X^{N'})] + \mathbb{E}[f^{ME}_L(X^{N''}, X^{N'})].$$

The difference between $f^*(X^N, X^{N'})$ and the actual value f(p) can be partitioned into three terms

$$f^*(X^N, X^{N'}) - f(p) = A + B + C_s$$

where

$$A \stackrel{\text{def}}{=} \mathbb{E}[f^{\text{ME}}(X^{N^{\prime\prime}}) - f(p)]$$

is the bias of the modified empirical estimator with Poi(nt) samples,

$$B \stackrel{\text{def}}{=} f_L^*(X^N, X^{N'}) - \mathbb{E}[f_L^{\textit{ME}}(X^{N''}, X^{N'})]$$

corresponds to the loss incurred by the large-probability estimator f_L^* , and

$$C \stackrel{\text{def}}{=} f_S^*(X^N, X^{N'}) - \mathbb{E}[f_S^{ME}(X^{N''}, X^{N'})]$$

corresponds to the loss incurred by the small-probability estimator f_S^* .

By Cauchy-Schwarz inequality, upper bounds on $\mathbb{E}[A^2]$, $\mathbb{E}[B^2]$, and $\mathbb{E}[C^2]$, suffice to also upper bound the estimation loss $L_{f^*}(p, 2n) = \mathbb{E}[(f^*(X^N, X^{N'}) - f(p))^2]$.

In the next section, we bound the squared bias term $\mathbb{E}[A^2]$. In Section E and Section F, we bound the large- and small-probability terms $\mathbb{E}[B^2]$ and $\mathbb{E}[C^2]$, respectively.

E Squared Bias: $\mathbb{E}[A^2]$

We relate $\mathbb{E}[A^2]$ to $L_{f^E}(p,nt)$ through the following inequality.

Lemma 5. Let T be a positive function over \mathbb{N} ,

$$\mathbb{E}[A^2] \le \frac{1+T(n)}{nt}\ell_f^2\left(\frac{1}{nt}\right) + \left(1 + \frac{1}{T(n)}\right)L_{f^E}(p,nt).$$

Proof. We upper bound $\mathbb{E}[A^2]$ in terms of $L_{f^E}(p, nt)$ using Cauchy-Schwarz inequality and Lemma 4.

$$\mathbb{E}[A^2] = \left(\sum_{x \in \mathcal{X}} \left(\mathbb{E}\left[f_x\left(\frac{N_x''}{nt}\right)\right] - f_x(p_x)\right)\right)^2$$

$$= \left(\sum_{x \in \mathcal{X}} \left(\mathbb{E}\left[f_x\left(\frac{N_x''}{nt}\right)\right] - \mathbb{E}\left[f_x\left(\frac{N_x''}{N''}\right)\right]\right) + \sum_{x \in \mathcal{X}} \left(\mathbb{E}\left[f_x\left(\frac{N_x''}{N''}\right)\right] - f_x(p_x)\right)\right)^2$$

$$\leq (1 + T(n)) \left(\sum_{x \in \mathcal{X}} \left(\mathbb{E}\left[f_x\left(\frac{N_x''}{nt}\right)\right] - \mathbb{E}\left[f_x\left(\frac{N_x''}{N''}\right)\right]\right)\right)^2 + \left(1 + \frac{1}{T(n)}\right) L_{f^E}(p, nt)$$

$$\leq \frac{1 + T(n)}{nt} \ell_f^2\left(\frac{1}{nt}\right) + \left(1 + \frac{1}{T(n)}\right) L_{f^E}(p, nt).$$

F Large Probabilities: $\mathbb{E}[B^2]$

Note that

$$\mathbb{E}[B^2] = \mathbb{E}[(f_L^*(X^N, X^{N'}) - \mathbb{E}[f_L^{ME}(X^{N''}, X^{N'})])^2] = Bias(f_L^*)^2 + Var(f_L^*),$$

where

$$\operatorname{Bias}(f_L^*) \stackrel{\text{def}}{=} \mathbb{E}[f_L^*(X^N, X^{N'}) - f_L^{ME}(X^{N''}, X^{N'})]$$

and

$$\operatorname{Var}(f_L^*) \stackrel{\text{def}}{=} \mathbb{E}[(f_L^*(X^N, X^{N'}) - \mathbb{E}[f_L^*(X^N, X^{N'})])^2]$$

are the bias and variance of $f_L^*(X^N, X^{N'})$ in estimating $\mathbb{E}[f_L^{ME}(X^{N''}, X^{N'})]$, respectively. We shall upper bound the absolute bias and variance as

$$|\operatorname{Bias}(f_L^*)| \le \sqrt{(8S_f)^2 \left(\frac{1}{s_0} \wedge \frac{k}{n}\right) + 6\ell_f^2 \left(\frac{1}{nt}\right) \frac{1}{n}}$$

and

$$\operatorname{Var}\left(f_{L}^{*}\right) \leq \ell_{f}^{2}\left(\frac{1}{n}\right)\frac{4s_{0}}{n}$$

in Section F.1 and Section F.2 respectively. It follows that Lemma 6. For t > 2.5 and $s_0 \ge 1$,

$$\mathbb{E}[B^2] = Bias(f_L^*)^2 + Var(f_L^*) \le (8S_f)^2 \left(\frac{1}{s_0} \land \frac{k}{n}\right) + 10\ell_f^2 \left(\frac{1}{nt}\right) \frac{s_0}{n}$$

F.1 Bounding the Bias of f_L^*

To bound the bias of f_L^* , we need the following lemma.

Lemma 7. [25] For any binomial random variable $X \sim B(n, p)$, continuous function f_0 , and $p \in [0, 1]$,

$$\left|\mathbb{E}\left[f_0\left(\frac{X}{n}\right)\right] - f_0(p)\right| \le 3\omega_{f_0}^2\left(\sqrt{\frac{p(1-p)}{n}}\right).$$

Recall that $\omega_f^2(h) \leq S_f h$ from our assumption.

Lemma 8. For $n \ge 150$,

$$\left|\mathbb{E}_{N\geq 1}\left[f_x\left(\frac{N_x}{n}\right) - f_x\left(p_x\right)\right]\right| \leq \ell_f\left(\frac{1}{n}\right)\frac{p_x}{\sqrt{n}} + 3.06S_f\sqrt{\frac{p_x}{n}}.$$

Proof. Noting $n \ge 150$, it follows from Lemma 3 and Lemma 6 that

$$\begin{aligned} \left| \mathbb{E}_{N \ge 1} \left[f_x \left(\frac{N_x}{n} \right) - f_x \left(p_x \right) \right] \right| &\leq \left| \mathbb{E}_{N \ge 1} \left[f_x \left(\frac{N_x}{n} \right) - f_x \left(\frac{N_x}{N} \right) \right] \right| + \left| \mathbb{E}_{N \ge 1} \left[f_x \left(\frac{N_x}{N} \right) - f_x \left(p_x \right) \right] \right| \\ &\leq \ell_f \left(\frac{1}{n} \right) \frac{p_x}{n} \mathbb{E}[|N - n|] + \mathbb{E} \left[3\omega_f^2 \left(\sqrt{\frac{p_x(1 - p_x)}{N}} \right) \left| N \ge 1 \right] \\ &\leq \ell_f \left(\frac{1}{n} \right) \frac{p_x}{n} \sqrt{\mathbb{E}[(N - n)^2]} + 3S_f \sqrt{\frac{p_x}{n}} \mathbb{E} \left[\sqrt{\frac{n}{N}} \right| N \ge 1 \right] \\ &\leq \ell_f \left(\frac{1}{n} \right) \frac{p_x}{\sqrt{n}} + 3.06S_f \sqrt{\frac{p_x}{n}}. \end{aligned}$$

The next lemma essentially bounds the individual bias term for each symbol x.

Lemma 9. For t > 2.5,

$$\left|\mathbb{E}\left[f_x\left(\frac{N_x}{n}\right) - f_x\left(\frac{N_x''}{nt}\right)\right]\right| \le 5S_f \sqrt{\frac{p_x}{n}} + 1.65\ell_f\left(\frac{1}{nt}\right)\frac{p_x}{\sqrt{n}}$$

Proof. Using Lemma 8,

$$\begin{aligned} &\left| \mathbb{E} \left[f_x \left(\frac{N_x}{n} \right) - f_x \left(\frac{N''_x}{nt} \right) \right] \right| \\ &\leq \left| \mathbb{E}_{N,N'' \ge 1} \left[f_x \left(\frac{N_x}{n} \right) - f_x \left(\frac{N''_x}{nt} \right) \right] \right| + \ell_f \left(\frac{1}{n} \right) \mathbb{E} \left[\frac{N_x}{n} \right] e^{-n} + \ell_f \left(\frac{1}{nt} \right) \mathbb{E} \left[\frac{N''_x}{nt} \right] e^{-nt} \\ &\leq \left| \mathbb{E}_{N \ge 1} \left[f_x \left(\frac{N_x}{n} \right) - f_x \left(p_x \right) \right] \right| + \left| \mathbb{E}_{N'' \ge 1} \left[f_x \left(p_x \right) - f_x \left(\frac{N''_x}{nt} \right) \right] \right| + 2\ell_f \left(\frac{1}{nt} \right) p_x e^{-n} \\ &\leq 5S_f \sqrt{\frac{p_x}{n}} + 1.65\ell_f \left(\frac{1}{nt} \right) \frac{p_x}{\sqrt{n}}, \end{aligned}$$

where the last step follows from $\ell_f\left(\frac{1}{n}\right) \leq \ell_f\left(\frac{1}{nt}\right)$, $e^{-n} \leq \sqrt{n}$, and t > 2.5.

Finally, the next lemma bounds the absolute bias of f_L^* . Lemma 10. For t > 2.5 and $s_0 \ge 1$,

$$|Bias(f_L^*)| \le \sqrt{(8S_f)^2 \left(\frac{1}{s_0} \wedge \frac{k}{n}\right) + 6\ell_f^2 \left(\frac{1}{nt}\right) \frac{1}{n}}.$$

Proof.

$$\begin{split} |Bias(f_L^*)| &= \left| \mathbb{E} \left[\sum_{x \in \mathcal{X}} f_x \left(\frac{N_x}{n} \right) \mathbbm{1}_{N'_x > s_0} - \sum_{x \in \mathcal{X}} \mathbb{E}[\mathbbm{1}_{N_x > s_0}] \mathbb{E} \left[f_x \left(\frac{N''_x}{nt} \right) \right] \right] \right| \\ &\stackrel{(a)}{\leq} \sum_{x \in \mathcal{X}} \mathbb{E}[\mathbbm{1}_{N_x > s_0}] \left| \mathbb{E} \left[f_x \left(\frac{N_x}{n} \right) - f_x \left(\frac{N''_x}{nt} \right) \right] \right| \\ &\stackrel{(b)}{\leq} \sum_{x \in \mathcal{X}} \mathbb{E}[\mathbbm{1}_{N_x > s_0}] \left(5S_f \sqrt{\frac{p_x}{n}} + 1.65\ell_f \left(\frac{1}{nt} \right) \frac{p_x}{\sqrt{n}} \right) \\ &\stackrel{(c)}{\leq} \sqrt{\frac{1}{n}} 5S_f \sum_{x \in \mathcal{X}} \mathbb{E}[\mathbbm{1}_{N_x > s_0}] \sqrt{p_x} + 1.65\ell_f \left(\frac{1}{nt} \right) \frac{1}{\sqrt{n}} \\ &\stackrel{(d)}{\leq} \sqrt{\frac{1}{n}} 5S_f \sqrt{(\sum_{x \in \mathcal{X}} \mathbb{E}[\mathbbm{1}_{N_x > s_0}])(\sum_{x \in \mathcal{X}} \mathbb{E}[\mathbbm{1}_{N_x > s_0}]p_x)} + 1.65\ell_f \left(\frac{1}{nt} \right) \frac{1}{\sqrt{n}} \\ &\stackrel{(e)}{\leq} 5S_f \sqrt{\frac{1}{s_0} \wedge \frac{k}{n}} + 1.65\ell_f \left(\frac{1}{nt} \right) \frac{1}{\sqrt{n}} \\ &\stackrel{(f)}{\leq} \sqrt{(8S_f)^2 \left(\frac{1}{s_0} \wedge \frac{k}{n} \right)} + 6\ell_f^2 \left(\frac{1}{nt} \right) \frac{1}{n}, \end{split}$$

where (a) follows from triangle inequality, (b) follows from Lemma 9, (c) follows as $\sum_{x \in \mathcal{X}} p_x = 1$ and $\mathbb{E}[\mathbbm{1}_{N_x > s_0}] \leq 1$, (d) follows from Cauchy-Schwarz inequality, (e) follows from Markov inequality, i.e., $\mathbb{E}[\mathbbm{1}_{N_x > s_0}] = \mathbb{P}[N_x > s_0] \leq np_x/s_0$ and $\sum_{x \in \mathcal{X}} \mathbb{E}[\mathbbm{1}_{N_x > s_0}] \leq k$, and (f) follows from the inequality $a + b \leq \sqrt{2(a^2 + b^2)}$.

F.2 Bounding the Variance of f_L^*

The following lemma exploits independence and bounds the variance of f_L^* .

Lemma 11. For $s_0 \ge 1$,

$$\operatorname{Var}\left(f_{L}^{*}\right) \leq \ell_{f}^{2}\left(\frac{1}{n}\right)\frac{4s_{0}}{n}.$$

Proof. Due to independence,

$$\operatorname{Var}\left(f_{L}^{*}\right) = \operatorname{Var}\left(\sum_{x \in \mathcal{X}} f_{x}\left(\frac{N_{x}}{n}\right) \mathbb{1}_{N_{x}^{\prime} > s_{0}}\right)$$
$$= \sum_{x \in \mathcal{X}} \operatorname{Var}\left(f_{x}\left(\frac{N_{x}}{n}\right) \mathbb{1}_{N_{x}^{\prime} > s_{0}}\right)$$
$$= \sum_{x \in \mathcal{X}} \operatorname{Var}(\mathbb{1}_{N_{x}^{\prime} > s_{0}}) \mathbb{E}\left[f_{x}^{2}\left(\frac{N_{x}}{n}\right)\right] + \sum_{x \in \mathcal{X}} \left(\mathbb{E}[\mathbb{1}_{N_{x}^{\prime} > s_{0}}]\right)^{2} \operatorname{Var}\left(f_{x}\left(\frac{N_{x}}{n}\right)\right)$$
$$\leq \sum_{x \in \mathcal{X}} \operatorname{Var}(\mathbb{1}_{N_{x}^{\prime} > s_{0}}) \mathbb{E}\left[f_{x}^{2}\left(\frac{N_{x}}{n}\right)\right] + \sum_{x \in \mathcal{X}} \operatorname{Var}\left(f_{x}\left(\frac{N_{x}}{n}\right)\right).$$

To bound the first term,

$$\operatorname{Var}(\mathbb{1}_{N'_{x}>s_{0}})\mathbb{E}\left[f_{x}^{2}\left(\frac{N_{x}}{n}\right)\right] \leq \operatorname{Var}(\mathbb{1}_{N'_{x}>s_{0}})\mathbb{E}\left[\ell_{f}^{2}\left(\frac{1}{n}\right)\left(\frac{N_{x}}{n}\right)^{2}\right]$$
$$\leq \ell_{f}^{2}\left(\frac{1}{n}\right)\frac{p_{x}}{n}\left(1+np_{x}\operatorname{Var}(\mathbb{1}_{N'_{x}>s_{0}})\right),$$

where Lemma 2 further bounds the final term by

$$\begin{aligned} \operatorname{Var}(\mathbb{1}_{N'_{x} > s_{0}})p_{x} &\leq \mathbb{P}[N'_{x} \leq s_{0}]p_{x} \\ &= e^{-np_{x}} \sum_{i=0}^{s_{0}} \frac{(np_{x})^{i+1}}{(i+1)!} \frac{i+1}{n} \\ &\leq \frac{s_{0}+1}{n} e^{-np_{x}} \sum_{i=0}^{s_{0}} \frac{(np_{x})^{i+1}}{(i+1)!} \\ &= \frac{s_{0}+1}{n} \mathbb{P}(1 \leq N'_{x} \leq s_{0}+1) \\ &\leq \frac{s_{0}+1}{n}. \end{aligned}$$

To bound the second term, let \hat{N}_x be an i.i.d. copy of N_x for each x,

$$2\operatorname{Var}\left(f_x\left(\frac{N_x}{n}\right)\right) = \operatorname{Var}\left(f_x\left(\frac{N_x}{n}\right) - f_x\left(\frac{\hat{N}_x}{n}\right)\right)$$
$$= \mathbb{E}\left[\left(f_x\left(\frac{N_x}{n}\right) - f_x\left(\frac{\hat{N}_x}{n}\right)\right)^2\right]$$
$$\leq \mathbb{E}\left[\ell_f^2\left(\frac{1}{n}\right)\left(\frac{N_x}{n} - \frac{\hat{N}_x}{n}\right)^2\right]$$
$$= 2\ell_f^2\left(\frac{1}{n}\right)\frac{p_x}{n}.$$

A simple combination of these bounds yields the lemma.

G Small Probabilities: $\mathbb{E}[C^2]$

As outlined in Section 6, the quantity to be estimated in C is

$$\mathbb{E}[f_S^{ME}(X^{N''}, X^{N'})] = \sum_{x \in \mathcal{X}} \mathbb{E}[\mathbbm{1}_{N_x \le s_0}] \mathbb{E}\left[f_x\left(\frac{N''_x}{nt}\right)\right] = \sum_{x \in \mathcal{X}} \mathbb{E}[\mathbbm{1}_{N_x \le s_0}] \sum_{v=1}^{\infty} e^{-\lambda_x t} \frac{(\lambda_x t)^v}{v!} f_x\left(\frac{v}{nt}\right)$$

We truncate the inner summation according to the threshold $u_{\text{max}} = 2s_0t + 2s_0 - 1$ and define

$$K_f \stackrel{\text{def}}{=} \sum_{x \in \mathcal{X}} \mathbb{E}[\mathbbm{1}_{N_x \le s_0}] \sum_{v=1}^{u_{\text{max}}} e^{-\lambda_x t} \frac{(\lambda_x t)^v}{v!} f_x\left(\frac{v}{nt}\right)$$

and

$$R_f \stackrel{\text{def}}{=} \sum_{x \in \mathcal{X}} \mathbb{E}[\mathbbm{1}_{N_x \le s_0}] \sum_{v=u_{\text{max}}+1}^{\infty} e^{-\lambda_x t} \frac{(\lambda_x t)^v}{v!} f_x\left(\frac{v}{nt}\right),$$

then,

$$\mathbb{E}[f_S^{ME}(X^{N''}, X^{N'})] = K_f + R_f.$$

The truncation threshold u_{max} is calibrated such that for each symbol x,

$$\sum_{v=1}^{u_{\max}} e^{-\lambda_x t} \frac{(\lambda_x t)^v}{v!} f_x\left(\frac{v}{nt}\right)$$

contains only roughly $\log(n)$ terms and R_f^2 is sufficiently small and contributes only to the slack term in Theorem 1, as shown in Lemma 13. In Section G.2, we shall thus construct $f_S^*(X^N, X^{N'})$ to estimate K_f instead of $\mathbb{E}[f_S^{ME}(X^{N''}, X^{N'})]$.

Analogous to Section F, define

$$\operatorname{Bias}(f_S^*) \stackrel{\text{def}}{=} \mathbb{E}[f_S^*(X^N, X^{N'}) - K_f]$$

and

$$\operatorname{Var}(f_S^*) \stackrel{\text{def}}{=} \mathbb{E}[(f_S^*(X^N, X^{N'}) - \mathbb{E}[f_S^*(X^N, X^{N'})])^2]$$

as the bias and variance of $f_S^*(X^N, X^{N'})$ in estimating K_f , respectively, it follows that

$$\mathbb{E}[C^{2}] = \mathbb{E}[(f_{S}^{*}(X^{N}, X^{N'}) - \mathbb{E}[f_{L}^{ME}(X^{N''}, X^{N'})])^{2}]$$

= $\mathbb{E}\left[\left(f_{S}^{*}(X^{N}, X^{N'}) - (K_{f} + R_{f})\right)^{2}\right]$
= $\operatorname{Var}(f_{S}^{*}) + (\operatorname{Bias}(f_{S}^{*}) - R_{f})^{2}$
 $\leq \operatorname{Var}(f_{S}^{*}) + (1 + \log n) (\operatorname{Bias}(f_{S}^{*}))^{2} + \left(1 + \frac{1}{\log n}\right) R_{f}^{2}.$

We shall upper bound the variance and squared bias as

$$\operatorname{Var}(f_S^*) \le (n \land k) \left(\ell_f\left(\frac{1}{nt}\right) \frac{u_{\max}}{nt} \right)^2 e^{4r(t-1)}.$$

and

$$\operatorname{Bias}(f_S^*)^2 \le \left(1 \wedge \frac{k^2}{n^2}\right) e^{-4s_0 t} \ell_f^2\left(\frac{1}{nt}\right)$$

in Section G.3 and Section G.4 respectively. It follows by simple algebraic manipulation that **Lemma 12.** For the set of parameters specified in Section 5, if $c_1\sqrt{c_2} \le 1/11$, t > 2.5, $n \ge 150$, and $1 \le s_0 \le \log^{0.2}(n)$,

$$\mathbb{E}[C^2] \le 13^2 \left(1 \wedge \frac{k}{n}\right) \ell_f^2\left(\frac{1}{nt}\right) \left(\frac{\log^2 n}{e^{0.6s_0}}\right).$$

G.1 Bounding the Last Few Terms

We now show that R_f^2 is sufficiently small and only contributes to the slack term in Theorem 1. The key is to divide the sum into two parts and apply Lemma 2 separately.

Lemma 13. For $n \ge 150$, $1 \le s_0 \le \log^{0.2} n$, and t > 2.5, $R_f^2 \le \left(7.1 \left(1 \land \frac{k}{n}\right) \ell_f\left(\frac{1}{n}\right) e^{-0.3s_0} \log(n)\right)^2 + \left(\frac{7.1}{n^{3.8}} \ell_f\left(\frac{1}{n}\right)\right)^2$.

Proof. Recall that $u_{\text{max}} = 2s_0t + 2s_0$, we upper bound the absolute value of R_f as

$$\begin{aligned} |R_f| &= \left| \sum_{x \in \mathcal{X}} \sum_{u=0}^{s_0} \sum_{v=2s_0t+2s_0}^{\infty} e^{-\lambda_x} \frac{\lambda_u^x}{u!} e^{-\lambda_x t} \frac{(\lambda_x t)^v}{v!} f_x\left(\frac{v}{nt}\right) \right| \\ &\leq \sum_{x \in \mathcal{X}} \sum_{u+v=2s_0t+2s_0}^{\infty} e^{-\lambda_x (t+1)} \frac{(\lambda_x (t+1))^{u+v}}{(u+v)!} \cdot \\ &\left(\ell_f \left(\frac{2s_0 t+2s_0}{nt} \right) \frac{u+v}{nt} \right) \sum_{u=0}^{s_0} \binom{u+v}{u} \left(\frac{1}{t+1} \right)^u \left(\frac{t}{t+1} \right)^v \\ &= \sum_{x \in \mathcal{X}} \sum_{u+v=2s_0t+2s_0}^{\infty} e^{-\lambda_x (t+1)} \frac{(\lambda_x (t+1))^{u+v}}{(u+v)!} \cdot \\ &\left(\ell_f \left(\frac{2s_0 t+2s_0}{nt} \right) \frac{u+v}{nt} \right) \mathbb{P} \left(B \left(u+v, \frac{1}{t+1} \right) \leq s_0 \right) \\ &\leq \ell_f \left(\frac{1}{n} \right) \sum_{x \in \mathcal{X}} \sum_{u+v=2s_0t+2s_0}^{\infty} e^{-\lambda_x (t+1)} \frac{(\lambda_x (t+1))^{u+v}}{(u+v)!} \frac{u+v}{nt} \mathbb{P} \left(B \left(u+v, \frac{1}{t+1} \right) \leq s_0 \right). \end{aligned}$$

For $u + v \ge 2s_0t + 2s_0$, Lemma 2 yields

$$\mathbb{P}\left(B\left(u+v,\frac{1}{t+1}\right) \le s_0\right) \le e^{-0.15(u+v)/(t+1)} \le e^{-0.3s_0}.$$

Truncate the inner summation at $u + v = 5(t + 1) \log n$ and apply the above inequality,

$$\begin{split} \sum_{x \in \mathcal{X}} \sum_{u+v=2s_0t+2s_0}^{5(t+1)\log n} e^{-\lambda_x(t+1)} \frac{(\lambda_x(t+1))^{u+v}}{(u+v)!} \frac{u+v}{nt} \mathbb{P}\left(B\left(u+v,\frac{1}{t+1}\right) \le s_0\right) \\ \le \frac{5(t+1)\log n}{nt} e^{-0.3s_0} \sum_{x \in \mathcal{X}} \sum_{u+v=2s_0t+2s_0}^{5(t+1)\log n} e^{-\lambda_x(t+1)} \frac{(\lambda_x(t+1))^{u+v}}{(u+v)!} \\ \le \frac{5(t+1)\log n}{nt} e^{-0.3s_0} \sum_{x \in \mathcal{X}} \mathbb{P}\left(\operatorname{Poi}(\lambda_x(t+1)) \ge 2s_0t + 2s_0\right) \\ \le \frac{5(t+1)\log n}{nt} e^{-0.3s_0} \sum_{x \in \mathcal{X}} (1 \wedge \lambda_x) \\ \le 7\left(1 \wedge \frac{k}{n}\right) e^{-0.3s_0}\log n, \end{split}$$

where the second last inequality follows from the Markov's inequality and the last one follows from $\sum_{x \in \mathcal{X}} \lambda_x = n$ and $|\mathcal{X}| = k$.

For $u + v \ge 5(t+1)\log n + 1$, Lemma 2, $1 \le s_0 \le \log^{0.2} n$, and $n \ge 150$ together yield u + v

$$\frac{a+b}{t+1} \ge 5\log n \ge 16\log^{0.2} n \ge 16s_0$$

and

$$\mathbb{P}\left(B\left(u+v,\frac{1}{t+1}\right) \le s_0\right) \le e^{-0.76 \times 5\log n} \le \frac{1}{n^{3.8}}.$$

It remains to consider the following partial sum.

$$\begin{split} &\sum_{x \in \mathcal{X}} \sum_{u+v=5(t+1)\log n+1}^{\infty} e^{-\lambda_x(t+1)} \frac{(\lambda_x(t+1))^{u+v}}{(u+v)!} \frac{u+v}{nt} \mathbb{P}\left(B\left(u+v,\frac{1}{t+1}\right) \le s_0\right) \\ &\leq \frac{1}{n^{3.8}} \frac{1}{nt} \sum_{x \in \mathcal{X}} \sum_{u+v=5(t+1)\log n+1}^{\infty} e^{-\lambda_x(t+1)} \frac{(\lambda_x(t+1))^{u+v}}{(u+v)!} (u+v) \\ &\leq \frac{1}{n^{3.8}} \frac{1}{nt} \sum_{x \in \mathcal{X}} \lambda_x(t+1) \\ &\leq \frac{1.4}{n^{3.8}}, \end{split}$$

where the last inequality comes from $\sum_{x \in \mathcal{X}} \lambda_x = n$ and t > 2.5. The lemma follows from Cauchy-Schwarz inequality.

G.2 Estimator Construction for Small Probabilities: f_S^*

According to Lemma 13, it suffices to estimate

$$K_f = \sum_{x \in \mathcal{X}} \mathbb{E}[\mathbbm{1}_{N_x \le s_0}] \sum_{u=1}^{u_{\max}} e^{-\lambda_x t} \frac{(\lambda_x t)^u}{u!} f_x\left(\frac{u}{nt}\right).$$

Recall that

$$g_x(u) = f_x\left(\frac{u}{nt}\right)\left(\frac{t}{t-1}\right)^u,$$

we can rewrite K_f as

$$K_f = \sum_{x \in \mathcal{X}} \mathbb{E}[\mathbbm{1}_{N_x \le s_0}] e^{-\lambda_x} \sum_{u=1}^{u_{\max}} e^{-\lambda_x (t-1)} \frac{(\lambda_x (t-1))^u}{u!} g_x(u).$$

Let

$$f_u(y) \stackrel{\text{def}}{=} J_{2u}(2\sqrt{y}) = \sum_{i=0}^{\infty} \frac{(-1)^i y^{i+u}}{i!(i+2u)!},$$

where J_{2u} is the Bessel function of the first kind with parameter 2u. Our estimator is motivated by the following equality.

Lemma 14. For any $u \in \mathbb{Z}^+$ and $y \ge 0$, $\int_0^\infty e^{-\alpha} \alpha^u f_u(\alpha y) d\alpha = e^{-y} y^u.$

Proof. By Fubini's theorem and the series expansion of f_u ,

$$\int_0^\infty e^{-\alpha} \alpha^u f_u(\alpha y) d\alpha = \int_0^\infty e^{-\alpha} \alpha^u \sum_{i=0}^\infty \frac{(-1)^i (\alpha y)^{i+u}}{(i!)(i+2u)!} d\alpha$$
$$= \sum_{i=0}^\infty \frac{(-1)^i (y)^{i+u}}{(i!)(i+2u)!} \int_0^\infty e^{-\alpha} \alpha^{i+2u} d\alpha$$

Observe that the integral is actually $\Gamma(i + 2u + 1)$ and equals to (i + 2u)!,

$$\sum_{i=0}^{\infty} \frac{(-1)^{i}(y)^{i+u}}{(i!)(i+2u)!} \int_{0}^{\infty} e^{-\alpha} \alpha^{i+2u} d\alpha = \sum_{i=0}^{\infty} \frac{(-1)^{i}(y)^{i+u}}{(i!)(i+2u)!} (i+2u)!$$
$$= \sum_{i=0}^{\infty} \frac{(-1)^{i}(y)^{i+u}}{i!}$$
$$= e^{-y} y^{u}.$$

Therefore, let

$$h_x(\lambda_x) \stackrel{\text{def}}{=} e^{-\lambda_x} \sum_{u=1}^{u_{\text{max}}} \frac{g_x(u)}{u!} \left(\int_0^\infty e^{-\alpha} \alpha^u f_u(\alpha \lambda_x(t-1)) d\alpha \right),$$

we can rewrite

$$K_f = \sum_{x \in \mathcal{X}} \mathbb{E}[\mathbb{1}_{N_x \le s_0}] h_x(\lambda_x)$$

We apply the *polynomial smoothing technique* in [22] and approximate $h_x(y)$ by

$$\hat{h}_x(\lambda_x) \stackrel{\text{def}}{=} e^{-\lambda_x} \sum_{u=1}^{u_{\text{max}}} \frac{g_x(u)}{u!} \left(\int_0^r e^{-\alpha} \alpha^u f_u(\alpha \lambda_x(t-1)) d\alpha \right),$$

where r is the polynomial smoothing parameter defined in Section 6.

We now expand $\hat{h}_x(\lambda_x)$ as a product of $e^{-\lambda_x}$ and a power series of λ_x . Lemma 15. For t > 2.5,

$$\hat{h}_x(\lambda_x) = e^{-\lambda_x} \sum_{v=1}^{\infty} h_{x,v} \lambda_x^v,$$

where

$$h_{x,v} = (t-1)^v \sum_{u=1}^{(u_{\max} \wedge v)} \frac{g_x(u)(-1)^{v-u}}{(v-u)!u!} \left(1 - e^{-r} \sum_{j=0}^{v+u} \frac{r^j}{j!}\right).$$

Proof. By Fubini's theorem and the series expansion of f_u ,

$$\int_{0}^{r} e^{-\alpha} \alpha^{u} f_{u}(\alpha \lambda_{x}(t-1)) d\alpha = \int_{0}^{r} e^{-\alpha} \alpha^{u} \sum_{i=0}^{\infty} \frac{(-1)^{i} (\alpha \lambda_{x}(t-1))^{i+u}}{(i!)(i+2u)!} d\alpha$$
$$= \sum_{i=0}^{\infty} \frac{(-1)^{i} (\lambda_{x}(t-1))^{i+u}}{(i!)(i+2u)!} \int_{0}^{r} e^{-\alpha} \alpha^{i+2u} d\alpha$$
$$= \sum_{i=0}^{\infty} \frac{(-1)^{i} (\lambda_{x}(t-1))^{i+u}}{i!} \left(1 - e^{-r} \sum_{j=0}^{i+2u} \frac{r^{j}}{j!}\right)$$

Hence,

$$\begin{split} \hat{h}_{x}(\lambda_{x}) &= e^{-\lambda_{x}} \sum_{u=1}^{u_{\max}} \frac{g_{x}(u)}{u!} \left(\int_{0}^{r} e^{-\alpha} \alpha^{u} f_{u}(\alpha \lambda_{x}(t-1)) d\alpha \right) \\ &= e^{-\lambda_{x}} \sum_{u=1}^{u_{\max}} \frac{g_{x}(u)}{u!} \sum_{i=0}^{\infty} \frac{(-1)^{i} (\lambda_{x}(t-1))^{i+u}}{i!} \left(1 - e^{-r} \sum_{j=0}^{i+2u} \frac{r^{j}}{j!} \right) \\ &= e^{-\lambda_{x}} \sum_{v=1}^{\infty} \left[(t-1)^{v} \sum_{u=1}^{(u_{\max} \wedge v)} \frac{g_{x}(u)(-1)^{v-u}}{(v-u)!u!} \left(1 - e^{-r} \sum_{j=0}^{v+u} \frac{r^{j}}{j!} \right) \right] \lambda_{x}^{v} \\ &= e^{-\lambda_{x}} \sum_{v=1}^{\infty} h_{x,v} \lambda_{x}^{v} \end{split}$$

An unbiased estimator of $\hat{h}_x(\lambda_x) = e^{-\lambda_x} \sum_{v=1}^{\infty} h_{x,v} \lambda_x^v$ is

$$\sum_{v=1}^{\infty} h_{x,v} v! \cdot \mathbb{1}_{N_x=v} = h_{x,N_x} \cdot N_x!.$$

.

Our small-probability estimator is thus

$$f_S^*(X^N, X^{N'}) = \sum_{x \in \mathcal{X}} h_{x, N_x} \cdot N_x! \cdot \mathbbm{1}_{N'_x \le s_0}.$$

In the next section, we show that the connection between $h_x(\lambda)$ and $\hat{h}_x(\lambda)$ leads to a small expected squared loss of f_S^* .

G.3 Bounding the Variance of f_S^*

First we upper bound the variance of f_S^* in terms of the coefficients $h_{x,v}$. Lemma 16. The variance of f_S^* is bounded by

$$\operatorname{Var}(f_S^*) \le (n \land k) \max_{x \in \mathcal{X}} \max_{v} h_{x,v}^2 v!^2.$$

Proof. First observe that independence and $\operatorname{Var}[X] \leq \mathbb{E}[X^2]$ imply

$$\operatorname{Var}(f_{S}^{*}) = \operatorname{Var}\left(\sum_{x \in \mathcal{X}} \sum_{v=1}^{\infty} h_{x,v} v! \mathbb{1}_{N_{x}=v} \mathbb{1}_{N'_{x} \leq s_{0}}\right)$$
$$= \sum_{x \in \mathcal{X}} \operatorname{Var}\left(\sum_{v=1}^{\infty} h_{x,v} v! \mathbb{1}_{N_{x}=v} \mathbb{1}_{N'_{x} \leq s_{0}}\right)$$
$$\leq \sum_{x \in \mathcal{X}} \mathbb{E}\left[\left(\sum_{v=1}^{\infty} h_{x,v} v! \mathbb{1}_{N_{x}=v} \mathbb{1}_{N'_{x} \leq s_{0}}\right)^{2}\right].$$

Note that $\mathbb{1}_{N_x=u}\mathbb{1}_{N_x=v} = 0$ for any $u \neq v$, we can rewrite the last summation as

$$\sum_{x \in \mathcal{X}} \mathbb{E}\left[\sum_{v=1}^{\infty} (h_{x,v}v!)^2 \mathbb{1}_{N_x=v} \mathbb{1}_{N'_x \le s_0}\right] \le \max_{x \in \mathcal{X}} \max_{v} h_{x,v}^2 v!^2 \mathbb{E}\left[\sum_{x \in \mathcal{X}} \sum_{v=1}^{\infty} \mathbb{1}_{N_x=v} \mathbb{1}_{N'_x \le s_0}\right]$$
$$\le \max_{x \in \mathcal{X}} \max_{v} h_{x,v}^2 v!^2 \mathbb{E}\left[\sum_{x \in \mathcal{X}} \sum_{v=1}^{\infty} \mathbb{1}_{N_x=v}\right]$$
$$\le (n \land k) \max_{x \in \mathcal{X}} \max_{v} h_{x,v}^2 v!^2,$$

where the last inequality follows from $\sum_{x \in \mathcal{X}} \sum_{v=1}^{\infty} \mathbb{1}_{N_x = v} \leq N \wedge k$ and $\mathbb{E}[N] = n$.

The following lemma provides a uniform bound on $|h_{x,v}v||$, which, by Lemma 16, is sufficient to bound the variance of f_S^* .

Lemma 17. For t > 2.5,

$$|h_{x,v}v!| \le \ell_f\left(\frac{1}{nt}\right) \frac{u_{\max}}{nt} e^{2r(t-1)}.$$

Proof. From the definition of $g_x(u)$,

$$\begin{aligned} h_{x,v}v! &| \leq (t-1)^{v}e^{-r} \sum_{u=1}^{(u_{\max}\wedge v)} \frac{|g_{x}(u)|v!}{(v-u)!u!} \sum_{j=v+u+1}^{\infty} \frac{r^{j}}{j!} \\ &= e^{-r} \sum_{u=1}^{(u_{\max}\wedge v)} \left| f_{x}\left(\frac{u}{nt}\right) \right| t^{u}(t-1)^{v-u} {\binom{v}{u}} \sum_{j=v+u+1}^{\infty} \frac{r^{j}}{j!} \\ &\leq \ell_{f}\left(\frac{1}{nt}\right) \frac{u_{\max}}{nt} e^{-r} \sum_{u=1}^{(u_{\max}\wedge v)} t^{u}(t-1)^{v-u} {\binom{v}{u}} \sum_{j=v+u+1}^{\infty} \frac{r^{j}}{j!} \\ &\leq \ell_{f}\left(\frac{1}{nt}\right) \frac{u_{\max}}{nt} e^{-r} \sum_{j=v+2}^{\infty} \frac{r^{j}}{j!} \sum_{u=1}^{(u_{\max}\wedge v)} {\binom{v}{u}} t^{u}(t-1)^{v-u}. \end{aligned}$$

For t > 2.5, the binomial expansion theorem yields

$$\sum_{u=1}^{(u_{\max}\wedge v)} \binom{v}{u} t^u (t-1)^{v-u} \le (2t-1)^v.$$

Combining the above inequality with the previous upper bound,

$$\begin{aligned} |h_{x,v}v!| &\leq \ell_f\left(\frac{1}{nt}\right) \frac{u_{\max}}{nt} e^{-r} \sum_{j=v+2}^{\infty} \frac{r^j}{j!} (2t-1)^v \\ &\leq \ell_f\left(\frac{1}{nt}\right) \frac{u_{\max}}{nt} e^{-r} \sum_{j=v+2}^{\infty} \frac{((2t-1)r)^j}{j!} \\ &\leq \ell_f\left(\frac{1}{nt}\right) \frac{u_{\max}}{nt} e^{-r} \sum_{j=0}^{\infty} \frac{((2t-1)r)^j}{j!} \\ &= \ell_f\left(\frac{1}{nt}\right) \frac{u_{\max}}{nt} e^{2r(t-1)}, \end{aligned}$$

where the last equality follows from the Taylor expansion of e^y .

The above results yield the following upper bound on $Var(f_S^*)$. Lemma 18. For the set of parameters specified in Section 5, if $c_1\sqrt{c_2} \le 1/11$ and t > 2.5, then

$$\operatorname{Var}(f_S^*) \le \left(1 \wedge \frac{k}{n}\right) \frac{9s_0^2}{n^{0.22}} \ell_f^2\left(\frac{1}{nt}\right).$$

Proof. By Lemma 16 and Lemma 17,

$$\operatorname{Var}(f_S^*) \le (n \land k) \left(\ell_f\left(\frac{1}{nt}\right) \frac{u_{\max}}{nt} \right)^2 e^{4r(t-1)}$$

Note that t > 2.5,

$$\frac{u_{\max}}{nt} = \frac{2s_0t + 2s_0 - 1}{nt} \le \frac{2s_0t + 2s_0}{nt} \le \frac{3s_0}{n},$$

and since $c_1\sqrt{c_2} \leq 0.1$,

$$4r(t-1) = 40s_0(t+1)(t-1) \le 94s_0(t-1)^2 = 94c_1^2c_2\log n \le 0.78\log n.$$

Hence,

$$\left(\ell_f\left(\frac{1}{nt}\right)\frac{u_{\max}}{nt}\right)^2 e^{4r(t-1)} \le \left(\frac{3s_0}{n}\right)^2 \ell_f^2\left(\frac{1}{nt}\right) n^{0.78} \le \frac{1}{n} \frac{9s_0^2}{n^{0.22}} \ell_f^2\left(\frac{1}{nt}\right),$$

which implies that

$$\operatorname{Var}(f_S^*) \le \left(1 \wedge \frac{k}{n}\right) \frac{9s_0^2}{n^{0.22}} \ell_f^2\left(\frac{1}{nt}\right).$$

G.4 Bounding the Bias of f_S^*

Recall that

$$\begin{aligned} \operatorname{Bias}(f_{S}^{*}) &= \mathbb{E}[f_{S}^{*}(X^{N}, X^{N'}) - K_{f}] \\ &= \mathbb{E}[\sum_{x \in \mathcal{X}} h_{x, N_{x}} \cdot N_{x}! \cdot \mathbb{1}_{N'_{x} \leq s_{0}} - \sum_{x \in \mathcal{X}} h_{x}(\lambda_{x}) \mathbb{E}[\mathbb{1}_{N_{x} \leq s_{0}}]] \\ &= \sum_{x \in \mathcal{X}} (\hat{h}_{x}(\lambda_{x}) - h_{x}(\lambda_{x})) \mathbb{E}[\mathbb{1}_{N_{x} \leq s_{0}}], \end{aligned}$$

which yields

$$\begin{split} |\operatorname{Bias}(f_S^*)| &\leq \sum_{x \in \mathcal{X}} \left| \hat{h}_x(\lambda_x) - h_x(\lambda_x) \right| \\ &= \sum_{x \in \mathcal{X}} \left| \sum_{u=1}^{u_{\max}} \frac{g_x(u)}{u!} \left(\int_r^\infty e^{-\alpha} \alpha^u f_u(\alpha \lambda_x(t-1)) d\alpha \right) \right| \end{split}$$

The following lemma bounds $|f_u(y)|$ by simple functions and allows us to deal with the integral. Lemma 19. For $u \ge 1$ and $y \ge 0$,

$$|f_u(y)| \le 1 \land \frac{y}{u+1}.$$

Proof. For $u \ge 1$ and $y \ge 0$, we have the following well-known upper bound [26] for the Bessel function of the first kind.

$$J_u(y) \le 1 \land \frac{(y/2)^u}{u!},$$

which implies

$$f_u(y) = J_{2u}(2\sqrt{y}) \le 1 \land \frac{(y)^u}{(2u)!}.$$

If $y \ge u + 1$, then

$$f_u(y) \le 1 \land \frac{(y)^u}{(2u)!} \le 1 \le \frac{y}{u+1}$$

If $u + 1 > y \ge 0$, then

$$f_u(y) \le 1 \land \frac{(y)^u}{(2u)!} \le \frac{(y)^u}{(2u)!} \le \frac{(u+1)^u}{(2u)!} \frac{y}{u+1} \le \frac{y}{u+1} \le 1.$$

To bound $|\text{Bias}(f_S^*)|$, it suffices to bound $|\hat{h}_x(\lambda_x) - h_x(\lambda_x)|$. The lemma below follows from the first half of Lemma 19, i.e., $|f_u(y)| \le y/(u+1)$.

Lemma 20. For t > 2.5 and $s_0 \ge 1$,

$$|\hat{h}_x(\lambda_x) - h_x(\lambda_x)| \le \frac{\lambda_x}{n} \ell_f\left(\frac{1}{nt}\right) e^{-2s_0 t}$$

Proof. Since $|f_u(y)| \le y/(u+1)$,

$$|\hat{h}_x(\lambda_x) - h_x(\lambda_x)| \le \sum_{u=1}^{u_{\max}} \frac{|g_x(u)|}{(u+1)!} y(t-1) \int_r^{\infty} e^{-\alpha} \alpha^{u+1} d\alpha.$$

Note that the integral is actually the incomplete Gamma function, we can rewrite the last term as

$$\lambda_x(t-1)\sum_{u=1}^{u_{\max}}\frac{|g_x(u)|}{(u+1)!}(u+1)!e^{-r}\sum_{i=0}^{u+1}\frac{r^i}{i!}=\lambda_x(t-1)\sum_{u=1}^{u_{\max}}|g_x(u)|e^{-r}\sum_{i=0}^{u+1}\frac{r^i}{i!}.$$

Consider each term in the summation, by Lemma 2, $r = 10s_0t + 10s_0$, and $u_{\text{max}} = 2s_0t + 2s_0 - 1$, for $1 \le u \le u_{\text{max}}$,

$$|g_x(u)|e^{-r}\sum_{i=0}^{u+1}\frac{r^i}{i!} = \left(\frac{t}{t-1}\right)^u \Pr(\operatorname{Poi}(r) \le u+1) \left| f\left(\frac{u}{nt}\right) \right|$$
$$\le \left(\frac{t}{t-1}\right)^u \Pr(\operatorname{Poi}(r) \le 2s_0t + 2s_0)\frac{3s_0}{n}\ell_f\left(\frac{1}{nt}\right)$$
$$\le \left(\frac{t}{t-1}\right)^u e^{-4.78(s_0t+s_0)}\frac{3s_0}{n}\ell_f\left(\frac{1}{nt}\right).$$

Hence,

$$\lambda_x(t-1) \sum_{u=1}^{u_{\max}} |g_x(u)| e^{-r} \sum_{i=0}^{u+1} \frac{r^i}{i!} \le \lambda_x(t-1) e^{-4.78(s_0t+s_0)} \frac{3s_0}{n} \ell_f \left(\frac{1}{nt}\right) \sum_{u=1}^{u_{\max}} \left(\frac{t}{t-1}\right)^u \le \frac{\lambda_x}{n} \ell_f \left(\frac{1}{nt}\right) \left((t-1)^2 3s_0\right) e^{-4.78(s_0t+s_0)} \left(\frac{t}{t-1}\right)^{2s_0t+2s_0} dt \le \frac{\lambda_x}{n} \ell_f \left(\frac{1}{nt}\right) \left((t-1)^2 3s_0\right) e^{-4.78(s_0t+s_0)} \left(\frac{t}{t-1}\right)^{2s_0t+2s_0} dt \le \frac{\lambda_x}{n} \ell_f \left(\frac{1}{nt}\right) \left((t-1)^2 3s_0\right) e^{-4.78(s_0t+s_0)} \left(\frac{t}{t-1}\right)^{2s_0t+2s_0} dt \le \frac{\lambda_x}{n} \ell_f \left(\frac{1}{nt}\right) \left(\frac{1}{nt}\right) \left(\frac{t}{nt}\right) \left(\frac{t}{t-1}\right)^{2s_0t+2s_0} dt \le \frac{\lambda_x}{n} \ell_f \left(\frac{1}{nt}\right) \left(\frac{t}{nt}\right) \left(\frac$$

Note that t > 2.5 yields $\frac{t}{t-1} \le e^{0.64}$ and thus

$$e^{-4.78(s_0t+s_0)} \left(\frac{t}{t-1}\right)^{2s_0t+2s_0} \le e^{-4.78(s_0t+s_0)} e^{1.28(s_0t+s_0)}$$
$$= e^{-3.5(s_0t+s_0)}.$$

Furthermore,

$$((t-1)^2 3s_0) e^{-3.5(s_0 t+s_0)} = (e^{-1.5s_0 t} (t-1)^2) (e^{-3.5s_0} 3s_0) e^{-2s_0 t}$$

$$\leq e^{-2s_0 t},$$

which completes the proof.

Analogously, applying the second half of Lemma 19, i.e., $|f_u(y)| \le 1$, we get the following alternative upper bound.

Lemma 21. For t > 2.5 and $s_0 \ge 1$,

$$|\hat{h}_x(\lambda_x) - h_x(\lambda_x)| \le \frac{1}{n} \ell_f\left(\frac{1}{nt}\right) e^{-2s_0 t}$$

Lemma 20 and Lemma 21 together yield the following upper bound. Lemma 22. For t>2.5 and $s_0\geq 1$,

$$Bias(f_S^*)^2 \le \left(1 \wedge \frac{k^2}{n^2}\right) e^{-4s_0 t} \ell_f^2\left(\frac{1}{nt}\right).$$

G.5 Bounding $\mathbb{E}[C^2]$

Combining all the previous results, for the set of parameters specified in Section 5, if $c_1\sqrt{c_2} \le 1/11$, t > 2.5, $n \ge 150$, and $1 \le s_0 \le \log^{0.2} n$,

$$\begin{split} \mathbb{E}[C^2] &\leq \operatorname{Var}(f_S^*) + (1 + \log n) \operatorname{Bias}(f_S^*)^2 + \left(1 + \frac{1}{\log n}\right) R_f^2 \\ &\leq \left(1 \wedge \frac{k}{n}\right) \frac{9s_0^2}{n^{0.22}} \ell_f^2 \left(\frac{1}{nt}\right) + (1 + \log n) \left(1 \wedge \frac{k^2}{n^2}\right) e^{-4s_0 t} \ell_f^2 \left(\frac{1}{nt}\right) \\ &+ \left(1 + \frac{1}{\log n}\right) \left(\left(7.1 \left(1 \wedge \frac{k}{n}\right) \ell_f \left(\frac{1}{n}\right) e^{-0.3s_0} \log n\right)^2 + \left(\frac{7.1}{n^{3.8}} \ell_f \left(\frac{1}{n}\right)\right)^2\right) \\ &\leq 8^2 \left(1 \wedge \frac{k}{n}\right) \ell_f^2 \left(\frac{1}{nt}\right) \log^2 n \left(\frac{1}{e^{0.6s_0}} + \frac{1}{n^{0.22}}\right) + \left(\frac{8}{n^{3.8}} \ell_f \left(\frac{1}{n}\right)\right)^2 \\ &\leq 13^2 \left(1 \wedge \frac{k}{n}\right) \ell_f^2 \left(\frac{1}{nt}\right) \left(\frac{\log^2 n}{e^{0.6s_0}}\right) \end{split}$$

H Main Results

To summarize, for properly chosen parameters and sufficiently large n,

$$\mathbb{E}[A^2] \le \frac{1+T(n)}{nt} \ell_f^2\left(\frac{1}{nt}\right) + \left(1 + \frac{1}{T(n)}\right) L_{f^E}(p, nt),$$

 $\mathbb{E}[B^2] \le (8S_f)^2 \left(\frac{1}{s_0} \wedge \frac{k}{n}\right) + 10\ell_f^2 \left(\frac{1}{nt}\right) \frac{s_0}{n},$

and

$$\mathbb{E}[C^2] \le 13^2 \left(1 \wedge \frac{k}{n}\right) \ell_f^2\left(\frac{1}{nt}\right) \left(\frac{\log^2 n}{e^{0.6s_0}}\right),$$

where T is an arbitrary positive function over \mathbb{N} . Furthermore, Cauchy-Schwarz inequality implies

$$(f^*(X^N, X^{N'}) - f(p))^2 = (A + B + C)^2 \le (T(n)(C + B)^2 + A^2) \left(1 + \frac{1}{T(n)}\right).$$

Choosing $T(n) = \log^{\epsilon} n$, the estimation loss of f^* is thus bounded by

$$L_{f^*}(p,2n) = \mathbb{E}[(f^*(X^N, X^{N'}) - f(p))^2]$$

$$\leq \mathbb{E}\left[(\log^{\epsilon} n(C+B)^2 + A^2)\left(1 + \frac{1}{\log^{\epsilon} n}\right)\right]$$

$$\leq 2(1 + \log^{\epsilon} n)(\mathbb{E}[C^2] + \mathbb{E}[B^2]) + \left(1 + \frac{1}{\log^{\epsilon} n}\right)\mathbb{E}[A^2]$$

$$\leq 2(1 + \log^{\epsilon} n)\left(\mathbb{E}[C^2] + \mathbb{E}[B^2] + \frac{1 + \log^{\epsilon} n}{2nt\log^{\epsilon} n}\ell_f^2\left(\frac{1}{nt}\right)\right)$$

$$+ \left(1 + \frac{1}{\log^{\epsilon} n}\right)L_{f^E}(p,nt).$$

For any property f and set of parameters that satisfy the assumptions in Section 5,

$$\mathbb{E}[C^2] + \mathbb{E}[B^2] + \frac{1 + \log^{\epsilon} n}{2nt \log^{\epsilon} n} \ell_f^2\left(\frac{1}{nt}\right) \le C_f' \min\left\{\frac{k}{n} + \tilde{\mathcal{O}}\left(\frac{1}{n}\right), \frac{1}{\log^{2\epsilon} n}\right\}$$

where C'_f is a fixed constant that only depends on f.

Setting $c_1 = 1$ yields Theorem 1 with $C_f = 4C'_f$.

In Theorem 1, for fixed n, as $\epsilon \to 0$, the final slack term $1/\log^{\epsilon} n$ approaches a constant. For certain properties it can be improved. For normalized support size, normalized support coverage, and distance to uniformity, a more involved estimator improves this term to

$$C_{f,\gamma} \min\left\{\frac{k}{n\log^{1-\epsilon}n} + \frac{1}{n^{1-\gamma}}, \frac{1}{\log^{1+\epsilon}n}\right\},\,$$

for any fixed constant $\gamma \in (0, 1/2)$.

For Shannon entropy, correcting the bias of f_L^* and further dividing the probability regions, reduces the slack term even more, to

$$C_{f,\gamma} \min\left\{\frac{k^2}{n^2 \log^{2-\epsilon} n} + \frac{1}{n^{1-\gamma}}, \frac{1}{\log^{2+2\epsilon} n}\right\}.$$

I Experiments

We demonstrate the new estimator's efficacy by applying it to several properties and distributions, and comparing its performance to that of several recent estimators [13–15, 22, 27]. As outlined below, the new estimator was essentially the best in almost all experiments. It was out-performed, essentially only by PML, and only when the distribution is close to uniform.

I.1 Preliminaries

We tested five of the properties outlined in the introduction section: Shannon entropy, normalized support size, normalized support coverage, power sums or equivalently Rényi entropy, and distance to uniformity. For each of the five properties, we tested the estimator on the following six distributions. a distribution randomly generated from Dirichlet prior with parameter 2; uniform distribution; Binomial distribution with success probability 0.3; geometric distribution with success probability 0.99; Poisson distribution with mean 3,000; Zipf distribution with power 1.5. All distributions had

support size k = 10,000. The Geometric, Poisson, and Zipf distributions were truncated at k and re-normalized. Note that the parameters of the Geometric and Poisson distributions were chosen so that the expected value would be fairly large.

We compared the estimator's performance with n samples to that of four other recent estimators as well as the empirical estimator with n, $n\sqrt{\log n}$, and $n \log n$ samples.

The graphs denotes NEW by f^* , f^E with *n* samples by Empirical, f^E with $n\sqrt{\log n}$ samples by Empirical+, f^E with $n\log n$ samples by Empirical++, the pattern maximum likelihood estimator in [15] by PML, the Shannon-entropy estimator in [27] by JVHW, the normalized-support-size estimator in [14] and the entropy estimator in [13] by WY, and the smoothed Good-Toulmin Estimator for normalized support coverage estimation [22], slightly modified to account for previously-observed elements that may appear in the subsequent sample, by SGT.

While the empirical estimator and the new estimator have the same form for all properties, as noted in the introduction, the recent estimators are property-specific, and each was derived for a subset of the properties. In the experiments we applied these estimators to the properties for which they were derived. Also, additional estimators [28–34] for various properties were compared in [13, 14, 22, 27] and found to perform similarly to or worse than recent estimators, hence we do not test them here.

As outlined in Section 6, the new estimator f^* uses two key parameters t and s_0 that determine and all other parameters. To avoid over-fitting, the data sets used to determine t and s_0 was disjoint from the one used to generate the results shown.

Table 2: Values of t and s_0 for different properties

Property	t	s_0
Shannon Entropy	$2\log^{0.8} n + 1$	$16 \log^{0.2} n$
Normalized Support Size	$\log^{0.7} n + 1$	$16 \log^{0.2} n$
Normalized Support Coverage	$\log^{0.8} n + 1$	$8\log^{0.2}n$
Power Sum (0.75)	$\log^{1.0} n + 1$	$4\log^{0.2} n$
Distance to Uniformity	$\log^{0.7} n + 1$	$4\log^{0.2} n$

Due to the nature of our worst-case analysis and the universality of our results over all possible distributions, we only proved that f^* with n samples works as well as f^E with $n\sqrt{\log n}$ samples. In practice, we chose the amplification parameter t as $\log^{1-\alpha} n + 1$, where $\alpha \in \{0.0, 0.1, 0.2, ..., 0.6\}$ was selected based on independent data, and similarly for s_0 . Since f^* performed even better than Theorem 1 guarantees, α ended up between 0 and 0.3 for all properties, indicating amplification even beyond $n\sqrt{\log n}$. Finally, to compensate the increase of t, in the computation of each coefficient $h_{x,v}$ we substituted t by max $\{t/1.5^{v-1}, 1.5\}$.

I.2 Experimental Results

With the exception of normalized support coverage, all other properties were tested on distributions of support size k = 10,000 and number of samples, n, ranging from 1,000 to 100,000. Each experiment was repeated 100 times and the reported results reflect their mean squared error (MSE). The distributions shown in the graphs below are arranged in decreasing order of uniformity. In all graphs, the vertical axis is the MSE over the 100 experiments, and the horizontal axis is $\log(n)$.

Shannon Entropy

For the Dirichlet-drawn and uniform distributions, all recent estimators outperformed the empirical estimator, even when it was used with $n \log n$ samples. The best estimator depended on the distribution, but the new estimator f^* performed best or essentially as well as the best for all six distributions.

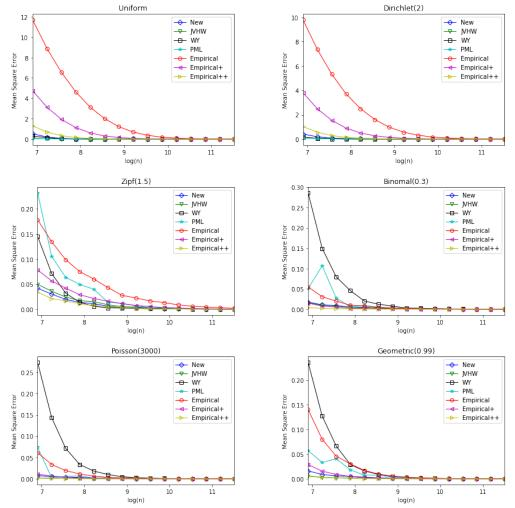


Figure 4: Shannon Entropy

Normalized Support Size

For the Dirichlet-drawn and uniform distributions, PML and the empirical estimators were best for small n, with the new estimator next. For the remaining four distributions, empirical with $n \log n$ samples was best, but among all estimators using n samples and even empirical with $n\sqrt{\log n}$ samples, the new estimator was best.

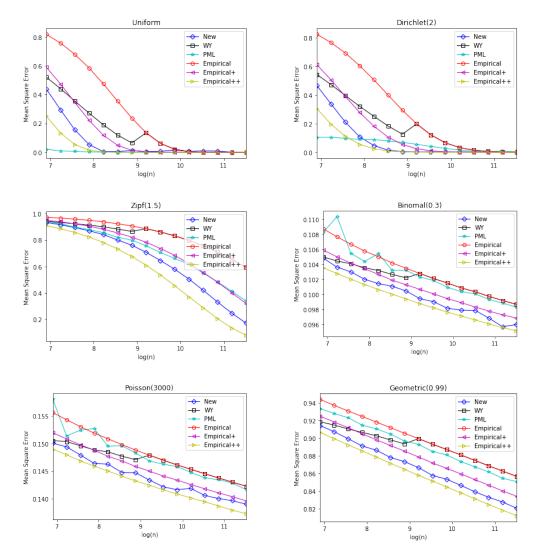


Figure 5: Normalized Support Size

Normalized Support Coverage

For this property the parameter m was set to 5,000. All the distributions have support size k = 1,000 and n, the number of samples, ranges from 1,000 to 3,000. The new estimator was essentially best for all distributions.

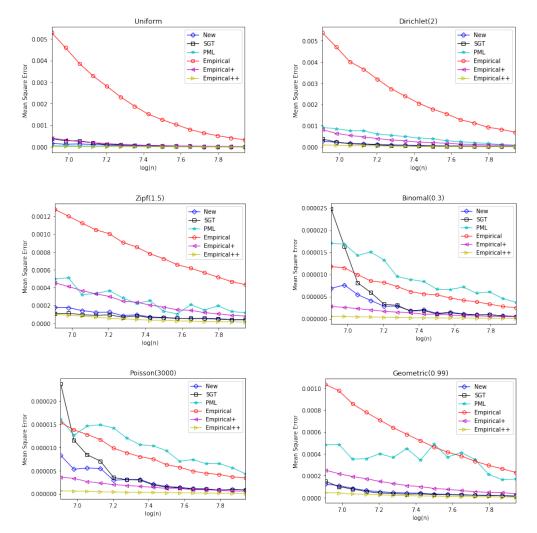


Figure 6: Normalized Support Coverage

Power Sum (0.75), or equivalently Rényi entropy with parameter 0.75

Again PML was best for the Dirichlet-drawn and uniform distributions, however, its performance was not as stable as f^* . The new estimator performed as well as f^E with $n\sqrt{\log n}$ samples in all cases and matched f^E with $n\log n$ samples for half of the distributions.

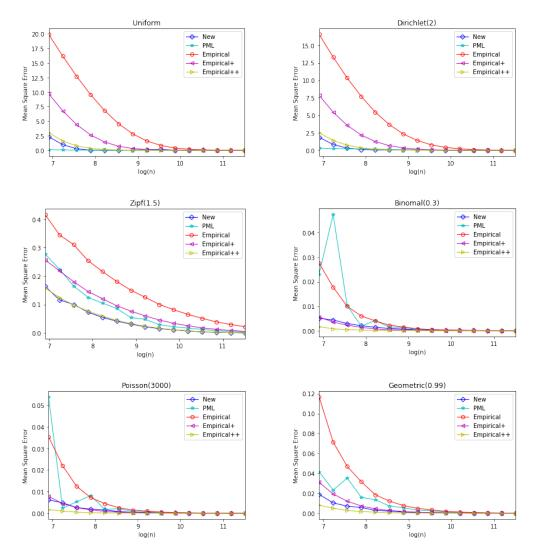


Figure 7: Power Sum (0.75)

Distance to Uniformity

The new estimator performed as well as f^E with $n \log n$ samples in all cases. PML was the best estimator for the Dirichlet-drawn and uniform distributions, but provided no improvement over the n-sample empirical estimator for half of the distributions.

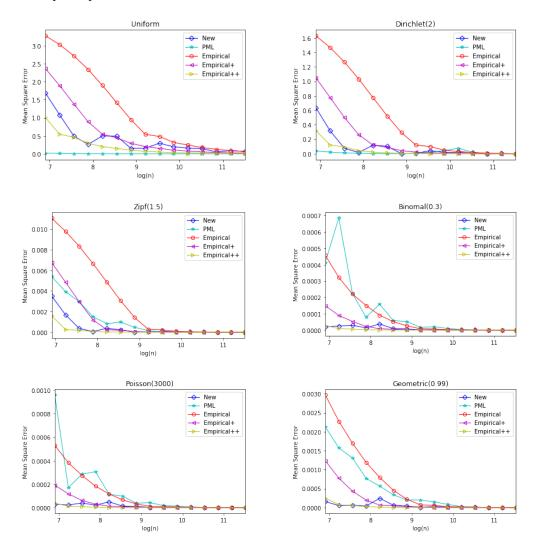


Figure 8: Distance to Uniformity

References

- [1] COVER, T. M., & THOMAS, J. A. (2012). Elements of information theory. John Wiley & Sons.
- [2] GOOD, I. J. (1953). The population frequencies of species and the estimation of population parameters. Biometrika, 40(3-4), 237-264.
- [3] MCNEIL, D. R. (1973). Estimating an author's vocabulary. Journal of the American Statistical Association, 68(341), 92-96.
- [4] COLWELL, R. K., CHAO, A., GOTELLI, N. J., LIN, S. Y., MAO, C. X., CHAZDON, R. L., & LONGINO, J. T. (2012). Models and estimators linking individual-based and sample-based rarefaction, extrapolation and comparison of assemblages. Journal of plant ecology, 5(1), 3-21.
- [5] IONITA-LAZA, I., LANGE, C., & LAIRD, N. M. (2009). Estimating the number of unseen variants in the human genome. Proceedings of the National Academy of Sciences, 106(13), 5008-5013.
- [6] HAAS, P. J., NAUGHTON, J. F., SESHADRI, S., & STOKES, L. (1995). Sampling-based estimation of the number of distinct values of an attribute. VLDB, Vol. 95, pp. 311-322.
- [7] RÉNYI, A. (1961). On measures of entropy and information. HUNGARIAN ACADEMY OF SCIENCES Budapest Hungary.
- [8] LOH, W. Y. (2011). Classification and regression trees. Wiley Interdisciplinary Reviews: Data Mining and Knowledge Discovery, 1(1), 14-23.
- [9] CANONNE, C. L. (2017). A Survey on Distribution Testing. Your Data is Big. But is it Blue.
- [10] LEHMANN, E. L., & ROMANO, J. P. (2006). Testing statistical hypotheses. Springer Science & Business Media.
- [11] KULLBACK, S., & LEIBLER, R. A. (1951). On information and sufficiency. The annals of mathematical statistics, 22(1), 79-86.
- [12] SÄRNDAL, C. E., SWENSSON, B., & WRETMAN, J. (2003). Model assisted survey sampling. Springer Science & Business Media.
- [13] WU, Y., & YANG, P. (2016). *Minimax rates of entropy estimation on large alphabets via best polynomial approximation*, IEEE Transactions on Information Theory, 62(6), 3702-3720.
- [14] WU, Y., & YANG, P. (2015). Chebyshev polynomials, moment matching, and optimal estimation of the unseen. ArXiv preprint arXiv:1504.01227.
- [15] ACHARYA, J., DAS, H., ORLITSKY, A., & SURESH, A. T. (2017). A unified maximum likelihood approach for estimating symmetric properties of discrete distributions. In International Conference on Machine Learning (pp. 11-21).
- [16] JIAO, J., HAN, Y., & WEISSMAN, T. (2016). *Minimax estimation of the L1 distance*. In Information Theory (ISIT), 2016 IEEE International Symposium on (pp. 750-754). IEEE.
- [17] TIMAN, A. F. (2014). Theory of approximation of functions of a real variable. Elsevier.
- [18] KORNĚICHUK, N. P. (1991). Exact constants in approximation theory. (Vol. 38). Cambridge University Press.
- [19] VALIANT, G., & VALIANT, P. (2011). *The power of linear estimators*. In Foundations of Computer Science (FOCS), 2011 IEEE 52nd Annual Symposium on (pp. 403-412). IEEE.
- [20] HAN, Y., JIAO, J., & WEISSMAN, T. (2018). Local moment matching: A unified methodology for symmetric functional estimation and distribution estimation under Wasserstein distance. arXiv preprint arXiv:1802.08405.
- [21] KAMATH, S., ORLITSKY, A., PICHAPATI, D., & SURESH, A. T. (2015, June). On learning distributions from their samples. In Conference on Learning Theory (pp. 1066-1100).

- [22] ORLITSKY, A., SURESH, A. T., & WU, Y. (2016). *Optimal prediction of the number of unseen species*. Proceedings of the National Academy of Sciences, 201607774.
- [23] CARLTON, A. G. (1969). On the bias of information estimates. Psychological Bulletin, 71(2), 108.
- [24] CHUNG, F. R., & LU, L. (2017). Complex graphs and networks. (No. 107). American Mathematical Soc.
- [25] BUSTAMANTE, J. (2017). Bernstein operators and their properties. Chicago.
- [26] WATSON, G. N. (1995). A treatise on the theory of Bessel functions. Cambridge University Press.
- [27] JIAO, J., VENKAT, K., HAN, Y., & WEISSMAN, T. (2015). *Minimax estimation of functionals of discrete distributions*. IEEE Transactions on Information Theory, 61(5), 2835-2885.
- [28] VALIANT, P., & VALIANT, G. (2013). Estimating the unseen: improved estimators for entropy and other properties. In Advances in Neural Information Processing Systems (pp. 2157-2165).
- [29] PANINSKI, L. (2003). Estimation of entropy and mutual information. Neural computation, 15(6), 1191-1253.
- [30] CARLTON, A. G. (1969). On the bias of information estimates. Psychological Bulletin, 71(2), 108.
- [31] GOOD, I. J. (1953). The population frequencies of species and the estimation of population parameters. Biometrika, 40(3-4), 237-264.
- [32] CHAO, A. (1984). Nonparametric estimation of the number of classes in a population. Scandinavian Journal of Statistics, 265-270.
- [33] CHAO, A. (2005). Species estimation and applications. Encyclopedia of statistical sciences.
- [34] SMITH, E. P., & VAN BELLE, G. (1984). Nonparametric estimation of species richness. Biometrics, 119-129.
- [35] ACHARYA, J., ORLITSKY, A., SURESH, A. T., & TYAGI, H. (2017). Estimating Rényi entropy of discrete distributions. IEEE Transactions on Information Theory, 63(1), 38-56.
- [36] HAO, Y., & ORLITSKY, A. (2018, June). Adaptive estimation of generalized distance to uniformity. In 2018 IEEE International Symposium on Information Theory (ISIT) (pp. 1076-1080). IEEE.
- [37] BATU, T., & CANONNE, C. L. (2017, October). Generalized Uniformity Testing. In 2017 IEEE 58th Annual Symposium on Foundations of Computer Science (FOCS) (pp. 880-889). IEEE.