# Towards Optimal Structured CNN Pruning via Generative Adversarial Learning

Shaohui Lin<sup>1</sup>, Rongrong Ji<sup>1</sup>, Chenqian Yan<sup>1</sup>, Baochang Zhang<sup>2</sup>,

Liujuan Cao<sup>1</sup>, Qixiang Ye<sup>3</sup>, Feiyue Huang<sup>4</sup>, David Doermann<sup>5</sup>

<sup>1</sup>Fujian Key Laboratory of Sensing and Computing for Smart City, School of Information Science

and Engineering, Xiamen University, 361005, China

<sup>2</sup>Beihang University, China, <sup>3</sup>University of Chinese Academy of Sciences, China

<sup>4</sup>BestImage, Tencent Technology (Shanghai) Co.,Ltd, China, <sup>5</sup>University at Buffalo, USA

{Shaohuilin007, cherrycherryan}@gmail.com, {rrji, caoliujuan}@xmu.edu.cn

bczhang@buaa.edu.cn, qxye@ucas.ac.cn, garyhuang@tencent.com, doermann@buffalo.edu

#### Abstract

Structured pruning of filters or neurons has received increased focus for compressing convolutional neural networks. Most existing methods rely on multi-stage optimizations in a layer-wise manner for iteratively pruning and retraining which may not be optimal and may be computation intensive. Besides, these methods are designed for pruning a specific structure, such as filter or block structures without jointly pruning heterogeneous structures. In this paper, we propose an effective structured pruning approach that jointly prunes filters as well as other structures in an endto-end manner. To accomplish this, we first introduce a soft mask to scale the output of these structures by defining a new objective function with sparsity regularization to align the output of baseline and network with this mask. We then effectively solve the optimization problem by generative adversarial learning (GAL), which learns a sparse soft mask in a label-free and an end-to-end manner. By forcing more scaling factors in the soft mask to zero, the fast iterative shrinkage-thresholding algorithm (FISTA) can be leveraged to fast and reliably remove the corresponding structures. Extensive experiments demonstrate the effectiveness of GAL on different datasets, including MNIST, CIFAR-10 and ImageNet ILSVRC 2012. For example, on ImageNet ILSVRC 2012, the pruned ResNet-50 achieves 10.88% Top-5 error and results in a factor of  $3.7 \times$  speedup. This significantly outperforms state-of-the-art methods.

#### 1. Introduction

Convolutional neural networks (CNNs) have achieved state-of-the-art accuracy in computer vision tasks such as image recognition [26, 47, 48, 13, 20] and object detection [5, 4, 44]. However, the success of CNNs is often accompanied by significant computation and memory consumption that restricts their usage on resource-limited devices, such as mobile or embedded devices. To address these issues, techniques have been proposed for CNN compression such as low-rank decomposition [3, 58, 33, 32], parameter quantization [42, 23, 59], knowledge distillation [17, 45] and network pruning [10, 31, 35, 21, 15, 34]. Network pruning has received a great deal of research focus demonstrating significant compression and acceleration of CNNs in practice.

Network pruning can be categorized into either nonstructured or structured. Non-structured pruning or finegrained pruning [11, 10, 30, 12], directly pruning weights independently in each layer to achieve higher sparsity for the remaining parameters. However, it generally causes irregular memory access that adversely impacts the efficiency of online inference. Under such a circumstance, specialized hardware [9] or software [40] accelerators are required to further speedup the sparse CNNs. Structured or coarsegrained pruning [31, 49, 21, 37, 16, 36] aims to remove structured weights, including 2D kernels, filters or layers, and does not require specialized hardware/software packages to be efficiently implemented. However, there exists several open issues in the existing structured pruning. (1) Efficiency: The existing approaches typically adopt iterative pruning and retraining with multi-stage optimizations in a layer-wise manner. For instance, Luo et al. [37] and He et al. [16] proposed to prune filters and the corresponding feature maps by considering statistics computed from the next layer in a greedy layer-wise manner. Magnitude-based pruning methods employ the  $\ell_1$ -norm of filter [31] or the sparsity of feature map [19] to determine the importance of the filter. They then iteratively prune the "least important" filters and retrain the pruned network layer-by-layer. (2) Slackness: Existing approaches lack slackness in hard

<sup>\*</sup>Corresponding author.

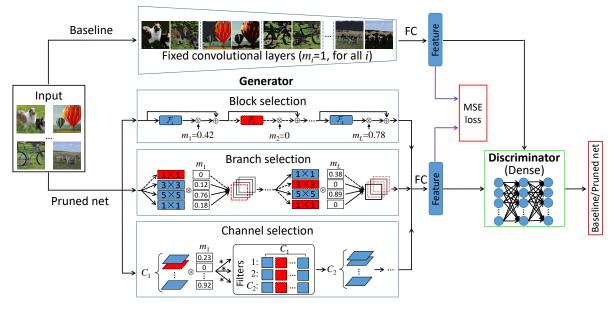


Figure 1. An illustration of GAL. Blue solid block, branch and channel elements are active, while red dotted elements are inactive and can be pruned since their corresponding scaling factors in the soft mask are 0. (This figure is best viewed in color and zoomed in.)

filter pruning. For instance, Lin *et al.* [35] learned a global mask with binary values to determine the saliency of filters, and pruned the redundant filters by masking out the corresponding mask as 0. However, such a *hard* filter pruning using binary masks results in the difficulty to solve the optimization problem. (3) *Label dependency*: Most existing pruning approaches rely on a pre-defined set of labels to learn the pruning strategy. For instance, group sparsity with  $\ell_{2,1}$ -regularization on the filters [49] and sparsity with  $\ell_1$ -regularization on the scaling parameters [21, 36, 52] were utilized to generate a sparse network by training with class labels. These training schemes cannot be directly used in scenarios without labels.

To address these issues, we propose an effective structured pruning approach to prune heterogeneous redundant structures (including channels/filters, branches and blocks) in an end-to-end manner without iteratively pruning and retraining. Unlike previous approaches of hard and labeldependent pruning, we propose a label-free generative adversarial learning (GAL) to prune the network with a sparse soft mask, which scales the output of specific structures to be zero. Fig. 1 depicts the workflow of the proposed approach. We first initialize a pruned network with the same weights as the baseline or the pre-trained network, and initialize a soft mask randomly after each structure. We then construct a new objective function with  $\ell_1$ -regularization on the soft mask to align the outputs of the baseline and the pruned network. To effectively solve the optimization problem, the proposed label-free generative adversarial learning learns the pruned network with this sparse soft mask in an end-to-end manner inspired by Generative Adversarial Networks (GANs) [7]. The optimization is playing a twoplayer game where the generator is the pruned network, and the discriminator distinguishes whether the input is from the output of the baseline or from the pruned network. This forces the two outputs to be close to each other. We introduce an adversarial regularization on the discriminator to help the pruned network to compete with the discriminator. By forcing more scaling factors in the soft mask to zero, we can leverage the fast iterative shrinkage-thresholding algorithm [2, 6] to reliably remove the corresponding structures. Our main contributions are summarized as follows:

- 1. We propose a generative adversarial learning (GAL) to effectively conduct structured pruning of CNNs. It is able to jointly prune redundant structures, including filters, branches and blocks to improve the compression and speedup rates.
- Adversarial regularization is introduced to prevent a trivially-strong discriminator, soft mask is used to solve the slackness of hard filter pruning, and FISTA is employed to fast and reliably remove the redundant structures.
- Extensive experiments demonstrate the superior performance of our approach. On ImageNet ILSVRC 2012 [46], the pruned ResNet-50 achieves 10.88% Top-5 error with a factor of 3.7× speedup outperforming state-of-the-art methods.

# 2. Related Work

Network Pruning: Network pruning focuses on removing network connections in non-structured or structured manner as introduced in Section 1. Early work in nonstructured pruning [30] and [12] proposed a saliency measurement to remove redundant weights determined by the second-order derivative matrix of the loss function w.r.t. the weights. Han et al. [11, 10] proposed an iterative thresholding to remove unimportant weights with small absolute values. Guo et al. [8] proposed a connection splicing to avoid incorrect weight pruning, which can reduce the accuracy loss of the pruned network. In contrast, structured pruning can reduce the network size and achieve fast inference without specialized packages. Li et al. [31] proposed a magnitude-based pruning to remove filters and their corresponding feature maps by calculating the  $\ell_1$ -norm of filters in a layer-wise manner. A Taylor expansion based criterion was proposed in [39] to iteratively prune one filter and then fine-tune the pruned network. This is, however, prohibitively costly for deep networks. Unlike these multistage and layer-wise pruning methods, our method prunes the network with the sparse soft mask by an end-to-end training that achieves much better results as quantitatively shown in our experiments.

Recently, binary masks have been proposed to guide filter pruning. Yu *et al.* [53] proposed a Neuron Importance Score Propagation (NISP) to optimize the reconstruction error of the "final response layer" and propagate an "importance score" to each node, *i.e.*, 1 for important nodes, and 0 otherwise. Lin *et al.* [35] directly learned a global mask with binary values, and pruned the filters whose mask values are 0. However, such a hard filter pruning lacks effectiveness and slackness, due to the NP-hard optimization caused by using the binary mask. Our method slacks the binary mask to the soft one, which largely improves the flexibility and accuracy.

In line with our work, sparse scaling parameters [36, 52] in batch normalization (BN) or in the specific structures [21] were obtained by supervised training with a class-labelled dataset. In contrast, our approach obtains the sparse soft mask with label-free data and can transfer to other scenarios with unseen labels.

**Neural Architecture Search:** While state-of-the-art CNNs with compact architectures have been explored with hand-crafted design [18, 57, 56], automatic search of neural architectures is also becoming popular. Recent work on searching models with reinforcement learning [1, 60, 61, 14] or genetic algorithms [43, 50] greatly improve the performance of neural networks. However, the search space of these methods is extremely large, which requires significant computational overhead to search and select the best model from hundreds of models. In contrast, our method learns a compact neural architecture by a single training, which is more efficient. Group sparsity regularization on filters [28] or multiple structures including filter shapes and layers [49] has been proposed to sparsify them during training. This

is also less efficient and cannot reliably remove the sparse structures since only stochastic gradient descent is used.

Knowledge Distillation: The proposed generative adversarial learning for structured pruning is also related to knowledge distillation (KD) to a certain extent. KD transfers knowledge from the teacher to the student using different kinds of knowledge (e.g., dark knowledge [17, 45] and attention [55]). Hinton et al. [17] introduced dark knowledge for model compression, which uses the softened final output of a complicated teacher network to teach a small student network. Romero et al. [45] proposed FitNets to train the student network by combining dark knowledge and the knowledge from the teacher's hint layer. Zagoruyko et al. [55] transferred the knowledge from attention maps from the teacher's hidden layer to improve the performance of a student network. Unlike other methods, we do not require labels to train the pruned network. Furthermore, we directly copy the architecture of the student network from the teacher without being designed by experts, and then automatically learn how to prune the student network.

Note that our approach is orthogonal to other compression approaches, such as low-rank decomposition [3, 27, 24, 58, 32], or parameter quantization [42, 23, 59]. We can integrate our approach into the above methods to achieve higher compression and speedup rates.

### 3. Our Method

## 3.1. Notations and Preliminaries

As illustrated in Fig. 1, we define an original pretrained network as the baseline  $f_b(x, \mathcal{W}_B)$  and the network with soft mask as the pruned network  $f_q(x, \mathcal{W}_G, \mathbf{m})$ , where  $x, \mathcal{W}_B$  and  $\mathcal{W}_G$  are an input image, all weights in the baseline and all weights in the pruned network, respectively.  $\mathcal{W}_G^l$  represents the convolutional filters or neurons at the *l*-th layer in  $\mathcal{W}_G$  with a tensor size of  $H_l \times W_l \times C_l \times N_l$ .  $\mathbf{m} \in \mathbb{R}^{s}$  is the soft mask after each structure, where s is the number of structures we consider to prune, and  $m_i$  refers to the *i*-th element of **m**. Since the baseline is fixed and not updated during training, we select its final output (before the probabilistic "softmax") as the supervised feature  $f_b(x)$  to train the pruned network. We also extract the feature from the final output of the pruned network, which is denoted as  $f_q(x)$ . Different from  $f_b(x)$ ,  $f_q(x)$  requires updating with soft mask **m** and weights  $\mathcal{W}_G$  to approximate  $f_b(x)$ .

#### **3.2. Formulation**

We aim to learn a soft mask to remove the corresponding structures including channels, branches and blocks, while regaining close to the baseline accuracy. Inspired by knowledge distillation [17], we train the pruned network with  $\ell_1$ regularization on the soft mask to mimic the baseline by aligning their outputs. We obtain the pruned network by generative adversarial learning. The discriminator D with weights  $W_D$  is introduced to distinguish the output of baseline or pruned network, and then the generator (*i.e.*, the pruned network) G with weights  $W_G$  and soft mask **m** is learned together with D by using the knowledge from supervised features of baseline. Therefore,  $W_G$ , **m** and  $W_D$ are learned by solving the optimization problem as follows:

$$\arg\min_{\mathcal{W}_{G},\mathbf{m}} \max_{\mathcal{W}_{D}} \mathcal{L}_{Adv}(\mathcal{W}_{G},\mathbf{m},\mathcal{W}_{D}) + \mathcal{L}_{data}(\mathcal{W}_{G},\mathbf{m}) + \mathcal{L}_{reg}(\mathcal{W}_{G},\mathbf{m},\mathcal{W}_{D}),$$
(1)

where  $\mathcal{L}_{Adv}(\mathcal{W}_G, \mathbf{m}, \mathcal{W}_D)$  is the adversarial loss to train the two-player game between the baseline and the pruned network that compete with each other. This is defined as:

$$\mathcal{L}_{Adv}(\mathcal{W}_{G}, \mathbf{m}, \mathcal{W}_{D}) = \mathbb{E}_{f_{b}(x) \sim p_{b}(x)} \Big[ log \big( D(f_{b}(x), \mathcal{W}_{D}) \big) \Big] \\ + \mathbb{E}_{f_{g}(x, z) \sim (p_{g}(x), p_{z}(z))} \Big[ log \big( 1 - D(f_{g}(x, z), \mathcal{W}_{D}) \big) \Big],$$
<sup>(2)</sup>

where  $p_b(x)$  and  $p_g(x)$  represent the feature distributions of the baseline and the pruned network, respectively.  $p_z(x)$ corresponds to the prior distribution of noise input z. Inspired by [22], we use the dropout as the noise input z in the pruned network. This dropout is active only while updating the pruned network. For notation simplicity, we omit z in  $f_g(x, z)$ .

In addition,  $\mathcal{L}_{data}(\mathcal{W}_G, \mathbf{m})$  is the data loss between output features from both the baseline and the pruned network, which is used to align the outputs of these two networks. Therefore, the data loss can be expressed by MSE loss:

$$\mathcal{L}_{data}(\mathcal{W}_G, \mathbf{m}) = \frac{1}{2n} \sum_{x} \left\| f_b(x) - f_g(x, \mathcal{W}_G, \mathbf{m}) \right\|_2^2, \quad (3)$$

where n is the number of the mini-batch size.

Finally,  $\mathcal{L}_{reg}(\mathcal{W}_G, \mathbf{m}, \mathcal{W}_D)$  is a regularizer on  $\mathcal{W}_G, \mathbf{m}$  and  $\mathcal{W}_D$ , which can be split into three parts as follows:

$$\mathcal{L}_{reg}(\mathcal{W}_G, \mathbf{m}, \mathcal{W}_D) = \mathcal{R}(\mathcal{W}_G) + \mathcal{R}_{\lambda}(\mathbf{m}) + \mathcal{R}(\mathcal{W}_D), \quad (4)$$

where  $\mathcal{R}(\mathcal{W}_G)$  is the weight decay  $\ell_2$ -regularization in the pruned network, which is defined as  $\frac{1}{2} \| \mathcal{W}_G \|_2^2$ .  $\mathcal{R}_{\lambda}(\mathbf{m})$  is a sparsity regularizer for m with parameter  $\lambda$ . If  $m_i =$ 0, we can reliably remove the corresponding structure as its corresponding output has no contribution to the subsequent computation. In practice, we employ the widelyused  $\ell_1$ -regularization to constrain m, which is defined as  $\lambda \|\mathbf{m}\|_1$ .  $\mathcal{R}(\mathcal{W}_D)$  is a discriminator regularizer used to prevent the discriminator from dominating the training, while retaining the network capacity. In this paper, we introduce three kinds of discriminator regularizations including  $\ell_1$ -regularization,  $\ell_2$ -regularization and adversarial regularization. We add a negative sign in both  $\ell_1$ -regularization and  $\ell_2$ -regularization. This is different from the definition above, since  $\mathcal{W}_D$  is updated by the maximization of Eq. (1). The adversarial regularization (AR) is defined as:

$$\mathcal{R}(\mathcal{W}_D) = \mathbb{E}_{f_g(x) \sim p_g(x)} \left[ log(D(f_g(x), \mathcal{W}_D)) \right].$$
(5)

We found the discriminator D is updated only with correct prediction by using Eq. (2), which leads to a less valuable gradient updating that the pruned network receives. Therefore, adversarial regularization is introduced to also update Algorithm 1 FISTA in GAN to solve Eq. (1)

- **Input:** Training data  $\mathbf{X} = \{x^1, \dots, x^n\}$  with *n* samples, baseline model  $\mathcal{W}_B = \{\mathcal{W}_B^1, \dots, \mathcal{W}_B^L\}$ , sparsity factor  $\lambda$ , number of steps *i* and *j* to apply to the discriminator *D* and generator *G*, learning rate  $\eta$ , maximum iterations *T*.
- **Output:** The weights  $\mathcal{W}_G = \{\mathcal{W}_G^1, \cdots, \mathcal{W}_G^L\}$  and their soft masks **m**.
- 1: Initialize  $\mathcal{W}_G = \mathcal{W}_B$ ,  $\mathbf{m} \sim \mathcal{N}(0, 1)$ , and t = 1.
- 2: repeat

```
3: for i steps do
```

- (Fix G and update D)
  - Forward pass baseline to sample minibatch of s examples  $\{f_b(x^1), \dots, f_b(x^s)\}$ .
- Forward pass generator to sample minibatch of s examples  $\{f_g(x^1), \cdots, f_g(x^s)\}$ .
- Remove term  $\mathcal{L}_{data}(\mathcal{W}_G, \mathbf{m}), \mathcal{R}(\mathcal{W}_G)$  and  $\mathcal{R}_{\lambda}(\mathbf{m})$ , and solve the following optimization to update D:

$$\overset{\max \mathbb{E}}{\mathcal{W}_D} f_b(x) \sim p_b(x) \left[ log(D(f_b(x), \mathcal{W}_D)) \right] + \mathcal{R}(\mathcal{W}_D)$$

$$+ \mathbb{E}_{f_g(x) \sim p_g(x)} [log(1 - D(f_g(x), \mathcal{W}_D))].$$

end for

4: for 
$$j$$
 steps do

(Fix 
$$D$$
 and update  $G$ )

- Forward pass baseline to sample minibatch of s examples  $\{f_b(x^1), \dots, f_b(x^s)\}$ .
- Forward pass generator to sample minibatch of s examples { f<sub>g</sub>(x<sup>1</sup>, z), ..., f<sub>g</sub>(x<sup>s</sup>, z) } with dropout as noise input.
- Remove term  $\mathcal{R}(\mathcal{W}_D)$  and  $\mathbb{E}_{f_b(x)\sim p_b(x)}[log(D(f_b(x),\mathcal{W}_D))]$ , and solve the following optimization to update *G* by FISTA:

$$\begin{split} & \arg\min_{\mathcal{W}_{G},\mathbf{m}} \mathbb{E} f_{g}(x,z) \sim \left( p_{g}(x), p_{z}(z) \right) \left[ log(1 - D(f_{g}(x,z), \mathcal{W}_{D})) \right] \\ & + \frac{1}{2n} \sum_{x} \left\| f_{b}(x) - f_{g}(x, \mathcal{W}_{G}, \mathbf{m}) \right\|_{2}^{2} \\ & + \frac{1}{\alpha} \| \mathcal{W}_{G} \|_{2}^{2} + \lambda \| \mathbf{m} \|_{1}. \end{split}$$

(7)

end for

5: **until** convergence or t reaches the maximum iterations T.

the discriminator D with the features of pruned network produced by the baseline, and to extend the time of the twoplayer game to achieve more valuable gradients.

#### 3.3. Optimization

Following [7], Stochastic Gradient Descent (SGD) can be directly introduced to alternately update the discriminator D and generator G to solve the optimization problem in Eq. (1). However, SGD is less efficient in convergence, and by using SGD we have observed non-exact zero scaling factors in the soft mask **m**. We therefore need a threshold to remove the corresponding structures, whose scaling factors are lower than the threshold. By doing so, the accuracy of the pruned network is significantly lower than the baseline. To solve this problem, we introduce FISTA [2, 6] into the GAN to effectively solve the optimization problem of Eq. (1) via two alternating steps. Algorithm 1 presents the optimization process.

First, we use SGD to optimize the weights  $W_D$  of the discriminator D by ascending its stochastic gradient to solve Eq. (6). The entire procedure mainly relies on the standard forward-backward pass. Second, for better illustration, we shorten the first two terms of Eq. (7) as  $\mathcal{H}(W_G, \mathbf{m})$ , and we have:

$$\arg\min_{\mathcal{W}_G,\mathbf{m}} \mathcal{H}(\mathcal{W}_G,\mathbf{m}) + \frac{1}{2} \|\mathcal{W}_G\|_2^2 + \lambda \|\mathbf{m}\|_1.$$
(8)

We solve the optimization problem of Eq. (8) by alternately updating  $W_G$  and m. (1) Fixing m, we use SGD with momentum to update  $W_G$  by descending its gradient. (2) Fixing  $W_G$ , the optimization of m is reformulated as:

$$\arg\min \mathcal{H}(\cdot, \mathbf{m}) + \lambda \|\mathbf{m}\|_1.$$
(9)

Then **m** is updated by FISTA with the initialization of  $\alpha_{(1)} = 1$ :

$$\alpha_{(k+1)} = \frac{1}{2} \left( 1 + \sqrt{1 + 4\alpha_{(k)}^2} \right),\tag{10}$$

$$\mathbf{y}_{(k+1)} = \mathbf{m}_{(k)} + \frac{\alpha_{(k)} - 1}{\alpha_{(k+1)}} (\mathbf{m}_{(k)} - \mathbf{m}_{(k-1)}), \quad (11)$$

$$\mathbf{m}_{(k+1)} = \mathbf{prox}_{\eta_{(k+1)}\lambda \parallel \cdot \parallel_1} \left( \mathbf{y}_{(k+1)} - \eta_{(k+1)} \frac{\partial \mathcal{H}(\cdot, \mathbf{y}_{(k+1)})}{\partial \mathbf{y}_{(k+1)}} \right), \quad (12)$$

where  $\eta_{(k+1)}$  is the learning rate at the iteration k+1 and  $\operatorname{prox}_{\eta_{(k+1)}\lambda\|\cdot\|_1}(\mathbf{z}_i) = \operatorname{sign}(\mathbf{z}_i) \circ (|\mathbf{z}_i| - \eta_{(k+1)}\lambda)_+$ . We solve these two steps by following stochastic meth-

We solve these two steps by following stochastic methods with the mini-batches and set the learning rate  $\eta$  with fixed-step updating. Moreover, we update  $W_G$ , m and  $W_D$ at each iteration (i = j = 1 in Algorithm 1).

### 3.4. Structure Selection

To achieve flexible structure selection, we add a soft mask after the three different kinds of structures from coarse to fine-grained, including blocks, branches and channels, to remove the redundancy of different networks ResNets [13], GoogLeNet [48] and DenseNets [20] as shown in Fig. 1. Furthermore, these structures can be integrated into each other for jointly learning.

**Block Selection:** For ResNets, the residual block contains the residual mapping with a large number of parameters and the shortcut connections with few parameters. This achieves high performance by skipping the computation of specific layers to overcome the degradation problem. The block is removed by setting the residual mapping to zero, but cannot cut off the information flow in ResNets. Therefore, block selection is significantly effective when applied in ResNets. The new residual block by adding the soft mask is formulated as:

$$\mathbf{z}^{i+1} = m_i \mathcal{F}(\mathbf{z}^i, \{\mathcal{W}_G^i\}) + \mathbf{z}^i, \tag{13}$$

where  $\mathbf{z}^i$  and  $\mathbf{z}^{i+1}$  are the input and output of the *i*-th block, respectively.  $\mathcal{F}$  is a residual mapping and  $\{\mathcal{W}_G^i\}$  are

weights of the *i*-th block. After optimization, we obtain a sparse soft mask m, in which the *i*-th residual block can be pruned if  $m_i = 0$ .

**Branch Selection.** Multi-branch networks such as GoogLeNet and ResNeXts [51] have been proposed to enhance the information flow to achieve high performance. Similar to ResNets, there is redundancy in the branch that can be removed entirely by setting the corresponding soft mask to 0. Likewise, this does not cut off the information flow in multi-branch networks. Taking GoogLeNet for instance, we can formulate the new inception module by adding the soft mask as follows:

$$\mathcal{T}(\mathbf{z}) = \left[ m_1 \tau^1(\mathbf{z}, \{\mathcal{W}_G^1\}), \cdots, m_c \tau^c(\mathbf{z}, \{\mathcal{W}_G^c\}) \right], \quad (14)$$

where  $[\cdot]$  represents concatenation operator.  $\tau^i(\mathbf{z}, \{\mathcal{W}_G^i\})$  is a transformation with all weights  $\{\mathcal{W}_G^i\}$  at the *i*-th branch and *c* is the number of branch in one inception module. We can reliably remove the *i*-th branch, which satisfies  $m_i = 0$ after optimization.

**Channel Selection:** The channel is a basic element in all CNNs and has large amounts of redundancy. In our framework, we add the soft mask after input at the current layer (the output feature maps at the upper layer) to guide the input channel pruning at the current layer and the output channel pruning at the upper layer. Therefore, the formulation at the *l*-th layer is as follows:

$$\mathbf{z}_{j}^{l+1} = f\Big(\sum_{i} m_{i} \mathbf{z}_{i}^{l} * \mathbf{W}_{G_{i,j}}^{l}\Big),$$
(15)

where  $\mathbf{z}_i^l$  and  $\mathbf{z}_j^{l+1}$  are the *i*-th input feature map and the *j*th output feature map at the *l*-the layer, respectively.  $\mathbf{W}_{G_{i,j}}^l$ represents the 2D kernel of *i*-th input channel in the *j*-th filter at the *l*-th layer. \* and  $f(\cdot)$  refer to convolutional operator and non-linearity (ReLU), respectively. After training, we remove the feature maps with a zero soft mask that are associated with the corresponding channels at the current layer and the filters at the upper layer.

# 4. Experiments

### 4.1. Experimental Settings

We evaluate the proposed GAL approach on three widely-used datasets, MNIST [29], CIFAR-10 [25] and ImageNet ILSVRC 2012 [46]. We use channel selection to prune plain networks (LeNet [29] and VGGNet [47]) and DenseNets [20], branch selection for GoogLeNet [48], and block selection for ResNets [13]. For ResNets, we also leverage channel selection to block selection that jointly prunes these heterogeneous structures to largely improve the performance of the pruned network.

**Implementations:** We use PyTorch [41] to implement GAL. We solve the optimization problem of Eq. (1) by running on two NVIDIA GTX 1080Ti GPUs with 128GB of RAM. The weight decay is set to 0.0002 and the momentum is set to 0.9. The hyper-parameter  $\lambda$  is selected by cross-validation in the range [0.01, 0.1] for channel pruning on

Model	Error/+FT %	FLOPs(PR)	#Param.(PR)	#Filter/Node
LeNet	0.8	2.29M(0%)	0.43M(0%)	20-50-500
SSL [49]	-/1.00	0.20M(91.3%)	0.10M(76.7%)	3-12-500
NISP [53]	-/0.82	0.65M(71.6%)	0.11M(74.4%)	10-25-250
GAL-0.01	0.95/0.86	0.43M(81.2%)	0.05M(88.4%)	10-15-198
GAL-0.05	1.05/0.90	0.17M(92.6%)	0.03M(93.0%)	4-13-121
GAL-0.1	1.03/1.01	0.10M(95.6%)	0.03M(93.0%)	2-15-106

Table 1. Pruning results of LeNet on MNIST. In all tables and figures, Error/+FT means error without/with fine-tuning, PR represents the pruned rate, GAL- $\lambda$  refers to GAL with sparsity factor  $\lambda$  and M/B means million/billion.

Model	Error/+FT %	FLOPs(PR)	#Param.(PR)
VGGNet	6.04	313.73M(0%)	14.98M(0%)
L1 [31]	-/6.60	206.00M(34.3%)	5.40M(64.0%)
SSS*[21]	6.37%	199.93M(36.3%)	4.99M(66.7%)
SSS*[21]	6.98%	183.13M(41.6%)	3.93M(73.8%)
GAL-0.05	7.97/6.23	189.49M(39.6%)	3.36M(77.6%)
GAL-0.1	9.22/6.58	171.89M(45.2%)	2.67M(82.2%)

Table 2. Pruning results of VGGNet on CIFAR-10. SSS\* is the results based on our implementation

LeNet, VGGNet and DenseNets, and the range [0.1, 1] for branch and block pruning on GoogLeNet and ResNets. The drop rate in dropout is set to 0.1. The other training parameters are discussed in different datasets in Section 4.2.

**Discriminator Architecture:** The discriminator D plays a very important role in striking a balance between simplicity and network capacity to avoid being trivially fooled. In this paper, we select a unified and relative simple architecture, which is composed of three fully-connected (FC) layers and non-linearity (ReLU) with the neurons of 128-256-128. The input is the features from the baseline  $f_b(x)$  and the pruned network  $f_g(x)$ , while the output is the binary prediction to predict the input from baseline or pruned network.

### 4.2. Comparison with the State-of-the-art

### 4.2.1 MNIST

We evaluate the effectiveness of GAL on MNIST in LeNet. For training parameters, we apply GAL with three groups of hyper-parameter  $\lambda$  (0.01, 0.05 and 0.1) with the minibatch size of 128 for 100 epochs. The initial learning rate is set to 0.001 and is scaled by 0.1 over 40 epochs. As shown in Table 1, compared to SSL [49] and NISP [53], GAL achieves the best trade-off between FLOPs/parameter pruned rate and the classification error. For example, by setting  $\lambda$  to 0.05, the error of GAL only increases by 0.1% with 92.6% and 93% pruned rate in FLOPs and parameter, respectively. In addition, we found that fine-tuning the pruned LeNet with GAL only achieves a limited decrease in error. Fine-tuning instead increases the error when  $\lambda$  is set to 0.1. This is due to the fact that the output features learned by GAL have already had a strong discriminability, which may be reduced by fine-tuning.

Model	Error/+FT %	FLOPs(PR)	#Param.(PR)
DenseNet-40	5.19	282.92M(0%)	1.04M(0%)
Liu et al40% [36]	-/5.19	190M(32.8%)	0.66M(36.5%)
Liu et al70% [36]	-/5.65	120M(57.6%)	0.35M(66.3%)
GAL-0.01	5.71/5.39	182.92M(35.3%)	0.67M(35.6%)
GAL-0.05	6.47/5.50	128.11M(54.7%)	0.45M(56.7%)
GAL-0.1	8.1/6.77	80.89M(71.4%)	0.26M(75.0%)

Table 3. Pruning results of DenseNet-40 on CIFAR-10. Liu *et al.*- $\alpha$ % means about  $\alpha$  percentage of parameters are pruned.

Model	Error/+FT %	FLOPs(PR)	#Param.(PR)
GoogLeNet	4.95	1.52B(0%)	6.15M(0%)
Random	-/5.46	0.96B(36.8%)	3.58M(41.8%)
L1* [31]	-/5.46	1.02B(32.9%)	3.51M(42.9%)
APoZ* [19]	-/7.89	0.76B(50.0%)	2.85M(53.7%)
GAL-0.5	6.07/5.44	0.94B(38.2%)	3.12M(49.3%)

Table 4. Pruning results of GoogLeNet on CIFAR-10. L1\* and APoZ\* are the results based on our implementation.

#### 4.2.2 CIFAR-10

We further evaluate the performance of the proposed GAL on CIFAR-10 in five popular networks, VGGNet, DenseNet-40, GoogLeNet, ResNet-56 and ResNet-110. For VGGNet, we take a variation of the original VGG-16 for CIFAR-10 from [31, 54]. DenseNet-40 has 40 layers with growth rate 12. For GoogLeNet, we also take a variation of the original GoogLeNet by changing the final output class number for CIFAR-10.

**VGGNet:** The baseline achieves the classification error 6.04%. GAL is applied to prune it with the mini-batch size of 128 for 100 epochs. The initial learning rate is set to 0.01, and is scaled by 0.1 over 30 epochs. As shown in Table 2, compared to L1 [31] and SSS [21], our GAL achieves a lowest error and highest pruned rate in both FLOPs and parameters. For example, GAL with setting  $\lambda$  to 0.05 achieves the lowest error (6.23% *vs.* 6.60% by L1 and 6.37% by SSS) by the highest pruned rate of FLOPs (39.6% *vs.* 34.3% by L1 and 36.3% by SSS) and parameters (77.6% *vs.* 64.0% by L1 and 73.8% by SSS).

**DenseNet-40:** According to the principle of channel selection in Section 3.4, we should prune the input channels at the current layer and the corresponding output feature maps and the filters at the upper layer in DenseNets. But this leads to a mismatch of the dimension in the following layers. This is due to the complex dense connectivity of each layer in DenseNets. We therefore only prune the input channels in DenseNet-40, as suggested in [36]. The training setup is the same to VGGNet, except the mini-batch size is 64. The pruning results of DenseNet-40 are summarized in Table 3. GAL achieves a comparable result with Liu *et al.* [36]. For example, when  $\lambda$  is set to 0.01, 3362 out of 8904 channels are pruned by GAL with a higher computational saving of (35.3% vs. 32.8%), but only with a slightly higher error (5.39% vs. 5.19%), compared to Liu *et al.*-40%.

GoogLeNet: For better comparison, we re-implemented

Model	Error/+FT %	FLOPs(PR)	#Param.(PR)
ResNet-56	6.74	125.49M(0%)	0.85M(0%)
He et al. [16]	9.20/8.20	62M(50.6%)	-
L1 [31]	-/6.94	90.9M(27.6%)	0.73M(14.1%)
NISP [53]	-/6.99	81M(35.5%)	0.49M(42.4%)
GAL-0.6	7.02/6.62	78.30M(37.6%)	0.75M(11.8%)
GAL-0.8	9.64/8.42	49.99M(60.2%)	0.29M(65.9%)
ResNet-110	6.5	252.89M(0%)	1.72(0%)
L1 [31]	-/6.45	213M(15.8%)	1.68M(2.3%)
	-/6.7	155M(38.7%)	1.16M(32.6%)
GAL-0.1	7.45/6.41	205.7M(18.7%)	1.65M(4.1%)
GAL-0.5	7.45/7.26	130.2M(48.5%)	0.95M(44.8%)
<b>T</b> 11 5 D		6 D N . 564110	GIELD 10

Table 5. Pruning results of ResNet-56/110 on CIFAR-10.

L1 [31] and APoZ [19] on GoogLeNet and also introduce random pruning, because of lack of pruning results on GoogLeNet in CIFAR-10. For Random, L1 and APoZ, we simply prune the same number of branches in each inception module based on their pruning criteria as GAL-0.5 for a fair comparison. The training parameters of GAL are the same to prune DenseNet-40 (not including  $\lambda$ ) and the first convolutional layer is skipped to add the soft mask. As presented in Table 4, GAL achieves the best trade-off by removing 14 of 36 branches with a rate of FLOPs saving of 38.2%, parameter saving of 49.3% and only an increase of 0.49% classification error, compared to all methods. This is because GAL employs the more flexible branch selection by learning the soft mask than L1 and APoZ based on the statistical property. Note that the simplest random approach works reasonably well, which is possibly due to the self-recovery ability of the distributed representations. In addition, the branches of  $3 \times 3$  convolutional filters with a large number of parameters are more removed by APoZ, which leads to significant FLOPs and parameters reduction and also significant error increase.

**ResNets:** To evaluate the effectiveness of block selection in GAL, we use ResNet-56 and ResNet-110 as our baseline models. The training parameters of GAL on both ResNet-56 and ResNet-110 are the same to prune VGGNet (not including  $\lambda$ ) and the first convolutional layer is also skipped to add the soft mask. The pruning results of both ResNet-56 and ResNet-110 are summarized in Table 5. For ResNet-56, when  $\lambda$  is set to 0.6, 10 out of 27 residual blocks are removed by GAL, which achieves a 37.6% pruned rate in FLOPs while with a decrease of 0.12% error. This indicates that there are redundant residual blocks in ResNet-56. Moreover, compared to L1 [31] and NISP [53], GAL-0.6 also achieves the best performance. When more residual blocks are pruned (16 when  $\lambda$  is set to 0.8), GAL-0.8 still achieves the higher pruned rate in FLOPs (60.2% vs. 50.6%), with a slightly higher classification error (8.42%) vs. 8.20%) compared to He et al. [16]. For ResNet-110, compared to L1, GAL achieves better results by pruning 10 out of 54 residual blocks, when  $\lambda$  is set to 0.1. After optimization for ResNet-56 and ResNet-110, the bottom resid-

Model	Top-1 %	Top-5 %	FLOPs	#Param.
ResNet-50	23.85	7.13	4.09B	25.5M
ThiNet-50 [37]	28.99	9.98	1.71B	12.38M
ThiNet-30 [37]	31.58	11.70	1.10B	8.66M
He et al. [16]	27.70	9.20	2.73B	-
GDP-0.6 [35]	28.81	9.29	1.88B	-
GDP-0.5 [35]	30.42	9.86	1.57B	-
SSS-32 [21]	25.82	8.09	2.82B	18.6M
SSS-26 [21]	28.18	9.21	2.33B	15.6M
GAL-0.5	28.05	9.06	2.33B	21.2M
GAL-1	30.12	10.25	1.58B	14.67M
GAL-0.5-joint	28.20	9.18	1.84B	19.31M
GAL-1-joint	30.69	10.88	1.11B	10.21M

Table 6. Pruning results of ResNet-50 on ImageNet. X-joint means jointly pruning heterogeneous structures (channels and blocks).

ual blocks are easier to prune. To explain, top blocks often have high-level semantic information that is necessary for maintaining the classification accuracy.

#### 4.2.3 ImageNet ILSVRC 2012

GAL was also evaluated on ImageNet using ResNet-50. We train the pruned network with the mini-batch size of 32 for 30 epochs. The initial learning rate is set to 0.01 and is scaled by 0.1 over 10 epochs. As shown in Table 6, GAL without jointly pruning blocks and channels is able to obtain  $1.76 \times$  and  $2.59 \times$  speedup (FLOPs rate) (2.33B and 1.58B vs. 4.09B in ResNet-50) by setting  $\lambda$  to 0.5 and 1, with an increase of 1.93% and 3.12% in Top-5 error, respectively. However, GAL-0.5 and GAL-1 only achieve a  $1.2 \times$  and  $1.74 \times$  parameter compression rate, which is due to the fact that most of the pruned blocks comes from the bottom layers with a small number of parameters. By jointly pruning blocks and channels, we achieve a higher speedup and compression. For example, compared to GAL-0.5, GAL-0.5joint achieves the higher speedup and compression by a factor of  $2.22 \times$  and  $1.32 \times$  (vs.  $1.75 \times$  and  $1.2 \times$ ), respectively. Furthermore, compared to SSS-26 [21], He et al [16] and GDP-0.6 [35], GAL-0.5-joint also achieves the best tradeoff between Top-5 error and speedup. With almost the same speedup, our GAL-1-joint outperforms ThiNet-30 [37] by 0.89% and 0.82% in Top-1 and Top-5 error, respectively.

#### 4.3. Ablation Study

To evaluate the effectiveness of GAL, which lies in adversarial regularization, FISTA and GANs, we select ResNet-56 and DenseNet-40 for an ablation study.

#### 4.3.1 Effect of the Regularizers on Discriminator D

We train our GAL approach with three types of discriminator regularizers, L1-norm, L2-norm and adversarial regularization (AR). For a fair comparison, all the training pa-

Model	Error/PN/PN-FT%	FLOPs(PR)	#Param.(PR)
ResNet-56	6.74	125.49M(0%)	0.85M(0%)
GAL-AR-SGD	9.67/89.14/9.65	50.27M(59.9%)	0.59M(30.6%)
Random	-/89.96/12.32	50.27M(59.9%)	0.59M(30.6%)
GAL-AR-FISTA	9.64/9.64/8.42	49.99M(60.2%)	0.29M(65.9%)
DenseNet-40	5.19	282.92M(0%)	1.04M(0%)
GAL-AR-SGD	6.76/64.58/7.64	140.55M(50.3%)	0.46M(55.8%)
Random	-/89.23/11.08	140.55M(50.3%)	0.46M(55.8%)
GAL-AR-FISTA	6.47/6.47/5.50	128.11M(54.7%)	0.45M(56.7%)
TT11 7 D 14	C (1 1°CC )	(* * DN	

Table 7. Results of the different optimizers. PN/PN-FT is the pruned networks without/with fine-tuning. Random means training the architecture (same to SGD) from scratch.

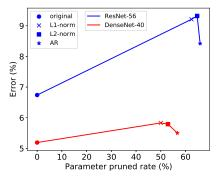


Figure 2. Comparison of the different discriminator regularizers on ResNet-56 and DenseNet-40.

rameters are the same. As shown in Fig. 2, adversarial regularization achieves the best performance, compared to the L1-norm and L2-norm. This is because AR prolongs the competition between generator and discriminator to achieve the better output features of generator, which are close to baseline and fool the discriminator.

### 4.3.2 Effect on the Optimizers

We compare our FISTA with SGD optimizer. For SGD, we cannot obtain the soft mask with an exact scaling factor of 0. Therefore, a hard threshold is required in the pruning stage. We set the threshold to 0.0001 in our experiments. As presented in Table 7, compared to the random method, SGD achieves a lower error with the same architecture. It indicates that SGD provides better initial values for the pruned network (PN). After pruning with thresholding, the accuracy drops significantly (See the columns of Error and PN in Table 7), as the pruned small near-zero weights might have large impact on the final network output. Advantageously, GAL with FISTA can safely remove the redundant structures in the training process, and achieves better performance compared to SGD.

# 4.3.3 Effect of the GANs

We train the pruned network with and without the GAN, and also make a comparison with CGAN [38] by using the

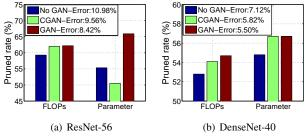


Figure 3. Comparison of GANs on ResNet-56 and DenseNet-40.

FISTA. For training CGAN, we only need to modify the adversarial loss function in Eq. (2) by the loss of CGAN, and the optimization with related training parameters are same as GAL. The results are summarized in Fig. 3. First, the lack of GANs leads to significant error increase. Second, the GAN achieves a better result than CGAN. For example, with the same regularization and optimizer on ResNet-56, label-free GAL achieves a 8.42% error with a 65.9% parameter pruned rate *vs.* 9.56% error with 50.5% parameter pruned rate in label-dependent CGAN. We conjecture this is due to the class label that is added to the discriminator in CGAN, which instead affects the output features of generator to approximate baseline during training.

# 5. Conclusion

In this paper, we developed a generative adversarial learning (GAL) approach to effectively structured prune CNNs, which jointly prunes heterogeneous structures in an end-to-end manner. We introduced a soft mask to scale the output of specific structures, upon which a new objective function with  $\ell_1$ -regularization on the soft mask is designed to align the output of the baseline and the network with this mask. To effectively solve the optimization problem, we used a label-free generative adversarial learning to learn the pruned network with the sparse soft mask. Moreover, by forcing more scaling factors in the soft mask to zero, we leverage the fast iterative shrinkage-thresholding algorithm to quickly and reliably remove the corresponding redundant structures. We have comprehensively evaluated the performance of the proposed approach on a variety of stateof-the-art CNN architectures over different datasets, which demonstrates the superior performance gains over the stateof-the-art methods.

# References

- Bowen Baker, Otkrist Gupta, Nikhil Naik, and Ramesh Raskar. Designing neural network architectures using reinforcement learning. In *ICLR*, 2017.
- [2] Amir Beck and Marc Teboulle. A fast iterative shrinkagethresholding algorithm for linear inverse problems. SIAM journal on imaging sciences, 2(1):183–202, 2009.

- [3] Emily L Denton, Wojciech Zaremba, Joan Bruna, Yann Le-Cun, and Rob Fergus. Exploiting linear structure within convolutional networks for efficient evaluation. In *NIPS*, pages 1269–1277, 2014.
- [4] Ross Girshick. Fast r-cnn. In ICCV, pages 1440–1448, 2015.
- [5] Ross Girshick, Jeff Donahue, Trevor Darrell, and Jitendra Malik. Rich feature hierarchies for accurate object detection and semantic segmentation. In CVPR, pages 580–587, 2014.
- [6] Tom Goldstein, Christoph Studer, and Richard Baraniuk. A field guide to forward-backward splitting with a fasta implementation. arXiv preprint arXiv:1411.3406, 2014.
- [7] Ian Goodfellow, Jean Pouget-Abadie, Mehdi Mirza, Bing Xu, David Warde-Farley, Sherjil Ozair, Aaron Courville, and Yoshua Bengio. Generative adversarial nets. In *NIPS*, pages 2672–2680, 2014.
- [8] Yiwen Guo, Anbang Yao, and Yurong Chen. Dynamic network surgery for efficient dnns. In *NIPS*, pages 1379–1387, 2016.
- [9] Song Han, Xingyu Liu, Huizi Mao, Jing Pu, Ardavan Pedram, Mark A Horowitz, and William J Dally. Eie: efficient inference engine on compressed deep neural network. In *ISCA*, pages 243–254, 2016.
- [10] Song Han, Huizi Mao, and William J Dally. Deep compression: Compressing deep neural network with pruning, trained quantization and huffman coding. In *ICLR*, 2016.
- [11] Song Han, Jeff Pool, John Tran, and William Dally. Learning both weights and connections for efficient neural network. In *NIPS*, pages 1135–1143, 2015.
- [12] Babak Hassibi and David G Stork. Second order derivatives for network pruning: Optimal brain surgeon. In NIPS, 1993.
- [13] Kaiming He, Xiangyu Zhang, Shaoqing Ren, and Jian Sun. Deep residual learning for image recognition. In *CVPR*, pages 770–778, 2016.
- [14] Yihui He, Ji Lin, Zhijian Liu, Hanrui Wang, Li-Jia Li, and Song Han. Amc: Automl for model compression and acceleration on mobile devices. In *ECCV*, pages 784–800, 2018.
- [15] Yang He, Ping Liu, Ziwei Wang, and Yi Yang. Pruning filter via geometric median for deep convolutional neural networks acceleration. arXiv preprint arXiv:1811.00250, 2018.
- [16] Yihui He, Xiangyu Zhang, and Jian Sun. Channel pruning for accelerating very deep neural networks. In *ICCV*, 2017.
- [17] Geoffrey Hinton, Oriol Vinyals, and Jeff Dean. Distilling the knowledge in a neural network. *arXiv preprint arXiv:1503.02531*, 2015.
- [18] Andrew G Howard, Menglong Zhu, Bo Chen, Dmitry Kalenichenko, Weijun Wang, Tobias Weyand, Marco Andreetto, and Hartwig Adam. Mobilenets: Efficient convolutional neural networks for mobile vision applications. arXiv preprint arXiv:1704.04861, 2017.
- [19] Hengyuan Hu, Rui Peng, Yu-Wing Tai, and Chi-Keung Tang. Network trimming: A data-driven neuron pruning approach towards efficient deep architectures. *arXiv preprint arXiv:1607.03250*, 2016.
- [20] Gao Huang, Zhuang Liu, Laurens van der Maaten, and Kilian Q Weinberger. Densely connected convolutional networks. In CVPR, pages 4700–4708, 2017.

- [21] Zehao Huang and Naiyan Wang. Data-driven sparse structure selection for deep neural networks. In ECCV, 2018.
- [22] Phillip Isola, Jun-Yan Zhu, Tinghui Zhou, and Alexei A Efros. Image-to-image translation with conditional adversarial networks. In *CVPR*, pages 1125–1134, 2017.
- [23] Benoit Jacob, Skirmantas Kligys, Bo Chen, Menglong Zhu, Matthew Tang, Andrew Howard, Hartwig Adam, and Dmitry Kalenichenko. Quantization and training of neural networks for efficient integer-arithmetic-only inference. In CVPR, pages 2704–2713, 2018.
- [24] Yong-Deok Kim, Eunhyeok Park, Sungjoo Yoo, Taelim Choi, Lu Yang, and Dongjun Shin. Compression of deep convolutional neural networks for fast and low power mobile applications. In *ICLR*, 2016.
- [25] Alex Krizhevsky and Geoffrey Hinton. Learning multiple layers of features from tiny images. Technical report, Citeseer, 2009.
- [26] Alex Krizhevsky, Ilya Sutskever, and Geoffrey E Hinton. Imagenet classification with deep convolutional neural networks. In *NIPS*, pages 1097–1105, 2012.
- [27] Vadim Lebedev, Yaroslav Ganin, Maksim Rakhuba, Ivan Oseledets, and Victor Lempitsky. Speeding-up convolutional neural networks using fine-tuned cp-decomposition. In *ICLR*, 2015.
- [28] Vadim Lebedev and Victor Lempitsky. Fast convnets using group-wise brain damage. In CVPR, pages 2554–2564, 2016.
- [29] Yann LeCun, Léon Bottou, Yoshua Bengio, and Patrick Haffner. Gradient-based learning applied to document recognition. *Proceedings of the IEEE*, 86(11):2278–2324, 1998.
- [30] Yann LeCun, John S Denker, Sara A Solla, Richard E Howard, and Lawrence D Jackel. Optimal brain damage. In *NIPS*, volume 2, pages 598–605, 1989.
- [31] Hao Li, Asim Kadav, Igor Durdanovic, Hanan Samet, and Hans Peter Graf. Pruning filters for efficient convnets. In *ICLR*, 2017.
- [32] Shaohui Lin, Rongrong Ji, Chao Chen, Dacheng Tao, and Jiebo Luo. Holistic cnn compression via low-rank decomposition with knowledge transfer. *PAMI*, 2018.
- [33] Shaohui Lin, Rongrong Ji, Xiaowei Guo, and Xuelong Li. Towards convolutional neural networks compression via global error reconstruction. In *IJCAI*, 2016.
- [34] Shaohui Lin, Rongrong Ji, Yuchao Li, Cheng Deng, and Xuelong Li. Towards compact convnets via structure-sparsity regularized filter pruning. arXiv preprint arXiv:1901.07827, 2019.
- [35] Shaohui Lin, Rongrong Ji, Yuchao Li, Yongjian Wu, Feiyue Huang, and Baochang Zhang. Accelerating convolutional networks via global & dynamic filter pruning. In *IJCAI*, 2018.
- [36] Zhuang Liu, Jianguo Li, Zhiqiang Shen, Gao Huang, Shoumeng Yan, and Changshui Zhang. Learning efficient convolutional networks through network slimming. In *ICCV*, pages 2755–2763, 2017.
- [37] Jianhao Luo, Jianxin Wu, and Weiyao Lin. Thinet: A filter level pruning method for deep neural network compression. In *ICCV*, 2017.

- [38] Mehdi Mirza and Simon Osindero. Conditional generative adversarial nets. arXiv preprint arXiv:1411.1784, 2014.
- [39] Pavlo Molchanov, Stephen Tyree, Tero Karras, Timo Aila, and Jan Kautz. Pruning convolutional neural networks for resource efficient inference. In *ICLR*, 2017.
- [40] Jongsoo Park, Sheng Li, Wei Wen, Ping Tak Peter Tang, Hai Li, Yiran Chen, and Pradeep Dubey. Faster cnns with direct sparse convolutions and guided pruning. In *ICLR*, 2017.
- [41] Adam Paszke, Sam Gross, Soumith Chintala, Gregory Chanan, Edward Yang, Zachary DeVito, Zeming Lin, Alban Desmaison, Luca Antiga, and Adam Lerer. Automatic differentiation in pytorch. In *NIPS Workshops*, 2017.
- [42] M. Rastegari, V. Ordonez, J. Redmon, and A. Farhadi. Xnornet: Imagenet classification using binary convolutional neural networks. In *ECCV*, 2016.
- [43] Esteban Real, Sherry Moore, Andrew Selle, Saurabh Saxena, Yutaka Leon Suematsu, Jie Tan, Quoc Le, and Alex Kurakin. Large-scale evolution of image classifiers. In *ICML*, 2017.
- [44] Shaoqing Ren, Kaiming He, Ross Girshick, and Jian Sun. Faster r-cnn: Towards real-time object detection with region proposal networks. In *NIPS*, pages 91–99, 2015.
- [45] Adriana Romero, Nicolas Ballas, Samira Ebrahimi Kahou, Antoine Chassang, Carlo Gatta, and Yoshua Bengio. Fitnets: Hints for thin deep nets. In *ICLR*, 2015.
- [46] Olga Russakovsky, Jia Deng, Hao Su, Jonathan Krause, Sanjeev Satheesh, Sean Ma, Zhiheng Huang, Andrej Karpathy, Aditya Khosla, Michael Bernstein, et al. Imagenet large scale visual recognition challenge. *IJCV*, 115(3):211–252, 2015.
- [47] Karen Simonyan and Andrew Zisserman. Very deep convolutional networks for large-scale image recognition. In *ICLR*, 2015.
- [48] Christian Szegedy, Wei Liu, Yangqing Jia, Pierre Sermanet, Scott Reed, Dragomir Anguelov, Dumitru Erhan, Vincent Vanhoucke, and Andrew Rabinovich. Going deeper with convolutions. In *CVPR*, pages 1–9, 2015.
- [49] Wei Wen, Chunpeng Wu, Yandan Wang, Yiran Chen, and Hai Li. Learning structured sparsity in deep neural networks. In *NIPS*, 2016.
- [50] Lingxi Xie and Alan L Yuille. Genetic cnn. In *ICCV*, pages 1388–1397, 2017.
- [51] Saining Xie, Ross Girshick, Piotr Dollár, Zhuowen Tu, and Kaiming He. Aggregated residual transformations for deep neural networks. In *CVPR*, pages 5987–5995, 2017.
- [52] Jianbo Ye, Xin Lu, Zhe Lin, and James Z Wang. Rethinking the smaller-norm-less-informative assumption in channel pruning of convolution layers. In *ICLR*, 2018.
- [53] Ruichi Yu, Ang Li, Chun-Fu Chen, Jui-Hsin Lai, Vlad I Morariu, Xintong Han, Mingfei Gao, Ching-Yung Lin, and Larry S Davis. Nisp: Pruning networks using neuron importance score propagation. In CVPR, pages 9194–9203, 2018.
- [54] Sergey Zagoruyko. 92.45% on cifar-10 in torch. http://torch.ch/blog/2015/07/30/cifar.html, 2015.
- [55] Sergey Zagoruyko and Nikos Komodakis. Paying more attention to attention: Improving the performance of convolutional neural networks via attention transfer. In *ICLR*, 2017.

- [56] Ting Zhang, Guo-Jun Qi, Bin Xiao, and Jingdong Wang. Interleaved group convolutions. In CVPR, 2017.
- [57] Xiangyu Zhang, Xinyu Zhou, Mengxiao Lin, and Jian Sun. Shufflenet: An extremely efficient convolutional neural network for mobile devices. In *CVPR*, 2018.
- [58] Xiangyu Zhang, Jianhua Zou, Xiang Ming, Kaiming He, and Jian Sun. Efficient and accurate approximations of nonlinear convolutional networks. In CVPR, 2015.
- [59] Bohan Zhuang, Chunhua Shen, Mingkui Tan, Lingqiao Liu, and Ian Reid. Towards effective low-bitwidth convolutional neural networks. In *CVPR*, pages 7920–7928, 2018.
- [60] Barret Zoph and Quoc V Le. Neural architecture search with reinforcement learning. In *ICLR*, 2017.
- [61] Barret Zoph, Vijay Vasudevan, Jonathon Shlens, and Quoc V Le. Learning transferable architectures for scalable image recognition. In CVPR, 2018.